THE AUTHORITATIVE MAGAZINE ABOUT

INFLUENCE OF LISTENING ROOMS on LOUDSPEAKER SYSTEMS

A QUICK-BUILD SPEAKER IMPEDANCE CHECKER

Ed Long TESTS THE DECCA ARM & CARTRIDGE

> ENCENE DE 32403 2008 CENIERE BEND 000 E HUNIER 00803760 0580 20050012001311

AUGUST 1979

\$1.25

R

### AND IT'S WHAT GOES INTO HPM SPEAKERS THAT MAKES THEM SOUND GREAT ON EVERY PART OF THE MUSIC.

.

HPM 100

HPM 60

AmericanRadioHistory Com

HPM 150

HPM 40

.I



Most speaker companies try to impress you by describing the "wonderful" sound that comes out of their speakers.

At Pioneer, we think the most believable way to describe how good HPM speakers are is to tell you what went into them.

### THE HPM SUPERTWEETER: SPEAKER TECHNOLOGY RISES TO NEW HIGHS.

In many speakers, you'll find that the upper end of the audio spectrum is reproduced by an ordinary tweeter.

In HPM speakers, you'll find that the high frequencies are reproduced by a unique *supertweeter*.

It works by using a single piece of High

Polymer Molecular film, (hence the name HPM) that converts electrical impulses into sound waves without a magnet,

voice coil, cone, or dome.

And because the HPM supertweeter doesn't need any of these mechanical parts, it can reproduce highs with an accuracy and definition that surpasses even the finest conventional tweeter.

As an added advantage, the HPM film is curved for maximum sound dispersion.

So unlike other speakers, you don't have to plant yourself in front of an HPM speaker to enjoy all the sound it can produce.


### MID-RANGE THAT ISN'T MUDDLED.

For years, speaker manufacturers have labored over mid-range driver cones that are light enough to give you quick response, yet rigid enough not to distort.

Pioneer solved this problem by creating special cones that handle more power, and combine lower mass with greater rigidity. So our HPM drivers provide you with cleaner, and crisper mid-range. Which means you'll hear music, and not distortion.

WOOFERS THAT TOP EVERY OTHER BOTTOM. Conventional woofers are still made Enter No. 26 on Reader Service Card

© 1978 U.S. Pioneer Electronics Corp., 85 Oxford Drive, Moonachie, NJ. 07074.



The High Polymer Molecular Supertweeter. So incredible, we named a whole line of speakers after it.

with the same materials that were being used in 1945.

Every woofer in the HPM series, however, is made with a special carbon fiber blend that's allowed us to decrease the weight of the cone, yet increase the strength needed for clarity. So you'll hear the deepest notes exactly the way the musician recorded

them.

And because every HPM woofer also has an oversized magnet and long throw voice coil, they can handle more power without distorting.

### OTHER FEATURES YOU RARELY HEAR OF

Every HPM speaker has cast aluminum frames, in-

stead of the usual flimsy stamped out metal kind. So that even when you push our

speakers to their limit, you only hear the music and never the frames. In fact, our competitors were so impressed, they

started making what look like die cast frames, but aren't.

HPM speaker cabinets are made of specially compressed board that has better acoustic properties than ordinary wood.

Their speakers have level controls that let you adjust

the sound of the music to your living room. And these features are not just found in our most expensive HPM speaker,

but in *every* speaker in the HPM series.

All of which begins to explain why, unlike speakers that sound great on only part of the music, HPM speakers sound great on all of it.

At this point, we suggest you take your favorite record into any Pioneer Dealer and audition a pair of HPM speakers in person.

If you think what went into them sounds impressive, wait till you hear what comes out of them.





You'll never hear a sound out of these die cast aluminum speaker frames.

Level controls that let you adjust the sound to your listening area.

# WHAT COMES OUT OF A SPEAKER IS ONLY AS IMPRESSIVE AS WHAT GOES INTO IT.

### WHAT PRODUCT

- 1. Prevents "record chatter" on your turntable?
- 2. Looks unimpressive?
- 3. Is very thin and gray?
- 4. Is more anti-static than similar products\*?

\*according to tests by the Swedish National Test Institute.



equipment.)

works: costs only \$7.95; and never wears out.

### Give DISTABL a spin.



At Discwasher dealers nationwide.

discwasher, inc. 1407 N. Providence Fd. Columbia, Missouri 65201



"Successor to RADIO, Est. 1917"

### FEATURE ARTICLES

- **Build a Speaker** Impedence Checker Influence of Listening Rooms **On Loudspeaker Systems** An Overview of SID & TIM --- Part III
- 32 M. J. Salvati
- 36 Roy F. Allison
- 42 Walter G. Jung, Mark L. Stephens, & Craig C. Todd

### **EQUIPMENT PROFILES**

Leonard Feldman Scott 390R Stereo Receiver 60 Decca London International Tonearm & Mk VI Gold Phono Cartridge 72 Edward M. Long Nakamichi 582 Cassette Deck 82 Howard A. Roberson

### **RECORD REVIEWS**

86

88

93

Top of the Pile The Column Jazz & Blues Classical

Audioclinic

Audio ETC

Video Scenes

Tape Guide

**European Letter** 

**Behind The Scenes** 

- Michael Tearson & Ion Tiven
- 96 Edward Tatnall Canby

### AUDIO IN GENERAL

- Joseph Giovanelli 6 8
  - Donald Aldous
- Edward Tatnall Canby 12
- Bert Whyte 22 26
  - Herman Burstein
- 29 Bert Whyte
- **Classified Advertising** 98 Free Information Service 106
- About the Cover: Conduct a loudspeaker? Not likely, but some speakers are almost "transparent" enough to "see" the orchestra --- particularly if you follow the tips Roy Allison and M.J. Salvati have for you in this issue. Model: Charles Henry. Photo: Photographic Illustrations, Philadelphia.



Audio Publishing, Editorial, Subscription, and Advertising Production offices, North American Building, 401 No. Broad St., Philadelphia, Penna. 19108. Telephone: 215/574-9600. Postmaster: Send Form 3579 to above address.

A Revolutionary Record Care Breakthrough From Stanton...

# eliminates record static permanently with only one application!



### **UNTREATED RECORD**

**BRAND X** 

### PERMOSTAT

Stanton introduces Permostat, the <u>only</u> record care product that eliminates record static permanently with just a single application. Permostat is a new and uniquely formulated fluid, which with just one application to a record totally eliminates static without any degradation in sound quality... and prolongs the life of your record.

Static electricity draws airborne dust particles onto the record where they can be pushed along the groove creating various degrees of audible distortion. Now, Permostat eliminates this problem permanently.

To demonstrate Permostat's unique anti-static qualities, Stanton engineers constructed a dust chamber to perform accelerated dust pickup tests. In this test, three records were suspended vertically within the chamber, the first untreated, the second treated with anti-static products currently available (piezo electric guns, fluids, cloths and conducting brushes) and the third treated with Permostat.

Under test conditions, <u>only</u> the Permostat treated record showed no visible evidence of dust pickup and no residual charge.


Each Permostat kit provides protection for 25 records (both sides). Just spray it on, buff it in and eliminate static for the life of your records.

Now available at your local dealer.

Suggested Retail: Complete Kit...\$19.95 Refill...\$15.95

For further information contact: Stanton Magnetics Inc., Terminal Drive, Plainview, New York 11803







### **IT TAKES GUTS TO BE** MORE EXPENSIVE THAN McINTOSH

McIntosh might be considered an expensive extravagance by the average high fidelity consumer. However the true audiophile perceives reliability, proven engineering and classic styling as necessities rather than luxuries.

The true audiophile also appreciates outstanding specs and the state of the art technology that distinguishes Series 20 from the field.

Consider the Ring Emitter Transistor out-put stage in the Series 20 M-25 Class AB Power Amplifier that provides incredible high frequency performance.

Consider the Series 20 F-26 FM Tuner's parallel balanced linear detector that delivers the lowest distortion available.

When you realize how exceptional Series 20 is, you'll marvel at how inexpensive expensive can be.



20 Jewell Street, Moonachie, N.J. 07074

American Audiophile Valley Stream, NY American T.V. & Appliance Madison, WI **Another World Electronics** Ft. Lauderdale, FL **Appletree Stereo** De Kalb, IL Appletree Stereo Springfield, IL **Appletree Stereo** Naperville, IL **Appletree Stereo** Elgin, IL Rockford, IL **Appletree Stereo Appletree Stereo** Normal, IL **Appletree Stereo** Peoria, IL **Appletree Stereo** Champaign, IL **Audio Advice** Raleigh, NC **Audio Dimensions** San Diego, CA Overland Park, KS Audio Professionals Omaha, NE Audio Professionals Audio Professionals Lincoln, NE **Audio Video Concepts** Winston-Salem, NC Atlanta, GA **Back Door Stereo DKL Sound Laboratory** Silver Springs, MD Wayzata, MN Esoteric Audio Santa Monica, CA **Executive Audio** Berlin, CT Fred Locke Stereo New Haven CT Fred Locke Stereo Wethersfield, CT Fred Locke Stereo

If you would like full information on Series 20, please send us the coupon below.

	8 Il Street nie, New Jers	,
	g <mark>circled</mark>	specs for the Series 20 C-21 Stereo Preamplifter
M-22 Class A-Stereo Power Amplifier	D-23 Multi-AMP Elec. Crossover Netwk.	M-25 Class AB Stereo Power Amplifier
F-26 Advanced Quartz C FM Tuner	A-27 Class AB Integrated Stereo Amplifier	F-28 Quartz FM Tuner
PLC+590 Quartz PLL Servo- Controlled Turntable	PA-1000 Carbon Fiber Tone Arm	U-24 Program Source Selector
Name		
Street		
City		
State	2	2ip
<mark>-</mark>		• • • • • • • •

#### AVAILABLE AT THESE FINE DEALERS

Garehime Music Company Hi Fi Haven **Innovative Audio Products** Jonas Miller Sound Lafayette Radio Electronics Listen Up Listen Up Metex International Music & Sound Natural Hi Fi Natural Sound Park Avenue Audio **Powerhouse Electronics Pro Audio** PUD's Sights & Sounds Sights & Sounds The Sound Company Spaceways Sound The Stereo Shop Summit Sights & Sounds Team Electronics Tin Ear Sound Company **Tri-State Electrical Supply** 

Las Vegas, NV New Brunswick, NJ Brooklyn, NY Beverly Hills, CA Rapid City, SD Denver, CO Evergreen, CO Laredo, TX Woodland Hills, CA New Philadelphia, OH Framingham, MA New York, NY Red Bluff, CA Sioux Falls, SD Albany, CA Chicago Heights, IL Oak Lawn, IL Minden, LA Annapolis, MD Martinez, GA Jefferson City, MO Sioux City, IA Reno, NV

Michigan City, MN

Editor

**Eugene Pitts III** 

**Assistant Editor** Kay Blumenthal

Design Frank Moore

**Design Assistants** Barbara D'Aprile Mark Collins

**Production Manager** Margaret Zibelman

**Associate Editors:** Edward Tatnall Canby, Bert Whyte Senior Editors: Richard C. Heyser, B. V. Pisha Howard A. Roberson

#### **Contributing Editors:**

Tom Bingham, Herman Burstein, Geoffrey T. Cook, John Diliberto, Leonard Feldman, Joseph Giovanelli, Edward M. Long, C. G. McProud, George Pontis, Jon Sank, Donald M. Spoto, Michael Tearson, George W. Tillett, Jon Tiven

#### Vice President/Publisher Jav L. Butler



AUDIO is published monthly by North American Publishing Company, No co Irvin J. Borowsky, Founder and President Frank L. Nemeyer, Vice President/General Manager Joseph Florentine, Chief Financial Officer R. Kenneth Baxter, Vice President/Manufacturing Vijay Chowdhry, Production Director Jack Maxson, Promotion Director Betty Brodsky, Subscription Promotion Director Mary Claffey, Vice President 5. O. (Shap) Shapiro, Circulation Consultant Jean Davis, Circulation Manager Dorothy Yockey, Subscription Fulfillment Manager ADVERTISING SALES Jay Butler, Vice President/Publisher, 545 Madison Ave., New York, NY 10022 Telephone (212) 371-4100

East Coast Sales Office: Laurel Carr, 545 Madison Ave., New York, NY 10022 Telephone (212) 371-4100

West Coast Sales Office: Jay Martin, 17000 Ventura Blvd., Encino, CA 91316. Telephone (213) 788-9900.

Classified Advertising: Carolynn Sumner, 401 North Broad St., Philadelphia, Pa 19108 Telephone (215) 574-9600

Continental European Representative: V. B. Sanders, International Publishers Advertising Service, Raadhuisstraat 24, P.O. Box 25, Graft-De Ryp, Holland Telephone, 02997-1303

England: The Paul Singer-Lawrence Media Group, 54 Burton Court, London SW 3 SY4, England. Phone, 01-730-3592

World Library Congress Number 155N0004-752X

Dewey Decimal Number 621.381 or 778.5

Editorial Contributions are welcomed but should be accompanied by return postage. Submissions will be handled with reasonable care, but the publisher assumes no responsibility for return or safety of manuscripts, photographs, or artwork. Printed in U.S.A. at Columbus, Ohio. Second-class pos-

tage paid at Philadelphia, PA and additional mailing offices. USPS Number 036-960

U.S. Subscription Rates: 1 year \$12.00, 2 years \$22.00, 3 vears \$30.00

Other Countries: 1 year \$18.00, 2 years \$34.00, 3 years \$49.00.


Back issues, when available, \$5.00 postpaid.

Audio Publishing, Editorial, Subscription, and Advertising Production offices, North American Building, 401 North Broad St., Philadelphia, PA 19108.

Telephone: (215) 574-9600

Postmaster: Send Form 3579 to above address

Enter No. 32 on Reader Service Card



### INTRODUCING THE EMPIRE EDR.9 PHONO CARTRIDGE. IT SOUNDS AS GOOD ON A RECORD AS IT DOES ON PAPER.

#### It was inevitable . . .

With all the rapid developments being made in today's high fidelity technology, the tremendous advance in audible performance in Empire's new EDR.9 phono cartridge was bound to happen. And bound to come from Empire, as we have been designing and manufacturing the finest phono cartridges for over 18 years.

Until now, all phono cartridges were designed in the lab to achieve certain engineering characteristics and requirements. These lab characteristics and requirements took priority over actual listening tests because it was considered more important that the cartridges "measure right" or "test right"-so almost everyone was satisfied.

Empire's EDR.9 (for Extended Dynamic Response) has broken with this tradition, and is the first phono cartridge that not only meets the highest technological and design specifications—but also our demanding listening tests—on an equal basis. In effect, it bridges the gap between the ideal blueprint and the actual sound.

The EDR.9 utilizes an L. A. C. (Large Area Contact) 0.9 stylus based upon-and named after-E, I, A, Standard RS-238B. This new design, resulting in a smaller radius and larger contact area, has a pressure index of 0.9, an improvement of almost six times the typical elliptical stylus and four times over the newest designs recently introduced by several other cartridge manufacturers. The result is that less pressure is applied to the vulnerable record groove, at the same time extending the bandwidth—including the important overtones and harmonic details.

In addition, Empire's exclusive, patented 3-Element Double Damped stylus assembly acts as an equalizer. This eliminates the high "Q" mechanical resonances typical of other stylus assemblies, producing a flatter response, and lessening wear and tear on the record groave.

We could go into more technical detail, describing pole rods that are laminated, rather than just one piece, so as to reduce losses in the magnetic structure, resulting in flatter high frequency response with less distortion. Or how the EDR.9 weighs one gram less than previous Empire phano cartridges, making it a perfect match for today's advance, low mass tonearms.

But more important, as the EDR.9 cartridge represents a new approach to cartridge design, we ask that you consider it in a slightly different way as well. Send for our free technical brochure on the EDR.9, and then visit your audio dealer and listen. Don't go by specs alone.

That's because the new Empire EDR.9 is the first phono cartridge that not only meets the highest technological and design specifications-but also our demanding listening tests.

Empire Scientific Corp. Garden City, N.Y.11530



### The Apt/Holman Preamplifier

provides enduring value.



The design of the Apt/Holman Preamplifier occupied literally manyears of new research into those factors which are important to the reproduction of music. A great deal was learned about the effects of the various parts of a modern highfidelity system and how they interact.

These results guided the development of new circuits which together yield uniquely flexible and complete control over the program material, while delivering the best possible sound under the widest range of system conditions.

You can learn more about the Apt/Holman Preamplifier from your Apt dealer, whose name we will be glad to send you.

In addition, the Owner's Manual (often called the best for any high fidelity product) is now available by use of the coupon below. A Technical Paper set is also available detailing the published research that went into the design.

#### Apt Corporation

Box 512 Cambridge, Massachusetts 02139

□ For a brochure and the name of your local dealer.

For a set of review reprints.

□ For an Owner's Manual, please send \$4 (\$5 foreign).

□ For a set of six technical papers by Tom Holman, please send \$2 (\$3 foreign).

Name \_\_\_\_ Address

Joseph Giovanelli

#### *,* ,

### A.C. Adaptors

Q. Can the a.c. adaptors, such as those sold for portable radios, calculators and recorders, be left plugged in for long periods of time when they are not being used?—James R. Henderson, Victoria, B.C., Canada

A. It is only in those instances where the adaptor serves something like an intercom, which must be ready for service at any time, that I recommend these adaptors be left plugged in when not actually in use.

These a.c. adaptors are actually complete power supplies and are comprised of a stepdown transformer, a rectifier system, and the necessary filter capacitor. When one of these devices is operated, there is some heat generated by the stepdown transformer which will not be significant unless the filter capacitor should short out. When this occurs, the transformer will run excessively hot and might cause problems.

Keep in mind that when the device is plugged in, but not feeding a suitable load, the voltage developed across the filter capacitors will be higher than the nominal output voltage of the a.c. adaptor. If the filters are made to operate at or close to their maximum ratings, this high voltage remaining across the capacitor for extended periods of time could cause a short circuit.

#### "Popping"

Q. My component system develops a "popping" noise in my speakers every five minutes or so. It sounds like a static discharge. It is heard whether my amplifier's mode switch is on FM, Tape, or Turntable.

What do you suggest that I try in the way of trouble-shooting? The people in the store where I bought my system said, "let it get worse, and then the technician has a better chance of finding the problem."—Tuck Krehbiel, Cincinnati, Ohio

A. It will be hard to locate your "popping" problem because of its intermittent character, and that is why your dealer was reluctant to attempt servicing the equipment until such time as the symptoms become more constant. This is probably to your advantage inasmuch as this kind of servicing can be expensive. Where a problem occurs more or less constantly, it is simpler to track down and, therefore, less costly to solve.

You do know something about this problem, however. For instance, you know that the problem is not located in the early phono stages of the equipment. You know this because it occurs even when these stages are switched out. It is located in stages common to the rest of the input functions. You did not state whether or not the condition exists in just one channel. If the condition exists in both, you know that the "popping" is the result of some common component, and power supply or decoupling elements would be suspect. This condition could also indicate that the "popping" is external to your system. Transient voltage changes on the power line often cause this condition. Various filters are available which can suppress such interference.

Poorly soldered connections or minute cracks in the circuit "lands" could also cause the problem. Resolder suspicious joints.

Try signal tracing. Use a second amplifier to enable you to listen to the output from various stages in the defective equipment. Feed the input of this second amplifier via a blocking capacitor. This will allow you to make direct connections to collectors where this is necessary. Work your way from the input selector switch to the output of the defective channel. When the "popping" is heard in both amplifiers, this means that you have reached the output of the defective stage. You can then investigate the components in that particular stage. The ultimate source of the problem can be anything from defective semiconductors to defective capacitors, resistors, or even solder or circuit foil problems. А

If you have a problem or question about audio, write to Mr. Joseph Giovanelli at AUDIO Magazine, 401 North Broad Street, Philadelphia, PA 19108. All letters are answered. Please enclose a stamped, self-addressed envelope.

### If Technics RS-1500 meets the high standards of A&M Records, why did we improve it?



After the music is recorded, and before it becomes a recard, how do the top executives of A&M Records listen to Peter Frampton, Chuck Mang one, and their other stars? On the Technics RS-1500. Why? Because of its outstanding frequency response, constant top speed and low wow and flutter. In Fact they were so impressed, A&M Records bought seven more.

Now, with Technics **KS**-1520, you can have the same performance A&M Records has with the RS-15CO, plus these extra features studios want. Like adjustable front panel bias and equalization contrals. A 1kHz/10kHz restore oscillator for accurate equipment checks. The precision of ASA stancard VU meters with a -10dE sensitivity selector. A Cue/Edit switch for quick, safe edits. And balanced low-impecance, XLR-type output connectors to match other widely used broadcast and studic equipment.

Like all our open reel decks, the FS-1520 has Technice "Isolated Loop" tape transport system. By isolating the tape from external influences, our "Isolated Loop" minimized tape tension to a constant 20 grams. This not any provides extremely stable tape transport and low head wear, it also reduces modulation noise to the point where it's detectable arly on scphisticated testing equipment.

Electronically the RS-1522 is equally saphisticated. And the reasons are as simple as IC full-logic contrals. A highly accurate microphone amplifier FET mixing amplifier. And separate 3-pasition bias/EQ selectors.

The RS-1520. It meets the high standards of A& M Records for the same reasons the RS-1500 does: FREQ. RESF: 30-30,000Hz,  $\pm$ 3dB ( $\pm$ 10dB rec. level) at 15ips. WOW & FLUTTER: 0 C18% WRMS at 15ips S/N RATIO: 60dB (NAB weighted) at 15ips. 3EPARAF ON: 50dB. STARFUP TIME: 0.7 secs. SPEED DEVIATION:  $\pm$ 0.7% with 1.0 or 1.5 mill tape at 15ips. SPEED FLUCTUATION:  $\pm$ 0.7% with 1.0 or 1.5 mill tape at 15ips. PITOHICONTFOL:  $\pm$ 5%. TRACK SYSTEM: 2-track, 2-channel recording, playbook and ercse. 4-track, 2-channel playback.

RS-1520. A rare zon binct on of audic technology. A rare standard of audic excellence.



Enter No. 43 on Reader Service Card

### **Donald Aldous**

Despite the gloomy forecasts of some hi-fi industry pollsters, British audiophiles are still spending considerable sums of money on their hobby. Certainly the success of the Spring Hi-Fi Exhibition, held at the end of April in London's Cunard International Hotel, served as a pointer to the sustained enthusiasm of the hi-fi devotees here in the United Kingdom.

Let's take a look at several of the "top-of-the-market" loudspeakers re-vealed at this show. The first of a new series of B & W loudspeakers, Model 801, was seen in an early format at last winter's Consumer Electronics Show in Las Vegas. It has been designed as a professional monitor system produced using totally new facilities (such as laser interferometry and computer optimization) linked to the most comprehensive tests and guality control checks. In fact, each model manufactured will have factory documentation filed, based on tests in the company's new anechoic chamber at their Worthing, Sussex, factory. This chamber has cost some \$100,000 and will be completed during September; in the meantime the firm's existing R & D anechoic chamber will be used for the tests.

"Professional Monitor" is a muchabused description, but John Bowers and his team have used a design brief that calls for a linear free-field amplitude response from 30 Hz to 20 kHz. with minimum deviation horizontally and vertically, to provide a uniform sound picture to a group of listeners. And, of course, such a monitor must have no coloration and be free from audible distortion. Another feature of the specification is an ability to handle sound levels of 106 dB in environments of up to 200 m3 (that is, 7,000 ft.3) capacity. Physical size was not laid down, other than a general requirement that the new 801 be large enough for studio work and yet remain attractive enough from a domestic furniture viewpoint.

The full design story is too lengthy for publication in this column, but the speakers involved are a bass driver of 270-mm diameter with a thermo-plastic, PVA-coated cone and 50-mm diameter voice-coil; a midrange driver with 100-mm diameter, aromatic polyamide-fiber matrix cone, and 25mm, phenolic-bonded, aluminumlined voice-coil, plus an HF driver with a 26-mm multifilament, polyesterweave domed diaphragm. The LF system is a closed-box acoustic suspension design with a resonance of 37 Hz and a system Q of 0.7 (i.e., -3 dB at the resonance frequency). Its power handling spec is a minimum of 50 watts into 8 ohms with no upper limit.

As we all know, unfortunately, with the growth of transistor amplifiers, the wattage and destructive power of amplifiers has rapidly increased. In fact, power outputs between 100 and 350 watts are not uncommon, and without some form of protection almost any loudspeaker can be destroyed by the simple act of, say, removing a phono plug with the preamplifier gain control advanced. Fuses are not a complete answer, but B & W's Steven Roe has developed an overload protection circuit that senses the peak voltage applied to each driver. It has individual adjustment for each such voltage, and the time constant at which the trip will operate is individually adjustable. If any of these predetermined parameters are exceeded, the trip circuit operates and the loudspeaker is disconnected from the audio supply. The reset button restores operation. Envi-Continued on page 95



### We found the optimum pivot point before the others even knew it was missing.

Most manufacturers are content to determine tonearm pivot points by trial-and-error. And many tonearms are so susceptible to external vibrations that you have to tiptoe around the turntable.

With Sansui's Dyna-Optimum Balanced (DOB) tonearms, based on our Optimum Pivot Point principle, the transmission of vibrations is dramatically reduced to give you more freedom to enjoy your music. It's used in our new, fully automatic direct-drive FR-D4 and FR-Q5.

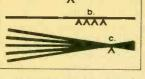
Here's how the DOB works: Put a pencil on a

table. Wiggle one end back-and-forth. The other end will move; but a certain point will not. This is the **Optimum** Pivot Point,

non-existent, so the stylus is



With no relative motion between the point and the arm support, effects from external forces are minimized. Friction is almost



a...Center of Mass. Starting point for conventional tonearm designs.

**b.** Typical trial-and-error pivot points, usually placed close to 0. so that counterweight is not too heavy, tonearm not too long.

C. Sansul's Optimum Pivot Point. Calculated mathematically as a function of length and mass. The most stable point.

free to trace every part of the groove. We also added a special decoupling device and a unique counterweight for optimum tracking.

A patent is pending on Sansui's brushless DC motor used in the FR-D4 and FR-Q5. And with the Quartz-PLL system of the FR-Q5 and the special speederror detection/correction system of the FR-D4, wow and flutter, speed accuracy and signal-to-noise specifications are outstanding. All operations are computer-controlled using the latest LSIC technology. The computer even knows to shut off the motor if you forget to unlock the tonearm clip.

To make the FR-D4, FR-Q5, as well as the budget-priced direct-drive FR-D3 even more convenient, we put all the controls up-front, outside the dustcover.

Ask an authorized Sansui dealer to demonstrate our new turntables. Listen closely and you'll hear what the others are missing.

#### SANSUI ELECTRONICS CORP.

Lyndhurst, New Jersey 27071 • Gardena, Ca. 90247 Sansui Electric Co., Ltc., Tokyo, Japan Sansui Audio Europe S.A., Antwerp, Belgium In Canada, Electronic Distributors





Enter No. 30 en Reader Service Card

### **Edward Tatnall Canby**



A great many Audio Engineering Society members last March were aware of the presence in Brussels, at the AES winter convention, of a man whose familiar initials were BBB. It was only the usual. As always, he was everywhere, indefatigable, seeing everybody, highly visible. And as usual he presented a paper — what AES convention has he ever missed, and did he ever *not* present a paper or two?

This one, though, was perhaps more than the usual. Somewhat as in Einstein's unified field theory, BBB here aimed to set forth an overall theoretical system for multichannel sound in both recording and broadcasting, in the taking down and the playing back, incorporating all the presently variable approaches towards an "en route" broadcast signal as presently designated - 4-4-4, 4-3-4, 4-2-4 - plus conventional mono and stereo and SCR and, of course, every aspect of the disc process. A huge theoretical package and, as the ultimate synthesis of this man's work over many years, it must have impressed even those who might not go along with the system itself by its sheer elegance and comprehensiveness

12

BBB also received a new honor at Brussels this year, on top of many others. He became an honorary horseman. A chevalier of the ancient Order of the Knights of the Star of Peace, an organization founded in 1229 when knighthood was in flower and quadraphony quite unknown. This must have tickled him pink. Some horseman! Fortunately, there was no need to mount an actual horse.

As always, BBB came back home full of verve and immediately got to work preparing his Brussels paper for wider distribution, to the American audio press and to all other possibly interested parties including, of course, the most important party of all, the FCC in Washington, which has a few outstanding little matters to decide in this very same area. The FCC has been hearing regularly from BBB for perhaps a bit longer than some of its members might wish. Few engineering minds in the U.S. could match BBB's steely ability for careful, guiet, and logical argument — of the sort that one challenges at considerable risk. I do not think I would ever have wanted to be in the line of BBB's technical fire. Not even as an FCC member. Behind that courteous European politeness was a will of incredible intensity and the mind power to match. Was it diamond drill or bulldozer? A judicious bit of both.

The final BBB paper was ready for mailing only a week or so after the Brussels AES, more than 30 pages of closely reasoned text, diagrams, formulae with derivations, and reference listings. My own copy was sent out from BBB's "retirement" office. Audio-Metrics, Inc. (which consisted of his front living room plus facilities in his old nearby laboratory haunts in Stamford, Connecticut), on Wednesday, March 28, 1979. Enclosed was a signed, personal note from BBB. Page 5 of the paper was missing — the only indication of any haste, and surely not his haste. I got it later on. On that very day, Benjamin B. Bauer suffered his second and fatal heart attack. After a typically optimistic and even cheerful several days in the hospital, where he happily found himself in the charge of a personable physician, Ben Bauer died on Saturday, March 31. It was barely two weeks after the Brussels convention. So he made it — by a hair. He must have known the risk.

#### Patents by the Score

As most of us know, BBB was for many years out in the Midwest with Shure Brothers, doing major work on microphones, in our field, and later in phono pickups, predecessors of the present-day Shure line. There was that sensational "dart" arm and cartridge, a long, thin, tapering arm with an incredibly tiny cartridge in its drooping nose, independently sprung; the arm moved sidewise only, the tiny head moved up and down. (Well, if an arm can have a head, it can have a nose .) There was a cybernetic problem with this arrangement. To raise the stylus, you pushed downwards on a button, a motion so unnatural for the human mind and fingers that most people just grabbed the arm itself and dragged the point sidewise over the grooves. No damage but an awful squawk. I doubt if this aspect was a BBB idea.

The most important of BBB's earlier inventions (he pulled down some 75 U.S. patents) was the original singletransducer, cardioid dynamic microphone, 'way back in 1937, making use of the phase-shift principle, or what I like to call re-entry, to cancel out signals coming from the sides. It is, of course, fundamental to the cardioid style of miking today and therefore fundamental to the art of recording and broadcasting. How directly prophetic of later Bauer developments along phase-shift lines! Culminating in the ultimate BBB consolidation, the 1979 Brussels paper.

In 1957 BBB came east to join CBS Laboratories and from thence onwards his activities spread and multiplied into the infrared and the ultraviolet.One never knew quite what he was up

# TS BO

JBL's new L150 takes you deeper into the low frequencies of music without taking you deeper into your budget. This short-tower, floor-

standing loudspeaker system produces bass with depth, power and transparency that comes incredibly close to a live performance.

A com-

pletely new 12" driver was created for the L150. It has an innovative magnetic assembly, the result of years of research at JBL. It

uses a stiff, heavy cone that's been coated with an exclusive damping formulation for optimum mass

and density. And it has an unusually large 3" voice coil, which aids the L150's efficiency and its ability to respond to transients



(peaks, climaxes and sudden spurts) in music.

There's even more to the L150's bottom – a 12" passive radiator. It looks like a driver but it's not. We use it to replace a large volume of air and

contribute to the production of true, deep bass. Bass without boom.

If you're impressed with the L150's lows, you'll be equally impressed with its highs and mids. Its powerful 1" high-frequency

dome radiator provides wide dispersion throughout its range. And a 5' midrange transducer handles high volume levels without distorting.

The maximum power recom-mended is 300 watts per channel. The L150's other attributes include typical JBL accuracy —the kind that recording professionals rely on. Maximum power/flat frequency response. High efficiency. And extraordinary time/ phase accuracy.

Before you believe that you can't afford a floor system, listen tc an L150. While its bottom is tops,

its price isn't. James B. Lansing Sound, Inc., 8500 Balboa Boulevard, Northridge, CA 91329.

## **YBL**

# Yamaha, the industry

When we set out to improve on our industry-acclaimed receivers, we knew we had a tough task ahead of us. How do you top being the first in such precedentsetting developments as built-in moving coil head amps, negative feedback MPX demodulators, pilot signal cancellation circuits, and the same amazingly low distortion throughout our entire line? After much continuing research, effort and unique care in design, we have the answer. It's called the CR-2040, the first in Yamaha's new line of receivers that does what only Yamaha could do. Outdo ourselves.

Unique continuously variable turnover tone controls. This unique Yamaha innovation gives you the tonal tailoring characteristics of <u>both</u> a parametric and a graphic equalizer. Without the added expense of having to purchase either. For Instance, in addition to boosting or cutting the bass control  $\pm$  10dB, you can also vary the turnover frequencies between 100 & 500 Hz to compensate for speaker deficiencies, room anomalies, etc., for unparalleled tonal tailoring flexibility.

**Built-in moving coil head amp.** More and more listeners are discovering the beautiful experience of music reproduced with a moving coil cartridge, such as Yamaha's newly introduced MC-1X and MC-1S. Discover this exquisite pleasure for yourself with the CR-2040's built-in moving coil head amp. This ultra-low noise head amp provides an ultra-quiet 86dBS/N ratio

### Continuously variable loudness contour.

This control compensates for the ear's decreased sensitivity to bass and treble tones at low volume levels. And you're not just limited to compensation at only one specific volume setting as with other manufacturers' on/off-type loudness switches. The Yamaha continuously variable loudness contour assures you of full, accurate tidelity at <u>any</u> volume setting you choose. Another Yamaha exclusive!

Automatic operation. Without a doubt, the Yamaha CR-2040 is one of the most automated receivers in audio history. Instead of fiddling with dials and meters, you can sit back and let the automatic circuits do the work. Or, if you choose, manually override the circuits. Take the AUTO-DX circuit, for instance. We developed IF bandwidth switching for our worldacclaimed CT-7000 tuner. Now we've gone even further by improving this circuit so the receiver <u>automatically</u> chooses the correct bandwidth (local or DX) for the least noise. Working with this circuit is the AUTO BLEND circuit which eliminates annoying FM hiss to

NATURAL SOUND STEREO RECEIVER CR-2040



YAMAHA

to assure you of capturing all the high-end detail and imaging the MC experience affords. All you'll miss is the extra expense and added noise of an outboard head amp or step-up transformer.

Independent input and record out selectors. If you're a tape recording enthusiast, this feature is something you won't want to be without. It lets you select the signal from one program source to send to the REC OUT terminals for recording while you listen through your speakers to an entirely different program chosen on the INPUT selector. You can also dub from one tape to another even while listening to an entirely different program. It's another example of why Yamaha is the industry leader. We build in what the others can't even figure out. make previously unlistenable stations more clearly audible. All without your lifting a finger. And Yamaha's exclusive OTS (Optimum Tuning System) automatically locks in and holds the desired station when you release the tuning knob.





# leader...leads again!

### Advanced circuitry. All these advanced

features are backed by the most advanced internal circuitry imaginable. Like the auto tracking pilot signal canceller. Yamaha invented pilot signal cancellation and now we've improved it further. A special circuit not only senses the incoming 19kHz pilot signal (which is a part of FM broadcasts), it also <u>automatically</u> tracks any signal fluctuation which might occur. This assures you of complete pilot signal cancellation for interference-free FM listening. Yamaha does it again!

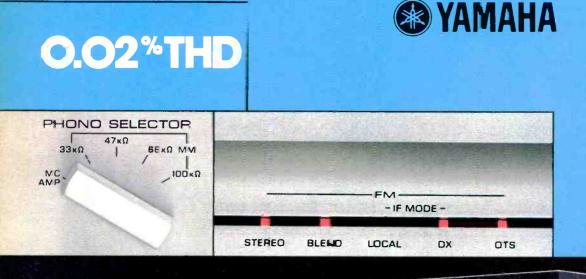
The all DC power amp section pours out a massive 120 watts per channel, both channels driven inta 8 ohms, from 20Hz to 20kHz, with THD and I.M. an astronomically low 0.02%. That's a new low, even for Yamaha. And to keep tabs on all this pure power there's a twin LED power-monitoring system—green to indicate half power, red to indicate an overload condition.


The tuner section has a Yamaha-exclusive Direct Current-Negative Feedback—PLL MPX IC providing excellent phasing of the high frecuencies for superb stereo separation and clearer sound. Our efforts to bring you the finest sound possible know no limits. **Human engineering.** As incredibly advanced and complex as the CR-2040 is, it is incredibly simple to operate. The front panel is arranged in a clean and logical manner with the larger primary operational controls located on the central forward panel, and the smaller tone-tailoring controls located on the lower panel. It takes a minimum of effort to set up the CR-2040 for maximum listening pleasure.

The functionally beautiful front panel is complemented by the beautifully functional ebony grain veneer cabinet. The elegant appearance of ebony is the perfect finishing touch to the extraordinary CR-2040.

And the CR-2040 is just one of a whole new line of receivers from Yamaha. Each one offers, in its class, the ultimate In features, performance and pure musical pleasure. Visit your local Yamaha Audio Specialty Dealer and see and hear for yourself how we've outdone ourselves. He's listed in the Yellow Pages. Or write us: Yamaha, Audio Division, P.O. Box 6600, Buena Park, CA 90622.

From Yamaha, naturally.





to. I remember one notable occasion (for me) when I became a temporary Bauer guinea pig. Under Ben's benevolent direction I was taken to a local Stamford indoor swimming pool and immersed in about 12 feet of water, with headphones on. There was an athletic CBS guard, too, in case I conked out, which I didn't. I can still swim my 50 feet under water minus snorkel or aqualung. Down at the bottom of the pool I was fed headphone signals and asked to point to their apparent source. The signals had been processed in such a way as to simulate ordinary airborne acoustic signals. Inside the phones, there were air pockets for ordinary dry-land-type binaural hearing. This was merely a bit of fundamental research, the sort that must cover all bases, however obvious. Of course I heard the signals exactly as I would have on shore, but this had to be proved. So I vigorously pointed to the left and to the right, but not towards the front (!) and then came up for a hot shower. My normal binaural experience, if in an odd location.

Note in passing that this, too, was based on timing differences as between two listening ears and upon directional selectivity in sound reproduction. One way or another, that was the focus of Bauer's engineering life over a span of 40 years and more. SQ was merely the late-late product of phase preoccupation, though it was what most of us will remember first.

### **Movers and Doers**

With long-time friends, I have a curious habit of forgetfulness of the past. I have not the slightest recollection of my first meeting with BBB. Nor, for that matter, with that other and closely related (corporately) CBS leader, Dr. Peter Goldmark. Curious, too, in a larger scale of reference, that CBS, grand and omnipotent combine of communications corporality, should have taken on two such far-seeing and original engineering leaders of similar backgrounds. Both came out of Europe, Goldmark from Hungary, Bauer out of Russia via Cuba; both inherited an unmistakable degree of Old-World culture and manners and

to the day of their respective deaths so near in time — spoke with the faint remains of a European accent. Eventually, of course, they became more American than most Americans, joining a whole group of similar powerhouse types from the ancient lands who made their mark at the very top in American communications biz. (To give good credit to the CBS Opposition, we might mention Gen. Sarnoff of RCA.)

These men, as we always put it, were movers and doers. But in a higher sense they were also out of a background of culture, however distantly, that was totally unlike that of our native Edisons and Henry Fords. These were better, more meticulous engineers, if not greater geniuses, more rigorous in their science but also far wider in their range of view. It was no accident that so much of the audiorelated work of both Goldmark and Bauer was based to a really surprising extent on the demands of European classical music in all the

aspects of its

3 10

RB

MONO

X.5

reproduction — and this held true from the innovation of the Goldmark LP record and "360 degree" Columbia phonograph (anybody still remember that one?) right through to the final Bauer matrix configurations of SQwith-logic, and that ultimate consolidation of this year at Brussels which he called USQ.

If I may say so, I have often suspected that with these men CBS must have sometimes thought that it had bitten off a bit more than it could chew. No doubt of their leadership and we do not need to hold the CBS hand in sympathy for a few little monetary losses here and there. The overall balance was emphatically favorable. But, however corporate minded they became, in their work both remained the purest engineers and scientists and, if you will, artists. Goldmark was from a distinguished musical family. Ben Bauer studied classical violin, as I discovered one day when I heard some remarkable fi coming from his living room and went in to find the man tossing off advanced fiddle exercises "live" on his own instrument. This peculiar combination of far-seeing aesthetic,

RE

RB

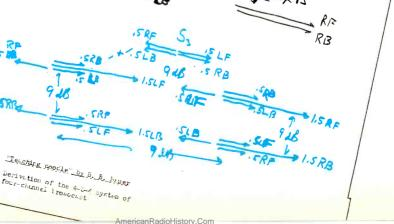
L

LE

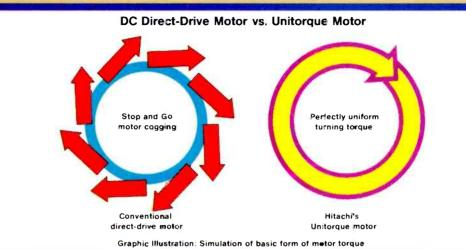
RF

RB

SUB Carrie



# Absolutely even torque through a full 360°



# Unitorque direct-drive turntable

HT-356

Hitachi's HT-356 Semi-Automatic Turntable is the epitome of accuracy. Its patented Unitorque motor has two star-shaped stator coils arranged for precise balance, even torque distribution and low temperature rise. Brushless, coreless and slotless, it eliminates cogging and vibration. And this directdrive marvel features quartz-locked control to keep platter speed free from deviation or drift, regardless of changes in load, temperature or line voltage.

Quartz is the most accurate frequency generating element known to man. Coupled with Unitorque's inherent smoothness, it leads to extremely low wow and flutter and virtually unmeasurable turntable rumble. 0.03% WRMS and a S/N ratio of 75 dB (DIN B).

This impressive performer also has front-mounted controls for full operation with the dust cover down. The Hitachi HT-356. It's the accurate choice.



Audio Component Division, Hitachi Sales Corp. of America, 401 West Artesia Boulevard, Compton, CA 90220, (213) 537-8383, Extension 228

of America, 401 West Artesia Boulevard, Compton, CA 90220, (213) 537-8383, Extension 22 Enter No. 12 on Reader Service Card

artistic, and scientific background with the doer-mover psychology meant that CBS as a whole was really rocked - pro and con - by these two, again and again; for both were, needless to say, consummate persuaders within the company, as well as outside it, and very much in that order. First, persuade the corporation execs to plank down X R & D millions; then persuade the public to buy the D via the press, Most of the press in our area can remember that relentless, if genteel, blizzard that came down upon us in favor of this or that CBS project from the Goldmark and Bauer offices, and

18

of course from every subsidiary branch of CBS Public Relations right down to the bottom. I would suggest that Bauer's persuasiveness was even more potent than his engineering logic. And equally so with Goldmark.

Not that these men were remotely alike in personality. During the very early LP days I used to go visit CBS Labs, which then squeezed itself into a floor of the old New York CBS building, and Dr. G. would take me out to some plush, private dining room nearby, where I would be treated to unimaginably wonderful food, plus a soft, deft, endlessly interesting lecture on

The Rec Ar		C IS Here!
Polk Audio is pleased the Real-Time Array R Monitor System. The R a perfectionist quality coherent, loudspeake compares in sound w world's finest and mos expensive speakers, AND is very efficient, goes very loud, handles lots of power, has excellent bass, looks great, and doesn't cost a fortune.	eference .T.A. 12 is , phase- er which ith the	
INC	REDIBLE SOUND	-AFFORDABLE PRICE

Monitor Series Loudspeakers

Polk Audio Monitor Series Loudspeakers, priced from less than \$100 each, are available at the world's finest hi-fi stores. Write us for complete information on our products and for the location nearest you. Polk Audio, Inc., 1205 S. Carey St., Balto., Md. 21230 Dept. B5

Enter No. 45 on Reader Service Card

the latest Goldmarkian developments. In later years, BBB would do the same but here it was some happily expensive suburban steak house in Connecticut where Bauer knew all the waitresses by their first names; and with his wife, we three would consume whole lobsters while I would again be subject to tablecloth and torn-notebook diagrams on every aspect of SQ and plenty more — see illustration.

### To Teach, Perchance to Learn

It was sheer education at its best, right from the top, a thing that could not ever be duplicated by an academic course, though that kind of organized study is equally important, obviously. I floundered (again — see illustration). But I learned.

I tried, I really tried, to ascribe ulterior motives. Yes indeed, both men were single minded about promoting their own wares. After all, I would very possibly "write them up." But to spend all those hours with a non-engineer tyro like myself who had no more to offer personally than a brain and a desperate interest to learn the impossible ---this was beyond the call of duty. And public relations. They were natural teachers, these two, and as a matter of fact in his "off moments" (say a mere 8 hours a day) Bauer often taught courses in engineering. I learned with dismay, last year after his first and warning heart attack, of his pleasure in a strenuous 1978 summer course at Pennsylvania and the welcome request that he expand the project for the next summer --- this one. Too much! He never stopped. And his satisfaction was clearly in seeing the advancement of others' knowledge and understanding. The very learning process itself. As is my own satisfaction, too, in a smaller way and in different areas. This, I may say, is the utter opposite of what I must call the "didn't you know?" attitude, which radiates disdain towards those who do not happen to know the same things as the radiator himself. What distinguishes the real teacher in every area is a respect for the un-knowledge of his students, of whatever sort, even including us reasonably intelligent souls in the hi-fi press. I have always cherished that sort of respect. And with it goes another, an equal respect for the things that one does happen to know which was given to me unstintingly. by Ben Bauer. We should realize by this time that leadership, greatness in this world, basically means humbleness of spirit.

Different personalities — yes. I never saw Bauer less than humble in the deepest meaning of that word. Gold-

AUDIO • August 1979

### A NEW PREAMP FOR THAT DISCERNING PERFECTIONIST WHO CAN APPRECIATE THE DIFFERENCE.

The new Phase 3000 Series Two was designed for that discerning music-lover who has a passion for accurate sound, an eye for elegant, yet functional design, a feel for craftsmanship, and an unfailing cetermination to maximize return on investment.

The Phase 3000 incorporates the atest technological advancements in preamp design. Transient overloading that plagues preamps has been virtually e iminated, whether amplitude, frequency, or slew induced. Now you can enjoy the flexibility, performance and features that are priced substantially higher in other equipment.

### CMOS LOGIC MEMORY SYSTEM

Most preamps use dated mechanical sw tching cevices that force signals to travel long, noisy, circuitous routes from the inputs, to the front \* parel, then

back to the outputs. Ours doesn't. The Phase 3000 uses CMOS-digital ogic to energ ze switching relays ocated where they belong, at the nout jacks. This shortens critical signal paths. Noise, hum, and the crosstalk" that's characteristic of mechanical switching is virtual y eliminated.

### WANT MORE?

A listening session with a pair of headphones will convince you just how much of a difference a true headohone amp makes. Turn the 3000 around, and see how easy it is to patch in your noise reduction unit.

Two complete taping circu ts allow you to copy between decks while istering to another source.


But we've done enough talking. If you're serious about state-of-theart performance it's time for you to dc some listening. See your Phase dealer.

### **SPECIFICATIONS:**

Distortion: less than 0.04%

- (20Hz-20kHz). Typically 0.005% @ 1kHz. Signal/Noise (IHF "A"): Phono 1-Moving Magnet: greater than 90dB re: 10mV input Phono 2—Moving Coil: greater than 78dB re: 1mV input
- Frequency Response: Phono-1/ Phono-2 deviation: ±0.3dB Tone Controls: High & Low Frequency
- controls with switchable turnover points.
- Volume Control: 22-position precision attenuator with plus or minus 0.5dB tracking. Low Filter: 18dB/octave below 15Hz.

Phase Linear Corporation 20121 48th Avenue West Lynnwood, Washington 08036






### PHONO CARTRIDGE FLEXIBILITY The two independent RIAA Fhono Stages elim -

nate all low-level switching. As a result, noise is reduced to theoretical limits. Phono 1 is designed to moving-magnet cartridges and has three selectable capacitance values.

Phono 2 is used with moving-co.I cartridges and has three selectable resistance values. The expensive outboard head amp usually required for a moving-coil cartridge is already built into the 3000

MADE IN USA, DISTRIBUTED IN CANADA BY H. ROY GRAY LTD. AND IN AUSTRALIA EY MEGASOUND PTY, LTD. Enter No. 46 on Reader Service Card

THE POWERFUL DIFFERENCE



Everyone deserves to get their money's worth, and with fine audio gear you should get your **ear's worth as well**. At Marcof, our goal is to build the finest sounding, highest quality audio products possible at realistic prices. The Marcof PPA-1 moving coil pre-preamplifier at \$120, is just that. Soon a new preamplifier and very unique cables will join the ranks. Ask your dealer.

If it's the finest in audio you're looking for, let he

help you.

Marcof 7509 Big Bend Blvd., Exclusive Canadian distributor: Electronics Webster Graves, MO 63119 Trans Audia Merketing

### Without The Audio Critic, you'll never know.

20

Which \$3000-plus speaker system produces sheer garbage instead of the true sound of music? And, on the other hand, which \$400 stereo power amplifier is almost as good as the world's best, regardless of price? What's wrong with nearly every phono cartridge and tone arm on the market today?

Without The Audio Critic, you'll never know. Other audio publications must kowtow to advertisers or, if they're noncommercial like The Audio Critic, their scientific grasp of the subject and their listening criteria are generally on the audio-store cowboy level. Only The Audio Critic has 100% respect for the laws of physics, combined with a complete, in-house laboratory facility plus a \$25,000 reference system for listening to new components under test.

Seven issues have been published so far; the last four are still in print. You may want to start your subscription with Number 6, which is a cumulative reference work with over 150 reviews. Send \$30 for 6 consecutive issues by first-class mail (no Canadian dollars, \$6 extra for overseas airmail) to The Audio Critic, Box 392, Bronxville, New York 10708.



Enter No. 7 on Reader Service Card

mark, at the glorious height of his fame, I thought rather enjoyed the perquisites and fringe benefits that come to the Big Boss. I will never forget the day when, happening to be at CBS for some other biz, I casually asked if I could stop by for a moment and see Dr. G., just for old times. It was at the apex of that glorious CBS development, EVR (TV recorded on film), and Dr. G. was IT. Braces of lowly minions took me in charge and I was granted the privilege of an INTER-VIEW, maybe for five minutes. I walked in and gaped — there he was, the Great God himself in his CBS heaven, behind a monstrous white desk so covered with phones and pushbutton consoles I could hardly see him, Rajah of Rajahs, the Panjandrum! Believe it or not, I began to laugh. Never saw such a preposterous sight.

"I didn't even ASK for an interview," I sputtered, "I just wanted to say hello — and *look* at you!" For a moment a black thundercloud arose. Dr. Goldmark could be pretty formidable when he wanted to. But a twinkle quickly appeared and he suddenly laughed, too, almost apologetically. Those fancy trimmings really did look sort of silly. How could I be expected to take them seriously?

Before his last and somewhat pensive speech at an AES banquet, long after EVR, he came up to me of his own accord in the preliminary cocktail hour, this time with no conceivable public relations in mind — simply as a human being. I was moved. Not so long after, he was killed in a hideous car accident.

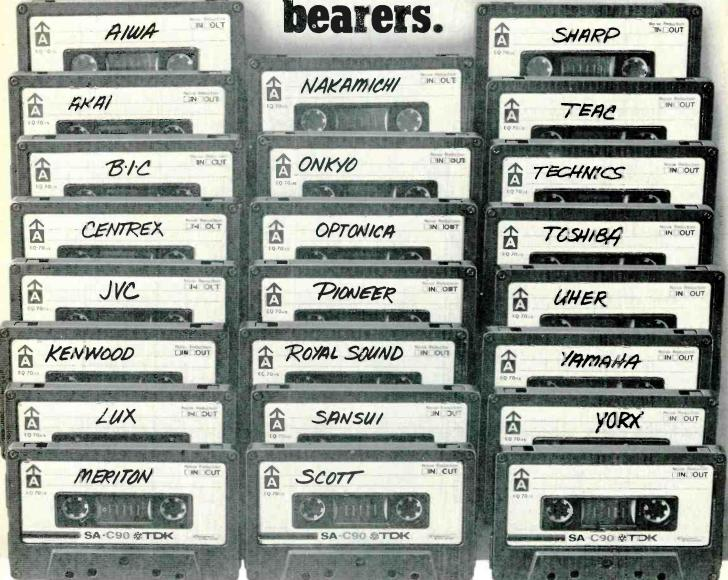
I am, of course, aware that from his position as an executive in a very large corporation Ben Bauer was able to wield great power in the long, frustrating war of the quadraphonic systems. I do not think he ever abused the engineering aspects of that power, and I know that he was always ready to meet arguments with the most detailed reasoning. I must say now that in private I did not myself necessarily go along with all aspects of the SQ system that I could judge and understand ---- that is, the audible, musical aspects. I did feel that there were other and reasonable premises and different values, if not always presented with the rigorous logic that was Bauer's. But now that he is gone, few of us are likely to challenge the sheer technical elegance of his conclusions. Enough! Even BBB's erstwhile foes are going to miss the excitement of the fight that is now over, for him.

Take a look at that Brussels paper it'll soon be around. USQ by BBB.

AUDIO • August 1979

Enter No. 19 on Reader Service Card

@ 1979 TDK Electronics Corp.



## The high bias standard.

In the past few years, these fine deck manufacturers have helped to push the cassette medium ever closer to the ultimate boundaries of high fidelity. Today, their best decks can produce results that are virtually indistinguishable from those of the best reel-toreel machines.

Through all of their technical breakthroughs, they've had one thing in common. They all use TDK SA as their reference tape for the high bias position. These manufacturers wanted a tape that could extract every last drop of performance from their decks and they chose SA.



And to make sure that kind of performance is duplicated by each and every deck that comes off the assembly line, these manufacturers use SA to align their decks <u>before</u> they leave the factory.

Enter No. 42 on Reader Service Card

mericanRadioHistory C

Which makes SA the logical choice for home use; the best way to be sure you get all the sound you've paid for.

But sound isn't the only reason SA is the high bias standard. Its super-precision mechanism is the most advanced and reliable TDK has ever made—and we've been backing our cassettes with a full lifetime warranty\* longer than anyone else in hi fi—more than 10 years.

So if you would like to raise your own recording standards, simply switch to the tape that's become a recording legend—TDK SA. TDK Electronics Corp., Garden City, NY 11530.



In the unlikely event that any TDK cassette even rais to perform due to a detect in materials or workmanship simply return it to your local dealer prite TDK for a free replacement.

### **Bert Whyte**

While video cassette recorders are still relatively new on the scene, and obviously the market for them hasn't even been scratched, it is amazing how many people have progressed through several generations of VCR units, adding the jazzy new programmable units or color cameras to their VCR set-ups. Now the latest enthusiasm is for the new portable VCRs, which with an appropriate color camera permits a vast broadening of VCR interests. With the ability to record a scene in full color and then get instant playback on your TV screen, this brings out the "ham" latent in everyone and "sells" the system far better than any salesperson.

For the past several months I have been enjoying using the nifty, new JVC VHS portable VCR and color camera. The system consists of the HR-4100 portable Vidstar VHS ½-in. video cassette recorder and the GC-3350 color camera with

22

Color Control Unit (CCU). The HR-4100 weighs in at 21 lbs. with its battery pack. The PBP-1 battery pack is a nickel-cadmium type which is rechargeable overnight via the AA-P41 battery charger. There is also an a.c. adaptor which supplies d.c. power to the VCR. A fully charged battery provides about three hours of recording time. For those who really ride this hobby horse, you can carry a spare charged battery, which can be changed in minutes. The VCR accepts standard VHS cassettes and permits up to two hours of recording with the 120 cassette. Being a portable design, the HR-4100 has a gyroscopic capacity so that the unit can be subjected to fairly abrupt motion without mechanical damage or recording malfunction. An aid, too, is that during fast-forward and rewind modes, the videotape is not wound around the head drum. The VCR has low wow and flutter thanks to a capstan servo system. There are finger-type pushbuttons for Play, Stop, Rewind, Fast Forward, Record, Pause, Audio Dub, and Eject. On the front panel are a digital counter with search button and pilot lights showing battery condition and dew conditons. The latter is quite important, since quite often the VCR will be used outdoors. An automatic dew protector automatically shuts off the VCR when the external temperature drops

rotary, slant-azimuth, twohead, helical-scan system to record the NTSC color signal. Tape speed is 1.31 ips, the signalto-noise ratio is better than 45 dB, and color resolution is 240 lines. Wow and flutter is spec'ed at less than 0.5 percent rms. Audio S/N ratio is rated at 40 dB, with a frequency response of 70 Hz to 10 kHz. There are jacks provided for mike input and earphones. I have found the HR-4100 to be mechanically reliable, with smooth operating controls, and while noise is hardly a factor outdoors, it is a quiet-operating unit. This VCR certainly is a neat and tidy package, thus qualifying as a portable unit, but 21 Ibs. gets to be a bit burdensome after awhile.

IVC makes a number of color cameras, and the GC-3350 model I have been using has some deluxe features. For one thing, this camera has an electronic viewfinder (in essence a tiny TV screen) which is far better than the usual optical viewfinder. The camera is equipped with a high-quality, 6-to-1 zoom lens, ranging from 12.5-mm wide angle to 75-mm telephoto. Aperture is a fast f 1.8. A lever is used to control the zoom, and I found it very smooth working. There are the usual focusing and aperture rings. With an adjustment, the lens can be set to Macro position and focus as close as four inches. The start/stop switch activates tape motion when the camera is connected to the HR-4100. The camera is equipped with a fairly sensitive omnidirectional condenser microphone. With the built-in sync signal generator, needless to say, picture and sound are in perfect juxtaposition. The camera actually plugs into the external Color Control Unit. This 2-lb. unit is largely responsible for the excellent color produced by this camera. The CCU has a color compensating switch which selects between outdoor, indoor, morning/evening or a manual position which permits further fine tuning of red and blue elements. As you might expect, in bright sunshine with the color temperature at 6500 degrees Kelvin, color quality of the image is at optimum, with highly saturated, clean, clear colors. Red is particularly well reproduced. The color system used in the camera is NTSC frequency multiplex type and uses 2% inch Vidicon tubes with electrostatic focus. The

IVC's HR-4100 is portable

but weighs a hefty 21 lbs.

below a predetermined threshold and

there would be a threat of condensa-

tion. A tracking control is provided to correct picture distortion during play-

back. The HR-4100 has a built-in r.f.

adaptor so that it can be played

through any TV set on the usual chan-

nels, 3 or 4. This VCR uses the JVC

AUDIO • August 1979

# What separates our separates from the boys.

### Two things, actually.

Number one, Sherwood separates are the only separates designed to outperform our receivers. Because we don't make a laundry list of products, we can concentrate on creating the most practical, reliable and audible design improvements in our tuners and amplifiers.

Like our S-32 CP Stereo Tuner and S-702 CP Integrated Amplifier.

The Tuner offers 50 dB stereo quieting from less than 38 micro volts of signal. That's station monitor-quality performance.

There's a multiplex noise filter to eliminate noise in weak FM signals and an output level control so you can match the volume levels of broadcasts and records.

And more.

The Amp gives you pre-amplifier outputs and power amp inputs. You get a phono section with THD of .008% (or less), 92 dB signal-to-noise ratio and subsonic filter. It's DC coupled with fully complementary circuitry in the amplifier section.

#### After we put them together, we take them apart.

The second thing that sets our separates apart from our competitors is the fact that we're the only maker of audio components to certify and notarize their performance in writing.

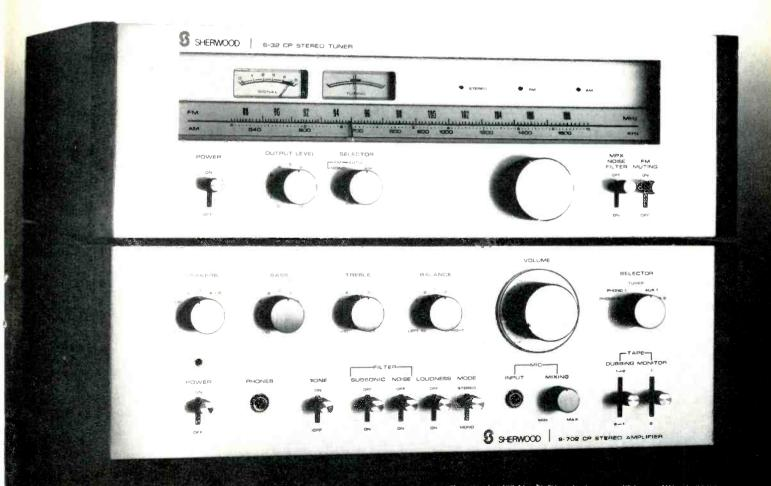
After production, every Sherwood Amp and Tuner is individually checked and adjusted for maximum performance under the supervision of the engineers who originally designed the model. With Sherwood Certified Performance<sup>™</sup> Separates, what you see in writing is what you hear. Certifiably. The result? Distortion-free sound that's music to your ears.

Sector and the sector of the s
SHERWOOD
Certified Performance Series
WODEL S- TOZCP SERIAL NUMBER: TOZ901172
is rated # 🙆 🗤 atti per channel iminimum RMS, into 8 ohms from 20 to 20,000Hz, with no more
than 0.2% Total Harmonic Distortion, and with no more than 0.2% Intermodulation Distortion
Total Harmonic Distortion at rated output:
20 Hr. 010 N 1KH4 005 N 20KH4 017 N
Power at rated Intermodulation Distortion75+arts
Phone Preamplifier Tatal Harmonic Distortion @ 100 milliholts, 1KHz input 🔒 🖉 🧟 👘
Phone Preamplifier Inpus Overload # 10,000Hz 1160 millivelts
I carbity that these are the results of my actual measurements made on the above referenced unit. All measurements were made with a line wittage of 120 VAC, a fixed speaker, more line of 8 phms and an antenna input impedance of
300 ohers. All ampirilie: pressuremyly are made yeth both thankels driven and jet "liferage of the two channels is the 👘
reported figure - Define a
Technician Musiker Martine Chamistle Conceptione Noticy Public
Sectored a second a debalance debala provide debala debala de la seconda debala de la debala debala de la seco

#### It all adds up to a sound deal.

A fine-tuned Sherwood Tuner and Amp with specs you can believe. Together, they make the hi-fi heart of a superb audio system with all of the flexibility and performance only superior audio separates can provide. And it won't cost you an arm and a leg to own them.





### • How close can hi-fi get to an authentic musical experience?

### Slip on new Audio-Technica Stereophones and hear for yourself.

If you want to find out how good the new Audio-Technica Stereophones really are, don't just compare them with other headphones. Put them up against the very finest *speaker* systems. But don't just listen to the equipment. Listen to the *music*. And be ready for a surprise!

Judged on the basis of flatness of response, freedom from distortion, transient response, sensitivity, and independence from room acoustics, these new dynamic and electret condenser models are perceptibly better sounding than speaker systems costing hundreds of dollars more.

And if you think that great performance can only come from heavy, bulky stereophones, get ready for another surprise. Our heaviest model is less than 7½ ozs. and our lightest is an incredible 4¾ ounces light. Comfort that lasts an entire opera if you wish.

For all the facts, send for our catalog. But for the revealing truth about stereophone performance, listen and compare at your nearby Audio-Technica showroom. It will be a great *musical* experience.

Model ATH-7 Our finest Electret Condenser with LED peak level indicators \$149.95

24

Model ATH-1 The moving coil dynamic stereophone that weighs just 434 oz.

AmericanRadioHistory Com



AUDIO-TECHNICA U.S., INC., Dept. 89A-1. 33 Shiawassee Avenue, Fairlawn, Ohio 44313

scanning system is 525 lines, 2:1 interlaced. Horizontal resolution is better than 400 lines, and S/N ratio is better than 45 dB. There is a Sensitivity control switch on the CCU with Normal for regular lighting situations or Up for low light. Minimum practical illumination that will give a reasonably exposed picture is nine foot-candles. When you look through (more appropriately, at) the viewfinder, there is an aperture setting guide with plus or minus indications and a "proper" center mark. A white marker should be centered for proper exposure, which is



### HR-4100, GC3350, and CCU.

accomplished by turning the aperture ring. Once you observe the contrast ratios of your image, and select that which you find pleasing, you are free of slavishly centering the aperture marker all the time. However, when you are zooming from the extremes of wide angle to telephoto and vice versa, unfortunately the camera does not have automatic iris control, and the aperture setting will vary with the focal length changes. The camera is really guite easy to use, and in conjunction with the HR-4100 produces outstanding, high-quality images on the videotape. Naturally, you are producing "direct" camera-to-VCR images, so there is none of the "hash,' "snow" or picture granularity which often afflicts transmitted television pictures. What a pleasure to see such clean, steady, beautiful color images.

As to what you can do with a portable VCR set-up like this, the list is endless . . . photograph your golf swing or tennis form by using a sturdy tripod if there is no one around to capture your style . . . show your son his booboos or heroic efforts at his Little League game . . . make a production of your local theater group. You can never run out of subjects, and, best of all, it's available for instant playback. I have found this JVC portable set-up to be of excellent quality, endlessly fascinating, and, I assure you, definitely addictive! At list prices, the system will be around \$2,700 . . . but think of the money you will save on film!

AUDIO • August 1979

### Perfection for the Professional

Drawing upon their unequalled 30 year leadership in magnetic recording technology, Tandberg's TD 20A open reel tape recorder extends their traditionally superior level of performance to even further limits---to even beyond the present capabilities of today's magnetic recording tape! This is due to Tandberg's exclusive ACTILINEAR Recording System, which not only provides up to 20 dB headroom margin over existing tape, but is specifically designed to be used with the new high coercivity tapes that will appear in the market in the near future-including the soon-to-beavailable metal particle tapes. No other quality open reel tape recorder can make this obsolescent-proof claim today.

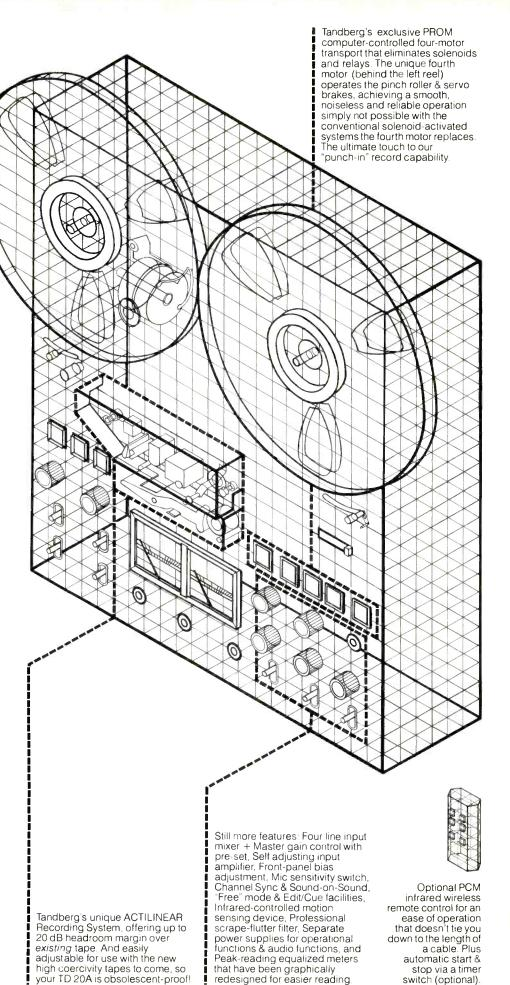
The ACTILINEAR Recording System's extremely linear frequency response ("ruler flat" according to some test reviewers) not only makes the TD 20A essentially immune to slew-rate limiting and transient intermodulation distortion (TIM), but also means better transient response and lower distortion overall.

Adding to the TD 20A's superior level of quality & performance is its unique PROM computer-controlled four-motor transport, as well as its many standard operating features that permit a degree of performance and control flexibility that you would expect only from Tandberg—the world leader in tape recorders.

Visit your authorized Tandberg dealer for a demonstration of the TD 20A. Check our *guaranteed minimum specifications* and rate them against any other manufacturer. Combined with the unsurpassed ease of operation & control, the TD 20A is probably more tape deck than you actually need. Isn't it the way things should be?

For your nearest dealer write: Tandberg of America, Inc. Labriola Court Armonk, N.Y. 10504





25

Enter No. 41 on Reader Service Card

mericanRadioHistory Corr

26



# Herman Burstein

### **Copying Dolby-Encoded Tapes**

Sussex · BN4 3GY · England

Q. What is the procedure when copying a Dolby-encoded tape to produce a Dolby-encoded copy?- David Rowland, Parlin, N.J.

A. There are two schools of thought on this. The first, and apparently preferred one, is that to obtain proper tracking (correct application of treble cut on low-level signals), you should play back through a Dolby decoder to restore a flat signal and then record through a Dolby encoder to make the dubbing. The second school of thought is that the less you tamper with an audio signal, the cleaner the final result will be. You would thus play the original tape without decoding, and copy this by recording without encoding. Accordingly, the copy will retain the original encoding.

I have tried both methods, and with my equipment and to my ears there is no obvious or consistent difference in results. With your equipment and your ears, however, there might be a difference.

### **External Dolby Hook-Up**

O. I am planning to buy an external Dolby unit. I'm wondering how to hook up this unit to decode FM Dolby broadcasts. Can the unit be put between my receiver and my open-reel tape deck, or would it be necessary to connect it between the preamp and amplifier sections of the receiver?-Scott MacGregor, Atlanta, Ga.

A. You apparently have two objectives: (1) To produce Dolbyized tape recordings for any signal source (FM, phono, etc.) and (2) to decode Dolbyized FM broadcasts. To meet the first objective, the Dolby unit must be placed between the receiver and the deck, utilizing the "tape-out" and "tape-in" jacks of the receiver. To meet the second objective, you need a switching arrangement that permits the decoding (playback) section of the Dolby unit to be connected to the FM signal. Quite possibly your deck provides such an arrangement, particularly if it is of the three-head type that permits simultaneous record and playback, as it will have a "tape-source" switch for monitoring. The switch can be set to the source position to accept the FM signal, and this can be processed through the decoding section of the Dolby unit. Altogether, the Dolbyized FM signal would be routed through the Dolby unit's recording section but with Dolby encoding off, through the tape deck (without otherwise operating the deck), through the Dolby unit's playback section with Dolby decoding on, and into your receiver via the "tape-in" jacks. In the case of non-Dolbyized FM broadcasts, you would play the FM signal straight through the receiver, without going through the above sequence.

### Storing Tape Recordings

Q. I have been led to believe that tape recordings should be stored carefully away from electric motors and electronic equipment lest the recordings be damaged by stray magnetic fields. But I have also read an article with a different view. It summarizes a 3M Company report to the effect that, apart from a magnet placed directly on a reel of tape, no electrical or magnetic device in the home is likely to damage the magnetic impression on a tape. Has anyone confirmed 3M's research? - Everett Young, APO New York

A. The 3M Company is one of the primary authoritative sources on magnetic tape recording, and I am inclined to trust their findings. Studies by the National Bureau of Standards have confirmed the point that only an extremely powerful magnetic field very close to the tape (a matter of a very few inches) will endanger the tape. That danger is erasure.

My own experience is that a very powerful electromagnet (ordinarily used as a bulk eraser) brought as close as about four inches from a reel of tape has no audible effect on the recorded sound.

It seems, altogether, that a safe rule would be to keep tapes at least six inches away from possible sources of magnetic fields, such as those emanating from motors, speakers, etc. If you want to be extra, extra safe, change the rule to one foot.

If you have a problem or question on tape recording, write to Mr. Herman Burstein at AUDIO, 401 N. Broad Street, Philadelphia, PA 19108. All letters are answered. Please enclose a stamped, self-addressed envelope.

AUDIO • August 1979

Enter No. 38 on Reader Service Card

# Our 120's do something unusual. They work.

maxell. Wol 12

min

Anyone who uses 120 minute cassettes knows the tape is not only a lot thinner than the tape in a 60 minute cassette, it's also more susceptible to stretching, buckling, and tearing. Yet few people realize the fault lies not

in the tape itself, but in poorly constructed

cassette housings.

At Maxell, we build our cassettes to higher standards than the industry calls for. We use heavy-duty styrene in our cassette housing, special guide rollers with precision steel pins and Teflon slip sheets. All of which help eliminate sticking and jamming.

So if you're looking for a 120, why look for trouble.

C120

Try Maxell. The two hour cassette that's guaranteed to work.

Forever.

Enter No. 20 on Reader Service Card

AmericanRadioHistory.Com

## The best-sounding headphones

# are also the most comfortable.

The Sennheiser HD 430's are so light you'll soon forget you're wearing them. But you'll never forget the sound. You'll hear, on your audio system, sound qualities you didn't know you had. Brilliant trebles, accurate mid-range notes. And the bass! Because of the unique Sennheiser Open-Aire® design, the bass no es come through with all the authority you'd expect to hear from the best concert seat in the house.

The HD 430's are only one of a complete line of

Sennheiser Open-Aire headphones – each designed to give you the best possible sound for your particular requirements. They're available at quality dealers across the country – just drop us a postcard for the name of the one nearest you.



... the one the dealers take home, themselves.

SENNHEISER ELECTRONIC CORPORATION: 10 West 37th Street, New York, N.Y. 10018, (212) 239-0190 Manufacturing Plant: Bissendorf/Hannover, West Germany **Bert Whyte** 

The annual Los Angeles convention of the Audio Engineering Society was later than usual this year, May 15-18, and unfortunately coincided with the gasoline shortage hysteria that swept California. While the 63rd AES Convention was bigger than ever, and set new records for the number of exhibitors, the gasoline crunch kept the attendance at about the same level as last year.

lust prior to the convention, May 11-13, UCLA Extension, in cooperation with the AES and Audio magazine, presented a seminar on "The Revolution in Home Entertainment: New Technology's Impact on the Arts." Chaired by Martin Polon, Director of Audio-Visual Services at UCLA, who was also the Chairman of the 63rd AES Convention, this symposium suffered a reduction in attendance as a consequence of the gasoline problem. Nonetheless, there was quite a respectable turnout, with the attendees ranging from engineers of the audio manufacturers, salesmen from audio retailers, inquisitive audiophiles, and even Wall Street analysts. Everything from digital recording through direct disc to the latest developments in speakers, amplifiers, tape technology, all aspects of video, laser communication, and satellite broadcasting. Finally, "Visions of the Year 2000" was presented by a panel of speakers which included Dick Heyser; John Eargle; Bart Locanthi of Pioneer Development Laboratory; Stan Ricker of IVC Cutting Center; Emil Torick, former President of the AES and a Director of the CBS

AUDIO • August 1979

Technology Center; Jeffrey Krauss of the FCC; Bruce Apar, Editor of Video magazine; John Dykstra, supervisor of special effects for "Star Wars" and producer of "Battlestar Galactica," and yours truly. As the first effort in what apparently will be an ongoing series, the symposium had some organizational rough-spots and awkwardness in presentation, but most participants felt the event was worth their time and enjoyed the lively repartee with the panelists.

As expected, some pretty "far out" ideas were in the scenario for home entertainment in the year 2000, with the consensus being that the home will have a central "media room," where at the punch-up of a program in a personal computer you command an incredible diversity of audio-visual sources, all presented in wall-sized three-dimensional holographs and 360-degree "live" sound. It was sort of ironic that this vision of the "brave new world" was being proposed in the midst of a gasoline crisis, since the energy requirements for this kind of installation and, indeed, many of the materials of the media complex itself are dependent on petroleum. It is obvious that, 21 years from now, we had better be operating on fusion power and have developed alternative materials for our "media rooms" or they will forever remain a fantasy. Martin Polon is to be commended for initiating this important new symposium and given a vote of appreciation as well for a smooth running AES convention.

As for the 63rd AES Convention, digital recording was as expected a prime topic, but rather surprisingly, not as dominant as in the past several conventions. Now I'm not saying that there is any diminution of interest in digital, merely that some of the manufacturers involved with digital equipment encountered problems which have delayed the debut of certain new digital products. For example, 3M's elaborate Inter-Technology Exchange (ITX, Ltd.) digital editing system evidently ran into a few "glitches," and it was deemed "not quite ready" for demonstration and subsequent production. Similarly, the long-anticipated debut of the Ampex digital recorder has been delayed. I believe they were guite close to its introduction, and, in view of this, perhaps we will see a special presentation of the recorder rather than endure the long wait until the November AES Convention at the Waldorf. However, counter to these unfortunate "no-shows" was the introduction of a new digital recorder from Technics; and an electronic editing console from Sony for its PCM-1600 digital recorder, an upgraded version of their original PCM-1 unit, now called the PCM-100, and a unique sampling rate converter, Model DSX-87.

The Technics open-reel digital recorder uses a closed-loop tape transport based on their by-now-familiar RS-1500. This system is a radical departure from anything previously shown by Technics and features an entirely new digital code format. Tape width is one-quarter inch, and tape speed is 15



### fact: the phono cartridge is the heart of hi-fi...

The hi-fi phono cartridge functions as the source of sound (the point at which the recording is linked with the balance of the hi-fi system)— therefore, its role in high fidelity is absolutely critical. Just as the camera can be no better than its lens, not even the finest hi-fi system in the world can transcend the limitations of an inferior cartridge. The cartridge represents a relatively modest investment which can audibly upgrade the sound of your entire record playback system.

Consult with your nearby Shure dealer who will help you select the Shure phono cartridge that is correct for your system and your checkbook. We especially recommend that you audition the Shure V15 Type IV. Discriminating critics throughout the world praise this cartridge as the new standard for faithful sound re-creation. It overcomes such everpresent problems as dust, static electricity, "hot" signals, and record warp that cause "clicks" or "pops." and distorted record reproduction. May we send you our brochure?



Shure Brothers Inc., 222 Hartrey Ave., Dept. H1, Evanston, IL 60204 In Canada: A. C. Simmonds & Sons Limited

Manufacturers of high fidelity components, microphones, sound systems and related circuitry.

Enter No. 35 on Reader Service Card

ips. It is claimed that this will permit one hour continuous recording on a 10½-in. reel. This recorder (as yet undesignated as to model number) uses 16-bit linear quantization with a sampling rate of 50.4 kHz. The unit uses the unique thin-film magnetic head for recording and a magneto-resistive thin-film head for playback. These thin-film heads are made by photoetching techniques similar to that employed in the manufacture of semiconductor devices. Because of this, uniformity of the heads is extremely high and costs comparatively low. This Technics recorder has four audio channels, but future formats would be 32 channels on one-inch tape and 48 channels on two-inch tape. Actually, there are 20 tracks on this quarter-inch tape ... four audio channels, and four tracks to record each channel (three data and one parity), and four auxiliary tracks for such things as SMPTE time codes and analog tracks which would permit cut-and-splice editing techniques. This machine uses the data block system, and one data block of each track consists of one word of sync. 14 words of data, and one word of CRCC (cyclic redundancy check code). One word consists of 16 bits for data and CRCC and 12 bits for sync. All this adds up to complete parallel processing for bit-error detection and dropout countermeasures. Dynamic range of this digital recorder is rated at better than 90 dB, with THD less than 0.05 percent, and a frequency response of 20 Hz to 20 kHz plus or minus a mere half of a dB. With the SMPTE time code that is recorded on one of the auxiliary channels, electronic editing and assembly is possible, although at present no editing system is available. A great deal of interest was shown in this Technics digital recorder, especially when it was announced that the price of the unit is expected to be about \$20,000, making it the least expensive 16-bit, fixed-head recorder thus far available. There, in fact, is the rub ... production of this recorder is not slated until the fall of 1980.

The new Sony DEC-1000 editing controller is a very sophisticated electronic editing and assembly unit for use with their PCM-1600 digital audio processor and U-Matic VCR. This is a really slick unit, which actually permits edit points to be selected with a manual search dial and rotating the reels back and forth in the manner of present analog recorders. An auto search system is also provided. As with all present electronic editing systems, two VCR transports are necessary for editing lay-out and recording. In use, an approximate edit point within a sixsecond range is selected and stored in a memory. Then this six-second segment is scanned and searched for the exact edit point. Edits can be previewed, shifted in two millisecond steps over a 100-mS interval. Butt and crossfade edits are available, and edits are claimed to be accurate within 90.8 microseconds (equavalent to four 16bit data words on the PCM-1600). Even level differences can be crossfaded over seven selectable fade times from 0.5 microsecond to 100 mS. Various LED indicators are used for editing functions, and an SMPTE time code generator and reader are available. Digital tape counters for the lay-out U-Matic VCR units are provided. This DEC-1000 electronic editing system is contained in a convenient desk-type console. No pricing information as yet.

Sony was also showing its interesting two-channel DSX-87 sampling rate converter. With its own internal clock. this unit can convert in real time the 44.056-kHz sampling rates common in video-type PCM units to the 50.4-kHz sampling rates used for fixed-head digital recorders, like the Sony 3224 24channel model, and vice versa. With inputs for external clock systems, sampling rate changes up to 55 kHz can be accommodated. The big point with this converter is that sampling rate change can be accomplished without leaving the digital domain. Conversion errors are claimed to be held to one LSB (least significant bit) for input frequencies from d.c. to 20 kHz. Last, but not the least of the new digital products from Sony is their PCM-100, which is the successor to the original PCM-1 system. The PCM-100 is a twochannel unit which is the first to use the new Japanese standard 14-bit linear quantization system, although the sampling rate is still at 44.056 kHz. Sony claims much improved error detection and dropout correction in the PCM-100, using their Cyclic Redundancy Check Code, interleaving and interpolation up to 64 horizontal lines. With the PCM-100 and two VCR units, direct digital-to-digital dubbing can be performed with no signal degradation. Dynamic range of the PCM-100 is claimed to be better than 85 dB, with THD of less than 0.03 percent and a frequency response of less than plus or minus a half a dB from d.c. to 20 kHz. Here again no price information on this unit, but considering the ravages of inflation, it is unlikely to be less than the \$4,000 tab for the PCM-1.

At the JVC demo room, they too had an updated PCM unit, this one using 14-bit linear encoding. It is claimed that the new PCM processor can handle either Beta or their own VHS for-

30

mat. JVC played a flamenco PCM recording through their new Super A amplifiers and some prototype Zero-9 speaker units which have new Dynaflat ribbon tweeters with a claimed response to 50 kHz and high powerhandling capabilities. The sound was exceptionally clean with fine imaging, and the high energy transients of the flamenco foot-stomping were very sharp, with impressive impact.

Dr. Tom Stockham's Soundstream digital recording service is kept very busy these days (as reported in my last column), and he was demonstrating a wide variety of recordings through the new Infinity Reference 4.5 speakers, bi-amplified with the Infinity solidstate/tube hybrid amplifiers. While the analog LP record, which is the end product of the Soundstream digital mastering system, produces some impressive sounds, there simply is no contest when you hear the sound of the digital master itself through such a high-quality system. There is no question in my mind that digital recording will only make its full impact on the audiophile market felt when it is available in true digital format, either in prerecorded digital video-cassette tapes or on laser, VISC or capacitancetype digital discs.

While Ampex didn't turn up with their digital recorder, they did have an interesting new product based on digital technology. This was the ADD-1 Audio Digital Delay for disc mastering preview. Ampex was promoting this unit as part of what they termed "The Ampex Mastering System," which consists of an Ampex ATR-100 recorder equipped with their new two-channel head for half-inch tape, Ampex Grand Master tape that is, and the ADD-1 digital preview unit. I've had one of these new heads for some months now, and the increase in signal-tonoise ratio and higher head room makes a significant improvement in stereo recording. For the engineer, who is doing "purist" type simple mike setups for classical recording, this two-channel, half-inch approach is the way to go! As I am sure you know, when cutting a record, the dynamics of the recording are "previewed" by a magnetic head spaced a certain distance before the program playback head, with the time span dependent on the requirements of a particular model of the cutting lathe. The preview signal is fed into the computer system of the lathe, and from this signal the pitch and depth of the grooves is automatically controlled, before the program signal reaches the cutting amplifier. Typical delay is 1 to 1.3 seconds, with the information from the

the computer. With the Ampex ADD-1. the preview head is eliminated, and instead, digital delay feeds the dynamic information to the lathe computer before the arrival of the program signal. The ADD-1 offers preset pushbutton selection of delay times up to 5.12 seconds and variable delays in 5-mS increments up to the 5.12 maximum. The ADD-1 is a 16-bit system with sampling rate up to 50 kHz for a full 20-kHz bandwidth. An optional 100kHz sampling rate is available for ultra wide-band recording, with a maximum delay of 2.56 seconds at this rate. The unit allows up to 30-ips mastering speed, can be used for half-speed mastering, and, of course, since there is no preview head, the wow-andflutter performance of the tape playback machine is not degraded. The system has a dynamic range of 90 dB, which obviously will handle digital inputs. A most fascinating feature is that it can be used (on the actual recording session, of course) to preview direct-disc recordings and presumably permit more time to be recorded on a side. Ampex claims that with the combination of the ATR-100 and the twochannel, half-inch head, plus the Grand Master tape and the ADD-1 delay, an 80-dB signal-to-noise ratio can be delivered to the cutting amplifier. The Ampex ADD-1 digital delay unit with 1.3 seconds of delay costs \$14,500, with additional increments of delay available in optional modules at

preview head continuously updating

Before we leave the digital arena, I should mention that at the convention, news came of the digital recorder developed by the Central Research Laboratory of EMI in England. Unlike the helical-scan system of Decca, they apparently use a fixed-head open-reel unit at a speed of 30 ips in yet another new digital format. No information as to sampling rate, but one presumes it will in the 50-kHz area in a 16-bit system. Reportedly, EMI released a 12-in. single of a jazz/fusion band ...." Morrissey/Mullen" cut from their digital master. They are also said to be continuing developmental work on their editing system.

extra cost

That is just about the extent of digital news from the 63rd AES Convention. Meanwhile, back at the analog ranch... there was the usual proliferation of new audio gear, and I will report on some of these items next month, as well as bring you a review on the Calrec "sound field" microphone and ambiphonic "surround sound," which was finally demonstrated in this country and deserves special mention.



### fact: it's easy to upgrade your M95 cartridge and gain dramatic freedom from distortion

One of the critically acclaimed advances introduced in Shure's incomparable V15 Type IV phono cartridge is its revolutionary and unique distortion-reducing Hyperelliptical diamond stylus.

The Hyperelliptical stylus contacts the groove in a "footprint" that is narrower than both the Biradial (Elliptical) and the longcontact shapes such as the Hyperbolic. The performance features of this new tip geometry are now available to owners of M95ED or M95G cartridges by simply upgrading either with a Model N95HE Hyperelliptical stylus.

31

You'll find the cost extraordinarily low—but the difference in sound will be immediately apparent. The new stylus takes only seconds to install with a simple, no-tools procedure.

The Hyperelliptical stylus is also available in a brand new, ultra-flat frequency response, high trackability cartridge: the M95HE. Write for free brochure (AL600).



Shure Brothers Inc. 222 Hartrey Ave., Evanston, IL 60204 In Canada: A. C. Simmonds & Sons Limited

MANUFACTURERS OF HIGH FIDELITY COMPONENTS, MICROPHONES, SOUND SYSTEMS AND RELATED CIRCUITRY


Enter No. 36 on Reader Service Card



### Build A Speaker Impedance Checker

### M.J. Salvati

Often an audiophile buys a quality speaker system together with a quality receiver or amplifier and runs into trouble. He finds that the sound cuts in and out or stops entirely, even at moderate sound levels, due to the operation of the amplifier's protective circuitry. When asked, the speaker manufacturer claims the amplifier is defective and the amplifier manufacturer claims the speakers are defective. In truth, both components may be performing up to spec, but the cause of the trouble is that the two are incompatible. A number of modern amplifiers have elaborate protection circuitry which mutes the amplifier if the load impedance drops below two or three ohms. Unfortunately, speaker impedance ratings are merely nominal values, and the actual impedances vary greatly with frequency. At some frequencies, impedances drop far below the nominal rating. The result is that speakers nominally rated at four ohms will cause such an amplifier to mute when the program material has significant power at a frequency where the speaker impedance dips, even though the total sound power is at a moderate level.



The simple device shown allows you to guickly check a speaker's impedance vs. frequency characteristics, using just your power amplifier, an audio oscillator, and an a.c. voltmeter. Figure 1 shows how. The device is just a box fitted with connectors and containing a 150-ohm, 4-watt resistor. This high-value resistor converts your transistor power amplifier into an a.c. constant-current source. The a.c. voltage appearing across the speaker terminal is therefore proportional to speaker impedance. By setting the oscillator and amplifier level controls for 15.8 V a.c. output from the power amplifier, the resulting output current results in speaker voltage at the rate of 0.1 volt per ohm. This relationship is most accurate when the speaker impedance is around 8 ohms, and it is accurate enough (±5 percent error) over an impedance range of 0-16 ohms for this check.

#### Construction

The 150-ohm resistor must be noninductive and rated at least 3 watts. This rules out readily available wirewound power resistors and any single carbon-composition resistor. Instead, buy two 300-ohm, 2-watt, 5 percent tolerance carbon-composition resistors. These are more readily available than the more exotic types suitable for this application. If even these are hard to find, you can purchase five 750-ohm, 1-watt or ten 1500-ohm, ½watt resistors, also of 5 percent tolerance. Either way, connect the resistors in parallel to produce a 150-ohm, 5 percent tolerance non-inductive resistor rated at least 4 watts.

If you are the "informal" type, the test setup of Fig. 1 can be assembled with clip leads. If you like things "neat," mount the resistor in a box fitted with 5-way binding posts, as I did.

#### Use

Oscillators most suitable for this procedure have a constant sinewave output-level vs. frequency characteristic and continuously variable frequency control. A lab-grade sinewave oscillator, like the Krohn-Hite 4200 or any decent function generator, is ideal. However, a service-grade audio oscillator equipped with an output voltmeter, such as the Heath SG-5218 or Eico 378, will also work well at the cost of some speed and convenience.

The audio amplifier's power rating must be at least 30 watts rms into an 8-ohm load. For maximum convenience, the amplifier must be capable of being set for a flat frequency response from 200 Hz-20 kHz. This is possible with quality amplifiers by simply setting the tone controls to "neutral" or "off" and setting the loudness and high- and low-filter switches to "off."

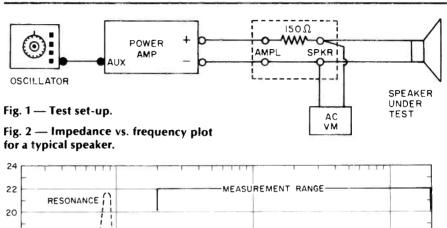
To measure speaker impedance, proceed as follows:

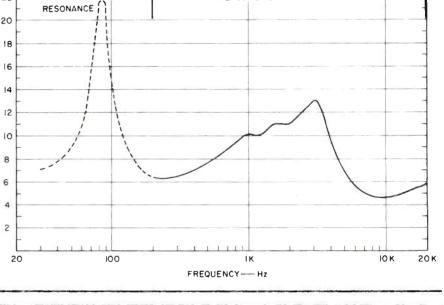
- Connect the checker between the amplifier and the speaker being checked.
- 2. Connect an a.c. voltmeter across the *AMPL* terminals, and adjust the oscillator and amplifier level controls for 15.8 V a.c. at 200 Hz.
- 3. Transfer the a.c. voltmeter to the *SPKR* terminals. Record the voltage measured here.
- 4. Slowly vary the oscillator frequency in suitable increments from 200 Hz to 20 kHz, recording the voltmeter reading (at the SPKR terminals) at each frequency. If your oscillator and power amplifier are not perfectly flat, you must check and reset the input voltage at each frequency.
- Plot the results of your impedance vs. frequency measurements on semilog graph paper, as I did in Fig.
   Wherever you find a dip in the curve, make additional measurements at frequencies in that range to pinpoint the frequency of lowest impedance and severity of the dip.

#### **Analyzing The Results**

The effect of a big dip below the nominal impedance value depends on several things: Speaker efficiency, the power output characteristics of your power amplifier, and the amplifier's method of connecting multiple speakers. If you have high-efficiency speakers or like soft music, you are unlikely to run into trouble. If the speakers involved are low efficiency and you really try to "use" all those watts you paid for, you should pay particular attention to the following general precautions regarding amplifier/speaker

2. If the amplifier has a respectable 4-ohm power rating, simultaneous parallel operation of two pairs of 4ohm speakers *might* be a problem. If the impedance curves dip greatly (3 ohms or so) at some frequencies, this means the amplifier is burdened with a  $1\frac{1}{2}$ -ohm load impedance at those frequencies! As above, simultaneous operation of series-connected 4-ohm speakers is fine.





combinations. Note, however, that modern equipment is so diverse that many exceptions do exist.

1. If the amplifier has an 8-ohm power rating, but no 4-ohm rating, it usually means its 4-ohm power capability is *less* than the 8-ohm rating. This means that 4-ohm speakers should not be used, not even a single pair. Parallel simultaneous (A & B) operation of two pairs of 8-ohm speakers (main and remote) is similarly not recommended; doing this with 4-ohm speakers is out of the question. However, simultaneous operation of two identical pairs of 4- or 8-ohm speakers is perfectly OK if the amplifier uses a series connection to do this. 3. If two (or more) sets of 4-ohm speakers are to be simultaneously driven, use an amplifier specifically designed for driving very low impedance loads. These are usually separate component power amplifiers whose output stage consists of banks of parallelconnected output transistors. 33

4. An amplifier having electronic overcurrent sensing and/or load impedance sensing is *generally* less suitable for driving low-impedance loads than is a similarly rated amplifier without this type of protection circuity. The exceptions are sophisticated circuits, like the one in the Crown M600, which allow higher current levels for low-impedance loads.

# Your deck isn't ready for the ultimate cassette tape.

## Introducing the first line of decks that are.

25-18,000 Hz  $\pm$  3dBat -20VU with metal tape, 70dB signal-to-noise ratio. 6dB hotter output than ferrichrome.

The reason we can offer you SIX metal tape-compatible decks with specs like these, is all in our heads. Sen-Alloy

heads. With better high frequency characteristics than the Sen-Dust most of our competitors use, Sen-Alloy just happens to record and erase metal tape perfectly.

7

So while our competitors have had to struggle with little problems like designing heads that could handle metal tape, we've had a head start

towards packing our metal decks with more state-of-the-art features.

Our new "X-cut" Sen-Alloy record head extends bass response to lower than your woofers may go: 25Hz!

Our unique double-gap Sen-Alloy erase head gets 60dB erasure on metal tape at the critical 400 Hz level.

Our B.E.S.T. computer automatically finetunes deck bias, equalization and

sensitivity to tape in less than 30 seconds.

Spectra-Peak and Multi-Peak L.E.D. indicators react 100 times faster than meters so you can make perfect, undistorted recordings.

How much does it cost to replace the weak link in your system with a JVC metal deck?

As little as \$299, and no more than \$750, suggested retail price.

After all, now that your ears are ready for metal tape, your pocketbook ought to be too.

For the name of your nearest JVC dealer, call

800-221-7502 toll-free (in NY State call 212-476-8300). Or write to US JVC Corp., 58-75 Queens Midtown Expressway, Maspeth, NY 11378.

Shown: KD-A8, 2hd, 2mot, MPI LE.D.'s. B.E.S.T., X-cut SA rec/play head, SA erase head, solenoid controls, Super-ANRS, Freq, resp., 25-17K\*; S/N, 60dB\*\*; w&f, 0.35%. KD-A5, 2hd, 2mot, MPI LE.D.'s, SA rec, erase hds, sol cont., Super-ANRS, freq, resp., 30-16K\*; S/N, -60dB\*\*; w&f, 0.49%. KD-A6, 2hd, 2mot, X-cut SA Rec/play & SA erase hds 2 × 10. MPI LE.D.'s; Super-ANRS, pitch cont. 25-17K\* freq, resp.; S/N, -60dB\*\*, w&f, 0.04%. KD-A7, 3 SA hds, 2mot, sol contr., Super-ANRS; KD-A7, 2hd, 2mot, X-cut SA rec/play & SA erase hds, sol contr., 2-clr fluores. 10:bank SpectroPeak mtrs., Super-ANRS; KD-A3, 2hd, 2mot, MPI LE.D.'s, SA rec, erase hds, Super-ANRS, SA erase hds, Super-ANRS; KD-A3, 2hd, 2mot, MPI LE.D.'s, SA rec, erase hds, Super-ANRS; KD-A7, 2hd, 2mot, SA rec, erase hds, Super-ANRS; Super-ANRS; KD-A3, 2hd, 2mot, MPI LE.D.'s, SA rec, erase hds, Super-ANRS; Sup

\*± 3dB @-20VU. \*\*Without noise reduction, (ANRS adds 10dB @5kHz)



Now you're ready for JVC.

Enter No. 16 on Reader Service Card





Double-Gap Sen-Alloy erase head.



The work of Thiele and Small in recent years has changed the procedure by which loudspeaker systems are designed. They did not extend the inherent limits of performance of lowfrequency loudspeakers, but they did define those limits. They quantified the interrelationships among cabinet size, system efficiency, and low-frequency response range, and they developed systematic synthesis techniques which enormously simplified design procedure.

It is certainly true that this has resulted in an improvement in the average quality of loudspeaker systems, because it is now easier for manufacturers to optimize their designs. Indeed, several manufacturers emphasize in advertisements that their products have been designed by computers programmed with the Thiele/Small synthesis formulas.

Unfortunately, consumers can enjoy the benefits of this improvement only to a very limited degree. It is traditional to design loudspeakers for flat frequency response in an anechoic test chamber. The Thiele/Small design formulas assume that kind of reflection-free environment. But people do not use loudspeakers in anechoic chambers; they use them in domestic living rooms. Normal rooms react on loudspeakers in the bass range, and this can change their power output significantly.

We can understand why this is so if we look at the formula for reference sound pressure from a loudspeaker at low frequencies. This is derived by Beranek [1] as follows:  $|U_c| =$ 

 $\frac{e_{g}Bl}{S_{D}(R_{g} + R_{\ell})\sqrt{R_{A}^{2} + [\omega M_{A} - (1/\omega C_{A})]^{2}}}$ where  $|U_{c}| =$  volume velocity of diaphragm;  $e_{g} =$  open-circuit amplifier voltage; B = magnetic flux density in air gap; l = length of voice-coil wire in air gap;  $S_{D} =$ area of the diaphragm;  $R_{g} =$  output impedance (resistive component) of the amplifier;  $R_{\ell} =$  voicecoil wire resistance;  $R_{A} =$  sum of electrical, mechanical, and acoustic resistive elements;  $\omega = 2\pi f =$ 

radian frequency;  $M_A$  = sum of the acoustic masses, including diaphragm and voice coil, and  $C_A$  = total acoustic compliance of suspension and box. All elements are transformed to acoustic impedances and expressed in mks units.

Above the resonance frequency but within the piston band, and on the reasonable assumption that  $R_A^2$  is

small relative to  $\omega^2 M_A^2$ , (1) can be simplified to

$$|U_c|c = \frac{e_g BI}{(R_c + R_c)\omega M_s S_D}$$
(2)

and this is called the *reference* volume velocity.

Also, a loudspeaker system in this frequency region is a small source, that is, its radiation is essentially omnidirectional. For such a source the sound pressure is related to the volume velocity by

$$p| \stackrel{\bullet}{=} \frac{f \rho_0 | U_{\rm cl}}{2 r}, \tag{3}$$

where |p| = sound pressure at a distance *r* from the loudspeaker, *f* = frequency in Hertz, and  $\rho_0$  = density of air. If we combine (2) and (3), we obtain the formula for reference sound pressure:

$$|p|_{c} = \frac{e_{g}BI_{\rho_{0}}}{(R_{g} + R_{f})M_{A}4\pi rS_{D}}$$
(4)

Influence of Listening Rooms On Loudspeaker Systems

> Roy F. Allison President, Allison Acoustics, Inc. Natick, Mass. 01760

Most of the terms in this formula do not change with the loudspeaker system's environment, but two of them do change. One is the numerical factor,  $4\pi$ , in the denominator. This denotes the solid angle (the three-dimensional space) into which the woofer radiates sound energy. The solid angle is measured in steradians;  $4\pi$ steradians represents full space, which is the radiation angle that would be seen by the woofer if the system were suspended in mid-air high above the ground. Because low-frequency sound is radiated omnidirectionally, the woofer in such an environment would propagate sound equally in all directions and the sound energy would continue outward without encountering any nearby reflecting boundaries. An anechoic chamber simulates such an environment.

Now if the loudspeaker system were to be mounted in the middle of a very large wall, so that the woofer diaphragm were flush with the surface of this boundary, the radiation angle would be halved. The woofer would be operating in a half-space environment, a solid angle of  $2\pi$  steradians. The radiation formula tells us that the reference sound pressure will be doubled, and experiment shows this to be true. We do find a 6-dB increase. An

increase of 3 dB is obtained because we have confined all the radiated power to half the space it occupied before. This 3 dB is of no importance because it involves no change in power output. But a second increase of 3 dB is the result of an actual doubling of power radiated by the woofer. It is twice as efficient in  $2\pi$  space as it is in  $4\pi$  space.

Let us further suppose that we are able to position the woofer at the intersection of two mutually perpendicular walls. Again the radiation angle is halved, this time to  $\pi$  steradians; again the power output of the woofer is doubled. Still another reduction in radiation angle, to  $\pi/2$  steradians, is often found in real living rooms when a loudspeaker system is placed in a corner with the woofer close to the floor. Its power output is increased another 3 dB at low frequencies, for a total increase of 9 dB above the power radiated into full space.

It should be emphasized that these theoretical increases in radiated power with decreasing radiation angle are obtained *only* when the driver is close to the boundaries. In an acoustical sense, drivers are never "close" to

room surfaces at frequencies above 500 Hz or so. Therefore, real rooms by changing a loudspeaker system's power output in one frequency region only, in an amount determined by where the user places the cabinet in the room — completely alter the original balance of the system as it was in the anechoic chamber. And because such room effects cannot be avoided, it follows that loudspeaker systems designed for flat response in anechoic chambers cannot produce a flat power response in real rooms.

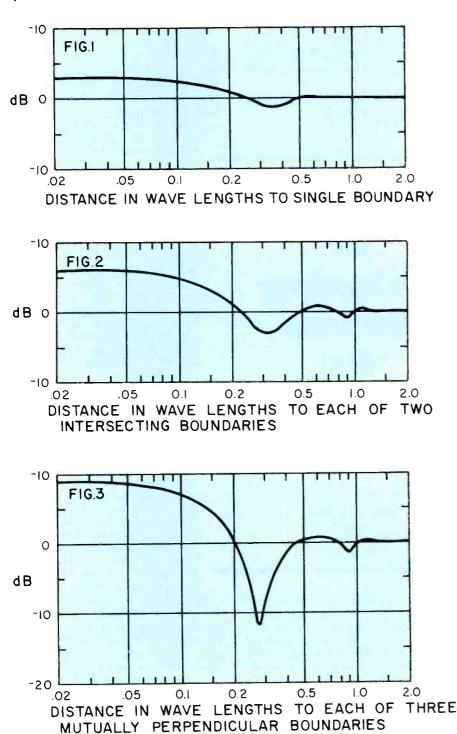
We have said that a driver must be close to a room boundary in order to be affected by it. A discussion of what "close" means brings us to the other

38

term in our formula which changes when the loudspeaker system is brought out of the anechoic chamber and into the listening room. That term is  $\rho_0$ , the air density.

Of course, the *average* density varies only in accordance with changes in barometric pressure. But instantane-

## Figs. 1-3 — Power output of small acoustic source close to one, two, and three boundaries relative to power output in $4\pi$ space.



ous density is proportional to instantaneous pressure, and sound itself is the result of variations in air pressure which occur at an audible rate. In the anechoic chamber, a loudspeaker driver creates audio-frequency changes in pressure which travel to the chamber walls and are absorbed there. In a living room, conversely, sound energy reaching the walls is reflected back to the driver where it either adds to or subtracts from the instantaneous pressure on the driver diaphragm, depending on the phase relationships. If a boundary is "close," the reflected pressure is strong enough to change the instantaneous pressure at the diaphragm surface significantly and to increase or decrease the acoustic power radiated.

Closeness of a driver to a boundary is dependent not on the absolute distance between them, but upon the distance in units of wave length. Therefore, a driver may be acoustically close to a boundary at low frequencies, for which sound waves are long, and not close at higher frequencies which have shorter wave lengths.

This relationship is quantified in Figs. 1 through 3. The power output of a direct-radiator driver in its nondirective frequency range is shown (relative to its output in an anechoic chamber) when it is put near a single boundary (Fig. 1); when it is equidistant from two boundaries intersecting at a right angle (Fig. 2), and when it is equidistant from three mutually perpendicular boundaries (Fig. 3). In each case the horizontal scale is in fractional parts of a wave length.

We can learn much from a careful examination of these curves. For example, it is obvious that the augmentations of power output predicted for reductions in radiation angle (+3, +6, and +9 dB for  $2\pi$ ,  $\pi$ , and  $\pi$  /2 steradians, respectively) are obtained only when the woofer is placed a small fraction of a wave length from the boundaries. At a distance of 1/10 wave length, the three-boundary augmentation has already decreased from 9 dB to 7 dB. A typical distance of the woofer from the three nearest walls in a real living room might be 50 cm, and 50 cm is 1/10 wave length at 69 Hz. At higher frequencies, the augmentation decreases rapidly, because 50 cm becomes a larger fraction of a wave length as frequency increases.

Eventually, as we continue to increase the frequency of the sound signal, the reflected pressure from the nearby walls no longer arrives back at the woofer diaphragm in phase with the driving signal, and at that frequency or above it the driver is no more Inside, most speakers look pretty much the same. Drivers, baffle board and enclosure. Which is why some manufacturers make so much noise when they come up with anything new.

But in the midst of all the uproar, Kenwood's engineers have quietly developed five important design improvements you won't find anywhere else.

**1. Separate front baffles.** We mounted the mid and high frequency drivers on a separate baffle board. That keeps the woofer's vibrations from interfering with the mid and high frequencies. So you can get solid bass without losing any of the vocals.

**2.** Cross-over coil positioning. We found that two coils next to each other on a crossover network can cause signal leakage from the midrange to the woofer. By isolating

the coils away from each other, we eliminated cross-talk and muddy midrange.

**3.** Thermal/shock cone construction. We manufacture cur own wood-pulp cones by applying our exclusive heat/shock treatment. This creates a cone that is more rigid than the usual pressed type for low distortion, yet light enough to deliver much better efficiency.

4. Midrange stabilizer. To get the nasal sound out of the midrange frequencies, where most of the music is, we introduced a center support system and a 3-point cone suspension. To you that means clear sound imaging and better transient response.

**5.** Power linearity. The frequency response of most speakers deteriorates at high power levels. By using a computer, we designed the LS-1200 to deliver the same linear

frequency response throughout its power handling range. From solo flute to full orchestra.

Listen to the LS-1200 at your Kenwood dealer and discover that, even at low listening levels, you get exceptional depth, clarity and fidelity. At high volume, it delivers the kind of tonal quality you normally expect from a live performance with a clean, punchy bass and clear, open highs.

That's one more reason the LS-1200 is simply too good to keep quiet.

Your speaker's reputation should be as good as your receiver's.



For the Kenwood dealer nearest you, see your Yellow Pages, or write Kenwood, P.O. Box 6213, Carson, CA 90749. In Canada: Magnasonic Canada, Ltd.

## Speaker design takes five steps forward. Quietly.

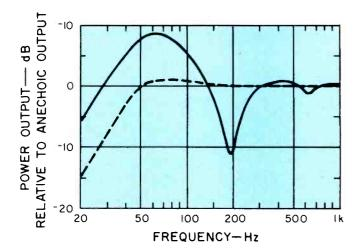


Fig. 4 — Output of a typical high-quality loudspeaker system in anechoic test chamber (dashed line), and power output of same system with woofer 50 cm from three mutually perpendicular room surfaces ( solid line).

efficient than it is in full  $4\pi$  steradian space. This limiting frequency is that for which the distance to the walls is 1/4 to 1/5 wave length, depending on the number of boundaries involved. In our hypothetical example, with a woofer located 50 cm from each surface in a three-boundary intersection, that frequency is approximately 140 Hz.

40

At still higher frequencies (200 Hz in our example) the woofer is about 3/10 wave length from the walls. Then the reflected pressure is in opposite phase with the motion of the diaphragm. As the woofer attempts to create a compression, the reflections cause a rarefaction, and vice versa. The woofer believes that it is working in a partial vacuum; its power output is correspondingly reduced. But the amount of power reduction is not in neat alignment with the number of reflecting boundaries. As Fig. 1 shows, an out-ofphase reflection from one boundary has a minimal effect, with only 1-dB reduction at the worst frequency. Equidistant reflections from two boundaries are considerably more effective, causing a 3-dB drop below full-space output in the critical frequency band. But reflections from three equidistant boundaries cause a deep reduction, more than 11 dB, below reference level. The total variation (including the 9-dB boost at very low frequencies) is about 20 dB from a speaker system that measured flat in an anechoic chamber! Figure 4 shows the power output vs. frequency for such a system, assuming a system resonance frequency of 50 Hz with a Q of 1 and 50-cm distance to each of three room surfaces.

The curves also show that, beyond 5/10 wave length distance, the boundaries have insignificant effect on loudspeaker performance. In our example, a 50-cm distance is 5/10 wave length at 345 Hz.

Figures 1 through 3 make it apparent that the effect of multiple out-ofphase reflections is more than simply additive. It follows that one should attempt to place the woofer of a conventional speaker system so that its distances to nearby room surfaces are as different as possible, and thereby place the out-of-phase reflections at widely different frequencies. When this can be done, it is very helpful in smoothing the system's low-frequency output. Power output vs. frequency is shown in Fig. 5 for our reference system when the woofer is placed 20 cm above the floor, 51 cm from one wall, and 122 cm from the other nearest wall

Another way to deal with the effects of room boundaries is to place the woofer far away from them all. If there is at least 1.25 meters from the woofer to the nearest room boundary, all the major effects of the boundaries will occur well below 100 Hz, where they will be less audible than they are normally. Of course, this would not be convenient in most living rooms.

Both of these stratagems are defensive maneuvers. They limit the damage but do not prevent it entirely. A frontal attack is preferable in this case. It consists of designing loudspeaker systems to work in conjunction with the room boundaries, taking full advantage of their ability to increase efficiency at low frequencies and also avoiding the out-of-phase reflection problem alto-

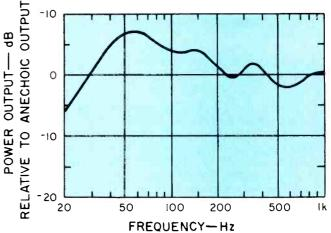


Fig. 5 — Power output of same system as Fig. 4, but with woofer located 20 cm above floor, 51 cm from one wall, and 122 cm from other nearest wall.

gether. These are serveral ways in which this plan can be implemented, but all have these steps in common:

1. Decide whether the system is to be used in proximity with one, two, or three mutually perpendicular room surfaces. The balance must be set differently for each kind of system because, as we have seen, the woofer's efficiency changes with its radiation angle.

2. Design the cabinet to locate the woofer ( or woofers) as close as possible to the room surfaces.

3. Set the crossover frequency so that the operating range of the woofer is limited to well below the "notch" frequency. Then the reflected pressure will always be in phase with, and will reinforce, the direct output of the woofer. The woofer's power output can then be flat. Note that in practice this requires a three-way or four-way loudspeaker system, because even with placement of the woofers very close to the boundaries a low crossover frequency (400 Hz or lower) must be used.

4. Finally, locate the mid-range driver in the cabinet far enough away from the boundary intersection so that it is at least one-half wave length distant at the crossover frequency and above. Then the output of the mid-range driver (and of the tweeter) can be made flat and unaffected by the room surfaces.

Some loudspeaker systems designed in accordance with these principles are now available. I feel certain that others will soon follow.

#### Reference

1. L. L. Beranek, Acoustics (McGraw-Hill, New York, 1954), chapter 8.

# 



### FULLY AUTOMATIC DIRECT DRIVE TURNTABLE THE LUX ANSWER TO THE QUALITY VS. CONVENIENCE QUESTION.

Until the Lux PD-277; music lovers seeking a quality, noisefree, wow-less turntable and a precision-tracking, low-mass tonearm had little choice. They assembled their own, perhaps using one manufacturer's turntable and another's tonearm. Satisfactory performance came only after hours of fiddling with assembly and adjustment.

Of course, the resulting player lacked an automatic tonearm lift, set-down or return. The stylus had to be manually—and very carefully—placed in the lead-in groove. And at the end of every disc, there was a mad rush to lift the arm as it ground its way round and round the run-out groove. But these inconveniences were the price many audiophiles were willing to pay for the quality they sought.

Lux's audio engineers appreciated the problem and created the solution: the second-generation fully automatic, direct-drive turntable.

Incorporating the latest in sophisticated direct-drive design, the PD-277's DC servo-controlled brushless and slotness motor provides a 0.03 percent wow and flutter specification and signalto-noise of 60 dB. A novel high-density mat with contours and materials specifically designed to damp spurious platter and Similar attention is given to electromechanical detail in the Lux straight-line tonearm. Achieving the lowest practical mass by use of a stripped-down integrated headshell, this 240mm tonearm will accept and bring out the best from any of today's fine phono cartridges. Other critical mechanical problems, such as resonance and tracking instability, are solved by the arm's nested-tube design and vertical-pivot construction.

All essential functions of the PD-277 are electronically controlled. For example, a separate motor operates the tonearm, instead of conventional noisy, drag-producing mechanical arrangement. And the end-of-record lift is triggered by a photoelectric sensing system. And, of course, the arm motor completely disengages when not in use.

The Lux attention to detail also includes other necessities and niceties—such as adjustable anti-skating, a  $\pm 4$  percent speed control with stroboscopic readout, an oil-damped manual cue system and a hinged, detachable, damped dust cover. You can experience Lux's very quiet resolution of the quality vrs. convenience question at selected audio dealers.

LUX AUDIO OF AMERICA, LTD. 160 Dupont Street, Plainview, NY 11803 In Canada: Lux Audio of Canada, Ltd., Ontario

AmericanRadioHistory Com

## An Overview Of SID and TIM Walter G. Jung, Mark L. Stephens, and Craig C. Todd

#### Part III — Analysis and Design of Amplifiers for Minimum SID

### Calculation of Slew Induced Distortion

Thus far, little has been said in the literature about how to calculate slew induced or transient intermodulation distortion. This is, no doubt, due to the complexity of the problem, especially handling the frequency dependence of the amplifier stages and the incorporation of feedback. There is, however, a straightforward technique that can be used to find closed-form expressions for every possible harmonic or intermodulation distortion component. The technique involves forming a Volterra series to characterize the output as a

42

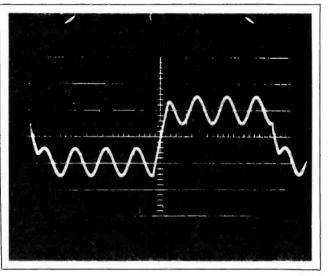
function of some input variable [57]. The coefficients of the Volterra series can then be used to find the magnitude and phase of all distortion products. This technique has been widely used to predict distortion in radio frequency circuits with a high degree of accuracy.

Unfortunately, it takes more time and space to explain the technique itself than it does its application to a given problem. For this reason, we have not included a full analysis within the article and direct the interested reader to the reference cited. However, with appropriate assumptions and simplifications, many useful features of the Volterra series technique can be used to find approximate expressions for SID. These are conceptually easier to understand and are quite accurate for relatively small distortion conditions.

Consider a 741-type operational amplifier, which can be broken down into two basic stages, an input transconductance amplifier and an integrating amplifier. These are shown in Fig. 27. The transconductance stage is assumed to be the dominant nonlinearity and consists of a symmetrical saturating-type characteristic which is independent of frequency. The nonlinear characteristic (formed by a double differential pair) is modeled as a current source output  $\Delta i$ , for an input differential voltage  $\Delta V$ , and can be represented by

$$\Delta i = I_{K} \tanh \left[ \frac{\Delta V}{4 V_{T}} \right]$$
(21)

Portions of this article are adapted from "Slewing Induced Distortion in Audio Amplifiers" by the authors in *The Audio Amateur*, Feb., 1977 (P.O. Box 176, Peterborough, N.H. 03458), part of an article series which is available in book form. Portions were also adapted from the authors' article "Slewing Induced Distortion — Its Effect on Audio Amplifier Performance, with Correlated Listening Results," Audio Engineering Society Preprint No. 1252 from the May, 1977, convention. (See bibliography references nos. 33 and 34.) <sup>®</sup>Copyright 1979 by Walter G. Jung, Mark L. Stephens, and Craig C. Todd.



where  $V_T = KT/q$  or approximately 26 mV at 300° K and  $I_K$ = the bias current of the stage. The graph of equation (21) is shown in Fig. 28.

Equation 21 and Fig. 28 differ from equation 13 and Fig. 6b in our previous example of Part I, because the 741 input stage has a pair of transistors on each side. Equation (21) in its present form will not allow closedform expressions for distortion. It must be expressed as a truncated power series with variable  $\Delta V$  to complete the calculations, and this is shown in equation (22).

$$\tanh x = x - \frac{x^3}{3} + \dots + \dots$$
 (22)

Thus combining (21) and (22) we have

$$\Delta i = I_{k} \tanh \left[ \frac{\Delta V}{4 V_{T}} \right] \cong I_{K} \left[ \left( \frac{\Delta V}{4 V_{T}} \right) - \left( \frac{\Delta V}{4 V_{T}} \right)^{3} \frac{1}{3} + \dots \right].$$
(23)

The first term in the power series is the desired linear component, and the cubic term (and other higher order terms) form undesirable distortion products. Distortion will eventually be calculated from (23) after making some additional necessary assumptions.

The second stage in the 741, the integrator, is assumed to be ideal and has a gain characteristic G(f) which is proportional to 1/f. This is expressed by

$$G(f) = K_2/f_1$$
 (24)

There is a  $\pi/2$  phase shift in (24) which has been neglected. The reason for this will become evident as the calculation progresses.

The constant  $K_2$  is determined by the overall gain of the composite amplifier, which must be approximately unity at a frequency of 1 MHz to make our circuit model represent the performance of a real 741-type op amp.

The actual gain characteristic of a 741 op amp is summarized by the Bode plot in Fig. 29. For most audio-frequency calculations, it is convenient to neglect the low frequency pole at 10 Hz and to assume infinite d.c. gain and a constant, gain-bandwidth product. This has a negligible effect on calculations, since it will be shown that the distortion is determined by the available loop gain at high frequencies.

The open loop gain for this approximation is specified by

open loop gain = 
$$\frac{Vout}{\Delta V} = \frac{10^6}{f}$$
 (25)

By combining equations (23), (24) and (25), the constant  $K_2$ can be expressed in more familiar terms. At a frequency of 1 MHz we have:

$$Vout/\Delta V = 1 = \begin{bmatrix} gain \ of \\ transconductance \\ stage \end{bmatrix} \begin{bmatrix} gain \ of \\ integrator \end{bmatrix}$$

$$1 = \frac{I_k}{4M} \begin{bmatrix} K_2 \\ rock \end{bmatrix}$$
(2)

$$1 = \frac{4}{4V_T} \left[ \frac{K_2}{10^6} \right]$$

$$K_2 = \frac{4V_T}{L_T} \times 10^6.$$
(26)

18.

And thus G (f) = 
$$\frac{4V_T \times 10^6}{I_K} \times \frac{1}{f}$$
. (28)

The 741-type op amp that has been developed thus far is now placed in an inverting gain configuration with resistive feedback components. The feedback network is assumed to be linear and independent of frequency. The circuit used for distortion calculations is modeled in Fig. 30. In this circuit, a feedback factor B can be specified as a function of  $R_1$  and  $R_2$ 

$$\boldsymbol{\beta} = \boldsymbol{R}_1 / (\boldsymbol{R}_1 + \boldsymbol{R}_2). \tag{29}$$

Since the closed loop gain G is equal to  $R_2/R_1$ , we have R<sub>1</sub>

$$\beta = \frac{R_{\rm b}}{(R_{\rm 1} + R_{\rm 2})} = \frac{1}{(1 + 1 {\rm G} {\rm I})}.$$
(30)

For inverting gains of 1, 10, and 100 the factor B is 1/2, 1/11 and 1/101, respectively.

Additional assumptions that must be made to simplify calculations are:

1) Small distortion conditions exist (<1%). This enables a power series expansion of the transconductance nonlinearity.

2) The distortion consists of only odd-order products because of symmetry, and, because of 1), the distortion is dominated by third-order terms.

3) The distortion is reduced by the magnitude of the factor (1 + loop gain), at the frequency of the distortion product. It is further assumed that loop gain is much greater than 1, so that distortion is reduced by approximately the magnitude of the loop gain. Any phase shift in the loop gain can therefore be neglected.

A harmonic distortion analysis will be developed here to compare with measured data, although an intermodulation analysis could also have been pursued. The final result will solve for harmonic distortion (which is dominated by the third harmonic) as a function of output voltage level, frequency, and feedback factor (or closed loop gain).

The following method will be used to solve for harmonic distortion. First, an output level Vo and frequency f will be specified. Then using (25),  $\Delta V$  will be calculated and used in (23) to find open-loop distortion. Finally the loop gain will be computed and used to predict the closed-loop distortion.

For a sinusoidal output voltage of V<sub>o</sub> cos  $2\pi$ ft, we can compute  $\Delta V$  from (25)

$$\Delta V = \frac{[Vo \cos (2\pi f)t]}{(10^6/f)}$$
(31)

If this  $\Delta V$  is substituted into (23) and simplified, the resulting equation will show an open-loop distortion ratio of:

$$\frac{\text{magnitude of 3rd harmonic}}{\text{magnitude of fundamental}} = \frac{\left(\frac{\Delta V}{4V_T}\right)^2}{12} = \frac{1}{12}$$
Distortion  
(open loop) = 1/12  $\left(\frac{Vo f}{4V_T x 10^6}\right)^2$ 

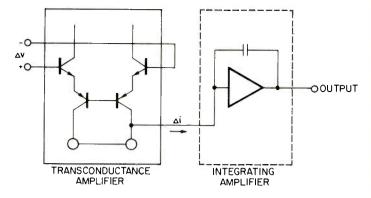


Fig. 27 — Two-stage model of an op amp.

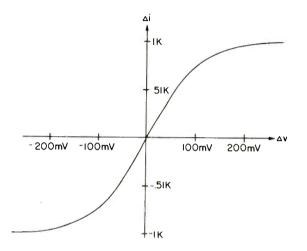
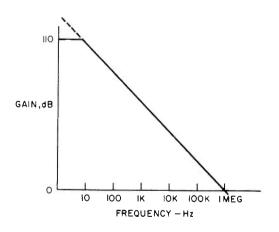
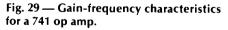


Fig. 28 — Transfer characteristics of a transconductance amplifier.





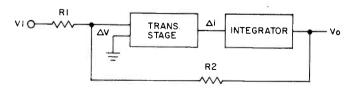


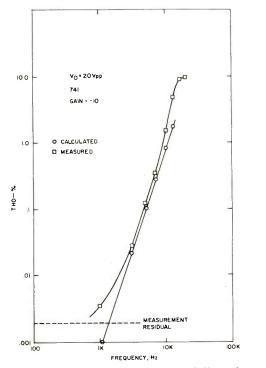
Fig. 30 — Model amplifier with feedback applied.

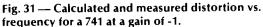
(32)

AUDIO • August 1979

The open-loop distortion is reduced by the loop gain at the third harmonic frequency, 3f, and by the integrator frequency response which attenuates the third harmonic by a factor of 3. The loop gain at frequency 3f is

loop gain = 
$$\left(\frac{I_{\kappa}}{4V_{T}}\right) \times \left(\frac{4V_{T}\times10^{6}}{I_{\kappa}3f}\right) \times \mathcal{B} = \frac{10^{6}}{3f}\mathcal{B}.$$
 (33)





44

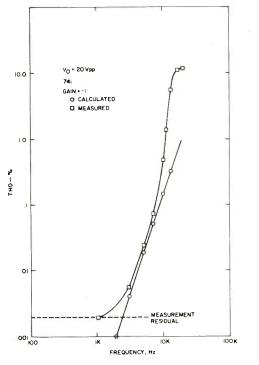


Fig. 32 — Calculated and measured distortion vs. frequency for a 741 at a gain of -10.

Therefore the closed loop distortion is

 $\frac{\text{distortion}}{(\text{closed loop})} = \frac{\frac{\text{distortion (open loop)}}{\text{loop gain}} =$ 

$$=\frac{1}{3}\left[\frac{\frac{1}{12}\left(\frac{V_{0}f}{4V_{T} \times 10^{6}}\right)^{2}}{\left(\frac{10^{6}B}{3f}\right)^{2}}\right]$$
(34)

$$THD(3rd) = \frac{Vo^2 f^3}{12(4V_T)^2 \beta \times 10^{18}} = \frac{Vo^2 f^3}{1.29 \times 10^{17} \beta} .$$
 (35)

Equation (35) shows that harmonic distortion should vary directly with the cube of the input frequency, directly with the square of output voltage, and inversely with the feedback factor, B. In order to test the accuracy of this equation, calculated data for distortion was compared directly with measured THD data from a 741 amplifier. Figures 31, 32 and 33 compare calculated and measured distortion for a constant-amplitude, swept-frequency test condition for three values of feedback factor, B. Figure 34 compares calculated and measured distortion for a constant-frequency, sweptamplitude test condition, also for three values of feedback factor. The agreement is generally good and is excellent for the swept frequency tests. At lower distortion levels, the agreement deteriorates due to the noise floor of the distortion analyzer.

At higher distortion levels, the agreement deteriorates due to large distortion conditions, that is, the fundamental assumptions in developing the calculation are violated. The anomalous behavior of the G = 100 test results is due to the loop gain falling below unity at 10 kHz, which also violates a basic assumption of the calculation. Figure 34 indicates an additional crossover type of distortion that dominates at low signal levels and masks the true distortion characteristics. It should be clear from all the figures that increasing feedback reduces distortion.

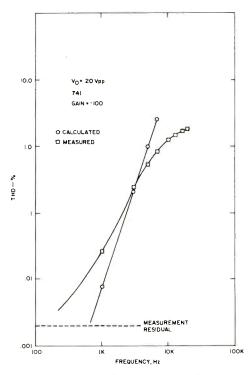


Fig. 33 — Calculated and measured distortion vs. frequency for a 741 at a gain of -100.

Equation ( $\overline{35}$ ) was developed specifically for the 741 op amp, which has a unity gain frequency ( $f_T$ ) equal to approximately 1 MHz and a differential input stage consisting of four bipolar devices. A more generalized equation can also be developed which allows  $f_T$  to be a variable and which permits the number of input devices (n) to vary. This equation is

HD (3rd) = 
$$\frac{Vo^2}{12[n^2V_T]^2\beta} \left[\frac{f}{f_T}\right]^3$$
 (36)

where n = number of bipolar devices (2, 4, 6, ...),  $V_T = KT/q = 26 \text{ mV}$  at 300° K,  $\beta$  = feedback factor,  $f_T =$  unitygain frequency, Vo = output voltage, and f = frequency of fundamental.

Equation (36) reveals some characteristics of SID which were not evident from equation (35). First, it can be seen that increasing n reduces the distortion. This is due to a reduction in the curvature of the input transconductance curve (i.e. less change in g<sub>m</sub> for the same current change) as n increases. Unfortunately, practical limitations usually require n to be 2 or 4 at most, so increasing n has a limited usefulness in reducing SID. Second, equation (36) shows the strong effect of the unity gain frequency on SID. Increasing  $f_T$  by a factor of 3 results in a distortion reduction of almost 30 dB! Clearly, fr is a highly important parameter in improving SID. However, it is important to make the close connection between  $f_T$  and the SR limit. As pointed out by Solomon [21, 24] and others, for the 741-type circuit topology with bipolar input devices,  $f_T$  is proportional to the SR limit. This relationship is shown below

$$SR = 2\pi f_{T}(4V_{T}).$$
(37)

Therefore, improving  $f_T$  produces a proportionate improvement in the SR limit, which reduces SID.

#### Results of SID Calculation And Comparison with Measurements

The demonstrated accuracy of (35) and the generalized form in (36) in predicting harmonic distortion in a 741 amplifier leads to some useful conclusions concerning slew induced distortion.

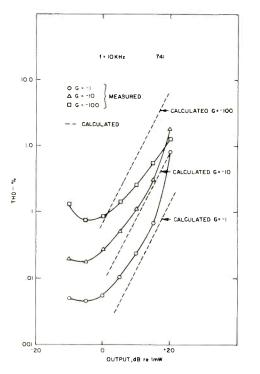


Fig. 34 — Distortion vs. output level for a 741 at various gain levels.

AUDIO • August 1979

1) It means that slew induced distortion can be modeled and calculated with closed-form expressions, based on Volterra series principles.

2) It shows that slew induced distortion is increased by the input signal slope (SS) and the sharpness of the transconductance curve. It also shows that SID is decreased by more feedback and by a higher gain-bandwidth product.

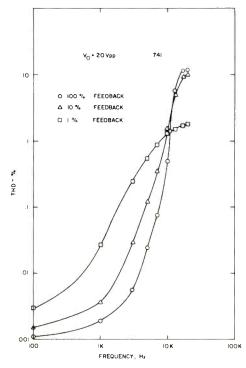


Fig. 35 — Distortion vs. frequency for a 741 at various feedback conditions.

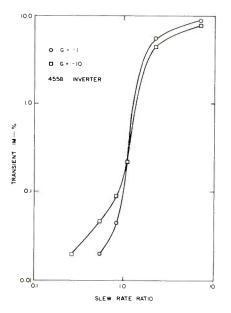



Fig. 36 — Transient intermodulation distortion vs. slew rate ratio for a 4558, operated inverting at two gain levels.



# Stan Getz listened to us.

He's a world famous jazz musician. After he listened to the System B, a 4-way, 5 driver loudspeaker system, this is what he said:

"This speaker doesn't pretty up or muddy up the sound. I like sound that's bright and natural. That's what the System B gives me."

The reason the sound is "natural" is because we've done everything possible to minimize distortion and provide smooth, broad, frequency response.

We've painstakenly designed each individual driver component for the greatest possible clarity.

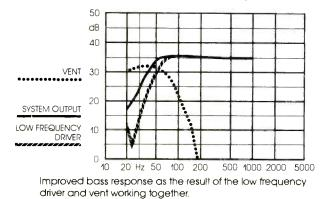
We've carefully selected each crossover frequency to isolate the resonance of each driver at least a full octave below its crossover region. This together with our Impedance-Compensated Crossover Network, completely eliminates distortion at the critical crossover frequencies. As a result, the sound comes through "bright" and "natural."

You don't have to run a great amount of power through the System B in order to get wide dynamic range, either.

The System B has the power handling capacity to produce an incredible 115 dB of sound pressure at its 150 watt rating.

Normally, high efficiency goes handin-hand with insufficient bass response.

That's not the case with System B.



It blends extremely efficient drivers with a vented enclosure.

The vent works closely with the low frequency driver to extend the bass response downward to the limit of recorded music.

There's much more to this amazing speaker system than it's possible to describe in detail here.

That's a good reason for you to go to your Jensen Home Audio Dealer for a demonstration.

After all, your ears are the ultimate test.

But one more word from the master, Stan Getz.

"I like to hear sound as it is. I don't like prettied-up sounds where you put everything through a powder puff. These speakers give me accurate sound."

Listen to the Jensen System B in person.

Stan Getz did. He liked what he heard. So will you.

### Listen with the professionals.



Listen to JENSEN speakers.

JENSEN SOUND LABORATORIES Division of Pemcor, Inc., Schiller Park, IL 60176 3) It demonstrates that since the slope of a constant amplitude sine wave is proportional to its frequency, that SID (or DIM, as in the sine-square test) should vary as the *cube* of the input SS. This is confirmed by the data in Figs. 20 and 24 that show the variation of DIM with SS is a cubic relationship.

4) It shows that increasing a device's slew capability, without adding additional nonlinearities (like slew enhancement), will reduce slew induced distortion.

#### The Effect of Feedback for SS>SR

Present TIM theory suggests that feedback increases distortion. Our measurements and calculations show that, at least for signal conditions below the slew rate limit (SR ratio <1), that feedback reduces distortion. The overall effect of feedback on distortion (for a constant slew rate capability) is shown by our data to depend on whether the SS is less than or greater than the SR limit. For SS<SR, increasing feedback reduces distortion. For SS>SR, increasing feedback increases distortion. There is a crossover point around SS=SR where feedback has a minor effect on distortion. These trends are evident in the THD plot of Fig. 35 and the sine-square (TIM) plot of Fig. 36. It should be remembered, however, that for distortion-free performance the SS must be less than the SR, and if this criterion is met, feedback can generally be relied on for distortion reduction. Operating an amplifier with the SS>SR is simply not a realistic consideration for high-fidelity reproduction. Some discussion and experiments of the next section will clarify these points further.

#### Designing for Minimal SID or TIM

We have now reached a point where the factors which govern the behavior of the SID mechanism have been discussed in principle. However, the discussion thus far has been largely focused on behavior as viewed from outside an amplifier or how to characterize it in terms of SID.

Perhaps more important is how to design an amplifier from the ground up for minimum susceptibility to SID or TIM. This section focuses on these aspects of the situation and develops techniques which can be used to predictably model circuit performance.

We will begin the discussion by returning to a two-stage amplifier model, shown in Fig. 37, which is similar in many regards to Fig. 5a of Part I or to Fig. 27 above. This two-stage circuit will now be used to develop a general topology which can be used to model amplifier performance and also dramatically illustrate the TIM and SID phenomenon.

A circuit topology similar to Fig. 37 was described 10 years ago in a classic paper by Solomon [24] et al. This paper contained a number of defining behavioral relations, which are not only historically important, but are also applicable to amplifiers of this type in general [47, 64].

A basic point which should be appreciated with regard to this two-stage amplifier is that one can actually design it to yield a given overall gain-bandwidth for an *infinite* set of combinations of stage 1 and stage 2 gains. The key question is, does it matter whether stage 1 or stage 2 furnishes the bulk of the gain? For herein lies the answer to the entire TIM and SID problem. In other words, how should the gain be partitioned between the two stages for best overall performance? Before we plunge into the equations which govern this, perhaps some discussion would be helpful towards insight.

We have already established by (14) that the SR which will be seen at Vo is set by  $I_{K}$  and C1. However, we also know that to increase SR we cannot just arbitrarily increase  $I_{K}$  or decrease C1, because of stability reasons. We must also decrease  $g_{m}$  simultaneously with either of these measures to maintain stability. In general, a lower  $g_{m}$  implies less gain in stage 1, i.e. the stage can accept greater input error signals  $\Delta V$  before the saturation which results in TIM and/or SID is reached. Thus, it can be said that to maximize SR in a given bandwidth, the stage preceding the integrator of a two-stage amplifier design such as this must have a low  $g_m$  and high  $I_K$ .

Solomon expressed this as a low  $g_m/I_k$  ratio in [24] and [21], and it has also been expressed as a high  $I_k/g_m$  ratio by Gray and Meyer in [22]. The latter form allows an expression to be written which directly describes the amplifier's maximum input-voltage capability or dynamic range. This is the voltage which, when exceeded, will result in slewing. It is simply

$$Vth = \frac{I_{K}}{g_{m}}$$
(38)

Others have termed this the input-voltage dynamic range [50]; however, the meaning is similar.

A greater application for how these relationships function may be obtained by examining two representative IC amplifiers with dissimilar Vth's. These types are used as examples because they are externally compensated and readily available. This allows convenient experimental duplication. A 301A amplifier (or 741, as noted above) has a  $g_m$  of

$$g_m = \frac{\tau_K}{4V_T}.$$
(39)

This equation can be expressed in terms of  $I_K/g_m$  or Vth, as

$$V_{th(301A)} = \frac{I_{K}}{g_{m}} = 4V_{T}.$$
 (40)

Since  $V_T = 26 \text{ mV}$  at room temperature, a useful approximation of (40) is

$$V_{th(301A)} \simeq 0.104 V.$$
 (41)

Thus, a peak input voltage of 104 mV to a 301A (or 741) will cause it to slew.

To turn to another amplifier type, a representative FET input device is the TL070 (or TL080) which has a  $g_m$  of approximately

$$g_{m(070)} \simeq 1.5 I_{K}.$$
 (42)

If this relation is expressed in terms of Vth, it becomes

$$V_{\rm th}_{\rm (070)} = \frac{I_{\rm k}}{g_{\rm m}} = 0.67 \, \rm V.$$
 (43)

As can be noted by comparison of (41) and (43), the TL070 FET achieves a Vth more than six times that of the 301A bipolar for similar conditions, This, for a comparable bandwidth, produces a higher SR. For example, for a 1 MHz bandwidth condition, the TL070 has a 4.3 V/  $\mu$ S SR (Cc = 47 pF), while the 301A is only 0.67 V/  $\mu$ S (Cc = 30 pF) [31].

For the amplifier model under discussion, a relationship can also be drawn between Vth, SR, and gain-bandwidth product (GBP) similar to that expressed in [24]. We use the more general GBP, rather than  $f_T$ , since GBP can often exceed  $f_T$ . Also,  $f_T$  is usually taken to mean the unity-gain crossover frequency and implies unity-gain stability. This is not always a requisite. An expression for SR in these terms is

$$SR = \frac{(V_{th} 2\pi GBP)}{10^6}$$
(44)

where SR is in V/  $\mu$ S, Vth in volts, and GPB is the gainbandwidth product (Hz) at audio frequencies. (The relevance of this equation to the subject of TIM and SID is fundamental. Although first described by Solomon and others [24], the authors would like to document that this relationship's importance to audio amplifier performance has been previously noted in letters to the A.E.S. by R. Cordell of Bell Labs, 9/77, and B. Olsson of Xelex AB, 11/77 and 2/79.)

This relationship clearly demonstrates that SR is directly proportional to Vth and GBP for this model. However, the caution should be extended that it does not apply universally. Two particular exceptions are some feed-forward amplifiers and slew-enhanced circuits such as IC type 531. In the case of a feed-forward type, such as the 5534, Vth is not

## The New ADS L810-II "radical improvements wouldn't have been possible..."\*



(ADS 810s shown with optional sands F800)

ADS

"ADS' Series II speakers are subtly improved over the original versions — "adical improvements wouldn't have been possible considering the high quality of the originals. The 810 was highly respected for its extreme clarity, and for the natural, tight bass response it exhibited. The Series I continues to offer these attributes, will handle more power, and have better high end dispersion. A fine speaker has been made better, and we recommend it highly."

\*As quoted from the May 1979 Complete Buy=r's Guide To Stereo/Hi-Fi Equipment. ADS has indeed spared nothing in the quest for perfection.

Less than \$375 apiece, the ADS L810 is accurate enough for the professional recording engineer and affordable enough for the lcve<sup>-</sup> of good music at home.

Discover the best today. Discover the ADS L810- II.

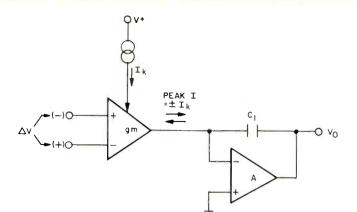
There is a selected ADS dealer near you.

For more information, write ADS, Dept. AU6, or call 1-800-824-7888 (California 1-300-852-7777) toll free and ask for Operator 483.

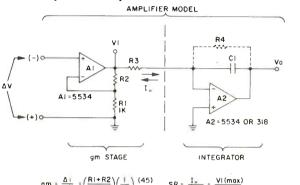


Where technology serves music

ADS, Aralog & Digital Systems, Inc. One Progress Way Wilmington, MA 0188? (6-7) 658-5100 Enter No. 1 on Reader Service Card







$$gm = \frac{\Delta V}{\Delta V} = \left(\frac{-R_{\rm I}}{R_{\rm I}}\right) \left(\frac{R_{\rm I}}{R_{\rm I}}\right) \qquad SR = \frac{C_{\rm I}}{C_{\rm I}} = \frac{R_{\rm I}}{R_{\rm I}} \left(\frac{1}{2\pi V v_{\rm Op}}\right) \qquad (49)$$

$$I_{\rm u} = \frac{V I(max)}{R_{\rm I}} \qquad (46) \qquad f_{\rm P} = \frac{SR}{2\pi V v_{\rm Op}} = \left(\frac{VI(max)}{R_{\rm I}}\right) \left(\frac{1}{2\pi V v_{\rm Op}}\right) \qquad (49)$$

$$V th = \left(VI(max)\right) \left(\frac{R_{\rm I}}{R_{\rm I} + R_{\rm P}^2}\right) \qquad (47) \qquad GBP = \frac{gm}{2\pi C_{\rm I}} \left(\frac{SO}{R_{\rm I}}\right) \left(\frac{1}{R_{\rm I}}\right) \left(\frac{1}{2\pi V C_{\rm I}}\right) \qquad (52)$$

$$f_{\rm O} = \frac{1}{2\pi R_{\rm I} C_{\rm I}} \qquad (52)$$

Fig. 38 — Synthesized two-stage amplifier model.

50

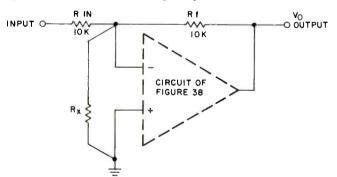
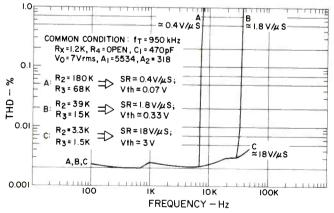
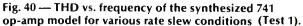


Fig. 39 — Test circuit for synthesized model.





altogether a straightforward predictor of SR, as its Vth of 52mV and  $f_T = 10$  MHz predicts only a 3 V/  $\mu$ S SR. However, the GBP of this device is actually 22 MHz at audio frequencies — if this figure is used in (44), the SR predicted is 7 V/  $\mu$ S, which agrees reasonably well. An important point is also that one must *not* be misled into the belief that slew-enhanced devices, which can show large voltages for Vth, lead directly to quality results. As has been shown previously, such amplifiers must be treated individually, as their dynamic input nonlinearities makes them special cases.

The relationship described by (44), while certainly an important one, can be erroneously misinterpreted. For example, it should not be interpreted to mean that *only* a very high Vth is fundamentally the route to high SR and thus low TIM. As (44) clearly shows, raising GBP (where allowable) achieves a similar result, and a practical example is the amplifier compensated for a higher noise gain (and thus GBP), such as the 301A of Fig. 11 (Part II). Such an example illustrates a *low* Vth device (the 301A) achieving a *high* SR. Another example is the 5534, a high GBP device, but with a very low Vth, only 52 mV! And, it should be noted, sufficient GBP must be present to result in a useful final closed-loop bandwidth.

The important thing to be remembered for this relationship is not totally Vth or GBP in absolute terms, but their *interrelationship*, which in many cases can be manipulated to achieve a high SR. The concept of a high Vth is, of course, most important when one is attempting to maximize SR *with a given GBP*, for as (44) shows, it is the only way it can be done with this type of circuit topology.

### Experiments Which Demonstrate The Principle

(48)

mericanRadioHistory C

A very cogent demonstration of the just described relationships can be made by synthesizing a two-stage amplifier model and subjecting it to various feedback and open-loop performance combination.

The circuit used for a series of these experiments is shown in Fig. 38 and is actually composed of two local-feedback IC op amps, which together comprise the model. A1 performs the function of a g<sub>m</sub> input stage, converting the input voltage  $\Delta V$  into a proportional current in R3. A2 performs the function of the integrator. Actual devices used for the experiments to be described were the 5534 for A1 and either a 5534 or 318 for A2. The devices used must, of course, have an inherent SR in excess of that which will be demanded by the model's operating conditions, as well as low distortion. These factors, combined with the local feedback, yield an amplifier with virtually ideal characteristics (even without overall feedback) as any nonlinearities are strongly suppressed,

A series of performance defining equations are included in the figure, and these can be manipulated with a great degree of freedom (another reason for using a model such as this, in fact). Some comment on these relations is in order before they are put to use, though.

Transconductance of the A1 stage is defined as

$$g_{m} = \left(\frac{R_{1}+R_{2}}{R_{1}}\right) \left(\frac{1}{R_{3}}\right)$$
(45)

Maximum output current, ( $I_m$ ), is defined simply by the clipping voltage limit of A1, V1 (max) divided by R3, or

$$I_m = \frac{V_1(max)}{R_3}$$
 (46)

 $I_m$ , the peak-output circuit, is analogous to  $I_K$  of Fig. 37, in that it sets the SR. It is slightly different in this case, due to more design freedom.

It is important to note that these two relationships are not exactly equivalent to those associated with Fig. 37. For example, the  $g_m$  of Fig. 38 can be set independent of  $I_m$  (if desired), and  $I_m$  can be set independent of  $g_m$  (if desired). This extra flexibility and the use of a voltage amplifier to produce V1




Fig. 41 — Transient performance of synthesized op-amp model with various slew rates to a 20-V p-p square wave of various frequencies. Top traces are outputs, bottom traces error volt-

R

yields a direct monitor of the conditions in the input stage. A standard  $g_m$  input stage does not allow voltage monitoring of error signals.

Because of the above, Vth in this circuit is simply

$$Vth = V_{1(max)} \frac{R_1}{R_1 + R_2} .$$
 (47)

As this expression shows, Vth is simply the output overload voltage of A1, divided by the gain set by R1-R2.

The remaining performance equations are simply derived from combinations of others; as the figure shows

$$SR = \frac{V_{1(max)}}{R_3 C_1}$$
(48)

$$fp = \left(\frac{V_{1(max)}}{R_3C_1}\right) \quad \left(\frac{1}{2\pi V_{op}}\right). \tag{49}$$

Gain bandwidth product (GBP) follows from (8)

$$GBP = \frac{B_m}{2\pi C_1}$$
(50)

Substituting  $g_m$  as described by (45), this becomes

$$GBP = \left(\frac{R_1 + R_2}{R_1}\right) \left(\frac{1}{R_3}\right) \left(\frac{1}{2\pi C_1}\right).$$
(51)

Open loop bandwidth (in the presence of R4) is

$$fo = \frac{1}{2\pi R_4 C_1}.$$
 (52)

Without R4, it is reasonable to regard A2 as a near-ideal integrator, in which case fo is well below the audio range for practical values of C1, and the gain-bandwidth product is constant throughout the audio range, as set by (51).

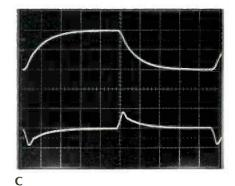
#### **Test Results**

The first test (Test 1) performed on the model was to synthesize a standard 741 op amp in terms of GBP and manipulate it for differing SR. The results should show very linear behavior up to fp, and a hard limit or sudden distortion rise as slew limiting is reached. Conditions were set up for a unity signal gain inverter, with a noise gain of 20 dB, using the test circuit of Fig. 39.

Figure 40 shows the results of Test 1 for a THD sweptfrequency test, at an output of 7V rms. Conditions A, B, and C are approximately 0.4, 1.8, and 18 V/ $\mu$  S respectively. The different circuit conditions to yield these SR are noted. As should be noted, since GBP and the feedback conditions are identical for all three of these tests, the only variables are SR and Vth.

As can be noted from the A and B curves, these conditions produce a sudden distortion increase when the SS of the test signal equals the amplifier SR. The high SR of condition C prevents the limit from being reached, for any test condition. Note that Vth increases, going from A to C, in the same proportion as SR.

AUDIO • August 1979



ages. A, SR = 0.4 V/  $\mu$ S, 5 kHz; B, SR = 1.8 V/  $\mu$ S, 20 kHz; C, SR = 18 V/  $\mu$ S, 50 kHz. (Scales: All, 10 V/cm; A, 20  $\mu$ S/cm; B,5  $\mu$ S/cm; C, 2  $\mu$ S/cm.)

For a case of transient signal condition, the photos of Fig. 41 show how this same amplifier behaves for the three conditions set down in Fig. 40, but with a different method of measurement.

Figure 41A shows waveforms for the "A" test condition (SR = 0.4 V/ $\mu$ S) for a signal condition of a 5-kHz, 20-V p-p square-wave input. The top trace shows the Vo waveform, which clearly resembles a 741 – type response (31, 38), changing 20 V in over 40  $\mu$ S. Inside the loop, the error voltage V1 is shown at the bottom. Here it is seen that V1 saturates negative, then positive, for the corresponding (+) and (-) slew intervals, respectively. It is clear from this photo that the slewing evident in Vo is a result of saturation in V1.

Figure 41B shows waveforms for the "B" test condition (SR =  $1.8 \text{ V}/\mu\text{S}$ ), with a 20-kHz, 20-V p-p square-wave input. At the top, the Vo waveform shows that slewing is present, as is evident by the linear (+) and (-) slopes. This is confirmed by the V1 waveform, which again indicates saturation of the 1st stage for these corresponding times. This is similar to Fig. 41A, but the difference is that for this higher SR condition, the slewing intervals are simply shorter (note scale factor differences — do not be misled by same general waveshape).

Figure 41C is very interesting, because it demonstrates that a sufficiently high SR and Vth can completely prevent saturation of the first stage and maintain operation within the small signal region entirely. Conditions of these photos are an SR of 18 V/ $\mu$ S. However, the feedback conditions described above in conjunction with the 20-dB noise gain result in an amplifier closed-loop, small-signal bandwidth of 95 kHz. This in turn is equivalent to a single-pole, low-pass filter with a time constant of 1.7  $\mu$ S. For a 20-V p-p output from this filter (the amplifier), the maximum signal slope is 12 V/ $\mu$ S.

For Fig. 41C, the signal input is a 20-V p-p 50-kHz square wave, and it can be noted that there is no slewing evident in Vo. The waveform is exponential in shape with a risetime of about 4  $\mu$ S — consistent with the small signal relationships.

That slewing is not present is also confirmed by V1, which shows that the error voltage remains below the clipping level. Note that the highest amplitudes of V1 occur at the peak SS of Vo or at the transition points of the square wave.

This particular test confirms in another way the point made in Part I of this series, that slewing can be prevented by maintaining the amplifier small-signal bandwidth at a lower frequency than the power bandwidth. In 41C, fc is 95 kHz, but fp is 290 kHz, and no slewing is evident.

With this same model, experiments were also conducted to examine the sensitivity of the amplifier to open-loop bandwidth (fo). Test two conditions were commonly set up as described in Fig. 42, which resulted in an SR of 1.3 V/ uS and an f<sub>T</sub> of 540 kHz. For this test circuit with R4 present at

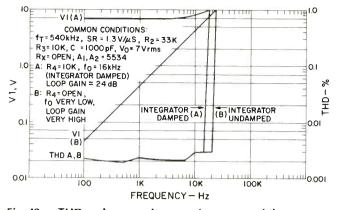


Fig. 42 — THD and error voltage vs. frequency of the synthesized 741 op amp model for different open-loop gain conditions (Test 2).

10K, fo becomes 16 kHz and the open-loop gain is 30 dB. With Rx open, the feedback is then 24 dB. With R4 open, the circuit becomes a classic op amp, with a very high open-loop gain and fo very low. Note, however, that *GBP remains unchanged for either condition*.

For condition A, where R4 is 10K, THD curve A indicates that slew limiting is reached at 18 kHz. V1 (A) is a plot of the rms error voltage versus frequency. Since it is essentially flat with frequency, it is testimonial to the wide open-loop bandwidth. Note that V1 increases to its clip level at 18 kHz, coincident with the slew rate limit point.

The B condition shows corresponding results with R4 removed, and the most obvious difference is the (apparent) increase in fp. Error voltage V1 (B) now increases 6 dB per octave with frequency, the inverse of the integrator's gain rolloff — what is necessary to maintain a flat output versus frequency for the overall circuit.

The apparent increase in SR for condition B is not an increase for this condition, but rather reflects a less than potential maximum SR for the A condition. This is so because the 10K resistor loading the integrator absorbs a portion of the charging current available to Cl for slewing.

These points are also brought out in the square-wave photos of Fig. 43. This shows response of the circuit of Fig. 42 to a 5-kHz, 20-V p-p square wave for conditions A and B.

For these test conditions, the transient performance is shown in Fig. 43. The slewing in Vo shown in 43A shows a quasi-linear ramp or a combination of ramp and exponential waveform caused by R4. Since R4 constrains the open-loop gain to a relatively low value, this is also reflected in the large error voltage shown in V1 (bottom).

The voltage V1 is clipped for the slew intervals (as expected) but also shows a very large potential (10 V) for the steady = state waveform positions. This excessive error voltage reflects a relatively large gain error for this circuit.

Figure 43B shows the Vo and V1 response for the same input drive but with R4 removed or condition B. Note that in 43B the slewing intervals are shorter and linear, as would be expected due to the constant and larger C1 charging current available. The error voltage shown in V1 is much lower in the steady-state periods, reflecting the increased gain available in the integrator. The low gain error is also reflected (more subtly) in the greater amplitude in Vo, compared to Fig. 43A.

This test indicates that, by both THD and transient response tests, there is no inherent advantage to a wide openloop, small-signal bandwidth. By contrast, there are definite disadvantages to the constraint such operation can place on amplifier characteristics, such as limited LF loop gain and also some sacrifice in SR. And, while it is not apparent from this particular experiment, loading an integrator stage in a conventional amplifier will usually degrade the open-loop distortion characteristics.

#### Predicting A Non-Slew-Limited Response

We are now at a point where the information developed can be merged into a set of relationships useful in designing a *non-slew-limited* amplifier or an amplifier which is free of SID and TIM, by definition. This evolves in a fairly straightforward manner from the relations just discussed.

A non-slew-limited amplifier is simply one which *cannot* be made to slew for any signal input level below that which causes *amplitude* clipping. Input waveform shape is unrestricted and may include all waveshapes up to and including square waves. The square wave (as discussed in the sine-square box of Part II) is the most rigorous test to which an amplifier can be subjected because of its very high SS (infinite, for an ideal square wave). Therefore, if an amplifier can be proven to be free of slewing distortion for a square-wave test for all signal amplitudes in its linear range, it is by definition non-slew limited and will be largely free from SID or TIM problems.

All amplifiers will have by design a small-signal bandwidth, fc. This bandwidth will either be determined by the feedback configuration or an input pre-filter. The amplifier will then band limit a square-wave input signal to a bandwidth of fc. For simplicity at this point, we will assume this to be a single pole rolloff. For such a filter response it can be shown [33, 67, 70] that the signal slope of the resulting band—limited—output square wave is


$$SS_{(sq)} = \frac{2\pi V ppfc}{10^6}$$
(53)

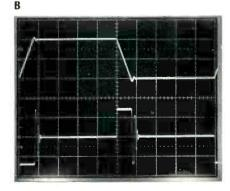
where Vpp is the peak-to-peak amplitude at the filter output, fc is the small-signal bandwidth, and SS is in  $V/\mu$  S.

That this signal slope is much higher than a sine wave at fc (passed through the same filter) can be shown by the relation of the two slopes. A sine wave at fc will be down by 3 dB

> Fig. 43 — Transient performance of synthesized op- amp model with different open-loop gains to a 20-V p-p, 5-kHz square wave. Top traces are outputs, bottom traces error voltages. A, R4 = 10k; B, R4 = open. (Scales: 10 V/cm, 20  $\mu$ S/cm.)

> > AUDIO • August 1979





AmericanRadioHistory Corr

## WE COULDN'T SAY SCOTCH NOW HAS THE WORLD'S TRUEST SOUND IF IT WEREN'T THE ABSOLUTE TRUTH.



Here's the proof...new Scotch<sup>®</sup> Metafine<sup>®</sup>. It's the world's first tape to offer the advantage of pure metal particles, not just metal oxide. That's why Metafine delivers higher highs, lower lows-double the output of chromium dioxide tapes. Truly, a breakthrough! The same dedication to technological perfection that made Metafine possible is a part of every Scotch recording tape we make. That's why the very best sound your system is capable of delivering comes with Scotch. That's also why Scotch is used in most professional recording studios.

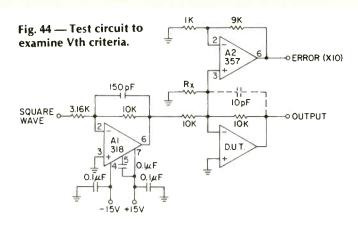
When you see the name Scotch on a recording tape you can expect to hear every bit of the true, pure sound you're after.



## SCOTCH<sup>®</sup> RECORDING TAPE. THE TRUTH COMES OUT.



Enter No. 22 on Reader Service Card



in amplitude, which can be expressed by modifying equation (1) by multiplying it by  $\sqrt{2}/2$ , yielding

$$SS_{(sine)} = \frac{\sqrt{2\pi}Vpfc}{10^6}$$
 (54)

Equations (53) and (54) can be combined to show their ratios as

$$SS_{(sq)} = 2\sqrt{2} SS_{(sine)} .$$
 (55)

Since this is nearly three times the signal slope of a sine wave at the frequency fc, it is clearly a more rigorous test. That it is the most rigorous test comes from the fact that the SS of the unfiltered square wave is infinite. It is clear then that an amplifier which passes a square-wave test without nonlinear distortion appearing in the output tends to be an optimum design. The question now arises, how can this be guaranteed?

We already know that to guarantee freedom from slew limiting we must, as a minimum, guarantee that the amplifier SR is in excess of the output SS for all possible signal conditions. For the non-slew-limited amplifier, this will encompass the signal slopes of square waves up to the rated output. We can set up a criterion to provide this with only a few parameters. Initially, let us consider a conventional feedback amplifier which follows the relationships discussed for Vth, SR, and GBP. By general feedback theory, we can express the bandwidth of this amplifier as

54

$$fc = GBP$$
  $g$  (56)

where fc is the small signal bandwidth, GBP is its gainbandwidth product, and ß the feedback factor. For this initial part of the discussion we will assume no other filtering, and the amplifier alone determines the bandwidth, as just outlined.

To guarantee no slew limiting, we desire that  $SR \ge SS$ . To provide this, we can write an inequality, substituting the appropriate equivalents for SR and SS, as they pertain to this amplifier. SR is as described by (44), and SS by (53). The inequality is

$$\frac{\pi \, \text{Vth GBP}}{10^6} \geq \frac{2\pi \, \text{Vpp fc}}{10^6}.$$

With simplification, we can express this in terms of Vth as

$$Vth \ge \frac{Vpp fc}{GBP}$$
(58)

Equation (58) gives us an expression for a minimum Vth, but we can further simplify it by substituting (56), which yields

$$Vth \ge Vpp \mathcal{B}.$$
 (59)

The rather simple appearance of this expression may hide its rather profound implications. Since Vppß is in fact equal to the peak-to-peak input voltage, this relationship states that Vth should be in excess of the maximum pp input amplitude. In other words, the input stage (alone) will not overload when driven with a full-scale input signal [47, 67].

That the criterion works can be illustrated with some data just presented. In test 1, condition C it was observed that the experimental amplifier did not slew limit when subjected to a full-amplitude square-wave input. For condition C, Vth was 3V and the SR was  $18 V/ \mu$ S. If a minimum Vth is calculated from (59) for this amplifier, it is found to be 2V. Therefore condition C satisfies (59), since 3V > 2V.

On the other hand, if condition B is examined, it will be noted that Vth is only 0.33 V, and slew limiting *did* occur (Fig. 41B). Here the criterion was violated; i.e., 0.33V < 2V.

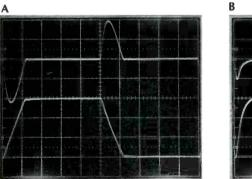
Another example, more in the line of a real amplifier, was the variable-feedback amplifier from Part I, discussed in Figs. 3 and 4. If Figs. 4a, 4b and 4c are re-examined, it will be noted that slew limiting is evident in condition A and some in B. Condition C is a non-slew-limited case.

Since the gains in this case were 20, 40 and 60 dB, respectively,  $\beta$  is correspondingly 0.1, 0.01, and 0.001. As the output level is 20 V p-p in all cases, it can be noted that conditions A and B violate the minimum Vth criterion, which says that Vpp should be less than the 301A's Vth of 0.104 V. In condition C, the criterion is satisfied, and no slew limiting is evident.

It may already have occurred to some readers that this criterion is a most restrictive one, as it dictates very low feedback factors to eliminate slew limiting in the case of low Vth amplifier stages. Inasmuch as all directly coupled, undegenerated bipolar-transistor differential-amplifier pairs have a Vth of 0.052, this can quite logically explain TIM and slew limiting possibilities in power amplifiers, where Vpp may be upwards of 70 V.

It is interesting to plug typical power amplifier numbers into the relationship of (59) to see what results. A 100 Winto-8-ohm amplifier with a gain of 20 (26 dB) has a Vpp of 80 V and a ß of 0.05, which results in a required Vth of 4 V ... clearly many times in excess of the 0.052 V resulting when an undegenerated bipolar differential pair is used in the input stage.

As a historical comment, the vacuum tube, still favored by many, has a Vth on the order of 3 V, for a typically used type



2

(57)

Fig. 45 — Transient response of a 301A, operated inverting with unity-gain compensation, Cc = 33pF, to 20-kHz square wave filtered at 100 kHz. Top traces are error voltages, bottom traces outputs. A, slew-limited response, and B, non-slew-limited response. (Scales:  $5 \mu$ S/cm both; A, 0.5 V/cm top, 2 V/cm bottom; B, 0.1 V/cm top, 0.5 V/cm An acknowledged world leader in loudspeaker design and engineering, KEF has developed a monitor-standard speaker system that is both small — only ¼-cubic foot in size—and truly "high" fidelity. While these objectives are not new, the Reference Series Model 101 speaker system represents the first time that both are available in one product.

The Model 101 is, therefore, ideal for use in locations where an accurate small speaker is required in keeping with the rest of a high quality audio system.

#### System Design

Despite all the ingenious ideas that have been proposed by various speaker manufacturers over the years, the three basic parameters of Enclosure Volume, Bass Response and Efficiency are still related by unchanged physical laws. What is different is the thorough manner in which KEF engineers have, with the use of advanced technology, optimized the relationships between these parameters.

Starting with the premise that prospective Model 101 users will have substantial amplification available, KEF engineers achieved a response from this small enclosure of  $90Hz-30kHz \pm 2dB$  (-10dB at 47Hz).

KEF's leadership in computer-aided digital analysis techniques enabled them to optimize the design of the drivers, crossover network and enclosure to achieve a Target Acoustic Response without repetitious trial and error experimentation. Much of this technology, which did not previously exist, has been applied to the design and production of a small high fidelity speaker system for the first time in the Model 101.

Once the desired prototype was completed, KEF applied the same unique computer-aided techniques developed for the production of the critically acclaimed Model 105, so that the sound quality originally achieved in the laboratory prototype will be available to every user.

In addition, the high standards of the computer-aided production and assembly procedures enable precision-matched pairs of stereo loudspeakers to now be offered. For example: every Model 101 driver is tested and matched to tolerances of better than 0.5dB, and crossover networks to tolerances of 0.1dB; each pair of drive units is matched not only to each other, but to the other components in the system as well.

#### Loudspeaker Protection

The major problem with small, relatively less efficient loudspeakers is thermal overloading of the voice coils. KEF engineers have developed a unique self-powered electronic overload protection circuit, S-STOP (Steady State and Transient Overload Protector).

Musical peaks are generally of short duration, so tweeters can handle far in excess of their normal program rating. A similar situation exists with low frequencies and their effect on the bass unit. Consequently any form of fuse protection can reasonably limit the instantaneous peak handling ability of the system, yet fail to protect the system against a very high average power level. KEF's solution is to incorporate a protection circuit which takes into account the instantaneous power applied to each drive unit and also computes the length of time the signal is applied. The law under which it operates resembles very closely the temperature rise within the voice coil. A potentially damaging signal is immediately attenuated by about 30dB, and the full signal is automatically reconnected when it is safe to do so.

As a result, the Model 101, although only 1/4-cubic foot in size, is fully protected against fault conditions when used with amplifiers of up to 100 watts per channel.

The Model 101 is obviously not your average "miniature" speaker system where the quality of sound or power handling capacity is compromised by the small size of the enclosure. Nor is it inexpensive. If you require a speaker system that



is both small and truly high fidelity, visit your authorized KEF dealer for a thorough demonstration. For his name, write: KEF Electronics, Ltd., c/o Intratec, P.O. Box 17414, Dulles International Airport, Washington, DC 20041.

AmericanRadio

## KEF Reference Series Model 101:

•

## Accurate, Small, Protected.

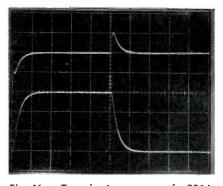


Fig. 46 — Transient response of a 301A, operated inverting and adjusted for slew suppression, Rx = 1.2 k, Cc = 5 pF. Top trace is error voltage, bottom trace is output. (Scales: 5  $\mu$  S/cm for both; 0.05 V/cm top, 2 V/cm bottom.)

such as the 12AU7. Viewed in this light, it is quite easy to see why a vacuum-tube design is much less susceptible to SID type problems; not only did they have less feedback in general, but they could also easily accommodate much larger inputs without first-stage clipping (47).

Viewed in just the above light, it is rather easy to conclude that the transistor audio power amplifier cannot be made to work. If, for example, we were to manipulate ß to satisfy (59) for the 100 W amplifier, using a Vth of 0.05, ß becomes 0.000625 (or less), which corresponds to a gain of more than 60 dB! While this probably is a completely impractical signal gain, it is possible to use special compensation "tricks" such as input compensation [25, 31, 63], which provide a low ß, but at elevated frequencies (above the audio range).

Of much greater interest are practical techniques which can be used to design an amp for no SID, *without* having heavy restrictions placed on the feedback loop. This can be done by separating the filtering and amplification functions, so that each can be optimized separately.

If an amplifier is preceded by a low-pass input filter with a cutoff frequency of fc, the filter-plus-amplifier combination can control the output signal slope with relative independence of the feedback factor. There are still restraints upon the Vth (or Vpp) of the amplifier, however, they are lessened to a great degree.

For this discussion it is assumed that the amplifier operates linearly and its own natural cutoff frequency, as determined by (56), is sufficiently higher than that of the input filter so as to cause negligible interaction. For such a linearly operated system, the peak-to-peak output of the input filter can be scaled by the gain of the amplifier, and the SS resulting at the output is of the same form as (53), but the relevant Vpp is the rated output of *the amplifier*.

If we now write an inequality such that the amplifier SR is to be maintained greater than the output SS, it follows the initial development form to (58), which is repeated here

$$Vth \ge \frac{Vpp fc}{GBP}$$
(58)

Written thus, it can be seen that as fc is lowered and GBP raised, the Vth required can be lowered. Within certain constraints, this allows considerably more design freedom. Like the previous relationship, this is one best understood by examining some performance which illustrates it functioning.

For an amplifier where Vth and GBP are fixed (as the 301A example of Part 1, Figs. 3 and 4), the only relief from the slewing problem is to decrease feedback in accordance with (59) until the criterion for Vth is satisfied. However, when we have control over GBP, we can manipulate things effectively to minimize slewing problems as we can by changing Vth.

A test circuit which can be used to demonstrate the relationship of (58) is shown in Fig. 44. Here A1 and the associated components form a 100-kHz single-pole filter, which drives the D.U.T., connected in an inverting circuit. This allows direct observation of the error voltage, thus this monitor shows directly when Vth is exceeded. The error voltage of the D.U.T. is buffered by A2, a high-speed FET amplifier, which furnishes a voltage gain of 10 to aid observation of low error voltages without loading the summing point. Rx is used to adjust the feedback of the D.U.T. test amplifier. A small (10 pF) feedback capacitor is used to minimize HF phase errors (which can obscure detection of slewing near threshold).

To check the validity of (58), a hypothetical amplifier stage was set up to pass a 6-V p-p output signal, after being filtered by the 100-kHz input filter. (Such a stage, for example, could represent the last stage of a preamplifier, and the numbers quoted are reasonable design figures.) A 301A compensated for unity gain with a resulting SR of 1 V/ $\mu$ S and GBP of 1.5 MHz was used, with Rx open. The results for this device are shown in Fig. 45.

The bottom trace of this photo, 45A, is the output, which as can be noted is severely slew limited for the 6-V p-p level. The error voltage (top) is 1 V peak in level, well in excess of Vth, a confirmation that slewing is present in the output.

If (58) is an accurate predictor of slew suppression, it should be possible to adjust this stage to a point where slewing is not present.

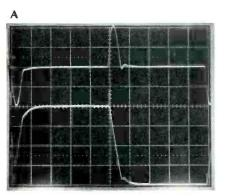
f (58) is rewritten in terms of Vpp, as  


$$Vpp \leq \frac{Vth GBP}{fc}$$
(60)

we should be able to calculate a Vpp below which this is true, for this circuit. Equation (60), with the substitution of the appropriate conditions, indicate that slewing should disappear below 1.5 V p-p, the level where Vth is 0.1 V.

A photo for these conditions (displayed similarly) is shown

Fig. 47 — Transient response of TL070, operated inverting with unity-gain compensation, Cc = 33pF, GBP = 1.5 MHz, Vth = 0.67 V, to 20-kHz square wave filtered at 100 kHz. Top traces are error voltages, bot tom traces outputs. A, slew-limited response; B, non- slewlimited response. (Scales: 5  $\mu$ S/cm both; out puts both at 5 V/cm; error voltage, A, 1 V/cm, B, 0.5 V/cm.)





in 45B. As the output level and Vth indicate, slewing is just barely discernible in the output waveform (bottom). For levels below 1.5 V it will be absent; above 1.5 V it will appear with increasing degree, with increasing amplitude.

Equation 60 can also be used to adjust GBP to a point where higher output levels are possible without slewing. With the same 301A compensated with 5pF, its GBP became 10 MHz, which should allow the 6 V p-p output to be realized. For stability, Rx must become 1.2 K for this test.

The results, shown in Fig. 46, indicate that a 6-V output is realized without slewing. As can be noted, the error voltage is under 0.1 V (top) for this condition, indicating that operation is conservatively below the slew limit level. Equation 60 actually predicts a 10 V p-p output before slew limiting is reached.

Another demonstration of how the relationships of (58) and (60) operate is possible by using an amplifier with a radically different Vth to see if it predictably follows a similar pattern. This was done for a TL070 device, which for a similar compensation capacitance of 33 pF also has a 1.5 MHz GBP. However, due to its higher Vth of 0.67 V, the SR for this device and condition is 6.7 V/ $\mu$ S. As should be noted, these conditions produce a test amplifier with 6.7 times the Vth and SR over the 301A.

Figure 47A shows the output/error voltages for the TL070 compensated as noted for a 20-V p-p output. Slewing is evident in the output (bottom) and indicated by the 2-V peak error voltage (top) which is in excess of Vth. Equation (60) predicts that slew limiting should disappear below a 10-V p-p output, which is shown in 47B. Note that the error voltage is just over 0.6-V peak, and slewing is just barely noticeable in the output (bottom).

If this amplifier is adjusted for a higher GBP, as was done in the 301A case in Fig. 46, it shows a similar improvement. For this 10-MHz GBP condition, the output predicted by (60) would be 67 volts p-p or in excess of the supplies. The results at a 20-V level are shown in Fig. 48, and there is no slewing detectable at all.

It should be noted that these two examples do indeed demonstrate similar adherence to the relationship described. If the results are compared for conditions where the error voltage is at the Vth level, for example Figs. 45B and 47B, it can be noted that although the two output levels produced are different (due to different SR and Vth), the error voltages are of a similar percentage of the output or about 6.7 percent. This demonstrates that it is, indeed, possible to satisfy a common criteria (SR>SS) by different means, with similar errors by the different routes taken.

Another way of stating this is to rephrase an earlier statement, that Vth *in itself* is not a single totally important parameter—it is important to this subject to the extent it affects SR and input overload. The relationships set down in (58) and (60) are somewhat deceptive in this regard, as they do not contain an SR term. However, it should be remem-




Fig. 48 — Transient response of a TL070, operated inverting and adjusted for slew suppression, Cc = 5 pF, Rx = 1.2 k. Top trace is error voltage at 0.1 V/cm, bottom trace is output voltage at 5 V/cm.

bered that these two relationships are fundamentally based on an SR criterion and, as such, contain terms which are useful towards manipulating or maximizing SR. In a very broad perspective, it should also be understood that it is incomplete to imply that input dynamic range, Vth, or other similar conceptual terms describe the entire situation in terms of a no-slew-limit guarantee, for they do not. As the experiments just described have demonstrated, even a low Vth amplifier can be effectively used. If its operating conditions are set up to provide an SR>SS, the obvious slewing distortion can be suppressed.

There is a great deal more which can be said about specific amplifier operating conditions and methods of suppressing SID by guaranteeing SR>SS. Unfortunately, however, the scope of all of these factors might be a complete article or series in itself. Therefore, we will limit comments on these points to the highlights at this time.

What the relationships just discussed show is that when the output of an amplifier stage is, by design, purposely confined to signal slopes less than the SR of that amplifier, the amp will not slew limit. Further, if SR is maintained greater than SS for all output levels up to (or above) the clipping level, the amplifier will not slew limit for any input level below clipping.

While this was demonstrated with a model consisting of a separate input filter followed by the amplifier under test, it also holds true when the filter is integral to the amplifier, i.e. the amplifier is an active LP filter. An amplifier can, in fact, be designed in this manner for slew suppression, as described by Leach [10]. However, the conversion of an amplifier to an integrator at high frequencies will usually result in more compensation being necessary for stability, hence there can often be little net improvement for this approach.




Fig. 49 — Transient response of a nonslew-limited amplifier design, loaded with 8 ohms, to a 10-kHz square wave. Top trace is input at 2 V/cm, bottom trace is output at 20 V/cm.

In practice, effective control and design freedom are also realized when the slope limiting filter is placed before the amplifier. This allows reduced compensation and a high SR in the amplifier, with complete control of maximum signal slope by means as simple as a single RC input section.

An example of a power amplifier design based on these principles is described in reference [71], and it is worth noting that a commercial design [72] following these principles has received some good marks from audiophiles and subjective reviewers. To illustrate the point that this amplifier is indeed a non-slew-limited design, a full-level output (80 W) square wave from it is shown in Fig. 49, along with the input square wave. It is clear that the response is small-signalbandwidth limited only, and the 6  $\mu$ S risetime does not, in fact, vary as a function of level.

The design techniques and experimental data described above for reduction of SS by prefiltering at the amplifier input have all been based upon single-pole, low-pass filters. While this type of filter has been shown to be quite effective for control of SS, and thus prevention of slew limiting, more sophisticated filter techniques are even more effective in reducing SS.

It has been shown [12, 66, 67, 70] that higher order filters are even more effective for reduction of SS, compared to a simple first-order type, for a given cutoff frequency. There are, of course, trade-offs to be made in comparing one to the other, considering the higher performance against the increased complexity. Also, the damping of the filter must be considered, as well as its frequency. However, the increased complexity of a second-order filter really depends on exactly how it is realized and may not in fact be prohibitive. For example, Leach has shown in [66] how the amplifier itself can be used as the active portion of the prefilter, without undue stability constraints, in what appears to be a practical and attractive topology. Further, in [70] it is shown that a

58

second-order Bessel LP filter alignment will produce approximately 1/2 the SS of a single-pole filter for otherwise similar conditions. Unfortunately, time did not permit detailed experimentation with these techniques for this article, but they appear to have significant merit towards the reduction of SID effects

Generally, the above discussion describes two alternate means which can be used to design a non-slew-limited amplifier and thus prevent SID and TIM. A logical question which may be raised is, do they yield equal results in auditioning? While we do not at this point have subjective response data to definitively answer this question, informal listening tests by one author (W.J.) tend to favor circuit topologies which are designed from a standpoint of equation (59). using linearized input stages, such as FET or degenerated bipolar devices. As time progresses, it is hoped that further listening tests will more clearly define the optimum choice between the two approaches.

#### Conclusions

In this article we have attempted to cover a quite broad topic from a multiplicity of viewpoints, in both discussion and analysis. These different techniques of analysis all indicate a common pattern of distortion in feedback audio amplifiers, which is a function of the ratio of signal slope to amplifier slew rate, a dimensionless parameter we define as SR ratio. When the SR ratio is less than unity, this distortion is suppressed; when greater than unity, strong nonlinear distortion products appear, which are subjectively objectionable.

Control of this distortion, which we call SID, can be achieved by maintaining linear amplifier behavior, with an SR greater than the highest SS, or stated in terms of SR ratio, an SR ratio less than unity. Since SS is both frequency and amplitude dependent, it follows that greater SR in an audio amplifier is required for higher voltage output stages, where the SS is highest.



As in the Series III, the tone arm and shell are combined into a one-piece "cartridge carrier," which is removable and interchangeable for multi-cartridge use. Coupling is close to the fulcrum so the carrying arm makes a minimum contribution to the Series IIIS total effective

adjustment.

A fluid damping system similar to the one on the Series III is available separately, and can be fitted onto the Series IIIS at any time by the user.

Send for free brochure illustrating the entire Shure/SME tone arm line.

characteristics as the Séries III, but at a significant reduction in price.

The result, the Series IIIS tone arm, is an instrument that is still definitely in the connoisseur class. It employs the same state-of-the-art materials and technology for Control of this distortion can be exercised by appropriate selection of amplifier type, by specifying an SR sufficient to the application. In design, it can be achieved by providing a sufficiently conservative SR (on the order of 0.5 V to  $1V/\mu$ S per peak output volt) or by designing for a non-slew-limited response. A non-slew-limited amplifier has an inherent SR greater than its maximum possible output SS and will therefore never slew for any input signal, including square waves, or its SR ratio is guaranteed <1. It is characterized by frequency response which is small-signal-bandwidth limited, for any output below its clipping level. As such it has no major nonlinear distortion products due to slewing effects. Such an amplifier is also said to be TIM free and may be described in this context as well.

It is recognized that there is considerable controversy on the relative importance of TIM and SID, their audibility, and some of the relevant design criteria. For this discussion, it is not our purpose to dwell excessively on the relative importance of SID, its audibility or other factors which are often subject to opinionated views. What we seek to do is describe means to quantify and control this distortion mechanism, and basically this is the only main point being addressed.

The existence of the distortion mechanism is, of course, not a subject of debate, and like other distortions in amplifiers, knowledge of its behavior patterns is valuable to either the circuit designer or the informed user of audio equipment. We would, however, like to express caution with respect to certain alarmist commentary, for example those to the effect that low TIM or minimal SID is the magic elixir of quality audio. While this distortion source is quite important, so are many others. Once sufficient linearity and slew rate have been provided in a design, there may actually be little gained by boosting SR further (to far beyond that necessary). The optimu audio amplifier is best designed with *all* contributions to audible defects given proper perspective. We appear to currently be immersed in a specifications race on the part of some manufacturers in this regard, which is not only unfortunate for the confusion it spreads (as to what is most important), but doubly so from the standpoint that if nonlinear techniques are being used to achieve high SR numbers, the user can actually pay a penalty in *higher* distortion!

Another specifications race practice appears to be the quotation of amplifier maximum output SS for small signal condition as its specified SR. If an amplifier is operating linearly in non-slew-limited conditions, the output SS for a fixed signal will linearly follow the output level, and at no point will it reach the true amplifier SR, which is, in fact, a limit. It is therefore erroneous or misleading to quote a maximum SS as an SR in such a case, as the true SR limit is never reached. In our opinion, while such an amplifier has real merit, it might more clearly and suitably be described in such terms as "maximum linearly reproduced SS" or the qualifier added that it is a true non-slew-limited design, as described in the text. Using the terminology of SR implies that the amplifier can be made to slew; if, in fact, it cannot be made to slew this should be clearly stated, for it is a point which distinguishes the design.

(In Part II on page 44 in July under "Comparison of Test Methods," we made the statement that the squarewave's *fundamental* amplitude was 12 dB larger than the sine wave's. The square wave *itself* is 12 dB larger in amplitude, as described in the sidebar.)

We hope this discussion has served to bring together some of the various issues involved so as to create a new perspective for the reader. We recognize that some of the points made in this article have been made elsewhere and acknowledge the work of previous authors. We believe that the extensive bibliography will be helpful to the reader to appreciate this material, and to tie older data in with the new material presented within this article.



Scott Model 390R Stereo Receiver



Usable Sensitivity: 150  $\mu$ V/m with in-

### MANUFACTURER'S SPECIFICATIONS FM Tuner Section

**IHF Sensitivity:** 9.8 dBf (1.7  $\mu$ V). **50-dB Quieting Sensitivity:** Mono, 15.6 dBf (3.3  $\mu$ V); stereo, 35.6 dBf (33  $\mu$ V).

S/N Ratio: Mono, 80 dB; stereo, 75 dB. THD: Mono, 0.1 percent; stereo, 0.2 percent. Frequency Response: 25 Hz to 15

kHz, ±2 dB. Capture Ratio: 1.0 dB. Selectivity: 80 dB. I. f. Rejection: 100 dB. Spurious Rejection: 100 dB. Image Rejection: 90 dB.

Stereo Separation at 1 kHz: 50 dB.

Subcarrier Rejection: 74 dB.

#### Power Output: 120 watts per channel continuous into 8-ohm loads, 20 Hz to 20 kHz.

Rated THD: 0.03 percent. Rated IMD: 0.03 percent. Damping Factor at 1 kHz: 100. Input Sensitivity: Phono 1 & 2, 2.5/5.0 mV; high level, 150 mV. S/N, "A" Weighted: Phono, 90 dB re: 10 mV input; high level, 95 dB. Frequency Response: Phono, RIAA ±0.5 dB; high level, 20 Hz to 20 kHz, ±0.5 dB.

AM Tuner Section

ternal antenna.

S/N Ratio: 55 dB.

**Amplifier Section** 

Selectivity: 50 dB at 1 MHz.

Image Rejection: 60 dB.

Phono Overload: 300 mV/600 mV.

**Tone Control Range:** Bass, ±10 dB at 100 Hz; midrange, ±6 dB at 1 kHz; treble ±10 dB at 10 kHz. **High-Filter Cutoff:** 8 kHz/12 kHz, 12

dB/octave.

**Low-Filter Cutoff:** 18 Hz/40 Hz, 12 dB/octave.

Loudness Compensation at -30 dB: +3.5 dB at 10 kHz; +7 dB at 100 Hz. Channel Separation: Phono at 1 kHz, 70 dB; high level, 75 dB at 1 kHz. Crosstalk: 75 dB at 1 kHz.

#### **General Specifications**

**Power Requirements:** 117 V, 60 Hz, 320 watts.

Dimensions: 22%-in. (58.1 cm) W x 6½-in. (16.5 cm) H x 15¾-in. (40 cm) D. Weight: 49 lbs. (22.2 kg). Price: \$774.95.

H. H. Scott's most powerful receiver is also its most versatile and feature-laden, all-in-one stereo component. Controls and switches, though plentiful, are logically arranged on the silver-colored front panel and nomenclature (with one exception) is clear and self-explanatory.

The upper section of the panel consists of a well-illuminated dial area with AM and linearly calibrated FM frequencies screened in a light color against a dark background. FM calibration is linear and precise, with marks at every channel width. The usual stereo indicator light is located at the left of the frequency scales. A contrasting light-colored area above the frequency scales contains the twin tuning meters (centerof-channel for FM and signal strength which is active in both the AM and FM tuning modes), a circuit-protection indicator light (which illuminates briefly after turn-on and in the event that protection circuits are activated), five program-source indicator LEDs, and two banks of nine LED indicators each of which serves as a power output metering system. These power output level indicators are calibrated in 5-dB steps from 0.01 watts (referenced to 8-ohm loads) to 100 watts.

All operating controls and switches are located along the lower section of the front panel. Rotary controls include a combination power/speaker selector switch (three sets of speakers may be connected, with one or two pairs operable at one time), bass, midrange, and treble controls; dual concentrically mounted, detented volume and balance controls; the program selector switch (which includes two phono input settings, AM, FM, FM-MPX-Filter, and AUX), and a

flywheel-coupled tuning knob. The usual phone jack is located near the speaker selector switch. Nearby are a pair of toggle or lever switches, one of which activates the FM muting circuitry, the other labelled "bypass." It is this latter switch which sent us to the owner's manual where we discovered that what was meant was tone-control bypass and that the "On" position means that the tone controls are bypassed, rather than "On." A bit confusing until you figure it out. Above the two toggle switches is a pushbutton switch which deactivates the blinking power-output LEDs, should you tire of gazing at them.

Above the three tone controls are two more pushbutton switches, each of which controls turnover positions for either the bass or treble tone controls. Turnover settings of 300 Hz and 100 Hz are provided for the bass control, with settings of 3 kHz or 8 kHz available for the treble control. Subsonic and high-cut filter switches (with cut-off points of 18 Hz or 40 Hz for the subsonic filter and 8 kHz or 12 kHz for the high-cut filter) come next, along with a loudness compensation *On/ Off* switch. Four additional toggle switches to the right of the volume/balance controls introduce an "accessory" circuit interruption point (for connection of equalizers, expanders, etc.), select mono, stereo or stereo reverse listening modes, activate either of the two tape monitor circuits, and provide tape copying connections from either of two connected tape decks to the other.


The rear panel of the Scott 390R is equipped with the usual array of phono inputs (for two phono circuits), AUX and tape inputs, tape outputs (the Tape-2 circuits can be fed via a DIN multiple-pin connector as well as by phono-tip plugs), as well as with the aforementioned "accessory" in and out jacks. A slide switch near the phono inputs selects either 2.5-mV or 5-mV input sensitivities (for rated output). Antenna

terminals are provided for external AM and 75- or 300-ohm FM antenna lines, and nearby is the usual pivotable ferritebar, AM internal antenna. A three-position slide switch selects either 75-microsecond, 50-microsecond (for use in Europe), or 25-microsecond de-emphasis, the latter required for Dolby FM reception when an outboard Dolby decoder is added.

Three identical sets of color-coded, spring-loaded speaker terminals; two convenience a.c. outlets (one switched, the other unswitched), a line fuse holder, and the a.c. power receptacle for the unit itself complete the rear panel layout. H. H. Scott has developed a powering format for all of their recently made products which includes a separable line cord that is supplied with each set. This enables the company to ship the same basic unit to various countries around the world, since the appropriate line cord, to fit receptacles in different parts of the world, can be packed with each of the firm's products.

Three dual gate MOS-FETs are used in conjunction with a 5-gang tuning capacitor and a low-noise bi-polar oscillator in the FM front end of the 390R. One transistor and two integrated circuits make up the basic circuit of the i.f. section. The transistor and first IC provide gain and differential limiting. The second IC provides three additional stages of amplification, wideband quadrature detection, and AGC-, meterand mute-drive circuits. Three dual-element ceramic filters are used to provide selectivity, while the MPX decoder incorporates a phase-locked-loop IC decoder. Subcarrier filtering is accomplished with a three-pole LC filter which is designed to have no interaction below 15 kHz while effectively eliminating the 19- and 38-kHz subcarrier components.

The phono preamp-equalizer uses a three-stage configuration. The first two stages provide voltage gain, while the



## FINE TUNING. BY CROWN.

At the outset, we have to confess that building the Crown FM1 stereo tuner was quite a challenge to us. Crown audio products have earned a reputation for reliability and sonic excellence under the most demanding conditions. A tuner would have to be very good indeed to be identified as a Crown product.

#### Crown's first tuner.

There was also the fact that this was our first tuner. We do know a great deal about how to create good sound reproduction in the audio band, but that didn't automatically translate into solving RF problems. We were realistic about that. And we were fortunate. For we got to know as friends and co-workers some very talented designers of RF equipment who served as consultants on Crown's "Project Tuner."

A few people even suggested we should buy a Japanese chassis and put a Crown front panel on it. These people told us it would sell, just because it had the Crown name on it. "Well," we said to ourselves, "maybe so, but would those buyers ever trust another Crown product?" So we scrapped that idea before it even got off the ground.

#### Made in America.

We did ask some other manufacturers if they could build a tuner to our specifications. (We had a good grasp of the features we wanted in our first tuner- and also a fair idea of the price at which it should sell.) They not only told us they couldn't do it- they told us it couldn't be done.

Well, we'd heard that story before. We were told in 1947 you couldn't build a rugged, reliable tape recorder that would work anywhere in the world. We were told in 1965 that high-power all-transistor amplifiers would be available when men walked on Mars. And having conquered both of those impossibilities-- the first with Crown 1/4" tape recorders, the second with the original Crown DC-300- we decided that a made-in-America tuner, worthy of the Crown name, was possible.

We are all very proud of the result, the FM1 stereo, programmable, digitally-controlled FM tuner.


#### Touch tuning.

The most noticeable feature of the FM1 is the absence of a tuning wheel and dial. The FM1 is a true digitally synthesized tuner, and provides accurate, no-drift tuning.

A quartz crystal provides the basic reference frequency which controls the FM1 tuning section. This is the same system used by broadcasters to control their transmitter frequencies. When a particular frequency has been selected, (visible on a fourdigit LED display), the FM1 locks itself to that frequency by comparing the desired frequency to the quartz crystal thousands of times per second. Drift simply cannot happen; tuning is automatic, precise and immediate. The only tuning variable you need to control is antenna position, and an LED multipath meter is included to assist you in determining the optimum position. Another LED meter provides useful information about the relative strength of station signals.

#### An unforgettable tuner.

Your FM1 tuner can memorize– infallibly– your five favorite stations for instant and fumble-free recall. A special EAROM integrated circuit is dedicated to remembering your instructions. Tune to the desired frequency with the touch/tap controls, tap *Program* and the channel (1 to 5) where the frequency is to be stored. Even if you now unplug the FM1 and move it to another location,





it will remember your station, (without batteries!) and get it for you instantly.

An analog LED dial displays the approximate dial location of your selected frequency. This simulated dial may help make the transition to the world of digital audio a little easier for you.

#### Automatic tuning.

The FM1 includes several tuning modes which have been automated, thanks to a special control chip with an unusual ability to manage a wide range of functions. Because of it you'll enjoy the use of the Search. Stereo Search and Scan functions. The two search controls will tune to the next station whose signal is above the mute threshold of a signal.

The Scan function is most unusual, and only possible with a digital tuner such as the FM1. When you tap Scan, the FM1 seeks the next higher station frequency of acceptable strength, pauses for seven seconds, moves to the next station, pauses again-and so on, forever-unless you tell it to stop. Great for finding a broadcaster whose mood at the moment exactly matches yours, or for finding out just what listening mood you're in.

#### Good sound.

It is, perhaps, not coincidental that almost all of our engineering staff are long-time audio enthusiasts. They know good sound-and they also know what it takes to build good audio components. FM1 prototypes were thus subjected to severe listening tests by these listening experts. (And if you don't believe that our company experts are allowed to express their opinions and that those opinions have an impact, you ought to discuss Crown with someone who's been there.)

These listeners insist the FM1 is better. They were very much impressed with the quality of broadcast sound coming out of the FM1. True, the FM1 will not allow you to evade any problems that the broadcaster might create for you, but a good broadcast signal at your antenna will be a good audio signal out of the FM1.

As you would expect, all of the details of importance for retaining the fidelity of the sound were carefully evaluated in the design of the FM1 circuitry. The latest in PLL (phase locked loop) stereo demodulators with pilot cancelling is used to decode the stereo signal. To increase the stereo separation to a maximum, additional crossblending amplifiers were added to allow the R into L channel crosstalk to be minimized without interaction with the L into R channel adjustments. This results in better stereo separation than can be provided by the PLL demodulator alone.

Is this the tuner for everyone? Frankly, no. In the first place, we aren't planning to build that many FM1 tuners. Crown continues to be one of the deliberately small companies in the audio field. We're not sure we could produce Crown-quality components on a mass production

. . . . . . . . .

basis. Your satisfaction with our product is much too important for us to radically expand a production line that's geared to careful craftsmanship and high technology.

Secondly, the FM1 tuner is a high-quality single-purpose audio component which may not match your current needs.

But for those whose lifestyle demands the very finest in sound reproduction, even if that means passing up some other of the fine things in life, we believe the FM1 tuner will be one of the more satisfying purchases in your life.


#### Listen carefully.

If you would like more information about the FM1 before making up your mind to purchase it, please send five dollars with the coupon below to obtain an advance copy of the Crown FM1 manual. Your five dollars will be refunded by Crown upon return of this manual, whether you purchase the FM1 or not. Find out all you can about the FM1. Listen. To friends. To dealers. And to your own ears. Then tune in. The FM1 can be a richly rewarding sonic experience for you.

To:		
Crown International	Name	•
1718 W. Mishawaka Road Elkhart, IN 46514	Home Address	
LINIIAIL, IN 40314	City	•
Here's my five dollars. Please		
rush my FM1 Tuner manual.	State	Zip
□ Please send a free color		•
	Phone	
brochure instead.		•



1718 W. Mishawaka Road, Elkhart, Indiana 46514 Innovation. High technology. American. That's Crown.



third, a Class-A push-pull stage, provides current gain for the EQ feedback network to prevent slew-induced distortion at high frequencies. The tone-control amplifier is a three-transistor design consisting of a single-package differential input followed by a voltage amplifier. When the tone controls are set to center, gain is unity. The tone bypass switch entirely eliminates this circuit from the signal path.

All low-level circuits work in Class A. Subsonic and highcut filters have maximally flat, Butterworth alignment with 12-dB-per-octave slopes.

The power amps consist of a current-mirror, loaded differential pair connected to a Class-A voltage amp with a constant collector load. This drives a fully complementary, Darlington-connected driver and parallel output transistors which provide current gain. The differential transistors are housed in a single package to minimize d.c. offset drift and noise. The driver and output transistors were selected for high cut-off frequency to maximize slew rate and minimize high-frequency distortion.

A split power supply configuration is used with a bridge rectifier and two 15,000-  $\mu$ F capacitors to supply dual polarity voltages to the power amps. Phono-preamp, tone-control, and voltage-amp stages are powered from voltage regulators which incorporate capacitance multiplers. The output stage is d.c. coupled to the speakers.

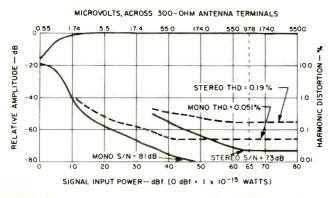
#### **Tuner Section Laboratory Measurements**

64

Figure 1 depicts the quieting and harmonic distortion characteristics (at 1-kHz modulation) of the mono and stereo FM sections of the 390R. Usable sensitivity in mono measured 10.3 dBf (1.8  $\mu$ V), marginally short of the 9.8 dBf claimed, but the 50-dB quieting point in mono was better than claimed, with readings of 13.5 dBf (2.6  $\mu$ V). Signal-to-noise ratio at 65 dBf in mono was an impressively high 81 dB, exceeding the claimed figure of 80 dB.

We were surprised to find that the mono/stereo switching threshold on this receiver was set at a fairly high 35.6 dBf (33  $\mu$ V), which necessarily represents "usable sensitivity" in stereo as well. Since 50-dB quieting in stereo is obtained with

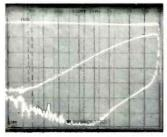
#### Fig. 1 — FM mono and stereo quieting and distortion characteristics.



just a bit more signal strength than this (36  $\mu$ V or 36.3 dBf), we would like to have seen Scott set the stereo switching at a lower level, especially since they do provide a strong MPXblend filter for reduction of noise in stereo FM. Scott informs us that the set-up specification on the mono/stereo switching is between 15 and 20 dBf.

Once in stereo, however, best signal-to-noise at 65 dBf, though 2dB short of claims, measured a satisfactory 73 dB. Distortion, at 1 kHz in mono, measured an incredibly low 0.051 percent, increasing to just under the specified 0.2 percent for stereo. At the other test frequencies of 100 Hz and 6 kHz, mono THD was 0.08 percent and 0.2 percent; while in stereo, the measurements were 0.24 percent and 0.4 percent.

Frequency response, displayed in the 'scope photo of Fig. 2, was well within the  $\pm 2$  dB specified by Scott and in fact exhibited a slight rising characteristic at the high end of a fraction of a dB, unlike many tuner sections which exhibit a rolloff above 10 kHz because of pilot-carrier (19-kHz) filtering. Despite the excellent response out to 15 kHz and above, there was no problem with 19-kHz carrier leakage, which indicates an excellent and precise job of low-pass filtering.



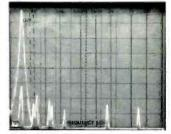


Fig. 2 — Stereo FM frequency response and separation. (Center trace is separation with blend circuit.)

Fig. 3 — Composition of crosstalk in unmodulated channel.

The scale used in Fig. 2 (and all subsequent 'scope photos in this report) is 10 dB per vertical division. The lower trace represents the separation capability of the multiplex circuitry. Separation at the three required test points measured 51 dB (at 1 kHz), 50 dB (at 100 Hz), and an excellent 42 dB (at 10 kHz). The center trace illustrates the rather drastic reduction of separation when the "blend" or MPX-filter position is used. When this setting is employed, separation at 1 kHz drops to 24 dB, while separation at 10 kHz is approximately 8 dB. Users of this receiver are not likely to employ this filter since, as we noted earlier, stereo threshold is set at such a level that stereo reception is fairly noise free at switching and higher input signal strengths.

We have been noting for some time that our meter-measured separation figures are often at odds with the figures obtained by examining the spectrum-analyzer sweeps of separation which we also employ in these reports. The reasons

# The most powerful argument or our new receiver is not just power.



True, it's tempting to be swept up by our power.

150 watts per channel minimum RMS at 8 ohms, from 20Hz to 20kHz, with no more than 0.07% Total Harmonic are crowded together elbow to elbow. Distortion, is nothing to sneeze at.

But raw power means nothing What's important is how that power is delivered. In the case of the STR-V7, it's brought to you by Sony in a very classy package.

You get a combination of features and controls that are impressive on their own-but almost unheard of in a single machine.

To start with, we've built in a Dolby system, for decoding Dolbyized FM broadcasts.

The advantages of our tuner,

though, need no decoding. They include a normal and narrow FM IF bandwidth selector. It makes life simple for people in areas where their signals

In our preamp section, the V7 comes equipped with a special phono EQ circuitry. Thanks to Sony's high IQ, it allows for direct connection of a lowoutput, moving-coil cartridge phono source. Without calling for an external step-up transformer or pre-preamp.

When you're gifted with as much power as the V7, you need a way to keep track of it. This receiver keeps tabs with two power-output meters, monitoring the power being fed to the speakers. So overload can't result from oversight.

And all that power comes from our direct coupled DC power amp. And our power is stable, thanks to a high-efficiency, high regulation toroidal-coil transformer.

There's a lot more to the STR-V7 than power. This receiver takes the best that contemporary technology has to offer, and offers it in a single machine.

Other manufacturers may have the power to bring you power. But only Sony has the power to bring you more than just power.



© 1978 Sony Industries, a division of Sony Corp. of America, 9 West 57, N.Y., N.Y. 10019. Sony Is a trademark of Sony Corp.

Enter No. 39 on Reader Service Card

AmericanRadioHistory Com

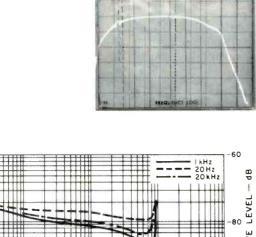
Fig. 4 — AM frequency response.


0

%

DISTORTION

66







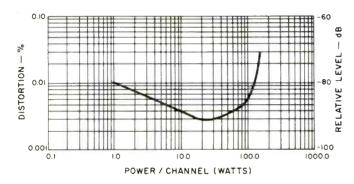


Fig. 6 — IM distortion vs. power output.

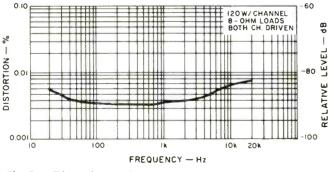


Fig. 7 — Distortion vs. frequency.

Fig. 8 — Bass and treble control range, both turn-over settings.

- 1 - 1 - 1	
	+++

for this discrepancy become clear when you examine Fig. 3 (a display which we will be incorporating in all future tuner and receiver test reports). Two superimposed sweeps are represented here. The first, taken at the left-output with a left-only signal modulating the FM carrier shows the "desired" signal (the tall spike at the left of the display), in this case a 5-kHz modulating tone. The second sweep is obtained by reading the right output while the 5-kHz tone still modulates the left input of the stereo generator.

The amplitude of the 5-kHz signal in this undesired channel (shorter spike contained within the earlier, tall spike) is some 50 dB below the "desired" signal. This represents the actual separation. In addition, however, we also see second, third, and fourth order harmonics to the right (having amplitudes which are around 57, 62, and 66 dB below "desired" signal level in the opposite channel) as well as the two subcarrier sidebands located at 33 kHz and 43 kHz. (Note: In this display, sweep is *linear*, with each linear horizontal division on the 'scope face representing 5 kHz. The log frequency notations do not apply and should be ignored.) Thus, we see that the single-meter reading of "cross talk" really includes more than just the undesired 5-kHz signal.

Capture ratio measured a bit higher than the 1.0 dB claimed, while alternate channel selectivity measured a very satisfactory 83 dB. The i.f. and spurious rejection both equalled or exceeded the 100 dB claimed (the maximum we can measure), while image rejection measured exactly 90 dB as claimed. AM suppression, not specified by Scott, measured a satisfactory 57 dB.

AM frequency response for the AM section of the Scott 390R extended from 50 Hz to 3.5 kHz for the 6-dB roll-off points, and a full sweep display of the frequency response characteristic in AM is shown in the 'scope photo of Fig. 4.

#### **Amplifier Performance Measurements**

The power amplifier section of the Scott 390R delivered 149 watts of continuous power, at 1 kHz, into 8 ohm loads before the rated THD level of 0.03 percent was reached. At the frequency extremes of 20 Hz and 20 kHz, it was able to produce 136 watts of continuous sine-wave power per channel for the same rated THD. Power band for rated output (120 watts per channel) extended from below 10 Hz to 40 kHz. At mid-frequencies, THD measured 0.003 percent for rated output of 120 watts per channel. Figure 5 plots distortion (THD) vs. power output for 1 kHz, 20 Hz, and 20 kHz, while Fig. 6 plots IM distortion vs. power output. Rated IM distortion was reached at a power output, the IM distortion measured 0.0074 percent.

Dynamic headroom for this amplifier section measured 1.9 dB, and slew factor, measured per the new IHF measurement standards, exceeded 5.0. Damping factor, measured for a signal frequency of 50 Hz, measured 75. THD vs. frequency, at rated output, is plotted in Fig. 7.

Frequency response of the amplifier, measured via the AUX inputs, extended from 7.5 Hz to 35 kHz, ±1 dB, while the 3-dB rolloff points were 4 Hz and 65 kHz. Referenced to 1-watt output, high-level input sensitivity measured 13 mV, and signal-to-noise level, referred to 1-watt output with 0.5 volts input, measured 83 dB, "A" weighted. At minimum volume settings, hum and noise was 91 dB below 1-watt output.

Phono input sensitivities were 0.22 mV and 0.44 mV (depending upon the setting of the rear-panel phono sensitivity switch) for 1-watt output. The "A" weighted signal-to-noise in phono, referred to 1-watt output and with 5.0 millivolts of input at 1 kHz, measured 74 dB in the low-sensitivity position and 77 dB in the alternate sensitivity setting. Phono overload measured 300 mV and 600 mV for the two sensitivity settings. RIAA playback response was absolutely dead accurate from 30 Hz to above 10 kHz, with deviation from the prescribed curve of -0.2 dB at 15 kHz.

## How can equipment designed for an average listening room perform optimally in your environment?

There's nothing particularly wrong with your stereo system. It's just that different rooms have different acoustics.

Of course, you could build a room specifically designed around the needs of your speakers, and you could rebuild it every time you upgrade your system. But we have an easier way; an MXR Graphic Equalizer that enables you to achieve maximum performance from *your* system, in *your* room . . . without moving walls.


Our equalizers allow you to critically adjust the frequency balance throughout the entire musical spectrum. They can help to correct certain audible inconsistencies common in many of today's records and tape recordings. You can choose the MXR equalizer that best suits your needs. We make three models that differ in flexibility and precision/ sophistication, but each is built to the same exacting specifications and all three share MXR's reputation, in the professional field, for reliability and integrity. Our popular ten band stereo EQ has one band per octave. Our stereo fifteen band model allows even greater control with two-thirds octave per slider; and for the true audiophile, the MXR one-third octave equalizer provides ultimate control with one-third octave per slider.

Each of the MXR Graphic Equalizers can help you get the most from your stereo system by working with your room, not against it.

Your MXR dealer can help you choose the MXR equalizer that best suits your needs.


MXR Innovations, Inc., 247 N. Goodman Street, Rochester, New York 14607, (716) 442-5320





mericanRadioHistory Corr

Fig. 9 — Midrange tone control range.






Fig. 10 --- Action of lowand high-cut filters.

Figure 8 represents a 'scope sweep plot of the maximum boost and cut range for the bass and treble controls for each of their two turnover settings. Figure 9 is a display of the maximum boost and cut range of the midrange tone control. Figure 10 is a graphic 'scope plot of the action of the subsonic and high-cut filters showing the rolloff obtained in each of the two settings available for each of these filter circuits.

#### **Listening and Use Tests**

68

The Scott 390R performed particularly well in FM listening tests, when connected to a properly designed 5-element directional outdoor antenna, pulling in every mono and stereo FM station signal which we normally expect to hear in our

listening area, some 20 airline miles from New York City, where most of our local transmitters are located. Using the supplied "indoor" T-wire antenna, weaker stereo signals were unable to exceed the required stereo threshold signalstrength and were received monophonically (albeit with noise-free results). Frequency calibration was extremely accurate over all but the very high end of the dial, where a deviation of 140 kHz was noted. Center-of-channel meter indications corresponded well with minimum-distortion tuning

The power indicating LEDs were extremely accurate in their indication, and though the highest power indicator corresponds to 120 watts per channel, this visually interesting metering system cannot show when clipping or severe overload has occurred in the amplifier section, which, as we have noted, can deliver well over its rated 120 watts per channel.

Phono reproduction was excellent, with no evidence of overload even when listening to heavily modulated direct-todisc records. Transient response rivalled that heard using some of the better separate, d.c.-configured integrated and separate power amps that have recently passed through our lab and listening room. The tone control arrangement, for those who seek a high degree of control, worked smoothly and did not seem to introduce any audible distortion when it was switched in and out of the signal path. Use of the 18-Hz low-cut filter position significantly reduced the IM distortion effects caused by turntable rumble and tended to unveil musical reproduction somewhat without audibly chopping into musical content on any of our musical test records.

The Scott 390R is a full-featured receiver that operates reliably, without generating high heat levels, even when driven to levels approaching maximum output for hours on end. Its suggested retail price seems more than appropriate for a re-Leonard Feldman ceiver in this category.

Enter No. 90 on Reader Service Card



AmericanRadioHistory Com

## The sound is familiar. The PRICE is the SURPRISE!

### *Realistic*® Minimus-7

This amazing little hi-fi speaker costs only about a third as much as some mini speakers, but we think they compare very favorably. How could they? Well, we gave ours a heavy-magnet largeexcursion 4" woofer, a softdome wide-dispersion 1" tweeter, a precise L-C crossover network, and a diecast aluminum enclosure. The result is astonishing bass and crisp highs from a 7-1/6" tall system that fits on any bookshelf. Audio response is 50-



20,000 Hz and power capacity is 40 watts RMS. All for only 49.95\* each. Now listen to this! Just 14.95\* buys you a pair of the fully adjustable mounting brackets pictured here, so

you can install two Minimus<sup>®</sup>-7s in your car. Or van or pickup or RV. Discover Minimus -7, the mini-size, maxi-value speaker for home or mobile use. Sold only at Radio Shack.

\*Retail prices may vary at individual stores and dealers.

These two cards honored at most Radio Shack stores



A Division of Tandy Corporation • Fort Worth, Texas 76102 Over 7000 Locations in Nine Countries



Use 'em on a shelf

Use 'em in your vehicle





# That's the Jensen R430 Car Stereo Receiver. That's the thrill of being there.

Bravo indeed for the superlative performance of the 60 watt Jensen R430 Car Stereo Receiver. The top-of-the-line of six receivers that boast a compliment of features found only on better home receivers.

Features like a separate trunk-mounted Power Amplifier unit as well as a twin amplifier section in the main unit.

The advanced Bi-Amp capability of the R430 makes it possible to selectively send high frequency power information to a car's front speakers, and low frequency info through the Power Amp to the rear speakers. This bi-amplification allows for greater volume and less distortion.

Jensen has refined the R430 with other unique features like feather-touch electronic switches. And an automatic tape alarm.

Dolby® Noise Reduction processes out tape hiss and improves the dynamic range of Dolby-encoded tapes and FM broadcasts.

A Fader control adjusts levels front to back; separate Balance control adjusts left to right. There's even a Loudness Compensation function and for the extra-sensitive FM tuner, Interstation Muting.

But all the features in the world don't mean a thing if they don't combine to do one thing a receiver is built to do...recapture and deliver to you all the power and intensity that went into the original performance.

That's the thrill of being there. That's the Jensen R430 Car Stereo Receiver.



For more information, write Jensen Sound Laboratories, Division of Pemcor, Inc., 4136 N. United Parkway, Schiller Park, Illinois 60176.

"Dolby" and "Dolby System" are registered trademarks of Dolby Laboratories, Inc.



# Decca London International Tonearm & Mk VI Gold Elliptical Phono Cartridge

#### MANUFACTURER'S SPECIFICATIONS

Tonearm Effective Mass: 9 grams. Effective Arm Friction: Better than 0.02 grams. Offset Angle: 27°. Tracking Angle Error: 1 degree, 40 minutes maximum deviation. Stylus Overhang: 0.625 in. (16 mm). Stylus Force Variation: From ¼ gm to 3 grams. Overall Height: 3 in. (76 mm) max. Height Adjustment: 1¼ to 2¼ inches. Weight: 7.75 oz. (220 gm). Price: \$149.50. Phono Cartridge Frequency Response: 20 Hz to 20 kHz. Output: 5 mV/5 cm/sec. Stylus Radius: 0.0006 x 0.0003 inches. Nominal Vertical Tracking Angle: 15°. Compliance: Lateral, 15x10<sup>-6</sup> cm/dyne; Vertical, 7x10<sup>-6</sup> cm/dyne. Inductance: 560 mH per channel. D.c. Resistance: 2200 ohms per channel. Tip Mass: Less than 1 mg. Price: \$174.50.

Decca has been making stereo cartridges since the beginning of the stereo era, about 20 years. The Decca MkVIe GOLD stereo cartridge is the latest version of a basic design which has undergone a continuous evolution since the late 1950s when I first made its acquaintance. At that time, shortly after the introduction of the modern stereo disc, the London/Scott ffss matched stereophonic arm and cartridge was advertised in Audio, on page 61 of the January, 1959, issue as being ".... in a class apart from all the others ....." This quote was taken by Scott from a review that appeared on p. 48 of the Sept. 27, 1958, issue of Saturday Review magazine. The tip mass was stated as being 1 mg, which was very low for those days, and the ad mentioned the ill effects of tonearm mass/ cartridge compliance resonance effects at some low frequency. At that time, the Decca cartridge-arm attachment method required that the Decca cartridge be used only with the Decca arm. Since then, an adapter, which allows the Decca cartridge to be slipped on and off the arm very easily, has been developed, so the Decca cartridge may be used with other arms. More on this later.

I remember my first impression of the early London/Scott arm-cartridge combination was more than favorable. It had an uncanny ability to bring out inner detail in the early stereodiscs and was very revealing. The idea of spending \$58.00 for an integrated arm and cartridge (which precluded using cartridges other than the Decca) must have then seemed a disadvantage to some, but it allowed Decca to design for maximum compatibility of the arm-cartridge combination. (In the same issue of Audio, for price reference, a GE GC-5 stereo cartridge and a GE universal tonearm were advertised for \$26.95 and \$29.95 respectively.) It would seem that to this day, the advantages of an integrated arm-cartridge design are traded for flexibility by most buyers. This flexibility probably allows more average or even poor armcartridge combinations than it does truly excellent ones. The manufacturers know this but they must respond to demand for flexibility and caution the buyer as to the pitfalls as best they can.

In the case of the present review, both arm and cartridge are made by Decca, but some few tradeoffs in absolute compatibility had to be made to enable other cartridges to be used with the Decca arm. One tradeoff was the increase in effective mass due to the extra mass of the interchangeable headshell arrangement. This is true of all so-called "universal" tonearms which utilize plug-in headshell arrangements. The extra mass of the coupling hardware is usually out at the pickup end of the arm, which is the worst place to add mass.

The quote mentioned previously was true in one sense. The Decca cartridge is in an engineering design class by itself. I am not aware of any other available cartridge which uses the same arrangement of coils or stylus assembly. The arrangement is essentially a vertical-lateral scheme which is electrically matrixed to extract the 45°-45° groove-wall modulations of the modern stereo disc. It derives from the early days of disc cutting. Some disc cutter heads allowed either lateral or vertical discs to be cut. Commercial monophonic phonograph records were lateral-cut discs in which the groove modulations were from side to side. Some radio transcriptions were cut with vertical modulations of the groove, as were the original Edison cylinders.

Some of the first modern stereo discs were cut using a lateral-vertical cutter head; one channel was lateral and the other was vertical. Since effects such as warp, rumble noise, etc. were dissimilar in each channel, it was decided to matrix the signal so that the same effects would be balanced between the channels. This also made the 45°-45° stereo record compatible with mono records since lateral modulation (mono signal) appears equally in both channels, making the source appear to come from the center between two speakers when the listener is positioned between the speakers. (Movement toward the left or right by the listener will cause the apparent source of the sound to come from the nearest speakers due to the Haas or "precedence" effect, since there is no time difference in a mono signal.)

Since phono cartridge designs such as the Western Electric and Decca were available, which had coil configurations allowing either laterally or vertically cut discs to be played, it was natural that a matrix scheme for 45°-45° stereo disc playback would be designed. Such a design is still with us in the Decca MkVIe.

The stylus cantilever system of the Decca cartridge is also different than that used in most other cartridge designs. Rather than being supported by a damping block near the center, the Decca armature is clamped at one end. Figure 1 shows the arrangement. Because the signal from the groove modulations are picked up near the stylus tip, and not at the other end of a cantilever, Decca has called their system "Positive Scanning."

The mass of the Decca London cartridge has been reduced from its predecessors by a factor of over four, a considerable achievement. The susceptability to hum and stray magnetic fields has also been reduced. The output has, at the same time, been increased by about 50 percent. A process called "super cooling" is used to temper the stylus cantilever to eliminate the stress relaxation problems associated with forming it to its final shape.

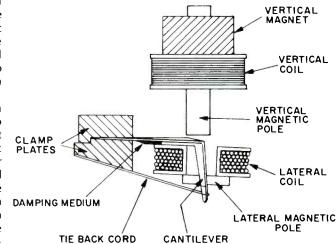
We feel that the relative ease or difficulty in achieving a satisfactory mounting of arm to turntable and cartridge to carrier is worthy of exposition. In order to be certain that some of the things encountered with the Decca arm were not just due to our single sample, we obtained a second unit for test and there were some differences between the first and second arms. While the mounting flange supplied with the first arm was metal, the flange supplied with the second arm was plastic. We tried to use the metal flange of the first arm with the second arm. There was additional play since the column of the second arm seems to be smaller. Also we discovered that the template supplied with the second arm called for 8% inches from the turntable center to the center of the arm-mounting hole. The mounting distance had been 8½ inches on the template supplied with the first arm, yet the dimensions of both arms themselves are identical. The final pivot-to-stylus distance is set by sliding the cartridge in the headshell, and Decca supplies a template which is to be used to make this adjustment. After mounting the new plastic flange, we realized that the fit of the second flange and arm was too tight to allow easy adjustment of the arm height, so we shaved a small amount from the inside of the plastic flange. After doing this, the arm was mounted and could be adjusted, and there was no play between the arm column and flange after the two locking screws were set.

The template supplied to locate the arm-mounting hole is similar to those supplied by most tonearm manufacturers, requiring that the center of the mounting hole be projected down to the mounting surface. With high turntable platters, this distance can be a source of error, so a good amount of care should be taken to see that center of the projected mounting hole is directly below the hole in the template. An interesting trick is suggested by Decca for platter leveling prior to mounting the cartridge into the headshell. Since there is spirit or bubble level built into the headshell, Decca recommends that the headshell be placed on the edge of the turntable platter and the turntable then made level. After the cartridge is fitted, the headshell can no longer be used this way.

Mounting the Decca cartridge carrier to the Decca headshell, as shown in Fig. 2, is a bit more delicate than the more usual methods. The little spacers can be easily lost, and fum: ble-fingers are cautioned to take steps to avoid problems of this sort by spreading out a work cloth before beginning. The Decca cartridge slides into the carrier after the carrier has been fitted into the headshell; the Decca cartridge itself has no integral mounting holes. The headshell with cartridge is slipped into a socket on the end of the arm, and while there is no locking mechanism, the fit is tight. In fact, "slipped" is probably not quite a strong enough word to describe the effort required. The Decca cartridge has only three terminals since it uses a common ground terminal; we chose to solder both ground returns to the single ground pin of the cartridge carrier. The clearance between the cartridge and the record is very small so adjustment of the arm height should be checked carefully. Make certain that all the screws are secure and, after adjusting the tracking force with the counterweight, adjust the tilt with the lateral weight adjustment provided.

AUDIO • August 1979

#### THE LONDON CARTRIDGE



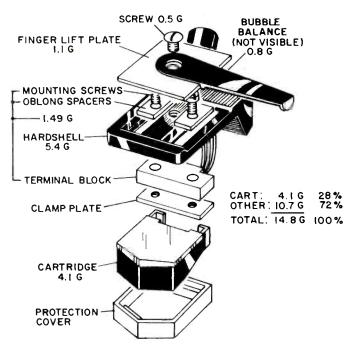
# Fig. 1 — Layout of the coils and magnets for the Decca London phono cartridge.

Check to see that there are no rattles or excess play in the arm cartridge system. At this point, we recommend that the viscous fluid be applied to the arm pivot. It will take about 24 hours for the fluid to properly fill the cup around the pivot.

The Decca London arm was mounted to a Pioneer PLC-590 turntable using a 4¾-in. square mounting block of ¾-in. thick particle board which fits neatly and securely into the PLC-590 platform. The arm rest can be mounted by drilling a single hole on most turntables, but in the case of the PLC-590 the area in which the arm rest would be mounted contains the electronic controls.

The Decca London cartridge and headshell plus fittings weigh a total of 14.8 grams, with over 70 percent of this mass

# Fig. 2 — Exploded view of the cartridge/headshell mounting and weights.



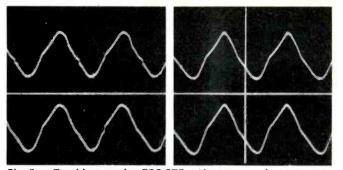


Fig. 3 — Tracking on the CBS STR-112 test record, Band 9,+18 dB re: 11.2  $\mu$ M at 300 Hz. A) Tracking force at 0.7 gm, and B) at 1.5 gm.

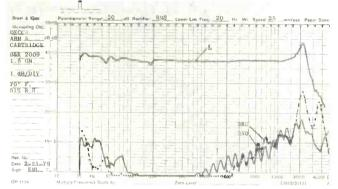


Fig. 4 — Second and third harmonic distortion vs. output in the left channel. Note: Some of the high frequency distortion is due to the B&K 2009 test record.

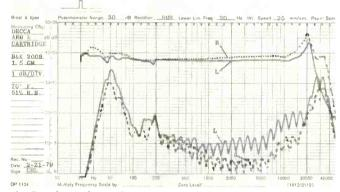
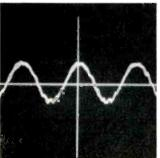



Fig. 5 — Interchannel output vs. frequency with the B&K 2009 test record. Notches in crosstalk are due to filter switching. Note increases in crosstalk at 160 and 200 Hz.

Fig. 6A — Amplitude vs. time on both channels of the B&K 2009 test record, Band 3. Sweep of 20 Hz to 20 kHz, with stop action at 3 kHz.

74

Fig. 6B — X-Y display of right vs. left channel for the same signals as shown in Fig. 6A. Identical channels would make a straight 45° line.





at the end of the tonearm going into the shell and fittings. The cartridge itself weighs 4.1 grams; the headshell 5.4 grams; the plastic holder, threaded bar, screws, and washers 2.9 grams, and the bubble balance and finger lift 2.4 grams. However, Decca has done what they had to do, in a careful way without adding unnecessary mass, in realizing a design where part of what is normally the cartridge body is here part of the headshell.

Figures 3A and 3B show the left (upper) and right (lower) channel outputs while playing band 9 of CBS STR-112. This represents a level of  $\pm$ 18 dB referenced to an amplitude of 11.2 µm. The notch in the waveform shown in Fig. 1a indicates slight mistracking at a tracking force of only 0.7 grams. Increasing the tracking force to 1.5 grams eliminates the mistracking but the distortion of the waveform shown in Fig. 3B remains. The listening panel made comments which could be partly attributed to the harmonic distortion exhibited in Figs. 3A and 3B, which occurs at a very high level of modulation. At lower modulation levels, the distortion does appear to be lower.

Figure 4 shows the 2nd and 3rd harmonic distortion vs. frequency. It is below 1 percent (-40 dB) until about 700 Hz. It reaches about 6 percent (-24 dB) at 10 kHz. The panel agreed that guitar sounded less precise than when listening to the reference system but had remarkable clarity and detail in the middle register. The lower guitar notes sounded less well controlled and a bit bloated. Flute, while exhibiting a natural spectrum, did sound a bit bright and, perhaps, a little raw ... saxophone also had this characteristic, but both instruments were reproduced with excellent definition. The rise in amplitude vs. frequency response at about 20 kHz, along with the rise in distortion components, particularly the odd-order components, may account for some of this perceived brightness. The low bass response seemed to be a particular strong point of the Decca arm/cartridge combination. On classical recordings it tended to give the impression of being even a bit better than the reference system. The upper bass was judged a bit poorer than the reference system, being a little heavier or bloated. Perhaps the clue lies in the crosstalk shown in Fig. 5, the crosstalk from about 140 Hz to 200 Hz showing a tendency to increase. The spread of energy between both channels would be affected by this increase in crosstalk, tending to cause the image to be larger than intended. There is also a small discontinuity in the main channel outputs at about 180 Hz, indicating a resonance which means that the sound will not decay immediately in this part of the spectrum, as if notes, in this range, were played with more sustain.

The stereo image appeared relatively stable for simple program material played by small groups. This is corroborated by the data shown in Figs. 6, 7, 8, and 9. Each figure is divided into A) which shows the amplitude vs. time response of each channel of the cartridge to an essentially steady state sinusoidal signal, and B) which presents the left vs. the right channel to the same signal. The photos represent, in another form, the same information shown in Fig. 5, since the same B & K 2009 sweep-frequency test record is used. The waveforms are captured by a digital storage system under computer control. As the swept recording reaches the desired frequency, it is captured. The data stored may be displayed in the different formats seen in the figures without making different measurements. This makes comparisons between the data much more reliable. The cursors (the straight lines in the photos) may be used to relate between the two channels shown in the A) part of each figure or to relate between the A) part and the left vs. right channel format used in the B) part of the figures.

# SANOPLISSERIES: SANOPLISSERIES: NOVOUPLL HEAREVERYTHING.

Today's studio technology is putting sounds on record that most home stereos simply can't cope with.

Quad-Eight console, A&M Records

So instead of hearing everything the way it went down at the recording session, you miss the subtle nuances that make the music come to life.

The refined technology of Sanyo PLUS SERIES components lets you hear every detail captured in your recordings – without perceptible noise, distortion, or coloration to spoil the sensation of living, breathing music.

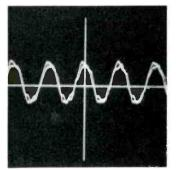
Hear the gloriously true-to-life sound of Sanyo soon at better audio dealers.





© 1979 Sanyo Electric Inc., Compton, CA 90220

Enter No. 31 on Reader Service Card






Fig. 7A — Same as Fig. 6A, except stop action at 5 kHz.

Fig. 7B — Same as Fig. 6 B, except at 5 kHz.

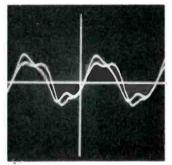


Fig. 8A — Same as Fig. 6A, except stop action at 10 kHz.




Fig. 8B — Same as Fig. 6B, except at 10 kHz.



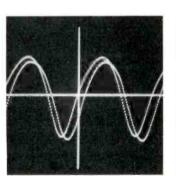



Fig. 9A — Same as Fig. 6A, except stop action at 20 kHz.

Fig. 10A — Left and right channels with a 1 kHz square wave from the CBS STR-112 test record at 3.54 cm/sec.



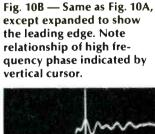
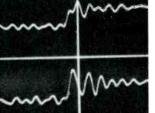


Fig. 9B — Same as Fig. 6B,

except at 20 kHz.



The jitter in Figs. 6, 7, 8, and 9 is related to a certain smearing in transients indicated by the listening panel. The jitter can not be seen directly for obvious reasons, but it is indicated by the extent that it is exciting the natural high-frequency resonance of the effective mass at the stylus tip and the compliance of the record material. This resonance is at 23.8 kHz and is fairly prominent. Although waveforms shown in Figs. 6, 7, 8, and 9 appear rather unclean, the condition causing the visual effect is not as aurally disastrous as one might be led to think. To be sure there is an effect, as noted previously, upon the image stability but it is subtle for simple muscial passages.

Figures 10A, B, and C show the response to the 1-kHz square wave of Band 1 of CBS STR-112 test record. This signal represents a fundamental at 1 kHz and the odd harmonics of 1 kHz with known amplitude and phase relationships. The "squareness" of the right and left channel waveforms indicate that the amplitude and phase relationships of the reproduced square wave are very good. The "ringing" indicates that at about the high frequency resonance at 23.8 kHz, there is phase shift and a rise in amplitude. Figure 10B shows that there is also interchannel phase shift at this frequency. The amplitude is also greater in the right channel. The panel noted that there appeared to be a smearing of the high frequencies in both their overtone-to-fundamental relationships but also as related to the positional accuracy of the stereo image. Although this smearing was present it was not thought to be so bad as the photos may lead one to believe. Figure 10C shows the right vs. left channel relationships. Until one has seen many such representations of left vs. right channel responses to the square wave test, it is best to reserve judgment about its effect upon the reproducing accuracy of arm/cartridge combinations. If the reproduction accuracy were perfect, there would be two bright dots in the upper right and lower left quadrants and a few dots on a straight line between them due to the finite rise time of the recorded square-wave test signal and the cartridge.

Figure 11 indicates the scanning loss between the outer and inner grooves due to the interaction of the stylus shape and the modulated groove. The difference shown by the London cartridge is only 3 dB at 20 kHz which is reasonable. Were it not fpr the use of diameter equalization during disc cutting, recorded passages with high frequencies would tend to sound duller in the inner grooves, and the demands made upon the stylus to accurately trace high frequencies in the inner grooves are, of course, increased by the diameter equalization technique.

The "glitches" at 45 Hz and 170 Hz appear about 2 dB worse in Fig. 11 than they do in Figs. 4 and 5. During the testing of the Decca arm and cartridge, the compliant rubber coupler, which isolates the rear of the arm and counterweight from the main part of the arm, became looser. Changes in the exact vertical position of the arm due to changes in the relationship between the two opposing mag-




Fig. 10C — Same as Fig. 10A, except left vs. right presentation. For perfect channel relationships the two bright dots should appear in the lower left and upper right quadrants.

# Why settle for more?

Ordinary components have a tendency to rample, sprawl and c.utter.

LES

But with AIWA's new Mini Component System, you don't have to settle for more size rnan you need.

Because the AIWA Mini Component System measures just  $8\frac{1}{6}$  long by  $11\frac{1}{6}$  high by  $8\frac{1}{6}$  deep.

That's small enough to stack neatly on one shelf. Without having to sacrifice a single high-performance spec or feature you want just to save space.

SPECS THAT ARE SOMETHING SPECIAL. Forget the size. With 30 Watts per channel into 8 ohms, the SA-P22 DC

Power Amplifier gives you clean, flat signal reproduction down to 0 Hz.

The SA-C22 Stereo Preamplifier offers close ±0.2 dB RIAA adherence and a S/N Ratic of 80 dB.

The ST-R22 AM/FM Stereo Tuner assures an FM sensicivity for 50 dB quieting the 1's a superb 37.9 dBf.

And AIWA's ultra-compact SE-L22 Stereo Cassette Deck provides a respectable S/N Ratio of 60 dB with Dolby\* on. FEATURES THAT ARE REALLY FEATURES.

A sophisticated 5-point LED display on the SA-P22

Amplifier indicates output levels from 0.1 to 60 Wat/s. Modern soft-touch mode selectors operate the SA-C22 Preamplifier.

The ST-R22 AM/FM Tuner provides a quartz-controlled digital frequency readout for accurate station selection.

And the SD-L22 Cassette Deck is loaded with a 5-point multicolored LED optical display that instantly monitors peak level and full auto-stop in any mode.

LESS THAN YOU BARGAINED FOR.


AIWA's new Mini Component System not only takes up less space. It's also priced significantly less than any other mini system on the market.

So why settle for more.

When the more you know about AIWA's incredibly small Mini Component System, the more you'll want to own it.



Distributed in the U.S. by: AIWA AMERICA.INC., 35 Oxford Drive, Moonachie, New Jersey 07074 Distributed in Canada by: SHRIPO (CANADA) LTD



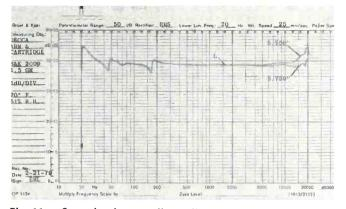


Fig. 11 — Scanning loss vs. disc radius. This loss is due to the geometric relationship between the stylus and the modulated groove. All practical styli will exhibit this effect to varying degrees. Note increase in size of "glitches" at 45 and 170 Hz.

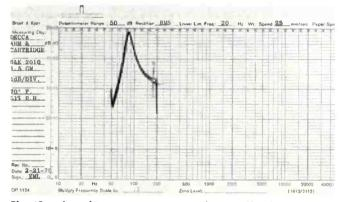


Fig. 12 — Low frequency resonance due to effective tonearm mass and cartridge compliance. Resonance occurs at 8.2 Hz, and Q is 6.3.

Fig. 13 — Rise time of the Decca London phono cartridge, 18  $\mu$ S.





Fig. 14 — Filtered tone burst at 10.7 kHz with the Shure TTR-103 test record, Band 4, at 30 cm/sec. Top trace is the left channel and bottom is the right channel.



nets which float the unipivot from the main pillar also occured. These changes caused the glitch at 180 Hz in Figs. 4 and 5 to shift down to 170 Hz in Fig. 11. During the test for scanning loss, the effects of these changes can be seen as an increase in the Q of these resonances due to these design elements of the arm. The use of opposing magnets to float the arm pillar allows movement between the arm and turntable, and ideally there should be no movement between the arm and turntable. The idea was to reduce the effects of vertical rumble and the transmission of external shocks to the arm/cartridge combination. The coloration in the upper bass range noted by the listening panel can very likely be traced to these resonances. The play in the counterweight and horizontal adjustment weight systems, although partially isolated from the pivot, probably also contributes to the perceived colorations. During the listening tests, great care was taken to minimize these effects, but they could not be totally eliminated.

The low frequency resonance caused by the interaction of the effective mass of the arm and the compliance of the cartridge is shown in Fig. 12. The frequency is a bit lower than desirable and the Q is quite high. The low bass output is affected by this condition and an increase in this range is a direct result of this high Q condition. A large subsonic output can also cause problems in the rest of the reproducing chain.

The rise time of the London cartridge is 18  $\mu$ S. Figure 13 shows the maximum rise time under the test conditions. An interesting comparison can be made between the Decca London cartridge and the ADC ZLM of a previous report. Although the high frequency resonance of the Decca London is lower at 23.8 kHz than the ADC ZLM at 28.6 kHz, the rise time of the Decca is faster at 18  $\mu$ S compared to 24  $\mu$ S for the ADC. The high frequency resonance is due to the interaction of the effective stylus tip mass and the compliance of the record material. The rise time is a function of the mechanical and electrical attributes of the cartridge alone, without reference to the record material. The effective tip mass of the Decca London cartridge appears to be greater than that of the ADC ZLM and yet it is still capable of faster rise time. An interesting quandary, and yet the listening panel made no negative comments about the lack of extreme highs with the Decca London as they did with the ADC ZLM.

The response of the Decca arm and cartridge combination to the 10.7-kHz tone burst on the Shure TTR-103 test record gives another indication of the problems at high frequencies noted by panel members during the listening tests. Spectral information around 10 kHz seems to cause problems for the Decca arm and cartridge. Above 10 kHz, the condition seems to improve. This is verified by the information in Fig. 9 which shows the signal at 20 kHz. It appears less distorted than the 10 kHz signal shown in Fig. 8. The folding in the interchannel phase relationship at 10 kHz shown in Fig. 8B also indicates a more complex problem than the relatively simple phase relationship shown for the 20 kHz signal in Fig. 9B. This interchannel complex relationship can also be seen in Fig. 14 which shows the left (upper) and right (lower) channel responses to the 10.7 kHz tone burst. This test signal allows a further correlation between the quality of reproduction as perceived by the listening panel and technical measurements.

The effect upon the Decca cartridge of various capacitive loading values is not shown, as the capacities would have to be far outside the range normally encountered to be of any consequence. The reason for this immunity to ill effects due to capacitive loading is due mainly to the coils of the Decca London cartridge, the resistance of which is higher than that of most other cartridges (about 2.5 times greater than the

# FISHER INTRODUCES THE RECEIVERS THAT LISTEN TO YOU.

Ever since 1937, when Fisher introduced the world to the first high fidelity system, we've been constantly looking for ways to make sound even better.

One of our biggest improvements came in 1959 with the world's first stereo receiver the famous Fisher 500.

Now, we proudly announce our latest major advance: the allnew RS2000 Studio Standard series — the receivers that listen to you.

Sound the way you like it. With the RS2000 series, you're not limited to only simple bass and treble controls like other receivers. Instead, you tell the receiver exactly how you want the sound tailored by setting its built-in graphic equalizer's slide controls. By boosting or cutting each of the five equalizer controls, you can transform hohum sound into the most exciting you've ever heard. You get sound that exactly matches your taste, your moods, and your environment.

Sav you want to really feel the drums on a disco record. Just push up the 50 Hz (low bass) slider, and you get just the effect you want - without disturbing the tonal color of voices and other instruments. Want to really bring a vocalist "up front"? Add a little 1 kHz (midrange) boost. And so on. In a few seconds, you can make such a dramatic improvement in the sound of all your records, tapes. and FM broadcasts that you won't want a receiver without this fabulous built-in feature.

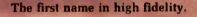
There's logic to our front panel. Most sophisticated receivers keep you guessing when it comes to operating the controls. Not the Fisher RS2000 series. We've engineered a unique "Panel Logic" system with an illuminated, computer-like display that tells you at a glance what the receiver is set up to do.

The RS2010, below, has great performance specs like superb  $1.7 \mu V$  (9.8 dBf) FM sensitivity, and plenty of power (100 watts min. RMS per channel, into 8 ohms, 20-20,000 Hz, with no mcre than 0.09% total harmonic distortion). Other models are available from 30 to 150 watts per channel. Listen to the Fisher RS2000 series receivers. Once you do, you'll never be satisfied with the sound of a receiver without an equalizer.

The RS2010 is about \$700\* at selected audio dealers or the audio department of your favorite department store.

For a copy of the new Fisher guide to high fidelity, send your name and address and \$2 to: Fisher Corporation, Dept. H, 21314 Lassen St., Chatsworth, CA 91311.

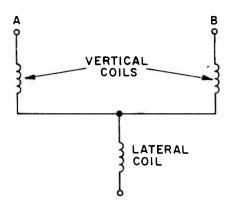
\*Manufacturer's suggested retail value. Actual selling price is determined solely by the individual Fisher dealer.





© 1978 Studio Standard and The first name in high fidelity are registered trademarks.

Fig. 15 — Coil schematic for the Decca London phono cartridge. A matrix arrangement of vertical and lateral coils is used to derive the 45°-45° stereo groove modulation information on the record.



ADC ZLM, for example). This means that the Q of these coils is very low, to the point where they act almost as a resistance alone. It also makes measuring the inductance of the Decca London coils- a real problem. The coil matrixing scheme, which is used to extract the 45°-45° stereo groove information from what, as described earlier, is a vertical-lateral coil configuration, also contributes to the measurement problem. Figure 15 shows the electrical schematic of the coils. Each channel consists of a vertical coil which is connected in series with the common lateral coil. The stylus of the Decca London cartridge is centered in a hole of the lateral pole piece by the tension of a tiny string. This string is subject to stretching which can result in a change in the vertical tracking angle as well as a misalignment with respect to the pole piece. Cleaning the stylus and pole area is a very delicate operation, yet it should be done frequently if optimum results are to be obtained, and this can lead to problems after a period of time. The Decca London cartridge must be returned to the selling dealer for exchange, and it will ultimately be returned to Rocelco, the North American distributor.

To conclude this report, I would like to emphasize my personal feelings about the Decca London cartridge. While I feel strongly that the basic design ideas of the Decca cartridge are quite well worth pursuing, the present embodiment of these ideas, the Decca London cartridge, is very delicate and at times frustrating. Also, the combination of the London cartridge with the International arm does not seem to be the ideal combination it could be. The same fussiness in setup and handling vs. the great clarity and detail of sound that have engendered a long-standing "love-hate" relationship among some of us is still present. The end result is a *caveat*to all but truly dedicated and patient audiophiles. A paraphrase of a line from Dickens seems apropos: "It was the best *at* times; it was the worst *at* times."

The many long hours spent preparing this report should indicate that I feel there is great potential in the Decca design. I hope that I have piqued your curiosity enough that you will try to audition a properly setup Decca arm and cartridge combination. If you do, you may well just become a Decca-phile! Edward M. Long.



Enter No. 91 on Reader Service Card

Resistance, ohms20602070Output1.121.30mV/cm/sec atPivot-to-Style45 degreesSpindle-to-Real45 degreesSpindle-to-Real45 degreesSpindle-to-Real(B&K 2009, Band 3)Overall HeigiDynamic Tracking Force, grams required to track B&K 2010Tracking Force(Gms x 980=dynes)Band 3, 0 dB (=7.07 cm/sec at 45°)0.5Band 3, 0 dB (=7.07 cm/sec at 45°)0.5Cartridge WeBand 4, +2 dB0.7CounterweigiBand 5, +4 dB1.0CounterweigiBand 6, +6 dB1.2*counterweigiBand 7, +8 dB1.5*Sidethrust Cc*Visual Distortion on 'scopePivot DampinTracking vs. Radius, grams,Lifting Device(HFS-75,300 Hz, +15 dB, ref. 1.12 x 10 <sup>-3</sup> Cm)Headshell OfOuter Grooves, 0.6Bearing AlignMiddle Grooves, 0.7Overhang AdInner Grooves, 0.8Bearing FrictiCartridge Mass: 4.1 gms.Bearing FrictiMicrophony: Resonance: 23.8 Hz.Bearing TypeHigh Frequency Resonance: 23.8 Hz.Eead Length:Low Frequency Resonance: 8.2 Hz.Structural Re	R
LeftRightInductance, mH53.553.5Resistance, ohms20602070Output1.121.30mV/cm/sec at9ivot-to-Spin45 degreesSpindle-to-Ra(B&K 2009, Band 3)Overall HeiglDynamic Tracking Force, grams required to track B&K 2010Tracking force(Gms x 980=dynes)Gartridge WasCounterweigeBand 3, 0 dB (=7.07 cm/sec at 45°)0.5Cartridge WasBand 4, +2 dB0.7CounterweigeBand 5, +4 dB1.0CounterweigeBand 6, +6 dB1.2*counterweigeBand 7, +8 dB1.5*Sidethrust Co*Visual Distortion on 'scopePivot DampinTracking vs. Radius, grams,(HfS-75,300 Hz, +15 dB, ref. 1.12 x 10 <sup>-3</sup> CM)Outer Grooves, 0.6Headshell OfMiddle Grooves, 0.7Distortion on 'scopeMicrophony: Resonant clunk when tapped.Bearing AlignHum Rejection: Good.Bearing TripeHigh Frequency Resonance: 23.8 Hz.Lead Torque:Rise Time: 18 µSLead Length:Low Frequency Resonance: 8.2 Hz.Structural Re	
Inductance, mH53.553.5Decca IntResistance, ohms20602070Pivot-to-SpinOutput1.121.30Pivot-to-StylemV/cm/sec atPivot-to-ReadSpindle-to-Read45 degreesSpindle-to-ReadSpindle-to-Read(B&K 2009, Band 3)Overall HeiglOverall HeiglDynamic Tracking Force, grams required to track B&K 2010Tracking Force(Gms x 980=dynes)tridge, 4.1 gmBand 3, 0 dB (=7.07 cm/sec at 45°)0.5Band 3, 0 dB (=7.07 cm/sec at 45°)0.5Band 5, +4 dB1.0Band 7, +8 dB1.2*Visual Distortion on 'scopePivot DampinTracking vs. Radius, grams,Firaking vs. Radius, grams,(HfS-75,300 Hz, +15 dB, ref. 1.12 x 10 <sup>-3</sup> CM)Headshell OfOuter Grooves, 0.6Headshell OfMiddle Grooves, 0.7Overhang AdInner Grooves, 0.8Bearing AlignCartridge Mass: 4.1 gms.Bearing TrictiMicrophony: Resonant clunk when tapped.Bearing AlignHum Rejection: Good.Bearing TypeHigh Frequency Resonance: 23.8 Hz.Lead Length:Low Frequency Resonance: 8.2 Hz.Structural Re	
Resistance, ohms 2060 2070 Pivot-to-Style Output 1.12 1.30 Pivot-to-Style mV/cm/sec at Pivot-to-Real 45 degrees Spindle-to-Real 45 degrees Spindle-to-Real 46 degrees Spindle-to-Real 46 degrees Spindle-to-Real 46 degrees Spindle-to-Real 46 degrees Spindle-to-Real 47 degrees Spindle-to-Real 46 degrees Spindle-to-Real 47 degrees Spindle-to-Real 48 degrees Spindle-to-Real 49 degrees Spindle-to-Real 40 degrees	ternational Tonearm
Output1.121.30Pivot-to-StylemV/cm/sec atPivot-to-RealSpindle-to-Real45 degreesSpindle-to-RealSpindle-to-Real45 degreesSpindle-to-RealSpindle-to-Real45 degreesSpindle-to-RealSpindle-to-Real10 Dynamic Tracking Force, grams required to track B&K 2010Tracking Forc(Gms x 980=dynes)Tracking ForcTracking Forc8and 3, 0 dB (=7.07 cm/sec at 45°)0.5Cartridge We8and 4, +2 dB0.7Counterweig8and 5, +4 dB1.0Counterweig8and 7, +8 dB1.5*Sidethrust Cc*Visual Distortion on 'scopePivot DampinTracking vs. Radius, grams, (HFS-75,300 Hz, +15 dB, ref. 1.12 x 10 <sup>-3</sup> CM) Outer Grooves, 0.6Headshell WeMiddle Grooves, 0.7Inner Grooves, 0.8Bearing AlignCartridge Mass: 4.1 gms.Bearing Fricti accurately.Bearing Fricti accurately.High Frequency Resonant clunk when tapped.Bearing TrpeLead Torque:High Frequency Resonance: 23.8 Hz.Lead Length:Lead Length:Low Frequency Resonance: 8.2 Hz.Structural ReStructural Re	indle Distance: 8.5 in. (21.6 cm).
mV/cm/sec at       Pivot-to-Real         45 degrees       Spindle-to-Re         45 degrees       Spindle-to-Re         (B&K 2009, Band 3)       Overall Heigh         Dynamic Tracking Force, grams required to track B&K 2010       Tracking Force         (Gm x 980=dynes)       tridge, 4.1 gm         Band 3, 0 dB (=7.07 cm/sec at 45°)       0.5         Band 3, 0 dB (=7.07 cm/sec at 45°)       0.5         Band 4, +2 dB       0.7         Band 5, +4 dB       1.0         Band 7, +8 dB       1.5*         *Visual Distortion on 'scope       Pivot Dampir         Tracking vs. Radius, grams,       Lifting Device         (HFS-75,300 Hz, +15 dB, cf. 1.12 x 10 <sup>-3</sup> CM)       Headshell We         Outer Grooves, 0.6       Headshell We         Middle Grooves, 0.7       Overhang Ad         Inner Grooves, 0.8       Bearing Align         Cartridge Mass: 4.1 gms.       Bearing Fricti         Accurately.       Bearing Track         High Frequency Resonant clunk when tapped.       Bearing Trace         High Frequency Resonant clunk when tapped.       Bearing Trace         High Frequency Resonance: 23.8 Hz.       Lead Torque:         Rise Time: 18 µS       Lead Length:         Low Frequency Resonance: 8.2 Hz.	Aus Distance: 9.125 in. (23.2 cm).
45 degrees       Spindle-to-R         (B&K 2009, Band 3)       Overall Heigl         Dynamic Tracking Force, grams required to track B&K 2010       Tracking Force         (Gmsx 980=dynes)       tridge, 4.1 gm         Band 3, 0 dB (=7.07 cm/sec at 45°)       0.5         Band 3, 0 dB (=7.07 cm/sec at 45°)       0.5         Band 4, +2 dB       0.7         Band 5, +4 dB       1.0         Band 7, +8 dB       1.2*         Band 7, +8 dB       1.5*         *Visual Distortion on 'scope       Pivot Dampir         Tracking vs. Radius, grams,       Lifting Device         (HFS-75,300 Hz, +15 dB, ref. 1.12 x 10 <sup>-3</sup> CM)       Headshell We         Outer Grooves, 0.6       Headshell We         Middle Grooves, 0.7       Overhang Ad         Inner Grooves, 0.8       Bearing Align         Cartridge Mass: 4.1 gms.       Bearing Fricti         Microphony: Resonant clunk when tapped.       Bearing Type         High Frequency Resonance: 23.8 Hz.       Lead Torque:         Rise Time: 18 µS       Lead Length:         Low Frequency Resonance: 8.2 Hz.       Structural Re	ar of Arm Distance: 2.5 in (6.4 cm).
(B&K 2009, Band 3)       Overall Heigl         Dynamic Tracking Force, grams required to track B&K 2010       Tracking Forc         (Gms x 980=dynes)       tridge, 4.1 gm         Band 3, 0 dB (=7.07 cm/sec at 45°)       0.5         Band 4, +2 dB       0.7         Band 5, +4 dB       1.0         Band 7, +8 dB       1.2*         Band 7, +8 dB       1.5*         Visual Distortion on 'scope       Pivot Dampir         Tracking vs. Radius, grams,       Lifting Device,         (HFS-75,300 Hz, +15 dB, ref. 1.12 x 10 <sup>-3</sup> CM)       Headshell We         Outer Grooves, 0.6       Headshell Of         Middle Grooves, 0.7       Overhang Ad         Darrige Mass: 4.1 gms.       Bearing Align         Microphony: Resonant Clunk when tapped.       Bearing Tripe         Hum Rejection: Good.       Bearing Tripe         High Frequency Resonance: 23.8 Hz.       Lead Torque:         Rise Time: 18 µS       Lead Torque:         Low Frequency Resonance: 8.2 Hz.       Structural Re	Rear of Arm Distance: 11.0 in (27.9 cm).
Dynamic Tracking Force, grams required to track & & & 2010Tracking Forc(Gms x 980=dynes)tridge, 4.1 gmBand 3, 0 dB (=7.07 cm/sec at 45°)0.5Band 4, +2 dB0.7Band 5, +4 dB1.0Band 5, +4 dB1.2*Band 7, +8 dB1.5*Visual Distortion on 'scopeTracking vs. Radius, grams, (HFS-75,300 Hz, +15 dB, ref. 1.12 x 10 <sup>-3</sup> CM)Outer Grooves, 0.6Middle Grooves, 0.7Outer Grooves, 0.8Cartridge Mass: 4.1 gms.Microphony: Resonant clunk when tapped.Hum Rejection: Good.High Frequency Resonance: 23.8 Hz.Rise Time: 18 $\mu$ SLead Length:Low Frequency Resonance: 8.2 Hz.	ght Adjustment: 1.375-2.25 in. (3.5-5.7 cm).
(Gms x 980=dynes)tridge, 4.1 gmBand 3, 0 dB (=7.07 cm/sec at 45°)0.5Cartridge WeBand 4, +2 dB0.7CounterweigBand 5, +4 dB1.0CounterweigBand 5, +4 dB1.2*counterweigBand 7, +8 dB1.5*Sidethrust CcYisual Distortion on 'scopePivot DampirTracking vs. Radius, grams,(HFS-75,300 Hz, +15 dB, ref. 1.12 x 10 <sup>-3</sup> CM)Headshell WiOuter Grooves, 0.6Headshell WiMiddle Grooves, 0.7Overhang AdInner Grooves, 0.8Bearing AlignCartridge Mass: 4.1 gms.Bearing TrictiMicrophony: Resonant clunk when tapped.Bearing TrypeHigh Frequency Resonance: 23.8 Hz.Lead Torque:Rise Time: 18 µSLead Length:Low Frequency Resonance: 8.2 Hz.Structural Re	rce Adjustment, Maximum 1.5 gms (with Decca London car-
Band 3, 0 dB (=7.07 cm/sec at 45%)0.5Cartridge WeBand 4, +2 dB0.7CounterweigBand 5, +4 dB1.0CounterweigBand 6, +6 dB1.2*Sidethrust CcBand 7, +8 dB1.5*Sidethrust CcYisual Distortion on 'scopePivot DampirTracking vs. Radius, grams,(HfS-75,300 Hz, +15 dB, ref. 1.12 x 10 <sup>-3</sup> CM)Headshell VfOuter Grooves, 0.6Headshell OfMiddle Grooves, 0.7Overhang AdInner Grooves, 0.8Bearing AlignCartridge Mass: 4.1 gms.Bearing Frictiaccurately.Bearing TrypeHigh Frequency Resonant clunk when tapped.Bearing TypeHigh Frequency Resonance: 23.8 Hz.Lead Torque:Rise Time: 18 µSLead Length:Low Frequency Resonance: 8.2 Hz.Structural Re	
Band 4, +2 dB0.7CounterweigBand 5, +4 dB1.0CounterweigBand 5, +4 dB1.0CounterweigBand 7, +8 dB1.2*counterweigBand 7, +8 dB1.5*Sidethrust Cc*Visual Distortion on 'scopePivot DampirTracking vs. Radius, grams,(HfS-75,300 Hz, +15 dB, ref. 1.12 x 10*3 Cm)Headshell OfOuter Grooves, 0.6Headshell OfMiddle Grooves, 0.7Overhang AdBearing AlignBearing Frictiaccurately.Bearing TripeHum Rejection: Good.Bearing TripeHigh Frequency Resonance: 23.8 Hz.Lead Length:Rise Time: 18 µSLead Length:Low Frequency Resonance: 8.2 Hz.Structural Re	eight Range: 3 to 10 gms.
Band 6, +6 dB1.2*CounterweightBand 7, +8 dB1.5*Sidethrust Cc*Visual Distortion on 'scopeFivot DampinTracking vs. Radius, grams, (HFS-75,300 Hz, +15 dB, ref. 1.12 x 10 <sup>-3</sup> CM)Headshell WeOuter Grooves, 0.6Headshell WeMiddle Grooves, 0.7Overhang AdInner Grooves, 0.8Bearing AlignCartridge Mass: 4.1 gms.Bearing Fricti accurately.Microphony: Resonant clunk when tapped.Bearing TypeHum Rejection: Good.Eead Torque:High Frequency Resonance: 23.8 Hz.Lead Torque:Rise Time: 18 μSLead Length:Low Frequency Resonance: 8.2 Hz.Structural Re	ghts: Nonremovable.
Band 7, +8 dB1.5**Visual Distortion on 'scopeFivot DampinTracking vs. Radius, grams, (HFS-75,300 Hz, +15 dB, ref. 1.12 x 10 <sup>-3</sup> CM) Outer Grooves, 0.6Fivot DampinOuter Grooves, 0.6Headshell We Headshell Of Overhang Ad Bearing Align Bearing Fricti accurately.Headshell We Headshell We Headshell We Bearing Fricti Bearing Tripe Lifting Device Lifting Device Headshell We Bearing Fricti Bearing Tripe Lead Torque: Rise Time: 18 μSBearing Align Bearing Tripe Lead Length: Structural Re	ght Mounting: Rubber decoupler for rear of arm and
<ul> <li>*Visual Distortion on 'scope</li> <li>Tracking vs. Radius, grams,</li> <li>(HFS-75,300 Hz, +15 dB, ref. 1.12 x 10<sup>-3</sup> CM)</li> <li>Outer Grooves, 0.6</li> <li>Middle Grooves, 0.7</li> <li>Inner Grooves, 0.8</li> <li>Cartridge Mass: 4.1 gms.</li> <li>Microphony: Resonant clunk when tapped.</li> <li>Hum Rejection: Good.</li> <li>High Frequency Resonance: 23.8 Hz.</li> <li>Rise Time: 18 µS</li> <li>Lead Length:</li> <li>Low Frequency Resonance: 8.2 Hz.</li> </ul>	zht.
Tracking vs. Radius, grams, (HFS-75,300 Hz, +15 dB, ref. 1.12 x 10 <sup>-3</sup> CM) Outer Grooves, 0.6 Middle Grooves, 0.7 Inner Grooves, 0.8 Cartridge Mass: 4.1 gms. Microphony: Resonant clunk when tapped. Hum Rejection: Good. High Frequency Resonance: 23.8 Hz. Rise Time: 18 µS Lead Length: Low Frequency Resonance: 8.2 Hz.Lifting Device Headshell W Headshell W Headshell W Headshell W Headshell Of Overhang Ad Bearing Align Bearing Tripe Lead Longth: Structural Re	Correction: Opposing magnets with moderate uniformity.
(HFS-75,300 Hz, +15 dB, ref. 1.12 x 10 <sup>-3</sup> CM)       Headshell We         Outer Grooves, 0.6       Headshell Of         Middle Grooves, 0.7       Overhang Ad         Inner Grooves, 0.8       Bearing Align         Cartridge Mass: 4.1 gms.       Bearing Fricti         Microphony: Resonant clunk when tapped.       accurately.         Hum Rejection: Good.       Bearing Type         High Frequency Resonance: 23.8 Hz.       Lead Torque:         Rise Time: 18 µS       Lead Length:         Low Frequency Resonance: 8.2 Hz.       Structural Re	ing: Viscous fluid.
Outer Grooves, 0.6       Headshell Of         Middle Grooves, 0.7       Overhang Ad         Inner Grooves, 0.8       Bearing Align         Cartridge Mass: 4.1 gms.       Bearing Fricti         Microphony: Resonant clunk when tapped.       accurately.         Hum Rejection: Good.       Bearing Type         High Frequency Resonance: 23.8 Hz.       Lead Length:         Rise Time: 18 µS       Lead Length:         Low Frequency Resonance: 8.2 Hz.       Structural Re	ce: Finger lift with accessory Deccalift available.
Middle Grooves, 0.7     Course states     Overhang Ad       Inner Grooves, 0.8     Bearing Align       Cartridge Mass: 4.1 gms.     Bearing Friction       Microphony: Resonant clunk when tapped.     accurately.       Hum Rejection: Good.     Bearing Type       High Frequency Resonance: 23.8 Hz.     Lead Torque:       Rise Time: 18 µS     Lead Length:       Low Frequency Resonance: 8.2 Hz.     Structural Re	Veight: 6.2 gms.
Middle Grooves, 0.7     Overhang Ad       Inner Grooves, 0.8     Bearing Align       Cartridge Mass: 4.1 gms.     Bearing Fricti       Microphony: Resonant clunk when tapped.     accurately.       Hum Rejection: Good.     Bearing Type       High Frequency Resonance: 23.8 Hz.     Lead Torque:       Rise Time: 18 µS     Lead Length:       Low Frequency Resonance: 8.2 Hz.     Structural Re	Offset: 27 degrees.
Cartridge Mass: 4.1 gms.     Bearing Friction       Microphony: Resonant clunk when tapped.     accurately.       Hum Rejection: Good.     Bearing Type       High Frequency Resonance: 23.8 Hz.     Lead Torque:       Rise Time: 18 µS     Lead Length:       Low Frequency Resonance: 8.2 Hz.     Structural Re	djustment: Sliding screw mounts in headshell, with template.
Microphony: Resonant clunk when tapped.       accurately.         Hum Rejection: Good.       Bearing Type         High Frequency Resonance: 23.8 Hz.       Lead Torque:         Rise Time: 18 µS       Lead Length:         Low Frequency Resonance: 8.2 Hz.       Structural Re	nment: Horizontal adjustable weight.
Hum Rejection: Good.     Bearing Type       High Frequency Resonance: 23.8 Hz.     Lead Torque:       Rise Time: 18 µS     Lead Length:       Low Frequency Resonance: 8.2 Hz.     Structural Re	tion: Less than 50 mG in both planes, too low to measure
High Frequency Resonance: 23.8 Hz.     Lead Torque:       Rise Time: 18 μS     Lead Length:       Low Frequency Resonance: 8.2 Hz.     Structural Re	
Rise Time: 18 µS Lead Length: Low Frequency Resonance: 8.2 Hz. Structural Re	e: Jeweled unipivot.
Low Frequency Resonance: 8.2 Hz. Structural Re	
	i: 36 in. (91.5 cm).
Deve Mountin	esonances: 45 and 170 Hz.
	ing: 1.125-in. diameter hole through board. Flange mounted
Recommended Load Resistance: 47 kilohms. with two scre Recommended Tracking Force: 1.5 gms. General Com	ews. <b>nments:</b> This is a very delicate and fussy arm to set up and use

# We'll match the tonearm on our lowest-priced turntable against the tonearm on their highest-priced turntable.



We'd like to be very clear about what we have in mind. By "their" we mean everyone else's. And, our lowest-priced turntable is the new CS1237.

The CS1237's tonearm is mounted in a four-point gyroscopic gimbal—widely acknowledged as the finest suspension system available. The tonearm is centered, balanced and pivoted exactly where the vertical and horizontal axes intersect.

From pivot to tonearm head, the shape is a straight line, the shortest distance between those two important points. (Curved tonearms may look sexier, but at the cost of extra mass, less rigidity and lateral imbalance—none of which is consistent with good engineering practice.) Tracking force is applied by a flat-wound spring coiled

around the vertical pivot, and this force is maintained equally on each groove wall whether or not the turntable is level. The tonearm's perfect balance is maintained throughout play.

By contrast, tonearms which apply tracking force by shifting the counterweight forward are actually unbalanced during play and prone to mistracking. For example, on warped records the stylus tends to dig in on the uphill side of the warp and to lose contact on the way down.

Vertical-bearing friction in the CS1237 tonearm is astonishingly low—less than 8 milligrams. It can track as low as 0.25 gram—which means it will allow *any* cartridge to operate at its own optimum tracking force.

There's still more. The counterweight is carefully damped to attenuate tonearm resonances. Anti-skating is separately calibrated for all stylus types. Cueing is damped in both directions to prevent bounce. And because the CS1237 can play up to six records in sequence, the stylus angle can be set for optimum vertical tracking in either single-play or multiple-play.

To find any other tonearm that seriously matches the CS1237's, you have two choices.

You can consider one of the more exotic separates. But you'll find they cost as much as the entire CS1237. (Price: less than \$180, complete with base and cover.)

Or you might compare it with one of the higherpriced Dual turntables. You'll find a few additional refinements, but no difference in design integrity or manufacturing quality. Which is why no other turntable quite matches a Dual. Any Dual.



# Nakamichi 582 Stereo Cassette Deck



### MANUFACTURER'S SPECIFICATIONS

**Frequency Response:** 20 Hz to 20 kHz. **Harmonic Distortion:** 1.0 percent for

EXII and SX tapes, 0.8 percent for ZX metal-alloy tape.

Signal/Noise Ratio: 66 dBA with Dolby NR. Separation: 37 dB. Crosstalk: 60 dB. Erasure: 60 dB. Input Sensitivity: 50 mV. Output Level: Line, 1.0 V; headphone, 45 mW. Flutter: 0.05 percent wrms, 0.1 percent W. peak. Dimensions: 19-11/16 in. (500 mm) W x 5% in. (130 mm) H x 13-34 in. (350 mm) D. Weight: 18.3 lbs. (8.3 kg). Price: \$890.00

The Nakamichi 582 deck is of immediate interest because of its ability to use the newly introduced metal-particle tapes. This excellent performing unit also shows its sophistication in its three-head configuration, the transport drive scheme, and other features detailed below. The front-loading tape compartment moves out and tilts with use of *Eject*. After cassette insertion, the top of the door is pushed for smooth closing and latching. Snapping out the clear window obtains excellent accessibility for maintenance tasks. Five small holes in the bottom of the door provide access for height and azimuth adjustments of the record and play heads and for tapeguide alignment. These are all best left to qualified service personnel, with the exception of record azimuth, as discussed later. The heads were of particular interest because of Nakamichi's different approach. The record and play heads both fit within the center opening of the cassette, but the head structures are actually separate. The head surfaces are also cut away beyond the areas of tape contact, which the manufacturer claims will extend head life. Another innovation is the pressure-pad lifter on top of the play head to eliminate the influences of pressure-pad variations.

Tape transport is logic controlled with actuation by six narrow horizontal bars, each with its own status light. The functions are standard with the exception that the use of *Pause* while in fast wind shifts the moving tape close to the play head for a *Cue* mode, with winding at one-third normal speed. Pressing either wind bar at that time will reduce the speed further, which facilitates shuttling back and forth to find the exact spot. This is a well-thought-out scheme for cueing, with the desirable slow wind speeds. It was mildly disappointing, however, that there was no provision for flying-start recording; perhaps not essential, but it's a helpful feature for copying. The 582 does have the nicety of looseloop take-up which takes the slack out of any cassette when it is inserted, something not mentioned in the Nakamichi literature.

Six rotary switches with small bar knobs provide selection for (1) memory, timer play or record, or *Off;* (2) EX (ferric), SX (chrome-type) or ZX (metal-particle) tapes; (3) 70- or 120- $\mu$ S EQ; (4) 400-Hz or 15-kHz test tones or *Off;* (5) Dolby NR: out, in and with multiplex filter, and (6) tape or source monitor. There are front-panel adjustments for bias and record

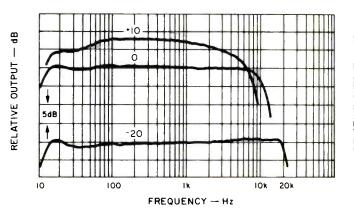
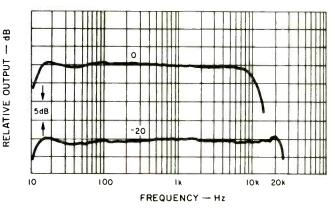


Fig. 1 — Frequency responses with Nakamichi SX tape.

## Fig. 2 — Frequency responses with Nakamichi EX-II tape.



level (sensitivity) for each channel and for each tape type. The small access holes aid in aligning the screwdriver provided for the purpose. Record levels are controlled with a dualsection pot in conjunction with a balance pot with centerposition detent. The balance pot is different from many in that rotation to gain a relative increase in left, for example, actually reduces the level in right. The output pot has the same style knob, convex-shaped with a knurled band around the edge, easily turned, albeit different.

The wide-range (-40 to +7 dB) meter scales are printed in white and red on the same black background as the rest of the front panel, very legible with the top lighting used. The white lettering used for panel labels and designations was easily read with fairly low levels of illumination. The counter and its reset, the power switch, and the jack for headphones complete the front panel.

There are line in/out phono jacks and a DIN socket on the rear panel. There are sockets for d.c. power to one or more Nakamichi Black Box series components and for an optional remote control, wireless or with cable. The d.c. will power such accessories as a mike mixer, a subsonic filter or a line amplifier. With the top-and-side cover removed, attention could be directed at the internal construction. There were two large PCBs, with the main one about twice the size of the one with all the logic. All of the soldering was excellent, and interconnections were made with multi-pin plugs and wirewrap. Parts were all identified, although the cards were components-down. Some adjustments were marked on the top (solder) side. Mechanical construction was rigid with side and center girders between front and rear panels. The threemotor system appeared to be of quality construction, although there was some slight out-of-roundness noted in the spindle-drive hubs. The use of different diameters was noted, part of Nakamichi's "diffused-resonance" scheme. More on that later. It was interesting to watch the action of the control-cam head-positioning mechanism, driven by the third motor.

## Performance

The playback responses of the 582 deck were within ± 1 dB for both equalizations and all frequencies, with the exception of a bit more boost at the highest frequencies on one channel with 70-µS EQ. Level indications from the Dolby standard tape were just 0.6 dB high. As received, the unit was all set up for the Nakamichi EX-II, SX and ZX tapes supplied by the manufacturer. The alignment between the record and playback heads was checked with the record/playback of a 10-kHz tone. The phase error was about 40 degrees which is about half the discrepancy that has been measured on onehousing, sandwich-type record-and-playback heads. Using the built-in 15-kHz (15,278 Hz actual) test tone, alignment was trimmed using the meter indications to -45 degrees, equivalent to -30 degrees at 10 kHz, which is guite good. The tone itself is actually recorded at -20 dB, but a 20-dB amplifier inserted in this test mode obtains the 0-dB indication, which makes alignment much easier. As a means of gaining some information on the effects of tape skew and the stability of the alignment between the separate-but-close record and play heads, no adjustments were made to the record head azimuth for any of the tapes used for the entire duration of the tests. All responses taken showed no signs of high-frequency roll-off, and a 10-kHz phase check at the very end gave results of -35 degrees, substantially the same as at the start - excellent stability. The phase jitter was 40 degrees, better than average for a cassette deck.

The record/playback responses for the three Nakamichi tapes were all outstanding, as shown in Table I and the plots. Take note of the fact that all three are within  $\pm 1 dB$  from less

### AUDIO • August 1979

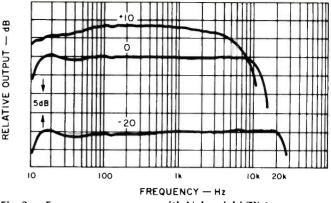


Fig. 3 — Frequency responses with Nakamichi ZX tape.

than 20 Hz to 20 kHz or more at -20 dB. Further note the excellence of the 0-dB responses, particularly for the metalparticle ZX tape. Plots were made of both SX (chrome equivalent) and ZX with +10-dB record level. There is obvious compression with both tapes, but metal-particle is more linear. On the other hand, the results with SX are excellent indeed, superior to many other decks. The Dolby tracking and channel matching was superb in all cases, with any differences less than a dB except at the high-frequency roll-off point. Using the built-in 400-Hz tone (411 Hz actual) to adjust record sensitivity and the 15-kHz tone to set bias, a number of tapes were matched to deliver similar results. Among the best were Fuji FX-I and FX-II, Maxell UD XL I and UD XL II, TDK AD, SA and MA (metal particle), and Scotch Metafine (metal particle). For the tapes mentioned, the responses were within 0.5 dB, as per Crown RTA-2 analyzer, even in Dolby mode, without realigning the record head. The record sensitivity controls had close to a 10 dB-range, and with one tape. there was 12-dB peaking at 16 kHz with minimum bias and a reduction of 10 dB across the band with maximum bias, plenty of range. In the multiplex-filter position, the response was down 32.5 dB at 19.05 kHz. Bias in the output during recording was satisfactorily low. The record/playback response of a 1-kHz square wave had a good shape, with some ringing on the leading edge.

83

Data on  $HDL_3$  vs. record level was taken on the three tapes at 1 kHz in Dolby mode. The curves were very linear for all tapes with the exception of some curvature at maximum levels. The distortion values were low and quite close for the three tape types, and all had high-level 3-percent points. HDL<sub>3</sub> was measured at -10 dB with ZX tape in Dolby mode from 20 Hz to 7 kHz, with excellent results. HDL<sub>2</sub> and HDL<sub>5</sub> were low at all frequencies and levels, additional evidence of


		With	Doll	DY NR	Wit	thout E	olby	NR
Tape Type	Dolt	y Lvl	-20	) dB	Dolt	by Lvl	-20	dB
	Hz	kHz	Hz	kHz	Hz	kHz	Hz	kHz
Nakamichi EX-II	11	9.9	11	22.8	11	10.0	11	25.2
Nakamichi SX	12	9.7	11	20.6	12	9.9	11	22.0
Nakamichi ZX	11	12.0	11	22.5	11	12.0	11	237
Table II — Sign	al/noi	se rat	ios	with I	EC A			
Table II — Sign and CCIR/ARM	weig	hting	5.		EC A			
and CCIR/ARM	weig	se rat hting: A WTE	5.			CIR/AR	M (dE	3)
Table II — Sign and CCIR/ARM Tape Type	weigl	hting	s. D (dB		co			
and CCIR/ARM	weigl	hting: A WTE	<b>5.</b> <u>) (dB</u> <u>With</u>	A) lout NR	CC W/D	CIR/AR		
and CCIR/ARM Tape Type Nakamichi EX-11	I weig IEC W/Do	A WTE DIby NR HD=3%	<b>5.</b> <u>) (dB</u> <u>With</u>	A) iout NR HD=3%	CC W/D	CIR/AR olby NR HD=3%	With	out NR
Table II — Sign and CCIR/ARM Tape Type Nakamichi EX-II Nakamichi SX Nakamichi ZX	I weigl IEC W/Do @DL	A WTE DIby NR HD=3%	5. <u>) (d B</u> <u>With</u> <u>@ DL</u>	<u>A)</u> lout NR <u>HD=3%</u> 56.6		<u>CIR/AR</u> olby NR <u>HD=3%</u> 65.3	Witho	Dut NR HD=3%



excellence in magnetic design. HDL<sub>3</sub> figures were about 40 percent higher without Dolby NR. Signal-to-noise ratios were measured with and without Dolby NR with both IEC A and CCIR/ARM weightings (see Table II). The results are all excellent, and the metal-alloy ZX tape is about 2 dB better than the chrome-type SX tape. At a frequency of 1000 Hz and a record level of 0 dB, erase and crosstalk were about 80 dB down, both *much* better than the specified 60 dB. Separation between tracks was 47 dB, also better than spec. Erasure of the more-challenging 100 Hz with the high-coercivity ZX tape was still a good 67 dB.

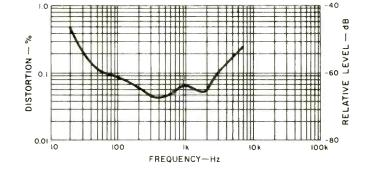
Line input sensitivity was 45 mV, and input overload was at a very high 22 V. Output clipping was at a level equivalent to 16.6 dB above meter zero. The sections of the record-level pot were within a dB over a 60-dB range down from maximum. The input impedance was above 50 kilohms out to 10 kHz, with some drop above that frequency. The impedance was reduced when the balance control was rotated for more than a few dB correction, probably an unlikely setting. The line output was 1.0 V to a high impedance in record or in play, both channels—excellent matching and right to spec. The output impedance averaged 2.7 kilohms across the band,

84



which is fine for most situations, but the output did drop 1.5 dB with the standard IHF 10-kilohm load. The sections of the output pot tracked within a dB over a 50-dB range from maximum. The headphone jack was driven at 580 mV (or 43 mW) with the 8-ohm load, plenty high for all types of phones.

The meters had responses 3 dB down at 4 Hz and 25.8 kHz. Their dynamic response was faster than VU-type meters, but they required more than 100 mS for full indication. As they do not meet the British or IEC standards for peak-reading meters, they might be considered "fast-response" meters. Scale calibrations were generally within a fraction of a dB. Tape play speed was about 0.4 percent fast. There was no variation in average tape speed with the changing of line voltage, but there were some small changes with time. Typical values for flutter were 0.095 percent weighted peak and 0.065 percent wrms. In testing for "diffused resonance," spectrum analysis of the flutter test tones in playback of the 582 and another deck with lower readings did show that the 582



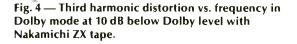
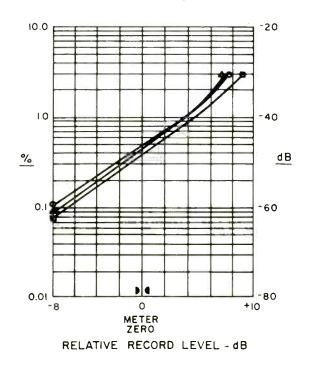


Fig. 5 — Third harmonic distortion vs. level in Dolby mode at 1 kHz with Nakamichi EX-II, SX, and ZX tapes.

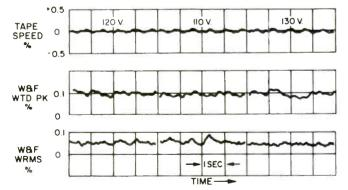


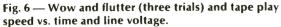


did not evidence discrete sidebands as the second deck did. Still, it would seem desirable to keep resonance effects low at the same time they are diffused. Wind times averaged just over 50 seconds, smooth and fast. All response times in tape transport control were 1 second or less. The loose-loop takeup upon cassette insertion automatically put in a 2-second delay to complete that process before accepting a *Play* command.

#### **In-Use Tests**

Tape loading and removal was always smooth and simple. Maintenance was easily performed with the removal of the snap-on door cover. The tape-motion controls always worked reliably without any form of malfunction, including the use of *Pause/Cue* for monitoring the tape during fast winds. It was nice to have the status lights in each of the control bars. As suggested earlier, I personally like to make flying-start recordings, but others may find this lack a small thing. The meters were very easy to use with all types of music, and the impression was of faster response than what the tests showed. All switches and pots worked smoothly throughout the testing. Any head adjustments or use of the





400-Hz or 15-kHz tones were most easily accomplished, aided by the meter indications.

The owner's manual has excellent text and very good illustrations. There is coverage on tape selection, and detailed information on record-head alignment and on record-level and bias adjustments for proper tape matching. In the record/listen tests, particular attention was given to piano sources, including a live concert of a Liszt Hungarian Rhapsody. Absolutely no indication of flutter appeared during critical listening. The fineness of the reproduction pointed up the limitations in some of the source material, although a Samuel Barber work provided more challenge, which was easily met: The ZX tape was used to copy an open-reel tape of a live performance of Handel's Dixit Dominus. At times, the level was purposely set very high, but the results remained impressive even then. Record, pause, and stop noises were substantially non-detectable, with the exception of stop clicks, barely out of the noise. The Nakamichi 582 has a high price for which it delivers superb performance in most every area and the capability to match and use many formulations, including the new metal-particle supertapes. Howard A. Roberson Enter No. 92 on Reader Service Card

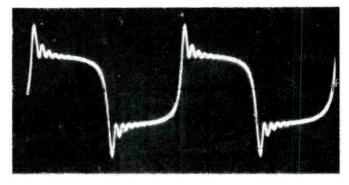


Fig. 7 — Record/playback of a 1-kHz square wave.

Fig. 1 — Peak-hold spectrum of Crystal Clear's Virgil Fox Vierne

Sixth Symphony.

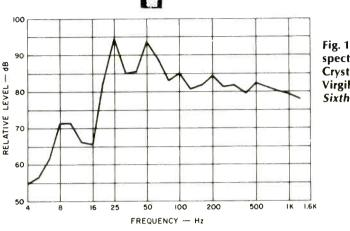
Postscript: The Low-End on Crystal Clear's Virgil Fox Organ Records When I reviewed the two Fox discs

the April issue, I stated that the lowfrequency response went lower than the ½-octave analyzer I had access to at that time could register. Since that time, I have been privileged to use the B&K Model 2131 analyzer, which goes down to 1.6 Hz! Response on the disc does, in fact, go down fairly flat to 20 Hz (low E on a 32-foot stop).

The accompanying ½-octave spectrum shows response from 4 Hz up to 1600 Hz (one-tenth the normal range for examining audio spectra). The spectrum is for the closing measures of the soft, middle section of the Finale from the Vierne Sixth Symphony on the second of the two discs. This is the portion where the grooves are closely spaced (dark looking) at a radius of about 3.5 to 3.75 inches. Those measures end with a low G in the pedals (about 24 Hz); note that the peak for this is in the 25 Hz band of the spectrum analyzer.

86

I mentioned in the earlier review that a simple equation could be used to determine low frequencies directly



by inspection of the disc. Where a clear moire pattern can be seen, we can use this equation:

requency = 
$$\frac{(.555)2\pi a}{1}$$

where a is the radius (in inches) where the pattern can be seen, and I is the distance (in inches) between successive repetitions of the pattern.

Examining the passage in question, note that the radius is about 3.5 inches. Just before the high-level program returns, note that the spacing in the pattern is about 0.5 inch. Hold the disc so that it picks up the reflection of a large, brightly lit surface, and you will have no difficulty seeing the pattern. Putting these numbers into the equation yields a frequency of 24.4 Hz, in close agreement with what we know to be on the disc at that point. Those readers who really want to be convinced that the recordings contain information even lower than this are invited to examine side II of the Bach recording (end of band 2). Moire patterns are quite in evidence here, some of them about 11/16 inch at a diameter of 4 inches. This corresponds to low E at about 20 Hz.

Comparison of Two Technologies Chopin Program: Malcolm Frager, piano. Telarc DG-10040, digital recording/half-speed transfer, \$17.98. Chopin Program: Edward Auer, piano. RVC RDCE-7, direct-to-disc, \$15.95.

When these two discs arrived some weeks ago, I saw an excellent opportunity to compare two techniques of recording: "direct to disc" and "digital half speed to disc." With two such companies as Telarc and RVC, I knew that both discs would be excellent. I also felt before playing these discs that most of the aspects of technology, per se, would be pretty much subordinated to the musical variables. My surmises were correct; the choice of recording venue, instrument, performer, microphones, and microphone placement easily mask the respective advantages and disadvantages of directto-disc and digital-to-disc technologies. Of course, this is the way it should be.

Let us begin with the Telarc disc.

The instrument on which Malcolm Frager plays is a Bosendorfer Imperial grand, a nine-foot, six-inch Austrian instrument which has nine more notes at the bottom of the range than are found on a standard grand piano. Although these notes are not used in Frager's Chopin program, the extra size of the instrument results in more breadth in the lower range than is typical for a standard nine-foot concert grand. Of course, miking has a great deal to do with the expansive low end of this record. Spaced-apart B & K omnis were used; these are instrumentation microphones and, as such, have not been optimized in terms of residual noise spectra for recording use. This is clear from an examination of Fig. 1. The higher noise floor of the Telarc disc is noticeable at slightly elevated listening levels. One assumes, based on hearings of quieter discs transferred from digital sources, that the noise is due to the microphones and not the Soundstream recorder.

The most notable aspect of the Bosendorfer's character is not the basic spectrum, which has far more bottom end than the Steinway used in the RVC disc, but rather the glorious way the instrument behaves during crescendos. We are all used to pianos which "clang" during louder passages. Not so with the Bosendorfer; it maintains its superb balance at all levels.

The Steinway played by Edward Auer in the RVC disc is typical of the brightly voiced Steinways which are to be found all over Japan. The spectral differences between the two instruments are apparent from Fig. 2. Note the wide difference in the spectra between 50 and 160 Hz. Actually, a "normal" piano recording, if we can refer to such a thing, would have a spectral balance somewhere between these two recordings. Overall, the Telarc disc comes across as the better sounding instrument if the listener thins out the LF response somewhat. The RVC disc sounds a bit brash on

peaks and does not guite hold its own at inner grooves.

+20

Ð

ł

RELATIVE LEVEL

βB

1

LEVEL

RELATIVE

-30 ∟ 40

100

250

must go to Telarc. One gets the

impression, and accurately so, that the

Frager disc is the product of profes-

sionalism on all counts, including ex-

cellent notes on the music by the

organist, Michael Murray. The RVC

500

IK

FREQUENCY - Hz

2K

As far as high-frequency energy is concerned, both discs are cut at about the same level. One good friend in the audiophile community has told me of repeated difficulties in tracking the Telarc disc, but I can attest to no problems at all, using either the Pioneer PC1000-II (a superlative Japanese moving-magnet cartridge) or the Ortofon MC-20 cartridges.

Both discs are practically flawless in terms of ticks and pops. The Telarc disc, interestingly, begins modulation at a somewhat smaller diameter than is standard. The effect of this is to reduce to nothing the usual "roar" that one often hears during lead-in grooves just prior to the start of modulation (due to crimping of the metal stamper for forming the grooveguard contour of the disc).

Both players are excellent. Frazer's brand of musical intelligence seems to me to be best suited for Chopin. He delineates the musical structure in a more logical way than Auer, whose playing tends more toward episodical treatment of the music.

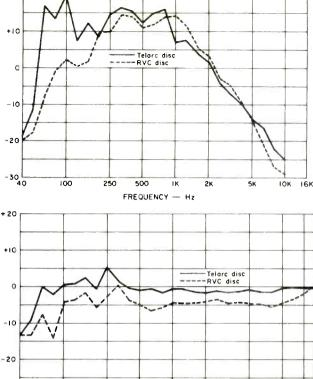
In terms of packaging, the honors

Gershwin: Concerto in F for Piano and Orchestra, An American in Paris, Rhapsody in Blue. Jerome Lowenthal, piano; Utah Sym. Orch., M. Abravanel, cond. Vanguard/Barclay-Crocker Van E 10017, stereo, \$8.95.

This has always been one of my favorite versions of these works ... but only because I had become familiar with the original Dolby A master tapes during my engineering days at Vanguard. To be perfectly honest, the disc version of this recording is abominable, mostly due to the fact that each side is over 31 minutes long. This much music, with such a wide dynamic range, simply cannot be compressed on to a single disc without suffering the consequences of muddied and distorted sound.

But now, thanks to Barclay-Crocker, the sound of the Utah Symphony and the Mormon Tabernacle has been returned to their original sonic splendor. Particularly impressive are the percussive opening bars of the concerto.

As I recall, this recording was produced in the late 1960s, with a half dozen or so mikes mixed directly onto two tracks and utilized the then relatively new Dolby A process. Since all



5K IOK 16K disc is thoroughly a Japanese production, giving due attention to the disc as essentially an audiophile production with lots of photos of the session, microphone layouts, and the like.

John Eargle

87

the balances were set at the original recording session, there was little or no processing of the tapes later on. The usual careful Barclay-Crocker duplication process gives us a tape that is a perfect replica of that two track original. Thank you, Barclay-Crocker!

Charles P. Repka

#### Chopin: Scherzo No. 2 in B Flat Minor; Piano Sonata No. 3 in B Minor. Edward Auer. RCA RDCE-7, direct-to-disc, stereo, \$15.95.

You can't generalize about a system such as direct-to-disc. I find the added sound quality and the much shortened content seldom worth the cost, for my musical ears --- but who knows? This one I'd go for any day.

It is not merely good in sound .... that we ought take for granted, if the disc goes into production under RCA's name and at such a price. More than the sound, the piano itself is very well picked up by the mikes from a musical point of view, an excellent sound, hard, clean, and sharp. And the performances of the two big Chopin works are exemplary. Indeed, it is a fine thing to have top-quality audio and fine music combined!

Edward Auer is an American and looks it, but in this operation he is surrounded (see album) by swarms of Japanese colleagues, the technicians who produced this disc in a Japanese concert hall. For your money you get the usual gatefold album full of photos and statistics, Neumann M-49C, U-67, Schoeps CMC-55, Studer 089 console, also Neumann 169, and so on right down to the cutting stylus and the monitor speakers, JBL and KEF. Wow — they even list the lacquer, the inimitable Pyral. There are mike diagrams, three of them close to the piano on stage and four more, M-49C, far out among the empty seats. (We aren't yet quite back to the one-mike technique, it seems). All of this, typical of many direct-to-the disc offerings, is instructive and interesting for the eye and the mind. But what matters is the disc itself and this one is good from every viewpoint. Also, I might note, it is a good solid length. (One earlier RCA ran about six minutes per full LP side, at double price!)

Edward Tatnall Canby

Surface: A-Sound: A Recording: A-

Fig. 1 — Noise spectra. Unmodulated grooves between bands, Aweighted. Solid line, Frager disc; dashed line, Auer disc

Fig. 2 — Peak-hold <sup>1</sup>/<sub>3</sub>-octave spectra. Solid line, Frager disc, last measures of Polonaise in Aflat. Dashed line. Auer disc, closing measures of Scherzo in B-flat minor



Every wire, every connection in your stereo system is a source of trouble, a chance for losses which can keep your system from achieving its full potential.

Introducing three new Vital Link wire sets from Audio-Technica...each a positive step toward ideal performance and trouble-free operation.

88

Start at the cartridge with the AT609 Head Shell Wire Set. Color-coded, insulated wires with 14 strands of pure silver Litz wire, terminated in corrosion-free gold terminals. No losses, no intermittents. Easy to install. Just \$6.95 and worth every penny.



Between turntable and amplifier (or any two stereo components) use new AT610a High Conductivity Cable. A stereo pair 60" long, plus an independent ground wire with lugs. Each goldplated plug is colorcoded. Both resistance and capacitance are far

below ordinary cables. Only \$9.95.

For the most critical installations use our AT620 Superconductivity Cable Set. Two individual cables, each 48" long, with heavily goldplated plugs. Inside the wire shield is a second conductive



layer of polypropylene shielding. Special foam dielectric keeps capacity low, while superb conductivity is assured by using Litz-wire inner conductors with maximum surface area which reduces high frequency losses. The set lists for \$29.95.

From phonograph cartridge to loudspeaker, each audio system is a chain, no stronger than its weakest link. Connect your system with Vital Link cables from Audio-Technica. At your A-T dealer now. Or write for our complete audio accessory catalog.

AUDIO-TECHNICA U.S., INC. Dept. 89A-2, 33 Shlawassee Avenue Fairawn, Ohio 44313





#### **The Roches**

Warner Bros. BSK 3298, stereo, \$7.98.

The Roches — sisters Maggie, Terre and Suzzy — are something most special in the context of what has been happening to popular music. Their album innocently, artfully, entrancingly flaunts the face of "What Sells" to present an album whose acoustic starkness rivets your attention to the marvelous instruments that the three voices are. The producer is Robert Fripp who has been slowly coming out of his post-King Crimson quiet.

The Roches sing of a dog's life ---how nice and fun-filled affairs with married men are and the fretting caused by the inconveniences of an imminent tour of Ireland (that never actually took place) - such as the danger of no health food. Then there's going to Mr. Sellack at the restaurant to beg for a job back. And commuter trains. And more. There's We which serves as their all-purpose introduction and question answerer --- "Sometime our voices give out/But not our ages and our phone numbers." Hammond Song, which follows, has perhaps the lushest production of anything on the album. While relating poignantly the inevitable parent/child split, the voices blend into organ-like sustained chords. Mr. Sellack is mock vaudeville at its best, when Maggie's voice swoops low to sing "Give me a broom and I'll sweep my way to heaven." Terre's Runs in the Family, with a haunting melody and arrangement, is

the old family-way thing. Song after song are crystalline gems.

There is a magic in their live performances that inevitably is missing on record. What Fripp calls "Produced in Audio Verite" is more or less an enhanced live performance. The "enhanced" is the almost subliminal little swirls or lines of synthesizer or guitar. Fripp calls much of this effect Fripperies, and his newly released and forthcoming solo projects bear serious listening.

But I digress.

That The Roches' album (their second, the first being a duo album on another label and long out of print, of course) is something special is obvious. It is at once mature and innocent, with wit and charm in ever-shifting complementary amounts. Most of all, they have real identity. Cherish them. Hear their record. M.T.

Sound: B+ F	Performance: A
-------------	----------------

### Flag: James Taylor

Columbia FC 36058, stereo, \$8.98.

Flag is a different record than I expected from James Taylor at this time. The last one, JT, was all gloss and no core to my ears. But it was a gigantic success. Flag says a bit more and with more gumption than James has shown in a long while. Producer Peter Asher, professional as ever, has coaxed a more aggressive biting sound out of James and the session guys.

The best stuff is the most charged emotionally. I Will Not Lie is sung to the lady of a brother after she's been coming on. Johnnie Comes Back is about various additions. Sleep Come Free Me is for the convict, Millworker is for the factory girl. A song from James' album for Apple long ago, Rainy Day Man, resurfaces in a beautiful updating. On the lighter side fall the doo-wop of Is That the Way You Look? and the near dance beat of Day Tripper. Another oldie, Up on the Roof, drags and falls flat.

The formula hasn't really been

#### Breakfast in America: Supertramp A&M SP-3708, stereo, \$8.98.

Supertramp is a state-of-the-art recording band. Their production and sound coalesced several albums ago on Crime of the Century and has become ever more refined through Crisis .... What Crisis? and Even in the **Ouietest Moments, which was their** first self-produced album. They have changed on Flag. The sound is safe, if fun and slightly bracing. Somehow Flag makes me think of the spirit of Woody Guthrie, and I suspect that would please James. M.T.

Sound: A=	Performance: B+

#### Van Halen II: Van Halen Warner Bros. HS 3312, stereo, \$8.98.

One of Tearson's laws of Rock Marketplace Dynamics states that "there is always an ugly hard rock band that is fabulously successful." This year's

the group has some fun with it and their spirit is always good-natured. The Logical Song, which has become their biggest hit very rapidly, is a goodie. Goodbye Stranger and Just Another Nervous Wreck are two more. The only one that lets me down is the finale, Child of Vision, which could easily have been cut a couple minutes earlier than it was.



become an audio experience that is almost unsurpassed on conventional albums. They were also one of the first groups represented on the recent super-fidelity remasterings with Crime.

Breakfast in America, the new chapter, is the most lavishly wrought yet. Musically it is perhaps not the most arresting they've done, but with time and familiarity the songs have the remarkability of becoming friends. The central conceptual core is the old theme of the rigors of the road, but

AUDIO • August 1979

Special kudos to the guys at Village Recorders in L.A. who obviously put a lot of love into the project.

Supertramp has gradually evolved into a top-rate functioning pop group. Their records sound terrific. And live, if you've not seen them, they are an absolute delight. Breakfast in America has all the earmarks of a breakthrough album. MT

Sound: A	Performance:	A٠

Grand 'Nuff si		Railroad	is	Van	Halen. M.T.
Sound	: C		Per	forma	ince: C-

### You're Never Alone With A Schizophrenic: Ian Hunter

Chrysalis CHR 1214, stereo, \$7.98.

Poor Ian Hunter. Back on the comeback trail after over three years of inactivity, old shade-eyes has hooked up with his former companion Mick Ronson (who was first in his group, then his producer and in his group, then split to join Bob Dylan's band) now that both are thoroughly American-



lection of string instruments in a concert hall. Clip it to any string instrument.

#### **FFATURES**

· Supercardioid characteristic and wide frequency response specially designed to match the directivity pattern of string. instruments provide a sound quality boasting excellent reverberation of the middle and low regions.

· Microphone employs a clip type mounting system with freely adjustable angle. Can be mounted to the instrument with one touch. All mounting parts have a soft construction to prevent damaging precious instruments.

#### RATINGS

- Sensitivity: -74 dB±2 dB Power requirement: 1.5 V Directivity: Supercardioid
- characteristic
- Output impedance: 250  $\Omega$ • Frequency response: 50 to

pressure: 120 dB

SPL or

oreater

- 20 000 Hz
- Noise: 22 dB SPL or less Maximum input sound
  - Weight: Microphone 25 g, power supply 160 g

(UM-5) and 48 V phantom

· Battery life: 2 months or

more of continuous use

• Output connector: XLR-3-

12C equivalent

Cable: 3 m

89

PRIMO MICROPHONES, INC. 2468 DELTA LANE, ELK GROVE VILLAGE ILLINOIS 60007, U.S.A. TEL: 312-595-1022 TELEX: 28-3474 PRIMO MUS ELGR PRIMO MICROPHONES SINGAPORE (PTE) LTD. 24B~27B BLOCK 3, KALLANG WAY, SINGAPORE 13 TEL: 803586 TELEX: 26131 PRIMO COMPANY LIMITED TORYO, JAPAN TEL: 0422-43-3121~9 TELEX:2822-326 PRIMO

Enter No. 27 on Reader Service Card

ized and hungry for fame. Originally the album was to be recorded in England with a former Sex Pistol and an ex-lethro Tuller, but when that situation flopped Mick and Ian recruited Bruce Springsteen's rhythm section and keyboardist to get lan back on track. The result is a surprisingly hardhitting record, not quite as incredible as the Roy Thomas Baker-produced Overweight Angels, but certainly more consistent.

Actually, the songs on the record resemble the simplistic rock tunes of Ian's first solo album (produced by Ronno) and late period Mott The Hoople more than the lame Americanisms of the more recent All American Alien Boy or the ultra gimmicky Angels. I ex= pected that Hunter's new album would be a companion piece to Springsteen's Born To Run, but if I hadn't been told beforehand that the E-Streeters were accompanying him, there's no way I would have guessed. The sound is overall much harder and Ronson's guitar sears through, without upstaging front-and-center Hunter.

Not that these are his best tunes ever, as it seems with songs like Cleveland Rocks, When the Daylight Comes, and Bastard that he's gearing



You're spoiled. Your cassette tapes sound so great in your living room that you can't stand the idea of playing them on an ordinary car stereo.

But then you haven't heard the sound of Fujitsu Ten's remarkable EP-750. A preamp-only, electronic tuning radio/cassette deck with specifications that are strictly living room.

What's the secret? Fujitsu Ten's new auto-reverse tape mechanism. The product of years of research and engineering, it cuts wow and flutter to within 0.15% while giving the EP-750 an impressive frequency response.

are just part of the story. When it comes to convenience, you'll appreciate the new

Memory Mechanism that automatically directs each tape to the left upon insertion, the lockable fast forward/rewind slide control, and the digital quartz clock.

On the radio side, the AM/FM/ MPX tuner memorizes your favorite 5 AM and 5 FM stations for quick recall,

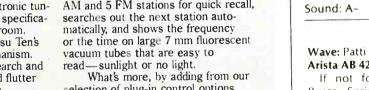
> more information. Give your cassettes a new home. In your car.

FUJITSU TEN CORP. OF AMERICA

19281 Pacific Gateway Drive, Torrance, CA 90502 In Canada: Noresco Canada Inc., Ontario

AmericanRadioHistory C





If not for the collaboration with Bruce Springsteen on Because the Night, Patti Smith would have gotten kicked off her record company and probably never made a record again, but we are not so fortunate. Ms. Smith got her hit, and her latest album's first song, Frederick, is a lame attempt at another by taking Bruce's vocal improv from the fade of Prove It All Night and turning it into a song about her latest squeeze, Fred Sonic Smith (ex-MC5). Whether it becomes a hit or not — tis not for me to say - the semi-disco



himself a little too strongly towards what is "commercial for American audiences," but at least his hunger drives home some fine performances (the opening cuts on each side and Wild East in particular). There's nothing to touch the perfection of All the Way From Memphis, Once Bitten but who cares? Ian Hunter at his most average is still miles beyond most of the crud around, and this is well above 1. T. average.

Performance: B Sound: B

#### Handsworth Revolution: Steel Pulse Mango Mlps 9502, stereo, \$7.98.

Steel Pulse's reggae is fine, deep, heady stuff. They feel a lot like Bob Marley and The Wailers' Burnin' album, both in material and sound thrusts. The sound is actually very good reggae sound with a big, big bass, crisp percussion, voice mixed nicely up and backing voices convincing as counter-currents. The album is sorely deficient in credits, which, of course, doesn't affect the music at all. But it bothers me, because I look for things like that. Steel Pulse is proto-M.T. type reggae.

Performance: B

Wave: Patti Smith Group

Arista AB 4221, stereo, \$7.98.

Fujitsu Ten car stereo: The best sound on wheels.

beat and noticeable lack of guitars seem to pave the way for Patti Smith's career as an MOR torch singer/civil libertarian.

Wave is a confusing and barely musical statement lacking both quality and direction. Of course, Smith's background is hardly a musical one, so when you see her fall back on her traditional roots it means she reverts to Sixties covers (So You Want to be a Rock 'n' Roll Star — which adds nothing to the version by The Byrds in terms of interpretation or vigor) and production by ex-boyfriends (this time Todd Rundgren). It's difficult to take



the band seriously, as no one in the group can really play, with the possible exception of guitarist Ivan Kral (who is a fair rhythm player). They never fall into any kind of a groove or sound like they're playing together they all sound like they're playing "parts" from a lead sheet. No matter, as Smith will no doubt fire them when she records her disco album, or her Edith Piaf tribute album. Once I was worried that Patti Smith's records would give rock music a bad name. but since what she does is hardly what I'd call rock, it's more like she's giving poetry albums a bad name.

Rolphe Young

Sound: B

Performance: D

#### Twilley: Dwight Twilley Arista AB 4214, stereo, \$7.98.

The innate talent of Dwight Twilley is undeniable, but perhaps the most surprising aspect of his career is that his first single, *I'm On Fire*, was a solid hit. He's found it difficult to grapple

AUDIO • August 1979

with the reality of not having a hit since '75, and unfortunately he's made some poor decisions along the way which have further hampered his career. He's refused to find an ally either in a musical partner or producer to help guide him, most recently chucking his co-frontman Phil Seymour (who actually had a sterling voice as well as an uncanny drum sound), and instead has become a member of a dangerous clique that has endangered the careers of even the most secure rock stars. The Society of Self-Produced Solo Artists. His third album, Twilley, although loaded with

rough gems, has about as much chance at the charts as Ornette Coleman.

First off, the song order of the album is all wrong — it starts off with an Electric Light Orchestra/John Lennon type ballad that's untypical of the album as a whole and which isn't exactly a quality piece of work. The best songs on the album, Standing in the Shadow of Love, Darlin', and I Wanna Make Love To You, are buried at the end of side one and the middle of side two where radio programmers can easily miss them. What's more, the sequencing is sloppy — songs in the same key and



It <u>is</u> possible to make a loudspeaker that doesn't sound like a loudspeaker.

Traditional loudspeaker design states that a small driver can't reproduce bass notes, and a large driver can't reproduce high notes.

So most loudspeakers use two or more piston-like drivers of varying sizes (woofers, midrangers and tweeters) to achieve wide frequency response.

Unfortunately, large drivers respond slower to the audio signal than small drivers. So "time delay" distortion is added to the music.

And time delay distortion is what makes



a loudspeaker sound like a loudspeaker.

But Ohm F loudspeakers boldly defy the traditional laws of loudspeaker design.

They employ a *single* patented Walsh Transmission Line Driver that not only reproduces all audible frequencies, from the lowest lows to the highest highs, but it does it without adding the time delay distortion to the music.

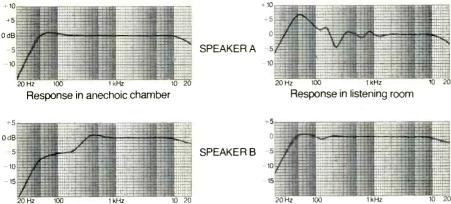
That's why when you listen to music with Ohm F loudspeakers,

you hear the *music*... not the loudspeakers.



We make loudspeakers correctly 241 Taaffe Place, Brooklyn, N.Y. 11205

# Which is More Accurate?



Response in anechoic chamber

Speaker A is an idealized version of any one of a number of fine loudspeaker systems of conventional design. It performs very well in an anechoic test chamber, but in a real living room the reflected impedance from the room boundaries changes its power output drastically. In practical use its response is far from flat.

Speaker B is an Allison® Room-Matched<sup>™</sup> loudspeaker system with

92

Response in listening room

Stabilized Radiation Loading, designed for flat power output in the only environment that really matters: your listening room.

Which speaker really is more accurate? And which would you prefer?

Descriptive literature, including complete specifications and a statement of Full Warranty for Five Years, is available on request.

similar sounding are placed together, an instant tune-out to any listener. It's as if they didn't even care how the album held together as long as the songs they chose for singles got priority placement.

Secondly, Dwight Twilley has always distinguished himself from the rest of the power-pop set by his strong rhythms, and without Phil the drums simply aren't there. His vocals could be stronger, not to mention better recorded, and the album's mix is messy and not hard enough. Rumors have it that the entire production crew and Dwight were on acid during the recording (which could explain the cops from Sgt. Pepper's She's Leaving Home in Darlin') but that's a sure way to sabotage a recording career if there ever was one. Dwight Twilley is badly in need of help to make the album he wants to: the three best tunes on this record are very good, but by the third album he should be making hits and not songs that sound like they could have been hits sometime in the last 20 Sally Young years.

Sound: D+

\$15.30 \$4.35 \$5.19 \$5.22

\$34.95 \$89.90 \$64.95 \$29.75 \$21.00 \$13.80 \$9.90

\$39 \$32 \$25

Performance: B-

# Allison Acoustics Inc.

7 Tech Circle, Natick, Massachusetts 01760 Enter No. 3 on Reader Service Card



Enter No. 15 on Reader Service Card

AmericanRadioHistory Com

Wavelength: Van Morrison Warner BSK 3213, stereo, \$7.98.

Compared to last year's very tentative sounding A Period of Transition which was the first Van Morrison album in over three years, Wavelength is very impressive. Some songs might not be as strong as Samson, but Van has finally made an album that feels right. Where Transition was forced and stiff, Wavelength is relaxed and swinging. At its best — Kingdom Hall, Natalia and the terrific title song - it is stirring even if there is nothing really new going on.

The band is just right. Peter Bardens on keyboards used to play with Van in Them nearly 15 years ago. Former Jeff Beck vocalist Bobby Tench adds guitars here and, with the rhythm section of Peter Van Hooke and Mickey Feat, couldn't be a better fit for Van. Garth Hudson of the Band cameos with accordion, synthesizer, and organ on several cuts. And no Van Morrison album is complete without the angel voices he's been partial to for so long.

Judging from the cover photo, Van has lost weight since the Band's Last Waltz film in which he appeared fat. His health looks radiant, and it shows in the music. Wavelength may or may not bring Van Morrison back to the foreground where he belongs, but it M.T. feels good.

Sound: B

Performance: B



**Einstein on the Beach:** Philip Glass **Tomato TOM-4-2901,** four records, stereo, \$29.98.

Einstein on the Beach is a collaborative opera between Philip Glass, who wrote the music and lyrics, and dramatist Robert Wilson, who designed the staging and directed the performance. The work stands as a high plateau in Glass's career. He is associated with the Holy Trinity of minimalist music which includes Steve Reich and Terry Riley along with their Godhead, LaMonte Young. The unifying factor is their use of cycles and layers along with a pervasive Eastern aura. While the music of the other three tends to be too ascetic or cerebral for many people, Glass has maintained a relatively large following with his electric instrumentation and heavy-metal baroque structures.

Einstein is of a piece, musically, with earlier Glass works. In fact, themes from North Star and Music in Similar Motion crop up at different points with new arrangements. Glass writes music in synchronized layers of short, shifting rhythmic and harmonic patterns. While using an additive process of composition, he tends to break down the various elements into a seemingly infinite array of surfaces and perspectives. The mix of soprano reeds, voices, and electronic keyboards is often demonic in its stroboscopic intensity, yet he also creates a Gothic religious fervor with extensive organ and choral counterpoints.

Glass's music is perfectly suited to a surrealistic representation of Einstein.

Its insistent repetition and permutation suggest the infinity of Einstein's theory of relativity. The one flaw in **Einstein** is Glass's literal descriptions of the music while it is in progress. The singers are often found chanting numbers (one, two, three, ..., six) or singing in solfeggio (do, re, mi ...). According to Glass's notes, the numbers represent rhythmic structure and the solfeggio represents the harmonic patterns. In terms of the scope and force of Glass's work, these effects seem to trivialize it and tie it down to something less than transcendent.

Under repeated listenings, any faults become obscured by the overall thrust of this work. The nearly three hours of Einstein is almost effortless listening when taken as a whole. With a limited number of shadings to choose from, Glass has created rainbows. The album is full of contrasts such as the solo violin of Paul Zukofsky (Einstein played violin for relaxation) which is joined by the full-blown Glass ensemble. Glass shifts emphasis from juggernaut rhythms to the plaintive organ and voice section of Bed. There is also the new addition of humor. The "Trial/ Prison" scene features an incoherently babbling judge and concludes with a disjointed dissertation on WABC radio station in New York

**Einstein on the Beach** was recorded and mixed under the supervision of Kurt Munkacsi. Since Munkacsi has been Glass's personal soundman for years, it accounts for the fully realized, all-encompassing presence that is essential to Glass's work. Glass has been

American Radio History Com

# BIGGEST SAVINGS— SAME DAY DELIVERY Call TOLL FREE 800-638-8806 or, if busy, 301-488-9600



- We have more of the components and manufacturers you are looking for.
   Our prices are the lowest you'll find
- Our prices are the lowest you'll find anywhere.
- Your phone order is shipped the same day you call.
- In most cases you'll enjoy your equipment within 72 hours.
- We stand behind everything we sell with a "No Lemon" guarantee and a trained customer service department.
- Our Audio Advisors will help you select the right equipment at the best prices for the quickest delivery.

Call **TOLL FREE** 800-638-8806, or, if busy, 301-488-9600 for information on equipment, prices and ordering, or send for free brochure, tips on buying hi-fi equipment by mail, test reports and a \$2.00 merchandise certificate.



Enter No. 13 on Reader Service Card

93



Enter No. 25 on Reader Service Card

# We build a speaker that sounds like music

4

94

It can accurately reproduce the 120+ dB peaks that are found in some live music. That's more than just being able to play music loud. It can accurately reproduce the music bandwidth - from below 25Hz to 20kHz. And the Interface: D's vented midrange speaker reproduces midrange sounds with the clarity and purity that allows precise localization of sound sources-both lateral and front-to-back.

The Interface: D is the only commercially available speaker we know of that can meet these criteria. Audition them at your Interface dealer.



egultan company 600 Cecil Street Buchanan, Michigan 49107 a primary influence on the music of Tangerine Dream, Mike Oldfield, and Brian Eno. With **Einstein on the Beach** he sends up a flare from the source. John Diliberto

Sound: B+	Performance: A-

# Double Date: Sam Donahue & Les Brown

HEP 14, stereo, \$7.98.

What a lesson in precision big band jazz can be found on this little gem imported from Great Britain. These are two stereo broadcasts recorded on the West Coast in 1957 and 1958 by two of the most skillful big bands of the time. The way the sections attack and release, the matching tones of the saxophonists in both bands blending in the ensemble are something to marvel at. Stick your stylus onto the Donahue More Than You Know track and revel in the fantastic rapport of the saxes; the Shorty Rogers-styled trumpet section that plays with guts, power, and finesse. Musicians like flugelhornist Burt Collins and trombonist Dick Kenney play punching, melodic leads and jazz solos with rich, brassy tones, and a finely balanced sense of phrasing.

This Hep item is a must for big-band lovers, and the stereo sound is exceptionally clean. John Lissner

Sound: C+	Performance: A+

# Newport Rebels

Barnaby/Candid Jazz BR 5022, stereo, \$7.98.

During the 1960 Newport Jazz Festival, bassist Charles Mingus and drummer Max Roach, incensed by what they felt to be poor treatment by the Festival producer, George Wein, and scornful of Newport's accelerating commercialism, staged their own counter-festival at the Cliffwalk Manor, a small hotel located a few blocks from the main event.

Though not as consistently brilliant as the concert Mingus organized in 1953 at Toronto's Massey Hall (with Parker, Gillespie, and Bud Powell, preserved on a Prestige double-set), the Cliffwalk Manor "rebellion" sessions offer some stimulating moments. Actually, the original Candid recordings were made after the counter-festival was over, when some of the rebels returned to New York City and cut these sides under Nat Hentoff's supervision. Producer-critic Hentoff managed to successfully bridge the stylistic chasm between mainstream/swing and what was then called modern jazz. The ease with which two generations of musicians, such as Roy Eldridge, Jo Jones, Eric Dolphy, and Tommy Flanagan, blend their talents attests to the timelessness of the art of jazz. On one particularly bristling track, *Mysterious Blues*, Mingus, Dolphy, Jones, and Eldridge meet on common blues ground with Little Jazz uncorking a flaming trumpet solo that matches his best efforts in the Swing Era.

Mingus contributes a number of engaging solos and some robust bass walks throughout. Perhaps the most interesting cut on the album is *Tain't Nobody's Business*, the Bessie Smith/ Billie Holiday favorite, which gets an acidulous reading from ex-supper club singer Abby Lincoln, Max Roach's wife. Ms. Lincoln is accompanied and, indeed, sometimes upstaged by trumpeter Benny Bailey and alto saxist Eric Dolphy and their exhilarating obligatos and solos.

The original Candid LP was recorded in both mono and stereo; the Barnaby/Candid re-release is, naturally, in stereo and the sound is lively and well-balanced. John Lissner

Sound: B

Performance: A

## Bush Baby: Arthur Blythe Adelphi AD 5008, stereo, \$7.98.

It would take some excellent musicians to pull off a performance using one conga drum, a tuba, and an alto sax; Arthur Blythe almost does it though. Blythe's alto has been a dominant force in the *avant-garde* for a few years now. He plays with incredible tone control, extracting new subtleties from every note. His improvisations are full of melodic invention that never slip into easy cliches.

It's Blythe's strong playing that allows Bush Baby to work at all since he gets little support from his sidemen. Bob Stewart is an agile tuba player but he never takes off in flights with Blythe to challenge him. He's content to stay in the background as a minor foil and counterpoint to Blythe's alto. Ahkmed Abdullah and his one conga would be hard pressed to create any real drive for this session. Lacking the formidable chops of Mtume, Abdullah becomes almost an annoyance. It's up to Blythe to generate themes and drive on his own. With no support or feedback, his solos become episodic, rather than the long, sustained explorations he's capable of.

Bush Baby is a simple recording with no frills, and many unused spaces. John Diliberto

Sound:	B-	Performance:	B

#### European Letter Continued from page 8

ronmental controls are mid-frequency with controlled attenuation between 1 kHz and 3 kHz, plus a controlled attenuation above 3 kHz.

A most impressive "live versus recorded" sound demonstration by B & W's British Product Manager, George Hooley, included speech comparisons and a fine musician playing the clarinet, wood blocks, etc., both in A/B switch-over comparisons. From even a short period of auditioning, these latest 801s from B & W are loudspeakers one could happily live with, if you can afford £845 (without top cover) or £895 (with cover), to acquire a pair. These prices include our 12.5 percent Value Added Tax.

Raymond Cooke's KEF Electronics company, following its success with the Model 105 system, has added another LS to their Reference Series, Model 101. Although based on the same design concepts as its predecessor, the 101 is suitable as a bookshelf loudspeaker with its dimensions of 340 x 180 x 190 mm. It is a closed-box enclosure type, with internal volume of 6.7 liters. This system has a minimum amplifier power rating of 20 watts into 8 ohms, and a power handling rating of 100 watts. The 101 (with two drivers) has an S-STOP (Steady State and Transient Overload Protection) selfpowered electronic circuit to protect the speaker against accidental overload. If the safe operating limit is exceeded, the S-STOP instantly cuts down the voltage and the output volume is reduced accordingly. A red light on the front of the 101 indicates when this has happened. As soon as the voltages are within safe limits, either because the music has become guieter or the amplifier has been turned down, the volume returns to the proper level. As with the B & W 801, a first-class demonstration of the Model 101's characteristics was presented by Laurie Fincham and Raymond Cooke, of KEF, at the Cunard.

As seen and heard at all audio shows around the world, loudspeakers proliferate embracing all types, shapes, and sizes. The 1979 gathering in London was no exception, and space will allow mention of only a few systems that attracted my attention, for instance, the latest Jim Rogers design, the JR 150 Twin Bass enclosure with its cylindrical shape. Two bass drive units have long-throw Bextrene cones working in parallel, with a 1-in. soft-domed tweeter linked with a 24-dB-peroctave, 16-element crossover unit.

One of the smaller manufacturers, PWB, offered a different approach to LS design in demonstrating their

Dyna-X 100 speaker system. The company has developed a material made of 0.0003-in. aluminum foil thermobonded to 0.00025-in. polyester film. A coil is etched on the aluminum foil, which is then placed between powerful magnets. The interaction of coil and magnets produces a low-mass diaphragm movement substantially the same as an electrostatic unit. This method permits direct connection to amplifiers without the severe HF degradation that the usual ELS matching transformers introduce. PWB's designer Peter Belt has for three years used a similar diaphragm material in his excellent Dyna-X headphones. The Dyna-X 100 system consists of a 20 x 5in., low-mass speaker panel mounted on top of a 13 x 9-in., expanded polystyrene, wedge-shaped bass driver, loaded in a transmission line enclosure. A novel and promising design.

Wharfedale launched an up-market product in their fourth and largest loudspeaker in the E series. The E90 is a reflex-ported, five-unit design, with a DIN power rating of 140 watts. As well as two 10-in. bass units and two 4-in. mid-range drivers, it has a horn-loaded tweeter, all mounted in a cabinet of 100-liter capacity. The E90 cabinets are made in mirror-image pairs and have five position upper and lower contour controls. Rear-mounted castors and handles are fitted to ease movement of these heavy systems.

The Chartwell range of speakers is fitted with polypropylene cone drivers, which are claimed to have very consistent performance due to dimensional accuracy and resistance to high temperature and humidity often found in cars and the tropics. The designers claim superior performance to paper diaphragms or doped bextrene cone materials.

My survey by no means covers all the loudspeaker systems displayed at this London hi-fi exhibition, but I must mention the five new speakers from Sansui, the Program Monitor 400 from RAM Audio, and a new three-way IB system from Richard Allan --- again christened a Domestic Monitor --- as is Monitor Audio Company's Audio Monitor MA4 Series II. Celef has a new Studio Quality model, the RT1, and Rola-Celestion offers three new models, the Ditton 442, 551 and 662 systems. Apart from what I call "disco noises" on some loudspeakers, the quality standard, as heard at the Cunard, reflects many design improvements in this area.

In closing this column from England, I am happy to mention that the 65th Audio Engineering Society Convention will be held at the London Hilton Hotel from 25th to 27th, February, 1980.



Milntosh

McIntosh C 32

## "More Than a Preamplifier"

McIntosh has received peerless acclaim from prominent product testing laboratories and outstanding international recognitior! You can learn why the "more than a preamplifier" C 32 has been selected for these unique honors.

Send us your name and address and we'll send you the complete product reviews and data cn all McIntosh products, copies of the international awards, and a North American FM directory. You will understand why McIntosh product research and development always has the appearance and technolog cal look to the future.

> Keep up to date. Send now - - -

McIntosh Laboratory Inc. Box 96 East Side Station Binghamton, NY 13904

Name			
Address _			
City	State	Zin	

If you are in a hurry for your catalog please send the coupon to McIntosh. For non-rush service send the **Reader Service Card** to the magazine. **Edward Tatnall Canby** 

Joseph Haydn, All the Sacred Works, Vol. 1: Stabat Mater, Salve Regina, Missa Brevis, Great Organ Mass. Soloists, Stuttgart Ch. Choir, Wurttemberg Ch. Orch., Bernius. Vox Box SVBX 5215, three discs, stereo, \$11.95.

Vox begins yet another of its remarkable all-out complete sets here with the usual excellent performances by names unknown (to us provincials, anyhow) and, with only mild reservations, the usual competent recording, up to anybody's at a higher price. This is the antithesis of the big-company celebrity album, and it is a healthy thing, if only to keep us in some normal perspective concerning the art of music! Not all the world's good musicians are international traveling stars.

The well-known big choral works of Haydn fall into two familiar groups, all of them late works in a very long career of composing, two big oratorios, *The Creation* and *The Seasons*, plus a group of Masses, each with its nickname, like the *Mass in Time of War*, the *Harmony Mass*. How many of us who enjoy Haydn have heard any other of them?

Here comes Volume I of this edition and not a single work on six sides has ever been recorded before! All of these are from the early and middle years of that long composing life, the time of the dozens of lower-numbered Symphonies, up into the fifties, which are now widely heard and recorded. The *Missa Brevis*, a delightful short and very worldly piece with two solo sopranos, and the short Salve Regina, actually come from Haydn's unknown youthful period, even before he signed up with the Esterhazy princes as permanent court musician.

And how astonishing to find two major works, the *Stabat Mater* on three LP sides and the *Great Organ Mass* on two, unfolding from the loudspeakers, complete with full complement of solo voices, big chorus, orchestra and organ, as though they were world-famous masterpieces known to every musician and listener! They were, in their time, and will be again.

These are impressive performances, with a brace of big-voiced soloists, a strong, professional choir and an excellent orchestra, even if maybe you have never heard any of their names. In fact, the soloists are a bit too strong, letting forth high notes that will rattle your chandeliers, helped by the recording engineers, who have put them too close and too loud for their big voices. Not overloaded on the VU! Just loud and hefty. That's the way a lot of listeners like it, I'll admit. The overall sound is OK, though not superb.

Sound: B Recording: B- Surfaces: B+

Saint-Saens: The Two Violin Sonatas, Op. 75, 102. Robert Murray, Jane Abbott. Musical Heritage MHS 3785, stereo. (Mail order: 14 Park Rd., Tinton Falls, N.J. 07724.) It is hard to understand why for so long so little of Saint-Saens' enormous musical output has been heard—and still isn't. Partly because he composed so fluently and easily, which to many (outside of France!) means facile. You're supposed to tear your hair as you compose. Facile, yes, in the sense that the music is always relaxed and effortless. And very seldom tortured. But not facile in any degrading sense.

These two Sonatas, for equal violin and piano, are witness to the real values of this man, especially in the relaxed form of a recording for home use. Heavyweight music, so fashionable in the concert hall, is much less effective in the confines of the living room, where this graciously Romantic music easily comes into its own. I enjoyed it.

This is a good team, working extremely well together. The recording, particularly good of the piano, brings the two instruments into exactly the right balance for the music, listenable without a bit of sonic strain. (How often the big-name violinists are overly close and very loud, with the piano off behind.) I liked the Second Sonata best, a sort of easy-going Brahms with all the Germanic weight removed. The First is more of a show-off piece, bravura, but a good contrast. These were composed in the Nineties of the last century; old Saint-Saens kept right at it until his last year, 1921.

Sound: B+ Recording: A Surfaces: B

Kurt Weill: Concerto for Violin & Winds. Detmond Wind Ens., Michaels. Hartmann: Concerto Funébre for Violin & Strings. Wurttemberg Chamber Orch., Heilbronn, Faerber. Susanne Lautenbacher, violin. Vox Candide QCE 31105, stereo/quad (QS), \$4.98. William Schuman: Concerto for Piano & Orch. M.I.T. Symph., Epstein. Walter Piston: Concertino for Piano & Chamber Orch. Philharmonia Virtuosi of N.Y., Kapp. Gary Steigerwalt, piano. Vox Turnabout TV 34733, stereo, \$3.98.

Here, at two low-low prices, are excellent four-sided surveys of a period, the early pre-war "neo-classic" — so long ago already. The Kurt Weill-Hartmann disc is Continental, German; the Schuman-Piston recording is American, a bit later. All have a very nostal-gic and characteristic sound, of the 1920s and 1930s.

We all know the late, great Kurt Weill - how many realize that he began as a highly "classical" modernist? This violin concerto with winds is strictly in that category, but you can hear the familiar Weill melodiousness and strong rhythms, the acid edge, the stark and lugubriously humorous orchestral sound! I loved it, and the violinist, Susanne Lautenbacher, is one of the great fiddlers of our day, so clear and strong, so accurate in tune and in understanding. Hartmann, pure German and less known here, composed his Funeral piece for the downfall of the Czechs in 1938 - in of all places, Hitler's Munich. A courageous act.

I studied with Walter Piston over several years, before the Concertino was composed. He was the ultimate neo-classicist, dry, sardonic, talking in undertones out of the corner of his mouth, yet obviously a highly taut and emotional person; but in those days you didn't let it all out. You acted sardonic. The Concertino indeed brings him back to me - it is an honest piece, fumbling in its emotions, half dry humor and half passionate Romanticism, and full of dissonant fugues and very old-fashioned endings. It is he! William Schuman, a much tougher and more successful person, writes similar music of the time but much longer, more proficient, yet cold. I always thought he was cold, still do. Big administrator, great business success, etc. I like Piston better

The pianist in both works is Gary Steigerwalt, formidable prize winner with critical acclaim. In the Schuman he is in his element — just the same personality. But in Piston he bangs, plays hard, which is NOT Piston, except as a big transparent bluff. I should know! For all his noise, Piston

AUDIO • August 1979

was a gentle and lovable soul, and I am sure his colleagues will agree.

Sound: B,B Recording: B,B+ Surfaces: B+

Mozart: Davidde Penitente, Cantata, K. 469. Caspo, Koban, Baldin, Wurttemberg Chamber Choir & Orch., Kurz. Candide CE 31107, stereo, \$4.98.

So you know your Mozart? Bet you never heard of this one. It is a curious piece, made out of another that is very well known but exists only as a halffinished torso, always a problem in performance. The Great C Minor Mass. Mozart's refashioning of the music into an Italian-language Cantata on the Penitence of David, adding two brand-new movements, was a stroke of his usual genius, and this version is complete in its own right. It should be heard more often, that's obvious.

Vox didn't give me a text sheet, nor is there even a synopsis of the plot, nor so much as an Italian title for the various movements; so I am in the dark as to what the singers are singing about. (Even the Italian itself is blurred in good German fashion into unintelligibility!) So this might just as well be the Great C Minor Mass, for all anybody can tell. Except for a rearranged order, and for two lovely extra movements, giving more scope---a lot more-to the tenor and the soprano solo voices. Most impressive music, some of it clearly surpassing even the later and better known Requiem. Mozart's last work of all, and many listeners will already know the sound of it very well. The soprano solo piece Laudamus te (in the original Mass) is even better known, a standard show piece in every coloratura's repertoire--it sparkles beautifully here, though I don't even know what it is called in Italian.

The excellent Wurttemberg Orchestra (see also the Sacred Works of Haydn, Vol. 1) is conducted at a fast and lively speed but the chorus and solo voices are easily up to it and there is no forcing. The three solos are good, though they all sing with those shatteringly loud high notes that are de rigueur today, and were surely not the style in Mozart's time. The Wurttemberg Choir is one of those beautifully blended ensembles (boys' voices?) that occur in our country only among amateurs, but these are pros in every respect. They do a marvelous job on Mozart with a precision and understanding I've not heard surpassed.

Sound: B Recording: B Surfaces: B+



97

CLASSIFIED ADVERTISING RATES

BUSINESS ADS- For Sale. Help Wanted. Services. Business Opportunities. Tape Recordings, etc. etc. \$4.80 per line. First line set in bold face type at no extra charge. Extra lines \$9.60 per line. One point ruled box, extra charge \$8.00. Full payment must accompany order.

NON BUSINESS ADS-Situations Wanted, used equipment for sale by private individuals \$2.80 per line. First line set in bold face type at no extra charge. Extra lines set in bold face type \$5.60 per line. Full payment must accompany order.

FREQUENCY DISCOUNT-3 times, less 10%. 6 times, less 15%. 12 times, less 20%. (line copy ads only)

DEADLINE-1st of two preceding months. (Dec. 1 for Feb. issue).

BLIND ADS-Box numbers may be used at \$5.00 extra for handling and postage

MAIL ORDER AND DISPLAY CLASSIFIED RATE

1 col x 1''	\$125
1 col x 2"	\$180
1 col x 3"	\$250
2 col x 1"	\$180
2 col x 2"	\$320

Advertiser must supply complete film negative ready for printing for display ads.

Carolynn F. Sumner Classified Advertising Manager

AUDIO Magazine 401 North Broad Street Philadelphia, Penna 19108

HOW TO ANSWER BOX NUMBER ADS When replying to an Audio Box Number Ad, please use this address Box No. - c/o Audio, 401 No. Broad Street. Philadelphia, Pa. 19108

# FOR SALE

AMBIENCE DECODER FOR REAR CHANNELS, \$149.95. Literature 50c. Huntington Electronics, Box 2009-A, Hunting ton, Conn. 06484

# FOR SALE

A BATCH OF Sensible Sound From Michigan's Audio Threshold Corp

A P -----Il Disco Monitor C M Labs DCM Time Window Electrocompaniet ESS TRANSAT Grado — Onkyo Philips — S M E Vanderseen II Detroit's Finest 36633 Gratiot-Mt. Clemens, MI 48043 (313) 791-1400

ACCURATE, QUALITY AUDIO EQUIPMENT DISCOUNTED! Low prices on quality Car and Home Hi Fi Components. Send SASE, call for guotes and literature. Denco Audio, P.O. Box 6104-U, El Monte, CA 91734. (213) 444-9978 evenings, wknd 9.9

ACOUSTAT MONITORS, 3 MONTHS OLD, mint condition in factory sealed cartons \$2400. 3M, 400 series 23 professional 2 track recorder in rosewood console \$2400. Dyna stereo 150 amp, factory wired \$195. Infinity tonearm \$95. 213-988 6936. 8.9

#### AFFORDABLE ESOTERICA Central N.Y. State Audionics Apt-Holman Dahlquist Denon Spectro Acoustics Crystal Clear Citation Grace Ortofon Cizek **B&O McIntosh Crown KEF** STELLAR STEREO 384 Elmira Rd. Ithaca N.Y. 14850 607 272 2644

#### AUDIONICS BERNING

We have in stock the CC-2, the NEW IMPROVED BT-2 and the INCREDIBLE BERNING BA-150 Free shipping. Visa & M.C. honored. By appt. OXFORD AUDIO CONSULTANTS, P.O. Box 145. Oxford, OH 45056. 513-523-3985

AUDIO	HOUSE - FLINT	MICHIGAN
Mordaunt - Short	Sound Concepts	Watson Labs
Audionics	Rogers	Symmetry
Linn Sondek	Conrad-Johnson	Theta
Bryston	Marcof	M & K
Keith Monks Reco	ord Sleeves 100 for	r \$20. Sample \$1.00.
4304 Brayan Dr.,	Swartz Creek, Mich	nigan 48473 313-732-
4670 by Annointm	ent.	TF

4670 by Appointment



# FOR SALE

# AMERICAN AUDIOPHILE

PROUDLY PRESENTS A STARTLING ADVANCEMENT IN SPEAKER TECHNOLOGY THE

# **IMPULSE MODEL 1 RIBBON SPEAKER** SYSTEM • FAST, UNIFORM TRANSIENT RESPONSE

NO CROSS-OVER ABOVE 200 Hz.

8.9

- DEEP, POWERFUL, OUICK, DISTORTION FREE BASS RESPONSE. (down 2 db at 30 Hz.)
- BI-POLAR RADIATOR (from 200 to 20,000 Hz., ± 2db.)
- LINE SOURCE (the ribbon is only ¾" wide)
- NO ENCLOSURE INDUCED SOUNDS (double thick
- walls: 1-1/2": and acoustic foam are used) VAST POWER HANDLING ABILITY (500 peak; speech/
- music) THE RIBBON DRIVER (from 200 to Over 20,000 Hz., the
- IMPULSE ribbon driver is one of the fastest, least colored drivers made)
- Minimum Phase Response Above 200 Hz.

# AMERICAN AUDIOPHILE

716 Madison Ave, New York, NY 10021 (212) 751-9733 5 Sunrise Plaza, Valley Stream, NY 11581 (516) 561-7114 ALL SHIPMENTS PREPAID AND INSURED FREE THROUGHOUT CONTINENTAL U.S. MASTER CHARGE & VISA ACCEPTED

Ampex PR10 transports and Ampex AG500 transports and electronics - mono and stereo. All used. For Sale. Call: Tony 18.9 212-581-5025

#### **ARIZONA AUDIOPHILES**

Dahlquist, S.A.E., Revox, Rabco, Nakamichi. Yamaha, Crown, Grace, Stax, Tandberg, Sonab, Supex, Gale, Klipsch, Phase Linear, Uher, Burwen, J.B.L., Harmon-Kardon Citation, A.D.S., Spectro Acoustics, Beveridge, Sennheiser, Teac, Thorens, Stanton, Aiwa, Stax, Micro-Seiki, Fidelity-Research, Genesis, Optonica, R.T.R., B&W, Toshiba, DBX, Signet, Mitsubishi and Mitsubishi V.S.S.

JERRY'S AUDIO EXCHANGE PHOENIX----334 E. Cambridge Rd. (602) 263-9410 TEMPE-130 E. University Dr. (602) 968-3491 TUCSON-5750 E. Broadway. (602) 622-7407 MAIL ORDER HOT LINE-MR. WOZ (602) 265-7841

TF

ATTENTION UPSTATE NEW YORK AUDIOPHILES! House of Hi-Fi is now open with Hafler, D.C.M. Time Windows, Ampzilla (G.A.S.) Polk Audio Monitors, KEF, Harmon Kardon ST8, Sleeping Beauty, Audionics, N.A.D., Mayware formula 4 tonearm, Signet moving coils, AKG cartridges, Toshiba, Sony, and Aiwa. For Info. call 518-793-6639 Mon. to Fri. 11-9 Sat. 10-6. House of Hi-Fi, 50 Miller Rd. (Rt. 9), Glens Falls, NY 12801

#### ELECTRONICS



Audiocom HIGH TECHNOLOGY AUDIO 177 Sound Beach Ave . Old Greenwich, CT Phone: (203) 637-3621

98

#### AT LAST - AN AFFORDABLE OPTION!

NOISE REDUCTION for tapes, records, & Broadcasts. 8800 DYNAMIC NOISE FILTER. Ask you dealer or write: LOGICAL SYSTEMS, 3314 H St., Vancouver, WA 98663. 206 694 7905. 9.9

AT CUSTOM SOUND, we've spent more than two years developing the very best designed cabinet for housing stereo components. Before you invest in a rack or cabinet send 25¢ (stamps O.K.) for our color brochure. Custom Sound, 8460 Marsh Road, Algonac, Mich. 48001. (313) 794-5400.

#### AT LAST! HI-END AUDIO AT LOW LOW PRICES!

Thru a unique mail order arrangement, DIRECT DISCOUNTS LTD., can now offer you many of the finest audio components at unbelievable prices. We feature ACCUTRAC, ADC, AIWA, ALLISON, ALTEC, AUDIO PULSE, BOSE, CIZEK, CM LABS, DBX, DUAL, ESS, HAFLER, H/K (incl. Citation series), KOSS, LUXMAN, MICRO SEIKI, SAE, TECHNICS PRO, VISONIK, and many more! We also handle several esoteric lines that we can't mention by name. However, we can quote prices over the phone. In car stereo we feature BLAUPUNKT, EPI, FOS-GATE, and the new JENSEN car receivers. And, of course, direct to disk and digital recordings to complement any fine system. Although our prices speak for themselves, we look forward to discussing your individual audio needs. Please call us at 212-254-3125 or send \$2.00 for our brochure (refund from 1st purchase) to: DIRECT DISCOUNTS LTD., P.O. Box 841, COOPER STATION, NY 10003. For your convenience we accept most major credit cards and generally ship w/in 48 hours ΤF

AT LAST! THE ULTIMATE CABINET DESIGN FOR HOUSING STEREO COMPONENTS - THE CUSTOM SOUND MODULAR EQUIPMENT CABINET. EARLY TWO YEARS IN DEVELOP-MENT FEATURING:

---Flexible modular design expandable ti suit any size installation.

-Accommodate any size components including the largest. -Totally enclosed design with locks prevents dust buildup,

tampering, or theft of valuable equipment. —Bottom casters for mobility and rear door for easy rear access.

---High grade furniture design and construction.

-Very attractively priced.

Before you invest in a rack, call or write for our free illustrated information. Custom Sound Service, 8460 Marsh Road, Algonac, Michigan 48001. (313) 794-5400. 11-8

AT PARAGON OF SOUND: New and superb Conrad-Johnson tube amp and Berning FT10 tube-transistor and the Precision Fidelity C-4 preamps. In speakers: the new Snell Acoustic, the MZ MOD3, Rogers LS3/5A, and Acoustic Concept AC-24; M & K and Fundamental Research Subwoofers. Armstrong 624 FM Tuner; Berning Stereo 20 amp. S.T.D. Turntable, Hadcock tonearm, Denon, Grace, Supex, and Dynavector products. Call 301-229-2676 (Bethesda, MD) or write P.O. Box 189, Cabin John, MD. 20731 7-9

ATTENTION SOUTHERN AUDIOPHILES		
Yamaha	Great American Sound	
Dahlquist		
Polk Audio	Denon	
Bang & Olufsen	Klipsch	
Advent	Technics	
M & K	Visonik	
Aiwa	Sonus	
Philips	Maxell	
Available at Sou	und Advice	
Village Plaza Ruston LA. 71	270 (3181 255-8000). 9-9	

#### NOTICE: RECORD RATERS WANTED

(No experience required) Each month you will receive nationally released albums to rate. THERE IS NO EXTRA CHARGE for the LP's you receive. You pay a small membership fee which covers all costs of the LP's. We pay postage. In return for your opinion, build your LP collection. "First come basis." For application write: EARS, DEPT <u>ADBox</u> 10245, 5521 Center St., Milwaukee, WI 53210.

# FOR SALE

AUDIO ALTERNATIVE — A unique Specialty Shop

Prompt, knowledgeable, friendly, reliable service. SASE mail inquiries welcome for product profile and advantageous prices. Pre-paid shipping Cont. USA Mastercharge - Visa. Audio Alternative. 1124 East Elizabeth, Fort Collins, Colorado 80524. 10-9

#### ATTENTION AUDIOPHILES: SPECIAL OFFERING OF VERION PRODUCTS

General Resistance, Inc., the ONLY manufacturer of Verion MK1 Stereo Pickup Transformers, Triaxial Audio Cables, and GS1 Ground Strips has been authorized by agreement reached in the New York State Supreme Court to sell their remaining inventory of those products: MK1 Stereo Pickup Transformers (specify pickup

impedance): \$350 each. Triaxial Audio Cable pairs: \$30 per one meter, plus \$5 each ½ meter added to the pair. All Triaxial cables have RCA-type connectors at one end, and either bare leads,

RCA-type connectors at one end, and either bare leads, RCA-type connectors, or male or female DIN connectors at the other. Be sure to specify length and choice of connector.

GS1 silver-plated 12" solid copper Ground Strips with hardware and grounding pig-tail: 20 each.

All above carry 5-year manufacturer's warranty. Quantities are limited since there will be no further production.

Send official bank check or postal money order immediately to avoid disappointment. Orders shipped prepaid UPS wherever possible. No telephone orders accepted.

GENERAL RESISTANCE, INC. 130 S. Columbus Ave. Mt. Vernon, NY 10553

AMPEX TAPE—NEW 1800 on 7" reel 12 for \$18 POST-PAID, 1200' 12 for \$13 POSTPAID—free list—WIDE RESPONSE, 6114A, SANTA MONICA BLVD., HOLLYWOOD, CA 90038 TF

ARC D-110 AMP. CALL (704) 364-4455 AFTER 6 PM (EST).

...

# FOR SALE

Audio and TV tubes factory boxed, speakers, semiconductors—low prices, free price list. Transisleteronic Inc., 1365-39th St. Brooklyn, N.Y. 11218 212-633-2800 TF

#### AUDIO DEN AND POLK AUDIO

The Audio Den is proud to have on display and demonstration the amazing Polk Audio Monitor Series. Our customers say "Fantastic! Compares with the finest loudspeakers I have heard. Probably the best value in the history of Audio!!" Audiogram<sup>9</sup>, from the Audio Advisor said, "We were so impressed that we could not believe the prices... Other \$200 speakers simply do not come close to the standards set by the Model 10... And at their price, they are simply a steal." Come in for an audition or write us for information on Polk or our other state-of-the-art products. Polk is shipped free in the continental U.S. Audio Den Ltd. 1320-34 Stony Brook Rd., Stonybrook LI., N.Y. 11790, 516-751-3350.

#### AUDIO DEN LTD.

Long Island's leading audio store has on demonstration, THE STATE OF THE ART AUDIO RESEARCH ELECTRONICS (THE NEW SP6 TUBE PREAMP) THE NEW ACOUSTAT MONITORS EMT & GREADO SIGNATURE CARTRIDGES (AUDIO CRAFT) ULTRA CRAFT UNI-PIVOT TONEARM

(ADDIO CKART) DETRA CKART ONE-INOT TOKERM We also have the following lines, B&O, Chartwell and new Chartwell woofer, CM, Denon, Fulton, Grace, Koss, Luxman, Magneplaner (including Tympani series), M&K woofers, Nakamichi, Polk, (Quad ESL and electronics), Rappaport, Rogers, RTR, Sonus, Thorens, Yamaha, largest selection of direct discs on Long Island.

#### FREE INSTALLATION IN NEW YORK AREA WITH IVIE SPECTRUM ANALYZER.

WITH IVE SPECTRUM ANALIZER. ALL GOODS SHIPPED PREPAID AND INSURED — COME SEE THE WORLD'S FINEST RECORD CLEANING MACHINE BY KEITH MONKS.

> AUDIO DEN LTD. 1320-34 Stony Brook Road Stony Brook, New York 11790 516-751-3350

99

TF



For a collection of five technical papers by Tom Holman, please check the box and send \$2.00.

Name\_\_\_\_ Address\_\_\_

Apt Corporation Box 512 Cambridge, Massachusetts 02139



FAMOUS 511B HORNS COPIED IN HEAVY NON-RESO-NANT PLASTIC. Better than aluminium horns. Excellent high definition midrange for disco or home use. Only \$69 UPS prepaid. 100 watt Rockwell drivers for horns \$69 UPS prepaid. Info and chatter \$2.00. Daily Mfg. Co., Rockwell, NC 28138. 10-9

## FREE SHIPPING & THE LOWEST PRICES

12 MAXELL UDXL I or II C-90 TAPES @ \$3.39 each (\$40.68 per carton)

10 TDK SA-90 tapes @ \$2.99 each (\$29.90 per carton) DISCWASHER Brush & Fluid \$9.95

DISKIT - Includes brush, fluid, zerostat, SG1 Stylus cleaner and organizer \$32.75

This is just a sample of our extensive line of audiophile equipment . . . at prices everyone can afford. To place an order, send CERTIFIED CHECK OR MONEY ORDER and add NOTHING for shipping, handling and insurance to anywhere in the Continental United States. All tapes sold in cartons only. To obtain a brochure in our line of high end, name brands, and economic audio systems, just send your name and address to:

AUDIO SYSTEMS II 200 West 57th Street, Suite 1004 New York, N.Y. 10019

LOWEST PRICES ON MAXELL, BASF, TDK, FUJI TAPES!!Send no. 10 SASE for free catalog. All new, guaranteed!! Audio Unlimited, 401 Reynolds Circle no. 12-E, San Jose, CA 95112

FOR SALE: KOSS MODEL 1A SPEAKERS \$1850. ORTO-FON MC-10 CARTRIDGE \$55. (212) 454-3205. FOR SALE

FRANK VAN ALSTINE MODIFICATIONS for Dynaco, Audio Research, Dahlquist, Paragon, and other audio components can be the most cost effective way for you to achieve State of the Art audio performance. Our FET-5 MARK 5 mod for the PAT-5 & PAT-5 BIFET will equal the performance of any preamp in existence. The DOUBLE 400 SERIES 2 is all new with vastly improved sound. It's new life for your St-400 or St-416, FREE MOD PLANS for the Dyna ST-70 and PAS with a large stamped envelope. Low cost updates for any units we have modified in the past. New power supply mods for the ARC SP3A.

Read the esoteric magazines, our mods work. JENSENS STEREO SHOP 2202 RIVER HILLS DRIVE BURNSVILLE, MINNESOTA 55337 612-890-3517

GET ACQUAINTED WITH TRANSCENDENTAL AUDIO'S LINE of exciting advanced raw speakers, many used in systems by Tangent, Plazmatronics, Symdex, DAC etc., Bectrene cone models in 5 to 10" most w/magnet, voice coil layer & Igth. options. Very neutral SD tweeters. Low mass alum cone & ribbon super tweeters plus a fascinating new driver w/1.3 gms moving mass that traces" signal detail like the best electrostatic headphones, will definately spoil you. Design & application assistance from our lab available to help you realize the dream system you are planning from mini monotors, satellites, car systems to sub woofers, X' over designs & parts including Mular caps up to 10uf. Your inquiries & orders receive our prompt attention, send \$1 for literature. Transcendental Audio, 5869 N. Broadway, Denver, CO 80216. Innovative components & designs in high-end audio. Polydax, Decca, E. J. Jordan, Hartke, Sonic Developments. TF

NAKAMICHI 410 PREAMP --- \$220. (414) 682-1882.



MASTER CHARGE & VISA ACCEPTED

FOR SALE

FASTER THAN A SPEEDING BULLET MORE POWERFUL THAN A LOCOMOTIVE ABLE TO PASS PULSES IN A SINGLE BURST

IS IT A BIRD?

1-0

IS IT A PLANE?



AMERICAN AUDIOPHILE 716 Madison Ave., New York, NY 10021 (212) 751-9733

5 Sunrise Plaza, Valley Stream, NY 11581 (516) 561-7114

ALL SHIPMENTS PREPAID AND INSURED FREE THROUGHOUT CONTINENTAL U.S.A. MASTER CHARGE & VISA ACCEPTED

#### G-B ELECTRONICS

Audition: Snell Acoustics, Symdex, Spendor, J. R., Threshold, Conrad-Johnson, Leach, Promethean, Denon, Grace, Hadcodk, Linn-Sondek, S.T.D., Patter Pad, Audio Source, K. Monks, Weathers and others. Call for audition appointment (201) 427-8885. Serving Northern New Jersey Since 1945. Write: Box 385, Hawthorne, NJ 07507. 10-9

Grace 714 \$85, Inf. Blk. Wid. \$110, Paragon 12A \$675, Kenwood KD500 w/Aud Tech. ft. & Platter Pad \$235, Grace 707 MKII w/counter wt. mod. \$145, Fisher 500C receiver \$165. (All mint & shipped prepaid (408) 625-2433. 8-9

GET INTO BROADCASTING! Learn how to receive free records, tapes, get an FCC broadcast license, start your own station. Free details. "Broadcasting", Box 130-N5, Paradise, CA 95969.

GRAMMY NOMINATED ORIGINAL CAST ALBUM: NEFER-TITI. LIMITED edition. send \$9.95 (+ N.Y. Sales Tax): Nefertiti, Dept. F, Suite 1913. 1501 Broadway, NY 10036. 8-9

#### **GRAPHIC EQUALIZER KIT FOR ONLY \$100 PPD.**

Twelve bands/channel, 100dB S/N. Free info or send \$2.50 for instruction manual with Len Feldman's review and copy of May 1978 Radio-Electronics cover story (Refundable with purchase). Symmetric Sound Systems, 1608 S. Douglas, Loveland, CO 80537.

#### HAFLER DH-101 PREAMP

We expect to be in stock on this exciting new preamp by Dec. 12th. Kit price is \$199.95. Custom wired and tested, \$299.95. Immediate prepaid prepaid shipment shipment via UPS. THE AUDIBLE DIFFERENCE, 435 Tasso, Palo Alto, California 94301. (415) 328-1081. TF


#### HAFLER SCORES WITH 101!

David Hafler's triumphant return with his state-of-the-art DH 101. Available now in kit or assembled form at: PERSONALIZED AUDIO

723 Bound Brook Road. Dunellen, New Jersey 08812 (201) 752-3883 4-9

AUDIO • August 1979

100



# Your Best Source to Build a Worthwhile Library

No. 752—Design, Build & Test Speaker Systems. Do it yourself guide shows beginner and expert how to get the most from a speaker. 6.95

No. 751—Microphones. Complete manual shows how to record—anything. Special section tells how to interpret spec sheets. 5.95

No. 759—Audio IC OP-AMP Applications. Newly revised 2nd edition includes many new high performance circuits. 7.95

No. 520—1001 MORE Practical Electronic Circuits. A comprehensive collection of 1001 more integrated circuit & transistor circuits, with the data needed to put them to work. 12.95 No. 516—Understanding Electronics. All about electronic circuits—what they are, how to build them, what they do. 4.95

No. 517—The Power Supply Handbook. A broad and varied collection of ready to build power sources for electronics hobbyists and engineers. 7.95

No. 518—Grounding and Shielding Techniques in Instrumentation, 2nd Ed. All you need to know about grounding and shielding electronic equipment.17.50

No. 519—Noise Reduction Techniques in Electronic Systems. Topics include: shielding and grounding, protection of switching contracts, passive and active device noise sources, much more. 25.50

No. 447—Hi-Fi Stereo Handbook. Complete coverage of Audio Systems from Source to Sound. All the differences of monophonic, stereophonic and four channel sound explained and much more. 11.95

full refund.

City/State/Zip

Address

Name (please print)

CREDIT CARD NO.

□ MASTER CHARGE

NUMBER MUST APPEAR IF USING MASTER CHARGE

Please allow 4-6 weeks for delivery

ON YOUR CREDIT CARD

No. 792—How To Design & Build Electronic Instrumentation. Ready to use, practical circuits for hobbyists, technicians, hams and engineers. 9.95

No. 796—TV Antennas and Signal Distribution Systems. An invaluable aid to help you select and install TV antenna and signal distribution systems. 9.95

No. 794—Select and Install Your Own Speakers. From autos to auditorium, here's how to get the best reproduction from any audio system. 5.95

No. 793—Master Handbook of 1001 Practical Electronic Circuits. A collection of 1001 circuits and the peripheral information needed to put the circuits to work. 12.95

Please send me the book(s) I have checked.

YOU MAY PAY FOR YOUR BOOK(S)

□ VISA □ AMERICAN EXPRESS □ DINERS CLUB

EXP. DATE

M/C BANK NO.

I understand if I am not fully satisfied I may return my

selection(s) in undamaged condition within 10 days for a

Enclosed is my proper remittance for \$.

A89

DESIGN, BUILD & TEST SPEAKER SYSTEMS 6.95

- □ 751 MICROPHONES 5.95
- □ 759 AUDIO IC OP-AMP APPLICATIONS 7.95
- □ 520 1001 MORE PRACTICAL ELECTRONIC CIRCUITS 12.95
- 516 UNDERSTANDING ELECTRONICS 4.95
- □ 517 THE POWER SUPPLY HANDBOOK 7.95
- □ 518 GROUNOING AND SHIELDING TECHNIQUES 17.50
- 519 NOISE REDUCTION TECHNIQUES IN ELECTRONIC SYSTEMS 25.50
- □ 447 HI-FI STEREO HANDBOOK. 11.95
- □ 792 HOW TO DESIGN & BUILD ELECTRONIC INSTRUMENTATION 9.95
- □ 796 TV ANTENNAS AND SIGNAL DISTRIBUTION SYSTEMS 9.95
- □ 794 SELECT AND INSTALL YOUR OWN SPEAKERS 5.95
- □ 793 MASTER HANDBOOK OF 1001 PRACTICAL ELECTRONIC CIRCUITS
  - 12.95



Book and Learning Systems Division North American Publishing Company, North American Building, 401 N. Broad Street, Philadelphia, PA 19108



Audio Magazine is published by North American Publishing Company, leaders in editorial excellence.

NEW ENGLAND AUDIOPHILES Goodwin's Inc. is unique in the audio field, offering a few select products which are acknowledged to be the finest. These products are properly set-up, and may be auditioned in a comfortable, relaxed, living room environment.

Our reference is the Mark Levinson HQD system, with 30ips master tapes played on a Mark Levinson Studer A-80. The degree to which this system approaches the sound of live music is literally breathtaking.

Goodwin's represents: Mark Levinson, Quad, Linn Sondek, Syrinx, Verion, Draco, Symdex, Precedent Audio, Fidelity Research, Pedersen Acoustics, and Win Labs. If you would like to avoid the planned obsolescence of most stereo components, and are interested in the finest music reproduction. please call Goodwin's for an appointment.

Bob Heens Great Use Equipmen	an Sells d	33 Newbury St. Boston, MA 02116 Tel: 617-734-2727 Sound Advice Box 782 Brookline Village MA 02147
AR DB EPI Bose B&W Crown Advent Dahlquist Dyna (Tubes) Audio Research	Marantz (Tube Magneplanar McIntosh Levinson LS 3/5A H - K Linn GAS JBL Lux	s) SAE Sony Stax Quad Revox Yamaha Thorens Tandberg Nakamichi Phase Linear
Mone	y Back Guar Advice, B	

Brookline Village, MA 02147 Equipment bought, sold, traded & brokered.

102

FOR SALE

AUDIO BARGAINS — FREE LIST. Closeout/bankruptcy specials. SCC, Box 8014 (A-79), Canton, Ohio 44711. TF

AUDIO PULSE MODEL ONE — \$450. John 801-295-4375 8-9

#### AUDIO REPORT STAN WHITE Glasscone<sup>™</sup> Speaker

AUDIO Magazine (Germany 2/78) reports on Stan White SHOTGLASS loudspeaker, "Er klingf soals ob ein im Halbdunkel spielendes Orchester poltzlich von starken SCHEINWERFERN beleuchtet wurde, so dass jeder Mann mitseinen Instrument poltzich sichtbar wird." For further information write TACHYON, P.O. Box 204, Bloomingdate, III. 60109 Sole U.S.A. distributor. 312-529-9468.

AUDIO RESEARCH D-100, Mint, \$850.00; TECHNICS SE-9060 (2), both for \$595.00 sealed boxes; ADS L200 minispkrs. (pair) \$145.00; Marantz 250 amp (USA model) Mint \$195.00 406-282-7673.

AUDIO RESEARCH D-110 \$1850.00 702-293-4795. 10-7

AUDIO RESEARCH SP-4A \$600.00, McINTOSH MC-2205 \$800.00, PIONEER 518 w/DECCA MKVI \$190.00, YAMAHA HP-1 PHONES \$25.00 (301) 666-7438. 8-9

"A-1 SOLUTION FO MC CART. /PREAMP INTERFACE Consider the MCT-1, a passive device with twin transformers in mu-metal containers. band-width: 0, -1db 10Hz, to 22.5 volts out. \$299 Amer. \$340 Can. RWR Audio Ltd., Box 3080, Station D, Ottawa, Canada KIP 6H6 Or send for literature."

Basic Power Amplifier: SAE 2200, 100 w/ch. LED Peak Power Level Display. Mint condition with Mfr's validated Transferable Warranty. FREE UPS shipping. In NJ, 201-665-0525. 8-9

# CHARTWELL ( THE SPEAKERS THAT LOOK AS GOOD AS THEY SOUND

Introducing the FIRST full range of Monitor Speakers Featuring Polypropylene cones.

#### ADVANTAGES OF THESE CONES:

- Less Coloration
- Less Distortion
- Smoother Frequency Response
- Lower Mass Improving Transients
- More Efficient
- Consistent Acoustic Performance

Add all these benefits together with careful design and the result is . . . Pure Music

Don't take our word for it, hear the full range yourself, from the mini to the professional studio monitor.



Reference Monitor Int. Inc., 2380 "C" Camino Vida Robie, Carisbad, CA 92008

# FOR SALE

BEAUTIFUL SOLID WOOD custom made cabinets for individual components. Made of wormy chestnut, walnut, mahogany, cherry & pine by North Carolina craftsman \$150 up Cabinets in stock for Hafler VA & PS Others by order SWCC, 2227 Greenway Ave., Charlotte, NC 28204 (704) 377-6590. 8-9

BEVERIDGE MODEL 2. Best pair ever made, factory mods., \$4000. 603-868-9683. 70 Mill Rd., Durham, NH 03824. 8-9

BEVERIDGE 2SW-1 electrostatic system, mint condition, 6 months old-\$5000/Mark Levinson JC-2 with A, A3, & D phono cards, ML-1 pwr supply filter, oak cabinet, mint - \$550/ Call 912-746-0037 between 6 & 11 pm EST (GA). 10-9

BIG, SAFE, TWISTED #12 GAUGE SPEAKER WIRE 40¢ per FT. COD O.K. Free Shipping 100 Ft. or more. Keith Monks Record Sleeves 100 for \$20. Samples \$1.00. Audio House, 4304 Brayan Dr., Swartz Creek, Mich. 48473 313-732-4670.

**B & O USES "ANY" CARTRIDGE** with standard mounting centers after our modification kit or at factory. Effective mass 2.5 grams. Adjustable silicone damping. \$199.00 with money back guarantee. JML Company, 39,000 Highway 128, Cloverdale, CA 95425. TF

BRAZILIAN ROSEWOOD ROGERS LS35A, Swisstone, mint, orig. carton, stands, pr. \$425. Van Alstine modif. Dyna ST 70, new parts, tubes \$225. (212) 935-7596 weekdays. 8-9

BRYSTON AMPLIFIERS USED SIX MONTHS, Five year warranty transferable, original owner, 2B, \$350 · 3B, \$550 · 4B, \$900. Also, THRESHOLD N510, as above, \$650. Contact Mark or Todd, 713-527-0774.

CALCULATE FM STATION COVERAGES easily, accurately with FCC coverage curves. \$3, "FM" Adolph, MN 55701. 8-9

CAMPUS REPRESENTATIVES — Earn big money selling hifi as a QSI Campus Rep! For info. contact Quadraphonic Studios International, 9320 Keeler Ave., Skokie, IL 60076


CARTRIDGE SALE, EMTXSD-15 new in sealed container \$350.00, Nakamichi MC 1000, MCB 100, \$100.00, Denon 103C Au 320, \$125.00. (206) 575-0853. 8-9

#### CARTRIDGES UP TO 70% OFF!!

DIRECT DISCOUNTS LTD. is now fully stocked with top-rated phono cartridges at unbelievable prices. We feature ACUTEX, ADC, DYNAVECTOR, EMPIRE, GRADO, MICRO ACOUSTICS, ORTOFON, PICKERING, SHURE, SONUS, STANTON, et al. Specials this month include: ADC XLM Mk, III-49.95; DYNA-VECTOR 10X-89.95; GRADO F3E+-27.95; SONUS BLUE (gold) -89.95. All fact. fresh w/manuf. warranty. We also handle several esoteric pick-ups at competitive prices. Please call us at 212-254-3125 for more information or write to: DIRECT DISCOUNTS LTD., P.O. Box 841, COOPER STATION, NY 10003.

CASH IN ON DISCO: BEAT INFLATION START YOUR OWN BUSINESS NOW! CONVERT AN OLD BAR/RESTAURANT INTO A DISCO. SEND \$12.50 FOR COMPLETE, INDEPTH MANUAL EXPLAINING DISCO SOUND AND LIGHTING SYS-TEMS TO L'AVENTURE DISCOTHEQUE UNION STATION, P.O. BOX 702, DEPT. A1, ENDICOTT, NY 13760. ft

the audio adv	ocate
SME POLK LS35A SHURE DECCA CIZEK DENON OUATRE ADVENT ARISTON ACOUSTAT MAGNEPAN FORMULA-4 NAKAMICHI AUDIO RESEARCH	
505 Millburn Avenue (201) 467-8988	Millburn, NJ



mericanRadioHistory Com

CIRCUIT BOARDS: Your artwork, quick delivery, reasonable prices, quanity discounts. Richard Allran, Box 974, Dept. D, Waynesville, NC 28786.

CITATION 16 \$410, CITATION 11 \$210, AR-5 spkrs. & MA-1 twtrs. \$250, Dynaco FM-5 \$50. 302-368-9854. 9-9

CONNECTICUT: A.D.S., Advent, A.P.T. Holman Audio Pulse, B&O, B.I.C., Carver, Citation, Dahlquist, D.C.M. Time Windows Epicure, Hafler Harman/Kardon, J.B.L., Mitsubishi, Nakamichi, Ortofon, Phase Linear, Micro-Acoustics, N.A.D., Stax, Tandberg, Yamaha, Cizek, Sonus. Will ship prepaid. Sounds Incredible, 39 Federal Road, Brookfield, CT.,06804. (203) 775-1122—phone quotes only.

CONNOISSEUR BD1 TURNTABLE Belt Drive, 37 logged hours. w/mtg hole for Grace 707. \$75 408-279-1425, 259-9648.

#### **Critical Record Review**

Issue 3 is available. Issue 4 is ready. Subscribe now! \$6/year (6 issues). P.O. Box 8766, Jacksonville, FL 32211. 8-9

DAHLQUIST DQ-10 OWNERS UPGRADE YOUR SPEAK-ERS TO THE LATEST PRODUCTION MODELS. MYLAR CAP AND MIRROR IMAGE MODS DONE IN YOUR HOME (NYC VICINITY) (212) 454-3205.

#### DAVID HAFLER IS BACK!

The man behind the original Dynakits is back with his own company and a new state-of-the-art preamplifier at a bargain price! Available as a KIT or CUSTOM ASSEMBLED by expertly trained wirers — each performance certified. For further details write or call AUDIOKIT—260 Old Country Road, Hicks-ville, N.Y. 11801 (516) 822-5749

#### DAVID HAFLER IS BACK!

The man behind the original Dynakits is back with his own company and a new state-of-the-art preamplifier at a bargain price! Available as a KIT or CUSTOM ASSEM-BLED by expertly trained wirers—each performance certified. Power Amp Kit coming this summer. Place your order now. Preamp Headamp now available. For further details write or call AUDIOKIT—260 Old Country Road, Hicksville, N.Y. 11801 (516)822-5749

#### DAVID HAFLER PREAMP Now available at Audio Ltd

115 N. Walnut, Champaign, II 61820 (217) 359-3774

DAYTON-WRIGHT XG-8 MKIII Series 3, rosewood & wheat with stands, Threshold mods, several months old / Grace 714 tonearm / Call 912-746-0037 between 6 & 12PM EST (GA).

DAYTON-WRIGHT SPS MK. III, exc. cond. \$225. Cizek Model 1's, \$300 pr. Bill, (713) 471-3604, 944-0340.

DECCA/LONDON'S FIRST DIGITAL RECORD New Year's Concert In Vienna. \$20.00 postpaid for 2 LP set. Baird Box 17947, Memphis, TN 38117. 8-9

DR. AUDIO'S REMEDY — in issue #4 of MR. AUDIO'S BI-MONTHLY. Introductory copy \$3. P.O. Box 3022, Montetey, CA 93940. 8-9



AUDIO • August 1979

# FOR SALE

DIAMOND NEEDLES and Stereo Cartridges at Discount prices for Shure, Pickering, Stanton, Empire, Grado, Audio Technica and ADC. Send for free catalog. LYLE CARTRIDGES, Dept. A, Box 69, Kensington Station, Brooklyn New York 11218. For fast service call toll free 800-221-0906. TF

DISCO: MOBILE OR FIXED = CASH

START YOUR OWN DISCO BUSINESS. Complete 25 page start-up manual explaining sound and lighting systems installation written by Professional Disco DJ's and Designers. \$10.00 J.C. ENTERPRISES P.O. Box 243, Apalachin, NY 13732. TF

DESIGN ACOUSTICS DEMONSTRATED NEW YORK AND NEW JERSEY All Models in Stock Phone your "MUSIC MAN" for demo appointment 212-463-1208 OR 516-621-2126 Custom Audio Systems Designed and Installed

DYNACO/DYNAKIT: SCA-80Q/K, \$97; PAT-5/A, \$177; ST-80/K, \$67; PAT 4/K, \$64. POSTPAID (U.S. only). Certified check/mo, SCC, Box 8014, Canton, Ohio 44711. TF

ELECTRONIC CROSSOVERS — ALL TYPES Updated definitive booklet describes applications, how to improve speaker systems; \$5.00 postpaid, credited to first purchase. Huntington Electronics, Box 2009-A Huntington, Conn. 06484.

> For the past two years the REFERENCE 25 LOUDSPEAKER SYSTEM has been quietly establishing a reputation for accuracy, musicality, and realism among serious audiophiles, professional musicians, and recording perfectionists. For more information, please write to **WESTERN TECHNOLOGIES** 9819 McKnight NE Albuquerque, NM 87112

PERFECTIONISTS PREFER DYNAKITS

Before Purchase You Owe Yourself Our Quote Mainline IIa, 971 Fronheiser, Johnstown, PA 15902 TF

AmericanRadioHistory Com



FOR SALE

SYSTEM

# AMERICAN AUDIOPHILE

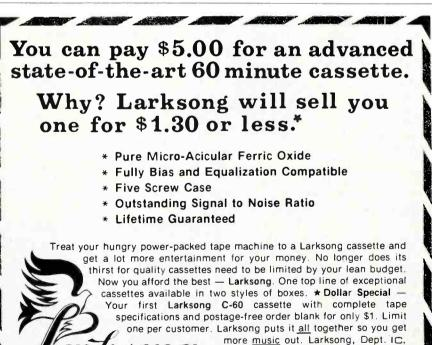
716 Madison Ave, New York, NY 10021 (212) 751-9733 5 Sunrise Plaza, Valley Stream, NY 11581 (516) 561-7114 ALL SHIPMENTS PREPAID AND INSURED FREE THROUGHOUT CONTINENTAL U.S. MASTER CHARGE & VISA ACCEPTED

#### ATTENTION DCM TIME WINDOW OWNERS

We now offer a convenient and attractive way to improve the sound of your speakers. The DCM Time Window, when raised 9 inches off the ground, has an arrier and tighter sound: the image is raised and standing waves reduced.

THE DCM TIME WINDOW PEDESTALS are made of heavy duty wrought iron and suit the shape and appearance of the Time Window perfectly. They sell for \$65. per pair. If there is no dealer nearby, order postpaid (Master Charge & Visa accepted) from

R. S. PARK AUDIO ASSOCIATES 5 SUNRISE PLAZA, VALLEY STREAM, NY 11581 (516) 561-7555 DEALER INQUIRIES INVITED



10 Scott St., Point Arena, CA 95468.

WHOLESALE INQUIRIES INVITED

The Real tape breakthrough you've waited for.

#### HAFLER DH-200 AMPLIFIER

Reserve your Hafler DH-200 amp. Delivery begins late June. Audio Salon, 2227 Greenway Ave., Charlotte, NC 28204. (704) 377-6590 shipped prepaid. 8-9

#### HAFLER IN THE SOUTHI

In stock, the superb Hafler DH-101 preamp. Kit \$199, factory assembled \$299. New:DH-200 amp. Immediate free shipping. Also Fried, Audionics, more. READ BROS, STEREO, 593 King St., Charleston, S.C. 29403 (803) 723-7276. 7-9

HAFLER PREAMP CABINETS. Literature. GEOMETRIX, Box 612, Mexico, MO 65265 7-9

#### HAFLER: PREAMP, HEAD AMP, AMP & ACCESSORIES

We have in stock the DH-101K \$199.95, DH-101A \$299.95, DH-102 head amp \$74.95, DH-103 black knobs \$19.95, DH-104 rack mount kit \$24.95, DH-105 preamp cabinet \$24.95 & DH-101A with DH-102 installed \$399.95, DH-200K \$299.95 & DH-200A \$399.95. World wide shipping. Free shipping in the US. Visa & M.C. honored. By appt. OXFORD AUDIO CONSULTANTS, P.O. Box 145, Oxford, OH 45056, 513-523-3895. Also open evenings & weekends.

# **HAVE AN AFFAIR**

Listen to the PRECISION FIDELITY C7 tube preamplifier with innovative cascode circuitry. The real David against all the Goliaths. Let your ears as well as your pocketbook relax. State of the art-affair at \$499.

104

Address

PRECISION FIDELITY 1238 GREEN ST. SAN FRANCISCO, CA 94109 6-0



State

Zip

HALF-TRACK HEADBLOCK FOR SONY TC-850 \$150.00, OFFER. 213-785-2324, 805-962-8273 PERFECT COND. 8-9

HARTLEY 24 with 14 foot folded transmission line. (206) 857-6635.

HAVING TROUBLE FINDING DIRECT-TO-DISC AND SOTA RECORDINGS? WE HAVE THEM ALL. SEND FOR FREE CATALOGUE. KNOT SO CHEAP RECORDS, 705 BIG BEND, DEPT. AM12, WEBSTER GROVES, MO 63119.


HI-FI ENTHUSIASTS WANTED!!! Earn more than just spare money in your spare time. We need campus representatives to sell name brand stereo components at discount prices in your area. No investment required. Serious inquiries only please. Contact: Mail Order Dept., K&L Sound Services Co., 75 N. Beacon St., Watertown, Mass. 02172 TF

HIGH-END AUDIO AT LOW LOW PRICES! Aiwa, Allison, Audio Pulse, Bose, DBX, Cizek, ESS, Luxman, Micro Seiki, SAE, Technics Pro and many morel All factory fresh with full warranty. For discount price call 212-254-3125. Or send \$2.00 for our catalogue and price list to DIRECT DISCOUNTS LTD, P. O. Box 841, N.Y., NY 10003.

#### HIGH END DEMO SCRATCH AND DENT SALE

All units perform as new, but are soiled, scratched, or dented. AMPS: Quatre Gain Cell DG 250C \$499; AMPS & PREAMPS: ELECTROCOMPANIET amp and preamp \$1100; PREAMPS: Analogue Engineering Associates (AEA) 520 \$399, AEA 515 Headamp \$130, Dayton Wright SPS \$136, Theta \$539; RECEIVERS: R-1060 \$394; TURNTABLES: Denon DP.7000 (no base or arm) \$525, Denon DP.7000 w/DK-2000G two arm base \$735, Connoisseur BD-103 (no arm) \$150, CAS-SETTE; Denon DR-350 \$290; SPEAKERS: Lentek S-4 \$350 pr., Monitor Audio MA-5 Mk. II \$199, Monitor Audio MA-4 \$249 pr., Sonex II \$433 pr., Thiel 01 \$247 pr., Rogers LS 3/ 5A \$316, Magnepan MG-11 \$449; TONEARM: Denon 307 \$157. Prices firm. Call day time only.

PERFECTIONIST AUDIO LTD. P.O. Box 250 Pleasant Gap, Pennsylvania 16823 (814) 359-3007



## FOR SALE

HEATHKIT TV CABINET, GRA-602-25 for GR-2000 or 2001 TV's. \$150. NO SCRATCHES. 408-279-1425 day. 408-259-9648, eves.

HIGHEST QUALITY USED EQUIPMENT: McIntosh 2100 amp, \$450; McIntosh C28 preamp, \$425; Yamaha C2 Preamp, \$450; Rappaport preamp, \$350; Genesis III speakers, \$180 ea; IMF Monitor MkII spkrs, \$700 ea; Nakamichi 700II deck, \$800; Nakamichi 410 preamp, \$210; Nakamichi 420 amp, \$250; Tandberg 10XD, \$1000; JR 149 spkrs, \$150 ea; AR 10pi spkrs, \$250 ea. Luxman C350 preamp, \$200; Yamaha 3020 rcvr, \$1100; B&0 M100 spkrs, \$360 ea. Audio Research SP3, \$360; Audio Research EC2, \$225; ADC LMF II tone arm, \$80; Harmon/Kardon Citation 17S preamp, \$300; McIntosh ML1C spkrs, \$250 ea.

 All used equipment is guaranteed 90 days parts and labor.

 Audio Consultants, Ind., 517 Davis St., Evanston, IL 60201,

 (312) 864-9565.

 8-9

How is it that the inefficient, noisy, distortion prone, archaic vacuum tube can retain any acceptance among serious audiophiles? Why do manufacturers, large & small still expend enormous creative energy in designing and making tube equipment? Who cares? We do . . . MR. AUDIO'S BI-MONTHLY expounds the gospel of tube equipment but not at the exclusion of all else. We concede to permit solid state MC head amps, xovers, bass amps & the like in a music system. The tenacity with which tubes cling in spite of advanced solid state technology is a mystery to some — but not to us. MR. AUDIO'S BIMONTHLY — 6 issues 1st class \$15. Overseas \$18 — P.O. Box 3022, Monterey, Ca. 93940.

HOW TO CREATE BEAUTIFULLY Veneered Furniture Quickly, Easily! Illustrated Veneering Manual/Catalog FREE. Exotic Veneers, Inlays, Supplies. Morgan, A11K8, 1123 Bardstown Road, Louisville, Kentucky 40204. 8-9

INSIDERS know that AUDIO FORUM MAGAZINE provides the most extensive coverage of the esoteric audio market ... Do YOU!? Audio Professionals know how AFM helps them to keep in touch with the ever-changing audio market with vital information often exclusive, always first, months before the others. Audiophiles like the first reports on new equipment, ways to improve their systems, and increasing their understanding of some of audio's most complex and controversial topics. You should subscribe today. Send \$18 (1st class) or \$22 U.S. (overseas air) for six bi-monthly issues to AFM, Box 22544 A-5, Portland OR 97222. BAC/MC honored. Full MON-EY BACK GUARANTEE if not satisfied.

INVISIBLE HANGERS FOR ADS, Braun, Visonik/David speakers. Pair \$12.00, \$1.00 postage. Plexiforms, 1016½ Gilbert Court, Iowa City, IA. 52240

JBL AND GAUSS SPEAKER WARRANTY CENTER. Full lines stocked. Instant Recone Service, compression driver DI-APHRAMS FOR IMMEDIATE SHIPMENT. Newcome Sound, 4684 Indianola Avenue, Columbus, Ohio 43214, (614) 268-5605.

KOETSU is here. The legendary handmade moving coil cartridge is now available in the U.S. For the complete story, write: Sumiko, Inc., Box 5046, Berkeley, CA 94705.

# Hartke Systems Transient Attack »»

The Hartke Systems Tweeter Modules Will Add An Open Detailed Sound To Fried, AR, Advent, JR, Polk, Allison, JBL Or Almost Any Other Speaker System. Write For Literature Or Audition These Dynamic Free Edge Aluminum Tweeters With Your Favorites At Our N.Y.—N.J. Dealers.

New York Audio Den Ltd. • Stony Brook The Listening Room • Scarsdale Charos Custom Sound • Southampton New Jersey University Stereo • Ridgewood C.S.A. Audio • Upper Montclair Summit Stereo • Summit

Hartke Systems • 42 Orchard Street, Bloomfield, N.J. 07003 • 201-743-1236

KENWOOD intg. KA-8100 mint \$200 or Best Offer. Aft 8 (212) 858-1140 Doug. 8.9

KOETSU cartridge?? POWERLIGHT head amp & preamp?? MISSION 774 tonearm?? These names will soon become well known in the underground press but, remember, we told you first. Subscribe to MR. AUDIO'S BI-MONTHLY and be a tube believer. We also offer subscriber discounts on select cartridges and tonearms. 6 issues 1st class \$15, Foreign \$20. P.O. Box 3022, Monterey, CA 93940. 8.9

#### KUSTOM ACOUSTICS IN OHIO (513) 523-3467.

LAUGH AND THINK. The Hi-Fi Game: A board game of fun and thought. \$11.95 from Penijon Games, Box 2129, Martinez, CA 94553. Dealer inquiries welcome, too.

#### L.A. --- SOUTHERN CALIFORNIA

LINN ASAK CARTRIDGE: The makers of the finest turntable have brought us the finest cartridge. This moving coil tracks excellently in most fixed pivot tonearms. The cartridge does the same thing as the table, less trash and hash, more music. \$350

SERIES 20 PA1000: This incredible tonearm is the perfect match for the Linn cartridge or any other cartridge regardless of compliance (1 or 2 exceptions). \$150 MUSIC FIDELITY BB1: This battery powered prepreamp is the clearest, tightest, most natural available. Its only

competition is a certain transformer (causes some smearing compared to the BB1) at twice the price. \$225 MICHAELSON & AUSTIN: All three pieces from this company are among the finest values ever offered in audio. The TVP-1 preamp at \$750 is a tube unit with resolution and a 50/50 watt tube amp with high resolution and detail you probably never heard before. The TVA-10 is the big brute, at 75 lbs, this amp has the muscle to fill the room with the largest and yet most detailed sound stage.

WE CARRY: Linn Sondek, Denon, Michaelson & Austin, Series 20, Professional Systems Engineering (PSE), Rogers, Tangent, Koss ESL, Satterberg, Spatial, Theta, Peterson, Hafler, Lentek, Stax, SAEC, Audionics, Decca and Osawa.

#### EXECUTIVE AUDIO BY APPOINTMENT ONLY (213)394-6463 Santa Monica, CA 90403 2210 Wilshire # 207

LOWEST DISCOUNT PRICES ANYWHERE on audio equipment. All major brands discounted. Write for quotes, K&L Sound Services, 75 N. Beacon St., Watertown, Mass. 02172.

"LOWEST PRICES: BOSE, SAE, DBX, TANDBERG, ADS, HK, JBL, AND MORE. DYNAMIC SOUND, Box 168, Starkville, MS 39759. (601) 323-0705. 1 P.M.-9 P.M.'

LOWEST PRICES ON STEREO-ESOTERIC COMPONENTS & Tapes. Over 150 brands. Send #10 SASE for quotes. Audio Unlimited, 401 Reynolds Circle, San Jose, CA 95112 (408) 289-8875 1-6 Monday thru Thursday.

LUXMAN CL 35II Tube Preamps and two 50 watt MB 3045 Tube Power Amps. ALL THREE \$1000.00 OR BEST OFFER. 214-369-2080 8.9

# FOR SALE

#### LOWER LOUDSPEAKER DISTORTION

The best available speaker systems generate more than 2.5% THD with 1W input in the 22Hz-45Hz octave. But now the top three VMPS systems can guarantee three to ten times less distortion - a dramatic breakthrough. The VMPS TOWER II features 0.7% THD 22Hz-20kHz/1W input, has three 12' woofers, 103dB/1W/1m sensitivity, handles 250 W rms producing 125dB undistorted output, costs only \$369 ea KIT, assembled \$549 ea. THE VMPS SUPER TOWER with two 15' woofers, 12" midbass, 180 tweeter array, 0.5% THD/1W, 102dB/1W/1m sensitivity, 128dB output with rated 350W rms input, is only \$499 ea KIT, assem. \$799 ea. The fabulous 7ft tall SUPER TOWER II employes two 15" and three 12" woofers, a 7-tweeter line source, has 0.25% THD and produces 132dB/1m with 500W in, sensitivity 103dB/1W/1m, KIT \$799 ea, assembled \$1299 ea. All models feature highly lin ear response (+1.5dB), 17Hz-22Hz low-frequency cutoff (-3dB), butyl-surround midranges, integral subwoofers, biamp provision w/o ext. xover, true minimum phase response and periphonic dispersion patterns. There are nine VMPS loudspeakers priced from \$72 ea. DEALER & REP INQUIRIES INVITED! Kit prices plus shipping, assem. freight free. ITONE AUDIO, 7301 Rockway, El Cerrito, Cal 94530 (415) 526-7084 8-9

#### METRO-NEW YORK CITY

G.A.S., FR, Dahlquist, B&O, Lux, Linn Sondek, AVID, Janis, Baure & Wilkens, Grace, Tangent, R.H. Labs, Direct Discs, Grado, many others. All issues of Absolute Sound. UNIVERSITY STEREO-Ridgewood, N.J.,

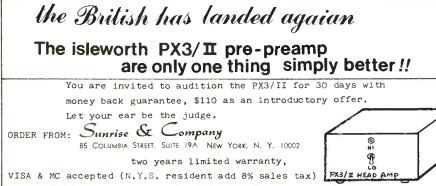
57 E. Ridgewood Ave-(201) 447-5700 20 minutes from G.W. Bridge

12-9

MILWAUKEE! The Audio Emporium: Audio Perfection cables, Audiopulse, Audio Research, B&O, Connoisseur, Dahlquist, Denon, Genesis, Grace, Grado, Grafyx, GAS, Hafler, Linn, Lux, Magnepan, Marcof, M&K, New Acoustic Dimension, Polk Audio, RH Labs, Revox, Rogers, Sonus, Sumo, Technics. We have many direct discs and the Keith Monks record cleaning machine. 6900 W. Brown Deer Rd. Open Tues. thru Sat. 10-6, (414) 354-5082. TF

QUAD ELECTROSTATICS, 1 year old, \$980, (207) 727-5281 before 10 P.M. E.D.T. 8.9





AUDIO • August 1979

# FOR SALE

Metal Film Resistors, RN55, 1%, 75 values from 10 ohms to 1 Meg., 12¢ ea. Send stamped self addressed envelope for tist of values. Gold plated panel mount phono jacks, 90¢ ea. Nylon panel insulators for jacks, 10 for a \$1.00. Gold plated shielded metal phono plugs, \$1.00 ea. All ppd. Component Systems, 5556 Personality Ct., Indpls., IN 46227.

#### MILWAUKEE & WISCONSIN'S ONLY TRUE AUDIOPHILE DEALER

Specialists in components by; G.A.S., Yamaha, KEF, Tandberg, Dahlquist, DCM, Fried, Quatre, Stax, SAE, Connoisseur, Transcriptors, Grace, Nakamichi, Infinity, Dynaco, Crown, Ortofon, Sonus, ADC, Hafler, DBX, Akai, Teac, Revox, MXR, Technics and many many more. Featuring a very unique switching system for instant component comparisons. Also, one of the largest tape recorder displays in the country, with over 130 machines on display, WACK ELECTRONICS, INC. 5722 W. NORTH AVE. MILWAUKEE, WI. 53208. PHONE: 414-442-3441 TF

MINT CONDITION HI END EQUIPMENT. Mark Levinson ML-1, Oak Case, CA-1 A&D Boards 16 sets Lemo's 1250 .---Threshold 400A 1000 .-- Revox B77 w/Pro Nab Adaptors 1100. — Luxman PD121 350. — Grace G714 200. — Grado 1B 150. (317) 259-1701 Monday-Friday, 8-5.

#### AUDIOWORKS

AUDIOWORKS ASSUMES THERE 'S MUCH, MUCH MORE TO SOUND REPRODUCTION THAN IMPRESSIVE, BUT MEANINGLESS SPECS, GEE-WHIZ TECHNOLOGY, AND VIRTU-OSO SALES HYPES. THERE IS THE MUSIC. RAPPAPORT, SYMDEX, SNELL ACOUSTICS, FIDEL-TY-RESEARCH, DENON, SPENDOR CONRAD-JOHNSON, AUDIONICS, BRYSTON VANDER-STEEN, TANGENT, GRACE, CLARKE AMBIENT, Z-MOD CAFTRIDGE, DECCA, PLATTEF, PAD, THETA, MARCOF, NAD, SAEC, MOGAMI CABLE. Authentic high-resolution sound at AUDIOWORKS, Box 4314, Harrisburg, PA 17111. Tel. 717-652-6996.

105

# Western Pennsylvania's Quality Audio Dealer

Mark Levinson	Grace	
Bryston	Janis Woofers	
Dayton-Wright	M&K Woofers	
Watson Labs	Denon	
DCM Speakers	Ariston	
Snell Acoustics	Connoisseur	
Linn- Sondek	Thorens	
Rogers LS3/5A	Fidelity Research	
Van Alstine	Supex	
Symmetry	Formula 4	
Hafler	Decca	
Marcoff	dbx	
Threshold	Cotter	
AIWA	Nikko	
Dahlquist	SAE	
Infinity	Armstrong	
Marantz	Visonik	
Technics-Pro	AEI	
plus m	uch more	
Direct -To-D	Disc Recordings	
SHIPPED PRE	PAID & INSURED	
	N AUDIO	
6019 Br	oad St. Mall	
Pittsburgh, Pa. 15206		
(412)		

# 

# To AUDIO readers ... from AUDIO advertisers

Advertiser

• Look over the below list of advertisers and select those from whom you want more product information.

• Write the numbers on the Reader Inquiry Card and fill in all the information. We will rush your request to each company.

Page

Advertiser Pag	ze
Acusta Craft1	17
Speaker Kits Write Direct to Advertiser	
AD5	40
Hi-Fi Equipment Enter No. 1 on Reader Service Card	~,
AIWA	77
Hi-Fi Equipment Enter No. 2 on Reader Service Card	
Allison Acoustics	92
Hi-Fi Equipment Enter No. 3 on Reader Service Card	
American Audiophile	00
Audio Components Write Direct to Advertiser	
Apt Corporation6,	99
Apt/Holman Preamplifier Enter No. 4 on Reader Service Card	
Audio Advocate	02
Hi Fi Components Write Direct to Advertiser	
Audio Concepts	16
Hi Fi Components Write Direct to Advertiser	
Audiocom	15
Hi Fi Components Write Direct to Advertiser	
Audio Critic	20
Publication Write Direct to Advertiser	
Audio Excellence	99
Hi Fi Components Write Direct to Advertiser	
Audio Horizons1	13
Publication	1.7
Write Direct to Advertiser	
Audio Insight1 Stereo Equipment	18
Write Direct to Advertiser	
Audio Reference Systems	13
Speaker Kits Write Direct to Advertiser	
	0.0
Audio Technica	56
Enter No. 5 on Reader Service Card Vital Link Wire Sets	
Enter No. 6 on Reader Service Card	

106

Barclay Electronics
B&F
Carston Studios
Chestnut Hill Audio
Crown
DeCoursey Engineering
Digital Meter Research
Discwasher
Dual (United Audio)
Eakin Audio
Electro Voice
Empire
E.M.S
Etco

AmericanRadioHistory Com

Advertiser	Page
Fisher RS2000 Receivers Write Direct to Advertiser	79
Fujitsu Ten EP-750 Cassette Stereo <b>Enter No. 11 on Reader Service Card</b>	90
Garland Audio Audio Store Write Direct to Advertiser	116
Golden Gramophone Audio Store Write Direct to Advertiser	117
Goodwin, Inc. Stereo Components Write Direct to Advertiser	99
Hartke Systems Tweeter Modules Write Direct to Advertiser	104
Havens & Hardesty. Audio Components Write Direct to Advertiser	98
Hearingthings Speakers Write Direct to Advertiser	112
Henry's Camera Shop Hi Fi Components Write Direct to Advertiser	117
Hitachi. Hi Fi Equipment Enter No. 12 on Reader Service Card	17
International Hi-Fi Hi-Fi Equipment Enter No. 13 on Reader Service Card	93
JBL L150 Speakers Enter No. 14 on Reader Service Card	13
Jensen Car Audio. R430 Car Stereo Receiver Write Direct to Advertiser	. 70, 71
Jensen Home Audio. System B Speakers Write Direct to Advertiser	. 46, 47
J&R Music World Audio Mail Order Enter No. 15 on Reader Service Card	92

# prinof

# To AUDIO readers ... from AUDIO advertisers

Advertiser

- Look over the below list of advertisers and select those from whom you want more product information.
- Write the numbers on the Reader Inquiry Card and fill in all the information. We will rush your request to each company.

Page

Advertiser	ge
JVC	35
KEF Hi-Fi Equipment Enter No. 17 on Reader Service Card	55
Kenwood Hi-Fi Equipment Write Direct to Advertiser	39
Lake Shore Drive Hotel Chicago Hotel Enter No. 18 on Reader Service Card	68
Larksong	03
L.T. Sound	17
Lux Hi-Fi Equipment Write Direct to Advertiser	41
Marcof. Hi-Fi Equipment Enter No. 19 on Reader Service Card	20
Maxell 120 Cassettes Enter No. 20 on Reader Service Card	27
McIntosh Hi-Fi Equipment Enter No. 21 on Reader Service Card	95
3M Hi-Fi Equipment Enter No. 22 on Reader Service Card	53
MXR Graphic Equalizers Enter No. 23 on Reader Service Card	67
Ohin Acoustics Hi-Fi Equipment Enter No. 24 on Reader Service Card	91
Ovation Audio	<b>)</b> 5
PAIA Gnome Micro Synthesizer Enter No. 25 on Reader Service Card	93
Phase Linear	9

PioneerCover II, 1 HPM Speakers
Enter No. 26 on Reader Service Card
Polk 18
Polk
Enter No. 45 on Reader Service Card
Primo
Enter No. 27 on Reader Service Card
Radio Shack
Write Direct to Advertiser
Reference Monitor International
Speakers Write Direct to Advertiser
RG Dynamics
Dynamic Processor Write Direct to Advertiser
Rhoades
TE-200 Teledapter Enter No. 28 on Reader Service Card
Rotel
Hi-Fi Equipment Enter No. 29 on Reader Service Card
Sansui
Turntables Enter No. 30 on <mark>Reader Service Card</mark>
Sanyo
Enter No. 31 on Reader Service Card
Saxitone
Write Direct to Advertiser
Sennheiser
Write Direct to Advertiser
The Sensible Sound
Write Direct to Advertiser
Series 20
Hi-Fi Equipment Enter No. 32 on Reader Service Card
Sescom
Sescom
Sherwood
Enter No. 34 on Reader Service Card

Advertiser Page	
Shure	
Enter No. 35 on Reader Service Card Hi-Fi Equipment	
Enter No. 36 on Reader Service Card Hi-Fi Equipment Enter No. 37 on Reader Service Card	
Sh45	
SME	
Sonikit	
Sony	
Sound Advice	111
Speakerlab	
Speakerworks	
Stanton	
Sunrise & Company	
Tandberg	
Tape World	
Teac	
TDK	
Technics	
Yamaha	

AUDIO • August 1979

MULTI-TRACK AND SEMI-PROFESSIONAL AUDIO EQUIP-MENT: BEST PRICES! Prompt Delivery! DBX, TEAC/Tascam, Sound Workshop, AKG, Delta-Lab, Phase-Linear, Uni-Sync, Others. Dept. AD, WDI, P.O. Box 340, Cary, NC 27511. 919-467-8122.

NAKAMICHI 1000 \$800, NAKAMICHI 700 \$650, Nakamichi 610 Preamp \$450, Soundcraftsman RP2212 Eq. \$250, Dynaco ST400 Amp \$400, SAE MK 8 Dig. Tuner \$450. All equipment as new. Must sell. Offers accepted. P. Norden, 15-18 Ellis Ave., Fair Lawn, NJ 07410. (201) 794-1566. 8.9

NAKAMICHI 600b. DBX 128. Technics 300MC Cart., SU 300Mc Pre Preamp. ADC XLM II. Tektronix T922 Scope. L. Riley, 16 Lilac Lane, Pease AFB, NH 03801, 603-436-6564 8.9

# WOOFERS • MIDRANGES • TWEETER ZERO PHASE ERROR CROSSOVERS

High power handling 41/2" & 51/4" midrange units with 2.7 lb. magnet structures . One hundred watt 6", 8", 10" & 12" woofers with 4.7 lb. or 7.6 Ib. magnet structures • High quality 1" cloth dome tweeter with 31b. magnet structure . Wide dispersion, low distortion piezoelectric tweeter handling 150 watts r.m.s. . Revolutionary new ZERO PHASE ERROR CROSSOVER built on glass epoxy printed circuit boards for 2, 3 & 4-way systems . Crossovers are matched to system utilizing our drivers or systems utilizing the high quality POLYDAX units mfg. by AUDAX in France • Large inventory of nonpolar capacitors, non-inductive wire wound resistors & aircore coils

SEND \$3.00 for prices & CATALOG of complete engineering data, application notes and simplified proceedures for measuring Theile and Small's parameters — refundable with first order

112

EMS, Inc. • P. O. Box 5301 • Knoxville, TN 37918

# FOR SALE

NEW AMPEX MASTERING TAPE 406 (7") 2.25, 407 (7") 3.25 New Scotch or Ampex LN HO 1200x7 1.50, 1800x7 2.25, 4000x10 5.00 min, 20 pp, all boxed. New type 10" metal Reels Boxed \$4 min. 10 pp. other tapes Avail. Large SASE for Details. MJS, 2514 Seaboard Ave., SJ, CA 95131 408-262-8793

NEW CROWN TAPE RECORDERS Still In stock. New and usd Crown CX 822's fully guaranteed, limited quantities. Clay Barclay (215) 649-2956 or 649-4951

NEUMAN U87, 2-mic power supply, cable, pop screen, in warranty. \$800, 413-232-7077

#### NORTHERN CALIFORNIANS

It is our goal to make the joy of music possible for everyone. At any price we offer solid value, superior performance, and traditional service.

We operate on the theory that you as our customer will achieve the greatest long term satisfaction only through a careful analysis of your audio requirements. We strive to offer sober, highly cost effective solutions to meet your specific needs. Please stop in for a refreshing experience with music. OUR SELECTION INCLUDES:

000	SECTOR MOLODE	J.
Magnepan	Audioics	Dahlquist
Tandberg	Threshold	Chartwell
Onkyo	Audire	B&W
JVC	Hafler	Cizek
AKG	P.S.E.	AVID
Denon	Lux	Stanton
Micro	Grado Sig.	AWA
Connoisseur	Sonus	M&K
Soundcraftsmen	Grace	Rogers

HIGH FIDELITY SHOPPE 1511 North Main Street Walnut Creek, Calif. 94596 (415) 932-2242 "WE BUILD BETTER SYSTEMS FOR YOU"

Northern N.J.'s finest store-Lux, Mod DQ-10, Grace, B&W, G.A.S. Sleeping Beauty, FR, B&O, Linn, Sondek, Janis, Tangent, R.H. Labs, Grado, AVID and more. University Stereo, 57 E. Ridgewood Ave., Ridgewood, N.J. 07450. 20 minutes from the G.W. Bridge. 201-447-5700.

SOTA TANGENT RS2 \$519/pr PPD, DCM Time Window \$680/pr PPD. WOODBURN SOUND STUDIO 400 Highland Court, Iowa City, Iowa 52240. 9.9

AmericanRadioHistory Com

## **Connecticut's Progressive Audio Store**

Over 350 Titles of Direct-Disc Acoustat • Apt Holman • Audionics • Bryston Keith Monks Record Cleaning • 5 Listening Rooms

M-W 10-7, TH-F 10-8, S 10-5 All shipments pre-paid & insured. Master Charge/Visa/American Express

 Cizek 
 Cotter 
 Cybele 
 DAC 
 DCM Time Window • Denon • Grace • Grado • Hafler • JR • Levitation • KMAL • LS-3/5A • M&K • NAD • Pyramid • Quatre • Rappaport • Signet Sounds Concepts
 Supex
 Symdex
 Tangent • Yamaha • Audiophile Accessories. TAKE SAUDIO 105 Whitney Ave., New Haven, CT 06511 (203) 777-1750

IN CENTRAL MASSACHUSETTS... MAGNEPAN\* POLK **APT-HOLMAN** HAFLER G.A.S. KEF DAHLQUIST ADS B&W AMBIENT NAKAMICHI STAX **D-B SYSTEMS** GRACE LUXMAN \*Exclusive N.E. dealer for MAGNEPAN MG-I and MG-IIA Hearinathinas 319 Main St. (Mechanics Hall) • Worcester. Mass. 01608 • (617)757-9658

# FOR SALE

#### NOISE REDUCTION

For tapes, records, & broadcasts --- Playback or record. 8800 DYNAMIC NOISE FILTER by LOGICAL SYSTEMS 3314 H St., Vancouver, WA 98663. 206 694 7905. 9.9

ONLY \$8.95 EACH! DIRECT-TO-TAPE RECORDINGS #DTR 7901, "Lynn Binstock Plays Flute" (w/piano, violin, viola, cello); #DTR 7907, "Annette DiMedio Plays Piano." TAPES ONLY-DUPLICATED AT PLAYING SPEED! No outrageous ticks and pops or direct discs. Specify cassette, cartridge, or reel (4 or 2 track, optional dolby or dbx II). Shipping \$1.00 per order. Add NJ sales tax if applicable. Direct-to-Tape Recording Company, 14 Station Ave., Haddon Heights, NJ 08035

ALL ELECTRO-VOICE MICROPHONES & RAW SPEAKERS over 25% discount from retail. Immediate shipment. Call for quote 24 hrs. 7 days (312) 368-0662. 8.9

#### ANOTHER AUDIOPHILE PUBLICATION?

AUDIO UPDATE is published ON TIME. This bi-monthly includes modifications construction projects, improvement methods, data available nowhere else. It's provocative, informative, and a MUST if you enjoy audio. Annual: \$12.00 USA/Canada, \$14.00 elsewhere. MasterCharge/Visa welcome. AUDIO DIMENSIONS, 8888 Clairmont Mesa Blvd., San Diego, CA 92123. (714) 278-3310. TF

ANTI-SKATING for AR TURNTABLES!! Proven counterweight design of nickels steel & aluminum construction. Install yourself in minutes. \$7.95 postpaid. (Dealer inquiries invited.) AUDIO INNOVATIONAL PRODUCTS, P.O. Box 1607, Portsmouth, N.H. 03801.

POLYDAX (AUDAX) Bextrenes, soft domes etc., Decca Ribbon tweeters Leach Amplifiers. Catalog: TA Box 97A, W. Cornwall CT. 06796. Postage now 40¢, please help with 9.8 stamps.

PROFESSIONAL Noise Reduction at an affordable Price. 8800 DYNAMIC NOISE FILTER by LOGICAL SYSTEMS 3314 H St., Vancouver, WA 98663. 206 694 7905. 9.9

PROPER TONEARM GEOMETRY!! Optimum offset angle, overhang, vertical pivot height and angle. Resonance damping construction. Jewelled pivots. Height adjustable while playing records. Effective mass 2.5 grams. Damped cueing. Anti-skate bias. TA-3A with silicone damping, \$249.00, "Universal" nylon hardware, \$1.00; alignment protractor, \$3.00. Prices include postage and money-back guarantee. JML Company, 39,000 Highway 128, Cloverdale, CA 95425 TF.

PROTECT YOUR LPs. POLY SLEEVES FOR JACKET 10", ROUND BOTTOM INNER SLEEVES 9°, SQUARE BOTTOMS 6', POLY LINED PAPER SLEEVES 15', while jackets 35', POSTAGE \$1.50. HOUSE OF RECORDS, HILLBURN, NEW YORK 10931 TF

PS AUDIO, HAFLER, VAN ALSTINE, SME, THORENS 160 MKIII, VISONIK, XRT, PLATTER PAD and others. AUDIO SALON, 2227 Greenway Ave., Charlotte, NC 28204 (704) 366-6590 Shipped prepaid. By appointment only.

PUT PHILLIPS AND AUDAX IN YOUR CAR and you'll want to spend lunch hours in the company parking lot. For a buck (refundable) we'll show you how. MADISOUND SPEAKER COMPONENTS, 537 Holly Ave., Madison, Wis. 53711, (608) 238-1517 or 256-7337.

AUDIO MODIFICATION MANUAL: 230+ pages of step-bystep procedures for many common components. Data applicable to almost any unit. Tube circuitry emphasized. Applauded by AUDIO, STEREOPUS, HIGH FIDELITY, SOUND ADVICE, et al. Unique information provided nowhere else. \$25 USA, \$27 elsewhere. California tax applicable. M/C, Visa welcome. (714) 278-3310. AUDIO DIMENSIONS, 8888 Clairmont Mesa Blvd., San Diego, CA 92123. TF

#### TURNTABLES



Audiocom HIGH TECHNOLOGY AUDIO 177 Sound Beach Ave . Old Greenwich CT Phone: (203) 637-3621

QUALITY VACUUM TUBE ELECTRONICS from conrad-johnson design. The conrad-johnson stereo preamplifier and the new conrad-johnson power amplifier offer breathtaking impact, clarity, harmonic structure of live music. Highest quality materials and workmanship assure lasting beauty and performance. Preamplifier \$585, power amplifier \$985, at selected dealers. For information, write to: conrad-johnson design, inc., 1474 Pathfinder Lane, McLean, VA 22101. 10.9

RECORDS/TAPES. Major labels, top names at distributor prices. All categories. Complete set of catalogs \$1.00 (refundable) Box 1111, Chatsworth, Calif. 91311.

Records you own can sound like the master tapes that made them! Our perfectly machined disc resonance damper will allow you to hear imaging, depth and detail you never knew existed on your discs. Hearing is believing! Just \$33.00 and \$2.00 shipping. V.P.I. Industries, Box 159, Ozone Park, NY 11417 8.9

**RENOUNCE ROTTEN RECORDINGS!** Read selected British reviews in the bi-monthly EURO-DISC GAZETTE, then order these European discs judged the finest in technical and musical excellence. Selections mainly classical. Send for free sample issue. No obligation. EURO-DISC GAZETTE, PO Box 337 A. Peterborough, NH 03458. TF

ROGERS LS3/5A NEVER USED \$375. (212) 677-3299. 8-9

ROTEL PRODUCTS 30% + DISCOUNTS all items available Call 24 hrs. 7 days (312) 368-0662. 8.9

RTR DAC/1 Subwoofers New \$975.00 pair, ARC D-76 \$775, 4-AKG 224 mikes mint \$700, Levinson JC1/AC \$195 2-JBL Le 10A New \$110. (203-739-0565) 8.9

# SALE!!!!

TWO FOR LESS THAN THE PRICE OF ONE. Now you can buy two fine RCA (Japan) direct to disc records, Beethoven's appassionata and Lew Tabackin quartet's trackin' for only \$11.95 including postage. That's right. Two records for \$11.95! Rated as reference recordings in the Absolute Sound & Stereophile, these records retail for \$30 for both. Hurry, supply limited. Send check or money order to: Specs Corp., 130 Fallen Leaf Drive, Hillsborough, Calif. 94010 CA residents add Sales tax 2.0

#### SEAS PROFESSIONAL SOUND

Speaker kits designed for the amateur and the audiophile. Only SEAS speaker kits use the finest quality imported Scandanavial components. \*Dynamically damped woofers with cast magnesium

frames.

\*Isolated midrange drivers \*Vacuum formed plasticized dome tweeters

\*State of the art crossover networks SEAS speaker kits are easy to build and are available with or without cabinets from \$59. For free literature on SEAS speaker kits, raw drivers and crossover networks write: The Speaker Works P.O. BOX 303 Canaan, NH

03741.

SAVE UP TO 69% ON OVER 100 TOP BRAND AUDIO COM-PONENTS FROM CARSTON STUDIOS. NEW ENGLAND'S AU-DIO SUPERMARKET ONE OF THE OLDEST MAIL ORDER FIRMS (EST 1952) AND CERTAINLY ONE OF THE MOST RELIABLE, ALL ORDERS SHIPPED FROM STOCKED WARE HOUSE, SEND FOR PRICE OUOTE AND PRICE LIST, CARS-TON STUDIOS, OLD BROOKFIELD ROAD, DANBURY, CONN. 06810. TF



# FOR SALE

SCA - radio the FCC doesn't want you to own. Now you can legally tune in hidden talk and music programs on FM subcarriers. Details 25c, FM Atlas, Adolph, MN 55701. 8.9

Sansui TV - 9900 Tuner, Sansui BA/CA 2000 Power Pre-Amp, Pioneer HPM 1500 Speakers, Sansui Au 11000 Amp, E. Teringer, 1212 Laredo Ave., Chatt., TN 37412 (615) 867-7103. Excellent condition. Low prices!

#### SAVE UP TO 40% ON DIRECT DISCS

Select from over 250 different direct discs, PCM, and Japanese Audiophile records. Over 30 labels to choose from. Send \$1 for complete list and prices. (\$2 outside U.S.) Dynamic Discs, P.O. Box 0, Tarzana, CA 91356.

"Sonus 40% off, Grado 60% off, Ort. 40%, ADC, AKG, personal attn. 616-241-2994." 8.9

#### SOUND COMPONENTS INC.

EXCLUSIVE SOUTHEAST DEALER FOR THE INCOMPARABLE

MARK LEVINSON H.O.D.

REFERENCE SYSTEM The H.Q.D. reference playback system consists of the following components

Hartley 24 in sub-woofers 2

- Ouad ESL loudspeakers 4
- Decca ribbon tweeters (modified) 2
- 2 Levinson LNC-2 Crossovers
  - (100 hz & 7 Khz)

Levinson ML-1 (LEMO) preamp 1

- Levinson ML-2 amplifiers 6
- 1pr. Hand-crafted oak or ash trestle
- stands (for Quads & Decca)

THE H.O.D. STYSTEM WITH GOOD SOURCE MATERIAL, WILL REPRODUCE A MUSICAL EVENT BETTER THAN ANY SYSTEM WE KNOW OF. For more information, please write or call:

SOUND COMPONENTS 2710 Ponce de Leon Boulevard Coral Gables, Florida, 33134 305-446-1659

TWX 812-848-7627

# FOR SALE

Seeburg Audiomation, Stereo System, Model HSC 3, w/ remote control. Itl. prov. Style Cab., Mint Cond. Call for details. 203-265-7007. Write: D. Zied, 406 Pilgrims Harbor, Wallingford, CT 06492. 8.9

ACOUSTIC RESEARCH FM RECEIVER, 60 watts/ch., walnut case, recently factory refurbished, Excellent overall Condition. \$325.00. Sansui Model 6060 AM/FM Receiver, 40 watts/ch., \$295.00. (919) 885-9436. 8.9

SEQUERRA MODEL 1 FM TUNER #1565 Mint condition, full factory warranty, must sell, make offer. (319) 382-5918.

## ACTIVE **ELECTRONIC** CROSSOVERS

Plug-in Butterworth (maximally flat) filters in 6 db., 12 db., or 18 db., per octave attenuation, any frequency specified. attenuation, Filters flat beyond 100 KHz.

Complete crossover in attractive metal cabinet with all terminations and regu lated power supply;

## STEREO BI-AMP \$139

Tri-amp, quad-amp, and monaural types available at comparable prices. Other available features: Summer for "single woofer" systems, Subsonic noise elimination filters supplied with or without bass boost, level controls.

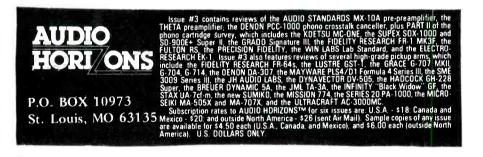
#### FOR OEM'S AND HOME ASSEMBLERS

500 Series dual filters and/or plug-in filters, regulated power supplies. FREE CATALOG & PRICE SHEET Write to:

113

# DeCoursey engineering laboratory 11828 Jefferson Bl. • Culver City, CA 90230

Phone: (213) 397-9668



tf

# AT SOUND COMPONENTS, INC. WE'VE GOT IT All.

Audionics . . . . Bang & Olufsen . . . . Beveridge Cylindrical . . . . Bryston ... DCM. . . Denon . . . Dynavector . . Fidelity Research . . . Fulton . . . Grace . . . Great American Sound. . . Hafler . . H.Q.D. Reference System .Janis ... KEF. .. Kenwood Purist ... Linn Sondek. .. Magnepan .... Mark Levinson . . . Paragon . . . Pyramid Metronome . . . Quad . . . Rega ... Rogers ... Sonex ... Spendor ... Stax ... Verion ... Yamaha ...

Master Charge & Visa accepted

We ship prepaid within U.S.

SOUND COMPONENTS, INC. 2710 Ponce de Leon Blvd., Coral Gables, Fla. 33134 (305) 446-1659

SIEMENS, TELEFUNKEN, GENALEX AND AMPEREX and other top quality audio tubes available at very competitive prices. Contact Jim Wallace at 1203 Success St., Pittsburg, PA 15212 or (412) 322-4706

#### SOUND TECH GEAR!

Used, well-kept 1000A: \$1500, 1100A: \$350, 1700B: \$1500. Will ship to first certified check. Call for list of options: Larry Franks, Omega NW, 835 106th NE, Bellevue, WA 98004. 206-455-2128 8.9

STANLEY AUDIO SYSTEMS PRESENTS TD-500, The mini floor standing monitor speaker sys, with full range response. + 3db, 35-35KHZ! (\$499.00/pair). AUDITION IN WISCON SIN, AT SOUND STAGE, IN ILLINOIS, AUDIO CREATIONS. DEALER INQUIRIES INVITED - Write: P.O. Box 536, Silver Lake, Wis. 53170. 8.9

STELLAMASTER with large reel attachment, power supply, switchable head block. Also Sennheiser mikes. Paoli amps. Call days 201-592-2355, eves. 201-567-5062.

#### STEREO REPRESENTATIVES NEEDED !!!

Sell 100 brands!! Lowest Possible Prices!! Krasco-REP DEPT. ---998 Orange Ave. West Haven, Conn. 06516 TF

SUPEX - ORTOFON - DENON - OTHER MOVING-COIL CAR-TRIDGE OWNERS Send 50° for literature on our Micro-Preamp. Superb Performance at \$129.95. Huntington Electronics, Box 2009-A, Huntington, Conn. 06484.

# **SpeakerGuts**

The absolute latest in advanced speaker techno-logy. Wave Aperature<sup>TM</sup>. Drivers, the Patented

Nestrovic Woofer System, raw speaker components selected for their excellence. Horns, crossovers, subwoofers, woofers, midranges, horn and dome tweeters. Over 30 in all. Build your own speaker system and we'll provide top quality speakers and design information. Send for FREE 48 page color catalog from the largest, most experienced speaker kit manufacturer in the world. DON'T DELAY. Write today!



# FOR SALE

#### STATE OF THE ART IN N. CALIFORNIA

is now on demonstration at The Audible Difference. Hear the superb Threshold NS-10 preamp/400A power amp through Dick Sequerra's stunning Metronome loudspeakers. Audition Peter Snell's superb Snell Acoustics Type A loudspeaker system with Threshold's new medium power CAS-1 amplifier. For the ultimate in high-power amplification, audition the Threshold 8000A mono amplifiers. Hear how good a bi-amp system can be with John Curl's new transient perfect crossover from Symmetry, the ACS-1, plus Paragon's 125 watt solid state bass amp. Experience the beautiful new Paragon 12A preamp, plus Thaedra II from G.A.S.

Hear the ultimate direct drive turntable, the Denon DP 6000, plus the audiophile reference Linn Sondek with Linnmodified Grace 707 tonearm. Examine the precisely machined bearing of the new glass platter, belt drive Planar tables from Rega Research. Hear the ultra-musical Paragon System E preamp, plus the new high performance, moderate cost Thalia/grandson combination from G.A.S. Audition a new generation of compact high performance loudspeakers from Polk and Cizek, plus BBC minimonitors from Spendor and Rogers. For the music listener who demands the best, we offer the Breuer Dynamic Tonearm, plus the EMT cartridge with Verion transformer

For that extra measure of sonic purity so important to the critical audiophile, we recommend and stock Polk Sound Cables; Mogami wire; the anti-resonant Platter Pad, \$24.95; Audio Perfection audio interconnect low capacitance cables. \$15/pr; plus the Stylift at \$19.95 and a wide selection of audiophile quality recordings including Gale Maximum, Fidelity and Denon PCM.

We ship all products prepaid throughout the United States.

THE AUDIBLE DIFFERENCE 435 Tasso, Palo Alto, CA 94301 (415) 328-1081

TF

STAX DA300 class A power amp, \$2000. Bob Duca, P.O. Box 93, Beverly, NJ 08010, (609) 386-7041. 9.9

SYMDEX OMEGA SPEAKER SYSTEM IMPULSE CORRECT FULL RANGE SYSTEM. Now available at AUDIOWORKS, by appointment. Tel. (717) 652-6996, Box 4314, Harrisburg, PA 17111

TANDBERG 10X REEL TAPE DECK CALL (703) 951-0267, EVES.

TAPCO and ELECTRO-VOICE, mixers, equilizers, amps, mics, and raw loudspeakers. Write for low mail order prices, Sonix Co., P.O. Box 58, Indian Head, MD 20640 8.9



TAPE HEAD REFINISHING · Precision method full frequency response. \$15.00 ea. One day service. E. Maher, 5 Evans Place, Orinda, CA 94563.

THE AUDIOGRAM<sup>9</sup>, a pithy independent newsletter now in its third year, provides timely, money saving reports on the latest products and techniques. Our critical integrity and realistic sense of proportion fill the gap between the commercial magazines and the neurotic underground press. Our latest issue of number 12 contains reviews of:

- The best moving magnet cartridge
- The best headamps
- The best turntable mat
- The best tube preamp
- Ultracraft AC300 Mark II

A review of tonearms by Paul Messenger.

\$10/6 issues/1 year. AUDIOGRAM, Box 27406, St. Louis. MO 63141.

#### THE CRITICAL RECORD REVIEW

Issue 2 is ready. We offer sound reviews of SOTA and D-D discs in bimonthly newsletters. \$6 per vol., 6 issues. P.O. Box 8766. Jacksonville, Fl. 32211

FULON JS \$1800. AUDIO RESEARCH D-350 \$1800. D-51 \$375. Bravura preamp \$325. SAEC \$160. Blk. Widow \$100. 305-678-3599 8.9

MIXER made especially for tape duplication. Will produce enhanced high quality second generation tapes. KUHN ELEC-TRONICS, 1801 Mills Ave., Norwood, OH 45212. TF

MARANTZ SLT-12V TURNTABLES -2- Mint Condition. Brian Appleman, 604 Kenwood Ave., Dayton, OH 45406. 9.9

#### The Listening Room Loves

#### POLK AUDIO MONITORS

The golden ear of Marcel Wittman has established the Listening Room as one of the nation's premier audio salons. Not only do we have the finest esoteric audio equipment costing well into the five figures price range, we have the Polk Audio Monitor Series Loudspeakers beginning at just \$99.95 each, and easily worth many times their price in sound value. Come in to listen, write them for full literature, or give us a call. Shipped free anywhere in the U.S.

Listening Room 590 Central Park Avenue Scarsdale, N.Y. 10583 (914) 472-4558

THE LISTENING ROOM INC. 590 Central Park Avenue Scarsdale, N.Y. 10583 (914) 472-4558

9.9

# LEGENDARY.

Mark Levinson. Threshold. Grado. Audionics. Janis. Pyramid. Grace. Spendor. Rogers. DCM. Quad. F.R. Bryston. Snell. Linn-Sondek. B & W. Precedent. Cotter. Symdex. Revox. All these legends at Chestnut Hill Audio, 2302 Lombard Street, Philadelphia, Pa. 19146. (215) KI6-6178.

# ES'I'NU'' HHLL AU



Cordially invites you to audition our fine line of equipment. THRESHOLD -BRYSTON · SPATIAL · PYRAMID METRONOME 2+2 · PLASMATRONIC · SPEAKER · DAYTON WRIGHT ESL - QUAD ESL - SNELL ACOUSTICS - DAHLQUIST KEF 105 - DYNAVECTOR - DENON - YAMAHA - TANDBERG -POLK AUDIO - GRACE - NAKAMICHI - STAX - R.H. LAB - :S3/

5A BBC MINI MONITOR BY CHARTWELL - KEITH MONK SEQUERRA · HAFLER · JANIS · FONTEK HEADPHONES AUDIO PUSLE - LINN SONDEK - OASIS - GREAT AMERICAN SOUND · EMT · HADCOCK · SRATHCLYDE · PSE · OBELISK · MARCOFF - ULTRACRAFT TONE ARM - AUDIO STANDARD -GRADO SIGNATURE III · IMPULSE · FIDELITY RESEARCH · TANGENT - DIRECT TO DISK RECORDS

Visit our private studios. We ship free anywhere in the Continental U.S. We invite Inquiries. TF



114

#### THE MONITOR SERIES FROM POLK AUDIO

AUDIO BREAKTHROUGHS now has on demonstration the remarkable new Polk loudspeakers priced from less than \$200 per pair. Compare them to the finest loudspeakers in the world. All Polk Audio Monitors utilize high definition polymer laminate bass-midrange drivers, wide dispersion soft dome tweeters and fluid coupled sub-bass radiators. They are capable of reproducing a highly defined phase accurate three dimensional sonic image which rivals the thousand dollar super speakers. They sound great with a small receiver, yet reveal the fine subtleties of state of the art electronics. Shipped free in U.S. Send for free brochures on Polk or our other fine lines. AUDIO BREAKTHROUGHS, 1534 Northern Blvd., Manhasset, LI, NY 11030 (516) 627-7333 TE

> THE SOUNDING BOARD, INC. 75 Franklin Ave. Ridgewood, NJ (201) 445 5006

Come to listen at northern N.J.'s brand new audio salon. We carry quality products such as: DAHLQUIST, D.B. SYSTEMS, VAN ALSTINE, I.M.F., OBELISK,

SERIES 20

LINN SONDEK, CIZEK, TANDBERG, MITSUBISHI, QYSONIC. AVID, WINTEK, DUAL, CONNIOSSEUR, GRADO SIGNATURE, GRADO DECCA, STAX, and more.

THOUSANDS OF LIKE NEW LP's and prerecorded tapes. Catalogue-\$2.00. House of Records, Hillburn, New York TF 10931

Threshold NS-10 w/latest phono update, M1 headamp \$925. (919) 276-7134. 8-9

TURN-ON THUMPS AND NOISE? Send 50<sup>s</sup> for literature on our Suppressor. Huntington Electronics, Box 2009-A, Huntington, Conn. 06484.

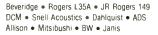
TRADE UP to the MICRO CPU 100 fm tuner It may have been out of the question at \$2000, but the new retail is \$995. Subtract even more for your trade-in and this magnificent tuner can be yours at a surprisingly low price. We offer very generous trade-in allowances on your old tuner or other audio equipment. A rare chance to own the best at a reasonable price (see Audio, Nov. '77). Write us for a quote, or better yet, phone after business hours and we can discuss your trade-in: (617) 874-0706, mon.-fri., 6-8 pm. (ask for Dick)

AUDIO CALIBRATION, box 250, Westminster, MASS TF 01473.

TUBE Affectionados: ALLEGRO SOUND is proud to introduce a new generation electron tube, the Gold Aero/Allegro 12AX7B made in W. Germany, which offers a degree of clarity never before possible in previous designs. Try a set with a industry-first money-back guarantee. Special introductory price, only \$4.95. OEM & resale pricing available upon request. We specialize in hard-to-find audio tubes & tubed electronics. Send us your requirements. ALLEGRO SOUND, home of the fabled SP3A-llegro preamp, 15015 Ventura Blvd., Sherman Oaks, CA 91403. (213) 766-9101

ALLEGRO SOUND is proud to offer the incomparable DRA CO LABS Micro CPU-100 broadcast monitor tuner, with the original pulse-count digital detector & microprocessor circuitry (formerly distributed by Sherwood at \$2000), for only \$995 delibered anywhere in the world! This is the tuner that Audio Mag (11/77) could not distinguish from master tapes on a closed-circuit transmission. Satisfaction guaranteed or your money back (excluding shipping), Trade-ins accepted. Literature free upon request. ALLEGRO SOUND, 15015 Ventura Blvd., Sherman Oaks, CA 91403. (213) 766-9101.

#### SPEAKER SYSTEMS



Audiocom High Technology Audio 177 Sound Beach Ave . Old Greenwich, CT Phone: (203) 637-3621

# FOR SALE

TOP-RATED CARTRIDGES UP TO 70% OFF!! We feature Acutex, ADC, Nagatron, Ortofon, Sonus, Stanton, et. al. Unbelievable prices! Call 212-254-3125 for prices, or write to DIRECT DISCOUNTS LTD., P.O. Box 841, N.Y., NY 10003.

TOURING SOUND SYSTEMS, 2, 4 and 8 Track Studios. Disco Sound, Cerwin Vega BGW, Altec, Shure, AKG, Tapco, Dyna, Revox, EV, Beyer, Cetec, etc. K & L Sound Service, 75 North Beacon At., Watertown, Mass. 02172. (617) 787-4072-Att: Ken Berger. TF

TYMPANI 11A SPEAKER, \$1200. Marantz 500 amp - a classic — \$650. Marantz 510 amp — excellent bass amp \$425. Will consider trades. I'll pay shipping. 614 486 1267, evenings and weekends.

TUBES - GENALEX, TELEFUNKEN, - for audiophiles who demand premium quality European replacements for Aduio Research, Conrad-Johnson, Dyna, LUX, Paragon, Marantz, McIntosh and other tubed preamps, amps and tuners

Just a few popular types include:

		Matched Prs.	Each
GENALEX:	KT88/6550	\$67.00	\$29.50
TELEFUNKEN:	ECC83/12AX7		\$4.95
	ECC82/12AU7		\$4.95
	EL34/6CA7	\$23.95	\$10.95
uotes provide	ed on request	for other than	advertised tubes.

Save 10% and get a complete Retube Kit for any specific unit. Now! HARTLEY 7", 10", 18", 24" drivers and complete systems. Send orders and inquiries to: SOUND SERVICES, Lake Walton Road, Wappingers Falls, NY, 12590. Telephone: 914-226-5414 TF

TONEARMS-CARTRIDGES-TURNTABLES at lowest prices. Most brands available, including MC. Send #10 SASE for quotes. Audio Unlimited, 401 Reynolds Circle, San Jose, CA 95112

U.S. AUDIOPHILES REJOICE! The KOETSU moving coil cartridge is now available. For more information write: Sumiko, Inc., P.O. Box 5046 Berkeley, CA 94705. 12.9

VACUUM TUBES and tube-peculiar parts. We offer a complete inventory of high voltage capacitors, precision resistors and tubes. Kits or separate parts available for building circuitries described in our 220+ page Audio Modification Manual. Write for parts list and literature. AUDIO DIMENSIONS, 8888 Clairemont Mesa Blvd., San Diego, Calif. 92123. TF

FOR SALE: UNOPENED COPIES OF SHEFFIELD S-9, LAB 1 and LAB 2 - make offers (212) 454-3205.

AmericanRadioHistory Com



WATSON LABS. MOD. #10's speakers \$1300 or bes t offer. GAS Sleeping Beauty super Ellip. never used \$125. JH Formula 4 tone arm \$70. 2 pair of Jecklin Float headphones @ w/ energizer \$100 ea. Phone: (716) 692-7313. 8.9

#### WORLD AUDIO WESTCHESTER, INC.

Westchester's finest audio sales and service dealer is proud to announce the addition of:

Fried Loudspeakers to the already fine lines of AR, AKG, ADC, Pro-Accutrac, Quanta, CM Labs, Celestion, Decca, Dir. to Disc, Discwasher, J.V.C., J.V.C. Pro., Kos, Lux, L.S.S., Maxell, Panasonite, Pickering, Qysonic Array, Rotel, Scott, Sennheiser, Soundcraftsman, Sound Source, Stanton, Supex, Thoren, Tandberg, TDK. Shipping is free in continental U.S.

WORLD AUDIO WESTCHESTER, INC. 211 North Avenue New Rochelle, NY 10801 914-576-3230

2.0

MARANTZ 7C, 9, McINTOSH C22, MC275, MC240. J. Fong, 1238 Green St., San Fran., CA 94109. (415) 885-0596. 7.0

McIntosh C-28 Preamplifier, Immaculate condition, 3 yrs. old. \$475. N.Y. Call 607-669-4521. 8.9

ALL SPEAKER KITS ARE FUN TO BUILO, BUT.



SEAS SPEAKER KITS FROM SCANDANAVIA DFFER THE MOST COMPLETE AND BEST ENGINEERED LINE OF LOUDSPEAKER KITS TO DATE. SEAS LOUDSPEAKER KITS ARE THREEWAY BOOKSHELF DESIGNS UTILZING HOL QUALITY COMPONENTS OF THEIR OWN DESIGN AND MANUFACTURE IN COMPUTER. MATCHED ENCLOSURES OF OTIMAL SIZE SEAS SPEAKER KITS ARE AVAILABLE FROM 560. TAOI INFORMATION. SEND &I REFUNDABLE UPON UNCHASE TO.



THE SPEAKER WORKS P. O. BOX 303 CANAAN, N. H. 03741

# Houston and the Gulf Coast

Mark Levinson/Threshold/G.A.S./Apt/Holman/Hafler/Advent/Nakamichi/Dahlquist/ Magneplanar/KEF/Acoustat/KM Systems/DCM Time Window/Cizek/Snell/Denon/ Klipsch/Fidelity Research/Grace/Signet/Cotter/Ivie Analyzers

# AudioConcepts

2200 SW Freeway at Greenbrian Houston, Texas 77098 713/527-0774 Credit Cards Accepted Freight Prepaid in Continental USA



YOUR SONG professionally recorded Vegas artists. Girl plus three. Send lead sheet, \$30. Vegas Demos, Dept. A, Box 1321, Las Vegas, NV 89101.

HAFLER HEADQUARTERS IN CANTON, OHIO - The Listening Room, 1807 Cleveland Ave. NW. (216) 452-6332. TF

WESTERN MICHAGAN High-end Components Discounted! Incredible Cartridge Prices; 616-241-2994. Over 250 labels avail. Personal attn. 8-9

Wisconsin Has: Audionics, Denon, Luxman, Hafler, Polk, Mayware, STAX, Micro-Acoustics, Connoisseur, Nagatronics, Aiwa, Hitachi, Kenwood. Lit. and prices on request: The Sound Seller, 1706 Main St., Marinette, WI 54143 715-735-9002.

200 PAGE 1979 catalog, listing thousands of chemicals, science equipment and labware. Send \$2.00-Merrell Scientific Division, Dept. A.R., 1665 Buffalo Road, Rochester, NY 14624. 8-9

4 CHANNEL TAPE DECK AKAI GX 400D SS - 10<sup>1</sup>/<sub>2</sub><sup>1</sup>. 3 speed remote outboard Dolby, Best offer call day 516-741-5533 after 6 516-374-2711.



# FOR SALE

**RAPPAPORT AMP I** Real Time power amplifier may be now heard with the improved Snell Type A, Symdex Sigma, or Vandersteen speakers at our studio. A marvelous listening experience awaits you. Phone for appointment. **AUDIOWORKS**, Box 4314, Harrisburg, Pa 17111, Tel. (717) 652-6996.

# WANTED TO BUY OR TRADE

ADVENT DOLBY NOISE REDUCTION UNIT NRU 100 in good condition. Call Anne Richmond, 919-286-2222 (day) 919-732-7389 evenings, collect. 8-9

AKG D224E mics. Alan Prichard, (814) 238-6057 nights, 238-2461 days, or Box 407, Lemont, PA 16851. 8-9

McINTOSH OR MARANTZ any kind of tube amps: Pay top dollar (213) 278-3430, 8633 Airdrome St., LA, Calif. 90035.

**OPEN REEL** pre-recorded tapes. Rock, folk, jazz, classical stereo, quad (8 · track quad also). A few of each for sale too. SASE. Ray, 1293 French Ave., Lakewood, Ohio 44107. 11-9

TOP PRICE PAID FOR MARANTZ & MCINTOSH TUBEEQUIPMENT. Sam Aberst, P.O. Box 480436, L.A., Calif.90048 (213) 276-6727.9-9

WANTED FISHER-LINCOLN changer, state condition and price in letter or call 212-377-7282. Edward Schenck 1401 Ocean Ave., Brooklyn, N.Y. 11230.

WANTED: KENWOOD KC6060 (201) 530-0872. 8-9

WANTED: Recording gear of all ages and variety. Microphones, outboard gear, etc. Dan Alexander, 6026 Bernhard, Richmond, CA 94805, (415) 232-7933.

WANTED TO BUY McINTOSH MPI-4 Maximum performaticator - 1820 W. Gunn Rd., Rochester, Mich. 48063. Mike Tobiassen 313-651-3015.

WANTED: Audio Research SP3A's. ALLEGRO SOUND. 15015 Ventura Blvd., Sherman Oaks, CA 91403.

## FOR SALE

SUPERIOR AUDIO COMPONENTS: Audio Pulse; Audio Research SP-6 tube preamp and D-110 amp; Badap 1; Celestion; Cizek; Crown Distinction Series DL-2, SA-2, and EQ-2; Dayton Wright; dbx; Decca; Denon; Dynavector; EMT; Formula 4; Gracé; Hafler kits: KEF: Kenwood Purist: Lux LRS: Magneplanar: Mitsubishi: Mobile Fidelity records: Nakamichi: Plasmatronics: Polk: RTR: Verion: Watson speakers.

233 East Lancaster Avenue, Wynnewood, Pa. 19096. (215) 667-3048 or 649-2965.



# PUBLICATIONS

TERRIFIC SWAP OFFERS NATIONWIDE

Rcvrs., amps, TTs, Audio, Ham Gear, Etc. 5 issues \$2! "Elec tronic Trader," Box 73-A, Folly Beach, SC 29439. T.F.

# TAPE AND TAPE RECORDERS

#### CASSETTES --- SUPER FERRO DYNAMIC

Equal or better than Maxell UDXL, TDK-SA etc. Eight cassettes with FREE Add'n Stac storage module (\$1.95 value): C-45's \$16.00; C-60's \$18.00; C-90's \$22.00 including postge or send \$2.00 for a sample C-60. Save money, Get Great Quality! Use check, moneyorder, Visa or Mastercharge. Moneyback Guaranteel ED HELVEY ASSOCIATES, Box 1507A, Annapolis, MD 21404.

CUSTOMIZED TAPES, Jazz, Big-Band. Over 900 standard tracks. 80 minute cassettes or 8-tracks, \$8.00. Open reel, \$10.00, catalog \$1.00 (refundable). Tapes Unlimited Box 163 Portsmouth RI 02871 T.F.

NAME-BRAND RECORDING TAPE, custom loaded. Available in cassettes, reels, cartridges. Huge savings from manufacturer. Also low everyday prices on Maxell, TDK, Ampex, Scotch, BASF, etc. New catalogue now available. MJS, 2514 Seaboard Ave., San Jose, CA 95131. (408) 262-8793.

SAVE UP TO 70% ON MAXELL CASSETTES! Bulk packaging (No box or Label) saves you money. C-60: \$1.09, C-90: \$1.57, C-120: \$2.65 Satisfaction Guaranteed. Send order with check or M.O. to Starship Audio, P.O. Box 217, Great Falls, Va 22066. 9-9

SCOTCH RECORDING TAPE, lowest prices TAPE CENTER Box 4305B Washington, D.C. 20012. USA, APO, FPO 5-9

TDK, MAXELL, MEMOREX, BASF, cassettes, reels 8-tracks. Lowest prices. New, Guaranteed. FREE CATALOG. S & S Audio, P.O. Box 94485, Schaumburg, IL 60194

## TAPE RECORDINGS

BIG BANDS radio broadcasts on reel/cassettes \$1 refundable for catalog. P.O. Box 5101, Riverside, CA 92507. 9-9

ON OPEN REEL from master tapes. Argo, Telefunken, Vanguard, Unicorn, MHS. Catalogue \$1.00. Barclay-Crocker, Room 1470-A, 11 Broadway, NYC, 10004. TF

OPEN REEL TAPES. 7% ips. Dolbyized releases from RCA, London, DG, Warner and others. Airline tapes, quad. Catalog and updates, \$1. THE REEL SOCIETY, P.O. Box 55099.A, Valencia, CA 91355. 9-9

UNIQUE RECORD KEEPING FOR YOUR HOME RECORD-INGS. SEND SASE FOR FREE SAMPLES. AUDIOCO, DEPT. AUG, 11 CHURCH ST., BOSTON. MASS. 02116.

SAVE up to 60% BY MAIL on: SCOTCH, TDK, BASF, MAXELL, MEMOREX, CAPITOL MUSIC TAPE, CERTRON (over 180 different reel & cassette tapes to choose from); top brand recorders; America's largest collection of taping accessories, too. Same day service. FREE catalog.



TOK SA-C90	3 05	AMPEX. GRANDMASTER 1.90	2.0
TDK AD-C90	2 45	AMPEX GRANDMASTER 11-90	31
TDK D-C90	1 59	Scotch 212-7R-1800	3 !
TDK SA-C60	2 15	Soundguard Record Pres Kit	4 5
BASE PROIC 90	2 79	TDK L-1800	5.
BASE PRO II or IIIC-90	2 89	TDK LB-1800	6 :
BASE Studio For IIC-90	2 59	AMPEX Grandmaster 1800 ft Reel	5 9
SCOTCH Master II or IIIC-90	3 15	SCOTCH 207-78-1800	5.1
SCOTCH Master IC-90	2 69	BASE Studio 1800 // Reel	6
All tapes can be assorted. No mi catalog of over 250 products, inclu guaranteed. Free gift with every t	iding lowest	r Shipping 3.00 per order. Or write is prices on all Maxell products. All tapes 83-8621; M-Th 9-4.	or fr 100

# RECORDS

DIRECT TO DISC AND DIGITAL RECORDINGS: All labels at low prices. Telearc, Discwasher, Audio-Technica, Sheffield, Denon PCM, Crystal Clear, Mobile Fidelity Labs. ..WE HAVE THEM ALL!! (and more!!) Send for FREE price list and Newsletter or \$2.00 for descriptive cataloge DISConnection, P.O. Box 10705 Tampa FL 33679.

FREE AUCTION LIST 100'S RARE SOUNDTRACKS shows and personalities. RECORDED TREASURES, P.O. Box 5872H, Buena Park, CA 90622. 8-9

Free Catalog LP's \$2.50 to \$4.00 factory sealed. Modern Design, 1731 N.E. 51st St., Pompano, FL 33064.

FREE SOUNDTRACKS & CASTS CATALOG! Personalities! ST/OC Valuebook: \$4. RTSA 711 W. 17th G-1 Costa Mesa, CA 92627. TF

MILWAUKEE! The Audio Emporium: we have over 100 direct discs and other high quality LPs, most labels and constantly new releases. We also have the Keith Monks record cleaning machine. 6900 W. Brown Deer Rd. Open Tues. thru Sat. 10-6, (414) 354-5082. TF

RARE OUT-OF-PRINT LP's. Factory Sealed — 99c to \$3.99 ea. Over 25,000 in stock. List — \$1.00 Record Warehouse, Box 4617, Dept, AO, Rochester, New York 14613.

"RECORD JACKETS. Replace old, torn, LP jackets with clean, glossy, pure white or black jackets. Plastic lined inner sleeves, 78 sleeves, opera boxes. Free catalog. CABCO A6, Box 8212, Columbus, Ohio 43201." TF

RECORDSAVERS, POLY-LINED INNER SLEEVES TEN CENTS EACH, POSTPAID, MINIMUM 100. DEO, INC., BOX 452D, GLENVIEW, IL 60025. 6-0

#### RECORDS, RECORDS, RECORDS

Old, New & Direct Disc too! Send \$1. for Complete Info, S.E.O.J., 519 Wheat, Johnstown, PA 15902. 4-9

SOUSA RECORDS. Free catalog upon request. Stanford. Box 36163, Grosse Pointe, Mich. 48236. 1-0

#### SUPER-FI RECORDS!

All types, labels; quick, personalized service; huge catalog only \$1.00 Try us! Cosmic Chords PO Box 4873 Boulder Colo 80306

WHILE YOU WERE LOOKING for out-of-print records, you should've been looking for us. DISContinued, 444 S. Victory Blvd., Burbank, Ca. 91502 TF

## HELP WANTED

AUSTRALIA—NEW ZEALAND WANT YOU!! 50,000 Jobs! Big Pay! Reports \$2.00. AUSTCO, Box 2069-K, La Puente, CA 91746 1-0

RADIO-TV Jobs. . . Stations hiring nationwide! Free details: "Job Leads," 1680-PH Vine Hollywood, CA 90028



# **SPEAKERS**

ALL ELECTRO-VOICE INTERFACE & SENTRY speaker systems. Over 30% dicount from retail. Immediate shipment. Call 24 hrs., 7 days (312) 368-0662. 8-9

HAND PAINTED BACKGROUNDS FOR PROFESSIONAL RESULTS. 25 color pictures plus 1979, 50 page Catalog freelance supplies, school drapes, mounts albums, poly bags. Send \$1.00, Pierce Company, 9801-A Nicollet, Minneapolis, MN 55420. 8-9

"THE HESTERMAN SUB-WOOFERS. \$189.00 AND UP. The word is getting around . . . Details 50¢. J & S Acoustics, Box 35424-A, Phoenix, AZ 85069."

VENEER SPEAKER CABINETS Hardwood Walnut Speaker Cabinets with grill. Routed or unrouted, front baffles, or complete SPEAKER KITS. Send self-addressed stamped envelope for complete brochure. KUSTOMIZED SPEAKER SYS-TEMS, 260-A GLENN CIRCLE, POWELL, TN 37849.

# **PLANS & KITS**

AR TURNTABLE IMPROVEMENT KIT. \$2.50 postpaid. AU-DIO PLEASURE, P.O. Box 498, Croton-on-Hudson, NY 10520. 9.9

SAVE MONEY - building your own 19" rack-mounting equipment. Rack cases available for 10 or 12 band stereo equilizers, LED VU meters, preamps, patchbays, etc. (schematic included). Send \$1 for details and prices. Home Grown Music, P.O. Box 1084, Decatur, AL 35602. 10-9

TAPE-SLIDE SYNCHRONIZER, multiprojector lap-dissolve plans, \$5.50. With mixer, compressor, preamp schematics, \$8.50. The Millers, 1896 Maywood, S. Euclid, OH 44121. TF

TOP QUALITY SPEAKERS, NO SECONDS. Free plans with each woofer purchase. Super selection including full line of car speakers and equipment. Send 50¢ to: Speaker Warehouse 809 N. State Rd. 7 Hollywood, FL 33021.

FOR SALE

icanRadioHistory C

# **RADIO PROGRAMS**

CATALOGS. Broadcasts, soundtracks. Personalities of Thirties, Forties. Box 225, New York, N.Y. 10028.

GOLDEN AGE RADIO. Your best source for radio, tapes — reels or cassettes. Box 25215-DA, Portland, OR 97225. 7-9

RADIO RERUN CASSETTES, 50 shows. FREE Brochure. ASTRO-VIEW, AS box 923, Valley Forge, PA 19481.

RENT RADIO SHOWS: Make your own copies or just listen. Great way to build your collection reasonably. Catalog \$1 refundable. OTR Rental, Box 1146, Livermore. Ca. 94550 TF

YESTERDAYS RADIO ON TAPE. Reels-Cassettes. Quality Sound. Reliable Service. Giant catalog \$1.00 refundable with first order. ADVENTURES, Box 4822-A, Inglewood, California 90302. TF

1930-1962 RADIO PROGRAMS. Beats television!! Tapes. \$1.00 hour! Established esteemed dealer, informative 200 page catalog \$1.25. Cassette samples \$2.00. AM Treasures. Box 192AU, Babylon, N.Y. 11702 TF

# FOR SALE

	ophone <sub>®</sub>	Platter Pad Polk Audio Quatre Rega Revox
Audio Res'ch	Grace	Rogers
Advent	Grado Sig.	Setton
ADS	Hafler	Shure/SME
Denon	Hiroka Mat	Signet
Dynavector	Kenwood	Sonus
Electro Res'ch	LinnSondek	Stax
E.M.T.	Magneplanar	Technics
FMI (Fulton)	Mitch Cotter	Ultracraft
G.A.S.	Nakamichi	Wintec

117

2858 W. Market St., Akron, Dhio 44313 Phone (216) 864-4411



# SERVICES

B&W FILM PROCESSING. Newly expanded services. For prices and mailers write: B&W Services, 166 Alphonse St., Roc NY 14621. 8.9

CB RADIO OPERATORS-Send your name, handle and license number. We will inscribe this information attesting to your status as a CB operator on a handsome scroll, suitable for framing. Send information printed or typed together with check or money order for \$2.95 to: Larry Bergman, P.O. Box 9.9 281 Cedarburst, NY 11516.

CUSTOM RECORDING SERVICE, Tapes, discs, and cassettes. Stereo and mono. Live and copies. Editing. Masters and pressings. High quality at reasonable rates. Joseph Giovanelli, Audio Tech Laboratories, 2819 Newkirk Ave., Brooklyn, N.Y. IN9-7134 TF

DICTATION VIA PHONE: MS, letters, etc. 24 hrs. a day. Rapid transcripts. 215-698-1377.

JBL SPEAKER WARRANTY STATION- RCI, 8550 2nd Avenue, Silver Spring, Md. 20910. Mail orders Welcome.

NASHVILLE RECORD PRODUCTIONS WILL PRESS HIGH QUALITY PURE VINYL RECORDS FROM YOUR TAPES. SEND FOR SAMPLE RECORD AND PRICE LIST. ALSO FINEST DISC MASTERING, 469 CHESTNUT ST., NASHVILLE TENNESSEE 37203

START A RECORDING STUDIO IN YOUR OWN HOME! It doesn't take big bucks or an engineering degree to make money in the recording business. Booklet tells how; the gear, the techniques AND where to find your customers. Share my success; send \$3.50 to IMAGE, 7 Crescent PI., Suite 2014, Toronto, M4C 5L7, Cda. 8.9

STARTLING REVELATIONS! Your true character and future explicitly revealed. Send \$5.00 with signature sample and birthdate to: SCIENTEL, BOX 720, Adelaide St., Toronto, Canada M5C 2J8.

# FOR SALE

State of the art components for the

audio perfectionist and serious listener.

Audio Research • Acoustat • Denon • B & W • Armstrong • Chartwell • Lux

Tangent • Polk • GAS • Conrad Johnson • Audire • Ariston • Connoisseur

ADC • Grace • Supex • Grado • Goldring • DB Systems • Quatre • Stax

Theta • Plasmatronics • Transcriptors • Dynavector • Vandersteen

6286 N. Federal Hwy., Ft. Lauderdale, Fl 33308 • 305/491-7677

Now in Fort Lauderdale ...

# **INSTRUCTION & EDUCATION**

CERTIFIED AUDIO CONSULTANTS home study Hi Fi course available. Send \$5.00 for information. Includes AUDIO TECH-NICAL YEARBOOK with 29 sample lessons and applications for membership in Society of Audio Consultants. Write SAC, P.O. Box 552 Department A, Beverly Hills, Calif. 90213.

LEARN AUCTIONEERING in Fla. Brochure: Jim Graham School of Auctioneering, 204 US 1, N. Palm Beach, FL 33408.

# HIGH FIDELITY

Connect Your Television to your stereo system in minutes! Details, 15¢ stamp, JMC, 491-A, S. Wyckles, Decatur, IL 62522. 8.9

HI-FIndex shows where to instantly find any test report in 6 major publications from 1974 to 1978. It is an important reference work. Send \$4.00 check or MO to: HI-Findex, box 8.9 1175. Great Neck, NY 11023.

UNZOO OBFUSCATION OF SALON AUDIO. STATE-OF-THE-ART: PHASELIN-EAR II, ANALOG, TECHNICS, PRO, NAKAMICHI, KENWOOD PURIST, PSE, NIKKO, PRO DENON, RTR, MARK LEVINSON, VAN ALSTINE, DYNA, TANDBERG, KIRKSAETER, LECSON, OTHERS: ADS, BOSE, B & O, MCIN-TOSH, KLIPSCH, AUDIO PULSE, BRYSTON, THRESHOLD, DAHLOUIST, KEF, SAE, YAMAHA, LUX, AND OVER 141 MORE. INCREDIBLE DISCOUNTS, PROFESSIONAL ENGI-NEER AVAILABLE TO GIVE FREE, NO B.S. ADVICE AND INFORMATION. SEND \$5.00 FOR NEW 36 PAGE CATALOG CONTAINING 2,500 HIGH-END AUDIO ITEMS; EVALUATED:G.E.A./E., Drawer 33 (DEPT: A.), Blackhawk, COLORADO, 80452, OR CALL: (303) 582-5200, 1:00 p.m. until 9:00 p.m. (MST) GOLDEN EAR AUDIO/ELECTRONICS ACCEPTS: MC, VISA, BANK, CHECKS, TRADE INS AND HOME TRIALS.

# FOR SALE

# MISCELLANEOUS

ELECTRONIC BARGAINS, CLOSEOUT, SURPLUS! Parts. equipment, stereo, industrial, educational. Amazing values! Fascinating items unavailable in stores or catalogs anywhere! Unusual FREE catalog. ETCO-008, Box 762, Plattsburgh, N.Y. 12901

J-E-E-P-S . . . !! \$59.30! ! . . . CARS . . . ! ! \$33.50 ! ! . . . ! ! 450,000 ITEMS! ! . . ! ! GOVERNMENT SURPLUS! ! MOST COMPREHENSIVE DIRECTORY AVAILABLE tells how. . ! ! YOUR AREA! ! . . . ! ! \$2.00! ! . . . ! ! where to buy! ! . . MONEYBACK GUARANTEE! ! . . . "Government Information Services," Department SA-4, Box 99249, San Francisco, California 94109.

PERSONAL LOANS. \$4000 up. No collateral. Fiesta-Aud, Springfield IL 62708

TAX REVOLT INFLATION SURVIVAL Information. Free sample: Survival Publications, 500 Esplanade Dr., # 1520A, Oxnard, CA 93030.

#### YELLOW PAGES OF AUDIO----\$3.95

Sourcebook to 1,100 periodicals, 250 books, 7,500 products! Future Publications, 137 Valley Park S. Bethlehem, PA 18018 1.9

16mm Films, Videotapes. SAVINGS on reels, equipment. Big list. Urbanski, 8142 Kenneth, Chicago, IL 60652. 10.9

# BUSINESS **OPPORTUNITIES**

Beat the Races! "Lifetime Income From Racing-flats, trots." Elias, Box 47AA, Brooklyn, New York 11219

CABLE FM BROADCAST STATION. Unique no investment/ experience business makes money! Others work for you! Free Details "CAFM," Box 130-N4, Paradise, CA 95969

CAMPUS REPS - High Performance Loudspeakers, Box 18009, Seattle, WN 98118 TF

FREE REPORT: "FLEA MARKET PROFITS." O'Donnell's 9-AMF Sewanois Ave., Lincoln Park, NJ 07035.

PIANO TUNING LEARNED QUICKLY AT HOME! Free information, Empire School, Box 450327, Miami 33145.

Want money? Hate hard work? Lazy way to big money. Cleaver plan \$2.00 (Refundable) Noble, Box 10033, Houston, TX. 77206.

\$1200.00 MONTHLY Correcting Pupil's Lessons!!! Start Immediately. Free Report. Send self-addressed stamped envelope. Home, Box 9201-SLT, San Diego, CA 92109.

\$500/THOUSAND Stuffing envelopes. Send stamped addressed envelope. Messerer Enterprise, Rt. 2A, Hawkeye, lowa 52147. 1-0

# FOR SALE



Complete selection of direct to disc recordings



403 DARWIN, SNYDER, NY 14226 **REQUIRED READING BEFORE** MAKING ANY PURCHASE

New findings based on channel phase differences have been added to our cartridge reviews which include: NAGATRON 360 CEX. SUPEX SD-901 (high caritidge reviews which include. NAGATRON 360 CEA. SUPEX 3D/901 (high output). ACUTEX M320/III. SHURE V-15 IVG (spherical) and Type III. AOC ZLM. SIGNET TK7E. SONUS BLUE. PICKERING XSV-3000, STANTON 881S. Preamps include APT / HOLMAN. SERIES 20 C-21. JSH LABS MODEL T. SPECTRO ACOUSTICS 217. MARCOF PPA-1. EPOCH IOU-4000, AOI modified PARAGON E1. We look at following turntables & tonearms: B&O 4004 & 3400. SME III. OENON DP-790. MITCHELL FOCUS ONE. SOUNDAIOS TONEARM M00. Loudspeakers cover the held with the (NEW) OCM TIME WIN00WS, ROGERS COMPACT MONITORS, LIVE PERFORMANCE MODEL ONE, GRAPHYX SP6. BASSMINT 10/24. MONITOR AUDIO MA4. EPICURE 14, RTR 8000 and the FRIED H/2 & T. Also, the HAN-0-MAG, GRT Products, QUIETONE, STATI-BRUSH and SPECTRA MAT. We review over 30 recommended records (half on budget labels), tell which speakers break the laws of physics and acoustics. look at loudspeakers and "real world" power rating, phono capacitance loading and wet record play considerations-plus much more-PLEASE JOIN US \$12 (4 issues). \$14 1st class mail & Canada. \$17 Foreign air mail-VERY \$ENSIBLE.

AUDIO INSIGHT The Promenade at Bay Colony



AUDIO • August 1979

118

# TEAC

# WE'VE GOT THE GUTS.

Look inside any tape recorder and you'll find the parts that really matter. The parts that define the ultimate quality of your sound. The transport mechanism.

Transports must work in a world of micro-tolerances. A millionth of an inch error can ruin your audio quality. Because when the transport errs, no amount of electronic wizardry can replace the lost fidelity.

Consider the TEAC transport. Capstans formed on computercontrolled lathes and perfected on industrial micro-grinders. Massive flywheels, inertially balanced. Solenoids typically twice the size and power of those used in other decks. Belts that are tested for dimensional stability under the most severe temperature, humidity and atmospheric conditions.

The results of this specialized design and manufacturing technology are unusually high levels of accuracy, stability and durability. Proven qualities that make a TEAC sound better initially and maintain its sonic integrity after years of use.

Often, to reach these performance criteria, we've found current state-of-the-art concepts lacking. So through the years, we've introduced new technologies.

Like the first cassette deck with integral Dolby\* noise reduction in 1971. And the first cassette transport to break the 0.1% wow & flutter barrier in 1973. Designs that helped make the cassette deck a respectable high fidelity component.

Today, we're producing cassette components with instrumentation drive systems. Mechanisms taken right out of our own data recorders. These transports are built to withstand continuous read/write use in computer installations. Where megadollars are at stake. And reliability is everything.

Soon you'll see the first popularly priced cassette decks with integral dbx\*\* noise elimination. Originally designed for open reel recorders in professional recording studios, the dbx system gives you sound so quiet, so noise-free, it's scary.

Twenty-five years of specialization has taught us that design balance is critical for quality

sound reproduction. So you'll find that balance in every TEAC. The proof is in the results. That's why more professional recordists rely on TEAC machines than any other make in the world. So next time you're distracted by an Astro-this, Fluoro-that or Spectro-something else, remember: a tape recorder is a machine.

How well it works depends on how well it's made. Look into a TEAC, and you'll find that we've got the guts.

To show you what's inside. To let you evaluate our performance. To make you the final judge.

To us, it's a matter of craftsmanship. To you, a matter of decision. Because when you peel away the bells and whistles, you find the real measure of every tape recorder. Especially ours.

For more information, see your TEAC Audio dealer. Or write us at

Dept. AO-8.

\*Dolby is a registered trademark of Dolby Laboratories. \*\*dbx is a registered trademark of dbx, inc.

TEAC.

©1979 TEAC Corporation of America, 7733 Telegraph Road, Montebello, CA 90640. In Canada, TEAC is distributed by White Electronic Development Corporation (1966) Ltd.

You're looking at three small sonic worders that prove components no longer have to be big and bully to sound big and beautiful. The Micro Series by Technics.

Take our power amp, the SE-CO1. It has a high-speed switching power supply with filter capacitors that techarge 40,000 times a second instead of the usual 122. That's just one reason for the SE-CO1's low distortion and clean, tight bass response. Direct coupling is another. With it, bass response goes all the way down to EC (0 Hz.

With an amplifier like this, you want power meters that measure up to it. 24 LED's provide true peak-power indication with extremely fast attack time.

Another big surprise is the SU-CO1 preamp. t's one preamp but it works like two. Because it has a built-in preamp for moving coil cartridges. It also has gold-plated connections to maximize signal transfer.

To add the finishing touch, there's the ST-CC1 numer. It gives you great FM specs and great FM sound.

And that's a big achievement considering its small size. t's also a breeze to tune. Instead of convent on al


separate tuning meters, the center-of-channel ind cator is on the tuning dial, where it's easy to see. Two \_ED arrows point you in the right direction for fine tuning.

Experience the Micro Series. Once you do, you'll agree: The big thing about them is definitely not their small size.

# **Technics** micro series

SE-CO1			5J-C01			ST-CO1			
Continuous power per channel into 8 ohms 20 Hz – 20 kHz	Total Harmonic Distortion	Sigralito Neis≞ Ratic	Jotal Harmonic Distortion	Phono Signal to Noise Ratio	Frequency Response	FM Sensitivity 50 dB (stereo)		Stereo Separation (1 kHz/ 10 kHz)	Total Harmonic Distortion (stereo)
40 watts	0.03%	11C d3		90 dB (MM, 2.5 mV) 78 dB (MC, 250 μ V)		38.3 dBf	75 dB	45/35 dB	0.15%

# With performance this big, the last thing you expect is components this small. The Micro Series by Technics.



icanRadioHistory Cor