# **ALGEARPreview**

THE PROJECT

SOUND MAGAZINE

**RECORDING &** 

Hafler Monitor Steinberg ReBirth Mackie Amp Sabine FBX-2020 JBL Monitors Lawson Mic Shure Anti-Feedback EQ Drawmer Gate Soundscape AC-1 Avalon Pre

The

New & Reviewed:

**Roland VS-840** 

Robert Margouleff (left) & Brant Biles reveal their 5.1 mixing secrets

OCTOBER • 1997



VISIT US ONLINE WWW.EQMAG.COM

# Revolution

Robert Margouleff, Brant Biles, Elliot Scheiner, Tom Jung, Ed Cherney, David Tickle, Bobby Owsinski

# World Class Reverb Within Your Reach

Sure, you can reach for your rack to get great multieffects. But for the most dense, natural-sounding reverb and ambient processing, you don't have to leave the sweet spot ever again. The Alesis **Wedge**<sup>\*\*</sup> provides a fast 24-bit DSP engine, four real-time sliders for quick, easy editing, balanced inputs and outputs and the convenient Impulse Audition<sup>\*\*</sup> button. More importantly, it offers the most realistic hall, room and plate reverbs you can imagine. All in an affordable package that stays right where you need it most.

Ready to reach for the ultimate reverb? It's at your Alesis Dealer today.

For more information about the Wedge, see your Authorized Alesis Dealer or call 800-5-ALESIS. Wedge and Impulse Audition are trademarks of Alesis Corporation. Alesis Corporation

3630 Holdrege Avenue Los Angeles CA 90016 800-5-ALESIS alecorp@alesis1.usa.com www.alesis.com

# We Want To Make Something Perfectly Clear.

You've recorded the best performances yet. Captured on the finest digital recorder. Collected with the ultimate microphones. You're almost done. The only thing left is the mix. You need a great mix, because without it your project is lost in a fog. Stay crystal clear with the **20/20bas Direct Field Monitors** from Event.

**Clarity.** True, it does take the right ingredients for a monitor to reproduce with clarity. Each **20/20bas** cabinet has the right ingredients, put together by pros with years of studio monitor design experience....Bi-amped with 2 hi-powered amps, an extra-large, front-mounted bass port, an active 4th order crossover, calibrated trim controls, circuit breaker, 8" woofer, natural silk dome tweeter...we could go on.

But these are just features. The sound these monitors deliver is the important thing. A sound truly pleasing and amazingly accurate.

"The sweet high end and the massive tight bottom made me think I was listening to a much larger cabinet."—FRANCIS BUCKLEY, EQ MAGAZINE

"I heard details in imaging and ambience that I had never noticed before. ...the 20/20bas is exceptional."—ROB SHROCK, ELECTRONIC MUSICIAN MAGAZINE

20020

"The Event 20/20s turned out to be damned fine monitors."—PAUL WHITE, SOUND ON SOUND "If the 20/20 monitors are any indication of what we can expect from Event Electronics, this is a company worth keeping a close eye on."—LOREN ALLDRIN, PRO AUDIO REVIEW

### The 20/20bas Monitors from Event... Make your next mix perfectly clear.



100

Post Office Box 4189 Santa Barbara, CA 93140-4189 Voice: 805-566-7777 Fax: 805-566-7771 www.event1.com info@event1.com

CIRCLE 35 ON FREE INFO CARD

# The only 24x4 mixer with Built with advanced technology & premium components,

fter you've gone store-to-store, checking out mixer after mixer, they can start to appear pretty much alike.

But if you could "look under the hood," you'd discover that all 4-bus mixers aren't created equal in many critical areas. These important differences can affect sound quality, noise floor, mix head room and durability.

Greg Mackie initially intended the SR24+4 to be a very competitively priced live sound mixer.

But having been a Musician On A Strict Budget himself, he knew that few bands have the bucks for a separate studio mixer. So instead of cutting corners, he made the SR24•4 a "downsized" Mackie 8•Bus with much of its circuitry and many of the same cool features.

The result is a compact console with premium mic preamps, naturalsounding equalization, ultra-low noise floor and EIGHT tape outputs. Just the thing for recording demos — or whole albums — on a limited budget.

Call toll-free for a comprehensive tabloid brochure or log onto our Web site for the full story of the SR24•4 and its big brother, the SR32•4. They look good outside. But more imporant, they SOUND good inside.

Flexible, creativityenhancing equalization. Mono mic/line channel's swept midrange has a superwide 100Hz-8kHz sweep range ( and a broad, natural-sounding 1.5-octave wide curve (shown in green below). Low shelving EQ is fixed at 80HZ ( shown in blue); high

12kHz (yellow)-Plus you get a sharp, 18d8 per octave low-cut filter that lets you use the Low shelving EQ to enhance vocals, floor toms, etc. without boosting unwanted mic thumps and stage rumble. VERY useful.

EQ is at

Inplace stereo solo on channel strips & sub buses. Master section has solo level control & AFL/PFL global mode switch.

**60mm logarithmictaper faders.** Many conventional faders "give up" about <sup>3</sup>/4 of the way down. Fades sound sorta like this:

### LA LA LA LA LA LA .....

The log-taper faders on the SR24•4 and SR32•4 have extra screened resistance elements that provide a linearsounding fade, throughout the full travel of the control. Something like this:

Your LA LAs may vary.

Six aux sends per channel. Auxes 1 & 2 are pre-fader (for live sound monitors). Auxes 5 & 6 are post-fader (for studio effects). Auxes 3 & 4 are switchable to either pre or post so you can always have four of the kind you want most.

Trim control has a 10dB "virtual pad" that tames ultrahot line inputs; 60dB total gain range lets you boost timid vocalists and low level line inputs.

Special pan controls maintain the same apparent loudness even when you pan a channel hard right or h rd left – a must for accurate studio mixes.

Super-twitchy Signal – Present LEDs on every channel are so responsive that you can differentiate between vocals, rusty chainsaw samples, percussion, etc. All channels also have an overload LED. Solo LED on every channel.

Ultra-high "AIR" EQ on submix buses centered at 16kHz. As one magazine review put it, "The AIR controls turned out to be effective in adding top end clarity... it's almost an 'exciter' kind of effect, except without the harshness."



©1997 Mackie Designs, All Rights Reserved. All specifications and prices are subject to change without notice.

Also available in a family-size 32-channel model!

# enough guts to strip in public. the SR24•4 is equally at home in the recording studio or on the road.

Solid, cold-rolled steel chassis. Not aluminum or plastic. Monocoque design resists flexing and bending.

Gold-plated internal interconnects remain corrosion free for perfect electrical contact, even if used repeatedly in industrial sections of New Jersey.

Sealed rotary controls keep out dust, smoke and other airborne schmutz.

Large, high-current internal power supply lets us use VLZ® (Very Low Impedance) circuitry at critical points in the SR24+4 and

SR32-4. VLZ® significantly reduces thermal noise and crosstalk by using extremely low resistor values in certain circuits. This innovative technique is normally only used in mega-expensive consoles, because it requires VERY high operating current. Which requires a robust, high-current power supply. Which is why we spent the extra money to build one into SR Series mixers. Live or in the studio,

you'll hear the difference.

> Advanced

surface mount tech-

nology increases

reliability and lets

us stuff more stuff

into less space.

Extra-thick

double-sided/thru-

hole-plated fiberglass

circuit boards. This big

mouthful of adjectives really

DOES make a big difference...

sound quality. The expensive

maximizes electrical conduc-

in terms of reliability AND

thru-hole plating process

tivity and eliminates the

possibility of intermittant

ible fiberglass main board

phenolic circuit boards.

contact. The SR Series' flex-

soaks up downward impacts that would shatter brittle

are balanced\* to eliminate hum and allow extra-long cable runs (they can also be used with unbalanced connectors). Tight-gripping 1/4" jacks are solid metal; XLR's are genuine Neutrik®s with internal ferrite beads to reduce radio frequency interference. \* except RCA-type tape jacks and channel inserts.

All inputs and outputs



Low-noise. high-headroom discrete mic preamps. It can be argued that the

preamps are the most important part of a mixer whether you're recording in the studio or running a sound reinforcement system. They must be accurate and free from coloration...yet be able

to handle screaming vocalists and closemiked kick drums without overloading And, they have to be ultra-quiet, Nowadays, we're not the only ones to claim our mic preamps are "studiograde." So we invite you to put us to the test. In the store, plug in a good, high-output microphone and a pair of

### Mix amplifier headroom. The SR24+4's inside story.

The

Better mix amplifier design is why the SR24.4 can handle 24 simultaneous HOT inputs without distorting. The mix amplifier is where signals from all channels are combined. Some mixers sound OK with just a couple of inputs...but when you pour it on with lots of inputs - particularly signals from digital tape recorders, things start to sound pretty harsh. Backing off on the bus or main faders doesn't help, mix amp since the mix amp funnels mul-tiple channel comes before nputs into a single bus. these gain controls.

The SR24+4 and SR32+4 use Mackie's innovative negative

Double tape outputs eliminate repatching during tracking. Okay, we'll be the first to admit that eight buses are a nice feature. But if you're on a tight budget, the SR24-4's "doublebussing" feature is a great solution (and besides, how many times do you **REALLY** track more than four channels to tape at a time?). Each of the SR24-4/SR32-4's four submix buses feed two different outputs. For example, Sub Bus I feeds Tracks I and 5; Sub Bus 2 feeds Tracks 2 and 6, etc. Instead of repatching, you route the bus' destination by what tape tracks you put into Record.

0 0 0 0 0 0 0 0 0 0

headphones and decide for yourself whose preamps have the most headroom, the least noise and the best sound.

gain mix amplifier architecture. Instead of mixing at unity gain where headroom is

> quickly used up, our mix amps operate at -6dB. At this negative gain level, SR Series mixers are capable of summing FOUR TIMES the number of channels before clipping. That nets out at DOUBLE the amount of mix amplifier headroom compared to any competitive mixer. It's a critical difference that you can plainly hear.

Dual headphone outputs with enough level to satisfy even most drummers. And a separate input for a talkback mic (so you don't tie up a mixer channel).

Inserts on all mono channels. Plus submix and main stereo mix inserts, separate control room outputs, extra RCA-type tape inputs and outputs, both 1/4" and XLR stereo outputs, and XLR mono output with its own rear panel level control.

The SR Series in a proverbial nutshell.

	24•4	32•4
Total Channels	24	32
Mono Channels	20	28
Stereo Line Input:	s <b>2</b>	2
Mic Preamps	20	28
Submix Buses	4	4
EQ (mono chs.)	12kł	Iz HF
40	80	Hz LF
39		8kHz
0	Swept	t Mid
18dB/octave lo	w-cut	filter
EQ (stereo chs.)	12ki	tz HF
-19	80	Hz LF
THE COMPANY OF THE OWNER OWNER OF THE OWNER OWNE	00Hz La 3kHz H	
Aux Sends/Ch.	6	6
Stereo Aux Retur	ns 4	4
Tape Outputs	8	8
Channel Inserts	20	28
Width (Inches)	31.0	39.25

Below: A few of the 500+ folks who build the SR Series. our other mixers, amps and studio monitors at Mackie Designs in Woodinville. Washington, 20 miles northeast of Seattle.

Ultra-wear-resistant fader wiper surface derived from automotive sensor technology won't develop "the scratchies" even after years of use.

📕 100% genuine name brand electronic parts throughout. Nuff said.

> In the U.S., phone 800/898-3211 • Outside the U.S. 425/487-4333 Web: www.mackie.com • E-mail: sales@mackie.com • NASDAQ: MKIE World CIRCLE 51 ON FREE INFO CARD



PROJECT RECORDING & SOUND TECHNIQUES VOLUME 8, ISSUE 10 OCTOBER 1997



ON THE COVER: Robert Margouleff (seated) and Brant Biles. Photo by Edward Colver.





### FEATURES

It's AES time again, which means tons of new product introductions that will affect the way you record. To keep you in the know, EQ presents its annual look at the latest and greatest, including First Looks at Roland's VS-840, Hafler's TRM8, Avalon Design's VT-737, and Shure's DFR11EQ Version 4.

### 

All right, enough talk about surround sound. In this special section, the industry's 5.1 surround sound studio pioneers explain all the tips and techniques you need to know to start recording audio-only 5.1 surround. Stories include:

• CREATING SURROUND SOUND MIXES By Robert Margouleff and Brant Biles	
• SURROUND IS HELL By Elliot Schiener	
• MIXING WITH THE BIG BANDS By Tom Jung	88
• SURROUND GETS ROAD TESTED By Ed Cherney	90
• THE JOY OF SIX By David Tickle	96
SETTING UP YOUR SURROUND STUDIO By Bobby Owsinski	102
AUDITION: M&K MPS-150THX SPEAKER SYSTEM By Bobby Owsinski	108

### EQLIVE

THE MISFITS DO IT THEMSELVES By Robert Granger	
AUDIO ALCHEMISTS: A TRUE PROJECT STUDIO ON WHEELS By Alan di Perna	
CLUB PROFILE: INTER-MEDIA ARTS CENTER (IMAC) By Steve La Cerra	
ROAD TEST: MACKIE M+1400 AMPLIFIER By Wade McGregor	126
ROAD TEST: SABINE FBX-2020 FEEDBACK EXTERMINATOR By Wade McGregor.	

### TECHNIQUES/WORKSHOPS

JON GASS: TAKING THE HISS OUT OF GASS By Richard Buskin
THE ARTIST AS STUDIO OWNER By Scott Rubin

### COLUMNS/DEPARTMENTS

MI INSIDER: NEEDLEDROP IN THE '90S By Craig Anderton	4
KOOPER'S KOUCH: MASTERING MASTERING By Al Kooper	
BONZAI BEAT: TRINA SHOEMAKER By Mr. Bonzai	
MAINTENANCE: TOO MANY TOYS By Eddie Ciletti	4
THE FEZGUYS: FIRST ANNIVERSARY COLUMN By Jon Luini & Allen Whitman	6
FAST FORWARD: CARE AND FEEDING OF ELECTRIC UTILITIES By Martin Polon	7
ACROSS THE BOARD: THE ADATS ARE STACKED AGAINST ME By Roger Nichols	

EDITORIAL	8
LETTERS TO EQ	
EQ&A	
ROOM WITH A VU: NOMAD RECORDING	
MICROPHILE: AKG D25	
EQ AUDITION: JBL LSR 32 MONITORS	

8	EQ AUDITION: LAWSON L-4 7 MP MIC	
10	IN REVIEW: DRAWMER MX30 COMP/LIM	
12	IN REVIEW: SOUNDSCAPE AC-1 ACCELERATOR	138
20	IN REVIEW: STEINBERG REBIRTH SOFTWARE	
130	AD INDEX	

EQ (ISSN 1050-7868) is published monthly plus Buyer's Guide in October by Miller Freeman PSN Inc., 460 Park Ave. south, 9th fl., New York, NY 10016-7315. Periodicals pastage paid at New York, NY and additional moiling affices. POSTMASTER: Send address changes to EQ, P.O. Bax 0532, Baldwin, NY 11510-0532. SUBSCRIPTIONS: U.S. \$28.95 for 1 yr. (13 issues); CANADA add \$10.00 per year for surface; after aountries add \$15.00 per yr. for surface; All add \$30.00 per yr. for Airmail, All subscriptions outside the U.S. must be pre-paid in U.S. funds by International Money Order, checks draw from a bank located in the USA Visa, Master Card or American Express. Back-issues \$5. Printed in the USA.


# will play music

Way back then it was cool to play the blues When hip-hop was be-bop you know, straight ahead. When a young musician had visions of Osear an' McCoy settin' it out so smoothlykind of like Vordan taking flight, but in the key of R flat. Dreaming of being a student in the Aliles Davis "turn my back to you" original school of funk Having knowledge of the old keeps you prepared for the new. Get ready for the D-1-38



DA-38 The Digital Multitrack built with the musician in mind

Tax been to T12 been fair to not 1 to 100 - To 1



Vol. 8, No. 10 October 1997

PAUL G. GALLO Publish **HERB SCHIFF** Associate Publi TIM WETMORE Editorial Directo HECTOR LA TORRE Executive Directo MARTIN PORTER Executive Editor ANTHONY SAVONA Managing Editor **CRAIG ANDERTON** Technology Edito STEVE LA CERRA enior Edito LIANA JONAS Associate Edit ROBERT GRANGER Assistant Edito EDDIE CILETTI, DAVID MILES HUBER, DAVID FRANGIONI, AL KOOPER, BOB LUDWIG, JON LUINI, WADE McGREGOR, ROGER NICHOLS, MARTIN POLON, ALLEN WHITMAN Contributing Editors MR. BONZAI Editor-At-Lara MP&A EDITORIAL Editorial/Design Consultants MATT CHARLES KAREN GODGART, TARA ESPOSITO, DAVID KAPLAN, ALBERT MARGOLIS, MICHAEL SOLE sina Sale AMY HERRION Production Assistan **RIVA DANZIG** Creative Director MARSHALL MOSELEY **MELISSA HALKA** Assistant Art Director JOY ZACCARIA Reprint Coordinator FRED VEGA Production Manage **Editorial Offices** 6 Manhasset Ave. Port Washington, NY 11050 Tel: (516) 944-5940, Fax: (516) 767-1745 Published by Miller Freeman PSN KATHLEEN MACKAY

Associate Publisher-Audio Division Administrative/Sales Offices 460 Park Avenue South, 9th Floor New York, NY 10016-7315 Tel: (212) 378-0400, Fax: (212) 378-2160 Web: www.prosoundnews.com; www.eqmag.com



EQ (ISSN 1050-7868) is published manthly plus Buyer's Guide in October by Miller Freeman PSN Inc., 460 Park Ave S, 9th R, New York, NY 10016-7315. Periodicals postage paid at New York, NY and additional

mailing offices. POSTMASTER: Send address dronges tbG, PC, DE av 032, Beddwn, NY 11510-0532 SUBSCRIPTION'S US \$29:95 for 1 yr, CANADA add \$10 per yr, for surface, and add \$15 per yr, for surface, Al add \$30 per yr for Aramail. All subscriptions outside the US must be pre-paid in US funds-by International Money Order, checks draw from to bank located in the USA Visa, MasterCarl do American Express. Back issues \$5 All product information is subject to change, pub lisher assumes no responsibility for such changes. All listed model numbers and product names are manufacturer' registreas trademorks Printed in the U.S.A.

# Get a Feel for Surround

Five-point-one audio is here, and it's no joke. Now, I know you're thinking (as I was at the outset of compiling this month's feature articles), "Haven't we been through this before with quadraphonic sound?" Well, yes, but this time it's different because (a) we now have the technology to successfully store six discrete channels of high-quality digital audio and (b) the hardware already exists in people's homes. Look into your neighbor's living room and you'll likely find a multichannel audio setup used to reproduce audio accompanying films and videos. There's no good reason that these speakers and amplifiers can't be used to reproduce 5.1 audio, and a DVD-audio standard is being written that will hopefully include a backwardly compatible stereo mix as well as a discrete six-channel mix (for the complete skinny on DVD, you should read the article by George Massenburg that appeared in the April 1997 issue).

So what's the point of mixing in 5.1? Visceral impact. If you really want to *experience* audio, park yourself in the center of a 5.1 system and let it rip. You'll hear an emotional intensity that's sorely lacking in most recorded music. And as artists and engineers, that's supposed to be the point of our exercise — to touch people. In talking with producers and engineers that participated in this month's *EQ*, the one thing that was mentioned time and again was that 5.1 makes the listener a participant in the experience, not just an observer. Robert Margouleff, Brant Biles, Elliot Scheiner, David Tickle, Ed Cherney, Tom Jung — these guys are pioneers of mixing in 5.1, and they all agree that the emotional intensity of the recording is tremendously increased in 5.1.

We are not talking about the future here, we're talking about the present. As of this writing, DTS® (Digital Theater Systems), whose 5.1 codec is quickly becoming the *de facto* 5.1 standard has (in conjunction with several major labels) already marketed more than 40 titles of 5.1 audio-only CDs. Some of these were mixed in consoles intended for surround and some were mixed on standard stereo mixing desks. As you'll learn this month in EQ, studios don't have to freak out over equipment considerations for 5.1 mixing because it can be done any console from a Yamaha 03D to a Euphonix CS2000 to a Capricorn.

If you're set to take the 5.1 plunge, here are some quick tips:

- Use the same brand and model speaker to monitor each of the five full-range channels.
- Drive those speakers with identical power amps.
- Make sure that monitor levels are accurately calibrated.
- · Don't clutter the center channel with too much information.
- Use compression conservatively.
- Think three dimensionally and don't be afraid to place instruments discretely to a single channel.
- Don't go for the whiz-bang effect. It quickly becomes tiring to the listener.
- Edit reverb programs with respect to the environment in which the recording took place.
- Confirm that all of your mix busses are providing equal audio quality.
- Always remember that there are no rules.

For the first time since the development of stereo, our industry is being offered a new tool with which to deliver our message. Distinct creative opportunities are opened up in the 5.1 mix platform, not only for recording and mixing, but for composing as well. The possibilities are virtually endless, and, of course, *EQ* will be there to help you discover them.

-Steve "Woody" La Cerra

# So High Tech, It's EASY to Use:

### FLEXIBLE BUT POWERFUL CHANNELS

	and the second sec	
5	6	LOW EQ
EQ	EC	HIGH EQ
4 4 4 4 4 4 4 4 4 4 4 4 4 4	6	
-15 -15 -15 -15 LOW HIGH	-15 -15 CONTOUR	REVERB
1 1 2 5		MONITOR
0 0 10 H= Es 0 01 1	No.	
3 4 5 0 7	4 5 6	GAIN
2	0 1 GAN	
CHANNEL	CHANNE.	MIC INPUT
15V PH/ NTOM POWER		
SA.	LINE	
UNE	INFLITS	TRUE 1/4" HIGH Z INPUTS ON CHANNELS 1 & 2

Two-band EQ shapes the sounds at each input. You can route signals with Reverb and Monitor sends. Two true Hi Z inputs, (not just line inputs labeled "Hi Z"), give you the best sounds from acoustic guitar pickups or high Z microphones. With each input sounding great, your final mix *has* to sound great.



F		лск L				EM
9-	FLS 	M FEED	BACK LO	CATING !	SYSTEM	-0
00	200	50C	ΙK	2K	5<	10K
-						

BEFORE FLS<sup>TM</sup>. USING GRAPHIC EQS WAS EITHER EDUCATED GUESSWORK OR TRIAL AND ERROR (MOSTLY ERROR.) FLS<sup>TM</sup> lights an LED above the frequency band with FEEDBACK. TO STOP THE FEEDBACK JUST PULL DOWN THE SLIDER.

### DIGITAL REVERB WITH DSP



No more old fashioned, noisy, spring reverbs, or cheap, "one sound fits all." one-chip digital wonders. The XR560 combines 16-bit A/Ds with advanced Digital Signal Processing. You can vary "room size" and tonal quality with the parameter knobs to get exactly the reverb you want from an almost infinite palette. Powerful, yet easy to use, because we put the extra effort into the design.

The MONITOR Magazine is a publication filled with the latest information imusicians want to know. To receive 4 issues for only \$5 (price good in U.S. only), send check or money order to; Monitor Magazine, Peavey Electronics, 711 A Street, Meridian, MS 39301 (601) 483-5365 • Fax (601) 486-1278 • http://www.peavey.com • AOL Keyword: Peavey • CompuServe: Go Peavey • ©1997

CIRCLE 64 ON FREE INFO CARD

# \$499.99

US Suggested Retail Price with Digital Reverb and FLS™

 FLS Equipped Precision 7-Band Graphic EQ (patent pending)
 16-bit DSP Digital Reverb with Size and Color Controls
 Rugged 150W RMS @ 4 0hm Power Amplifier with DDT<sup>M</sup> Patented Speaker Protection

- 5 Low Noise, Low Z, XLR Microphone/Line Inputs
- 2 True High Z Inputs (greater than 200K Ohms)
- High and Low "Baxandall type" EQ on Each Mic/Line Input
- Dual Input (summed mono) Tape/Line Input Channel
- 🐕 Reverb Defeat Footswitch Jack
- We Monitor Send with Master Level
- 12 Tape Record Outputs



### **PACKAGE DEALS**

In response to Craig Anderton's article on "Solving Mac/Windows System Problems" from the August '97 issue, I would like to point out that switching drives in Wintel machines can be achieved as you described — but can also be dangerous if you don't have identical hard drives. If your BIOS is capable of auto-detecting your drive, and is set up to do so, you won't have any problems. But if not, you'd better be familiar with the procedures of changing these settings in the BIOS.

The best way to solve all of your problems would be to look into software packages such as System Commander from V Communications (www.v-com.com) or Partition Magic from Powerquest (www.powerquest.com). These packages will allow you to boot to multiple operating systems and you can have multiple partitions set up on your hard drives.

If you do a lot of software testing in Win95 and frequently need to start from a fresh install, you may want to look into making a batch setup INF file that will allow you to automate your setup. Use a utility like BATCH EXE from Microsoft to setup your custom INF file, then use a command line like "SETUP /IW YOURINF.INF" to completely automate your setup (go out and have a couple of beers while the computer does the work for you). I hope this information is helpful.

> Brian Naille Columbus, OH

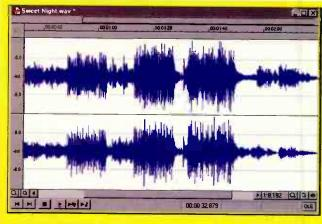
### **MORE PROBLEMS SOLVED**

The article "Solving System Problems" (August '97) asks for a way to swap boot drives in software; here's a solution:

Any current Pentium class motherboard has two IDE interfaces. Whichever drive hooks up to the primary port will be assigned the logical letter "C" and will become your boot drive. The second port (or SCSI drive if you have one) will be assigned the next letter, with any additional partitions being incremented from there.

To boot off the secondary drive, boot your system but proceed directly into the CMOS settings. There should be a section for IDE interfaces. Turn off your primary drive, or set it to only use the secondary port. Save your CMOS settings and re-launch the computer. It will ignore your primary drive and boot off what was your D: drive (beware, as this becomes your C: drive and will negate any pathdependent shortcuts). Although this method precludes access to your main drive, it seems easier than swapping cables around.

If your D: drive is SCSI, then there is an option either in CMOS or in the controller BIOS to make it a bootable drive; the same technique will work here as well.



### CORRECTION

In the August issue's MI Insider column, we inadvertently ran fig. 2 twice instead of fig. 3. The actual fig. 3 is shown here. We apologize for any inconvenience this may have caused.

Also, a cool trick to make a perfect mirror of your drive for safety purposes on another drive is to open up a DOS window in Win95 and type XCOPY C: D: /E /C/H /R /K. This will make an unattended perfect mirror of your current drive (C: in this case) to the target drive (D: in this case). Since this is a drive-to-drive copy and is unattended, it is tons faster than a reinstall of Win95 or a tape backup.

> Jeff Mac via Internet

### SOCIETIES STRIKE BACK

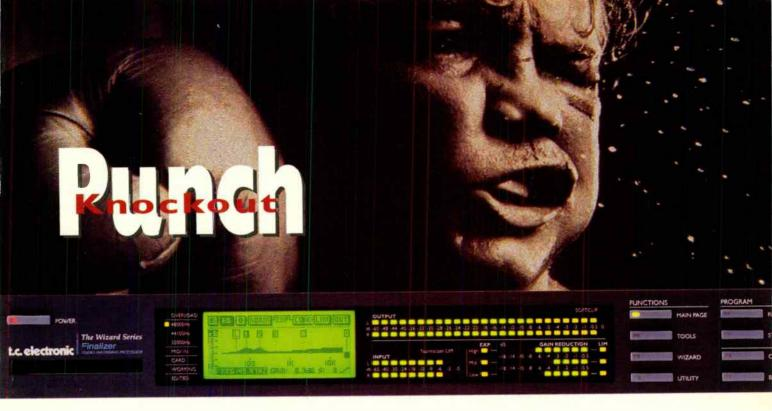
In the August issue of *EQ*, the FezGuys talk about the people who "have a stake in the way music is made...on the Internet." They identify the delivery formats such as Liquid Audio, Shockwave, Progressive Networks, and others. They talk about record companies and their trade groups such as the RIAA. Then they talk about what they call the "collection societies," ASCAP, BMI, SESAC. They seem to have a true disdain for the societies, saying that their "business model" is based on a "distribution technology and arts culture that is half a century out of date."

Basically, what they are talking about is something called the "Blanket License Agreement." What this agreement does is grant a license to anyone who pays the fee the right to perform any piece of music in that society's catalog. Without the "Blanket License," every piece of music would have to be individually licensed with the owner of the copyright. This means to perform a piece of music someone would have to find out who owns the copyright and where they can be reached, contact them, and then negotiate a fee. The question for the songwriter becomes: Do you really want to negotiate a license for every piece of music you write with every person who wants to perform your music?

As far as the Internet is concerned. presently the only people for the societies to negotiate with would be the individual site operators. The phone companies don't want to get into the business of collecting royalties, and the online and Internet Service Providers have also declined to step up to the plate. At least one of the societies (AS-CAP) has put together a three-tiered license that should address the musical needs of site operators. The agreement bases the license fees on the amount of the operating budget or total revenue generated by the site, whichever is greater, and also addresses the need for flexibility in the way sites are presented.

Finally, the FezGuys say that the societies are interested in "protecting their (own) interests," followed by "the collection society is where artistic expression comes to a grinding halt." The societies' interests are those of composers, lyricists, and publishers, and getting people paid for the art they create. Creating music is a truly wonderful thing, and the societies are one of the big reasons that people who create music can go on expressing themselves in a profession they love.

Gary Woods Secretary/Treasurer Society of Composers and Lyricists



### Want your mixes to deliver the punch and clarity of the industry heavyweights?

Now they can... thanks to the Wizard Finalizer, TC's new concept in dynamics signal processing. Inserted between the stereo output of your mixer or workstation and your master recording media, the Finalizer dramatically increases the level without sacrificing fidelity or stereo imaging.

Now even your demos will sound like a CD, because you can simultaneously:

Convert: Shape:	20 bit precision A/D & D/A converters Five band 24 bit Parametric Equalizer
Enhance:	Choose between: De-essing, Stereo Adjust or the Digital Radiance Generator™
Normalize:	Real Time Gain Maximizer
Expand:	Variable Slope Multiband Expander
Squeeze:	Multiband Compressor
Trim:	Variable Ceiling Limiter prevents overloads
Fade:	Manual or Auto Fade Tool
Dither:	To maintain the highest resolutions on the digital AES/EBU and S/PDIF outputs

The Finalizer creates that extra energy boost that you can otherwise only get from a professional mastering house. With it's powerful multiband processing it will make your mixes sound punchier, louder, crisper, warmer, spectrally balanced, more **"in your face"**... it's your choice!

### Don't take our word for it! Take theirs:


"TC Electronic has come up with a winner by packing tremendous flexibility into this unit. The Finalizer contains all the latest thinking in dynamics control and it is easy to use."

> Bernie Grundman, Bernie Grundman Mastering Five Time TEC Award Winner

"The Finalizer is capable of producing first-rate professional results. There's a lot of 'bang for the buck' in this single rackspace mastering tool."

> Bob Ludwig, Gateway Mastering Studios Seven Time TEC Award Winner

### Editor's Pick 1996





Musician Magazine



Nominee Mix Magazine





TC ELECTRONIC INC., 790-H HAMPSHIRE ROAD, WESTLAKE VILLAGE, CA 91361, USA · PHONE: (805) 373 1828 · FAX: (805) 379 2648 FOR LITERATURE CALL TOLL-FREE: 800 288 5838 E-MAIL: INFOUS@TCELECTRONIC.COM · HTTP://WWW.TCELECTRONIC.COM/FINALIZER TC ELECTRONIC A/S, SINDALSVEJ 34, DK-8240 RISSKOV, DENMARK · PHONE: + 45 8621 7599 · FAX:+ 45 8621 7598

CIRCLE 79 ON FREE INFO CARD

## **A UNICORN IN THE FASTLANE**

Is there a software driver that would enable MOTU FastLane to be used with Win95 as well as Mac? I own an Apple Power Mac 6100 with a DOS card. I would like to be able to use MIDI in both environments.

> Randall Jackson Newburyport, MA

No. FastLane is a Mac-only MIDI interface. However, Mark of the Unicorn has four other MIDI interfaces that are cross-platform and work with Mac OS and Windows95. Some of them can even be used with a Mac and a Windows PC at the same time. We have not yet explored the use of these interfaces with DOS-based MIDI software running on a DOS card in a Power Mac. Our MIDI interfaces connect to the parallel port on a PC and the serial ports on a Mac. If the DOS card has a parallel port on it, it is likely that a MOTU interface would work just fine by connecting it directly to the card. You could then also connect the MOTU interface to the Mac's modem or printer serial port and freely use MIDI software under Mac OS and Windows95. If, however, the DOS card relies on the Mac serial ports for I/O to printers and other PC-compatible peripherals, I doubt that our interfaces would work (as is) with the card.

> lim Cooper Mark of the Unicorn

### TANGLED WEB

I have been Built-in mic, reading EQ for a oscillator, couple of years now, speaker. and want to inform you that with your help, particularly Eddie Ciletti and Roger Nichols, I was able to put together a recording studio of my owndue to open this September in the Philippines.

We'll be using a Yamaha 02R

(what else?) and mainly TASCAM DA-88 and 38's, among other things. I recently stumbled upon an unofficial TASCAM web page, and what I read was pretty scary. Are these machines as bad as they are made out to be? Or are those users just careless or don't do proper maintenance?

Adios, and thanks to all at EQ.

lim via Internet

studio.

FOr

Clips

belt.

on your

The good news is that all digital tape machines are like cars - they require routine maintenance at regular intervals. For a vehicle, it might be every 5000 miles/kilometers. For helical scan tape machines it should be every 250 hours.

Unfortunately, there is more negative misinformation than positive information on the Internet. You can only go by your own experiences. Unofficial Web sites can often be sites for disgruntled folks who haven't taken the time to learn their gear or keep it properly maintained. Imagine how

much e-mail there'd be if every satisfied TASCAM customer took the time to say so! Yes, all machines occasionally have problems, and being in the repair business makes me an authority of sorts; but if you're nice to the gear, it will be nice to you.

It would be safer and more useful for you to keep in touch with IQ and TASCAM [Tel: 213-726-0303 (check out their FAXBACK system)], and find a Web site where nobody has an axe to grind.

Good luck with your new studio and newly acquired Internet access.

> Eddie Ciletti **Contributing** Editor EQ magazine

### AUTOELECTRONIC

I really appreciate Eddie Ciletti's DIY articles in EQ magazine. I'm going to build the phantom power supply in the next few months. I have a question: Have you ever done a DIY RIAA phono preamp? I really need a preamp, but can't afford a nice one like the Stanton I use to use when I worked at a recording studio (I'm a video editor now). If you haven't The Audio Line Rester published a phono preamp article, could you suggest where I might go to look for plans for one to build?

Jeff Beaumont via Internet

Building phono preamp is not difficult, but you may want to save time by finding some of the several available offthe-shelf options. Audio by Van Alstine (www.avahifi. com) is one of them. There are also \$30-ish preamps occasionally for sale in surplus and repair-oriented consumer electronics catalogs, or check the back of hi-fi publications such as

Signetics has a phono preamp circuit in its Linear Data Manual using a 5532 IC opamp. The

Audio.

### CIRCLE 223 ON FREE INFO CARD

The Qbox<sup>®</sup>.

vhirlwind

SPEAKER

OCTOBER 1997 World Radio History

SOURCE

# James Taylor, on recording Hourglass using the Yamaha O2R Digital Mixer:

"The O2R allowed us to choose our most comfortable place for making the music and to stay digital the whole way and to do it at a very high level. We were really very happy."

James Taylor (R) Frank Filipetti (L) at the Yamaha 02R during the recording of Hourglass

When James Taylor and producer/engineer Frank Filipetti set out to record James' new CD, their determination to capture the strongest musical performance was paramount. "I think it's often the case in the recording studio that you sacrifice some sort of comfort level and vibe for sound

quality," reflects Taylor For this project, "we were willing to go in the other direction to make the performance the priority and not necessarily the teennology. But, in fact, it turned out we didn't have to sacrifice anything to do that." A summer home on Martha's Vineyard, MA, provided the environment. The Yamaha 02R digital recording console provided the all the mixing power and



sonic performance needed to make what was to become James Taylor's next hit album, Hourglass. Filipetti adds, "Being able to listen to playbacks as aurally satisfying as they were, allowed all of us to relax and just enjoy what I consider to be one of the most fulfilling recording sessions I've ever been on." To hear great performances and the sound of the Yamaha 02R digital recording console, pick up a copy of James Taylor's Hourglass on Columbia Records, available at music stores everywhere. To receive your copy of Hourglass Session Notes and learn more about the Yamaha 02R, 03D and ProMix 01 digital mixers, call 800-937-7171 x648.





©1997 Yamana Corporation of Ammica, Pro Audia Department, P.O. Box 6600, Buesa Park, CA 90622-6600 (714) 522-9011. Yamaha Canada Music Ltd., 135 Veliner Avenue, Scaruurough, Ontario M1S 3R1 (416) 298-1311 www.yc/maha.com and www.yamaha.co.jp/product/proaudic/forceenglistly/index.html. Yamaha is a registered trademark of Yamaha Corporation of America. \*©1997 Sony Mouic Entertainment Inc.+ Columbia\* Reg. U.S. Pat 3 Tm Off. Masca Registrada

## Record **Deals.**

# Publishing Deals.

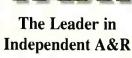
ecord eals. Ublishing eals. ilm/TV iusic beals. beals. breign beals. Ve're Not idding... Ve're Not idding... tyou won't know that es you call this toll-e number and request FREE information kit. B00-458-2111 Film/TV Music Deals.

# Foreign Deals.

## We're Not Kidding...

But you won't know that unless you call this tollfree number and request our FREE information kit.

1-800-458-2111



**CIRCLE 98 ON FREE INFO CARD** 

### EQ&A QUESTIONS & ANSWERS

RCA tube manual also has a circuit. (Please note the capacitor, C4, which is listed in the parts table but not shown in the "schematic," goes from the base of Q1 to ground.) Thanks for reading.

Eddie Ciletti **Contributing Editor** EQ magazine

## **SPIRITED CONVERSATION**

I recently switched mixers from a Mackie 1402VLZ to a Soundcraft Spirit Folio Rac Pac. I've been happy with the Rac Pac except for what seems to be an anemic headphone output. When monitoring through speakers (via the control room outputs), if I set the "C. Room & Phones" knob to about 1/3, I get acceptable levels. When I monitor through headphones, though, I have to turn the C. Room & Phones knob all the way up to maximum in order to get acceptable level in my phones.

I've tried a couple different headphones with the same results. Is this normal? Is there some sort of test I can perform to tell if there's something wrong with the headphone output? I especially like the feature of the monitors (speakers) being disconnected when the headphones are inserted, but this could be potentially dangerous if I happen to disconnect the headphones without turning the C. Room & Phones knob down. I'm in fear that the output is OK and that I'll have to buy an external headphone amp (which would make my decision to switch mixers a mistake ... ). Is there any kind of headphone output mod that could be done?

> JD via Internet

I don't think there's anything wrong with your system, so my guess is that the gain structure between your mixer and power amp should be checked. Granted, the problem did not occur with the Mackie, but you said that running the Folio's C. Room & Phones level at 1/3 is enough to drive the speakers. I'll bet that you can't get enough headphone level until the control is at 75 percent rotation (7.5 out of a possible 10). Believe it or not, this is where the control should be.

First, check with Soundcraft to see if the Control Room output level can be switched from +4 (where it probably is now) to -10. If not, there are two options. If your power amp does have a gain con-

trol, turn it down. If not, you can build a simple voltage divider using a 600-ohm and a 150-ohm resistor in series to ground (one set per channel). The input is at the top of the 600-ohm resistor; the output is the junction between the two resistors.

Thanks for reading, and be sure to check out my web site: www.tangibletechnology.com

> Eddie Ciletti Manhattan Sound Technicians NYC. NY

Spirit's Gary Lynn also responds: Eddie Ciletti probably correctly ascertains that you are using a -10 dB or hi-fi power amp, and Spirit mixers are all designed to drive the professional standard of +4 dB nominal. When we encounter this problem, rather than mod the board, we usually try to get the customer to take the extra leap to a professional power amp because these days there are several low-cost units available that do a great job - and will clean up your sound as well.

Only one thing to add that could also have contributed to the mismatched levels: low-impedance headphones. Spirit mixers generally don't like low-impedance headphones, so we suggest [impedances] above 600 ohms for best results. In some consoles (not just Spirit) low-impedance headphones can actually cause crosstalk. This is the result of effectively connecting the headphone power amp to the ground of the console through the headphone load.

What is happening, in a sense, is the ground of the console modulates with the headphone audio and, since all circuits are referenced to ground, this signal gets everywhere. It's a real demon to find when you're not aware it can happen. Therefore, use higher impedance headphones and check out a new studio amp.

> Gary Lynn General Manager Spirit by Soundcraft, Inc./

### **ASK US**

Send your questions to: EQ Magazine • Editorial Offices 6 Manhasset Ave. Port Washington, NY 11050 Fax: 516-767-1745 E-mail: EQMagazine@aol.com Web: www.eqmag.com

### "I must be in control

of my music and my console.

I need More Inputs.

I need Fader Automation.

I need Snapshots.

But how can I afford it?"

OTARI has the solution. STATUS<sup>™</sup>, the newest tool for the serious music professional. STATUS delivers the features, functions and control you expect in a sophisticated mixing tool. But look closer, STATUS is priced in line with the other consoles you're looking at, and we give you more. Features like "Image Recall," Dual Signal Paths to double the number of inputs in an otherwise small footprint, available moving faders, and most of all it's an Otari. And that says it all. CIRCLE 63 ON FREE INFO CARD

World Radio History





Otari, Inc. Japan Phone: 81-424 (81) 8626 Fax: 81-424 (81) 8633 Otari Corporation USA Phone: (415) 341-5900 Fax: (415) 341-7200 Otari Deutschland GmbH Germany Phone: 49 (0) 2159-50861 Fax: 49 (0) 2159-1778

Otari Singapore Pte., Ltd. Singapore Phone: (65) 284-7211 Fax: (65) 284-4727

The Mari Logo is a registered trademark of Otari Corporation. © 1997 Otari Corporation. Internet Address: www.otari.com linear activation



# rom now on, PA stands Performan



The truth is that most PA systems are not designed for live

performance. They borrow cone drivers from instrument amps and crossovers from home hi-fi sets. They can't handle the power and they don't disperse the sound evenly. Basically, they're useless.

Linear Activation from EAW is not just another PA. It redefines the word.

LA offers a complete line of PA systems engineered by EAW – the world standard in professional touring sound. LA features the same professional cones and compression drivers, the same heavyduty, computer designed crossover and the same road-proven

# for ce Audio

construction techniques and materials. All designed to solve the specific problems of small-venue live performance.

You're a professional. Don't you deserve a professional PA? To find cut more about a truly professional PA, call 508-234-6158 and request a copy of the Linear Activation Technology brochure.

### LA215 and LA212 Two-way Multipurpose Systems

 $\Pi$ 

LA215

- 15-in (LA215) or 12-in (LA212) woofer, 2-in exit compression driver on Wave Guide Plate™ (WGP™)
- Stands vertically as a main, sits horizontally as a monitor
- Features rubber footpads for both configurations plus a standmount cup

### LA325 Three-way Main System

- · · 2x 15-in woofers, 2x 7-in mids, 2-in exit compression driver on WGP™
- Switchable powering mode – passive or biamped
- Balance-optimized handles
   and optional casters

### LA128 or LA118 Subwoofer Systems

- · · 2x (LA128) or 1x (LA118) 18-in subwoofers
- · · Optimally vented enclosure
- · · · Recessed cups for stacking LA325 or other subs
- ··· Optional caster pallet



The Laws of Physics / The Art of Listening

One Main Street, Whitinsville, MA 01588 tel .. 800 992 5013 .. 508 234 6158 fax .. 508 234 8251 web .. http://www.eaw.com

LA212

LA325

LA128

LA118

EAW INTERNATIONAL LTD., The Old Coach House, Amersham Hill. High Wycombe, Backinghamshire, England HP13 6NQ tel ... +44 1494 539090 fax ... +44 1494 539091

CIRCLE 15 ON FREE INFO CARD World Radio History

# A Studio that Delivers

Carlos Castro offers a high-quality recording studio that comes to you

STUDIO NAME: Nomad Recording/Perfection in Audio

**LOCATION:** Based in Studio City, CA, although it can be set up anywhere in the U.S.

KEY CREW: Carlos Castro; Mitch Zelezny (Sonic Solutions). Tech Support: Steve Haselton, Mârtins Saulepurëns; Brent Averill, Cornell Tanassy, and Jim Albert PROJECTS RECORDED: Local string ensembles, church choirs, and acoustic music groups

**CONSOLE:** Brent Averill-modified Neve BCM-10 with 1073 modules and 2254 E compressors [2]; Neve Lunch Box with 1272 [2] and 2074 [2]; 24x2 Brent Averill-modified passive line mixer with Neve Class "A" modules (used for monitoring)

**MICROPHONES:** Matched pairs of Telefunken/Blue M-49's, ELA M 250's, and Neumann/Blue UM57's. Three matched Telefunken/Blue U47's for Decca Tree Configuration. Oktava MC 012 [8]; Symphon BC-10 [3]; Shure SM57 and SM58; Sennheiser 421

MONITORS: JBL 4310; custom-made Exactas


AMPLIFIERS: McIntosh MC 2105 (for 4310's); Crown PS-400 (for headphones) COMPUTERS: Apple Macintosh Quadra 650

DAW: Sonic Solutions digital audio workstation

**RECORDERS:** Heavily modified 3M-79 2inch analog tape machine (with 16- and 24-track head stacks); Ampex 351 analog 1/4-inch 2-track tape machine; TAS-CAM DA-88 [2] running with Studer D-19 converter and Prism Sound MR-2024T Bit Mapper

**DAT MACHINES:** Panasonic SV-3900 [2] with MK 390 remote control; TASCAM DA-30 MkII

OUTBOARD GEAR: NTP/Neumann 182-100 EQ [2]; Manley stereo tube compressor; Fairchild Conax 602 broadcast compressor; Altec 436 C compressors [2]; TC Electronic M5000



CABLES: Canare Star-Quad; Monster M-Series

SYNCHRONIZATION: Timeline Micro-Lynx POWER CONDITIONING: Equi=Tech ET-2R-F 20-amp units [2]

STUDIO NOTES: Carlos Castro states: The entire studio goes on location in Anvil Cases and is geared towards audiophile recording, using the best vintage and modern equipment we can find. It's a nice niche to be in — we're not a huge truck, but we're also not someone with just a DAT recorder and a couple of mics. This is a niche that we believe has not really been targeted. We are now in the process of building a dedicated studio, although we will continue doing mobile recordings as well.

EQUIPMENT NOTES: Castro continues: My most prized possession is my microphone collection. A mic is a lot like a camera lens — each mic has sonic traits that adapt according to the style of *continued on page 150* 



# **AKG** Acoustics D25

Now nearing 40, there's plenty of history behind AKG's *Hard Day's* microphone


MICROPHONE NAME: AKG D25 FROM THE COLLECTION OF: Klay Anderson/Klay Anderson Audio STREET PRICE: Approximately \$300 in 1965 YEAR INTRODUCED: 1958 TYPE OF MIC: Dynamic POLAR PATTERN: Cardioid FREQUENCY RESPONSE: 30 Hz to 16, 000 Hz, ±2.5 dB FRONT TO REAR REJECTION: Better than 20 dB RATED SOURCE IMPEDANCE: 200 ohms SENSITIVITY: -77 dB (1 volt/dyne/square

cm)

DIMENSIONS: 7 7/8 x 3 1/16 x 2 1/8 inches WEIGHT: 1 pound, 12.8 ounces

MIC NOTES: Along with AKG's D12 and D20, the D25 was one of the earliest mass-produced cardioid microphones. Intended for high-quality motion picture, television, and studio applications, the AKG D25 found its way into a multitude of uses for both indoor and outdoor audio. While the output impedance of 200 ohms was standard, the D25 could also be ordered with a 60ohm or 250-ohm impedance. Even compared to modern-day designs, the D25's frequency repsonse is within a very tight tolerance, essentially flat from 100 Hz up to 10,000 Hz. AKG's D20 was basically the same microphone without the shock-mount frame. Astute EQ readers might notice that the D25 appeared in many of the promotional shots for the Beatles's Hard Day's Night.

USER TIPS: Used on kick drum, the D25 offers a sound that might be considered the polar opposite to the response from a modern mic such as AKG's D112. When used up close, the D25 exhibits a slight rise in the low-frequency response at around 100 to 125 Hz, giving it a booming, "hip-hoppy" type of sound, with a relatively flat midrange.

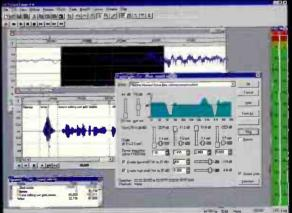


# **Bring the Mastering House**

For mastering digital audio in your home studio, look no further.

Sound Forge 4.0 combines professional mastering tools in affordable software that's easy to use. The most powerful editor for Windows, Sound Forge is packed with processing tools used by many mastering houses:

- Three equalizers: 10-band Graphic, Paragraphic, and Parametric so your final mix sounds good on any set of speakers
- · Normalize feature to match levels between tracks
- · Graphic dynamics to beef up your entire file or Multi-band Dynamics to compress by frequency range
- · Graphic Fade In/Out with pull handles so you can define the curve yourself
- High-quality Resample to prepare files for CD-burning







Madison, WI 58703 Tel: (608) 256 3133, Far: (608) 256 7300, CompuServe: 74774,1340 or CO SONIC, Internet: sales@sonicfoundry.com. Sonic Foundry and Sound Forge are registered trademarks of Sonic Foundry, Int. Other products memoried are trademarks or registered trademarks of their respective manufacturers.

Get the mastering tools you need at a price that

won't bring you to your knees. (MSRP \$495)

Available at Sonic Foundry dealers everywhere.

Bring it on home. With Sound Forge.

0

CIRCLE 86 ON FREE INFO CARD

There's lots of hype these days about PCI digital audio recording systems. Companies spend a ton of money on advertising, claiming future support by a myriad of different software companies. What are we supposed to do? We need instant solutions! Our projects are due now not "soon".

> Emagic, known for it's integrated professional MIDI, Digital audio and Scoring software has created a cross-platform, PCI busmaster digital audio recording card with 8 discrete outputs for less then \$800: Audiowerk8. Since the product's launch last Spring, thousands of users worldwide have attested to the incredible ease of installation and use and the warmest analog to digital conversion in the business. The Audiowerk8 works on both Windows and MacOS computers just like Logic Audio, the sequencing software it was designed to work with from the start.

Version 3.0 of this award winning music production tool now offers a rich compliment of real-time DSP effects such as Equalizers, Filters, Reverbs, Chorus, Flangers and Delays with up to 8 inserts and sends per track, depending on your CPU.

The combination of Logic Audio 3.0 and Audiowerk8, allows the completion of professional production jobs on a very tight budget. There's a whole slew of new features such as: punch in on the fly, cycle recording, contiguous synchronization of audio to MTC and much more. You can even use 2 Audiowerk8 cards and get a total of 24 physical audio tracks and 16 outputs.

Rather than calling a dozen companies to get a technical issue resolved, make a single call to a single source and get back to work. Compatibility and support problems become a thing of the past.

So what's the deal? Logic Audio & Audiowerk8, true integration, guaranteed compatibility, professional results. See your dealer or give us a call. The choice is simple. One company, one complete solution.



# What's the deal?

Emagic Inc Tel. +916. 477 1051 Fax +916. 477 1052 Emagic Web Site http://www.emagic.de

All trademarks are property

mm



# Needledrop In The '90s



Making quick musical soundtracks for fun and profit

### **BY CRAIG ANDERTON**

Looking for new revenue sources? There may be businesses in your local area that need music, such as radio stations, theater groups, video producers. local access cable stations, convention organizers, advertising agencies, and so on. Unfortunately, these types of businesses usually operate under severe time and budget constraints, so they often opt for "canned" music when sound is a project's secondary, not primary, focus. However, there is a way you can try to tap in to this market.

For years, "needledrop" music vinyl record libraries of generic pieces of music — provided instant soundtrack material for those short on time and money. The name came about because when you needed something, you just "dropped the record needle" where appropriate, and you had sounds. There was no need to deal with musicians, unions, overtime, or studios.

Still, vinyl wouldn't let you change the pitch, tempo, arrangement, or mix, and there was always the issue of surface noise. But now, thanks to MIDI and hard-disk recording, you can put together background music that beats needledrop music hands-down — yet is inexpensive (and fast) enough to satisfy those writing the checks.

For example, I recently recorded a voice-over for a Web site. While the client expected that the final result would be just voice, it sounded pretty dull without some kind of music background. What to do? There was no time, nor budget, to fire up the studio and start composing.

So I did the next best thing (fig. 1): booted up a multitrack hard-disk recording program (in this case Digital Wings for Audio), recorded the voice, then reached for East-West's sampling CD *Trance Formation*, which contains WAV files just ripe for importing into a recording program. A few drones, phrases, and arpeggios later, I was ready to mix down and convert the file to 22 kHz/mono. The job was done in under three hours, from setting up the mic to e-mailing the file.

There are three popular ways to create customized background music: MIDI, hard-disk recording, and a combination of the two. We'll investigate the pros and cons of each option. In any case, one universal consideration is that if you use any sampling CD, read the license agreement carefully to make sure the material is licensefree — it takes just one lawsuit to ruin your day.

### DOIN' IT WITH MIDI

A MIDI sequencer driving a General MIDI module makes a powerful musical team. MIDI sequences are commonly available: there are companies like Twiddly Bits and Beatboy that sell Standard MIDI Files on disk, online public domain files, and programs such as Jammer and Band-in-a-Box that algorithmically generate MIDI sequences (under your direction, of course).



FIGURE 1: Sampling CDs can help you put together music fast, as evidenced by the simplicity of this project. The first track is narration, the second a sequenced

phrase (note the fade in and out), the next track pair is a white noise d one (again, note the fades), and track 5 has a couple of arpeggiated figures. The faders set the levels of some selected pieces of digital audio; the Mixdown track is a mono mix of all the other tracks.

## Introducing



# Pro Tools<sup>®</sup> 24

The New 24-Bit Workstation from Digidesign

### More Fidelity

The only workstation with integrated 24-bit A/D converters

### More Performance

24 tracks of 24-bit audio per card – Guaranteed\*

### More Control

with the optional Pro Tools-dedicated Mackie HUI controller

### More Information?

Call 1.800.333.2137 ext. 313 today – we'll send you a free Pro Tools video, or schedule a free demo. Already own Pro Tools? Call for our special Pro Tools 24 upgrade offer!

\* Track count may increase depending on configuration. 24-track performance requires Digidesign-approved system configuration

1997 Digidesign, a division of Avid Technology, Inc. Pro Tools is a registered trademark of Digidesign. All trademarks are the property of their respective holders. All features and specifications subject to change without notice.

### www.digidesign.com www.avid.com

digidesign

A division of Avid

Once an SMF is in a MIDI sequencer, you can change tempo, transpose pitch, and rearrange through cutand-paste editing. This is a big improvement over traditional needledrop music, but the tradeoff is that you're limited to the standard GM instrument set, which may or may not cover everything you need. Still, MIDI rules for many applications, especially when you need major pitch or tempo changes.

### HARD-DISK RECORDING AND SAMPLING CDS

This is often the fastest and most convenient way to work. Source material includes sounds you record yourself (like narration), and other sounds from sampling CDs. These can be either regular audio (which you can probably "grab" with one of your computer's digital audio programs) or files in your computer's native format, namely AIFF for Mac and WAV for Windows. CD-ROMs with AIFF/WAV files are easier to work with, but less common than audio sampling CDs.

Sampling CDs open up a world of

material — for example, you can fake a pretty good orchestra with East-West's Orchestral Adventures, or put together Seinfeld-like bass licks with the Will Lee discs from Sampleheads. Throw a few overdubs in from Spectrasonics' Distorted Reality or David Torn's disc for Qup Arts, and voilà! — instant soundtrack.

Because many projects are short, don't involve many tracks, and are destined to play back over a limited-bandwidth medium (e.g., radio), the harddisk recording program's requirements are fairly relaxed. Even some of the consumer-oriented programs bundled with sound cards are up to the task.

### MIDI + DIGITAL AUDIO

This format (exemplified by programs such as StudioVision, Cakewalk Pro Audio, etc.) lets you handle anything record the narration, lay in a MIDI rhythm track, then add some digital audio overdubs. Several programs exist for Windows and Mac that have the features needed to do quick MIDI/digital music inexpensively. Another MIDI + digital audio option is to drive a sampler with the sequencer to combine MIDI and digital audio. Even a sampler with only 4 MB of RAM can record a 30-second voice-over, with room to spare.

### DIGITAL TAPE

Digital 8-tracks can work, no. Suppose you're recording a voice-over with a single machine: record the voice on one or two tracks, then cue up sample CDs and record the bits of audio where appropriate. If the audio runs out before you want it to, fade it out toward the end and crossfade in from the beginning on another track. As long as the background is a pad or ambience, you'll be fine. And if something comes in a little late or early, you can always time-shift tracks to compensate.

### ALL MIXED DOWN

BASF

adat

**BASF** 

1. FA

at

In most cases you'll still need to deliver a final stereo or mono master (possibly at a couple of different sample rates if you're mastering for online or multimedia), so mixing becomes an issue, espe-

to BASF ADAT MAST No Matter which ADA system you use.

Why? It's because BASF is introducing a new adat tape specifically designed to give you the ultimate performance from any adat system. ADAT *MASTER* delivers consistently lower error rates than other brands of tabes on the market — translating into fewer errors on your critical master recordings. And a specially constructed ABS shell provides precision tracking and reduces risk of dropouts caused by static or dirt. A convenient sliding erase-lock tab provides a simple means to safeguard important masters. Available in 40 and 60 minute lengths.

### **EMTEC** Magnetics

Distributed in North America by JR Pro Sales Inc. 🕐 Call 1-888-295-5551 for your nearest dealer, or visit our web site at www.jrpro.com

# The Real Deal.

Now available at all the best dealers!

in the second

ENERT

LINE INPUTS

LINE OUTPUTS

# Gina Digital Multitrack. \$499.\*

install your audio card with absolutely no hassles plug into it via 1/4" jacks mounted in a rugged breakout box record two audio tracks through the latest 20-bit 128x oversampling ADCs while simultaneously recording two other tracks via the 24-bit S/PDIF digital input and playing eight tracks back through state-of-the-art 20-bit 128x oversampling DACs while playing two more tracks through the digital out with 24-bit resolution (Whew!) build megatrack masterpieces, tweak them to perfection, and master them to DAT or CD using your favorite Win 95 audio software hear your tracks with thumping bass, crystalclear mids and sparkling highs (frequency response: 10Hz-22kHz, ±0.5dB; THD+n: 0.003%) and stunning dynamic range (greater than 98dB) do all of the above and still have plenty of money left over to serve the good champagne at your signing party

## **Gina** by есно So cool, you just might like your computer again.

Check your computer's digital audio recording capabilities—download The есно Reporter<sup>®</sup> system analysis software from www.event1.com

> \* includes multitrack recording/editing software CIRCLE/公社の時間時間のCARD

## EVENT Electronic

P.O. Box 4189 Balbara; CA 911-04189 Voice: 805 506 7777 Fax: 805-566 7771 E-mail: infor event1.com Web: inv.v.event1.com



cially as you add various disparate elements (GM module, samplers, etc.). This is where the recording environment's degree of integration really matters. Mixing a GM module is no big deal — change volume with controller changes embedded in the sequence and patch the stereo outs where appropriate — but adding digital audio isn't always as simple.

A program like Cubase VST, which does MIDI and digital recording along with effects and automated mixing, is truly a "studio in a box" that works well for this kind of application. However, even Sound Forge XP can do a decent job of combining pieces of audio if you're not afraid of premixing as you go along. I also appreciate Digital Wings' mixdown feature and Samplitude's bounce feature, both of which mix the audio (less any muted tracks) into a standard WAV file.

With a digital 8-track, one mixdown trick is to record onto six of the eight tracks, then mix the six tracks down into the two unused tracks. You can then transfer these over to DAT for the final master. This also gives a type of "automated mixing." If there's a problem as you mix, simply rewind, reset levels, and punch where you want the new mix to come in. Because the "mixdown deck" and "multitrack deck" are located in the same physical machine, they are always in perfect sync, so you can punch with impunity.

### **IS IT REAL MUSIC?**

I'll admit, I'm kind of a purist when it comes to creating music; I think it's best to have real musicians writing and playing real music. But for some applications, that's overkill, or out of the economic reach of those financing the project. I always thought using canned music was cheating, but as I do more projects that require background and not foreground music, my perspective is changing. Either you meet the time and budget requirements, or you're off the project. Needledrop music has always been a salvation under those circumstances, but now you can actually throw a little creativity into the process. In fact, you might even find it's fun.

Craig Anderton is a recording artist, lecturer, and author of the classic book Home Recording for Musicians, which was recently revised. He's gearing up for a new series of seminars called "Improve Your Demos 100%."

One year after stunning the industry with our 411, a 63 channel user-selectable UHF system for under \$1000, Azden is introducing the 412UDR, a full single-space rack receiver with antenna mounting on front and rear, and with all the great features and performance of the 411UDR.

AAZDEN

Tests in the field around the world have drawn rave reviews for the 411, with the RF performance and sound quality being compared to systems costing up to 5 times more!

Both receivers are PLL synthesized, dual conversion superheterodyne, true diversity, with balanced and unbalanced XLR and 1/4" outputs, tone squelch, output control, and status LEDs. Available with frequency agile handheld (41HT), or bodypack (41BT) with a choice of Azden's world-renowned omni-directional (EX-503M) or uni-directional (EX-505U) capsules.

End-user prices: 411UDR receiver \$589.00 412UDR receiver \$689.00 41BT bodypack \$159.50 41HT handheld \$399.00 EX-503M \$25.00 EX-505U \$49.00 AMC-2A \$150.00

### AMC-2A

ADENUIF

NOW Two Choices!

**412UDR** 

**411UDR** 

CHARGE IT! The 41 HT handheld can be used with either 2 AA alkaline, or our exclusive rechargeable NiCad battery, and you can charge it with our optional AMC-2A chorging station.

147 New Hyde Park Road, Franklin Square, NY 11010

(516) 328-7500 • FAX (516) 328-7506 E-Mail - AZDENUS@AOL.COM

Azden Home Page: http://www.azdencorp.com

EX-503M

**41BT** 

**41HT** 



CIRCLE O7 ON FREE INFO CARD

All through the audio industry people are talking. The big people. People like Humberto Gatica. They know what it means when a truly superior product comes along. It makes the job casier. It makes the client sound better. It gives the producer a little peace of mind. Humberto has been down the road once or twice; recent

HIS CREDIT LIST READS LIKE A ROAD MAP TO THE STARS.

PROFESSIONAL PRODUCTS

engineering credits include Barbara Streisand, Celine Dion, Michael Jackson, Rod Stewart, Natalie Cole .... you name 'em, Humberto's recorded 'em. His gear better work. That's why Humberto uses the dbx 160S Stereo Compressor. He knows that he has the music industry's most versatile, robust compressor. With the engineering on the inside to match the gorgeous architecture of the exterior, the 160S almost does it for you.

You see, when you publish a dynamic range spec of greater than 127dB, and you trademark a new VCA architecture, well, you better mean it. Especially when your name is dbx. We started the commotion 25 years ago, and have been the standard ever since. The 160S is the deserving heir to the heritage that comes with the dbx name and the 160 family of compressors. The 160S is destined to be the industry

"After I used the 160S once, I knew I wouldn't consider doing another project without it. It's in the top spot in my rack, dbx has done it again."

Humberto Gatica

benchmark for decades to come. Again. Visit your dbx dealer today and audition it for yourself. Humberto did. In fact it sounded so good he wouldn't give it back.





CIRCLE 24 ON FREE INFO CARD

	<b>VS-840</b>	Digital Tape	Mini Disk	Analog Tape
Virtuel Tracks	Yes	No	No	No
Cut and Paste Song Editing	Yes	No	Limited	No
Digital Mixer	Yes	No	No	No
Digital Effects & EQ	Yes	No	No	No
Waveform Editing	Yes	No	No	No
999 Levels of Undo	Yes	No	No	No

Duh.

The fact that digital recording is the wave of the future is no longer a secret. Unfortunately, which format to go with can be. But not for long. Introducing the affordable VS-840, a complete 64 virtual track digital recording studio and the first to record directly to a built-in Zip drive.

For the producer in you, the VS-840's random access recording system allows you to record a great verse and chorus and then

simply cut and paste tracks to try our endless song structures and arrangements. Throw in a built-in 12-channel mixer with 20-bit A/D converters, a full-blown stereo multi-effects processor, 64 virtual tracks with scrubbing ability, and you ve got an unbeatable package at an unbeatable price.

Head on over to your nearest Roland dealer and see where digital recording is headed. It's an absolute no-brainer.



http://www.rolandus.com CompuServe : GO ROLAND Fax-Back Information: (213) 685-5141, ext. 271 (Doc. #10237) Roland Corporation U.S., 7200 Dominion Circle, Los Angeles, CA 90040, (213) 685-5141. Roland Canada Music Ltd., 5480 Parkwood Way, Richmond, B.C. V&V 2M4, (604) 270-6626 Specifications subject to change without notice. All trademarks are property of their respective manufacturers.

Vorld Radio Histor

### **64 Virtual Tracks**

You can record up to eight takes on each of the VS-840's eight tracks. Record your solo over and over on the same track, keeping the previous takes. Bounce without fear, Comp the ultimate track. A total of 64 virtual tracks are available.

### **Built-in Effects**

The VS-840 features a world class COSM-based guitar preamp for modeling the greatest vintage tabe amps in history. It also comes with digital Reverb, Dalay, Chorus, EQs and much more.

Roland

### **999 Levels of Undo**

Now you can edit, bounce and record with peace of mind because with the VS-840's 989 levels of undo, operations or mistakes are never permanent.


### 7 touting

EZ Rooting lakes the late out of recording by automatically configuring your VE-KHI for granity simplified recording, bounding and moving, Recording has remain boost this easy.

### lomega® Zip™ Drive

The VS-840 uses a convenient built-in lomega Zip drive to digitally record your music, a first for digital multi-tracking. As simple as a cassette tape, Zip media is inexpensive, reliable, portable and available everywhere.





י סובועדאי בדעופובי

MIXERITRACK

Roland derras stude we

INFORMATION

Roland JIGITAL STUDIO

MIXERITRACK

Roland DIGITAL STUDIO

INFORMATION

INFORMATION

TIME

SET MEASURE MAIN

MASTER

MIXERITRA

SE MEASURE M

MASTER

MIXER/TRACK

TIME H

INFORMATION

# Mastering Mastering

When it comes to mastering, we've come a long way, baby...

PHOTO BY JIM HERRINGTON



### **BY AL KOOPER**

I think it's instructive for you to know how I learned about mastering. It's also pretty unbelievable as well...

In 1968, I began work as a staff producer at Columbia Records in New York. I was an admitted rookie and had plenty to learn. At the time, Columbia was known to have some of the finest vinyl pressings on the street. I would mix my albums only to be disappointed with the sound once the LPs got pressed. What was wrong ?

I asked Dave Rubinson, one of my colleagues, if he had any clues to my mystery. He asked me who mastered the albums. I said: "What's mastering?" He smiled and explained that the music had to get from the mixed tape to the lacquer that cut the LPs, and that was a process called mastering. He said the best guy at Columbia was Mike Ruschack, but that you had to request him, because he normally just did the classical line (the best pressings, natch). I went to see Mr. Ruschack and expressed my plight to him. He suggested that when I mixed my next project that I respect zero; that is, to keep the peaks of the mixes out of the red and keep a uniform level that *never* went in the red. I complied with his request, and on my next project I followed the mixes downstairs to the mastering rooms.

The house engineers for Columbia were all set up in a labyrinth of cubicles. Each of them, to a man, were sitting

"If we blow

a cutting

head, I pay

for it. Now

there should

be no

reason to

interrupt the

signal path

with all that

crap."

down with their feet up on tables and consoles, reading the morning papers, some smoking cigars, others drinking coffee while lacquers were being cut. This can't be right, I said to myself. I inquired of the gentleman who was responsible for mastering my project that morning why he wasn't monitoring the levels. "Oh, they've got clippers and compressors on there for that. It's the modern age. We don't have to do that anymore."

This did not sound right to me.

"Can't you take those clippers and compressors off?" I inquired.

"Nope. Against the rules. They're afraid we'll blow a cutting head. Those puppies cost \$300 apiece!" he countered. I asked him to get his boss down there ASAP. Meanwhile, I dialed Mike Ruschack's extension. "Mike, are you sure we

won't blow a cutting head if I respected zero in my mixes?" "I'm 95 percent sure, Al," he said. "That really shouldn't be a problem." I thanked him and turned around just in time to face the head of engineering for Columbia.

"I want to take out all the clipping and compressing on this record," I said. "Can't do that, Al," he replied gruffly. "It's against company rules."

"Why is it against company rules?" I asked naively. He explained about the cutting heads, and as he did so I reached into my pocket and pulled out three crispy one-hundred dollar bills. "Okay, here's your insurance policy. If we blow a cutting head, I pay for it. Now there should be *no* reason to interrupt the signal path with all that crap." A brusque man, he reached down and grabbed the three bills. "It's your crap shoot, Kooper. I hope you know what you're doing.

Pull out all the compressors, Ed!" I hoped Mike Ruschack knew what he was doing, 'cause I worked hard for that money!

They cut the lacquer, the cutting head survived, I got my three hundred back, and the album sounded wonderful.

I bring this up today because the principles of analog mastering are still the same. If you have a flash peak in your mix, some limiting or compression has to be employed during the mastering of the entire song. This is one of the myriad reasons that digital mastering kicks analog's butt.

In the Sonic Solutions program, all peaks appear in red. One has only to approach them with the cursor and tap them down to zero without affecting any other part of the song or program. That is reason enough

to dump analog mastering if you make rock records. Every time Alan Tucker (my current mastering guy) taps one of those red guys down, I think back to those guys with their feet up on the lathes, drinking a cuppa Joe, smokin' a stogie, and reading *The New York Post.* 

Ain't technology grand?

EQ

### IT'S QUIET, DEPENDABLE AND DOESN'T NEED A LOT OF ATTENTION. DON'T YOU WISH YOU HAD MORE FRIENDS LIKE THAT?

### THE SERVO 120 REFERENCE AMPLIFIER

Think about it. From one slim rack space, the Servo 120 gives you 60 watts per channel of clean, dependable power without creating any new problems in your life. All for less than 200 dollars.

Dedicated to "reference-quality" audio, the 120 features a wide frequency response of 10 Hz to 100 kHz (-3 dB) and quiet, convection-cooled operation.

The amp's front panel features individual level controls with LED meters and a convenient headphone jack with a speaker-disable switch for isolated monitoring.

Built tough, the 120 is housed in a solid steel chassis. Its Bipolar design and highquality toroidal power supply ensure consistent performance. Like all of our Servo amps, thermal and overcurrent protection circuitry is standard.

Servo 120. The kind of friend that's hard to find. Get acquainted with one soon at your local Samson dealer.



 $\Omega \mathcal{O}$ 

SAMSON

For more about Samson Audio, please call (516) 364-2244, fax (516) 364-3888 or write to Samson Technologies Corp., P.O. Box 9031, Syosset, NY 11791-9031. Visit Samson Audio at www.samsontech.com ©1997 Samson CIRCLE \$2,00, FREE INFO CARD

# Trina Shoemaker



PHOTO BY ED FREEMAN

Making music with this versatile, up-and-coming producer/engineer

### BY MR. BONZAI

Why are you an engineer?

Because I wanted to make music, but I was afraid I wouldn't be able to make a living just as a musician. I always knew that I could record music because I was a smart little girl, took the stereo apart, looked inside the 8-track, and listened to records with my Dad's headphones. As a kid looking at album cover photos, I already had a concept of studio recording. At 19, I moved to California to be a record producer and ended up at Capitol Records as a secretary. But I wanted to work in that studio and drive that console. Now that I know how to do it,

I can make my own records. This has been a long road, but not only can I make the records myself now. I can finance them, too.

What was your first professional engineering gig?

I did a Cajun record for Jean Dubois, and he did pay me. Before that, I learned the initial grace of engineering from Hugh Harris, a London artist. I had quit Capitol in 1990,

moved to London, and was working in a pub. I met a manager, Tarquin Gotch, who was managing Hugh Harris and XTC. He asked me to run his office, and in the basement was a TASCAM 1-inch 24-track. I walked in on the artist, Hugh Harris, and said I wanted to be an engineer. I started out punching in his vocals. I went back to L.A. and met up with Hugh again, who was working with the engineer Susan Rogers which inspired me. I got a job as an assistant at Dominion Sound in Santa Monica and took some recording classes. Then I packed up my things and moved to New Orleans, where I didn't know a soul. I got a job cleaning up at

Ultrasonic, one of the old blues studios. I fibbed my way into some live-sound jobs with producer George Porter [of The Meters].

Suspect: Trina Shoemaker Age: 32 Birthplace: Joliet, Illinois Occupation: Engineer, Producer, Singer **Residence:** New Orleans Vehicle: 1994 purple Chevy F-10 pickup Diet Highlights: Sushi and Taco Bell Hobbie: Painting

Selected Credits (P=produced, R=recorded, M=mixed): Sheryl Crow (R,1996); Amy Correia (RM, 1997); Victoria Williams (PRM, 1997); Midnight Oil (RM, 1996); Throwing Muses (R, 1996); Soul Asylum (M, 1996); Emmylou Harris (R, 1995); lggy Pop (R, 1994)

What bumped you up to top projects? I'd done some

demo jobs as a first engineer and some work with Lisa Germano and Iggy Pop. I started to get the sense of a full-on session. A producer named Malcolm Burn asked me to record a group called Giant Sand. This was 1994, and I

was finally the official engineer.

Was progress tougher because you're a woman?

Not for me, because I have never perceived myself as all that womanly. I'm as feminine as they come, but I'm tall and extremely fit. I was raised by my father and I know how to operate in a world of men. It was easy for me to say, "I can lift that case." My physical strength matched most of the guys and my intellect was strong. I just moved straight on through.

But the thing that turned me into an engineer is my love for music. I can hear a person's song and memorize the form in one run through. Musicians like







EO

# 16 IN+16 OUT-DIGITALDOMAIN-REALTIME-SYSTEM

And much more: TDAT16 is available - but be forewarned ... you'll have to add your name to the waiting list of recording engineers who were ahead of you! TDAT16's all new, yet mature and stable - we've taken our proven tripleDAT interface and added the powerful capacity of 16 I/O, while keeping all the features that earned tripleDAT a 1997 TEC Award nomination! Why gamble with products that are only on spec sheets. Don't risk your valuable studio time and recording talents with one piece of hardware combined with some "off-the-shelf" software interface. TDAT16 is a finely tuned hardware AND software solution. No installation adventures and no waiting for an update that actually works! Install TDAT16 and your creativity starts flowing. The fastest editing with all the power tools that make tripleDAT so outstanding: integrated CD-Writing and a whole suite of excellent REALTIME effects. You won't find this anywhere else - certainly not at this price! TDAT16 is the HDR soltuion for the digital studio. Now you're digital, stay digital. Link your digital mixing consoles, your tape (like Alesis ADAT or DAT16 powered PC together without ever turning back to analog.

The A8 and A16 external converter units are the ideal addition to TDAT as well as to other digital audio equipment having an ADAT interface. 16 (A8) or 32 (A16) conversion channels in true studio quality at an exceptionally attractive price. A8 and A16 are also perfectly suited for analog expansion of a free ADAT port on digital mixers, effect processors or synthesizers!

# T DAT 16

- PCI system for PC
   fast on-board DSP
- 2 x ADAT IN, 2 x ADAT OUT
- I/O can be switched to S/PDIF
- 20 bit stereo analog Out
- complete with DAW software!

OSÍRÍS SONIC RESTORATION

Optional DSP packages for expanding any CreamWare system:

Headquarters: CreamWare GmbH: Breitestrasse 16, 53721 Siegburg, Germany

nee www.creamware.com

High-End Sonic Restoration Solution: • Declicker, • Decrackler, • Denoiser, • Exciter and • Subbass Enhancer. All in realtime. Take yesteryear's material to the top of tomörruw's Charts! Eight modules in outstanding quality you can't miss: • Chorus, • Flanger, • 8 Band EQ, • Pan Modulation, • Transposing, • Signal Generator, • FFI-Analyzer, • Luxury VU-Meter.

sales: 1(800) 899-1939

CreamWare US Inc.: 446 Harrison St., Sumas, WA 98295, ph: (604) 527-9924, Fax: (604) 527-9934 Canada: 9428 Sherwood Ave., Coquitiam, BC V3K 1A9, ph: (604) 527-9924, Fax: (604) 527-9934

ire

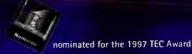
WALKERS

## TDAT ANALOG

- external 19" converter unit
- 16 analog IN (balanced)
  16 analog OUT (balanced)
- 2 x ADAT IN/OUT
- true studio quality
- BNC Wordclock port
- Sync: internal, external, WCL

# triple DAT master 💿 port

For many applications, 4 channels of I/O are more than enough, if so remember the entry level MasterPort and the professional, full-blown tripleDAT systems are your best solutions under Windows. Software version 2.5 (included with TDAT), offers a number of improvements and new features and Is available to all MasterPort and tripleDAT users - free. CreamWare - check it out and discover why so many engineers around the world have been using for tripleDAT with interated CD-Writing and realtime effects for so long!





### fidelity at work.

CIRCLE 71 ON FREE INFO CARD

World Radio History

that — when they play it once and I say, "Let's go back to that bridge section." I know what the chord changes are, and I'm able to talk musically. I can memorize their lyrics immediately and can sing them back and guide them through their tracks. I'm much more musical than I am technical. I don't even know how to demag heads.

How did you hook up with Sheryl Crow?

I had just left Kingsway as the house en-

gineer in July of '95 and she booked the studio. I walked in to pick up some of my DATs. Sheryl's producer had suddenly left and I could see that she was extremely upset. Karen Brady, the studio manager, introduced me and said I knew the studio better than anyone. Sheryl said, "Will you just record me tonight?" and I said, "Sure." I set up a cozy little setup and ran the multitrack while they were jamming. The song "Home" was written that night and the cut on the record is the very first take. Sheryl said, "We need to start rolling multitrack because this is turning into a song." I told her that I'd been rolling, played it back, and she was blown away. She asked me to continue to the end of the week, and then more in L.A. and New York.

But you didn't mix the record? No, Tchad Blake mixed — and did an amazing job.

You're back with Sheryl again?







MediaFORM introduces a New CD-R Duplicator Designed for the "Audio Professional"

### CD2CD/PRO CD-R Duplicator

MediaFORM's CD2CD/PRO is already the industry leader in CD-R copiers with one button burning of 6 CD's simultaneously, expandable to 24 drives, and autoloader ready. So how do we top that?

DAT's easy! MediaFORM's new Easi-DAT option allows audio users to interface their existing DAT player with the CD2CD/PRO by way of SPDIF and AES/EBU ports. Audio professionals can also take advantage of the CD2CD/PRO's unique track extraction feature. Finally, a CR-R copier that's flexible enough to meet all of your audio needs.

### MediaFORM


400 Eagleview Blvd., Suite 104 • Exton, PA 19341 Phone: 610-458-9200 • Fax: 610-458-9554 • Toll Free in the USA 800-220-1215 email: info@mediaform.com • web: http://www.mediaform.com

CD2CD/PRO is a trademark of MediaFORM, Inc. • All other trademarks remain the property of their respective companies

Come see us at AES Booth No. 787

**CIRCLE 54 ON FREE INFO CARD** 

#### Focus On The Most Important Musician On Stage.



#### Take Control of Your Sound – and Say Goodbye to Wedges – with the New Shure Personal Stereo Monitor

Let's face it. The band needs you. And to sound your best, you need the new, full-featured Shure PSM<sup>™</sup> 600 Personal Stereo Monitor. •The PSM 600 uses advanced technology and tiny earpieces to do what large, bulky floor wedge monitors can't: Give you total control of the mix you hear on stage. •You can choose a full, rich stereo mix. Or, to create your own personal mix, use Shure's innovative MixMode™ circuitry. MixMode allows you to raise or lower your mix level at will, relative to the others in the band. •The sound is full, clear and consistent. And the price, in wired or UHF wireless configurations, is thousands less than most competitive systems. •Start taking control of your sound. To learn more about the PSM 600, call 1-800-25-SHURE. In Europe, call

49-7131-72140. Outside Europe and the U.S., call 847-866-2200.



www.shure.com

#### CIRCLE 83 ON FREE INFO CARD

World Radio Histor

Yes. Right now I'm going out on the road and capturing stuff for the next studio record. We start in October in New York. What are you doing here in L.A. now? A record with Victoria Williams — producing, recording, and mixing. Making this record is a very wonderful experience. Do you have a console preference? API.

#### Analog vs. Digital?

They're both absolutely necessary. If all I have is a DA-88, well, I love digital. I don't really care if it's analog or digital, because

my sounds are gonna be warm anyway. Favorite microphones?

I love Sony C37A's, C12's, Coles ribbon mics, RCA DX-77, and the Sennheiser 421. But whatever works and is nearby is the one I like.

How do you mic a ukulele?

That's funny, I just recorded Amy Correia, an awesome ukelele player. I used a Shure SM81.

What would you like Santa to bring you this year?

۲

• i

• ....

. 28

A boyfriend.

# TLAudio VP 2051

CHRIS FOGEL - Recording Engineer Twe recording situations are unique in that you get only one shot to get a performance on tape, and you have to do it with limited space. My task was to recreate Alanis Morissette's studio sound in a live recording. I couldn't use my usual tube-mic plus 8-rack-space vocal setup, so I trusted the 2051. With minimal eq and only slight compression, I was able to almost match her studio sound, all in a single rack space.



TOM LORD-ALGE - Dual Grammy Award Winner for Best Engineer "The Indigo EQ2011 equalizer has given me the ability to EQ with clarity, rather than just tone 1 find it to be very musical. Any problem sound I have come across, I patch in the 2011 and it gives me the ability to add depth and clarity."



STEPHEN CROES - Producer, Arranger, Engineer - Stevie Wonder, Reetwood Mac, Kenny Loggins, ....

The Indigo EQ2011 equalizer and C2021 Compressor are exceptional - both responsive and flexible. I can stomp or be subtle - hype a sound or just detail it. The EQs highs are especially sweet and the tube warmth translates to rich mids and lows. The compressor design is fast and friendly, great on drums, percussion and guitar. These are real tools for any level of music production."

#### FROM PA2001

Add "warmth and width" to your tracks with a total of six 12AX7 tube stages run at 150 volts for maximum effect. Separate input and output level controls enable you to "dial in" the amount of tube overdrive you desire. Also included is individual control of 48v Phantom Power, Phase Reverse and Low Cut Filtering.

#### TUBE COMPRESSOR

Tube compressors have become an essential recording tool and Pro Audio Review Magazine wrote "I know of no other equipment in this price range that sounds as good". Also included is a side chain insert (for de-essing), fully variable Threshold and Gain Make Up controls and the 8 segment LED meter displays gain reduction or output level.

#### TUBE EQUALIZER

Tube equalizers provide that "fat" tube sound and are well suited for smoothing that "top end edge" present in digital recordings. The sophistication of the TL Audio EQ enables you to accomplish this while maintaining clarity. In the 2051, the flick of a switch positions the EQ ahead of the compressor in the signal path.



Ph 905.469.8080 Fx 905.469.1129 WWW.Sascom.com

**CIRCLE 221 ON FREE INFO CARD** 

If you were a musical instrument, which would you be?

A set of vibraphones.

What's wrong with the music industry? Nothing.

What do you listen to while you're driving?

Lost Goddesses of Country Music.

If you could go back in time before the birth of recording, what would you like to hear?

The songs of the slaves in the fields, the old spirituals of the South.

What is the first record you remember hearing?

"The Little Drummer Boy."

What did you learn from Tchad Blake? How unevolved I am.

Is there one album that inspired you to become an engineer?

Yes, the first Jimi Hendrix album.

Is there anyone you wish you could record?

Of those that are gone? Billie Holiday. Alive, Willie Nelson.

Do you have any good business tips? Return all phone calls promptly.

What was your most absurd experience in a recording studio?

Victoria Williams stuck her head in the bell of a Sousaphone and asked me to record her vocal that way, which I did. What animal do you identify with? The giraffe.

What is the biggest mistake of your life? Blind faith.

Any advice for getting a good start as an engineer?

Decide that's what you really want and then just do it.

Have you ever really pissed anyone off? Yes...

Why?

I'm not sure, but I'll tell you — they were mad.



Now includes 6 effects processors, 3 applications and full Sound Designer II and NuBus integration\*

# Bring Outboard Power to Your Desktop With Waves MultiRack

#### Simultaneous Access & Control

Now you can use Waves Plug-ins anywhere in real time. Simply plug MultiRack directly into the send & receive of your mixer and you can re-route any track through any effects processor, with a click of the mouse. Hit Save and a racks worth of award-winning processors will come back up next session, just the way you left them

Audi Media III 1-2 SIOI 4

See us at AES boot 116

#### Maximum DSP Card Power

MutilRack integrates easily into any studio and operates on almost any Mac with supported DSP conde. Ways' DSP Resource Management lets you run multiple effects on a single DSP chip with tree real-time 25 bit brotch out and very low log-line

> n the example shown 5 processors are running simultaneously on a single Audiomedia III board with DSP power to spare! Use more than one card and create multiple "virtual" racks, each with its own I/O, sample rate and stereo/mono combinations.

> > Now MultiRack even allows you to record to, or play from disk while processing through Waves Plug-Ins. No matter how you use MultiRack, you'll find that the power of complete preview, save and recall Improves your creative process.

Find out how to bring the flexibility, value and sonic excellence of the MultiRack Bundle to your desidop. Call us or visit WWW.multiband.net

us Waves • 6716 Central Ave. Pike, Suite 8 Knoxville,

e-mail: sales-info.us@waves.com • uk Waves • Europe/Middle East tel: 44 1637.877170 • fax: 44.1637.850495 • Waves Headquarters

Tel-Aviv, Israel • tel: 972.3.5107667 • fax: 972.3.5105881

TN 37912 USA • tel: 1.423.689.5395 • fax: 1.423.688.4260

The current MultiRock bundle includes the L1 Ultromaximizer, PAZ Psychoacoustic Analyzer, Q10 PcroGraphic EQ, S1 Stereo Imoger C1 Compressor. Gate, TrueVerb (Notive only), DLA StereoDeloy, IDR WaveConvert (Mac), and TrackPac Pro plus he Notive versions of the bundle ©1997 Woves Inc. All of the above and Woves are trademarks of Woves, Inc. All other trademarks are the property of their respective holders. • e-mail: sales-info.ks@waves.com

CIRCLE 84 ON FREE INFOGARD

WAVES

## Taking the Hiss Out of Gass

LA-based mix expert Jon Gass tells how he strives for vocal perfection and reveals his admitted obsession with sibilance

#### **BY RICHARD BUSKIN**

"Mixing, to me, is so much more creative than recording," says Jon Gass. "You're actually doing the creating, as opposed to waiting for the artist to show up. In fact, I don't think you even know how to track music until you've done quite a bit of mixing."

How's that for a novel idea? Then again, Gass is a novel kind of mixer, and one who has forged a considerable reputation on the basis of behind-theboard heroics that fly in the face of straightforward balancing or dabbling with effects. For him, mixing is *the* most important part of the record-making process, and it therefore warrants more than the mention that it often gets in producer or engineer interviews.

Babyface, Whitney Houston, Paula Abdul, Jermaine Jackson and Bobby Brown are just some of the artists whose records were recorded and mixed by Gass between 1985 and 1990, while Houston and Babyface are also among those who have since benefited from his skills as a full-time mixer. The others? Toni Braxton, Madonna, Boyz II Men, Vanessa Williams, The Bee Gees, Kenny Loggins, Maxi Priest, Aretha Franklin, David Bowie, Earth, Wind & Fire, Robbie Neville, Natalie Cole, The Gap Band, and Smokey Robinson, to name but a few.

#### THE CHAIN OF HISS


Greatly influenced by the music of The Beatles as a youth, Jon Gass got his first guitar at the age of ten and spent most of his teenage years playing in a variety of bands around his native Oregon. At the same time, he was always interested in recording technology, even if his personal assets in those days only stretched to financing a "home studio" consisting of three cassette decks. "Those machines helped me to figure out how to double parts and do overdubs," he now says. "You know, the 'chain of hiss'! Still, it was just cool to have stuff doubled and tripled..."

Eventually the cassette decks were augmented by slightly more upmarket gear, and then in 1980 Gass relocated to Los Angeles where he started working at a small 24-track studio. "That place charged like \$35 an hour for the room, and I was included in the price," he recalls. "Basically, it was a cheap mix joint for R&B — they'd cut the tracks at an even worse studio!"

Over the course of about three-anda-half years, Gass learned the ropes of both recording and mixing, prior to branching out on his own in 1984 and working on R&B assignments for Solar Records. Among the label's clients were LA Reid and Babyface (real names Antonio Reid and Kenneth Edmonds), who moved to Los Angeles in December of 1985, and for whom Gass immediately began engineering. This would be the beginning of a beautiful friendship between JG and the two producers, and one that continues with "Face" until this day, in spite of the fact that he and Reid — once codirectors of LaFace Records have now gone their separate ways.

We'll get to the working relationship with Babyface in a minute, but first we should take a look at Jon Gass's modus operandi as a mixer. After all, don't forget his assertion that, for him, this affords more creativity than the actual recording process.

"You can make everything sit in a different space," Gass explains. "It's just so important. For instance, when Babyface comes in to listen to a mix that I've done or I'm working on, he doesn't say, 'Wow, that sounds good!' He's not that concerned with each sound, but with




THE "S" MAN COMETH: Jon Gass explains how he gets the right vocals during mixing and how he kills nasty sibilance problems.



# Your brain on Mojo.

#### MH4 mojo cans



Use your brain. The MH4 Mojo Cans Amp offers way more gain for the buck! Use our MH4 and your ears will thank you while your wallet remains your friend. Think about it. Rane quality and reputation for a small investment. This is a no brainer! Available

at select Mojo

HIDNES

HONES

dealers.

Rane Corporation Tel 206.355.6000 Fax 206.347.7757 Web Site http://www.rane.com

CIRCLE 65 ON FREE INFO CARD World Radio History



how the mix actually feels. As long as it feels really good and he wants to hear it again, that's what's important to me. It doesn't matter if maybe one little part that he heard was louder on the demo. What's that got to do with it? No one else has heard the demo. It's just got to feel good; it's got to build the right way and to have emotion around the singer. Not every singer has perfect emotion all of the time. So, if you can build the mix and create these textures around the vocal, that's really what it's about. It helps sales.

"For me, the main objective is to keep the lead vocal natural and crystal clear without destroying the band. A lot of mixers just seem to head for the 'telephone' lead vocal sound, and, sure, that makes the job really quick, but it won't fly with some of the caliber singers who I work with. Try that with Whitney or Madonna, and it's going to be, 'Have a nice day. See ya!'

"I therefore start a lot of mixes with the vocal. If it doesn't already sound pretty natural, I'll try to correct that, and then I'll bring the instruments in around it. A lot of other people will work on a mix for hours and not even listen to the lead vocal, and that amazes me, because sooner or later it's got to be there, so you might as well get used to it."

#### **CORNERING THE ENGINEER**

While Babyface's engineers vary from project to project, Jon Gass takes care of about 90 percent of his mixes. The usual process is for the men behind the board to decide on the technological approach and equipment that are required in order to realize the artist and producer's objectives. However, when Gass is involved with the project, he doesn't hesitate to chip in with how he thinks things should be done.

"I often corner the engineer and say, 'Hey, back down a little bit with the attack time of the compressor on the vocal. You're clipping it off a bit too much, so try this ...' The producer may be concerned with the performance and not thinking about compression attack time and all that, and the same often goes for the engineer who isn't thinking about the mix that he'll have no part in.'

Does this attitude lead on from that line at the top of this interview, stating that you first need to mix before you can after I'd been mixing for a year or two that I started to recognize the frequen-

cies that make things work better on tape," comes the reply. "Especially vocals. It's so important to get it right during the tracking, rather than just set up a microphone, hack it onto tape, and think, 'Ah, I'm not mixing it anyway. Who cares?' I have certain microphones and I'll only record with those; highly modified Steven Paul mics that sound beautiful. The top end is the secret. They're very smooth, very silky, very breathy, and, any time that you have the right kind of breath on the mic, you're half-way home in the mix."

So, what we have here is the mix engineer telling the recording engineer what vocal mic he wants him to use? "That's right. I mean, with a lot of the outside projects I don't know what

mics they use - I've certainly learned from them what not to use! For instance, I hate [AKG] C414's on vocals, and I can usually hear if one has been used even before the tape has been put on the machine ... I can hear it as the tapes walk by! 'There's a 414 on that vocal! Oh no!' The problem with that mic is that the really sibilant area is right in the midrange - the 2 and 3k range — and the only way that you can cut out the 's' sounds, which are like knives cutting through the tweeters, is to take out part of that range. That, however, is where all of the clarity is. It's just brutal and there's no hope. You've got a long day ahead of you."

#### **OBSESSED WITH 'S'**

This brings us to a topic that has virtually turned into an obsession for Gass sibilance! Basically, he can't stand it, regarding it as nothing less than a curse on a good record, yet it stalks him. He hears it in people's speech, in their singing...even his own name can be horribly abused - "Er, excuse me, is your name Jon Gassssss?"

"You know, I'll be sitting on a plane and be able to hear the S's of a guy who's sitting six rows back," he groans. "I just want to go back there and hand really know how to record? "Yeah, it was Shim some real-time vocal de-esser! I can't sleep, I cannot even relax when I hear that sound. There was one particular flight back from Atlanta where all I could hear was this guy's sibilance. It was brutal!"

When, where, and why, I ask, did this whole obsession start? The answer: At a mastering session back in 1987, for a record by a minor artist whose name Gass no longer recalls, some sibilance had crept into the recording that Gass himself had no involvement with. He was the mixer and didn't consider the problem to be all that bad, yet during the mastering the entire track had to be de-essed, and in the process that also managed to destroy the sound of the percussion.

"I've been obsessed ever since," Gass now admits. "I know most listeners couldn't care less about this whole

"I don't think you even know how to track *music* until you've done quite a bit of mixing."

thing, but it drives me insane. Basically, the rule is to keep the S's at about the same level as the vocal air, but the hard part is that you have to achieve that without making the artist sound like he's just been punched in the mouth! I hear records all the time where people clearly haven't got the hang of it; you can't make out what the singer is saying. There's so much compression or whatever that it almost sounds distorted. So, there are other people who obviously don't like S's either. but they don't quite know how to get rid of them yet!

"On the other hand, I do remember working on a song way back where an 'S' hit right at the same time as a snare. Now, without the 'S' on the word, it changed

the meaning of the song, but I couldn't get the 'S' loud enough because the rattle of the snare just wiped it out. There was nothing I could do, and it was kind of tragic actually. The only thing that really could be done was to just roll the top end off of the snare ... "

In this particular case, maybe Gass could have done with a re-esser instead of a de-esser. "At this point I'm really into sidechain de-essing, where I just run a compressor in the sidechain mode with an EQ on it and pump up the frequencies that are bad. There's a way of doing that on the SSL that is really excellent."

Gass also happens to think that the

# Burn Rubber!

The V& from Digital Audio Labs. It's 16 real tracks of hard disk recording and editing for the PC. It's up to 32 channels of digital mixing. It's a real hot rod!

#### Audio Quality is Job 1

When it comes to sound quality. Digital Audio Labs cuts no conners and the NB bD peripherals are no exception. Take the Big Block for example. This 8 channel cark mount A/BD/A sports 5/B ratios in excess of 90BB and crosstalk better than 100dB! Add to that the ability to completely cooligure the Big Block from software, right Boain to the individual analog gain trims. We even solated the ground, making the system virtually impervious to ground loops



#### "I wish my mixer was this flexible"

With the VE's completely unrestricted, totally automated mining and routing architecture, your only limitation is your imagination, if you can think of a mixer, you can build it. Want a specialized

tracking: inteer with a compressor on even input and a fampy die matrix? No problem Want to use that vocal input channel, including all plug-to effects settings and all seads, on several different makers? It's done. Create specialized consoles for each job or project and medify and build may channel, with payer as needed

#### 300 MIPS, No Waiting

-----

Add up to three DSP Superchargers and RAM inducate modules to the V8 and get chargers upon themes of realtime, sontaltaneous EDs, dynamics processors, and reverts summineed Approved place in package. like the Waves VE Pack<sup>®</sup>, the them on disk tracks or stream like inputs and AEAT channels through them, transforming your V8 into a monster effects rafk



#### 

#### The Slickest ADAT Interface on the Planet

And the very settle for full the difference of a calculation the VM rives you the whole ADAT and the very settle for full content interface is the only PC system that includes 8 channels of ADAT light proceeding of the provided of the system. Remote control a single ADAT or barries of them. Fly ADAT tracks on and off the hard disk in rock solid sync. Simultaneously play back ADAT and hard disk tracks through a single mixer with full automation and realtime effects. (Hang in there, DA88 ownerswe have a special surprise for you...)

#### The Audio Gearhead Partners: The V8's Secret Weapon

Since the V8 runs entirely on third party software, you already know how to drive it! Why shackle yourself to a proprietary software interface when you can choose your own from among a growing list of Audio Gearhead Partners? And don't worry about compatibility between programs and plug-ins; if you see the Audio Gearhead Approved symbol, they're simpatico. But what if your favorite software's not yet Audio Gearhead Approved? No Sweat. The V8's .WAV emulation makes standard windows programs think they're talking to up to four CardDPlus's. Now that's hip, Daddy!











MINNETONKA® SOFTWARE





13705 26th Avenue North Plymouth, MN 55441 612/559.9098 Fax 612/559.0124 www.digitalaudio.com ©1997 Digital Audio Labs

CIRCLE 22 ON FREE INFO CARD

more wireless options. . there is still only **One Real Choice.** 

In a world of

#### **Choose the Nady Bronze Series for** the best price in wireless today. Bar none.

Nady made the original high performance, low cost professional wireless and has, for over 20 years, continued as the wireless Nady's leader. new Bronze, Silver and Gold series models are the latest breakthroughs in price and performance.

LOWEST PRICE. The revolutionary, new Nady mid band VHF Bronze Series is the lowest priced professional wireless. If you're on a budget but refuse to compromise on sound, Nady's Bronze Series is your wireless of choice.

BEST SOUND. Nady's patented, Emmy Award winning companding technology-providing up to 120 dB dynamic range-continues to deliver the best sound in wireless.

To Be Your Best Ask for the Best— Nady Wireless.

#### The Real Choice.



NADY SYSTEMS, INC. 6701 Bay Street, Emeryville, CA 94608 510.652.2411 Fax: 510.652.5075 Internet: www.nadywireless.com Nady's rugged, all metal HT-1 transmitter (shown actual size)

#### TECHNIQUES MIXING

SSL itself is really excellent, having utilized it as his mixing console of choice for the past 11 years. "Back in '90 somebody gave me a hard time and said that he really wanted me to do a certain mix on a Neve," he recalls. "I asked why and he said, 'Because you can't get any bottom out of an SSL.' Well, just a couple of months before that I think there were 22 songs that I had mixed on the R&B charts all at once, and so when this guy made that statement I got so mad that I raised my rates to everybody! 'You can't get bottom out of it, right? Okay!' It really doesn't have anything to do with the board as to whether or not you can get bottom. What would even possess somebody to think such a thing?"

#### I'VE GOT YOU, BABE

Jon Gass often does his mixing at Brandon's Way in Los Angeles, where he sits behind an 80-channel SSL 4080 G Plus board with Ultimation, and likes to mix very quietly on JBL monitors and Yamaha NS10's.

One of the more recent tracks that Babyface and Gass have worked together on as producer and mix engineer is "Mama," a ballad from the soundtrack to the movie Soul Food, featuring the harmonizing vocal talents of Boyz II Men, together with drums, acoustic piano, Fender Rhodes, synth strings, and electric guitar. A fairly straightforward song to work on, it nevertheless points up the way to how Gass likes to focus on vocals, which, in this particular case, took up a total of ten tracks: four leads and six harmonies.

"I was chiefly concerned with getting the vocals to feel as full as possible while still being able to hear the instruments," he says. "The first thing that I did was push up the lead vocals and check what the main problems were going to be. These amounted to a lot of different sound changes and vibe changes, being that certain parts of each section had been recorded at different times. So, one line might be kind of a warm, closemiked sound, and then the next one may be a more distant, much thinner sound.

"The other thing is that the lead vocal on this track switches between three of the singers, so once I found the key to one lead vocalist, my work wasn't over in that respect. I had to figure out how to smooth out the sound between three people. Splitting to different tracks and re-EQ'ing each of the sections so that they still sounded really warm was the hardest part, and for that I used a ton of outboard gear.

"My favorite EQ gear is the Avalon 2055. It's untouchable, and I can say that while pointing out that I'm not sponsored by them! Even hardcore users of other kinds of EO that have used the Avalon have said how much they like it. Basically, you can get inside of any instrument, no matter how it has been recorded, and you can fix it or pull out what you don't need. It's just extremely accurate and has a very fine Q. You can go extremely narrow with the EQ band when you're searching for things. For instance, I like to go either +20 or -20, and then search with the frequency device and maybe try to find what I'm looking for. Well, you can be adding or taking out a lot, and these EQs are still very, very musical. Very expensive, but worth every penny.

"In terms of the other outboard gear, I used 30 different channels of compression - insane! These included Avalon, Summit, Tube Tech, Teletronics, and UREI 1176's and 1178's. All installed in the room here [at Brandon's Way] along with a bunch of dbx's that I don't use. I'm really spoiled here, especially having 1176's and 1178's for instruments, and then the Avalons and Summits for the vocals. Sometimes I might revert to tube compressors instead of the Avalons, which are pure Class A, and on one of the guy's vocals on "Mama" I couldn't get the EQ that I was looking for without going to a tube.

"This room is packed with gear, and my poor assistant, Kyle Bess, has to write a book at the end of every song for all of the recalls! I use tons of outboard gear and sometimes it doesn't sound like I'm using any. I might use 10 or 15 different reverb delays in the mix, but I don't really use 'long hall' or any of those types of 'verbs. They're all either real short or a chorus, and I use them to create space without destroying the track with EQ. That would be the last thing I'd do. I'd rather create a little vibe, and that's not down to training, but just a musical way of mixing. That way it'll sound good at home, because I'm not trying to squeeze things so hard."

#### THE PERFECT BOTTOM

Gass likes to start introducing the instrumentation fairly soon after he has played around with the vocals in order to see how far he will have to go to make everything fit together. In a practical sense this means ascertaining what is continued on page 150

<< AD # >> OBO204 << TYPE: >> Teaser << MANUFACTURER: >> Akal Professional << BEGIN AD DATA: >> [ PRODUCT NAME ]

#### DPS12

[ DESCRIPTIVE DESIGNATION ] Digital Personal Studio [ FUNCTIONAL DESCRIPTION ] Integrated hard-disk recorder/digital mixer

[ KEY FEATURES ]

#### 12 macks

Sounce great - 16-bit linear - no compression Records 8 tracks simultaneously: 6 bolances analog inputs + stereo digital input MfDI-automatable digital mixer - 20 shannels at mixdown Really easy to use Additional SUPPORTING FEATURES ]

250 virtual tracks Easy-to-read backlit graphic display Random-access editing with 250 tevels of Undo Digital EQ Optional MultiFX board Optional built-in JAZ drive

[ PRICE ]

>> END AD DATA <<



#### >> CONTACT INFORMATION: <<

### **AKAI** professional

AKAI MUSICAL INSTRUMENT CORPORATION PO Box 2344, Fort Worth, Texas 76113-2344 phone 817 336 5114 fax 817 870 1271 email akalusa@ix.netcom.com http://www.akal.com/akalpro In Canada cuntact Power Music Marketing 3849 Billion Street West, No. 24, Toronto, Ontario MBX 1E9 chone 415 44 1226 fax 416 234 0824

CIRCLE OS ON IREE INFO CARD

# The Artist as Studio Owner

To fight rising production costs, record companies are looking to set up artists with studios of their own

#### BY SCOTT RUBIN

Any artist, producer, or writer who has ever spent time in a commercial recording studio knows how difficult it is to be creative under constraints. Stumbling blocks could be in the form of time, money, or anything else that could hinder the creative process. Frequent checks of the clock as the engineer rewinds the tape for a 37th pass at a vocal overdub make most people involved with the project panic. Although some artists in the industry thrive under such conditions, most would rather orchestrate their ideas in a different manner; in more familiar surroundings.


With budget trends in the music industry spiraling downward due to diminishing record sales, labels have started to find a way to control studio costs without hindering the creative process of their artists: Production setups for artists. Of course, for readers of this magazine, this is no surprise, but for some record company execs, this came as eye-opening news.

Taking a look at how the purchases of equipment are laid out in their contracts, artists usually have equipment purchases built in as part of their recording budget that are fully recoupable by the label. In other cases, some artists are getting the labels to purchase the gear outright for them. Though fully recoupable, the purchases don't affect the traditional recording budget.

When a portion of the recording budget goes to the artist for purchasing equipment, they can then spend countless hours on a seemingly simple chord change in the comfort of their home or rehearsal hall. It's not a new concept, but with more frequency, labels are signing artists who have the ability to not only write material in the traditional sense, but artists who can record and organize it as well. Of course, being a great writer doesn't mean you can record the guitar part you've written. With that, a delicate balance has risen out of the ashes from demo tape hell. While some artists strive to record as much as possible at home via hard disk or digital multitrack, others are just looking to draw a picture of the song and have it as together as possible by the time the studio clock is running.

A current case in which labels are getting more involved in guiding their artists through project studio set-up is taking place at the Universal Music Group. A few newly signed artists at the label have had portions of their deals structured to include equipment purchases. It seems as though most purchases run between \$3000 and \$25,000. Yet, that is not always the case. "We are currently doing a deal with a band from the U.K., who are looking for \$50,000-\$75,000 [for equipment]," says senior VP Jocelyn Cooper-Gilstrap. The idea in such a case would be for the band to do as much recording in-house as possible, then go out to do overdubs and mix. "If you've got your own equipment, you can sit home and write without constraints. It's very important for the artists that I work with to have that ability," states Cooper-Gilstrap.

Of course, good gear alone does not a make a great recording. "Anybody can afford a decent mic and a preamp, but it's more a factor of the environment while creating," says producer Bob Power. A huge proponent of preproduction, Power makes it a rule when taking on projects. "My artists never create their records fully in a commercial studio. It can tend to be a waste of money and 1 try to have them realize that money spent foolishly on exorbitant studio fees comes out of their pocket in one way or another," Power comments.



WHAT'S NEW WITH WU?: Loud Records, Wu-Tang Clan's label, helped the group finance their new project studio.

# An Inside Tip from a Professional.

"After comparing the CAD E 100 to the mics I have been using on kick drum... it outperforms them all!"

Randy Siegmeister, Production Manager - Touring and Special Events for Maryland Sound

When it comes to choosing microphones, Randy Siegmeister relies on *years* of touring experience as house engineer fo top performers like Mariah Carey, Daryl Hall & John Oates, Roberta Fla Juice Newton, and Anita Baker.

His choice of the CAD E 100 Servo-Condenser, super cardioid microphone on kick drum has yielded phenomenal results... just one of the many applications the E 100 handles, delivering superior performance.

With extraordinary extended low-end response, extremely stable ballistic capability and wide bandwidth, the E 100 provides a detailed and transparent audio image of the sound source, well beyond any other microphone at its price point. Whether you're in a studio or on stage, the E 100 will produce exceptional reproduction of vocals, acoustics, amp stacks and of course... percussion.

> OPP ON - Odb -20db POWER HI-PASS PAD EQUITEK E-100

Professional Microphones

(AD microphones - found in studios and on stage with major tours in venues worldwide. 1-800-762-9266. e-mail cti\_audio@msn.com CIRCLE 19 ON FREE INFO CARD

World Padio History

With access to the Age of Information, some artists and writers are quite versed in the area of recording technology. With the use of video, the Internet, and an overall need to "do things myself," some artists today know more about the recording process than certain producers. Where once creating the perfect guitar riff was the highest level of achievement, nowadays artists like to record that part on tape as well.

Caleb, an artist on Universal Records, finds the whole process of recording and creating to be invigorating. "The demos from which I got signed were basically done at home. In my case, I will try to do as much recording at home as possible," says Caleb. Unless there is a magnificent vocal performance, Caleb plans to dump as much material from home at the studio, then cut vocals and mix. "I would imagine that most writers or artists would want to have a certain amount of gear. If you get an idea at four in the morning, you can just hit the switch and be off from there," says Caleb.

It is widely known around the in-

dustry that Alanis Morrisette producer Glen Ballard recorded most of her debut LP, Jagged Little Pill, in his own apartment. Though armed with plenty of today's top equipment, Ballard worked off the creativity that he and Morrisette formulated while writing together. Some 15 million records later, one can see that studio time is not always a necessity for creativity. In some cases, the preproduction setup for an artist can be as little as \$2500. Many hip-hop and R&B tracks can be done mostly in-house, since the basis of the genre is keyboards, drum machines, and/or sampling.

At Loud Records, home of The Wu-Tang Clan and Mobb Deep, Matt Life, director of A&R, wants his artists to put their songs together before they hit the studio. "My feeling [of preproduction] is that it's best for just the track. It should be a sketch of the song," says Life. Citing a balance between writing/recording at home and in the studio, Life states, "The more time you spend on something, the better you get. If an artist isn't all that knowledgeable about equipment, the best way to learn is by doing it over and over." Making reference to successful records done at home, Life says, "RZA did the whole *Raekwon* record for [Loud Records] in his project studio."

As technology brings new and easier-to-use products, advances in recording will continue to allow artists to create more in their own project studios and eventually use that material in the final mix. Those artists who wish only to use the project studio for creativity eagerly do so, most often with their labels' consent and encouragement. Record companies are forever on a search for new and more effective ways to cut costs, and having an artist hand in material before spending time in a costly commercial studio is such a way. Spending less time in those studios is another. Labels love artists that are self-contained; who don't require a big-name producer. Hiring a name producer costs money and takes away from profits. An artist who has a production setup can look forward to many hours of uninterrupted creativity. In addition, it probably will make the recording process easier, with less jagged pills to swallow. EQ



Putting together a complete professional studio used to be complicated and expensive. Until now.

light & Day

PARIS<sup>™</sup> is everything you need to record, edit and mix 24-bit digital audio in an easy to use and affordable package.

PARIS integrates massive DSP power, expandable interface options, a dedicated control surface, and fast, intuitive software into a complete 128 track recording studio.



#### PARIS. The dawning of a bright new way.

#### PARIS features:

- Plays 128 Tracks
- 24-Bit System
- Dedicated Control Surface
- Cross Platform Compatibility
- Real-Time Effects and Parametric EQ
- Parametric EQ
- Open Plug-In Architecture
- Expandable I/O





#### www.ensoniq.com

PARIS - Professional Audio Recording Integrated System • ENSONIQ Worldwide Headquarters • 155 Great Valley Parkway • P.O. Box 3035 Malvern , PA 19355 • USA

CIRCLE 27 ON FREE INFO CARD


The AES Convention always brings with it a herd of new product introductions that set the tone for the upcoming year. Here are some highlights...

#### **MIXING MAGIC**

#### **IT'S IN THE CARDS**

esigned for professional production and editing environments, Antex Electronics' StudioCard AV Pro is a 32-bit memory-mapped board for broadcast, film, and multimedia soundtracks. The Antex StudioCard AV Pro utilizes advanced delta-sigma oversampling technology with linear phase response to achieve 95 dB (typical) of dynam-

review



ic range at less than 0.003 percent total harmonic distortion with 20 dB of headroom. The card also offers advanced synchronization for nonlinear digital video editing, the ability to read and write SMPTE (LTC and VITC) and MIDI timecodes, a digital mixer, and balanced analog I/Os with XLR connectors. The Antex StudioCard AV Pro carries a list price of \$1595. For more details, contact Antex Electronics, 16100 South Figueroa Street, Garden, CA 90248. Tel: 800-338-4231. Web: www. antex.com. Circle EQ free lit. #102. he second offering in Allen & Heath's MixWizard Series, the WZ20:8:2, is a dedicated 8-track recording mixer complete with 8bus routing and eight tape return inputs with stereo cue and effects routing. The WZ20:8:2's unique "mixdown" switch instantly configures the inputs, giving multitrack signals the benefit of full-channel EQ, effects, and inserts. The console's tape return paths are available as additional inputs, providing a total of 28 inputs for mixdown. The console also offers eight mic/line inputs on balanced XLRs and jacks with individual channel inserts, and each mono channel features six auxes on six dedicated knobs (the first four pre/post selectable and last two post-EQ) and 4-band, two-sweep British EQ with EQ in/out. Six stereo

line inputs feature 2band EO and access to all six auxes. For more information, contact Allen & Heath U.S., 8760 South Sandy Parkway, Sandy, UT 84070. Tel: 801-568-7660. Circle EQ free lit. #101.



#### HIP TO BE TRAP

amsa's new WS-AT300 15-inch 2-way loudspeaker system incorporates original "Square Contour" waveguide (SCWG) technology, enabling retention of the smooth dispersion characteristics of a spherical waveguide while dramatically improving long throw. This 400-watt continuous handling system incorporates 45mm high-frequency drivers in a six-sided trapezoidal design. The cabinet's integral stand and fly mounting points allow hanging versatility, array setup, or stage monitor positioning. The system also features a high-impact molded resin enclosure that allows easy stacking and Neutrik Speakon and 1/4-inch connnections. For more information contact Panasonic/Ramsa, 6550 Katella Ave., 17A-7, Cypress, CA 90630-5102. Tel: 714-373-7277. Circle EQ free lit. #103.

#### **KEEP IT DIGITAL**

he dCS 972 DDC digital-to-digital converter is dCS, Ltd.'s newest sample-rate and format converter. The unit features input and output frequencies from 11.025 to 96 kHz, as well as 1st, 3rd, and 9th order noise-shaping options. The dCS 972 is capable of audio conversions between the four principle digital interface formats: AES, dual AES, S/PDIF (on RCA, BNC, and Toslink connectors), and SDIF-2. The unit utilizes DSP circuitry and proprietary algorithms to

carry out conversions in real time, while achieving a low noise floor. For more information, contact Canorus, Inc., 240 Great Circle Road, Suite 326, Nashville, TN 37228. Tel: 615-252-8778. Web: www. canorus.com. Circle EQ free lit. #104.






#### **PORTA POWER**

bout the size of a lunchbox and light enough to carry in one hand, the Far Outlet Personal Power Station from Galaxy Audio is a fully self-contained portable source of 110 volt, 60 Hz, household current. The Far Outlet is designed to provide up to 250 watts continuous and 400 watts peak power. Exclusive Digi-Scrub digital filtering circuitry helps to produce extremely lownoise AC power that will not introduce distortion into computers or audio devices. The Far Outlet's built-in charger allows it to be used as an uninterruptible power source, and also allows it to be charged via a wall socket or (with the optional converter) a car's cigarette lighter. The unit requires no fuel, makes no noise, and emits no fumes. For more details, contact Galaxy-Valley Audio, 601 E. Pawnee, Wichita, KS 67211. Tel: 316-265-9500. Web: www.galaxyaudio.com. Circle EQ free lit. #105.

#### **DISC DOUBLER**

he MediaFORM CD-4003 CD2CD copier is a standalone system that houses the MediaFORM smart controller, which identifies and copies complex formats (ISO, CD-Audio, Hybrid, Mixed Mode, and HFS) on the fly. without the use of an internal drive. The CD2CD copier also features a unique track-extraction feature that allows users to mix tracks from various discs and record at 4X speed for specific jobs. The unit also offers support for up to three 4X recorders and the CD-2600 Autoloader. The CD2CD base model carries a suggested retail price of \$3195. For more details, contact MediaFORM, 400 Eagleview Boulevard, Suite 104, Exton, PA 19341. Tel: 610-458-9200. Web: www.mediaform.com. Circle EQ free lit. #106.



#### **MONITOR MAVEN**


reated as a result of customer requests, Carvin's new HT760M stage monitor amp is a 2-space, rackmountable unit that houses two power amps, defeatable dual 9-band graphic EQs, and unique opto-isolator limiting circuits. The amplifier's 30mm EQ sliders feature frequencies of 60, 120, 250, 500, 1k, 2k, 4k, 8k, and 16k at ±15 dB for optimum control of feedback. Both inputs and outputs can be bridged and a ground lift feature eliminates hum and noise. The HT760M delivers a full 750 watts into a 4-ohm bridged



load and sells for \$479. For further details, contact Carvin, 12340 World Trade Drive, San Diego, CA 92128. Tel: 1-800-854-2235. Web: www. carvin.com. Circle EQ free lit. #107.

#### GET LOADED WITH A 6 PACK

icroTech Conversion Systems' "6-Pack" is a set of six tray-loading drives that uses only one of the five modular bays of MicroTech's automatic, multi-job ImageAutomator. Users can mount up to two 6-Packs on one ImageAutomator, which still leaves three bays open for printing, media handling, and disc analysis devices. For more information, con-



tact MicroTech Conversion Systems, 2 Davis Drive, Belmont, CA 94002-3002. Tel: 800-223-3693. Web: www.microtech.com. Circle EQ free lit. #108.

#### **SOUND'S GREAT...LESS FILLING**

VIE

SC Audio Products' PowerLight 2.4 mono block amplifier delivers up to 2400 watts at 2 ohms and is equipped with a standard NEMA 15-ampere line cord and connector (120 VAC models). This configuration allows users 600 watts per speaker when powering four 8-ohm speakers in parallel while operating on a 15-amp AC service. The 18pound, 2U PowerLight 2.4 utilizes QSC's PowerWave switching technology for high power and enhanced bass response. Standard features include a defeatable clip limiter, detented calibrated gain control, Neutrik "Combo" connector with both XLR and 1/4-inch inputs, and an LED meter that indicates signal level and amplifier status. The PowerLight 2.4 also offers

an HD15 "dataport" connector that allows interface to QSC's CM16 MultiSignal Processor. For more information, contact QSC Audio Products, Inc., 1675 MacArthur Boulevard, Costa Mesa, CA 92626. Tel: 714-754-6175. Web: www.qscaudio.com. Circle EQ free lit. #109.



#### ...AND THE PITCH

urePitch from Wave Mechanics is the world's first real-time, formant-corrected pitch shift program for Digidesign's Pro Tools platform. Using state-of-the-art DSP techniques, PurePitch preserves the spectral character of the original source material, even when shifting the pitch by large amounts, allowing for natural sounding pitch shift. PurePitch fully supports the automation features of Pro Tools 4.0. A full working demo version of PurePitch is available for downloading from the Wave Mechanics Web site. PurePitch is currently available for the Pro Tools TDM platform, and will be available for the TC Electronic M5000 effects processor later this year. PurePitch costs \$595. For more details, contact Wave Distribution, P.O. Box 657, West Milford, NJ 07480. Tel: 973-728-2425. Web: www.wavemechanics.com. Circle EQ free lit. #110.

#### FEELIN' A LITTLE BLUE

ocusrite's Blue 300 mastering controller offers analog and digital source selection, precision monitor control with speaker and headphone selection, recording path routing with inserts, and high-quality precision stereo peak metering. The Blue 300 has eight stereo analog inputs that can be selected onto two independent stereo signal paths — the record path and the monitor path. In

addition to analog the inputs, six digital inputs can be added to the Blue 300 using the Focusrite Blue 260 digitalto-analog converter. The ovalshaped Re-



mote panel is divided into four sections sections — Source Selection, Meter Selection, Monitor Selection, and Master Selection. The Blue 300's remote panel connects to a 2U master module. For more information, contact Focusrite, Group One Ltd., 80 Sea Lane, Farmingdale, NY 11735. Tel: 516-249-1399. Web: www.glltd.com. Circle EQ free lit. #111.

# Take the Classic Cure.

Get over those digital chills!

Freedman Electronics of Australia has created the RØDE Classic Valve (Tube) Studio Microphone.

For richness, warmth, and a remedy for the sonic blahs, seek out the **RØDE Classic!** 

## \$1999



DISTRIBUTED BY



P.O. Box 4189 Santa Barbara CA 93140-4189 to ce 805-566-7777 far R05-566-7771 wr.c.c.nil.com

CIRCLE 24 ON TREE INTO CARD

#### The RØDE CLASSIC Features:

- A rare and costly 6072 tube, first choice of the finest microphone craftsmen.
- Full 1" Gold-Sputtered Dual Diaphragm Capsule, in combination with 6072-based circuitry, ensuring a warmth of tone for pristine vocal recordings.
- Nine polar response patterns and two Frequency selections for high-pass filter, selected at the supplied external power supply. (30 feet away from the performer)
- -10dB and -20dB pads, selected at the power supply, allowing optimum performance at different sound pressure levels.
- Gold Plated Tuchel connectors to insure accurate noise-free signal transitions.
- Australian-made 10m (30') high-grade multi-core cable, helping to eliminate RF and other unwanted signal contaminators.
- High quality Jensen<sup>™</sup> transformer, for acded cleanliness and accurate bass response.
- Internal shock mounting system for Capsule and Tube, helping eliminate low frequency rumbles and vibrations.
- Custom Flight Case

D

ULLEXT LTIPLY

• Hand-crafted solid brass body, textured with fine glass bead blasting. A nickel finish provides lifelong durability.

RØDE is a trademark of Freedman Electronics. Jønsen is a registered trademark of Jensen Transformer Inc.

DONE

# Preview



#### **GOING STEDDY**


eaturing a German-manufactured, ultra lightweight (3–4 micron), gold-sputtered membrane, dual-capsule assembly, and an efficient, low noise, EMF toroid power supply transformer, Stedman's 1100B large diaphragm condenser microphone offers 11 selectable patterns. The 1100B's hand-wired preamp utilizes a "burn in" tested 12AY twin triode tube, high-voltage metal film capacitors, and 1 percent precision film resistors. The 1100B offers a frequency response from 40 Hz–18 kHz, an impedance of 150 ohms, and a maximum output level of +2 dBM. For more details, contact Stedman Corporation, 4167 Stedman Drive, Richland, MI 49083. Tel: 616-629-5930. Fax: 616-629-4149. Circle EQ free lit. #112.

#### AN ENGINEER'S BEST FRIEND

esigned for the studio market, Hafler's P4000 Trans•nova DIAMOND (Dynamic Invariant AMplification Optimized Nodal Drive) convectioncooled amplifier offers 200 watts per channel @ 8 ohms. The P4000 also features full LED display, gain controls, balanced inputs, and lateral MOSFET output devices. The P4000 Trans•nova DIAMOND lists for \$1199 and includes a full 5-year warranty. For further information, contact Hafler Professional, 546 South Rockford Drive, Tempe, AZ 85821. Tel: 602-967-3565. Circle EQ free lit. #113.



# THE FOSTEX D-90 IS THE PERFECT DIGITAL EDITOR FOR YOUR ADAT"



Section of the



REMOVABLE 2.55 GB HARD DISK (STORES 60 MINUTES OF 8-TRACK RECORDING)



ADAT™ DIGITAL LIGHTPIPE™ INTERFACE LETS D-90 FUNCTION AS AN ADAT DIGITAL EDITOR

OPTIONALSCSI-2 INTERFACE FOR QUICK BACKUP AND RESTORE



OPTIONAL BALANCED 1/O INTERFACE FOR +408U LEVEL OPERATION Full random access editing. Non-degenerative sound quality. These are the strengths of digital audio. The limitations of tape, however, make random access editing impossible. Fostex has the solution.

For about the price of another ADAT, you can get the Fostex D-90, a fullfeatured 8-track hard disk recorder that can digitally grab all 8 tracks from any of your ADATs, let you edit them using cut, copy, paste, and move, until your takes are perfect, and then send them all back to the ADAT. All completely in the digital domain. By the way, the D-90 functions perfectly as a stand-alone 8-track digital recorder too...

ALL TRADEMARKS ACKNOWLEDGED

#### **SUMMIT UP**


oasting an innovative vacuum tube and solid-state design, Summit Audio's TMX-420 line-level mixer offers vacuum tube sound quality coupled with expandability. The TMX-420 offers four line-level inputs, A/B pan control, and channel input level control, as well as a per channel in/out switch, a phase switch, and send level control with a pre or post level switch. The master section offers a master level control for the two outputs, two VU meters with peak indicators, and separate channel A and B trim controls. Four



TMX-420's can be linked together to create a 16-channel mixer. For more information, contact Summit Audio Inc., P.O. Box 1678, Los Gatos, CA 95031. Tel: 408-464-2448. Fax: 408-464-7659. Circle EQ free lit. #114.

#### COMMUNITY SERVICE

ommunity's XLT/E Series of loudspeakers are high-performance loudspeakers designed and engineered for heavy-duty portable use. The series is comprised of the two-way XLT43E with a 15-inch LF and 1-inch HF; the threeway XLT46E with a 15-inch LF, 6.5-inch MF, and 1-inch HF; and the two-way XLT47E with dual 15-inch LF and 1-inch HF. The series also offers the two-way CPL48E monitor that features a 15-inch LF and 1-inch HF, as well as the dual 15-inch XLT55E subwoofer. For more details, contact Community, 333 East 5th Street, Chester, PA 19013-4511. Tel: 610-876-3400. Web: www.community.chester.pa.us. Circle EQ free lit. #115.



# THE FOSTEX D-90 IS THE PERFECT MULTITRACK DIGITAL RECORDER

Of course, you don't need an ADAT to use a Fostex D-90. The D-90 functions perfectly well as a stand-alone 8-track digital recorder, providing CD-quality sound and a full suite of random-access editing capabilities. Jog shuttle and vari-speed controls make locating takes and punch points, as well as performing time correction, a breeze.

And then there is the sound – absolutely no compression means absolutely no degradation of your audio. It's perfect, from start to finish. Need to expand? Daisy chain the D-90 to add as many tracks as you like. Or install an optional SCSI-2 or Balanced I//O card. See your Fostex dealer or give us a call. We've got the D-90 that's perfect for you.

B TRACKS OF 16-BIT, 44.1 KHZ (CD QUALITY) OR 48KHZ UNCOMPRESSED DIGITAL AUDIO



PARTITION YOUR DISK INTO 9 VIRTUAL REELS

FOSTEX CORP. OF AMERICA • 15431 BLACKBURN AVE. • NORWALK, CA 90650 TEL: 562-921-1112 • FAX: 562-802-1964 • http://www.fostex.com

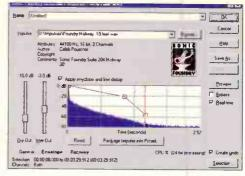
CIRCLE 225 ON FREE INFO CARD

World Radio History




#### THE SHAPE OF THINGS TO COME

coustics Modeler software from Sonic Foundry adds the acoustical coloration of real environments and sound alteration devices to recorded audio. Developed for use with any editor that supports DirectX Audio plug-ins, including Sonic Foundry's Sound Forge 4.0, Acoustics Modeler actually incorporates the acoustical responses of a



given environment onto a sound file. The program offers an extensive library of acoustic signatures, including recording studios, concert halls, warehouses, tunnels, bridges, and woods. For further information, contact Sonic Foundry, 754 Williamson Street, Madison, WI 53703. Tel: 608-256-3133. Web: www.sonicfoundry.com. Circle EQ free lit. #123.



Studi/o is compatible with most Windows-based DAW-editing software including SAW Plus, Sound Forge, Samplitude, Cubase, WaveLab, CoolEdit, GoldWave, and more. Studi/o includes two 8-channel, 24-bit Alesis ADAT optical interfaces and an 18-bit stereo analog monitor output. For mastering applications, one or both ADAT interfaces can be software-configured for optical S/PDIF input and/or output, including sample-rate conversion, for connection to DAT machines, or high-performance converters. For further details, contact Sonorus, Inc., 111 East 12th Street, #2, New York, NY 10003. Tel: 212-253-7700. Web:sonorus.com. Circle EQ free lit. #124.

#### STUDI/O SMARTS

tudi/o from Sonorus allows users to input/output 16 channels of audio in parallel from PC or Mac to a pair of Alesis ADATs using standard fiber-optic cables. Sonorus has supplied software drivers that are compatible with existing Windows audio devices, so

#### **GET TO THE POINT**

he latest addition to the AMS (Active Monitor Series) family of "perspective" studio monitor products from Tannoy is the biamplified AMS8A. The AMS8A utilizes an 8-inch dual concentric, point source, drive unit for enhanced linear amplitude and phase response, both on and off axis. Independent high- and lowfrequency high-current MOSFET amplifier modules produce a total of 280 watts (140 x 2) of continuous power to each AMS8A. Frequency

response of the AMS8A is 38 Hz-25 kHz ±2 dB, and each unit weighs in at 38 pounds. For more details, contact TGI North America, Inc., 300 Gage Ave., Unit #1, Kitchener, Ontario, Canada N2M 2C8. Tel: 519-745-1158. Circle EQ free lit. #125.



If you're looking for power, **Carvin** (Tel: 800-854-2235) introduced the DCM (Direct Current Millennium) Series of heavyduty power amplifiers, available in 1500- and 2000-watt models. Each three-space rackmount amp utilizes a lightweight, low-noise "Toroid" transformer design, and feature both XLR and 1/4-inch inputs and Speakon, 1/4-inch phone jack and binding post output options...**Denon** (Tel: 201-575-7810) offers the best of both worlds with their DN-T620, which combines a professional-quality cassette deck and CD player in a single 3U, rackmountable chassis...**Eventide** (Tel: 201-641-1200) has added two new preset libraries (PCMCIA cards) to the 4000 series Ultra-Harmonizer models. The GTR II Preset Library contains 166 new presets designed for musical instrument applications including electric guitar, acoustic guitar, keyboards, and bass guitar. The GTR II Preset Library includes studio-quality emulations of popular stomp box effects. For the DSP4000B Ultra-Harmonizer, the Broadcast Extension Library adds all the presets found in both the DSP4000 and GTR4000 Ultra-Harmonizer effects processors...Designed for small sound reinforcement and desktop audio/video applications, the MM-3 three-input mic mixer from **Furman** (Tel: 707-763-1010) accepts up to three microphones and one line-level stereo source. Mic inputs are via balanced (tip-ring-sleeve) 1/4-inch phone jacks (XLR inputs and outputs are available as an option)...**Focusrite** (distributed by Group One, Ltd., Tel: 516-249-1399) has launched the Green 6 quad compressor limiter. Each channel of the Green 6 contains a separate compressor and limiter with independent threshold control...(more)

#### The Incredible Impulse 200



Hear them at some familiar places.



The Impulse 200 can be wall-mounted from the bottom or wall/ceiling mounted from the top with the Pearcey Versamount 70 bracket. The speaker can be used fre-standing with the S-1 tripod stand.

(under-powered) or past the mark (over-priced).

The 12" Black Widow woofer, with specially treated cone and field-replaceable basket, provides superior resistance to outdoor ele-ments, while the 22XT Itanium compression driver, coupled with a 90° x 45° horn, handles the highs with precision and ease. Add to that our new Sound Guard high-frequency driver-protection circuit, which combines the industry-standard light-bulb method and an innovative resistor network. This new method is much more audibly pleasing and transparent. pleasing and transparent

All these features, plus carefully matched audio and crossover

components, conspire to pro-duce the crystal-clear, high-fidelity response that one has come to expect from the Impulse Series.

The Impulse 200. looks great, sounds even better.




Peaver exclusive Sound Guard high-frequency driver protection circuit utilizes a much neve audibly pleasing and transparent ransparent safeguarding method.

Addressing the need for a high-performance molded speaker

system at a reasonable price Peavey Electronics presents the Impulse 200. Competitors have tried to match us, but they

always seem to come up short





The MONITOR Magazine is a publi ssues for only \$5 (trice good in U S t to kno in Privey El stronics for only \$5 (price good in U.S. only) send check or money order I Corporation, 711 A Street, Mendian, MS 39301 • 601) 483-5365 http://www.peauey.com • AOL Keyword Peavey • CompuServe: 483-5365 • - 01) & 1278 npuServe: Go Peavev • C 997



#### THE BIG SQUEEZE

e a t u r i n g Peavey's exclusive Opto-Dynamics system, the VC/L-2 Valve Compressor/Limiter contains absolutely no solid-



state devices in the audio chain. The "heart" of the design features an EL84 tube and a custom electro-luminescent panel that provides a faster response than bulbs with a smooth and more musical gain control. Peavey has provide de each channel with two 12AX7 (four stages) tubes to provide warmth. The output stage of each channel is a "power amp" design that uses a two-stage 12AT7 tube, which results in a +20 dBm output capability. To ensure optimum gain, the VC/L-2 XLR inputs and outputs are transformer balanced. The suggested retail price of the two-channel, two-rackspace unit is \$1299.99. For more details, contact Peavey Electronics Corporation, 711 A Street, Meridian, MS 39301. Tel: 601-483-5365. Web: www.peavey.com. Circle EQ free lit, #126.

#### DON'T INTERRUPT ME

urman's BP-1000 uninterrubtible power supply is a microprocessorcontrolled, true online power system. The unit provides clean, regulated 115V, 60 Hz AC power during times when normal AC service is available and unavailable, providing users the time to properly save data and shut down if there is a loss of power. There is no switch-over time from direct line power because the output power is continuously derived from the battery supply. Front-panel LED bargraph meters indicate the percentage of the unit's full power capacity (1000 volt-amps, or 700 watts) in use (from 0-150% in steps of 25%), and the percentage of full battery energy remaining (also in steps of 25%). With its complement of internal maintenance-free sealed lead-acid batteries, the BP-1000 gives a minimum of six minutes of battery-sourced power at full load during line failures, while smaller loads will last longer. The suggested list price of the BP-1000 is \$1479. For further details, contact Furman Sound, Inc., 1997 South McDowell Boulevard, Petaluma, CA 94954-6919. Tel: 707-763-1010. Web: www.furmansound.com. Circle EQ free lit. #127.



#### **A FEW BITS MORE**

owered by the Crystal Semiconductor CS 5396 chip, Mytek Digital's ADAC 9624 high-performance A/D and D/A converter offers 24-bit resolution and a 96 kHz sampling rate for a suggested retail price of \$4000. The ADAC 9624's feature list includes selectable sampling rates. noise shaping, a headphone amplifier. optional external synchronization, and several optional digital input/output interfaces for cost-effective storage on existing digital equipment. The ADAC 9624 also offers the MRX data format, which allows for 6 channels of 20-bit, 4 channels of 24-bit, or stereo 24-bit/96 kHz signal to be stored on 16-bit machines, including DA-88 and ADAT formats. For more information, contact Mytek Inc., 142 East 27th Street, New Yor, NY 10016. Tel: 212-388-2677. Web: www.mytekdigital. com. Circle EQ free lit. #128.

**Power Technology** (Tel: 415-467-7886), makers of the DSP•FX PC-based effects processing system, has introduced the DSP•FX Virtual product line, PA DAW-compatible software versions of its effects algorithms. DSP•FX Virtual utilizes the same 32-bit floating point algorithms and the same easy-to-use graphical interface used in its hardware-based systems, and packages them in a pure software form for use with all DAW systems, including Cakewalk Pro Audio, Sound Forge, Cubase VST, and SAW +32...**Miles Technology** (Tel: 616-683-4400) is offering two new versions of the MPR-450 six-channel power amplifier: the MPR-450X and MPR-450T. Both models include six fourth-order Linwitz-Riley crossover filters and balanced input connectors. The MPR-450X features six balanced "combo" connectors, which accommodate either XLR-type or 1/4-inch connectors. The MPR-450T features six balanced plug-in screws-terminal connectors. The MPR-450 power amplifiers, also available with barrier-strip or gold RCA connections, provide 450 watts total continuous power in six channels, and mount in two rack spaces...**Patchman Music** (Tel: 216-221-8282) announced the release of two all-new soundbanks for Roland XP-50 and XP-80 synthesizers. Volume 1, "Acoustic & Analog Essentials" offers 128 patches and 32 performances, while Volume 2, "Wind Controller," offers 128 patches and 32 performances specially designed for use with a MIDI wind or breath controller...**Peavey** (Tel: 601-483-5365) debuted their PVM 22 diamond-coated diaphragm microphone, a dynamic, cardioid, hand-held, vocal/instrument mic offering their exclusive diamond-coated diaphragm technology.

# SIMPLIFIED

#### VOCALIST PERFORMER



(INTELLIGENT NATURAL-SOUNDING HARMONIES BALANCED MIC INPUT WITH STERED OUTPUT) (50 USER PRESETS) (3 REVERB PRESETS) (2 ASSIGNABLE VOICES + YOU) (AUTO DOUBLING EFFECT)

The Digitech VOCALIST PERFORMER is the perfect vocal companion when you need simple solutions for harmonies. You'll enjoy the campact table-top design and the simple push button user interface that allows you to access

> up to two harmonies, multiple reverbs and store up to 50 custom presets. You'll get professional features, and studio quality sound at an affordable price. The Vocalist Performer is simply your ideal performance partner.



optional microphone stand mount shown CIRCLE 25 ON FREE INFO CARD 8760 South Sandy Parkway, Sandy Utah, USA 84070 · (801) 566-8800 · Fax (801) 566-7005 · Int'l Fax (603) 672-4246 · Workshindigiteth.com

#### ROLAND VS-840 DIGITAL STUDIO WORKSTATION

eview

Roland debuts a new lower-priced, musicianfriendly version of its widely used VS-880 workstation

#### **BY CRAIG ANDERTON**

By any standards, the Roland VS-880 hard-disk system has been a major success. Not only has Roland sold over 50,000 of the critters, but VS-880 own-

ers tend to have the same kind of evangelistic enthusiasm as Macintosh fans.

So what about an encore? Rather than compete with the VS-880, whose market has been project studios and upscale musicians, the new VS-840 targets the Ml (music industry) market with an extremely competitive price and a subset of VS-880 features. Slightly smaller than the VS-880, the VS-840 is aimed primarily at markets no harddisk recording system has ever fully captured, such as guitarists.

#### **KEEPING TRACK**

The VS-840 retains the VS-880 format of 8-track playback, four simultaneous tracks for recording, and 64 virtual tracks. All recording writes to a

# FIRST LOOK: IMPORTANT NEW PRODUCTS

built-in Zip drive — an inherently removable and relatively inexpensive storage medium. The Zip drive also provides a convenient back door for software updates, and since the '840 is track-compatible with the '880, you can transfer tracks between the two using a Zip disk.

Unlike the VS-880, there is no way to record non-data compressed audio. To satisfy digital audio's craving for storage, four compression schemes provide anywhere from 2:1 data compression ("MT1 mode") up to 6:1 ("Live 2"). However, because the data compression works in the time (not frequency) domain, you don't hear the same filtering coloration associated with MiniDisc's ATRAC compression.

#### ALL MIXED UP

The digital mixer has two stereo and

four mono phone jack inputs, one of which is paralleled with a special highimpedance/low-level input for guitar. During mixdown, when the mixer's six channel faders control the hard disk tracks, the four mono inputs can accept effects returns, sequenced parts sync'd to MTC (the '840 can be a sync master but not slave), or live inputs, for 12 channels total. Unlike the VS-880, there's no dynamic automation, although eight programmable "scenes" store not only control settings, but routings.

There are eight 3-band EQs (bass, treble, and true parametric mid), stereo mix bus, stereo/dual mono aux send bus, master out FX inset, and onboard effects. While limited to one FX board instead of two like the '880, there are still 25 algorithms (including the nifty COSM guitar amp simulators, lush re-



C 12 VR VINTAGE REVIVAL THE LEGEND LIVES ON!

002

#### The C 12 VR is timeless technology for the purist engineer.

The C 12 VR vintage twin diaphragm, vacuum tube microphone assures that even the most discriminating users will enjoy the trademark warmth, clarity and presence that characterized the original C 12 model which became a sought after collector's item. The legendary C 12 VR recording microphone acclaimed worldwide for its exquisite sound.

#### **Audition Yours Today**



A Harman International Company 1449 Donelson Pike • Nashville, TN 37217 USA Phone: 615-399-2199 • Fax: 615-367-9046

CIRCLE 224 ON FREE INFO CARD

100 dB and frequency response is 20 Hz to 20,000 Hz at 1% THD. These internal Trans•nova amps have a slew rate of 100 volts per microsecond. Input sensitivity of the amps may be set between 275 millivolts and 1.5 volts (per phase), allowing the TRM8 to be interfaced with consoles that have either a -10 dB or +4dB output. To make sure that you don't overdrive the transducers, individual clipping indicators monitor output levels.

Priced at a suggested retail of \$2400 per pair, the TRM8 will be available by the end of this year. For more information, contact Hafler Professional, 546 S. Rockford Dr., Tempe, AZ 85281. Tel: 602-967-3565/800-366-1619. Circle EQ free lit. #130.

#### AVALON DESIGN VT-737 PREAMP

Avalon provides a new way to keep it clean and direct


#### **BY STEVE LA CERRA**

Avalon, well-known for its discrete, Class-A solid-state electronics has now introduced its first unit incorporating tubes, the VT-737. This two-space rack unit is designed to provide the ultimate direct signal path to tape for recordists who like to keep the path clean by bypassing the console. Combining a full-featured preamplifier, compressor, and equalizer (each of which may be individually bypassed), the single-channel VT-737 employs a discrete signal path and high-voltage circuitry for headroom of +30 dB and an unweighted noise spec claimed to be -92 dB. Frequency response of the unit is spec'd as 10 Hz to 120 kHz, ±0.5 dB (input filter included).

Differing from typical preamplifiers, the VT-737's preamp has three inputs: a transformer-balanced mic input with +48-volt phantom power, a high-impedance instrument input with a front-panel, 1/4-inch jack, and a rear-panel balanced (Class-A) XLR line input. Gain is achieved with two cascaded dual-tube triodes; a "High Gain" switch allows up to 58 dB of microphone amplification. Phase

reverse and a variable high-pass filter (40 Hz to 200 Hz) function on all of these inputs. Bypass is via hard-wired relay.

Realizing that the next likely step on the way to the tape machine would be a compressor, Avalon has designed the VT-737 with an optocompressor built around



#### WITH SONY, WHAT YOU PLAY IS WHAT THEY HEAR.

Magneto Optical that can take a beating. You can play hard, but Sony MO, Pro MiniDisc, and CD Recordable won't drop out. But there is one thing that they'll always do over and over again. Provide you with great reproduction every time. For more information, call 1-800-955-SONY.



SONY

twin, Class-A tube triodes. Full dynamic control from soft compression to hard limiting can be achieved, and the front-panel controls for this section include (fully adjustable) threshold, ratio, attack, and release. Avalon has cleverly included a switch to connect the EQ pre- or postcompressor, as well as a switch (actually located in the EQ section) that places the EQ into the compressor sidechain.

Speaking of EQ, the VT-737 also has an all-discrete, high-voltage, Class-A equalizer. Four EO bands are available: two shelving-type and two sweep-type. The low- and high-shelf filters are passive to improve smoothness and are variable ±20 dB from 15 Hz to 150 Hz (low-shelf) and 10 kHz to 32 kHz (highshelf). Mid bands are active and apply ±16 dB from 30 Hz to 450 Hz (low-mid) or 200 Hz to 2.8 kHz (high-mid). An "X10" switch extends the reach of both mid bands, while a "Hi-Q" switch selects bandwidth (high or low). Switching the EO into the sidechain leaves the high and low bands in the audio path so that you still have tone control. An output level control allows adjustment of the overall level hitting the tape machine.

Available now, Avalon's VT-737 has a suggested retail price of \$2195. For more information, contact Avalon Design, P.O. Box 5976, San Clemente, CA 92673, Tel: 714-492-2000. Web: www.avalondesign.com. Circle EQ free lit. #131.

# SHURE DFR11EQ VERSION 4

Shure upgrades its digital feedback reducer/equalizer

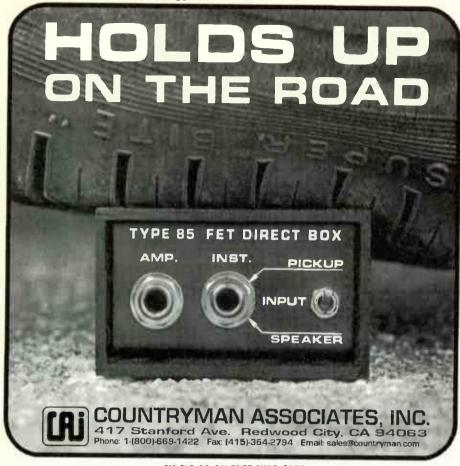
#### **BY STEVE LA CERRA**

Originally introduced in early 1997 as a combination digital feedback reducer/ equalizer, Shure's DFR11EQ has now been upgraded to include Version 4 software. A half-rack-space, single-channel unit, the DFR11EQ has a built-in circuit that automatically identifies frequencies that are feeding back. Once identified, the unit's DSP automatically assigns a 1/10octave notch filter to that frequency, thus bringing the feedback under control. There are ten such filters in the DFR11EQ,

enabling the unit to control multimode feedback. A front-panel LED shows you which of the 10 filters are active, as well as providing signal-present, bypass, lock, and power and clipping indicators.

Accommodating balanced or unbalanced I/O, the DFR11EQ has a rear-panel Neutrik Combo input connector, and both XLR and 1/4-inch output connectors (which are independently driven). A/D and D/A con-





**CIRCLE 21 ON FREE INFO CARD** 

## **Design, Print and Apply** CD Labels for \$7995 That's NEATO

1 Create your own artwork On Your Computer with NEATO<sup>™</sup> Templates.

2 Print on Any Laser or InkJet using NEATO pressure sensitive labels.

**3** Using the NEATO Label Device, apply labels... PERFECTLY EVERY TIME!

HINGING PRODUCT 96

NEATO LLC


USA: 250 Dodge Ave • East Haven, CT 06512 800-984-9800 • 203-466-5170 • Fax 203-466-5178 Europe: +44 (0)990 561571 • Fax +44 (0)181 932 0480

See us at: www.neato.com VISA / MC / AMEX

**CIRCLE 60 ON FREE INFO CARD** 

version is 20-bit, while internal signal path is 24-bit. A sample rate of 48 kHz provides an audio operating range of 20 Hz to 20,000 Hz.

An RS-232 port on the rear panel interfaces the DFR11EQ with a PC for programming and control of the EO section. Users now have a choice of either a 30band, 1/3-octave, constant-Q graphic, or a 10-band parametric — both of which also feature adjustable high- and low-pass filters. A graphic display shows the actual modified frequency response of the unit, including interaction of the adjacent filters. After the EQ section is tuned, the PC can be discon-



SHURE FIGURES: Top: Parametirc EQ. Bottom: Graphic EQ.

nected to prevent "tweakers" from making unwanted adjustments. ShureLink<sup>™</sup> input and output connectors allow up to 16 DFR11EQ's to be daisy-chained and controlled by one PC. A series of recessed switches on the rear panel independently select ShureLink channel ID, I/O level (-10 or +4), high Q or low Q for the graphic EQ, EQ bypass, and front-panel lockout.

Version 4 software also includes a digital delay intended for time-alignment purposes, with a maximum delay time of 100 milliseconds (adjustable in 20 microsecond increments).

Shure's DFR11EQ with Version 4 software costs \$735. For more information contact Shure Brothers, Inc., 222 Hartrey Ave., Evanston, IL 60202-3696. Tel: 847-866-2200. Circle EQ free lit. #132.

NEAT ??

JEWEL

CASE

NSERTS

TOO

Kit Includes

(Mac/PC)

NEATO CD Label Applicator

CD-FACE™ including Design Software (Mac/PC) and Back-

Popular Graphics Programs

Set of Assurted Labels & Inserts

ground Art for Labels & Inserts

Disc & Jewel Case Templates for

# 10 Powerpoints, 1 Color.



PowerWave<sup>™</sup> Technology

- Neutrik "Combo" (XLR & 1/4" and barrier balanced input connectors)
- Sterec/bridging/parallel mode switch
- Advanced thermal protection
- Computer Control Data Port

#### PowerLight" Features

"Touch proof" binding post • Variable speed fan • Power standby control



output connectors

- Clip Limiters (user defeatable)
- Detented gain controls with 2 dB steps for easy resetting
- DC, sub audio and thermal overload protection
- Patented Output Averaging short circuit protection
- Full LED status arrays

#### THE BEST SOUNDING, MOST RELIABLE AMPS LOOK BEST IN BLACK.

For three decades, the most demanding professionals have relied on us for high performance power. In fact, they've inspired many of our new specialized models. Take the PowerLight<sup>™</sup> 1.0<sup>HV</sup> for example-it was developed to send smooth sound to your mids and highs. And our 2.4<sup>MB</sup> delivers 2400 watts of thundering bass to your woofers. We even offer bi-amplified power with our 1.5<sup>x</sup> and 1.6<sup>HVX</sup>. So, no matter what vour power requirements don't settle for anything but the best. Since the development of our exclusive PowerWave technology, PowerLights have redefined industry standards for audio performance, reliability and light weight. For more information check out our classic black PowerLight<sup>®</sup> amplifiers on our website or call (800) 854-4079 "HEAR THE POWER OF TECHNOLOGY"



"PowerLight" "PowerWave","Output Averaging," and "Hear the Power of Technology" are trademarks of Q:& Audio Products, Inc. "CSC" and the Q:C loge are registered with the U.S. Petent and Trademark Office. Powerlight Patents Pending, QSC Audio Products, Inc. : 1675 MacAnthur Blvd, Costa Mess, CA 32628 USA World Radio History



World Radio History

You've heard the talk about surround sound. Now it's time to do it. Here, the industry's 5.1 studio pioneers reveal all the tips and techniques you need to take your mixes to the next dimension.

LLUSTRATION BY NIKOLAI PUNIN



# **Creating Surround Sound Mixes**

Enough theorizing here's how to get into surround sound mixing and, more important, why

#### BY ROBERT MARGOULEFF AND BRANT BILES WITH STEVE LA CERRA

Since its introduction in the 1960s, stereo (2-channel sound) has dominated our industry. During the early 1970s, the record industry marketed recordings in quadraphonic (4-channel sound), but quad never really caught on for several reasons. One: groove geometry couldn't support four discrete channels of sound on a vinyl record. Two: the music business didn't involve the artist enough. Three: there were too many encoding schemes and no one could agree on a standard. While the various companies involved argued, the whole thing fell by the wayside.


Well, it's more than 20 years later and audio technology has grown by leaps and bounds. Motion pictures are routinely mixed in surround sound and encoded into film soundtracks using formats such as Dolby Pro Logic Surround, Dolby Digital, DTS (Digital Theater Systems), and SDDS (Sony Digital Dynamic Sound). Anytime that you start mentioning something with three initials — whether it's DTS, AC-3, THX (which is not a codec), DVD, or the like - people tend to get a glazed look in their eyes due to the information overload caused by all this new technology. Since we are professionals working in the audio industry, we think it's a very good idea to define the parameters of what's going on in surround, and why it's important.

#### WHY SURROUND?

The first thing you're probably asking yourself is, "Why would I want to mix a record in surround sound?" And given the checkered history of surround audio, it's a legitimate question. Here's a story to help you understand why: Last summer, we were mixing the *Pavarotti and Friends for War Child* concert in 5.1 surround, for release by HDS Records in DTS (we'll get to what "5.1" means later). Originally produced by Phil Ramone and recorded by John Pellowe, it had been recorded live with a full orchestra. We were given only six stereo pairs of premixed stems, thus making our job kind of a cross between mixing and mastering.

There were a few problems initially, but when we dug into it and got it sounding good, a few people came in for a listen. Upon doing so, they would slip out of the control room in tears because they were so struck with emotion. It happened to us as well, and we had to actually stop, step back for a minute and then continue mixing. Surround greatly intensifies the emotional energy of the music — that is the bottom line.

Over the course of the last few years, people have left music behind for



WELL (SUR)ROUNDED: Robert Margouleff (seated) and Brant Biles reveal their secrets for great surround sound mixes.

# The Wait is Over-

trans.nova>



Trans•nova Reference Monitor Series for close field monitoring applications.



A Division of Rockford Corporation

Tempe, AZ 85281 USA 888-HAFLER1 phone 602-894-1528 fax www.hafler.com

Electronically & Acoustically Matched

• Transenova / DJ.A.M.O.N.D. Circuitry

• Biamplified

· Active Crossover

Magnetically Shielded

FTC (20Hz-20kHz, 0.1% THD)

-3dB High Frequency -3dB Low Frequency

45Hz-21kHz, 2dB ≥21kHz

≤45Hz

75 Watts @ 6 ohms (high frequency) 150 Watts @ 4 ohms (low frequency)



CIRCLE 74 ON FREE INFO CARD



other electronic stimuli. Our industry needs to bring them back through the true power of music. Millions of people already have surround systems installed in their homes to play back movies on video and laserdisc, so why not share the same platform for music reproduction. It seems we're at the beginning of a convergence of new technologies, where music, film/video, and computing will all come from (and be accessed by) the same system. Surround allows us to communicate in a whole new way (with

a much larger canvas) and with many new colors of paint for our creative palette.

#### **FIRST THING'S FIRST**

For starters, let's make clear what we're talking about – discrete multichannel audio. We're not talking about psychoacoustic surround systems, which all use two speakers to create the illusion of sound coming from all around you. This technology is called transaural audio, an example of which is QSound. Transaural audio is now being developed for the de-

livery of surround for multimedia computers. Sometimes referred to as "Fifty-Yard-Line" surround, it's good for only one person, and you have to be positioned on the center line of the two speakers to be able to hear the phantom surround images. If you're at exactly the right angle and the listening geometry is perfect, then one person will get 3D audio. What we are concerned with is digital, discrete, 5.1 surround sound. Some people in the industry refer to an audioonly surround mix as a "six-channel mix" to distinguish it from multichannel audio-for-video. For this article, we'll refer to it as "5.1."

In and of itself, 5.1 is *not* a specific surround format owing its allegiance to

any particular company or codec. It is a listening platform and hardware concept for a surround monitoring system. If you want to listen to music in 5.1, you need six discrete audio channels in your listening room. These channels are Left Front, Center, Right Front, Left Surround, Right Surround, and Subwoofer - that's the ".1." Since the Subwoofer, or LFE (Low Frequency Effect in the film industry/Low Frequency Enhancement in the music industry), channel isn't full frequency, the powers that be didn't feel it was worthy of its own number when naming this format "5.1." It's important, though, to note that 5.1 audio-only mixes can be played using the same amps and loudspeakers used for home theater surround.

As audio professionals, it's also important to remember that the philosophies of mixing audio-only surround and surround for video, are combitstream from the six channels of digital information comprising the mix. This encoded bitstream is then burned onto a CD, laserdisc, DVD, or other storage medium. Upon playback, the listener needs a complementary decoder to translate data from within that new bitstream back into the six channels of digital audio. This process of encode-decode is called a codec.

Now you're probably thinking, "Here we go again with different decoders and no standard," but the truth is that the 5.1 setup and hardware are the same for these systems except for the codec. Fortunately for the consumer market, the same DSP chip from one of several manufacturers can decode both the DTS and Dolby Digital formats. Soon, the discs themselves will have an ID flag to let the decoder know which codec was used. Once this is known, the decoder will automatically



pletely different. Video requires a "frontloaded" mix to support a picture. In audio-only mixing, the constraints of film/video mixing can be broken. By regarding all channels as equals, the possibilities become endless. In the motionpicture world, the two most popular 5.1 formats are Dolby Digital and DTS, with Sony's SDDS trailing as a distant third. All three store data digitally and are delivered by varying methodologies. (It's worth mentioning that the recently approved HDTV standard also includes 5.1 audio.)

#### SIX MIX

Within the 5.1 platform are several formats that use encoders to form a new switch modes and process the incoming signal appropriately. This will overcome the main reason that quad failed, because it will be possible to have a single decoder unit that recognizes all incoming bit streams.

As previously mentioned, there are two major 5.1 surround formats already in the marketplace. Both call for five full-range speakers (preferably all the same) plus a subwoofer. Let s take a brief look at them:

#### DOLBY DIGITAL

Previously known as AC-3, Dolby Digital is well-entrenched in the motion picture industry with roughly 10,700 Dolby Digital-equipped screens worldwide.

## Built for Speed The 562E Windowing Expander/Gate

Drum miking demands a gate armed with a fast attack. But even the fastest gates race *behind* the audio, playing a noisy game of catch-up with the drummer. For them, superfast attack times usually mean false triggering. Their added speed comes with enough snap, crackle and pop to compete with breakfast cereal.

Smart gates leap *ahead*. Meet the smarter, swifter 562E Windowing Expander/Gate. The 562E's breakthrough technology brings you rapid attack without additional noise. Symetrix creates ultra-fast click-free gating using its unique AutoWindowing and Window Advance functions.

AutoWindowing is a dynamic smoothing process. It eliminates the pops typically produced by envelope edges and overshoot. Window Advance preserves the full impact of kick and snare. This sidechain process discerns even the fastest attack transients. Centering the signal within its envelope, Window Advance then opens the gate slightly *ahead* of the waveform's leading edge. Users control this powerful system through three separate switch settings and monitor the gated signal as well as the key/sidechain signal.

- Attack, Hold & Release Time Controls for Total Envelope Shaping.
- Frequency Control Knobs for High & Low Key/Sidechain Filtering
- Key Listen Allows Monitoring of Key/Sidechain Audio.
- External Key Inouts.

GH CUT

TIME

R RATIO

VINDON

GATE RANGE

OUTPUI

GAIN (05

The 562E Windowing Expander/Gate: Faster, quieter, easier control for more natural sounding audio. For more information about Symetrix professional audio products, visit our website at www.symetrixaudio.com and request our latest color catalog.

**Symetrix** Lynnwood, WA, USA Tel (800)288-8855 / (425)787-3222 Fax (425)787-3211 WWW.SYMETRIXAUDIO.COM

CIRCLE 93 ON FREE INFO CARD



For home use, Dolby has developed a data compression ratio of (typically) 11:1, originally developed to fit 5.1 audio onto the same disc with the video data for movies on DVD. The data rates for 5.1-channel Dolby Digital are designated as 320 kilobits per second (kbps) for film, 384 kbps for laserdisc, and 384 or 448 kbps for DVD. Dolby's current encoder can accept incoming data at 32-, 44.1-, or 48-kHz sample

focusing on 1411 kbps as the optimum for transparent sound quality. Even though DTS began exclusively in the movie business, its emphasis on optimum sound quality stems from a corporate commitment to bring 5.1 to the forefront of the music industry.

Over the past year, DTS has been responsible for releasing over 40 titles on CD in 5.1 surround, including Boyz II Men *II* and the Eagles' *Hell Freezes Over*. In fact, DTS is the only company currently releasing product in the 5.1 audio-only market on labels such as Telarc, High Definition Sound, and Digital Music Products.

A DTS compact disc carries six

with listeners by putting them in the performance. Instead of being observers, they are participants. For example, if you listen to a CD, the music sits in front of you as an object. One can then choose to regard it or not - sort of like looking at a painting hung on the wall. In surround though, the listener moves from that objective experience into a subjective experience, where the music and listener occupy the same space — you are now an element in the painting and not just an outside observer. This is a very different world. which will determine how people write. perform, and record music in the future. It's not just, "Let's take a stereo record-

> ing and make it into surround." We're talking about many new artistic production decisions like, "Are we going to put the congas in the rear and the rhythm guitar in the left front? Should the lead vocal move to the center channel while the background vocals move in rhythm around the room?"

In traditional mixing, we use all kinds of devices, such as reverberation, echo, doubling, spatial processing, compression, and pitch-shifting — every trick in the book — to

rates, with word lengths of 16, 18, or 20 bits (this can be extended to 24-bit word length in the future).

As of this writing, Delos has released the first and only audio-only DVD in the Dolby Digital format (*DVD Spectacular*, featuring a complete performance of Tchaikovsky's "1812 Overture."). In addition to this audio-only disc, there are several music video DVDs available with Dolby Digital soundtracks, with 60 music video releases expected by year end.

#### DTS

In 1993, Jurassic Park became the first motion picture to be released in DTS. Since that time, DTS has become firmly established in the motion-picture industry. DTS is now currently installed in over 12,000 theaters worldwide. For home video, the DTS codec is scalable from 256 kbps to 1536 kbps, and DTS is

channels of digital audio (5.1) in 20-bit words at a 44.1 kHz sample rate. To fit this information onto a CD, DTS compresses the data at a ratio of about 3:1. As of this writing, there are around 10,000 DTS decoders in homes across the U.S., and that number is expected to grow to 50,000 by the end of this year. DTS was the first company to jump into the 5.1 CD and DVD-audio-only pool. Right now, only DTS-encoded 5.1 mixes are being released on standard CD. Although an additional decoder is needed, you can play a DTS CD on a standard CD or laserdisc combination player (and DVD player as well), provided that the player has a digital output for connecting to the decoder.

#### **JUMPING IN**

Artistically speaking, mixing in surround opens up a whole new world of creativity to an artist. Surround interacts create the illusion of space and depth. In conventional stereo recordings, a person might double a part and pan one left and one right. In surround, artists might think along the lines of recording four (or five) different performances or orchestrations of the same part, and have one come from each loudspeaker. It's the same part, but you'd get this overwhelming immersion in the sound because it's being delivered from multiple locations instead of just two.

A lot of recorded performances (especially in pop music) are not documentary reports of reality. For example, most symphony orchestra recordings are made in the documentary style. You put a dummy microphone head in an auditorium, the orchestra plays, and that's the whole recording (which is totally valid). This is not to say that orchestral recordings in surround aren't phenomenal, because they are! A pop

OCTOBER 1997 World Radio History record (on the other hand) is done in a more serial way, with lots of overdubs. Many pop records will never be (and never were intended to be) performed live. It's not a real-time event. So what happens is that you move into this realm where the medium is part of the performance. When you suddenly have six channels of audio to put the performance into (instead of two), the listening experience is incredible.

As producers and engineers, we can now think in terms of six busses. Earlier this past year, we remixed Boyz II Men II for DTS. This was a major project that had been recorded on 24-track analog. Some songs had multiple slave reels for ganging up background vocal and percussion performances into submixed stereo pairs for the final stereo mix. One particular song, "Water Runs Dry" (originally produced by Babyface), had a total of 18 individual tracks of background vocals. Instead of using the available stereo submix, we set them up so that you sit in the center of the room and get this massive blend of the quartet. If you want to hear a little more of Nate you can move over to the left rear speaker. If you want to hear a little more of Sean, you can walk over to the right front. In this way, the mix becomes interactive and you actually change the mix depending upon your position in the room. The mix takes place in the room - not in the loudspeakers.

Also worth mentioning is that there seems to be a lack of hearing fatigue when mixing in surround. We're all familiar with the fact that when mixing in stereo, the ears get fatigued over the course of the day. But to our surprise, with surround mixing, fatigue seems greatly reduced. We believe this is due to the nature of human hearing. When a sound is generated from two locations. there are phase peaks and valleys at different frequencies, at different places in a room. This phenomenon is more apparent if the two sources are located front and rear as opposed to left and right. So, as you move while working (nobody keeps perfectly still with their teeth on a bite bar), your ears get more of a variance in SPL at different frequencies. Also, with music in 5.1, the ratio of average SPL to perceived loudness is lower than that of stereo.

#### THE POLITICS OF SURROUND

In the past, surround has not been a

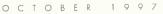
LOGIC 7 IN BRIEF

By Steve La Cerra Differing significantly from the discrete 5.1 surround formats mentioned elsewhere in this month's EQ, Logic 7 is a matrix-surround format with fullbandwidth surround channels. Developed by David Griesinger at Lexicon (and currently available in the Lexicon DC-1 decoder), Logic 7 uses a proprietary encoding algorithm to combine data from a discrete fivechannel digital mix into two channels (thus Logic 7 is known as a 5-2-5 matrix). Additionally, the matrix can decode to seven channels instead of just five — in which case the matrix creates two side loudspeaker channels while the "rear" channels are moved truly to the rear of the listening area.

During the playback of matrix-encoded data, cues are derived from within the data that tell the decoder where the sound should come from. If, for example, there's a sound in the left front channel and nothing happening anywhere else, the decoder will recognize this and steer the audio to the correct location.

According to Dr. Floyd Toole of Harman International, "Logic 7 is an adaptive, intelligent matrix. Logic 7-encoded material can be played through conventional stereos, as well as Dolby Pro Logic systems, though, of course, Logic 7-encoded material will sound best when played through a Logic 7 decoding system. Logic 7 can also decode Dolby Surround-encoded material and - perhaps most importantly - it's extremely kind to stereo material when doing 2-channel-to-multichannel conversion. Of course, one will find some recordings that are not compatible for a variety of reasons when decoded, because these recordings themselves were never intended to be played back through a multichannel system.

very democratic medium because it has been expensive for both pros and consumers. But as audio professionals, we have to recognize two important things: First: 5.1 lives in what is now known as the home theater — which is





CIRCLE 48 ON FREE INFO CARD



the largest selling segment of the hi-fi business. In fact, it's the only area of home entertainment that isn't depressed. Second: Technological advances in recording equipment are making surround attainable in any home studio (there's the democracy).

#### TOOLS OF THE TRADE

We have been mixing and mastering projects digitally at The Enterprise (Los Angeles, CA) using a Neve Capricorn that has an all-digital signal path and dynamic memory. Other producers and engineers have been using consoles such as those from Euphonix (digital control of an analog signal path with dynamic memory), SSL, and older Neve's. Though the older analog desks lack dynamic memory, it is still possible to do surround mixes on them. So where



## The MTI-3A TriSonic™ Imager

#### CREATES HIGH-RESOLUTION STEREO SOUND IMAGING FOR SOUND REINFORCEMENT, RECORDING, OR PLAYBACK

#### TriSonic<sup>™</sup> Imaging

This patented (no. 5,610, 986) playback process covers a large area or audience with true stereo sound, allowing many listeners, including those way off center, to hear great stereo imaging. It works perfectly with any stereo recording or live mix, uses <u>no</u> steering or gain riding, and maintains audiophile quality. Great for sound reinforcement, audio playback, audiophile systems, audio/video and theater systems, and studio monitor systems.

#### SpreadSound™

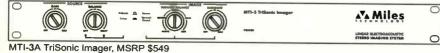
This switchable function pans a sound source to a wide area instead of to a point. For example, a sound can be placed evenly from left to right, or all around you, instead of being "pointed" to a specific location with a conventional pan control. There is no delay, reverb, comb filtering, or any other side effect. It's totally clean! It can be used alone for clean, dry sound or together with your favorite effect unit. Works great with mono music, too!

#### Surround Recording

Provides continuously-adjustable 360-degree panning in your stereo mix while keeping sub-bass frequencies at the front. Recordings can be made with separate, simultaneous surround-channel and SpreadSound<sup>™</sup> elements in the mix.

#### **Vocal Cancellation or Remixing**

Removes or remixes vocals with almost any stereo recording. Easily adjusts for maximum possible cancellation or optimum level balance. Maintains bass response for full sound.



In use worldwide in concerts, auditoriums, theaters, A/V systems, nightclubs, multimedia, sanctuaries, residential systems, recording and production studios. Also check out our multichannel power amplifier and mixer products!



does this surround mix end up?

Mostly on a TASCAM DA-88. In the case of mixing for the DTS codec, all six output busses must be digital (AES), 20bit, and at 44.1 kHz. In the case of an analog console, the analog busses must go to six A/D converters, which can put out a 20-bit word length. Once in the digital domain, all six channels get routed to a Prism MR-2024T. The Prism unit takes these six 20-bit channels and converts them to eight channels of 16-bit TDIF (TASCAM Digital Inter-Face) information. The MR-2024T achieves this by storing the upper 16 bits of all six channels on the first six tracks of the DA-88, respectively. The remaining 4 bits per channel are then combined and stored on tracks 7 and 8. On playback, the Prism recombines the first six tracks of 16-bit information with its respective bottom 4 bits and spits back out the original 20-bit information sent to it. Thus, we store a 20-bit, 5.1 mix on a 16-bit DA-88 tape.

Although we use a Neve Capricorn. there is great news for you, the thrifty audio equipment buyer: the Yamaha 03D and revised 02R can output six digital busses. Both have dynamic memory and panning — just like the Capricorn and Euphonix — but cost under 12 grand (under five for the 03D). That, combined with the DA-88, means that a project studio can mix in discrete sixchannel surround with automated faders, panning, equalization, and dynamics (though the mix would still have to be mastered and encoded). As a matter of fact, you can set up a standard 8-bus analog mixer for 5.1. We recently mastered The Eagles' Hell Freezes Over, which was mixed by Elliot Scheiner at Capitol on a Neve VR with an analog film bus (see the accompanying discussion with Elliot on page 80). The point is, with a little forethought and creativity, it can be done.

To maximize panning flexibility, you might want a joystick panner, but the Capricorn doesn't have one, and we've used that console to do many surround mixes (the tips of our fingers have calluses on them from twisting the knobs all over the place). If not a joystick, then certainly a console that can memorize panning moves in automation. If you were using an analog console and needed to move a sound from the left front to the rear right, you might try returning the track to two faders. Then *continued on page 152* 

How to lose the low-down, baby left me, mangy dog, sun never shines salty gravy, underpowered, overpriced, hard-to-use software blues.

othing makes you feel more like kicking the dog than software that costs a week's pay and runs like a three-legged hound.

Well, we just put a smile on that old dog's face.

#### Introducing Cakewalk' Pro Audio" 6.0

With new Cakewalk Pro Audio 6.0, recording and editing your music has never been easier. The leading MIDI and digital audio workstation for Windows puts more cool tools and processing power in your hands than ever before.

#### CFX<sup>-</sup>- Cakewalk Audio Effects

Hot new audio processing effects, including pitch-shifting, reverb, flange, chorus, delay, time compression and expansion. You can even convert monophonic audio into MIDI.

#### 🐠 Audio Plug-ins

Support for Microsoft<sup>®</sup> DirectX<sup>®</sup> audio plug-ins, the new standard for Windows audio processing. Run third-party plug-ins from companies like QSound, Waves, and Tracer without ever leaving Cakewalk.

#### Cakewalk\*StudioWare\*

Control your entire studio from Cakewalk; create custom control panels for any hardware combination that responds to MIDI. Version 6.0 includes StudioWare panels for popular hardware like the Roland VS-880" and the Yamaha ProMix 01".

Cakewalk Pro Audio 6.0 supports Windows 95" sound cards and hard disk recorders, like Digidesign's Session 8" and Audiomedia III", Digital Audio Labs' CardD Plus" and V8", and Soundscape Digital Technology's SSHDR1".

#### Lose Those Low-Down Blues

The power and price of Cakewalk Pro Audio 6.0 will make you feel like the sun's shinin' once again. So get on down to your favorite music store, pick it up, and shake those blues away.





Download the 6.0 demo at www.cakewalk.com, or call 888-CAKEWALK.

Cakewalk is a reijsterec trademark, and Cakewalk Pro Audio. Cakewalk StudioWare, CFX, The Sound Soution, Cakewalk Music Software and the Cakewalk Music Software. ogo are trademarks of Twe ve Tone Systems, Inc. Other products mentioned are trademarks of their respective manufacturers.

CIRCLE 20 ON FREE INFO CARD



# Surround is *Hell*


How I recorded and mixed the Eagles' Hell Freezes Over audio-only surround CD

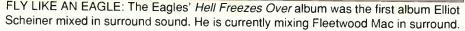
#### **BY ELLIOT SCHEINER**

Grammy-Award winning engineer Elliot Scheiner has worked on albums by Steely Dan, Fleetwood Mac, and Bruce Hornsby. The Eagles' Hell Freezes Over (DTS) was the first 5.1 audio-only surround mix engineered by Scheiner, and here he discusses some of the techniques he developed during the process.

Although I had worked on a couple of movies, the Eagles' Hell Freezes Over was the first time I had mixed 5.1 surround for audio-only. I coproduced and engineered the stereo version of the CD, so I was already familiar with what had been recorded on the tracks, but I wasn't a veteran at mixing for surround.

As a starting point, I used the Ea-





gles' MTV special, where the show starts off with just the guys playing acoustic guitars. I didn't want to experiment with that aspect, so I basically kept things pretty straightforward at the beginning of the concert. For that section of the show, I had the acoustics and all the voices up front. The only thing that I put in the rear was the audience, some ambient mics, and the percussionist (who wasn't a member of the band). When I started to think about it, that's what my basic setup became - I decided to keep the band mainly up front and put all the side players in the rear.

The project was tracked with the Le Mobile truck using two Studer A800's running 2-inch at 15 ips, +3, with Dolby SR. I had no idea during the recording process that this concert would be remixed for surround, so there were only two tracks of audience mics. Had I known, I'd have put more thought into my placement of the ambient mics and recorded different points of view from the room - like maybe miking various areas and keeping them separate so that I could possibly place those mics at different locations in the surround mix. In any case, the audience tracks were routed to the rear, but I also brought them up front a bit to make it feel as if you were sitting in the first row when the audience reacted. Yet when the band was playing, I tried to give you the feeling that you were on stage surrounded by the band.

#### MR. BIG

The whole center-channel concept can be pretty confusing and takes a bit of experience to fully understand. Many people think that the center channel is supposed to be primarily for the vocals, snare drum, bass drum, and bass - things that might normally be panned to the center in a

# **Our customers' comments**

"Ghost is Killer! Classic fat British EQ like you've always dreamed of. And the faders are awesome ... the taper on them is as smooth as anything I've ever used. Incredible. Ghost has just about everything I look for in a quality console; great tone....great feel...looks...even the name! I'd swear you custom made this for me. I could not have picked a better console for sound, features and feel."

Geno Porfido, Boulevard Recording Co. New Milford, NJ "Other consoles I've worked with in the past just couldn't deliver the levels of punch and clarity I felt the music deserved. I never have this problem with my Soundcraft Ghost. The Ghost gives me the flexibility I need over a wide range of frequencies and has the body and warmth to really bring my music to life."

Johnathan Moffett, Drummer with Michael Jackson and Madonna "After the first mix I did, I realised I was in a whole new league. This thing sounds beautiful. Very silky in the high end and full in the lows. The EQ is totally cool and the board has a quality feel to it. I know of nothing that touches it in its price range and I have been recommending Ghost for months to anybody who's looking for a console."

Garth Webber, R<mark>ed</mark> Rooster Studio, <mark>Berkeley</mark> CA

"I've worked on many competing 8 bus consoles and none can compare to the Ghost in features, ergonomics and, most importantly, sound. The Ghost, simply put, sounds warm and musical - you don't have to work hard to get great sounding mixes on this board. The EQ is very flexible and we compared the mic preamps (using a Neumann U-47) to the Neve 1066s in our studio. We were very surprised at how favourably they compared to these megabuck classics."

Peter Thorn, What If? Productions.

# Just about the only sound as sweet as our EQ!

Let us know what you think about the Soundcraft Ghost by visiting our web site at http://www.soundcraft.com or via e-mail to info@soundcraft.co.uk



H A Harman International Company

SOUNDCRAFT, HARMAN INTERNATIONAL INDUSTRIES LTD., CRANBORNE HOUSE, CRANBORNE RD., POTTERS BAR, HERTFORDSHIRE, EN6 3JN, UK. TEL: +44 (0)1707 665000 FAX: +44 (0)1707 665702 SOUNDCRAFT US, HARMAN PRO NORTH AMERICA. INC., AIR PARK BUSINESS CENTER I.2. 1449 DONELSON PIKE, NASHVILLE, TN 37217, USA TEL: 1-615-399-2199 FAX: 1-615-367-9046 All trademarka schoomfedged

CIRCLE 90 ON FREE INFO CARD

World Radio History



#### The Radial JDI direct box... a real-world solution to noise with a straight forward design.

The JDI is laced with all the right features: flat to 80kHz, virtually zero phase deviation, de-couples source & destination eliminating common mode noise and incorporates a 60kHz filter to protect against residuals from computers & keyboards that cause overheating of amps and drivers. Since the JDI is completely passive, no wornes about 48 volts of phantom ending up in your mains, no half-juice batteries to degrade the sound, just the warmth and detail available only from a Jensen.

Built for touring, ready for broadcast, made for studios, the JDI delivers. It even has a full non-slip pad so that it won't scratch your SSL! Contact the professionals at Cabletek for more information.



Cabletek Electronics Ltd. \_\_\_\_\_ Tel: (604) 942-1001 - Fax: (604) 942-1010

CIRCLE 13 ON FREE INFO CARD



CIRCLE 67 ON FREE INFO CARD



stereo mix. But you cannot dedicate the center to information like that. You have to bring those sounds over to the left and right as well as the center or the mix will be too focused and begin to sound small. To alleviate this problem, many of the sounds on *Hell* that were

routed to the center were also routed to the front left and right, even if only minimally.

#### **ADDVERBS**

Employing reverb in the mix was a bit of a learning procedure. At the start, I primarily had the reverbs set up so that whatever sounds were placed up front also had their reverbs sitting up front; sounds routed to the rear had their reverbs sitting in the rear. Then I began to think, "I don't have to do this," so I ended up moving the reverbs a little bit. For sounds in the front. I pulled the reverbs slightly towards the rear and for sounds in the rear. I pulled the reverbs slightlv forward. This gave the mix a nice ambient feel. To maintain the feeling that you are in the room, I programmed my reverbs while keeping in mind the confines of the actual room.

#### WOOFING IT UP

At the time I was mixing Hell Freezes Over, I EQ'd

much the same as I would have for a stereo mix. Now, however, I am working on a Fleetwood Mac project (*The Dance*) for surround and I am EQ'ing differently for the stereo mix and the surround mix. The reason for this is that there tends to be a lot more low end in the stereo mix, and when you add the subwoofer to it, it can be too much. I'm not boosting as much low end on instruments that go to the subwoofer. You have to keep in mind

I think that surround is definitely here and it's definitely the future. When you listen to it for the first time you think, "This is really the way to listen to music."

that a 5.1 mix is not going to be heard in any other format — it's going to be heard in surround, hopefully with a subwoofer. Also, there's no worry about mono compatibility or any of that stuff that we normally worry about with a stereo mix. It's a reasonable assumption that anybody

> buying a DVD or a surround player is equipped to handle it.

#### SUMMARY

Looking back on my surround experience. one of the biggest concerns is placement of the audience mics. For example, with the Fleetwood Mac project, I used ambient mics placed strategically around the room; in the positions where the surround speakers might be in the listening room. But when those mics were added to the mix, I wasn't happy with the way they sounded (even though I liked the way they sounded during the recording process). They didn't create what I expected them to create - they really just created a lot of noise and it got to be a little bit ugly-sounding. It's not like being in the studio where you can place a couple of ambient mics in the rear of the room for your surround, and then move

mics up on the sides to create a sideline effect. When you have to deal with house PA, it changes the perspective and it's something that has to be a little more carefully planned out.

I think that surround is definitely here and it's definitely the future. It's so interesting for me, and I really enjoy the format. When you listen to it for the first time you think, "This is really the way to listen to music."

# The Rotary Club puts a new twist on your mix.

A rugged compact design with incredible headroom, a great British EQ and superb audio specifications, the Rotary Club is an impressive performer in any audio environment.

When you purchase a Studiomaster mixer, you get it with over 20 years of mixing console expertise. The Rotary Club is no exception, incorporating the same uncompromising design concepts found on our larger more expensive mixing consoles.

Although ultra compact, don't let the Rotary Club's size fool you. Each of the 4 main balanced mic.line channels include a precision tailored 3 band EQ, 2 aux sends, PFL/Listen, a channel clip LED indicator and calibrated rotary level controls. The 4 balanced 1/4" stereo line channels feature a specially designed 2 band EQ with the low frequency centered at 45Hz, to dramatically enhance keyboards and/or music playback. The Rotary Club is rackmountable and includes a set of rack ears at no extra charge.

With better than CD quality specifications, the Rotary Club is ideal for a variety of applications, including:

- Live & project recording
- Live sound reinforcement
- Keyboards
- Computer sound
- Audio for video
- DJ applications



- Balanced XLR mic inputs featuring studio grade, super low noise pre amps.
- 3 Band main channel EQ.
- 2 Band custom tailored stereo channel EQ.
- PFL/Listen on each channel with LED status.
- Professional standard +4dB balanced outputs (including auxiliary sends).
- Rackmountable (rack ears included).
- Internally modular.
- Rugged all steel construction.
- Sully regulated internal power supply.

ROTARY CLUB The Perfect Mix... With A Twist.



tudiomaste

Studiomaster, Inc., 3941 Mitaloma Avenue Anaheim, Californ c. 92806 • Phone: 714.524.2227 • Fax: 714.524 5076 • Fax: 714.524 5



# Mixing with the Big Bands

Capturing the music of Duke Ellington in surround requires some creative thinking and a really big shell

#### **BY TOM JUNG**

I just completed a discrete 5.1 mix of the DMP Big Band Salutes Duke Ellington, and the artistic goal of the process was, for me, to try and put the listener in the room with the band, to re-create the room in which the performance took place. What that meant is that in


addition to miking the band differently, we also miked the room differently.

At the recording session, we monitored in stereo, but experimented with different room recording techniques. This particular project was recorded live in the studio and I actually had an RPG Performance Shell inside the studio. This is an acoustic shell that one might put over a stage area to form a conventional bandshell. It's quite large, and I set up the band so that they were at the opposite end of the room, blowing towards the shell - the reverse of its conventional purpose. I used a hot-rodded Shure VP88 stereo microphone pointed towards the inside of the shell to record the very diffusive reflections from it. I didn't want hard or early reflections, and the inside of the shell is full of RPG diffusers, so it produces a very diffuse soundfield. To capture as much of that aspect as possible, I pointed the microphone towards the inside middle of the shell.

While we were recording for 5.1, we were simultaneously recording the session for a matrix surround release in Circle Surround, and one of the main reasons that I used the Shure stereo mic was that it creates an almost perfect mono - no worry about phasing problems in the matrix. (A quick side note: people with regular CD players can play the disc in the normal manner. If they have a Circle Surround decoder, they have the option to decode the surround information that is embedded in the data stream.)

#### **NOW HEAR THIS**

I use the same monitor system for both discrete and matrix surround mixes; recently, the new powered Paradigm monitors. I have three Active 20 twoway monitors for the front left, center, and front right. I had been using the



DUKE IT OUT: Tom Jung placed a band shell inside the studio to capture Duke Ellington's music.

same monitors for the rear channels and was adamant about having five matched speakers - and I think that for some types of music that's a necessity. But my artistic goal is to put the listener in the room with the performance. rather than have the performance surrounding the listener. I am not against having the instruments behind the listener because, when it's appropriate, it can be very effective, such as on Alan Parsons's On Air, where it is tastefully done. [Editor's note: Parsons has released both stereo and DTS 5.1 surround versions of On Air.] But since I'm doing mostly acoustic music, it makes more sense to get the listener involved by building the venue around the listener as opposed to building the band around the listener.

Because of that, I went to another powered speaker from Paradigm, called

> the Active 450-ADP, which is an interesting speaker. It is dipolar (outof-phase) down to about 200 Hz, and then becomes bipolar below 200 Hz. The mids and highs are more diffusive than with a conventional loudspeaker, and the sweet spot tends to be wider. I do feel it's important for the front and rear speakers to have at least a family resemblance.

For a subwoofer, I'm using the Paradigm Servo 15, though I'm not totally convinced a subwoofer is necessary for acoustic music. For pop and synth-type music and cinema purposes it is. But when used on recordings containing acoustic bass, it gives the instrument an unnatural color and can exaggerate it. I have used it in the d past and regretted it. And you don't know if people at home have their subwoofers set too loud, so there's a danger of possible errors in the listening environment. For example, what if there's no center channel? That's why I use the subwoofer and center channel

# "Check's in the mail." "My dog ate it." "Use a live board for recording..." "No such thing as a quality recording console for \$1699."

ITTITT

#### Breakthrough: You Can Buy an 8-Bus Recording Console for \$1699

It's funny that some companies will try to fool you into believing that their 4-bus mixer designed for live

gigs and sound reinforcement will be a great console for your personal or project studio. We know you're much smarter than that. Fact is, you can buy a quality 8-bus recording console for a lot less — from TASCAM.

## Live Boards Waste Inputs When Used for Recording

Don't depend on your salesperson to know, but for every track of your recorder, a live board wastes 1 input (8 tracks = 8 wasted inputs). Not very efficient. A true recording console, like the M1600, has dedicated ins/outs specifically for your multitrack, so all input channels remain available for necessities like guitars, keyboards, mics — whatever you need.

#### No Patching and Repatching

Another thing a recording console will save you is hassling with cables. That live board has only 4 sub-masters. Sa, if you want to send multiple signals to any of the 8-macks, you'll need to patch and repatch. And forget

## Killer Mic Preamps and the Sweetest EQ

The M1600 has the EQ you need. Three bands including a semi-parametric mid sweep with more range than anything in its pnce class. Plus, the M1600's nextgeneration mic preamps are optimized for digital recording. Much cleaner and quieter than those on a live board. Check out the specs.

#### Serious Monitoring. Inputs a Plenty

You'd be hard pressed to find the M1600's monitoring capability on another mixer — let alone a live board. With 6 AUX sends you can create stereo cue mixes and still have plenty of AUX power to spare. Plus, you get 4 fully assignable effects returns. Thanks to its inline design the M1600/16 gives you 32 inputs at mixdown.

#### You Can Expand It, Too!

Best part is you can buy the M1600 and its optional meter bridge for about the price of a basic live board. How can TASCAM do it? By not making you pay for stuff you'd never use —

like mic inputs. When was the last time you used more than 8 microphanes simultaneously for recording? Chances are never. But if you ever do, you can easily expand your M1600 with the optional TASCAM MA8 eight channel mic preamp — giving you 8 more killer mic preamps.

You're smart. So buy the right tool for the job. For gigs and sound reinforcement, get the live board. But

for recording on a fight budget, get the TASCAM M1600. At only \$1699\* for 16-inputs; or far more bang get 24-inputs anly \$2199. You won't find a better value. Want to know more?



Read the M1600 story. Call TASCAM FaxBack today. Document #6610.



CE input model gives you 32 mix positione: 24 input model gives spou 49. Kanufactures suggested in primes \$1659 for 16 inputs and \$2,196 for 24 inputs
(© 1996 TEAC America, Inc., 7733 Telegraph Roid, Montebello, CA 906-ET (2137/26-EG)) • EAC CANADA LTD., 340 Brunel Rind, Mississupga, Omerio 147 2(2 Canada (905) 390-8008 • TEAC Maxia, 1,3,4 de C, V; hirada de Conno #18, Colonia del Cannen Cayaocon, Musica ILF. 04100. 011 (525):558-1943

CIRCLE 96 ON FREE INFO CARD



sparingly. (I learned this the hard way with a recording of the Glenn Miller Orchestra that I heard at a trade show in Las Vegas. Their system had no center speaker, and when they played my disc there was no bass).

l also have been experimenting with an extra microphone to add the height factor into recordings. At one point I had an overhead monitor speaker, but then I came back to reality and recognized that no one has an overhead speaker in their listening room! However, I do use a height mic as a signal send into a pair of stereo digital reverbs. I use two Sony DPS-V77's, one of which is used for the front left and front right, the other is returned to the rear left and rear right. This helps me approach the height goal, but does not totally accomplish it. What I really want is a fivechannel reverb...

#### TREE MICS

The DMP Big Band Salutes Duke Ellington was recorded onto a Yamaha (20-bit) DRU8. When it came to miking, we had the horns miked with a quasi-Decca "tree" arrangement. This mic technique was (and, I believe, still is) used by Decca [Records] to make orchestral recordings. Three mics are arranged into a triangle, separated equally by a few feet. The distance between the mics can vary depending on the width of what you want to record (e.g., for a symphony orchestra, you'd space them further apart). There's a left mic, a center mic, and a right mic all set to cardioid, though I believe Decca engineers used Neumann M50's, which become more omnidirectional in the low frequencies. The center mic is placed slightly closer to the performers than the left and right mics. For 5.1, these mics go to the left, center, and right (front) channels. In this case, I used two Soundelux U95's and an AKG C12VR to capture the overall sound of the band.

There were also a few "spot" mics on certain instruments. Drums were recorded with two mics: a beyerdynamic M160 ribbon for overhead and a Shure Beta 52 on the kick drum. Both were bussed to one track of the DRU8. We also used two Shure SM80's (no longer manufactured, the SM80 was an omni version of the SM81). One was placed on the bass and another was placed on the piano — just for highlighting the sound. To maintain phase integrity between the spot mics and the tree mics, we tweaked the delays on the SM80's via our Yamaha 02R console. As mentioned, the Shure VP88 was used for the RPG Performance Shell surround signal.

#### POTS AND PANS

For the discrete 5.1 mix, I used a Yamaha 02R-V2, which has the ability to pan across five busses. The Decca tree mics were panned to the left, center, and right, and then I moved them slightly towards the listener, which placed the horns slightly up front and created the depth of the live orchestra. Drums were panned between the center and the right front; piano was panned between the left front and the center.

## MICVALVE – WOULD YOU BELIEVE A 20-BIT TUBE PREAMP?



W ITH ALMOST HALF A CENTURY in the professional audio industry, it's no surprise to learn that here at Studer, we understand tubes as well as we know digital audio. So when we added a "Tube Sound" model to our D19 Series of quality mic amps with upgradable 20-bit digital conversion, we didn't simulate it: we used the real thing —a pair of *12AT7s* (being European, we call them ECC81s) in each channel. Unlike other preamps that can only offer one

#### Studer. Engineering Quality.

kind of "tube" sound, the new 2-channel **D19 MicVALVE** provides every possible variation—including switching the tubes out altogether for superb direct-to-digital recording.

They say hearing is believing. So listen to our 20-bit tubes, and hear why the **D19 MicVALVE** is more than just a tube preamp.

STUDER PROFESSIONAL AUDIO EQUIPMENT H A Harman International Company

Nashville: 615/399-2199 New York: 212/807-0377 Los Angeles: 818/703-1100 Canada: 416/510-1347 Worldwide Distribution: Studer, Regensdorf, Switzerland +41 (0/1 870 75 11 Web: http://is.eunet.ch/studer

CIRCLE 91 ON FREE INFO CARD World Radio History

WICVALVE

Eight hybrid/discrete mic preamps offer excellent audio quality, low noise and plenty of output power (60dB of gain)

> High and low shelving EO controls at 12kHz and 80Hz, with 15dB of boost/cut. Designed for smooth, truly musical tone adjustment.

Two aux sends on each channel. Aux 1 is pre-fader for phones or monitor sends; Aux 2 is post-fader for effects.

> Peak indicator on 60mm linear fader each channel. on each channel.

Master section includes a dual 10-segment multicolored LED metering array, indicators for power and phantom power, level controls for Aux Return and Phonesi Monitor, a convenient front-panel phones jack, a 2-track monitoring switch and a 60mm Master Fader.



# The best feature of our new mic preamp is the mixer.

It may look like a mixer. But when we designed the Alesis **Studio 12R**, we implemented eight of the best-sounding microphone preamps available. In addition to high sonic quality and low noise, our mic preamps provide more than enough gain to really take advantage of digital recorders (like our ADAT-XT").

Then we added EQ controls that bring out the best qualities of your audio sources. Big 60mm faders for

precise control over every detail in your mix. Inserts on each channel, so you can record eight tracks and still have room left over for PA or broadcast. XLR inputs and phantom power so you can use the Studio 12R with any mic you choose.

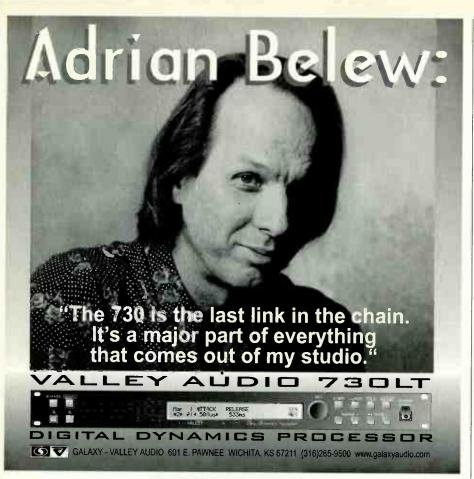
Check out the new Studio 12R at your Alesis Dealer. You won't find a more versatile or affordable mic preamp ..or mixer, for that matter.



Alesis and ADAT are registered trudemarks, Studio 12R and ADAT-XT are trademarks of Alesis Corport and For more information on the Alesis Studio 12R, see your Alesis Dealer or call 800-5-ALESIS. Alesis Corporation 3630 Holdrege Avenue Los Angeles CA 90016 800-5-ALESIS alecorp@alesis1.usa.com www.alesis.com



CIRCLE 235 ON FREE INFO CARD



**CIRCLE 38 ON FREE INFO CARD** 

### Multi-Channel Surround Sound Monitoring Made Easy!

For years people have relied upon the StudioComm Series of products for monitoring and control of 2-channel audio sources in recording and post-production facilities. Now with the new Model 58 Central Controller and Model 59 Control Console, surround sound monitoring has never been easier. Whether you need to monitor 4-, 6-, or 8-channel sources, a system can be easily configured.

And since you've read this far, we'll let you in on our productdesign secret—we asked the experts! We learned from industry professionals what features were required, and how a surround sound monitor system should operate. In the end we came up with a flexible (but not too), easy to learn and use, sonically-excellent system that would consistently receive "budget approval."

See us at AES, visit our web site, or give us a call to learn more.



5520 West Touhy Avenue, Skokie, IL 600<sup>-7</sup> USA (847) 676-9177, Fax (847) 982-0747 www.studio-tech.com

**CIRCLE 92 ON FREE INFO CARD** 

Panning on the bass was rather interesting. The 02R-V2 allows you to vary the center pan between two sort of modes. In one mode, the control sends the signal to the phantom center channel derived from the left and right channels --- just like a conventional stereo mix. At the other extreme, the control discretely feeds the center channel. I didn't want to route the bass exclusively to the center channel because of the previously mentioned reasons. So this control allowed me to bleed a bit of bass into the discrete center channel and the phantom center channel - just in case.

Don't underestimate the power of the center channel because as you move around the listening room, the center channel really helps to maintain a solid image. Also, having a center channel with the bass is constructive, acoustically speaking. Most front speakers are in corners that can excite ugly room modes; a center speaker is usually not in a corner and, as such, is not subject to severe acoustic problems. So I try to strike a balance between the discrete center channel and the phantom center. Or you can shoot for an average between the center and the subwoofer channel.

The signal from the VP88 was panned to the rear channels and pulled in toward the listener a bit. That information was also sent to the rear Sony 'V77. Over half of the information going to the rear was just that mic. Stereo 'verbs front and rear help add a sense of spaciousness and I have even experimented with a mono reverb routed to the center channel.

This discrete 5.1 mix was sent to a Prism MR-2024T converter that arranges the six channels of 20-bit data across eight tracks of 16-bit, which were then recorded on a DA-88. This DA-88 tape was then sent to DTS for encoding, so that the 20-bit data stream could be transferred to disc and mastered for release — keeping the signal 20-bit from the DRU8 through the 02R, and down to the final product.

Tom Jung is the engineer, producer, and president of Digital Music Products, Inc. For more information on surround sound and other DMP projects, you can visit their Web site at www.dmprecords on

# America's Fastest Growing Music Retailer ...for the third straight year!

— Source: Inc. Magazine Top 500

Sure, any dealer can sell you the latest MIDI instruments and recording equipment. Call them - they'll be glad to take your order (and your

money). But only Sweetwater offers the kind of old-fashioned, personalized service you deserve from a sales staff that really knows their stuff. You also get dependable on-time shipping and technical support other dealers can only dream about, plus the industry's largest inventory in stock in our giant warehouse.



You've seen our informative, full color ads for years. Now check us out on the Internet. It's the most comprehensive music site on the planet: "www.sweetwater.com"!





Sweetwater Sound first opened its doors in 1979. A whole lot of other music dealers have come and gone since then, but thanks to our innovative customer communications, affordable prices and friendly, knowledgeable sales engineers. we've grown at an astounding rate. We offer thousands of products from the



best names in the industry, like Korg, Roland, Kurzweil, Alesis, Digidesign and Tascam, to name just a few. So if you're shopping for equipment, why not make the right call and find out why thousands of other musicians have made Sweetwater Sound their first choice for all their hardware and software needs?

THE ULTIMATE

**MUSIC RETAILER!** 

(219) 432 - 8176 5335 BASS ROAD • FT. WAYNE, IN 46808 • FAX (219) 432-1758

sales@sweetwater.com http://www.sweetwater.com

CALL NOW! YOU MAY BE PRE-APPROVED FOR OUR LINE-OF-CREDIT ACCOUNT! (Amount may vary up to \$50,000 depending upon individual credit history)

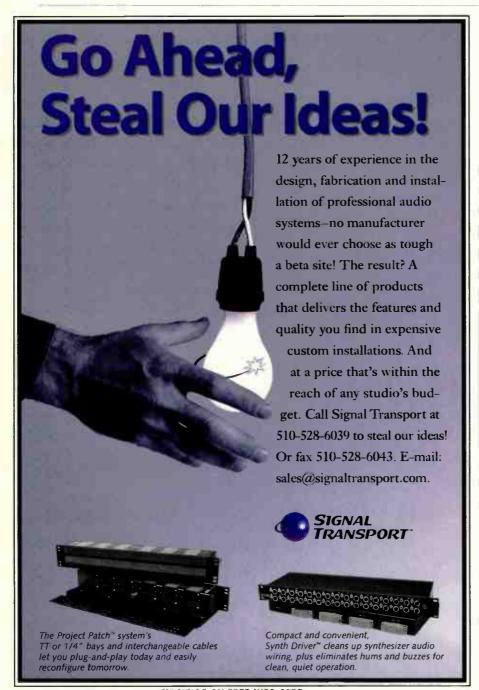
CIRCLE 77 ON FREE INFO CARD

VISA



ambience for her voice went to the rears. In terms of clearing out space, the ability to pan reverbs to the surround channels was a definite help. We used longer-than-normal reverb times for the plate and room programs we had going. A lot of times when you try to put reverbs into a stereo mix, it just gets muddy, but by putting them in the rear channels you could hear them decay more clearly. We also sent some slightly delayed signals from the instruments (like solos) to the rear to emulate the slap in the hall.

In the stereo mix, the balances were often a moving target. In the surround mix, we established a level for an instrument and pretty much stayed with it. A lot of the automated moves from the stereo mix weren't needed. Take for example, the rhythm guitar. In the stereo mix, it would



be moved around to accommodate a keyboard part coming in, or a solo, or background vocals. We didn't have to do much of that in surround. There was more space, and the parts were easier to hear.

As you might notice from reading other 5.1-related articles in this month's issue, the amount of compression required in a 5.1 mix is usually much less than that for a stereo mix. I often play the compression game in stereo mixing, but I didn't have to do that this time around. Although there were compressors warmed-up and ready to go, we ended up not compressing any of the six busses. I also backed off the compression on individual instruments. When instruments have to be "there" and you're packing them into two channels, sometimes you have to limit the dynamics just to make them appear loud. It's tough to place the vocal on top of that, and sometimes you can run out of headroom in a stereo mix. With 5.1 you can clear things out of the way and place the vocal more easily.

In the control room, we matched the levels for all of the speakers using pink noise and an SPL meter. Measurements were made at the listening position and each speaker was adjusted to produce an SPL of 85 dB. Then we could mix accordingly. Bus outs from the console went into three 20bit Prism A/D converters, then off to a Prism MR-2024T 20-bit TDIF converter that sent a bit stream to the DA-88 (the MR-2024T maintains 20-bit resolution on a DA-88 by printing six channels of 20-bit data across eight tracks). The output from the DA-88 was routed back through the MR-2024T and to three D/A-converters. Analog outputs from the converters went to six patchable GML faders in a roll around side-cart, which then fed the individual speakers. (We didn't need amps because we had Genelecs).

By monitoring through the converters and the DA-88 for the entire time, playing back a mix was as easy as rewinding the DA-88 and hitting "Play." Using a group master, we were able to set levels on the six channels and then use the group master for the control room level. Setting all of this up took about a day and a half, but once the system was up and running, everything worked fine.

In addition to Bonnie Raitt, engineer/producer Ed Cherney has also worked with Little Feat, Eric Clapton, Bob Dylan, Jackson Browne, Jann Arden, The Manhattan Transfer, and the Rolling Stones. If you haven't heard any of his recordings, smarten up!!

1 9 9 7

TOBER

# How do we COMPARE

URS



The Bang-For-The-Buck standard just got raised with the introduction of DOD's new SR Series of constant Q Graphic Equalizers.

Always known for high reliability and value, our improved specs and sonic performance are turning eyes and ears around the world. DOD SR Graphic Equalizers- an unequaled combination of features, performance, and price.



- · Balanced Input / Outputs
- · LED Level Meters with Peak Indicators

**HEIRS** 

Just

- Switchable Low Cut Filter
- · Silent FET EQ In/Out Switching
- Internal Regulated Power Supply
- · Extremely Quiet Operation

	Peavey 231	Mojo MQ302	Rane ME60	DOD SR231QX
Congfiguration	Duał 31 Band	Stereo 31 Band	Dual 31 Band	Dual 31 Band
Balanced In/Out	In only	Yes	Yes	Yes
Low Cut Filter	Yes	No	Yes	Yes
FET Switching	No	No	No	Yes
Response	20Hz - 20kHz	20Hz - 20kHz	25Hz - 20kHz	20Hz - 20kHz
Signal to Noise	95 dB	96 dB	112 dB	106 dB
THD	.003%	.009%	.008%	.004%
Independently con- trolled channels	Yes	No	Yes	Yes
Priced under \$ 375	Yes	No	No	Yes



#### CIRCLE 29 ON FREE INFO CARD



8760 South Sandy Parkway, Sandy Utah, USA 84070 - (801) 566-8919 · Fax (801) 566-7005 · In"I Fax (603) 672 4246 Radio History Visit DOD on the World Wide Web at http://www.dod.com

H A Harman International Company



# The Joy of Six

Proper mixing in 6-channel surround sound can bring out parts of the music you barely heard before

#### **BY DAVID TICKLE**

When you set up a 5.1 system for mixing, there are many variables, so it's critical to ensure that your monitor system is balanced. It's very difficult to secondguess what kind of system a person might have in their home and then compensate for that. They might have a good set of (left and right) stereo speakers, but the center channel or the surround speakers might be inferior. Due to that, my approach to mixing 5.1 for audio

The distance from the monitors to the listening position will depend upon the size of your control room and the size of the monitors. Using the NS10M's as an example, I would typically place the monitors approximately 5 feet from my ears. If I was using larger monitors, I'd place them about 8 feet from the listening position. It is very important that all of the speakers are at equal distances from the listening position; this forms an arc between the three front speakers. You can use a piece of string (or a tape measure) from the center of the listening position to each speaker to make certain that they are equidistant. The subwoofer can be located approximately the same distance from the listening position as the other monitors, though its placement is less critical than that of the other five monitors. I have actually been using two subwoofers, one placed to either side of the center speaker.

#### **TUNING UP**

Once you have established the type of speaker, the next important aspect is calibration. It is imperative that you have the exact same sonic quality coming from each individual speaker and, using a dB meter, you need to make sure that the amplifiers are balanced to produce the same SPL from each speaker. I tend to place the meter only a foot in front of the nearfield monitor, rather than at the listening position. I set up a tone, white noise or pink noise (whatever seems most relevant at the time), and get my SPL to 85 dB. But whatever the dB level you decide upon, make sure that every speaker produces that same level.

Once that is done, you must check your phase. When you go to 5.1 (as opposed to stereo), the possibilities for phase error increase exponentially. I'm amazed that almost every time I set up

(which is different from my approach to mixing 5.1 for film) is that every speaker should be identical except for the subwoofer.

While you first experiment with mixing in 5.1, choose a speaker system that you're really comfortable with, because you'll find variables that never existed before in stereo and it's best to at least have a grounding with familiar monitors. I often use Yamaha NS10M's for mixing in stereo and after trying many different types of



# Celebraice Unr 20th Igar!

ORULI COMPASS

OFULL COMINSS

FULL COMPASS

COMPACE

(608) 831-7330 • Fax (608) 831-6330 8001 Terrace Ave. • Middleton, WI 53562 www.fullcompass.com





a 5.1 rig to do a mix, when I test phase coherency through the system, I'll find a few faults — even though everything looks like it's plugged in correctly. There's a lot of wiring involved (between the console, converters, recording medium, and back again) and it's six cables for every stage. That creates many possibilities for mis-wiring. When you think you have everything in phase (which includes making sure that each speaker is in phase with every other speaker in the system) then you can be certain that your signals will be phase coherent.

Next, choose a "main" instrument for the mix. It could be anything: a vocal or a classical guitar, etc. I'll use a vocal for my analogy here. I'll put a simple processing chain on the voice whatever I need to make it sound the way I normally want it to sound maybe a Pultec or Neve EQ, or a little bit of compression. The point is to achieve a quality timbre on the main instrument. I take that instrument and place it so that it's coming out of the left-front and right-front speakers.

At this stage, I'm just monitoring in stereo and I've got a sound that I'd be familiar with if I was mixing stereo (check it in mono as well). I pan that to the right side and then swivel my chair so that I'm facing the front-right and rear-right speakers, as if *that* was now my mix plane. I check to be sure that I have the exact same quality of the vocal coming from that plane as I would coming from the front plane.

#### WHICH BUS?

Depending on what console you're using, discrepancies may show up in your mix busses. I use the Euphonix CS2000 with Hyper-Surround™ because I am really fond of what it can do as a computer, as well as the sonic quality. Every single output on this console is of the highest-quality, master-grade. Echo sends all have the same electronics as the master stereo bus, so you can actually use an echo send to get exactly the same sonic quality and characteristics as your main stereo bus.

If you go to other consoles, you might run into problems when mixing records for 5.1 because they are not designed with that kind of output quality on six busses. Your stereo bus sounds great, but to get signal to the center, subwoofer and rear surround channels, you'll need a combination of either additional busses and/or echo sends. If the electronics on an echo send are different from that of the stereo master bus, the sonic quality of the echo send is not going to be the same (though it may be good). That's why you want to listen to the lead vocal in these various stereo planes — so that you can hear any sonic inconsistencies in the console.

I try to make sure that when I place my main instrument in any of the four stereo planes I have now created, the sonic quality is identical. After that's been done, you can be confident that the system is playing back coherently.

#### GETTING TO THE BOTTOM OF IT ALL

One of the things I find exciting about 5.1 is the discrete subwoofer channel. Subwoofers vary tremendously in guality — some producing an analytical quality where you can actually hear the shape and defining line of the bass, some sounding woolly and fuzzy. In any case, you will have to decide upon a crossover point. If (for instance) you use Genelec speakers, the crossover requirements are different from NS10M's because the Genelecs actually do produce some low frequencies on their own. If you crossover at 100 cycles between the Genelecs and a subwoofer, you may get a buildup of bass. To prevent that, some people using Genelecs are setting a crossover point of 85 Hz. For my system, I cross over at 100 cycles because from that point down, the NS10M's drop off pretty rapidly. I find that by placing it there (rather than 85 Hz), the transition from the subwoofer to the NS10M's is pretty smooth. (As a quick side note, there's a lot of discussion going on right now about setting a standard for the crossover point. But because this is so new, it's still subject to experimentation.) More about the subwoofer later ...

#### **THE FINAL FRONTIER**

Because you have so much space to explore when presenting a 5.1 mix, a bit of careful planning is required. Depending on what tracks you have throughout the album, I think you have to create some kind of dynamic. In some tracks, you'll have a lot of information coming from all of the speakers, and it's going to be

a busy, exciting kind of mix. There will be other tracks where you may use the surround channels for more ambient sounds and less of the "whiz-bang" stuff. You'll find that when you end up with an album of 10 or more tracks mixed in 5.1, and sounds shoot all over the place, it can be very wearing to the listener if it's not done gracefully. It's a dynamic tool presented in 5.1 that we didn't have for a stereo record.

Having said that, you can proceed by putting up the faders and getting a basic stereo rough mix of the program material - just like for a regular mix no subwoofer, center, or surrounds. Get familiar with the music. It's very important to maintain the feel and emotional values of the music when you go to 5.1 because sometimes the whiz-bang elements can produce an effect that might not be the original emotional intent for the material. I prefer to use 5.1 to enhance whatever that emotional quality was, to actually exaggerate it more and pull it out, rather than just to change it.

With a basic stereo balance done, now you can go through individual channels of the mix and see where they work best, placement-wise, in the surround field. Get the bass, drums, and rhythm section happening. You'll find that there's certain things you like in the center, such as the bass guitar, bass drum, snare drum, and vocal — the main things that generally appear in the center of a stereo mix. In the 5.1 front stereo plane you have two different ways of creating mono (since I'm most familiar with the Euphonix console, I'll use that as an example).

A bass drum can be in mono by coming from the left and right speaker equally (that's what we're used to), or just from the center. The CS2000 has a completely variable "focus" control where you can send an instrument into the center channel. As it feeds the center channel, the focus control also starts to take the signal away from the (front) left and right channels at the same rate. When it's fully assigned to the center, that signal is removed from the left and right. So you could make the drum a lot wider and bigger by having it coming from the front three speakers.

We are not used to that in normal stereo. It adds this extra depth that when you actually build the mix — becomes a fantastic tool. Instruments sound a lot more natural and real If you

# **Everything the K2000 is and MORE for LESS!**

Kurzweil has made the most prestigious synthesizer/ samplers for years. Our professional user list is a who's who of the music industry. Our sound and technical achievements have won numerous awards worldwide. Kurzweil's powerful V.A.S.T.™ architecture and endless sound libraries combined with upgradeability give users unlimited musical control and versatility.



## FOR A LIMITED TIME GET THE ANALOG COLLECTION FREE !

The analog collection is a thirty disk set that virtually turns a K2000VP into twenty of the most famous analog synthesizers of all time. We have searched garages, studios, attics, and basements the world over to find these most sought after classics and have spent hundreds of hours faithfully reproducing the original factory presets and controls. So buy a K2000VP and it's like getting thousands of dollars worth of classic keyboards from Moog, Sequential Circuits, Arp, Roland, Yamaha, Oberheim and more. A \$249.95 value Freed

Now anyone can afford Kurzwei sound quality with the K2000VP featuring a 32-Track fully editable sequencer, **Expandable** Sound ROM, **Expandable** Program RAM and **Expandable** Sample RAM. Get a great upgradeable and affordable professional keyboard; a Kurzweil K2000VP for MSRP **\$1,395,00** 



CIRCLE 47 ON FREE INFO CARD VISIT OUR WEB SITE AT: www.youngchang.com/kurzweil e-mail kurzweil@aol.com Kurzweil Music systems, 13336 Alondra BI, CerretceroBAo90703 Tel: 562-926-3200 Fax: 562-404-0748



Come to New York City

the center of the recording industry. Learn recording engineering at the

#### INSTITUTE OF AUDIO RESEARCH

Our 9 month Recording Engineering and Production Program includes: Multitrack Recording, Mixdown Techniques, MIDI, Digital Audio & more. + a diploma from a world renowned school.

Call 800-544-2501 212-777-8550 (NY, CT&NJ) Your focus is music, our focus is you.



INSTITUTE OF AUDIO RESEARCH 64 University Place New York, NY 10003

CIRCLE 233 ON FREE INFO CARD



have too many signals coming from only the center, there's a good chance of overloading your center channel before you've even got most of your mix going (because you're not dividing that energy between two channels). I might push the center signal into the left- and right-front a little, not so much to get the width of the instrument, but to share the energy of the instrument across the three channels, so that I don't overload the center channel.

In regards to the snare drum, once I have set the amount of snare energy going to the center (as well as the leftfront and right- front), I can actually bring the snare in front of the center speaker by introducing it slightly into the surround plane.

#### STEP TO THE REAR

From that point I continue to build my mix while maintaining the feel of the music. Certain sounds seem more appropriate for the surround channels, others for the front. If a sound is too percussive, it can be a real distraction in the rear where you're always turning your head. That's the "exit-syndrome" — you're looking for the exit sign, which can be quite distracting. But at the same time I think that everyone should thoroughly explore using the surround channels because who says you can't have a sound coming from over there anyway?

Other instruments lend themselves more to being placed in the surround plane. I love placing keyboard pads to the rear and also harmony vocals that enter during certain sections of a song. Here's a really creative use of the surround channels, where I think it works best of all: Take a song that has a verse, chorus, verse, chorus, bridge structure. In the production of the song, you may have some kind of dynamic shift in the bridge, where the bridge becomes more airy, spacey or bigger-sounding, and then goes back to a more driving thing when it returns to the verse or chorus. That's a normal thing for a lot of records. In 5.1, when you get to the bridge you can suddenly make the surround channels a lot fuller than they have been for the other sections of the song. This takes you into a larger dimension and gives you an incredible dynamic tool.

One of the problems we deal with when mixing in stereo is fitting everything into those

two VUs, so that the mix jumps out at you. In our stereo mixes, we use compression and filtering to make the bass drum and bass fit together, and the sum of the two becomes the impact. We then filter and compress the vocal and piano so that they don't step on each other and so on, until all of the instruments are jumping towards you.

In 5.1, you have six channels to put these instruments into, instead of two. You don't need to compress in the same way that you would in a stereo mix because there's so much more room and you don't have to force everything through two channels. Also you have to do very minimal filtering. Consequently, a drum kit sounds way more like a drum kit than ever before — like it's in the room with you. I still use compression and filtering, but I tend to use the compression just on individual instruments (e.g., I might put a compressor on a guitar and then place that sound in the mix). I probably wouldn't use overall compression on the entire mix, whereas on a stereo mix I typically would use overall compression to make it dance and jump out at you (of course, it depends on the program material).

#### **BIG BOTTOM?**

There are some interesting, unusual things you can do with the subwoofer. On the Freddy Revel record that I mixed, Sol To Soul, I put the low end of the piano into the subwoofer and the left speaker. All of a sudden, you could hear the foot pedal, the resonance of the sound board, and the hammers letting go of the strings - very high-definition. On another project, I put some of the lead vocal into the subwoofer, which made the voice enormous without being bassy and produced a distinct aura around the voice. It's not the type of thing where you'd recognize that the voice is coming from the sub, it's more a feeling of increased presence and size.

#### **COMPRESSING THE BUDGET**

I've been mixing in 5.1 for DTS, which employ 20-bit resolution on its CDs. To me, 20-bit certainly sounds way more advanced than 16-bit stereo. But there's going to be another big jump when we go to 96 kHz/24-bit, and that's coming *continued on page 152* 

# <u>SX HAS GROWN. ENORMOUSLY.</u>

#### THE SX500:

A surprisingly portable 15-inch two-way with enormous sound, uncompromising fidelity and the magic of Ring-Mode-Decoupling (RMD<sup>™</sup>).



THE SX500. PREPARE TO BE BLOWN AWAY. AT YOUR EV DEALER NOW. For more information call 800-234-6831 or visit our website at www.electrovoice.com/sx500 Electro-Voice, Inc.,600 Cecil Street, Buchanan, Michigan 49107 CIRCLE 230 ON FREE INFO CARD





# Setting Up Your Surround Sound Studio

How to equip and design your studio's control room to listen to surround sound mixes

#### in 5.1. So by and large, 5.1 seems to be the most popular surround configuration now and in the future so that's what we'll refer to in this article. (See Robert Margouleff's story on page 72 for more information on 5.1.)

When we're setting up a surround system, we have to address the issues of monitors, level control, panning, outboard gear, and acoustics. Let's examine each one.

be used in choosing the one best suited for your needs.

Direct Radiator: This is a speaker where the sound shoots directly from the front of the cabinet, as in the majority of stereo monitors (see fig. 2). The advantages in using these as surround speakers is that you get a fair amount of efficiency and level, which is necessary if you're going to be sending a lot of source material to the rear speakers. In

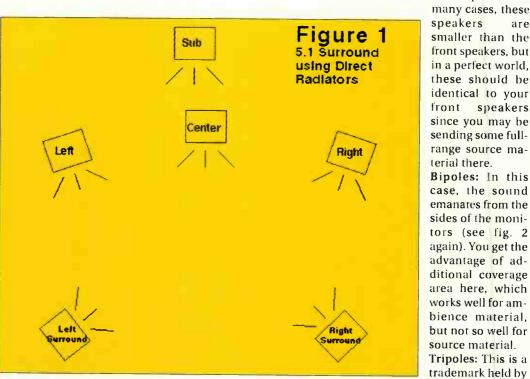
are

#### **BY BOBBY OWSINSKI**

Surround Sound. Everybody wants to hear it. Everybody wants to do it. But while setting up a normal stereo studio is pretty straightforward because there's lots of experience to draw from, setting up a surround system can be quite a different challenge. Well, we're here to cut through some of the mystery, explain just how to do it and, most importantly, make it fit into almost any budget.

We're going to refer to the near-standard six-channel "5.1" surround setup in this article (see fig. 1), which means three speakers across the front (Left, Center,

Right), stereo rear (or side) surround speakers, and a subwoofer (the ".1" of the system). Unless you're specifically planning on doing some work in the 4channel Dolby Pro Logic (popular in broadcast and home theater, but quickly being overtaken by 5.1) or the eightchannel (7.1) Sony SDDS film format, there's little reason to go to these formats since there's an additional cost of equipment (encoder/decoders and speaker/amplifiers) that's not required



#### MONITORS

More so than with stereo monitors, all surround monitors are not created equally, which means there's a fair number of things to consider before installing speaker components for a system.

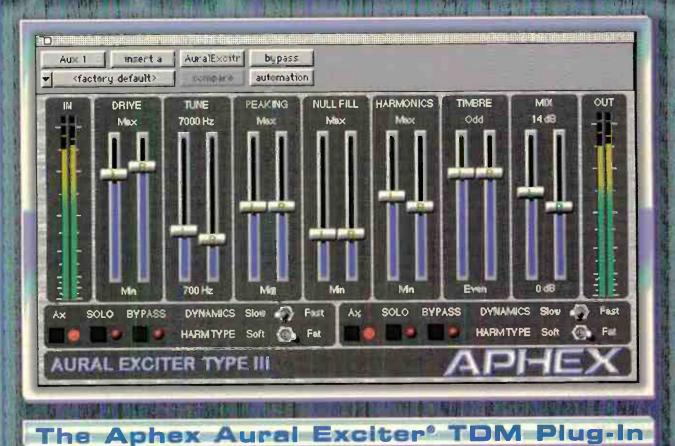
#### **TYPES OF SURROUND SPEAKERS**

There's three distinct types of speakers available to be used as the rear surround monitors and great care should

porates the best of both worlds, combining direct radiators and bipoles in the same cabinet (see fig. 2 - last time, promise).

M&K which incor-

For anything other than jazz or classical (meaning rock, techno, R&B, etc.), I like all speakers to be identical and direct radiators. Classical and jazz comes from a different place where mostly ambience is panned to the surrounds with very little source material. The same applies to film sound, with



ince 1975 over a million channels of the patented Aphex Aural Exciter have brought more clarity, detail, air and presence to recordings, film, commercials, broadcasts and live concerts. This world standard is now available as a TDM plug-in for Digidesign's Pro Tools, modeled after our top of the line, fully parametric Aphex Aural Exciter Type III.

Listen to the Aphex Aural Exciter and experience why producers and recording artists happily paid \$30.00 per minute to use this device. Often imitated but never equalled, this latest version of the Aural Exciter is even more stunning and much more affordable today.

So plug in some aural excitement ... ...and find that extra dimension your music deserves.

# EX Improving the way the world sounds

5 618-767-2929 - Fax: 818-767-2641 - http://www.aphexbys.com

Aphex and Aural Exciter are registered trademarks of Aphex Ltd. Covered by U.S. and foreign patents. Pro Tools is a registered trademark of Digidesign, a division of Avid, Inc. World Radio History TOOLS



only ambience and effects in the rears. With most other music, however, the mixers I've known have liked to use the surrounds for some heavy-hitting source material — and with very good results, I might add. I've had good luck with the one time I used Tripoles, and this seems to be the best combination, especially if you do a wide variety of music. Although I've seen some people just slap up whatever extra speakers they had laying around in order to get a poor man's surround system, just as in stereo, it probably won't translate well to the consumer.

#### **CENTER CHANNEL**

The center channel is important in that it anchors the sound and decreases the "phantom images" that we have with 2-channel stereo. It's most important that the center channel speaker be identical to the left and right front speakers in order to get smooth panning across the front. That being said, many home theater systems actually use a center speaker different from the front right and left that sits horizontally on top of the television. Theaters, however, have identical center speakers. Play it safe and make it identical.

#### SUBWOOFER

The subwoofer in a 5.1 system receives a special audio channel called an LFE (for Low Frequency Effects) channel. The LFE, as the name implies, was originally designed specifically for special effects like earthquakes and explosions in the movies and has an additional 10 dB of headroom built in. Although some of the low-frequency information from the main system can be automatically folded into the LFE, most music engineers take advantage of the channel and use it for additional kick and bass information.

During playback of a 5.1 program, a special "bass management" circuit is

employed to route the proper frequencies to the subwoofer. This is part of the hardware that comes after the AC-3 decoder in a consumer receiver that will do one of three things:

1. Send the LFE channel only to the subwoofer.

2. Sum the low end (from 80 Hz down) from the five main channels and send it to the subwoofer.

3. Both of the above at the same time.

There is only one box on the market designed for bass management in a professional environment: the M&K HP80LFE, which is rack mountable and retails for \$300. It is possible to use a consumer receiver to do the job, but then you must put up with all of the attendant hassles that come with using a semi-pro device such as RCA connectors and lack of rack mounting.

This means that you have three choices when it comes to bass management:

A. Do nothing. Just send your LFE info to the subwoofer.

B. Use the M&K box.

C. Use a consumer receiver.



O C I O B E P I O O P

This is a tough call because the consumer ultimately decides what signal will be sent to the subwoofer. The majority of the projects I've done have used the LFE to sub-only method with good results, but only because the M&K box was not available at the time. I'd personally get a bass-management box if only to be able to check the low end in all situations.

#### PANNING AND LEVEL CONTROL

The biggest problem with surround sound is controlling the level and panning, which go hand-in-hand. In stereo, when we want to change the volume, we're used to just grabbing the control room level control, but when we're dealing with six channels instead of just two, it's just not that easy. The same goes for panning, which we take for granted in stereo but becomes far more complicated in any surround scenario.

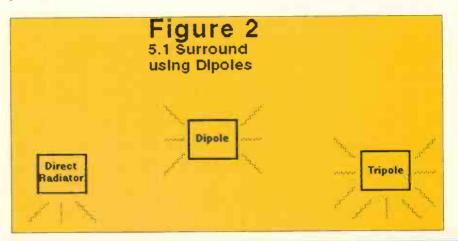
As in most aspects of life, level and panning can be done cheaply with limited success, or expensively and done well. I've broken this down into four financial categories:

#### HI-PRICED

Buy a new console with surround panning and monitoring built-in. Although a few years ago that would have meant a film-dubbing console, there's now a proliferation of consoles on the market in a very wide variety of price ranges (from \$6K to more than \$600K) that come equipped with surround panning/monitoring as standard. These include consoles by Neve, SSL, Euphonix, D&R, LaFont, Otari, and more, right down to the relatively inexpensive Yamaha 03D. This is the fastest and easiest way to get surround panning and monitoring, although you've got to lay out some cash to do so.

#### MEDIUM-HI PRICED

But let's say that you just can't afford a new console and you just want to add on a product to your existing console to give you surround panning/monitoring capabilities. Otari has a brilliant two-



from the ground up for nothing but critical control room applications... from the only manufacturer whose amplifiers have always been dedicated to precision studio monitoring.



We went back to the drawing board in an attempt to deliver a no-compromise professional control room amplifier at a moderate price - not a warmed-over music store PA amp-

The two rack space convection cooled high current MOSFET design, with its split-dual power supply and simple but uniquely elegant straight wire circuitry, provides the three dimensional

imaging, fast faithful transient response and absolutely transparent sound necessary to make the Four Flundred an ideal power source for today's top-notely nearlields, while drawing the most out of a wide array of less expensive personal monitors.

True Control Room reference monitoring for those who can bear the difference.



THE 914 NOT SAT SAL 914 697 682



piece add-on called the PicMix that will give you both monitoring and panning in any of the previously mentioned surround formats. The Monitor Controller gives you multichannel monitoring in any of the popular formats, as well as preset and calibrated level control for \$5225. The PicMix Panner gives you four channels of panning control (two on joysticks) for \$3600.

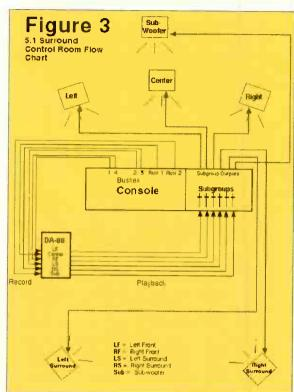
#### LO-PRICED

An even cheaper alternative is the soon to be available TMH Panner: a true 5.1 add-on panner available for less than \$500 per channel designed by the father of the format, Tom Holman.

#### NO-PRICED

OK, so you're poor or you just don't want to commit to any investment until there's a ready market for your efforts, but you still want to play around with surround. There's a poor man's way to do surround panning and monitoring utilizing the busses on your current desk, only in an unusual way. This requires an English-style split desk with the input channels on one side and the subgroups and monitor section on the other to do it well.

Here's how we do it. First, set up busses 1 and 4 to go to the front left and right speakers and busses 2 and 3 to go to the left and right rear (see fig. 3). As you pan from 1 to 4 you will be panning from left to right. When you pan from 1 to 2, you'll be panning from left front to back and 4 to 3 from right front to back. Now set up an aux send to your center channel and another aux



#### SONY DYNAMIC DIGITAL SOUND

#### **By Steve La Cerra**

Taking the surround-sound concept a step further (actually two steps further) than the 5.1 platform is Sony's SDDS®. Introduced a little more than three years ago, Sony Dynamic Digital Sound operates on a 7.1 system, unique in that it employs two channels at the front of the soundstage. In addition to the morefamiliar left, center, right, left-surround, right-surround, and subwoofer channels, there are also discrete left-center and rightcenter channels. Currently there are more than 4300 SDDS decoders in use internationally. An important aspect of the SDDS format is that it can be decoded to four, six, or eight channels, for playback on a wide variety of audio systems.

Thus far, the thrust of Sony's efforts for SDDS are in the theater market, where screen widths of up to 60 feet are not uncommon. While a screen this size can, of course, be visually stunning, there are sonic problems when movies are experienced on such large screens. Primarily, there will be audio "holes" at audience seats that happen to be positioned between the left, center, and right front speakers. Also, a person listening from the far left may find a leftpanned sound way too loud, while an audience member sitting at the far right might not hear that sound at all. By adding the extra two front channels, SDDS effectively avoids this dilemma by allowing mixing engineers to assign sounds "between the cracks" (i.e., to the left-center and right-center). It is worth noting that proponents of SDDS say that — even on much smaller screens — the extra front channels make a marked difference in the amount of depth, fullness, and natural-ness of the audio.

Regardless of whether SDDS becomes a major player in the audio-only surround field, it offers important creative benefits for film mixers and composers. As mentioned, the left-center and right-center channels can be used to help prevent the audience from experiencing an unbalanced mix. And, of course, having eight channels within which to fit a mix avoids clutter by allowing assignment of different elements into the various channels. As an example, consider the audio for the opening scene of Immortal Beloved, mixed by re-recording mixer Chris Carpenter. This narrated scene is an accounting of Beethoven's funeral, where a choir and two soloists are providing music. The overall choir was panned left and right, but the soloists were placed in the left-center and the right-center channels, giving them a discrete location in the soundstage. Beside making the soloists' parts easily discernible from the choir voices, this arrangement kept the center channel open for the narration. By placing the narrator's voice in the center channel (as well as bleeding a bit of it into the left-center and right-center channels), detail and intelligibility of the voice was maintained without stepping on the musical activity of the choir and soloists.

to your subwoofer (LFE). Although not perfect, this method allows you to do at least some limited surround panning.

Now take the output of bus 1 into track 1 of your DA-88, aux 1 (or center channel) into track 2, bus 4 into track 3, bus 2 into track 4, bus 3 into track 5, and aux 2 into track 6 (see fig. 3). This is the *de facto* standard track configuration (but not the only one — DTS uses LF, RF, LR, RR, C, S). Now take the six outputs of the DA-88 into the insert returns of six subgroups and the outputs of those groups into your amps/speakers. Your busses and auxes control the level to tape, and the groups control the control room level. It's complicated, but it works!

#### OTHER GEAR

Mixdown Machine: The *de facto* standard mixdown machine is the TASCAM DA-88, although any format with six channels will do. In many cases, the addition of a Rane PacRat allows for 20-bit recording (while taking up the additional two channels), and additional outboard A/D and D/A converters would be nice, depending on the budget.

Effects Processors: Since a great deal of the material that you mix may be encoded in Dolby AC-3 (in which 5.1 is standard), the question always comes up about listening through an encoder/decoder. Surprisingly enough, it's not necessary, or even practical to do so (due to the high cost) since you can't actually change anything on the encoder anyway, and AC-3 is already pretty benevolent with the mix. This is not true with Pro Logic (a 4-channel playback format encoded on two channels), which does some pretty serious signal steering and absolutely requires a codec on hand to listen through.

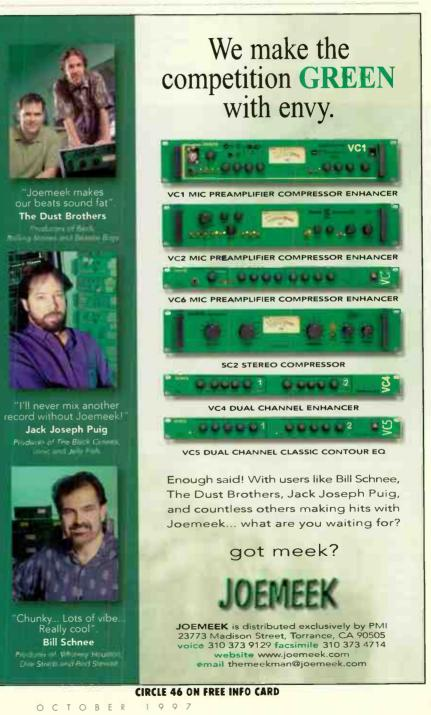
Surround mixing will also require a new generation of multichannel effects processors. Unfortunately, none are available yet, but they may be on the way soon. I've heard the value of such a device. In some of the surround mixes that we did, we used three Lexicons (two PCM90's and an 80) for the five channels (utilizing a custom program for a decorrolated center channel), and the results were far deeper, wider, and much more usable in the surround format than a normal stereo 'verb.

#### ACOUSTICS

No discussion of surround sound setup would be complete without presenting at least a couple of acoustic considerations. Without getting too deeply into a subject that's worth an article all its own, here's a couple of things to think about. In stereo, you can have an asymmetrical room with asymmetrically diffusion (such as Live End Dead End), but in surround, diffusion must be used symmetrical. In other words, once you start to spread speakers around the room, then some traditional stereo acoustic concepts (like LEDE") might be rendered not only ineffective, but counterproductive.

Also, in surround you must keep in mind the old Inverse Square Law. Since your level changes by 6 dB as you double the distance, it doesn't take much of a position change to change your system balance. This is why side speakers sometimes work better than rear ones because the level doesn't change as much as you move backwards.

Surround sound is a brave new world, and many of the concepts that we've lived with for so many years must now be rethought. The only way forward is to get in there and do it, make some mistakes and some discoveries, and be sure to tell the rest of us!





# M&K MPS-150THX Speaker System

M&K's studio monitors are ready for surround sound

BY BOBBY OWSINSKI

tems don't supply them. A further problem is that most of these systems are best suited to the home theater, with skimpy consumer interfacing and drivers not capable of taking the day-to-day punishment dealt out by professionals.

Yet another problem is that, even though the THX standard is supposed to apply to all THX-certified systems, they do MPS-150THX MAIN mirror-image right and left front speakers and a MPS-150THX MAIN AC center channel speaker, each consisting of three 1-inch soft domed tweeters and two 5 1/4-inch drivers. These front speakers measure only 12 1/2" H x 10 1/2" W x 12" D and weigh only 24 lbs. They are available in various colors and are magnetically shielded.



The SS-150THX surround speakers are unique in that they feature a tripole<sup>™</sup> design that combines the best of the dipole and direct radiator and can be configured in eight different ratios (by means of an external jumper) of direct/diffuse sound to suit just about any need or taste. These speakers consist of a single 1-inch soft-dome tweeter and a single 5 1/4-inch driver (identical to the

There are still a lot of unanswered questions regarding surround sound, the most basic among them being about monitoring. After listening to quite a few systems supposedly designed for surround, I've found a variety of problems with most.

Many systems exhibit a lack of frontto-rear cohesion (dead spots and lack of punch) due to the use of dipoles instead of direct radiators as rear speakers. This might work fine for sound-for-picture and classical recording where there's mainly ambience information in the rear, but if you want some strong source info coming out of the surrounds (as in a lot of musiconly surround mixes), then direct radiators are the way to go, and many surround sysall sound different, especially when you turn them up or down from the 85 dB SPL calibration point (more on this later).

Now the good news: After listening to the new Miller & Kreisel MPS-150THX Reference System in Studio A of the wonderful The Enterprise studios (featuring a Neve Capricorn) in Burbank, CA, I've finally found a 5.1 surround system intended for professional use.

Fully THX certified and, according to the manufacturer, virtually flat (for a speaker system...) from 18 Hz to 20 kHz (±2 dB), the M&K MPS-150THX system is definitely the answer for anyone getting into 5.1 (or 7.1) surround sound mixing. The system we auditioned consisted of the drivers used in the front speakers) configured on the front of the cabinet as a direct radiator, and a 3 1/2-inch cone driver on either side of the cabinet for the diffuse output. The tripoles are slightly smaller than the front speakers, measuring 10 1/2" H x 8" W x 6 1/2" D and weighing 11 lbs.

The real key to the system is the MPS-350 SUB powered subwoofer. Featuring a unique dual push-pull 12-inch driver array and a built-in 350-watt RMS power amplifier, this powerhouse reproduces frequencies to below 20 Hz! The push-pull configuration is said to eliminate evenorder harmonic distortion and gives an additional 6 dB of output. Measuring at 23" H x 15 1/4" W x 19 5/8" D, this unit

# Euphonix Hyper-Surround™

# ...the future of sound

We are entering a new era in which every form of encertainment includes multi-channel sound. While the 5.1-channel format has meently energed at a standard for Notion Finule, Digital Television, 070 video, and DTs compact discs, this is not while the sum and formatic obtained. Studios of the future must be able to address all of the multi-channel formation and Indian Sony's new SEDS 7.1 channel and Dolby Stepport, Pe-Logic 4 channel formats.

Euphonic new software. MicView 3.0, now features the most advanced samound mixing tools available. Hyper-Sumpund \* is the best choice for studios who are planning to be a leader is the fulline rather than a follower.

> but ing system that offers the next generation in sound localization control along with the most flexible multi-channel mix bus formatting

#### With Hyper-Surround

• mix in all surround formats - 4, 5.1, 7.1, or custom up to 16 buses

• pan channels in different formats simultaneously

output mixes in 5.1 steep and mono, at the same time
position sounds from every channel with front pan, rear pan, surround, and divergence

• position sounds with Euphonix exclusive focus<sup>™</sup>, improving image placement accuracy

> Euphonix CS3000 with Hyper-Surround only for leaders of the future of sound.

Stop by booth 556 at AES Convention in New York City, or contact any Euphonix worldwide sales office for a demonstration of the CS3000 and Hyper-Surround.

# HUPER SURROUND

Headquarters (Palo Alto, West US) 220-Portage Avenue Palc Alto CA 294306 Tel: (415) 855 0400 Fax (415) 855 0410 Los Angeles (West US & Int'l) 11112 Ventura Blvd Studio City CA 91604 Tel: (818) 766 1666 Fax (818) 766 3401 New York (East US) 2 West 45th 56 Suite 605 New Yorii, NY 10036 Tel: (212) 302 0696 Fax: (212) 302 0797

Nashville (Central US) 1102 17th Ave Suite 202 Nashville TN 37212 Tel: (615) 327 2933 Fax: (615) 327 3306

London (Europe) 6 Berghem Mews, Blythe Rd London W14 OHN Tel: (171) 602 4575 Fax: (171) 603 6775 Tokyo (Japan) 4-2 Ichiban-cho Chiyoda-ku, Tokyo Tel: (O3) 3288 4423 Fax: (O3) 3288 4428



CIRCLE BIRONIERESINFO CARD





THE RECORDING WORKSHOP 455-Q Massieville Rd

WorkShop Chillicothe, Ohio 45601 Ohio State Board of Proprietary School Registration #80-07-0696T

**CIRCLE 220 ON FREE INFO CARD** 





gives the system a low-frequency wallop that can only be described as larger than life. Unlike other subwoofer systems I've used that seem to be out of balance with the main speakers or add a hole to the frequency response in the 100-120 Hz range, the MPS-350 SUB crosses over seamlessly with the satellites in such a way that you never know it's there other than the earthshaking power that it contributes.

The system also includes the HP 80-3-channel and HP 80-2-channel filter boxes, as well as the LF1 6-channel Bass Management summing box in order to incorporate the 80 Hz, 24-dB-per-octave Linkwitz-Riley crossover specified for THX installation. As individual units, these three boxes don't make it in a pro setting, but M&K says that they will soon be combined into a much-needed balanced input, single rack-mounted chassis.

Of special note are the unique M&K speaker stands, which offer a truly elegant solution to the dual problem of holding and aiming a set of nearfield monitors. The stands can be customized to any height from 3 inches to over 6 feet by using either precut lengths available from M&K, or by buying a custom length of 3/4-inch pipe with a standard NPT plumbing thread from your local hardware store. Absolutely brilliant!

Since the control room at The Enterprise is so large (25' W x 30' L x 15' H), the standard 5.1 system was augmented with two additional surround speakers for the sides and an additional powered subwoofer. This upped the price of the auditioned system to \$10,230. A standard system with one powered subwoofer and one set of surrounds would cost about \$7000 - a bit pricey for a music-only project studio, but not perhaps for one involved in commercials and film work. Incidentally, the front speakers in our audition were powered by Yamaha 4002 power amplifiers and the rear speakers by Yamaha 2002's. M&K plans to make these speakers self-powered in the near future.

We listened to a variety of 5.1 mixes that I had done ranging from blues to R&B to dance to new age, as well as some current DVDs (*The Mask, The Bodyguard*) and laserdiscs (*The Rolling Stones to the Max*). The first thing I noticed was how big and powerful the sound was. Despite the enormity of the control room, there was plenty of level (up to ear-splitting) with nary a trace of the speaker distortion or bottoming out. Another very noticeable and very positive trait was that the tripole configuration of the surrounds made the entire room a virtual sweet spot, allowing the listener to go almost anywhere in the


room without encountering a null point. Yet another revelation was that whenever the level was changed up or down, the relative balance between the front and rear speakers stayed much more balanced than any system I've heard to date. In the past if someone had asked to change the level a bit, the front-to-rear balance would go out the window. Such was not the case with the M&Ks. There was only a slight difference in the front-to-back balance that was not nearly as exaggerated as I had previously experienced. According to M&K cofounder and designer Ken Kreisel, one of the reasons for this phenomena is that ported systems actually change their lowend response and directivity at different levels, and this is further compounded in a multichannel setup. The M&K front and rear satellite speakers are sealed enclosures so they don't suffer from this effect. This is an extremely important point because most of the great music mixers I know tend to monitor at different levels with the majority of the listening done mostly on the quiet side. Film mixers, on the other hand, calibrate their system for 85 dB SPL and stay there.

I can honestly say that I've never heard a surround system sound **a**s good. I heard things on the M&K's that I wished I had heard during my original mixing sessions. I believe my end product would have come up a notch or two had I mixed with them. For a professional surround sound system, I think the M&K MPS-150THX is the one the beat.

Many thanks to Thom Brown and the crew of The Enterprise for their gracious help with this audition.

MANUFACTURER: Miller & Kreisel Sound Corp., 10391 Jefferson Blvd., Culver City, CA 90232. Tel. 310-204-2854. Web site: http://www.mksound.com. Faxback system information: 800-414-7744. Circle EQ free lit. #133.

PRICE: MPS-150THX MAIN, \$795 each; MPS-150THX MAIN AC center channel speaker, \$795 each; SS-150THX surround speakers, \$1095 per pair; MPS-350 powered subwoofer, \$1795 each.



#### With the MPX t in the

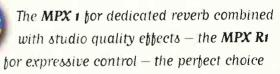
effects loop of your

stage rig and an **MPX R1** on the floor. you're ready to take your favorite studio effects on the road. A single cable provides power and 2-way communication with the **MPX 1**\* – dedicated stomp box style buttons and LED's give you complete access to the entire arsenal of **MPX 1** effects.

Don't have an **MPX** i yet? Use the **R**i as a stand-alone MIDI controller. Either way, you get all the great features you expect from Lexicon:

Requires VI.1 ROM Upgrade.

- Dual relays for remote switching of as many as 4 amp channels
- MIDI program select and control
- Programmable expression pedal with toe switch
  - Dedicated footswitches for TAP tempo and **MPX 1** A/B switching
    - All-metal chassis, pedal and switches



for studio or live applications. Make tracks to see both at your dealer today.



#### Heard In Al! The Right Places

H A Harman International Company CIRCLE 236 ON FREE INFO CARD

#### For Client: Why Ashly EQs?

IDE

AGHLY

A. They're really rugged, and Ashly's unique way of summing filters makes them the smoothest and most natural sounding EQs on the market.

2. Any fader, set at the detent. is actually taken out of the circuit. This means that there is absolutely no noise (and no need for noise reduction).

ALL ASHLY PRODUCTS COME WITH OUR EXCLUSIVE 5-YEAR WORRY-FREE WARRANT

ves From

Field

영리에 다

3. They have barrier strips, XLR AND 1/4" TRS ins and outs.

perfect for ANY installation.

#### The World's Finest Des


MQX Series: 25mm faders, available in dual 15 band, single 31-band or dual 31-band configurations

GQX Series: 45mm Metal Shaft faders, available in dual 15 band, single 31-band or dual 31-band configurations

Audio Tools for the True Professional

ASHLY AUDIO INC., 847 HOLT ROAD, WEBSTER, NY 14580 \* TOLL FREE, 800-828-6308 \* 716-872-0010 \* FAX: 716-872-0739 IN CANADA: GERRAUDIO DIST. INC, 2 THORNCLIFFE PARK DRIVE, UNIT 09, TORONTO, ONTARIO, CANADA M4H 1H2 \* TEL: 416-696-2779 \* FAX: 416-467-5819 INTERNATIONAL AGENTS: E&E EXPORTS INC, 17922 SKY PARK CIRCLE, SUITE P, IRVINE, CA 92714 \* TEL: 714-440-0760 \* FAX: 714-440-0766 WORLD WIDE WEB: http://www.ashly.com

> CIRCLE 06 ON FREE INFO CARD World Radio History



#### Mackie Amp Reviewed Page 126

World Radio History





HOW PUNK ICONS THE MISFITS CREATE, AND FRONT-OF-HOUSE ENGINEER DYLAN MCLAREN CAPTURES, THEIR MONSTROUS LIVE SOUND



Since they hit the punk scene in the late '70s, the Misfits have been purveyors of punk's DIY attitude. From their selfproduced first singles, to the creation of their own record label, Plan 9, to their merchandising, their spooked-out stage personas, the Misfits were a self-made band - all the way down to their instruments. Currently on tour with a new lineup - original members Jerry Only on bass and Doyle on guitar, Dr. Chud on drums. and Michale Graves on vocals - and a brand new album, American Psycho (Geffen), the Misfits are still treating crowds to their over-the-top showmanship. Not much has changed in terms of the Misfit's live shows, except for the fact that their instruments have gotten bigger and they've cranked their amps up even louder.

So does this pose a problem to the modern-day engineer? It may shake, or even break, the average soundperson, but Misfits front-of-house engineer Dylan McLaren has found several interesting ways to combat the band's love of big toys and big volume.



When it comes to the Misfits, bigger is definitely better in their eyes. Take, for example, the drum kit that drummer Dr. Chud sits behind. For both aesthetic and sonic reasons Chud and Only believed that if they had a kit that was twice as big as a normal kit, it would be twice as loud and have twice the visual impact.

"When I designed the drum kit I was really going for assembly speed and overall size," states Only. "I built the floor toms out of two 22-inch bass drums — we've got a double rack on each side. Our bass drum is a 28-inch fitted with a 30-inch out in front of it — it sounds like a cannon. The two racks were garment racks that Doc saw on the street and brought into practice one day. I grabbed a saw and we put together this monster drum rack. I designed a bracing system, similar to a weight-bench holder, to hang the rack toms on so we can assemble the kit in about 15 minutes."

"Everything's really high and big, so it takes longer to get around the thing," explains Chud. "I also put Remo mufflers on most of the toms to give them a big boomy sound, so I literally have to pull the stick back up after a hit — there's no snap. When I go home and play my regular kit there's a huge difference because it's physically smaller and the sticks feel like they're bouncing all over the place!"

To compensate for the overall deadness of the kit, Chud and Only make their own sticks out of dowels they purchase from their loca. Home Depot. "We get about three drum sticks from one dowel for a grand total of about \$.90 a pair, as opposed to \$6 a pair," exclaims Chud.

While the kit does pose some problems in a live situation, front-ofhouse engineer Dylan McLaren has found several ways to tame the beast. In addition to the AKG D112 that

Doyle's heavey sound is captured through a combination of DIs and mic sources.

Lead guitarist

PHOTOS BY STEVEN J. MESSINA



- Two Segment Digital Display shows program chosen and value of parameter being edited.
- within a chosen effect-up to five available per effect.

6 Tap Feature allows you to set the delay interval using a footswitch.

- 8 Value Control Wheel allows you to select an effect, or control the value of a parameter being edited.

Footswitch Controls (not shown) allow you to remotely scroll through effects, set the tap function, or select the bypass.

#### CREATING OUTSTANDING, CUSTOM DIGITAL EFFECTS HAS NEVER BEEN EASIER.

The New FXP Advanced Multi-Editor Digital Effects Processor from Audio Centron gives you ultimate control over your stereo digital effects by allowing you to edit up to five different parameters of an effect, then saving your edited effect into one of fifty "user defined" memory banks. The FXP comes with 50 factory preset effects that you can totally customize, with 20 preset multi-effects giving you the ability to customize up to 15 parameters.

So if you're looking for an effects processor built to YOUR specifications, then look for the New FXP from Audio Centron. For more information about the new FXP Digital Signal Processor from Audio Centron, see your nearest dealer, or write: Audio Centron, 1400 Ferguson Ave., St. Louis, Missouri, 63133.





TFX 1-SP

If you're looking for outstanding stereo digital effects in a compact unit, then check out the new TFX1-SP. It gives you up to 32 different editable effects programs for one amazingly low price. See your Audio Centron Dealer for Details.

A division of St. Louis Music, Inc. • 1400 Ferguson Avenue • St. Louis, MO 63133 ©1997, Audio Centron

World Radio History

Chud built into the 28-inch kick drum, the Shure SM57 that captures the snare, and the club-supplied tom and overhead mics, McLaren and Chud are utilizing ddrum drum triggers and an Alesis D5 head to add some more power to the kit. McLaren states, "Since they built the kit themselves acoustically, it can be quite a nightmare when it's not tweaked out. Right now we are using the triggered sounds from the D5 and blending it with the mic



eliminate it. So I equate it to double tracking in the studio; we're doubling up on channels as opposed

to trying to get more volume out of each channel and picking up everything else on the stage."

In addition to some gating to stop any sonic overspill, the only other processing that McLaren does on the drums is some compression on the kick and the snare. But McLaren doesn't compress the kick and the snare channels direct, instead he has



LOUD AND PROUD: Front-of-house soundman Dylan McLaren has to contend with The Misfits' monster sound.

sound, so we can still capture the overall warmth of the kit. Because the band plays so loud live, sonically, I was picking up so many different things through the drum channels that we had to find a way to chosen to compress the subgroups. "When I compress the subgroups I'm actually compressing the triggered sound and the acoustic sound together. This helps to blend the sounds better and you don't get the difference between the live sound and the triggered sounds because they're actually coming out as one sound."

#### ONLY BASS

Bassist Jerry Only's trademark overdriven bass sound is derived from a combination of a miked source and a custom-built DI. "Right now I'm using four modified SVT 8x10 cabinets powered by four separate Acoustic 370 heads — two heads are generating the highs and two heads are generating the mids," explains Only. "For my sub system I'm using a separate SVT head through a 15inch sub. I've found that you really don't want to try and have a cabinet handle the high, mid-rangey stuff as well as the low, boomy stuff because a speaker's a speaker, and it's going to throw a wave for you no matter what. So if you have one speaker throwing a high and a low wave simultaneously, you're going to get a lot of mud. So I figured if I had a separate rig for each separate frequency, it would sound a hell of a lot better."

To capture all the sonic nuances of Only's rig, McLaren is running a compressed DI straight from the SVT sub head and miking the dirtiest 8x10 with either a D112 or a Sennheiser 421. "The low-end isn't so important through the cabinets because we're getting that with the DI," offers McLaren. "We're actually looking for the crunch, fizz, and the big compression that a bass drum mic can offer because they're well *continued on page 150* 

#### **MAKING AN AXE TO GRIND**

#### By Jerry Only

When the band first started out in the '70s, I would go out and buy Rickenbacker basses, pay anywhere from \$250 to \$400 for them, bring them home, and hack them up with a sabre saw, sand them out, and do a lot of custom work on them. Technically, I was taking a \$400 instrument and hacking the shit out of it. So I thought about it for a while after the original band broke up and I came to the conclusion that I was going to go through a lot of guitars that way. I figured that if I could build my own guitar from scratch out of the same \$400, it'd be a better alternative

Doyle and I started building guitars in '84 or '85, and we went through a lot of different design flaws. We originally tried to make the necks out of solid wood, but after we'd sand and shape the necks the wood would eventually warp. After about four or five years of experimenting with different woods — mahogany, maple, ebony — we finally came to the conclusion that wood is really not the way to go and we started making graphite necks. Right now, we've got necks that are supposedly indestructible. I haven't been able to mass produce enough of them to really give it a shot and see what they can really take, but they seem really solid and they're impervious to weather and all different kinds of elements.

With the graphite being so superior to wood, we're actually bolting the body shapes, or the wings, of our guitars right to the sides of the neck. This way if anything happens to them we can just pull off the busted wing and bolt another one on. We just made some molds and we're going to try to mold the guitar bodies as well, rather than sit there and cut, sand, and paint them. The hardest part of the whole process is getting a really good finish — you have to sand the wood really good, then you have to prime it, then you have to sand it again. I spent about three weeks sanding and painting just one set of wings. So we're trying to make them out of a rubber type of epoxy. It has a little bit of give to it. I can't really report to you on that yet because I haven't got a set back yet. If I can pour the bodies, my main goal is to mass-produce them for sale.

World Radio History



MOST THE RELIABLE, MOST TRUSTED, MOST POPULAR MULTITRACK RECORDING FORMAT IN THE WORLD. PERIOD.

adat



Alexis and ADAT are regited a track and a start start and a recorder, see your Abdiorday Asias Dealer or cut 600×5-ADD313. Alexis and ADAT are regited a track and a start sis Compositor Alexis Corporation 3630 Holdrege Avenue Cos Angeles CA 90016 800-5-ALESIS alecorp@alexis1.usa.com www.alexis.com

World Radio History



## **A TRUE PROJECT STUDIO ON WHEELS**

AUDIO ALCHEMISTS CARVE A NICHE FOR THEMSELVES IN AFFORDABLE LOCATION RECORDING



A project studio on wheels? That's one way to describe the Audio Alchemists mobile recording truck. The operation is run by veteran live-sound engineers Frank Papitto and Steve Lettie out of Ho-Ho-Kus, New Jersey, just over the river from Manhattan, where the Audio Alchemists truck is often seen parked outside the city's top clubs.

"Our basic angle is that we're really the first affordable remote truck," says Steve Lettie. "We don't seek to compete with the big remote trucks like Effanel that are typically getting \$6000 a day doing things like the Grammys and Music Video Awards. There are also one or two trucks in our area that are at \$2500 to \$3000 a day. But we tend to come in under that, at about \$1740 a day. That's the market niche we're going for."

There's a lot of action in that niche, judging from Audio Alchemists' resume. The truck made its debut in August of '96, recording Kiss live on the Brooklyn Bridge for the MTV Video Music Awards. One of Audio Alchemists' specialties is recording club concerts for syndicated radio broadcast. They've recently captured alternative rockers like Beck, Dishwalla, Sponge, Tonic, and the Refreshments live at various Manhattan venues for Media America/Microsoft Network's On Air and All Access Series.



48 channels of ART Dual MP preamps and TASCAM DA-88's.

(Parent company Paradigm Entertainment also owns the granddaddy of all radio concert series, *The King Biscuit Flower Hour.*) And for the California based Album Network, Audio Alchemists recently recorded Big Head Todd & the Monsters and Matchbox 20 at Manhattan's Le Bar Bat.

All this work has been done out of a 24-ft. Grumman "bread truck" purchased from Effanel Audio. The recording chain is based around six TASCAM DA-88's providing 48 channels of digital recording. Signals are routed into the DA-88's via 48 channels of ART Dual MP tube mic preamps. "Everybody really likes the combination," says Lettie, "the vintage warmth of tubes with the cleanness of digital. It really sounds great."

The console on the truck is a 32•4 Mackie board with a 24-channel sidecar. Three racks hold a selection of outboard gear that includes Drawmer compressors and gates, a Summit Audio Stereo Program EQ, Lexicon LXP-5 and LPX-1's, Eventide H3000E, and DigiTech DSP 128+. The aforementioned DA-88's and ART mic pres fit into four road cases, which can be taken off the truck, if necessary. "Like when we go into Tramps in New York City," Lettie elaborates. "They have problems where we can't park in the street outside the club without a lot of hassles. So we bring our racks of preamps and decks, our Mackie 32•4 board, headphones, and a portable DAT into the venue. We go into the mic pres and straight to tape. Then we take the tape returns out of the board and do a live 2track mix as well."

But wherever possible, Lettie and Papitto prefer to work inside their truck, where they can mix on their Klipsch nearfields (driven by Hafler amps) in a monitoring environment that's far quieter and acoustically advantageous than a noisy rock 'n' roll club. Being inside the truck also gives them ready access to their compressors and other outboard gear. So they go to great lengths to secure good parking - much as anyone who brings a vehicle into Manhattan does, only more so. Lettie says it is standard procedure to scope out the parking situation at the venue days in advance and then to arrive early on the day of the show in order to bag that coveted parking spot.

You may not believe in the word **NEW...**anymore

You may not believe there are **no compromises...**anymore

And you may not believe you can get more than you pay for...

## One digital mixing console will be considered the #1 buy in America and you will believe



The TM-D8000 conquers the most brutal place on the planet...

### YOUR WALLET

**CIRCLE 99 ON FREE INFO CARD** 



©1997 TEAC Corporation

TEAC and TASCAM are registered trademarks of TEAC Corporation TEAL America, tac., 7733 Telegraph Road, Montebellib, CA. 90640 (213) 726-0303 + TEAL CAMADA ITD., 340 Brunel Road, Mississaugo, Ontaria L4Z. 2(2: CAMADA (905) 890.8008 + TEAL MEXICO, S.A. de C.Y., Privada de Corina #18, Colonia del Carmen Coyoaran, MEXICO D.F. 04100 011 (525) 658-1943

Once the engine is cut and the parking brake engaged, the next order of business, says Lettie, is power. Powering a mobile project studio like Audio Alchemists is a trickier proposition than



powering a home project studio. When you pull up to a club, you never know what you're going to find for a power source.

"Most venues have a separate power box for lighting and stuff," says Lettie. "Some of the clubs, like the 9:30 Club in Washington D.C., have separate power boxes for sound, for lights, and for a remote truck. The industry standard connector for power boxes like these is the camlok. In the back of our truck, we have a breaker box that lets us tie into a number of different situations. Our truck is based on what's called a mini-camlok connector, which is like a smaller version

### What are you waiting for ? **Crystal clear audio** 4 audio inputs (not just 2) Compatibility with the best software Plug and Play that really works Integrated MIDI Now you can have it ! WAVE/4 incredible value at 4 channel \$399 **PC** Digital Audio Card US & Canada / 1-800-660-5710 Worldwide / 1-503-827-7371 Web 🗱 www.gadgetlabs.com E-mail 🔝 info@gadgetlabs.com Gadget Labs LLC Gadget La 333 SW 5th Ave., Suite 202

Gadget Labs and Wave/4 are trademarks of Gadget Labs LLC. Other names mentioned are trademarks or registered trademarks of their respective companies. Prices, specifications and availability subject to change without notice.

Portland OR 97204

OBER

d Radio History

0 0 7

of a camlok. So we had some adapters made to go from mini to regular. And if, at the venue, they just point to a box and say, 'There's a 60-amp breaker for you; go nuts,' we have adapters with camlok connectors on one end and bare wire on the other. We pull the panel off the box, insert the bare wires, and tie in that way.

"If necessary, as a worst case scenario, our truck will run on two ordinary wall sockets. We did it that way for our first few shows at [venerable Manhattan nightspot| Irving Plaza, where they had big light shows and didn't have spare power distribution. We literally ended up running two extension cords out the window and to the truck."

Along with power, Audio Alchemists need to run just a single audio snake from their truck to the venue. They used to have to run a separate video line for the closed-circuit TV camera they position near the stage for visual contact between the venue and the truck, but they've since added that video line to their audio snake. Minimal clutter counts big in a club setting, according to Lettie, who cites the Big Head Todd/Matchbox 20 session at Le Bar Bat as a prime example: "The bands were playing at a highprofile radio industry party in a highprofile venue. All the production had to be low-key and behind the scenes." Even with their minimal setup, Lettie and Papitto were asked by the apprehensive club manager to move their lines three different times, only to have them end up where they'd positioned them in the first place.

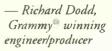
The duo are just as flexible in their approach to splitting off the audio signals from the stage so they can be routed to the Audio Alchemists recording rig. "On the bigger shows we do, like this Le Bar Bat show, they usually bring in a big sound company. And the sound company brings their own splitter, because they're running a full front-ofhouse board plus a full monitor board. And most of the time, when they spend the money to build a splitter, they Il build in a third split for a recording truck or second monitor output. So a lot of times we'll take that split, as long as it's clean. If there's a problem with the sound company's splitter, or the house splitter, we'll use our own.

In routing the signals to their ART tube mic pres, the duo fine-tune levels to make optimal use of the tubes. "There's an input and output [level control| on each mic pre," Lettie explains. "What's going in determines

continued on page 168

**CIRCLE 37 ON FREE INFO CARD** 

"The Furman IT-1220 is the easiest way to improve the professional level of your whole studio."



# POWER

"The Furman IT-1220 Balanced Power Isolation Transformer gives every piece of modern recording equipment the capability of operating at its personal best. I have experienced at least a 6 dB improvement in the noise floor of my already quiet studio.

I now have three IT-1220's at Vital Recording so that every piece of equipment can benefit from running on balanced power."



Three IT-1220's paired with three AR-1220 Voltage Regulators visible under the floor at Vital Recording.

hat describes the experience of the well-known producer Richard Dodd, at his Nashville studio. Dodd has engineered for the Traveling Wilburys, Bob Dylan, Tom Petty, George Harrison, Joan Baez, and many others.

The use of balanced AC power can make an enormous difference in your own system's noise, too. One IT-1220 can supply your facility with 20 amps of 120/60V single-phase balanced AC power, using the common-mode cancellation effect to drastically reduce hum and buzz caused both by ground currents from power supply filtering and by radiation from AC supply cables. In turn, this can reduce the need to adopt cumbersome and expensive star-ground systems or use massive bus bars or heavy ground rods. There is no need to "lift grounds" or compromise the integrity of safety ground wires to achieve hum reduction. Furthermore, balanced power is safe and legal. It is now recognized for technical power applications in the US National Electrical Code (Article 530). And the IT-1220 itself is UL listed.

The IT-1220's heart is a specially wound and shielded toroidal isolation transformer with a center-tapped secondary, allowing the AC power to be

balanced at its source. The currentcarrying wires are no longer "hot" (120V) and "neutral" (0V), but two 60V lines of opposite polarity (referenced to the safety ground connected to the center tap), whose difference is 120V.

The IT-1220 provides 14 balanced outlets (two front and 12 rear) and includes an accurate, self-checking "smart" AC voltmeter, an Extreme Voltage Shutdown circuit, and a "Soft Start" circuit to prevent large inrush surge currents.

Contact Furman, the pro audio and video industry leader in AC power products, to find out more about how your installation can enjoy the same reduced noise levels that Richard Dodd experienced.



Furman Sound, Inc. 1997 South McDowell Blvd. Petaluma, California 94954 Phone: (707) 763-1010 Fax: (707) 763-1310 Web: http://www.furmansound.com




## CLUB PROFILE: INTER-MEDIA ARTS CENTER

A TRUE ARTISTS' SHOWCASE, IMAC DELIVERS HIGH-QUALITY SOUND FOR PERFORMERS WHO APPRECIATE IT By Steve La Cerra

Located in Huntington, NY, the Inter-Media Arts Center (IMAC) theater may well be one of the tri-state area's best-kept musical secrets. After all, where else could you go to see performances by well-established artists such as Chick Corea, Steve Morse, Bruce Cockburn, Spyrogyra, and Keiko Matsui in such an intimate, comfortable setting? Not "just" a theater, IMAC is also home to a fullblown television production studio (with audio and video ties from the stage) and even supports local artists such as Jeff Pullen and Frank Latorre with gallerystyle displays.

IMAC executive director Michael Rothbard explains the interesting lineage of the venue: "This room was originally a 1700-seat vaudeville theater until the 1930s when talkies were developed. At that time it became a movie theater and remained so until it went into foreclosure in the mid-1970s. In the late 1970s, the building was purchased by someone that wanted to turn it into retail space. He had the orchestra gutted and filled in with concrete, but the retail idea never hap-



pened. Then the Orlando Dance Company moved in, built a floating, flexible steel base above the concrete, and laid in a dance floor built upon neoprene and wood lattice — actually one of the best dance floors in the country. They never actually held any performances here, and, eventually, the theater went out of business."

In the winter of 1983, IMAC moved in, and within three months, turned the theater into a functioning performing arts center. With the stage now located on top of what used to be the orchestra, the first row of the balcony became the first row from the stage (which explains why one must enter the theater from the second floor).

House mix position is situated in the center of the room, six rows up, giving the engineer an excellent vantage point to mix from. IMAC's house engineers include Dennis Cashton, Peter Romandetti, and Rick Krahn, all of whom — Rothbard notes — "are terrific engineers and can either mix a show or act as an assistant to an artist's engineer. There's tremendous pressure for us to meet artists' requirements and provide 'state-of-the-art' sound. Given a reasonable stage volume, we can accomplish that."

Operating as a not-for-profit organization placed IMAC in a financially touchy position when it came to selecting gear for the house PA. Rothbard explains that several audio companies have gone beyond the call of duty to help out. "We've always had a good relationship with beyerdynamic, and they even helped us in finding a console. Through a series of phone calls from beyer US to beyer Germany, to Soundtracs in the UK, we were able to get our console: a 40-input Soundtracs Megas

## It's A Jungle Out There.

You Need Nothing Less Than A Digital Reverb/Multi-Effect Processor Loaded With Tomorrow's Sounds For Electronica/Techno, DJ Remixes And A Whole Lot More • Up To 363 Presets At Your Fingertips • Fully Professional Specs (44.1 kHz Sampling And 18 Bit A/D, D/A Conversion) • Easy Control And Programming • A "Take-It-Home-This-Minute" Suggested List Price Of \$189 • The Zoom 1201 — Don't Leave Your Studio Without It.



### STUDIO 1201 REVERB/MULTI-EFFECT PROCESSOR

All the cool ZOCM vibes are distributed in the United States by Samson Technologies Corp.

P.O. Box 9031, Syosset, NY 11791-9031. Phone: (516) 364-2244 • Fax (516) 364-3888. Visit Zoom at www.samsontech.com. ©1997 Samson

CIRCLE 87 ON FREE INFO, CARD

Stage." In addition to the Megas Stage (which has eight audio groups and six mute groups), front-of-house gear includes an Alesis Quadraverb, Lexicon LXP-1, LXP-5, and MRC, three Symetrix 522 compressor/expanders, two Behringer Quad Gates and a Composer, Nakamichi cassette deck, and Klark-Teknik 31-band, 1/3-octave graphic equalizers. IMAC also receives equipment support from JBL, Azden, Pearl Drums, D'Addario Strings, and Baldwin Pianos.

House mains are JBL SR4732's (two 15's, a midrange horn, and a biradial tweeter) and SR4718's (one 18-inch subwoofer) arrayed two per side. These cabinets are sitting on the stage floor, approximately five feet from the front edge of the stage. The SR4732's are stacked atop the SR4718's and tilted backwards slightly to provide coverage for the upper rows. According to Cashton, the stereo system is "triamped using JBL 6290's for the lows and lowmids and Carver PM 1.5's for the high end. We're using JBL 5235's for the active part of the crossover, and then the SR4732's have a passive crossover in the cabinet for the highs." A snake with a



built-in, four-way split provides 32 channels from the stage to the house and monitor-land desks, as well as an

auxiliary direct out and a transformerisolated split. Arlo Guthrie recently used this split to record his IMAC performance onto ADAT.

Monitors are mixed from a Soundcraft Delta 24x10, but Cashton maintains that they "don't always run monitors from the monitor console, especially if it's a one-engineer show. Since the Soundtracs house console has six aux sends, we can run up to four monitor mixes from house and still have two sends for effects." In such cases, the monitor EQ rack — containing Rane and XTA 1/3-octave graphics can be brought out to FOH for singleengineer control of both systems.

IMAC is currently equipped to run anywhere from one to eight monitor mixes, with a speaker/power amp upgrade forthcoming. By the time you read this, the monitor rig will have been modified to a biamped system with JBL MPA750's for the low frequencies, 6290's for the high frequencies, and ASC 24's for active crossover. Cabinets will be JBL Array Series, with eight 4891's and two 4890's (both utilizing a 14-inch woofer and a 1.5-inch-exit compression horn).

Engineer Peter Romandetti offers some advice for mixing in the IMAC theater: "You do hear a lot of direct sound from the stage, but with a reasonable stage volume, it's a great position to mix from. Bass can be a bit hot behind the console, so you do have to walk the room to check it out. There's not much of a change in tone when the room fills up, due to the fact that the floor is carpeted and the seats are covered with velvet. It's important to keep the band downstage for two reasons, one being lighting coverage. If an artist comes too far forward, they'll be in the dark. The other reason is that occasionally the band might hear a bit of a slap echo coming off of the side walls."

Perhaps Mike Rothbard best summarizes the IMAC philosophy: "Artists and their managers have commented to us that they like the quality of sound here. Recently when Spyrogyra came in, most of the band was using personal monitors, which kept the stage level down. As a result, the house mix was excellent. When we can deliver a show like that, it's very exciting and leaves people uplifted. That's our job."



When buying a dubbing machine for your personal or project studio, TASCAM gives you high speed relief from duplicating chores. The 202xxII Dual Auto Reverse Cassette Deck is twin two-head decks in single 3U rack-mount design that can work together or separately with the touch of a button. It's perfect for making high speed dubs or creating composite tapes from multiple sources. Record on one deck while playing-back on the other, or program for continuous looping playback. The 202xxII is the perfect blend of multi-function capability, quality sound and user friendliness. And at S529\* it's ideal for budget-minded musicions and studios. Best of all, it's from TASCAM, so you know it's built to last.

For complete information and specs on the 202mkII, call TASCAM'S toll-free FaxBack line and request product #1520. We'll fax you within minutes.



K

The dual deck with some suite surprises. TASCAM has engineered a mochine that gives duplicity a great name. The 302 Double Auto Reverse Bi-Directional Cassette Deck is really two fully independent 2-head decks in a single enclosure, adding twice the functionality to your creative suite or commercial application without duplicating your investment. Each deck can function independently or be linked together for normal or high speed dubbing, serial or parallel recording and playback. Copture long performances ar get hours of honds-off continuous looping play — the creative uses are up to you. And with 3U rack-mountable design, the 302 won't be dueling the rest of your gear for workspace. A price of just S699\* makes it doubly attractive — and because it's TASCAM and built to last, doubly reliable.

For complete information and specs on the 302, call TASCAM'S toll-free FaxBock line and request product #1540.

We'll fax you within minutes.





#### The 7-Bus Spirit LX7 - a one-man carry with professional FOH audio quality and features:

### FOH Pedigree

Designed by Soundcraft co-founder Graham Blyth - a man with over 6 million mic preamps to his credit - LXT benefits from 25 years of live sound expertise behind it. 1X7 is exclusively built using 21st century Surface Mount Technology in Soundcraft's UK factory alongside some of the world's largest touring and theater FOH consoles. It also shares much of the electronic design principles of Spirit 8, our flagship console.

#### **Bus Outputs** 7

In addition to the two Mix Buses, we've included 4 Groups for channel sub-grouping, and an extra Mono Bus for center speaker clusters, side/rear fills or subwoofer feed. With up to 29 outputs (including direct outs and auxiliaries) LX7 will handle just about anything you throw at it.

### 32 Near-Silent Inputs

24 Mic Inputs will satisfy even the most input-hungry application. With Ultramic™ patented high-headroom (22dBu) preamps giving a near-silent 60dB of gain range, you can plug in virtually any source without worry of clipping. We've also added two stereo inputs and two stereo returns

### Genuine 4-Band British EQ

#### with 2 Swept Mids

Forget the Brit sound imitators - LX7 brings you the same big console Q as our best-selling Spirit 8's, carefully formulated to combat poor venue acoustics and feedback. Where most consoles give you just one swept mid control. LX7 spoils you with two. You can A/B test treated sounds too. using the EQ In/Out switches. Why accept anything less

### Steep I8dB/Octave High

### Pass Filters

Designed to be effectively a brick wall filter for ow frequency stage rumble.

### 6 Multipurpose Auxillaries

Pre/Post switching in pairs on every channel provides 6 Post- or 4 Pre-Fader sends so LX7 is equally comfortable with monitor mix and effects-heavy configurations

### Multipurpose Direct Outs

for Live or Studio Use

Only LXT offers 16 individually pre/post switchable Direct Outs so you can record live to multitrack, create individual channel effect sends or record to multitrack in the studio Full rear come, with matal jacks

and built-in power supply

00000000000



1

LIVE SOUND Performing Bands, Rehearsal Studios. Installations, Clubs, & Theaters, Places of Worship

MULTIPURPOSE Live & Studio Recording Remote Truck Audio for Video



COUNTS ...

### Professional

### 100mm Faders

Standard low-resolution 60mm faders can't cut it when finelytuned fades are needed, LX7 is armed with professional 100mm dust-protected faders, giving you 66% more finesse

### Other Features

- · Six 12-segment LED meters on
- the Groups and Mix Outs · Full engineer talkback/monitoring capability
- · 2-Track Return routable to Mix
- · Inserts on every channel including groups and mix
- · Control Room Outs with Level Control

Spirit by Soundcraft™, Inc. 11820 Kemper Road Auburn, California 95603 Tel: (916) 888-0488 Fax: (916) 888-0480

http://www.spiritbysoundcraft.com

By Soundcraft

CIRCLE 238 ON FREE INFO CARD

H A Harman International Company





complies with the EMC Directive 89/336/EEC



## MACKIE M•1400 Power Amplifier

### BY WADE MCGREGDR

The Mackie M•1400 power amplifier follows closely on the heels of its first FR Series sound-reinforcement power amp, the M•1200, released last year. The difference in the capabilities between the two models is subtle and might most easily be described as an update to the original design to allow the unit to better drive low imdriving multiple drivers in parallel (loads down to two ohms in stereo or 2-channel mono modes) and larger voltage swings (bridged-mono mode) for high-excursion drivers. Primary to this is the larger cooling fan that should protect the amp even in very high ambient temperatures.

The rear-input panel has a number of controls that permit users to configure the amp for their applicafew users, many crossovers and loudspeaker processors already include this type of filter. Therefore, the unwary user risks the potential destruction of his or her highfrequency drivers in an attempt to get even more sparkle to the back of the room. This can occur if the user cascades this filter with other similar types of filters elsewhere in the signal chain. The same result can



pedance loads. The features and format of the FR Series amplifiers are clearly focused on sound-reinforcement applications, where output power, connectors, and agile load handling are important.

The M•1400 is good sounding, well-constructed, and cleanly finished. The relatively conventional design offers an amplifier that can power many common soundreinforcement systems (630 W/ch. into a 2-ohm load — a mere 63 cents per watt) while occupying only two rack spaces. The amp design features Mackie's "Fast Recovery" circuit that offers some benefits to users who drive their amplifiers routinely into clipping. The large toroidal power transformer is mounted on the right side near the front panel to keep the weight near the front rack rail. The front handles and rear support bracket make the unit easy to manage before it is installed in the rack and secure for travel thereafter.

The M•1400 offers a fraction of a dB more output power (see specs sidebar) than the M•1200. The M•1400 includes features specific to tion. In addition to the usual stereo, mono, and bridged-mono modes, there are three filters and a protection limiter. A very useful high-pass filter (see fig. 1) provides variable filtering of low frequencies from 10 Hz (off) to 175 Hz. This is a great way to

prevent over-excursion and other nasty low-frequency artifacts in loudspeakers and can be trimmed to suit your devices. A switchable highfrequency boost (see fig. 2), referred to as "Air" EQ by Mackie, compensates for the natural roll-off of constant-directivity (CD) horns.

l have both technical and philosophical objections to the implementation of the "Air" EQ feature. Although this may be useful to a occur with excessive use of high-frequency boost at the mixing console or system equalizer, although those signals would be caught by a system protection limiter or an active crossover's limiter.

Mackie provides this feature for



MANUFACTURER: Mackie Designs, Inc., 16220 Wood-Red. Rd., Woodinville, WA 98072. Tel. 800-898-3211. Web: http://www.mackie.com

**APPLICATIONS:** Sound-reinforcement power amplifier for touring and installed sound systems.


SUMMARY: A feature-packed amplifier that can drive subs or full-range systems right out of the box.

**STRENGTHS:** Switchable configurations for driver protection and a simple subwoofer crossover; chatty manual packed with sound-reinforcement hints; lots of flashing LEDs.

WEAKNESSES: Protection modes are too audible in some circumstances; noisy cooling fan; chatty manual includes some arguable technical information.

PRICE: \$799.

EQ FREE LIT. #: 134



## Audix microphones allow me to express myself perfectly"

-Will Kennedy, The Yellowjackets



When it comes to defining the groove, drummer Will Kennedy is in a class by himself. As an eleven year veteran of the Grammy® award winning quartet, the Yellowjackets, Will has set a new standard for incorporating African, Brazilian, World Beat, Funk and Swing elements into the rhythmic foundation of one of today's hottest Contemporary Jazz ensembles. His unique style can also be heard on a variety of recordings by artists such as Lee Ritenour, Herbie Hancock, Michael

Franks, Bobby McFerrin, Tom Scott, Andy Narrell, Diane Schuur and Lyle Mays. At the heart of Will's success is his flawless technique combined with an irrepressible

UDI

energy that pushes other players along to explore uncharted musical territory. His drums provide the means to express the emotion appropriate to each composition. Will Kennedy has chosen to use Audix microphones exclusively on stage and in the recording studio since they provide the perfect complement to his musical imagination.



For more information call 1 800 966 8261 714 588 8072 phone, 714 588 8172 fax, http://www.audixusa.com

Audix Corporation 1997. All rights reserved. Audix, the Audix logo. D-Senes. D1, D2, D3,D4 and SCX-1 are trademarks of Audix Corporation. All other trademarks are the property of their respective own
 CIRCLE-100 ON INSEE INFO CARD

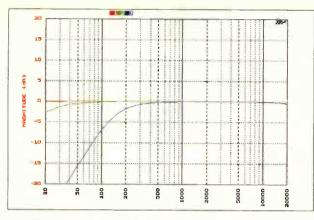


FIGURE 1: The Mackie M•1400 features variable frequency high-pass filters, shown here set to Off (10 Hz) in red, 35 Hz in green and 170 Hz in blue.

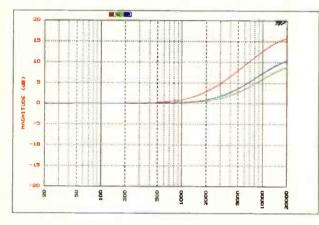


FIGURE 2: The Constant Directivity Horn EQ on the M•1400 is also variable. Shown here at the lowest setting of 2 kHz (red), the middle of range at 4.5 kHz (blue) and the highest setting of 5.6 kHz (green).

those who do not have a crossover that readily offers this feature, but beware: the air absorption in the venue will remove very high-frequencies at the mix position (80 feet away from the loudspeakers) that may be curling fans' wigs in the front rows. A protection limiter is also provided to reduce the effects of overdriving the amp; however, it did not prevent the audio from being noticeably degraded when the amp was overdriven.

Another unusual feature of the M•1400 is the subwoofer mode, which switches the amp into parallel mono mode (summing the two input channels) and adds a 3rd-order Bessel filter that can be set for 63 or 125 Hz (see fig. 3). There is no indication on the amp that the two input channels are summed, although it is clearly described in the manual. This does, however, allow the user to simply plug a stereo feed into the amp and drive the (typically more efficient — mono) subwoofers at the maximum voltage capability of the amp. Many people prefer to let the fullrange loudspeakers run without highpass filtering and simply add in the subwoofer to get the additional thump required. In these applications, the M•1400 has made the task much easier. For those

who want to optimize their system capabilities, the full-range loudspeakers can use a second M•1400 with the highpass filters set to achieve the desired rolloff. Although Mackie suggests the use of an oscillator and voltmeter, 1 prefer to match the acoustic response with a measurement system |such as the Crown TEF or IBL-Smaart (reviewed in EO's 12/96 issue)| or by listening to stepped lowfrequency tones

(from the Prosonus Studio Reference disc, available from Syn-Aud-Con at 800-796-2831) to create a smooth transition between the subwoofer and full-range system. Ensure that you are listening/measuring in the direct sound field of the system and not in the reverberant field (where the reverberation is louder than the direct sound) and listen in as many different seating locations as possible before finalizing the settings. After all, it is the acoustical performance of the loudspeakers that is important and not simply the output voltage from the power amp.

The M•1400's front panel is decked out in lots of colored LEDs, including, a four-segment level indicator, signal-presence indicators, overload indicators, protection-mode indicators, shorted-output indicators, temperature indicators, and a bright green power indicator. All of these, except for the temp LEDs, are duplicated for each channel. The temp LEDs are quirkily marked Cold and Hot, with Cold being "normal" and Hot indicating trouble. In testing the amp for protection behavior. I found that a short-circuit on the output illuminated the protection indicator with only brief flashes of the short indicator. This would have been somewhat misleading to troubleshoot for a bad cable or voice coil. However, the extremely distorted output would be my first clue. The overload indicator did not provide much warning before you and your audience noticed that you had crossed the line into high-infidelity. Even with the limiter engaged. percussive instruments (such as a piano) were audibly torn up by the clipping artifacts of the amp.

The input connectors on the unit are actively balanced XLR and 1/4inch phone jack connectors. An additional XLR connector is provided as a pass-through to allow amps to be run in parallel without Y-cables. The output connectors are both Neutrik Speakon and dual-binding posts. Loudspeakers driven from the amp in bridged-mono mode must be connected to the binding posts (the usual trick of using both hot connectors) and not to the Speakons.

### MANUFACTURER'S SPECIFICATIONS Maximum Power at 1% Total

### Harmonic Distortion:

Bridged-mono mode 960 W at 8 ohms 1400 W at 4 ohms Stereo-mode with both channels driven 700 W/ch. at 2 ohms 480 W/ch. at 4 ohms

### Continuous Average Output Power:

Bridged-mono mode 850 W < 0.025% THD at 8 ohms 1260 W < 0.050% THD at 4 ohms Stereo-mode with both channels driven 30 W/ch. < 0.050% THD at 2 ohms 425 W/ch. < 0.025% THD at 4 ohms

Power Bandwidth: 20 Hz-70 kHz (+0, -3 dB) Noise: 107 dB below rated output

at 4 ohms

Damping Factor: >350 up to 400 Hz

**Size:** 3.5" (H) X 19" (W) X 16.25" (D) or 89 mm (H) X 483 mm (W) X 413 mm (D) **Weight:** 36 lb. (16.3 kg.)

EQ

In typical Mackie fashion, the owner's manual is detailed and helpful, offering a wealth of tips on using the amp, as well as general information on sound-reinforcement system configuration. There are, though, a number of technical points - from the attachment of cable shields to the optimization of gain structure where I disagree with advice offered in the manual. For example, the input level of an amplifier should be adjusted to allow the best use of the dynamic range of the preceding equipment. This usually requires that the amp reach full power at 6 dB to 10 dB below the clipping level of the previous device (often +14 to +20 dBv). The manual suggests that the amp should reach full power at +4 dBv to prevent loss of headroom. What good, though, is that headroom if the power amplifier is clipping all signals above nominal operating level and thereby degrading the system dynamic range by 6 dB (if you are using really inexpensive processing gear) or 20 dB (if you're using the best processing gear)? A compromise between system dynamic range and the dynamic headroom of the

EQ



amp should be made to suit the

equipment and application. Users should be especially sensitive to the nature of their mixer's metering, because true peak meters will allow you to manage the system headroom much more effectively, and are rarely just peaking at 0 dB (+4 dBv).

The noise of the internal cooling fan will preclude the use of the M•1400 in most

recording studio applications and may be a noise consideration in some live sound applications if your racks are within ear-shot of the audience. (Mackie notes that the fan is different in later production models and is designed for worst-case cooling requirements.) The range of input filtering available offer significant cost-savings for those with simple applications and

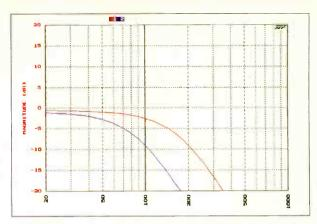


FIGURE 3: The subwoofer mode provides a 3rd-order Bessel low-pass filter for the addition of subwoofers to simple loudspeaker systems without the need for an additional crossover. The two subwoofer crossover settings are 63 Hz (blue) and 125 Hz (red).

> a limited budget. Mackie has aimed this amp towards the cost-conscious sector of the sound-reinforcement industry and provided a unit with the output capability and features that suit the small-scale rental company, house of worship, or weekend warrior.

Wade McGregor is a sound system design consultant based in Vancouver, BC.





## SABINE FBX-2020 FEEDBACK EXTERMINATOR

### BY WADE MCGREGOR

Feedback may be the sound most closely associated with the soundreinforcement industry. For example, if a film or television program wishes to indicate that a character is using a PA system, there will always be a howl of feedback before the first tem equalization. A sound system designer/user must consider each of these areas in turn, and in that order.

Once you've selected the most appropriate microphones and loudspeakers available to you and placed them in the best possible location (for instance, loudspeakers closer to the audience than to the microphones), equalization should not be lumped into the system equalization. The feedback equalization should be focused, wherever possible, on just the microphones that are in danger of feeding back (such as the lead vocals) and not on the entire sound system. The feedback equalization should not be done with a 1/3-



word. This painful image of sound-reinforcement systems has been hard to overcome. There are three primary areas to check when you want to ensure that a system will not cause feedback: [1] selection of transducers (microphones and loudspeakers); [2] implementation of transducers (where the microphones and loudspeakers are placed in relation to each other and between like devices); and [3] the sysit's time to consider the equalization. First, try to get the sound system response as linear as possible, because bumps in the frequency response of the microphones and loudspeakers are the areas most prone to feedback. This is accomplished with the system equalizer, commonly a 1/3-octave 30band unit, but it may also be done more precisely with a parametric EQ and a high-resolution time-domain



MANUFACTURER: Sabine, 13301 Highway 441, Alachua, FL 32615-8544. Tel: 904-418-2000. Web: www.sabineinc. com.

### **APPLICATIONS:** Sound reinforcement

**SUMMARY:** Finds the frequency of the feedback ring in very short order and tunes the narrow-band notch filter to reduce the feedback without any tweaking by the system operator.

**STRENGTHS:** Easy to use; ten filters per channel; 20-bit D/A and A/D converters.

WEAKNESSES: Cannot detect the early onset of feedback.

PRICE: \$1199.95

DRA labs MLSSA. JBL-Smaart, or Meyer SIM System II). Unfortunately, even a very carefully tweaked system can still feedback due to sound reflections from nearby surfaces, monitor wedges, or unrealistic expectations (sorry, but a wireless lapel microphone can not provide as much gain as a vocal microphone touching the lips of the performer...).

analyzer (such as

the Crown TEF 20,

Feedback

octave wide filter, as this will make too large a hole in the overall frequency response, and feedback is usually a narrow-band phenomena. This has been the basis of the development of the Sabine FBX Feedback Exterminator products. The same level of filtering can be accomplished by a good quality parametric/notch EQ, but you may find the parametric has too many controls to adjust when trying to stop feedback during a show.

Sabine's FBX units can find the frequency of the feedback ring in very short order and tune the narrow-band notch filter to reduce the feedback without any tweaking by the system operator. The latest in this successful series is the twochannel FBX-2020 and single-channel FBX-1020.

I tested the FBX-2020 in a number of situations — with hypercardioid vocal microphones and omnidirectional lapel microphones, in addition to omni and cardioid instrument microphones. Automatic filter setting was quick and accurate, reducing the length of the ringing to less than a second. [The FBX-2020 cannot detect the early onset of feedback (audible as a lengthening of the reverberation time or hollow quality at the feedback frequency) that an experienced sound

EQ FREE LIT. #: 135

tech would catch before the audience ever notices.] The unit will, however, certainly catch those unexpected

screeches that can occur when something radically changes (e.g., a microphone pointed into a stage monitor), and then nail the howl with a notch filter faster than any operator could.

The ten filters in each channel of the FBX-2020 allow a problematic system to be set-up with six or seven filters locked on the most prominent feedback frequencies and yet still have enough filters available to catch the unexpected howls that result from unforeseen combinations of microphones or changes in a microphone's location. The dynamic filter mode allows the filter to be set and reset as new feedback rings are encountered. The filters may also change depth if ringing reoccurs at the same frequency. The user can set the number of fixed filters from the front-panel controls.

1 often specify a feedback eliminator in installed sound systems and have had long discussions with people who find the (supposed) invasiveness of automatic filtering objectionable. Their concerns are valid. There are some situations where musical instruments, such as flutes, flute stops on pipe organs or synths, guitar notes (the undistorted ones), intentional guitar feedback, and so on can cause the FBX-2020 to falsely trigger a notch filter. However, this unit has the best feedback sensing algorithm of any Sabine product I have tested and is



less prone to false triggering than its predecessors. If the primary feedback

microphones are fixed in location (such as a gooseneck microphone on a lectern) or have common feedback modes (such as a lapel microphone regularly worn by the same person), then the filters of the FBX-2020 can be set-up prior to an event and then locked. The locking feature of the unit allows the feedback filtering to take advantage of the very narrow selectable 1/5-octave or 1/10-octave wide filters in the unit. After all, the unit is less expensive than any 20band parametric EQ, and has the added advantage of being quicker to set-up.

The filter locking function is engaged on the front panel and, if no further dynamic filters are desired, then the total number of filters can be reduced to match the number of fixed filters. All the set-up controls are on the front panel; the pushbuttons must he held for four seconds (while the filter LEDs flash) to prevent accidental adjustment. A brief press of the Set Total Number and Set Fixed buttons will display the number of filters set for each on the front-panel filter LEDs. The Bypass, Lock Fixed, and Fifth Octave pushbuttons include small LED indicators to show when these switches have been engaged.

The Fifth Octave switch (on each channel) alternates the channel filters between 1/5th-ocatve wide and

continued on page 152

0



## **IMPROVE & PROTECT** Metal, Conductive Plastic, &



EQ

## JBL LSR 32 Monitor Speaker

JBL is back in studio monitoring — right where they belong

### BY BOBBY OWSINSKI

Although JBL has long been a significant developer of popular studio monitors, the last decade or so has found the offerings of the company slowing, drifting out of favor, and supplanted by competitors. Now, with the introduction of the new LSR 32 studio monitors, a new dawn is at hand for the company that bears founder James B. Lansing's initials.

The LSR 32 is a 3-way, midfield monitor featuring a 12-inch woofer (based on JBL's patented Dual Coil Driver technology), a 5-inch woven Kevlar cone midrange driver, and a 1-inch composite, high-frequency diaphragm integrated with an "Elliptical Oblate Spheroidal" waveguide, These three drivers are newly designed from the ground up specifically for this new product line. Both the high and mid drivers are mounted on a cast aluminum sub-baffle that can be rotated for either horizontal or vertical placement. The whole front baffle is made of a carbon fiber composite to reduce resonances

and box losses, and which gives the speaker a slightly futuristic look.

The drivers are crossed over at 250 Hz and 2.2 kHz, with a single, rear-panel, high-frequency adjustment (a simple link on a barrier strip) for either nearfield or midfield operation. JBL claims the frequency response is accurate to  $\pm 1.5$  dB on-axis from 38 Hz-20 kHz, which is outstanding. Power handling is substantial, ranging from 250 to 1000 watts, and efficiency is high: 93 dB @ 1W @ 1 meter. The mirror-imaged 24 3/4" x 15 1/2" x 11 1/2" cabinets are solidly made of a high-density wood fiber and contain an unusual-looking elliptical port that has flared inner and outer sections to, says JBL, eliminate air noise and improve low-frequency response. Indeed, the LSR 32's, which retail for \$2000 a pair, are built to last and will take a beating and come back for more.

The snappy design- and tech-speak is all well and good, but what really counts



### THE HISTORY OF JBL STUDIO MONITORS BY DECADES

**1920s:** Lansing Manufacturing develops small transducers for radios. Movie studio MGM selects Lansing drivers for use on all movies.

**1930s:** The Lansing Iconic, manufactured for projection rooms, becomes the first studio monitor.

**1940s:** James B. Lansing sells Lansing Manufacturing to Western Electric, takes a 5-year contract with Altec and forms the Altec-Lansing Company. Develops the famous — and still used — 604 coaxial. When the contract with Altec terminates (1946), Lansing starts JBL and designs the D130, the first efficient 15-inch speaker that's still coveted today.

**1950s:** JBL develops famous acoustic lenses to increase hifrequency dispersion. First hi-fi systems (Hartsfields and Paragons) developed. **1960s:** In conjunction with Capitol records, 4320's and classic 4310 bookshelf speakers become the first studio monitors as we know them today.

**1970s:** 4311 (a revision of the 4310) becomes the most popular monitor in the world. Huge 4-way 4350 developed specifically for loud music.

**1980s:** New technology (diamond surround, constant directivity bi-radial horns) and materials (Titanium) employed to extend frequency response and reduce distortion. The 4430 and 4435 become popular.

**1990s:** Transducer technology, such as the use of Neodymium, dual-coil drives and digital processing for EQ and filtering, changes the rules of driver manufacturing. LSR establishes new direction for JBL. is the way the LSR 32's sound. This can be best summed up by a comment my partner made the first day I put up the LSR 32's. After listening for about 15 minutes, intent on the music and not even noticing the new additions, he exclaimed, "Why does it sound so much better today?"

Well, because the LSR 32's are just about the perfect project studio monitors. You get real low end, but the cabinets aren't too large. They positively roar with clean efficient level when cranked, and yet sound great when played softly. This last point I find especially significant. During the three weeks I spent auditioning these monitors I found myself listening at lower levels than usual because they sounded so good quiet. Usually, just about any monitor requires a minimum level to "light them up" to where all the frequencies are equally represented (especially in the bass area), but the LSR 32's consistently sounded great at extremely soft levels (quiet conversation) and the sound stayed consistent as the level was increased. When you do crank them, they just sound bigger, not louder - a trait they happily share with the large, soffit-mounted systems that I find in most of the major studios that I use. No groaning distortion or bottoming out; just clean big, accurate sound.

I used these speakers while recording and mixing a song for the *Mortal Kombat* movie sequel. The song was a hard-edged techno track, which, generally, is some of the hardest source material on audio equipment since most of the rules for good reproduction are thrown away. In this case there was a mixture of subbass, screaming treble, distorted vocals, and samples and synths galore.

I later also mixed some Gospel-flavored show tunes that contained piano, vocal, acoustic bass, and shaker tracks, and the results were never less than musical, pleasing, and accurate. When the time came to master, things were right on the money with .5 dB pushes at 30 Hz, 90 Hz, and 16 kHz, which is about what I expected.

The LSR 32's represent a significant effort by JBL to recapture the heart and ears of the professional studio market. Welcome back JBL. Where have you been for so long?

Price is \$995 per speaker. For more information, contact JBL Professional, 8500 Balboa Blvd., Northridge, CA 91329. Tel: 818-894-8850. Circle EQ free lit. #136.

### **MEASURE THE SAME, BUT SOUND REAL DIFFERENT?**

The LSR 32's are based on a new technology called "Linear Spatial Response" (or LSR) — a combination of multi-axis measurement techniques and psychoacoustic principles that allows for calculation and optimization of the entire sound field heard by the listener, not just the on-axis response. This technology attempts to answer the question, "Why do monitors that measure the same sound so different?" LSR measures a monitor over a sphere that encompasses all energy radiated into the listening room at every direction so the designer can easily see what's happening to the sound off-axis. By employing LSR into the monitor design, JBL claims that the system can give improved performance in a wider variety of acoustic spaces while providing a more stable stereo image and less off-axis coloration. —Bobby Owsinski

### Two things you don't skimp PLASTIC SURGERY Graft Harry MD DISCOUNT PLASTIC SURGERY million for 519.99" Dr. Harry says C If you don't look better, I'll eat a bug! sfaction guaranteed or your old fa Call 555-SKIN today! "Does not include anesthesi AUDIO MANUFACTURIN Disc WE'LL BEAT ANY PRICE! If your CD's aren't Cheap-O's, you're paying too much! Get a load of our complete packages' CHEAP-O's...so cheap we don't have a log-Call us at 555-DISC now! lete packages don't include reference CD. file Color separations, or printing. In audio manufacturing, less money doesn't mean more value - it just means your project doesn't look or sound as good, and takes longer to make. At Disc Makers, we guarantee your satisfaction or your money back.



### CIRCLE 26 ON FREE INFO CARD

#### O C T O B E R 1 9 7 World Radio History

## Lawson L-4 7MP Gold Microphone

o'clock (supercardioid) yield-

ed an increase

in presence.

supply takes a

few seconds to

stabilize the

new pattern,

so the change

is not instanta-

neously audi-

ble. A startling

difference in

timbre was no-

ticeable when

was moved to

the 1 to 2

o'clock area:

the mic was

considerably

brighter, as if

someone had

opened up an

EO control by a

few dB in the

4- to 5-kHz re-

Lawson con-

findings: in the

4-6 kHz range,

there's a 4-5

dB dip in

omni, a 4-dB

to 20,000 Hz

Tube: 6072 select

ohms

Gene

our

gion.

firmed

pattern

the

power

The

It may not be an Olympic year, but you can still go for the Gold

### **BY STEVE LA CERRA**

Produced by a relative newcomer to the pro audio market, the Lawson L-47MP Gold microphone is not your average bear. Housed in a 24-karat-gold, machined-brass body, the L-47MP's 1-inch capsule is a reproduction of the famous M7 capsule used in the Neumann U47 and M49 microphones. Designer Gene Lawson uses a 3-micron diaphragm instead of the M7's original 7-micron diaphragm to improve resolution of transients and to extend the high-frequency response.

Pattern selection for the L-47MP is made from the outboard power unit. Lawson provides this unit, AC cable, 6pin Mogami mic cable, and mic holder in a Pelican® case — which feels like it can easily protect the mic from just about any kind of impact. Workmanship of the mic and power unit is absolutely first-rate: premium components include MIT Multicaps and Jensen transformers, controls are high quality, and you'll even find Gene Lawson's signature inside the capsule. Obviously, Lawson takes huge pride in its product.

Our first session using the L-47MP was with a Roy Orbison-style crooner, and it didn't take long to fall in love with the mic. Set to cardioid, the top end was open, effortless, and dynamics were unconstrained. The lowest octave occasionally got a bit "floppy" from breath pops, so we added a windscreen and backed the pattern control toward 11 o'clock (slightly wider cardioid) to tame the proximity effect. In spite of the fact that the mic does not use an external shock mount, the L-47MP's capsule is internally shock-mounted and well-isolated from stand-transmitted vibration.

The L-47MP's response may be continuously varied by using the pattern control. We placed the power supply in the control room and varied it while the vocalist worked out. With the control at

about 10 o'clock, the mic seemed to be flattest; moved towards 12 o'clock (cardioid), the bottom-end and high-mids bumped up a bit. In general, varying the pattern control from 10 o'clock (wide cardioid) to 2

rise in cardioid, and a 7-8 dB rise in figure eight. Depending on the pattern setting, the L-47MP's character could say "tube" or not say much at all. We found this "tune-ability" a valuable feature.



We then tried the L-47MP for a series of finger-picked and strummed acoustic guitar overdubs. On the finger-picked Martin D-28 we got a nice balance of attack and resonance. Tone on this instrument was excellent, and a three o'clock pattern control setting seemed to be where "presence" was greatest. At figure-eight, we could add a bit of room tone — by using the pattern control and close miking the instrument, we could vary the amount of ambience.

After a while, it seems we tried miking everything on the L-47MP and there wasn't much we didn't like. For an electric guitar solo, we placed the L-47MP close-in on one of the 12-inch speakers and tuned the pattern to beef up the amp's timbre. Used as a drum overhead, we set the mic to cardioid and placed it 18 inches above the rack toms, pointing down toward the snare. The results were wonderful. Toms were full and round with a fast attack, cymbals were wellarticulated, pattern control was good.

With the assistance of engineers Joe Conoscenti and Tony Ungaro of Tube Bar Studios (Brooklyn, NY), we A/B'd the L-47MP to a stock Neumann tube U47. As expected, the L-47MP is much more quiet (and more sensitive) than the 50year old tube U47. Lawson's 3-micron diaphragm does audibly improve resolution of transients and extend the high-frequency response over the original M7 capsule. In cardioid, the U47 was more colored in the lower mids (some might say "fatter"), and the L-47MP was brighter. In omni, timbre of the two mics was much closer, but the U47 was still fatter in the lower-mids. On drums, we felt that the L-47MP had better stick definition. (Readers should consider the sonic inconsistencies of vintage mics, and factor that in with the above comments.)

The Lawson L-47MP is a heavyweight contender in the ring of multipattern tube mics. It's well-designed, well-constructed, and sounds great. It ain't cheap, but considering what Lawson gives you, it's a bargain. Most definitely recommended.

Price is \$1995 (manufacturer-direct). For more information, contact Lawson, Inc., 2741 Larmon Drive, Nashville, TN 37204. Tel: 615-269-5542. Web: www.lawsonmicrophones.com. Circle EQ free lit. #137.



**CIRCLE 02 ON FREE INFO CARD** 

## Drawmer MX30 Gated Comp/Limiter

Drawmer quality is now within the reach of the project studio owner

### **BY ZENON SCHOEPE**

Anything Drawmer builds is worth investigating. So when they issue a truly affordable box (the LX20 expander-compressor not withstanding...), *EQ* had to be all over it. The new MX30 gated compressor/limiter represents the beginnings of an all-new Drawmer approach to servicing the more cost-effective end of the market. manifest themselves as a softish front-end becoming harder as more compression is added. To control this you get a Threshold pot variable from -40 to +20 dB and a Ratio pot that kicks in at 1.2:1 and then moves on to an unspecified hard limiting value very much greater than 20:1.

Limiting is handled by a single output Level setting pot that drives a circuit that resorts to additional gain reduction should the threshold value be exceeded for more than a few milliseconds. Limiter activity is signaled by a LED and is preceded by a gain make-up pot for the compressor section, offering +20 dB of attenuation. immediately presumed that I had hit on a fundamental limitation. Not so. Pressing in the Slow Release switch cured the problem.

It's the compressor and limiter sections, however, that are likely to take most people's fancy. This is because their versatility and results belie what some may consider a relatively limited degree of control. You'd expect a brand box like this to do the job, but you'd only hope that it also sounded good. The MX30 is as happy at gently smoothing out dialogue as it is beefing up

drums and whole

DRAWME

The price of the MX30 may be low, but the quality is still high. The LEDs are bright, the switches are long-throw and positive, and the tidy pot caps have the usual clear position-pointer built into their seats — and, of course, the pots line up perfectly with the legending throughout their full travel. The device is also very quiet.

Billed as a "dual-channel, stereo-linkable, gated compressor-limiter," the MX30 does indeed perform all those functions. Interestingly, though, the device offers only five pots and one switch per channel with which to perform those functions. Gating is program adaptive (that is, its settings are adaptable to entire mixes as well as individual tracks), and on close-to-threshold signals it is expander-like (that is, the output signal's dynamic range is greater than that of the input signal - or the opposite effect of a compressor) and low ratio in behavior. It is controlled by a single Threshold pot covering -70 to +20 dB. There are LED indicators for above and below threshold signal levels and the section is defeated by turning the pot fully clockwise. Fast and slow release times can be selected on a switch, again with an LED.

The compressor section combines ratio and soft-knee characteristics that

You also get some typically good Drawmer LED metering of gain reduction and output level — the latter being switched to read a channel's input level when its Bypass is selected. A stereo link switch throws total control of both channels over to channel 1 for stereo processing (the only exception to this is each channel's individual Bypass). Back panel connectors are supplied on unbalanced jack and balanced XLRs for inputs and outputs. There is no sidechain access.

I was skeptical about the one-pot gate, so when I encountered some undulating program that was giving the fast release setting a bit of trouble, I mixes. The extreme settings are delightful, abusing the limiter on its own produces a fabulous "*phwaatt*" to the leading edge, which is very reminiscent of more expensive units in the company's range. And the MX30 just will not overshoot.

Dual-channel operation for individual signals is flexible, but I particularly appreciated the complete handing over of control to one channel for stereo processing without having to muck around with such things as separate gain make-up pots.

This is an amazing box that represents an excellent value for the money. The Drawmer MX30 is a quality performer and highly recommended.



MANUFACTURER: Drawmer, Charlotte Street Business Center, Wakefield, W. Yorkshire WF1 1UH. Distributed by Transamerica Audio Group, Inc., 2721 Calle Olivo, Thousand Oaks, CA 91360. Tel: 805-241-4443. E-mail: TransamAG@aol.com

APPLICATION: Project and commercial studios, post, broadcas,t and live sound.

SUMMARY: Dual-channel, gated compressor-limiter with stereo linking.

STRENGTHS: Dead easy to use; instant gratification; great Drawmer compression sound.

WEAKNESSES: Not totally foolproof, but for the money, what the hell.

**PRICE: \$449** 

### EQ FREE LIT. #: 138

## Balanced Power + Balanced Budget



U.S Patent No. 5,640,314 (other patents pending)

Suggested List Price \$879

Equi=Tech Model ET1R

Now all the noise reduction benefits of balanced power are available in a compact, affordable unit with plenty of punch for a variety of applications. With a full 1000-watt capacity, the Model ETTR can easily run a musician's rack with keyboards and mixer, a small mastering facility or even a small project studio. The ETTR is also it'eal in live sound applications for use with front-of-house electronics and back-line equipment. Each unit comes with a 2-/ear parts and labor warranty, lifetime replacement on the power transformer and an unconditional 30-day money-back guarantee.

(Visit our website at http://www.equitech.com for more technical ir formation)

MODEL NO.	OUTPUT V.	CAPACITY	INPUT LINE	PLUG TYPE	ISOI TION	SURGE PROTECTION	WEIGHT
ET1R	120VCT	10A*	15A 120V	NEMA 5-15	8CdB	240 Joules	30lbs.

\*Intermittent Duty: 10A - Continuous Duty: 8.3A - Dimensions: 16 x 12.5 x 3.5 (2 rack spaces)

### Equi=Tech • The Pioneer of Balanced Power.

See the Model ET1R at the Equi=Tech booth #378 at the 103rd AES Convention in New York, September 26-29, 1997.

Equi=Tech Corporation • P.O. Box 249 • Selma, Oregon 97538 • Tel: 541-597-4448 • FAX: 541-597-4099 • http://www.equitech.com

CIRCLE 30 ON FREE INFO CARD World Radio History

## **Soundscape** AC-1 Accelerator

Soundscape "freshens up" its popular program with more processing

power

**BY EDDIE CILETTI** 

power was icing on the cake. Want more tracks? Just add another chassis. (The ISA card supports two units and the software supports multiple systems.)

One of the reasons I originally chose Soundscape was that it never crashed. I'd try to antagonize it by going online or opening Photoshop while playing a mix, but it always ran without a glitch. First time out of the box it only took six hours to complete a mareal-time tracks to 12 with equally realtime EQ, chorus, flanging, and delay. All of the tools stayed the same. The track record-enable and monitor-assignment tools have been greatly improved.

There are also (finally) real-time plug-ins including reverb and (under beta test) dynamics. Time and pitch manipulation plug-ins run on either version. Version 2 can restore backups from previous versions. In addition to

File	Iape	Edit	Global	Settings	Backup	S <u>D</u> isk	Options	⊻iew	Help						a the second second		
1	9		K 🗄	5 8 ŧ	BBE	目目	目倒回	8 ×	*			99	¢¢	•	> )))	111	5 E
		A D D D D D D D D D D D D D D D D D D D	Statements in a lot of the lot of	1.1636	and the second se	and some statements	Sync	A SALAR STREET, SA	laster	and the state of t	44100Hz					and the second se	

FIGURE 1: The Menu and Tool Bar

Three years ago, I reviewed the Soundscape SSHDR1 digital audio workstation in these pages. At the time, there were few affordable options for the Windows/Intel (Wintel) minority or personal computers in general. That was then: with sound cards and PCs multiplying like rabbits, the choices are now overwhelming.

Soundscape is not a sound card. It is an expandable workstation in 2U rack chassis. The case and the built-in power supplies increase the cost, but, since the SSHDR1 talks directly to its own (optionally removable) IDE drives, you don't have to worry about sharing disk space with the host computer. If your head isn't spinning yet, you should join the space program, or take a second look at Soundscape AC-1 Accelerator.

### THE EGG

A year after that first review, I bought it. I preferred the dedicated external hardware — controlled by a computer — rather than a sound card competing for interrupts or physical space. (Soundscape's ISA interface card requires only a hex address. Even a friend who is computer illiterate did it.)

By doing all the dirty work, like talking directly to the drives, the original Soundscape happily ran on a 486 with 8 MB of RAM. Any additional jor editing project. (I'm much faster now!) The original hardware runs on Version 1.18 (the final rev) for which there is a very nice CD-writer plug-in that takes advantage of Soundscape's power and one's familiarity with same.

#### THE ROAD RUNNER (MEEP! MEEP!)

Soundscape's new hardware is the AC-1 accelerator which, along with Version 2.0 software, takes advantage of Windows 95. (Original users can upgrade existing units.) The accelerator is equipped with Motorola's 56301 processor, increasing the number of

the stereo inputs and 4-channel outputs of the original hardware (analog and digital), there is now a TASCAMcompliant TDIF port that speaks directly with a DA-38 or DA-88. There is an 8-channel analog I/O option that also converts TDIF to ADAT optical, plus an expansion port for future enhancements.

#### I DID IT MY WAY

Before acceleration, my two SSHDR1's were linked for 16 real-time tracks. Submixing multiple drum tracks to a stereo pair, for example, allowed me to mix a



MANUFACTURER: Soundscape Digital Technology LTD, 4478 Market Street, Suite 704, Ventura, CA 93003. Tel: 805-658-7375.

APPLICATION: Accelerated digital audio workstation.

SUMMARY: A digital workstation with powerful yet easy-to-use software that doesn't crash.

**STRENGTHS:** Twelve channels in real time; TASCAM TDIF (8-channel digital) interface; time/pitch and new TC Electronic reverb plug-ins.

WEAKNESSES: Can improvements ever be fast enough?

**PRICE:** SSHDR1 Plus (V2 firmware, base unit and accelerator), \$4250; SSHDR1 (V1.18 firmware and base unit with removable drive option), \$3250; AC-1 (accelerator upgrade), \$1000.

EQ FREE LIT. #: 139

O C T O B E R 1 9 9 7 World Radio History

### An

**NDEX** For fast and easy information use the reader response card in this issue.

PAGE	BRAND	INFO#	PHONE#	PAGE	BRAND	INFO#	PHONE#
135	Acoustic Science Corporation	2	503-343-9727	105	Hot Hause	45	914-691-6077
45	Akoi	3	817-336-5114	172	JBL Professional	XX	818-895-8190
63	AKG	224	615-399-2199	107	JOEMEEK	46	310-373-9129
2, 87, 117	Alesis	1, 4, 235	800-5-ALESIS	77	JRF Magnetics	48	201-579-5773
112	Ashly Audio, Inc.	6	716-544-5191	155	Klarity Kassette	49	800-458-6405
115	Audio Centron	76	314-727-4512	99	Kurzweil	47	310-926-3200
127	Audix	76	503-682-6933	4-5	Mackie Designs	51	206-487-4333
28	Azden Corporation	7	516-328-7500	168	Manny's Mailbox Music	52	212-819-0576
156-159	B&H Photo	8	212-807-7474	67	Markertek Video Supply	53	800-522-2025
155	B.P.M. Studio Technik	9	305-588-7008	36	Media Form	54	610-458-9200
	8ASF	10, 11	800-225-4350	92	Metalithic Systems	55	415-332-2690
26, 48	Bell Electronics	10, 11	903-784-3215	154	Microboards	56	800-646-8881
154	Cabletek	12	604-942-1001	93	MIDIMAN	219	800-555-7445
82		15	619-451-1799	78	Miles Technology	57	800-280-8572
131	CAIG Laboratories		617-926-2480	44	Nady Systems	59	510-652-2411
79	Cakewalk	20		68	Neato	60	800-984-9800
155	Clear Sonic Manufacturing	17	800-888-6360	171	Neumann	61	860-434-5220
47	Conneaut Audio Devices	19	800-762-9266	147	Opcode	62	415-856-3333
141	Conservatory of Recording Arts	18	800-562-6383	15	Otari Corporation	63	415-341-5900
68	Countryman Associates	21	415-364-9988	9, 59	Peavey	64, 66	601-483-5365
35	Creamware	71	800-899-1939	82	Polyline	67	818-969-8555
29	dbx	24	801-568-7660	69	QSC	70	714-754-6175
25	Digidesign	XX	415-842-7900	41	Rane Corporation	65	206-355-6000
43	Digital Audio Labs	22	612-772-5173	154	Reamp	72	617-982-2626
149	Digital Theater Corporation	23	818-706-3525	110	Rich Music	73	800-795-8493
61	Digitech	25	801-566-8800	73	Rockford/Hafler	74	800-366-1619
133	Disc Makers	26	800-468-9353	30-31	Roland	78	213-685-5141
77	Discount Distributors	28	516-563-8326	33	Samsan Pro Audio	82	516-364-2244
95	DOD Electronics	29	801-566-8800	37	Shure Brothers	83	800-25-SHURE
16-17	EAW	15	508-234-6158	94	Signal Transport	85	510-528-6039
155	Eco-charge	229	800-361-5666	21	Sonic Foundry	86	800-57-SONIC
22-23	E-Magic	14	916-477-1051	66	Sony	XX	800-635-SONY
49	Ensoniq	27	610-647-3930	154	Sound Technologies	89	800-401-3472 818-703-1100
137	Equi=Tech	30	541-597-4448	86	Studer Revax	91	
109	Euphonix	31	415-855-0400	88	Studio Technologies	92	847-676-9177 714-841-4227
3, 27, 53	Event Electronics	32, 34, 35	805-962-6926	83	Studiomaster	75	219-432-8176
101	EVI Audio/Electro-Voice	230	616-695-6831	89	Sweetwater Sound	93	800-288-8855
54-55	Fostex	225	310-921-1112	75	Symetrix TC Electronic	73	805-373-1828
97	Full Compass	33	800-356-5844	11 91		94	519-745-1158
121	Furman Sound, Inc.	36	415-927-1225		Tannoy 4 TASCAM/TEAC America	95, 96, 97, 99	213-726-0303
120	Gadget Labs	37	503-590-8469	14	Taxi	98	818-888-2111
88	Galaxy Audio	38	316-265-9500	110	The Recording Workshop	220	614-663-2544
145	Gefen Systems	39	818-884-6294	38	TL Audio	220	905-420-3946
65	Genelec	40	508-440-7520	39	Waves, Inc.	84	423-588-9307
154	Geoffrey Daking	41	212-749-4931	148	West L.A. Music	222	310-477-1945
134	Grandma's Music & Sound	41	800-444-5252	140	Whirlwind	223	716-663-8820
	HHB	42	310-319-1111	12	Yamaha	87	714-522-9011
153		43	707-578-2023	143	Zefira Music	227	714-551-5833
140	Hohner Media	44	101-310-2023	143	Letter most	~~/	, , , , , , , , , , , , , , , , , , , ,



140

### EQ IN REVIEW

24-track session. Two accelerated systems yield 24 tracks (from hard disk), so I won't be submixing nearly as much!

Fig. 1 shows the Menu and Tool Bar. There are no "nested" menus to get lost in and eight blank tool pages for you to customize. Tracks are graphically displayed in the Arrange Window (fig. 2). Mix and soundfile details are displayed as text in the Sound File Manager.

Soundscape won't have "moving fader" automation until Version 2.02, but nondestructive level changes have always been possible as demonstrated in fig. 2. In addition to a "linear" fade, there are seven additional "fade" curves.

### **CONTROLLING PERSONALITY**

Unlike augmenting a 30- or 60-second MIDI spot with a few audio tracks, mixing 24+ (sometimes sloppy) band tracks requires the power of a dedicated processor. No sound card alone can do that unless directly connected to a hard disk, and even then the DSP and the Pentium processor will be constantly interrupting each other.

One of the beauties of a digital mixer — whether workstation virtual or hardware dedicated — is its ability to completely save a mix. It is no longer necessary to slave for hours. Now you can maximize mix time by putting in fewer hours per session and by inserting a day or two between sessions. Fresh ears will always discover what numb ears completely miss.

OK, it is not likely that in the near future the "best" of the vintage analog signal processing gear will be "ported over" to the digital domain, but a great effect can always be captured and played back as a track.

I know what you're saying: "Gimme a board with faders and a patchbay!" Yes, using a mouse is a "drag" compared to an infinitely tactile recording console. (Because of the increased risk of repetitive stress, I take breaks even when using a Wacom pen and tablet.) Soundscape has always supported external hardware controllers such as those made by P&G and JL Cooper. I'm as anxious as anyone to test any new or improved controller, any time!

#### NEW MIXER

The most obvious change is Soundscape's mixer. Formerly a fixed, eight-input device, it is now "virtually" wide. Up to 12 tracks can be played back from the hard drive, plus there's live mixing of the external audio via the digital inputs (TDIF plus AES/S/PDIF). As an example, fig. 3 shows a mixer configured for two stereo and four mono inputs. Fader one

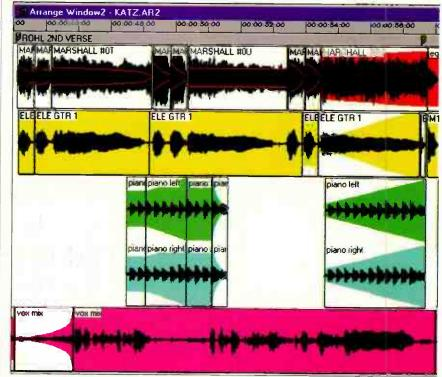


FIGURE 2: Soundscape's Arrange Window displaying track assignment and level automation.

(tracks 1 & 2 on the left) has four bands of EO: Fader two (tracks 3 & 4) has two bands, while tracks 5 thru 8 have no EQ, but each has a chorus/flanger module. At the top of the Mix window is an indication that 78 percent of the processing power has been used. (Remember that effects and EO can be committed to hard disk to free up processing power.)

### **IS SOUNDSCAPE FOR ME?**

Soundscape will lock to picture via MIDI - I'm using the MIDI Timepiece AV by Mark of the Unicorn - or directly to a DA-88 or an ADAT BRC. Other options include running Soundscape over a network. I haven't tried this yet, but it is a major consideration for broadcastoriented productions.

Like most workstations, Soundscape's full potential is realized by the creativity of its users. I'm not blind to the assortment of workstation alternatives, but I am committed to the Wintel platform. Soundscape is for people who want to reliably play back many tracks on a workstation with an easy-to-use EC interface.



Mix - love	: me	mix.MIX (SFile	1 (78.5%)			×				
		2		4	5	6				
N 1-2 U1	M	IN 1-2 U1 M	IN TUT M	IN 1U1 M	IN 1U1 M	IN 1U1 M				
TRK 2				TRK 6	TAK?					
EQ 2-BAND	BP	EQ2-BAND BP	CHRS/FLNG BP	CHRSIFLING BP	CHRS/FLNG BP	CHRS/FLNG BP				
59 16000		65 16000 Hz	M 500 ×	Mt. 50.0 *	50.0 ×	50.0 %				
5.00 2.00	Q	2.00 2.00 Q	D 60.0 ms	D 57.1 ms	54.2 ms	53.1 ms				
9.9 -5.2	æ		Free 050 Ha	Fees 0.50 Hz	E	Forth 050 Ha				
EQ 2-BAND	BP	BUS1 M	Pn 1800 Dg	180.0 Dg	180.0 Dg	180.0 Dg				
154 8101 2 00 0 68	Ha	-	D 10.0 ×		10.02 ×	Dripth 10.0 %				
7.1 20	-									
		r	ii							
	C	<u>c</u>		- <u>-</u> - <u>-</u>		- <b>u</b> - <u>u</u>				
S 6.0	dB	S -3.5 11 dB	S 08 d6	S 0.8 de	S 3.0 dB	S 0.8 dB				
	0				-3					
100	.6	-6	-6	-6	-6	-6				
	-9 -14	-9	-9	-9	-9	-14				
6.5	·20	-20		-20	ð -20	-20				
	-30	-30	the second se	-30	-30	-30				
111	-50	.50		-50	-50	-50				
OUT 3-4 U1	n	OUT 3-4 UI M	OUT 3-4 U1 11	OUT3-4U1 H	OUT 3-4 U1 H	OUT 3-4 U1 11				
Alt drums		orig dms	vox 1	vox 2	ker bass	vox 3				

FIGURE 3: The new Soundscape mix can be completely customized.

### LEARN AUDIO RECORDIN

The Conservatory of Recording Arts & Sciences can teach you the skills you need to become a successful Recording Engineer. You will receive 22 weeks of instruction by Gold and Platinum Award winning professionals. After our program of study and a real world internship, you will be prepared to make your own mark in the recording industry. Of course, financial aid is available to qualified students. To begin an exciting career, call us today!



## Steinberg/Propellerhead Software ReBirth



### Head for the future with a new way to get sounds from the past

### **BY CRAIG ANDERTON**

Although Roland's TR-808 drum machine and TB-303 groove-making bass line were relatively popular in their day, today's techno musicians have *really* bonded with these vintage boxes — not only turning them into a signature electronica sound, but also driving up the price of second-hand units to astronomical levels.

Now Steinberg/Propellerhead Software's ReBirth, a Mac OS/Windowscompatible software synthesizer, emulates the sound of two TB-303's and a TR-808 — and even has an interface that mimics the front panels. Real-time knobs and switches work like the original units, and the sound is just like "the real thing." What's more, you can *play* it like an instrument with the mouse, which is perhaps the most appealing part of all. (Perhaps a future update could allow MIDI control for selected parameters, so you could use something like a Peavey PC-1600 to control multiple parameters in real time.)

The distribution CD-ROM (required to launch the program) contains Mac and Windows versions, along with Adobe Acrobat for reading the online manual (printed documentation consists solely of a quickstart/installation-type guide). Online manuals are environmentally friendly and offer the convenience of hyperlinked text. And if you're into the habit of writing notes in your manuals, you can always print out the 210 pages.

In any event, the manual is wellwritten and clear. Installation was easy on both platforms tested (a Pentium 166 and Power Computing Mac OS system), and the performance was virtually identical.

### LET'S GET REAL (TIME)

Like drum machines, ReBirth uses the pattern/song model. You create parts in Pattern mode and use a mouse to tweak the controls manually. Everything works in real time: change control settings, select patterns — even save to disk. The Song mode strings patterns together and records automation moves (like level or filter changes). However, you can no longer make manual adjustments in Song mode unless you're recording them.

Each bass line and drum machine module allows four banks of eight patterns (32 total) which you select via mouse or QWERTY keyboard,



MANUFACTURER: Steinberg, 9312 Deering Ave., Chatsworth, CA 91311. Tel: 818-993-4161. Web: http://www.steinberg.net

**APPLICATION:** Create techno-/dance-oriented drum and bass patterns with either realtime playing or automation.

SUMMARY: The software emulation of the classic Roland TR-808 drum and TB-303 bass line boxes is uncannily accurate.

**STRENGTHS:** Very high fun factor; easy to use; excellent sound modeling; real-time operation; can sync internally to other programs.

WEAKNESSES: No keyboard equivalent to mute the various modules; can't undo randomization edit; some latency (response delay) with typical computers.

MINIMUM SYSTEM REQUIREMENTS: Both versions — 256 colors, 640 X 480 display, CD-ROM drive, MIDI interface for external sync. Mac — Power Mac or compatible with 601, 603, 603e, 604, or 604e processor (66 MHz), 16 MB RAM, System 7.5.3 or later, 16-bit audio, (OMS 2.2 and Apple Sound Manager 3.2.1 are included). Windows — 75 MHz or faster Pentium (Cyrix not recommended due to performance limitations), 16 MB RAM, Windows 95 or NT 4.0, 16-bit sound card (DirectX driver preferred; DirectX is included).

PRICE: \$199

EQ FREE LIT. #: 140

and which take effect on the downbeat. Each pattern has 16 "slots," which are typically 1-measure patterns with 16thnote resolution. You can, however, change the pattern length (in real time, too) for unusual time signatures.

The TB-303 section includes the original's pitch slide and accent features. Other pattern editing goodies include selective randomization (not undoable, so work on a copy of the pattern) and shift patterns (or drum sounds) left or right by any number of steps.

There are even effects: distortion (for any one module), delay (with individual sends for each module), and panning. Delay time can be any number of 16th notes, but it also handles triplets.

#### SONG MODE

A transport section takes you to any part of the song. Typically, you start off by recording the pattern changes in Step mode or real time, then record level, timbre, effects, or other changes. Later, you can "punch" over mistakes. Individual song sections can be looped, deleted, copied, pasted, and inserted.

#### SYNC

With the Mac, ReBirth can sync to Cubase VST via OMS (non-OMS programs work, too, but you need two MIDI interfaces). Windows requires a utility included with ReBirth. (Hey Microsoft so when are you going to implement OMS?) There can be some latency on slower machines, which you can tweak with a delay/advance parameter, but which also might be problematic with abrupt tempo changes, as ReBirth can take up to a measure to "catch up."

Getting these programs to sync and getting them to share audio are two different subjects. Apple's Sound Manager can play back ReBirth and sequenced digital audio; assigning Cubase to a card (e.g., the Korg 1212) with an ASIO driver and running ReBirth through the Mac's internal audio also works. With Windows, the easiest approach is to use two sound cards (or a card like the Terratec, which emulates dual-card operation) and assign one to each program. (Programs that can access a card via DirectX Version 3 can use the same card simultaneously.)

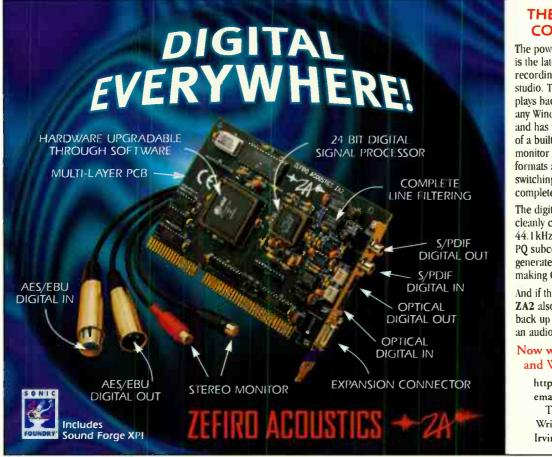
Another option is to save the Re-

Birth song as a WAV or AIFF file. You can then import this into any MIDI + digital audio sequencer, although since you're not in a sync situation, you may need to create a tempo map based on the ReBirth track (or tweak the sequencer's tempo until the timing is just right).

If you distribute ReBirth files over the 'Net, you can insert your URL so that anyone opening up the file can go to your home page. In fact, the whole program is Web-savvy — dial in and get free songs, order the program, or contact tech support.

Files are cross-platform compatible: play back PC ReBirth files on the Mac by editing the file type and creator, or play back Mac files on the PC by adding the .RBS suffix.

This is the kind of program that once you get started, it's hard to stop...those techno rhythms are so addictive (check out the demos). If you don't "get" electronica, ReBirth probably won't do it for you. But if you'd give anything for a couple of TB-303's and a TR-808, yet want to go further, Re-Birth is your ticket. It's about as future retro as you can get.



### THE CARD WITH CONNECTIONS

The powerful DSP based ZA2 is the latest in direct hard disk recording for your PC based studio. The ZA2 records and plays back simultaneously using any Windows based program and has the added convenience of a built – in analog stereo monitor output. All three digital formats are available without switching cables and can be completely SCMS free!

The digital signal processor cleanly converts 48 kHz audio to 44.1 kHz while recording, and PQ subcode is automatically generated from the DAT stream making CDR mastering a breeze!

And if that weren't enough, the **ZA2** also includes software to back up your hard disk files to an audio DAT deck.

### Now with 20bit recording and Win NT4.0 drivers

http://www.zefiro.com email: info@zefiro.com Tel: 714.551.5833 Write: P.O. Box 50021 Irvine, CA 92619-0021 THE FEZ GUYS

## First Anniversary Column



A look at where we've been and where we are going

### **BY JON LUINI & ALLEN WHITMAN**

Since the beginning of time (which for our purposes here is measured from our first column), we FezGuys have strived to bring you, to the best of our passionate musical appreciation, simple truths, forthright common sense, and an understanding of The Internet Way. Luckily, this "Way" has no "right way." Benevolent anarchy (doesn't) rules! We're all FezGuys, OK? We've all made it through the last twelve months and here we are at our Big Bang Anniversary Column! Woo! Congratulations to you for sticking with us, and to misquote Bill Cosby in Fat Albert, "You might have even learned something along the way!" We know we have.

Over the past year we've covered a sometimes bewildering array of subjects, hovering around the central theme of audio on the Internet. Some of the topics we've looked at include: the history of audio on the Internet; how to configure RealAudio; how to encode and place your music online; optimizing tips to improve the quality of your soundfiles; connectivity and codec resources; an online distribution critique, brief explanations of current publishing, and copyright issues; financial transfer using the Internet; netcasting; a short description of the cast of characters; and the too-often underestimated importance of your involvement in the medium. All of the past year's columns are available for reading and downloading at www.fezguys.com.

Last year we perceived a general unawareness of what the Internet meant to the project recording studio. Perhaps some of you hadn't realized the possibility of being able to sidestep the existing oligarchy of the music business. Most of the organizations involved in this medium at the start were not necessarily moneymakers, and the big companies hadn't made common use of the Web a priority. There were some standard codecs (MPEG, to name one), but no standard technological protocols. With the exception of a few online CD stores, the major labels tended to treat the Internet as a promotional and marketing tool.

The FezGuys felt it would be useful to those using the Internet as a distribution and sales tool to provide educational resources and production tips. We have attempted to provide some clarity in what is often a confusing mishmash of technologies, protocols, and jargon. We encourage you to contact us; to interact with us and each other. We're starting to get a lot of e-mail concentrating on the technical "how-to" side of audio on the Internet. Please continue to let us know if this is useful to you. The sharing of ideas and techniques easily and simply is what sets our community apart. We cover a lot of evolutionary ground by sharing. Another lesson from the school playground proves its lifelong usefulness.

So where are we — and audio on the Internet — going? Some observable indications can provide intelligent conclusions. As usual, new questions get raised as soon as those conclusions get reached.

Giants like Microsoft are now staking their claims in streaming media (buying into Progressive Networks, VDO, and the now-confirmed reports of relocation packages to Redmond, WA, delivered to people at VXtreme). The music business is preparing to acknowledge that digital distribution is "coming" (a cautious acceptance if there ever was one). The self-described "collection societies" (BMI, ASCAP, etc.) and industry trade groups have begun to aggressively litigate their positions (the last resort of the fearful and often the moment of profound change), and technology continues to do its exponential dance of advancement. At this point it's safe to say more musicians then ever are

### THINGS THAT ARE NEW

• LiquidAudio successfully launched the 2.0 version of their electronic distribution technology, which is now being used by a small number of companies securely selling music in digital form. Yes, Virginia, it is possible, and the music you pay for isn't all plastic and cardboard! [www.liquidaudio.com]

• Sure, it's not purely an audio company, but we thought Microsoft's outright purchase of VXtreme, a streaming audio and video technology company, certainly warrants mention as it further shows the claim that the "big kids" are staking out this emerging space. [www.vxtreme.com]

 Progressive Networks announced a partnership with MCI to form RealNetwork to remove some of the limitations on how large an audience can be reached with live broadcasts. This issue is critical to netcasting as it allows it to take a step into the big media leagues. Guaranteeing access to large audiences will assure corporate sponsorship of events and the money will roll right in. This doesn't have to overshadow the efforts and impact of the project studio person, it merely creates another mainstream validation for our "industry." [www.real.com]

 Rumors abound of a new version of VDO Live incorporating improved audio quality with its existing video streaming technology. We'll keep you informed, of course! [www.vdo.net]



## The New XTC from Opcode The Only Digital Sync Box You'll Ever Need



Don't waste time rummaging for box after box of partial solutions, get the one thing that does it all. Opcode's new Studio 64XTC is a complete digital synchronizer at a bargain price!

The XTC features simultaneous Wordclock and Superclock outputs for audio sync and MIDI Machine Control with Alesis ADAT™ and Tascam



DA-88<sup>TM</sup>. The professional sync accuracy lets you fly audio tracks to your hard disk, perform edits, then transfer them back to tape retaining sample quality. Use MMC routing to take control of your audio decks right from your software (that's not just fancy advertising hype, the XTC really does all this stuff, really.)

If you're using video decks, the XTC lets you reference a video signal or blackburst input. Add the optional Sony P2 (9-pin) connector and use MMC to control your pro video decks as well!

Also for sale: Really cool impl check out:

Although we hope you use Opcode's Studio Vision Pro, we admit that the XTC works perfectly with software from Digidesign, Steinberg, Emagic, Cakewalk and others. OMS integration insures the widest range of software compatibility available. Now you can spend your Saturdays making music in your studio instead of making deals in your driveway.

- ADAT<sup>™</sup> Sync w/MIDI Machine Control
- DA-88<sup>™</sup> Sync (SY-88 card required)
- Video/Blackburst in (NTSC & PAL)
- Simultaneous Wordclock & Superclock output
- Synchronizes any Wordclock capable device
- Reads & writes SMPTE, routes MMC & MTC
- Industry standard OMS compatibility
- 0.1% pulldown & pullup w/digital audio/video/film
- · Cross platform, works with PC or Macintosh
- 4 IN/6 OUT MIDI Interface & Patchbay
- Optional Sony P2 Video control (coming soon)



3950 Fabian Way, Suite 100 Palo Alto, CA 94303 (650) 856-3333 • Fax (650) 856-0777 1-800-557-2633 ext 620

All trademarks are the property of their respective holder All features subject to change without notice

CIRCLE 62 ON FREE INFO CARD





### COMING UP IN **NOVEMBER**

**DUST THE FACTS.** Alan di Perna takes us inside the Dust Brothers' project studio and reveals their techniques for making hit records no matter what genre they are working in.

**GOING POSTAL (AGAIN).** It's time once again for the Project Post Quarterly, which will offer more ideas and answers to getting your own postproduction studio running smoothly and profitably.

LOTS OF REVIEWS. Look for more of the tell-it-like-it-is reviews that EQ has become known for. This issue's subjects include Sony's new DAT machine, Night Technologies EQ, Apogee's ADAT-to-TDIF converter, and many more.

To be a part of this exciting issue, contact: Herb Schiff, Associate Publisher (ext. 470); Matt Charles (ext. 458); Karen Godgart (ext. 455); Tara Esposito (ext. 456); David Kaplan (ext. 402); Michael Sole (ext. 457); Advertising Sales, Albert Margolis, West Coast Sales (714-582-5951)

### Tel: 212-378-0400; Fax: 212-378-2158

creating their own music at home and putting it online. Many established artists are using the Internet to sidestep the existing physical distribution infrastructure by promoting mail-order CDs from Web sites. Very few organizations or individuals currently use streaming technology to digitally distribute their music. The industry is watching closely.

Over the next year we plan to devote space to the following topics: more about legal issues and your rights as an independent artist or producer to buy, sell, and publish on the Internet (who's suing who and how it affects your online presence); audio technology comparisons (recommendations to be based on ease-of-use, overall aesthetic, underlying code, interoperability, and audio quality); online record company and electronic distribution system profiles; online broadcasting (netcasting); more useful techniques for optimizing your soundfiles; some geeking out (perceptual coding, psychoacoustics, compression); the evolving state of the Internet audio community (examples of artist/ listener relations); the universal question, "Can you make a living making music and promoting yourself on the Internet?" (with some examples of how musicians are making money now); "fulfillment" (read: encryption methods that really, securely work); and electronic distribution, removing the need to ship versions of music in the physical domain.


Thank you for your continued feedback. Everybody is invited to contact us with suggestions, complaints, comments, and photographs of yourself wearing a fez. The relevance of this medium is defined by our participation in it. Make history! May the Fez be with you!

The FezGuys encourage participation in the Internet audio community. Please stop by: http://www.fezguys.com/.

Jon Luini is a working technophile and musician (bass player/singer) with a full-blown facility and extensive experience on the Web and no free time.[jon@fezguys.com]

Allen Whitman is a working musician (bass player/singer) with rudimentary technical knowledge and a keen, realworld interest in the practical the of the internet. July ne for the internet.

## NOW AVAILABLE ON COMPACT DISC **des DIGITAL SURROUND**



"The sound of these DTS CDs is absolutely stunning probably the best sound we've ever heard, period."

> Brent Butterworth - CFG Labs Home Theater Buyer's Guide (Fall 1997)

> > CIRCLE 23 ON FREE INFO CARD



fax: (818)879-7668 email: software@dtstech.com web: www.dtstech.com **World Radio History** 

### **ROOM WITH A VU**

continued from page 19

music, mic techniques, and the type of unique sound that you are trying to focus on. I have three matched U47's that use the original M7 capsules built to original specs, which opens up the sound quite a bit.

We recently recorded classical guitar player Bill Kanengiser at the Chateau Chapel of the First Congressional Church of Los Angeles. For this recording, Mitch Zelezny and myself used three stereo pairs of mics: a close pair using a U47 in cardioid mode behind the acoustic guitar at the floor level to capture the low-end response of the instrument, and a UM57 in cardioid mode angled toward the 12th fret. The UM57, a tube condenser mic, was six inches away from the instrument to avoid a dramatic proximity effect and to retain the guitar's presence. A mid pair of two Oktava mics in hypercardioid mode were placed five feet above the floor, four feet from the instrument, with an 80-degree angle pointing away from the guitar to pick up early reflections from the sides. A far pair using two M49's were placed 30 feet away from the instrument and 15 feet above the floor level. These were set really wide to get more ambient sound and less direct sound.

All of these mics were fed to our Neve console; the direct outputs of the console were routed to the Studer 20-bit converters using the Prism Bit Mapper to record 20-bit on a DA-88. We digitally transferred the 20-bit DA-88 tape into the Sonic Solutions system where we time-adjusted the signals to compensate for the phase differences between each pair of mics. Therefore, it minimized the amount of EQ that we used, improving the clarity, realism, and depth of the recording.

CONTACT: For more information, call 818-623-9033.

### **JON GASS**

#### continued from page 44

going to clash with the vocals in terms of the frequency, and on "Mama," the clashing involved the strings.

"Strings are usually very tough," Gass says, "especially when you've got a Rhodes, a guitar, and so on, which are already in the midrange. On this track, I had to get the strings to feel natural and cut around all of the vocals without being screechy, and, thankfully, I managed that.

"Otherwise, there was a lot of balancing, trying to get the track to work without major EQ, playing with drum 'verbs and working on the bottom end. Of course, with R&B that's probably the second hardest part of the mix; getting that bottom right without blowing up everybody's stuff. On "Mama," I used a subharmonic synthesizer on the bass, and then got the kick to work with it. Once the bottom was okay and the air was just right on top of the vocals, I was halfway home.

"A lot of mixers go into the computer really early to make it work, but I try to wait until the last second. I've got to make it sound good without putting the computer through its paces, because, in the long run, I think it makes you work harder to get the sounds to work together, as opposed to having to cut stuff all of the time just to be able to hear the music. Then, when I do go into the computer, I do the swells and little vocal rides that make the track musically come alive.

"For me, the mix usually sounds bad when I start and it sounds worse until just before the end. Then, suddenly, it all makes sense. So, if somebody walks in before I'm ready, I'll ask them to hang on and wait until I've finished. They may think, 'If he's been working on it for this amount of time it should sound better than this,' but in fact it'll sound worse than it did four hours ago, because I'm trying all sorts of different things to try to get it to sit right. I love trying stuff. That's the fun part - trying stuff without rules. Especially when somebody says, 'Don't do this'; I'll think 'Why?' and want to do it right away!"

In line with his preference for the unconventional, Jon Gass opines that, after a few tracking dates, the apprentice engineer should immediately be introduced to the art of mixing. A case of pinpointing the mistakes that have been made during the recording and, aside from learning how to fix them, also taking note of how to avoid making them in the first place.

"Yeah! Don't only learn what to do, but what *not* to do. Some young guys think that if they can pick up some techniques off of the pros then they'll be able to mix, but it doesn't work like that. Everyday, every song, every artist, every bottom end on every track, represents a brand-new day. It's just like starting from scratch, and that's where I think the years of experience really help you. I mean, you can stumble through a few sessions, but sooner or later you're going to get snagged!"

### **MISFITS LIVE**

continued from page 116

suited to handle that sound and they give us that extra little bit of punch that we need. Basically, all the low-end, or the power, is coming into the system through the DI and all the tone is coming in through the mic channel. It's the same basic principle that we're using with the drums, and it's really working out great."

#### AXE TO GRIND

Much like Only's bass setup, McLaren is using a combination of mic sources and DIs to capture Doyle's beefed-up guitar sounds. "I'm running my guitar through an SVT bass head and eight custom 4x12's that I built myself," states Doyle. "The cabinets are made out of 3/4-inch hardwood plywood and they're bigger than your standard 4x12's so there's more air in them, and, consequently, more bottom end."

McLaren and Doyle have devised a system that utilizes five channels to capture the full girth of Doyle's tone. "Because the bass is really used as a midrange instrument, the guitar is working the low-end and high-end frequency ranges. We're actually running two DI channels to capture the subbass and three mic channels for the highs and the mids. I like to run three microphones so I can run a full stereo spread. So instead of bringing the actual volume of the guitar in and out, I can bring the spread of the guitar in and out so that I'm not altering the volume at all. Whether it's a nice tight sound in the middle of the room or it's a wide spread-out sound, I can control the overall impact of the instrument without compromising the volume."

McLaren is using an EDI direct box that features built-in amp emulation to handle the subbass frequencies. "Because the EDI's are outfitted with speaker emulators, it sounds just like placing a mic right in front of a speaker when it's blended in. And what's really good about them is that I can take the lows down really low without having to worry about feeding back."

In addition to the two EDI direct boxes, McLaren is using two SM57's on two of Doyle's bottom cabinets for the midrange source, and an SM57, or something comparable, for the high-end source as well. "Since we're not carrying our own production, this setup allows me to run comfortably on any system we come across without peaking it out."

# Aleganding Magazine

Shell Laciots about her recording. And like over 110,000 project recordists who wead av every month, the's invested a lot of sime, e each product and money in her room Protect studies wner/operators own an average of \$151000 in equipment and are planning on buying an additional 32,900 worth of gear rhis year. And notedy sets in the way of when buying decisions project studio ov er/operators are the decisionmakers No. wonder project studio omercore-like pare noday's most powerful buying force. They are passionate about year, They have the money to buy, And they jet all their information from ads and arcicles in DO. no magazine - it's the only recording and sound magazine + har taiks chetr language

Leads

1991 AD Randar Store

## We define Project Recording and Sound

World Radio History

## EQ SHOPPER



## EC SHOPPER






Our Showcase Section Gives Manufacturers & Dealers the Opportunity to Expose their Products & Services to Every Recordist in the United States!

> Contact Christine Cali 212-378-0454



CIRCLE 49 ON INFO CARD



CIRCLE 9 ON INFO CARD

World Radio History



 2x speed recording 
 Index Recording and playing\*
 Defeatable copy prohibit and emphasis • 34 key, 2-way wired remote (RC620) "Available on CDR615 w/optional Wired Remote (RC620)

> SEVEN DAY CUSTOMER SATISFACTION GUARANTEE **CIRCLE 8 ON EREE INFO CARD**

· Parallel interface

· Front panel trim pote in addition to the level inputs





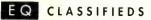
CIRCLE 8 ON FREE INFO CARD

ON FREE INFO CARD



Hinimum Shipping USA (Except AK & HI) \$7.00, up to 3 lbs. Add 60c for each additional lb. For ins. add 40c per \$100. @ 1997 8&H Photo - Video. Not responsible for typographical errors. Prices valid subject to supplier prices.

CIRCUIVE ON ERSE.INFO.CARD



### ACOUSTICAL PRODUCTS

**AcousticsFirst**<sup>™</sup> Toll-Free 888-765-2900

otuck St., Northampton, MA 01060

STUDY SOUND

**ENGINEERING IN** 

AUDIO SCHOOL

TECHNOLOGY COLLEG

SAE AUDIO COLLEGE

Tel. + 61-2-9211 3711

www.saecollege.edu.au

oleman

(516) 334-7109

WE BUY AND SELL

All work guaranteed. 415 546-0200

e-mail: da.audio@internetMCl.com

udio

**REPAIR SERVICES** 

DAT

REPAIR

#### Full product line for sound control Diffusors, Bass Traps, Sound **Barrier &** and noise elimination. Web: http://www.acousticsfirst.com The plain, simple & honest truth is that Auralex makes the best sound control products in the business-regardless of price. We lead the industry in every catagory, from speed of order filling to color choices to sonic performance to pricing. For more info, hit our extensive website or ask for Auralex products at major retail & mail-order vendors nationwide. You'll be pleasantly 58 Norotuck St, Northampton, MA01060 (800) 58 3 - 71 74 silent@crocker.com - http://www.crocker.com/-silent/ Acousticon Fabric Panels • Sound Barrier Isolation Hangers • A.S.C. Tube Traps Silence Wallcovering • WhisperWedge Melaflex • S.D.G. Systems • Hush-Foam R.P.G. Diffusors • Sonex • Sound Quilt surprised at just how easy and affordable it is to improve the sound of everything you do in your studio. USERS: James Taylor, Clint Black, Christopher Cross, Doane Perry (Jethro Tull), George Terry (E. Clapton), Ross Vannelli, Dennis DeYoung (Styx), Mike Wanchic (J. Mellencamp), Mark Lindsay (Paul Revere & The Raiders), Skid Row, JBL, Berklee College Of Music, Walt Disney Co., LucasArts, NBC Sports, Warner Bros., Paramount, Sony, Hitachi, 20th Century Fox, AT&T, Ensonia, Universal Studios, Manley Audio, NASA, the Lincoln Cen-**Our Phenomenal** ter, Pelonis Acoustics, Adaptec, NPR, ABC Radio Net-**LENRD Bass Trap** work, Shure, Macromedia, Pioneer, Maury Povich Show, ShowCo, Music Bakery, WhisperRoom, Kansas City Royals, the voices of Sports on Fox, McDonald's & Miller Brewing & many more. These people can afford Samble Ki any acoustical products on the market...they choose ours. Shouldn't you? Auralex Acoustics Inc. ★ 11571 E. 126th Street 🛧 Fishers, IN 46038-9415 World Wide Web: www.auralex.com ★ E-Mail: auralex@auralex.com Samples & Questions (317) 842-2600 ★ (800) 95-WEDGE ★ Fax (317) 842-2760 **Vocal Booths** Practice Rooms INC. 00111 **Control Rooms Broadcast Booths** SOUND ISOLATION ENCLOSURES Ph: 423-585-5827 Fax: 423-585-5831 E-Mail: whisper@lcs.net Web Site: www.whisperroom.com DAT TECHNIQUES Be smart. Get the service and turn around you can't get anywhere else! Let us rebuild that old reliable We make electronic drums deck at a fraction of the cost of for your project studio!! new. Over 50 models serviced. \*Sorry about the shouting 1-800-203-2151/1-941-275-0757 TRAINING/TUTORIALS **RIBBON MICS** http://home.dti.net/coley INTERACTIVE CD-ROM **Coles 4038** AUDIO TRAINING-The Best in the World Matched Pairs & Stereo Bars COOL SCHOOL Dibbon Mics INTERACTUS Sales, Parts & Service VOL 1 - HARD-DISK RECORDING Coles 4104F DAN ALEXANDER AUDIO REPAIRS VOL.2 = PRO TOOLS 4,0 @ The BBC "lip mic" used by ABC, BBC, CBS, CNN, NBC ANALOG GFAR OF ALL TYPES. COOL BREEZE **NO Voice Booth Needed** Mics and vintage gear a 20 year specialty. 800-729-691 9 WES DOOLEY

e-mail: coolbreezesys@ee.ne

http://www.coolbreezesys.com

World Radio History

(800) 798-9127 FAX (818) 798-2378

1029 N. Allen Ave, Pasadena, CA 91104

### DUPLICATION/REPLICATION SERVICES



www.andolaudio.com FREE LABELS WITH EVERY CASSETTE ORDER ROUND EDGE OR STANDARD NORELCO BOXES \$0.12 EACH<mark>andolaudio@aol.com</mark>

EuropaDisk

In-House, Full Service Manufacturing

sts With No Risks Whether you're a pro or just getting started, need bulk CD replication or a retail-ready package with custom graphics - why deal with brokers when you can work direct with our factory? Free catalog or quote: (800) 455-8555

Retail-Ready CD Packages · Fast-Turn, Bulk CD Replication 7"/45 & 12" Vinyl Records • Audio Premastering **Cassette Duplication** • Graphics Design

# EUROPADISK LTD.

75 Varick Street, New York, NY 10013 (212) 226-4401 FAX (212) 966-0456





WWW.EIGIDOCFRO.COM



World Radio History

### DUPLICATION/REPLICATION SERVICES





(818) 780-1222 (818) 346-2308 FAX COVERS/CASES & RACKS VITURE STUDIO F MixStation/02R Also available for Mackie 8•Bus mixers **Custom Design** and **Modifications Available** 800.332.3393 FAX 415.332.2607 Outside U.S. 415.332.3392 WWW.OMNIRAX.COM P.O.Box 1792 Sausalito, CA 94966 **Custom Console Desk & Studio Racks** Give your studio the ook of high end facili ies for less Our desk surfaces a ot laminated - we use red oak for a stom wood finish \$700.00 For brochure CALC: 800-254-7919 plus shipping or Mackie 24-8 (sh **ACOUSTICAL PRODUCTS** MICRO ROOM Silent Speaker System Record Guitar, Bass or ANY amplified inst. thru you amplifier SILENTLY. MICRO ROOM's isolated sound chamber contains: Shure SM57, Speaker and Auralex acoustic treatment. Like adding another room to your studio. Contact: Folded Space Technologies 770 427 8288 fspace@mindspring.com http://www.mindspring.com/~fspace World Radio History

AUDIO UPGRADES

of the cost. Also stock OPTO's.

914-256-0032

\*\*\*\*\*\*\*\*\*\*\*

MIC MODS

AUDIO UPGRADES 6410 Matilija Ave.

Van Nuvs, CA, 91401

# EQUIPMENT DEALERS **\***~**\***~**\***~**\***~**\***~\* LA-2A LA-3A OWNERS Before you by a new T4B optical attenuator, have it rebuilt at a fraction SAVE THOUSANDS OF DOLLARS **BUYING YOUR NEW & USED** ANTHONY DEMARIA LABS EQUIPMENT FROM US 94 STATE STREET • NEW LONDON, CT 06320 860.442.9600 • 860.442.0463 (FAX) DA88 UPGRADES carusomusi@aol.com Component level upgrades for mixing Don't Get Beat When you need equipment call and hear what high speed electronics 8TH STREET MUSIC (800) 878-8882 Philadelphia's Largest Musical Instrument Dealer!!! 8th Street Music, 1023 Arch St. Philadelphia, PA 19107 SPECIALIZED FURNISHINGS FOR YOUR Soundcraft Ghost Call for a FREE catalog 800-427-OUTSIDE U.S. 573-346-8549, FAX 573-348-2769 ACI - 5687 Precision Ct. - Osage Beach, MO 65065 www.argosyconsole.com info@argosyconsole.com Sound & thinkir The Best Prices, The Best Service

you'll ever find on ...

digidesign **ALESIS** 

and related products

541-386-2682

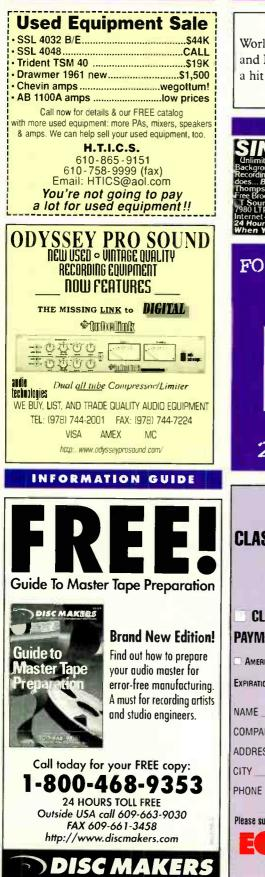
TECHNOLOGY COLLEGE

SAE AUDIO COLLEGE

Tel. + 39-2- 8912 0540

www.saecollege.edu.au

#### **REPAIR SERVICES**



HELP WANTED

## HOT YOUNG GUN WANTED

World's best sounding SSL/Studer Mixing-Recording Studio with 28 Gold and Platinum Albums seeks unknown genius mixing engineer preferably with a hit or two and a little clientele, to become the next super engineer.

# Call Phil @ 401.245.6080/401.247.0218



World Radio History

# 12 ISSUES OF EQ = 2,040 PAGES OF COOL STUFF = 714,000 MORDS OF TIPS AND TECHNIQUES = 1 HELLUNA GREAT HOLDAY GIFT!

# GIVE A GIFT THAT NEVER GIVES UP. GIVE EQ TO YOUR FAVORITE GEAR SLUT THIS HOLIDAY SEASON.

	- 1 m
Fill out the coupon and return it today	
Save Over 50% Off Newsstand Price!	
<ul> <li>YES, send my gift subscription(s) to the names &amp; addresses lister</li> <li>1 yr = \$24.95 (13 issues)</li> <li>2 yrs = \$39.95 (26 issues)</li> </ul>	d.
Payment Method:	
Bill Me Check/Money Order Visa MC Ame	ex
Card # Exp. Date	
Your Signature	_
Your Name	_
Gift Recipient	
Their Address	
City	
State/Prov Zip/PC	
Prices good in U.S. only. Canada add \$10 per year for surface; other countries add \$15 per year for surface; all add \$30 per year for Airmail. All non-U.S. orders payable in U.S. dollars by Visa, MC, Amex, or international money order only. Allow 4-6 weeks for delivery of first issue. In order for recipient(s) to receive notification in time for the holiday, please submit order by December 15, 1997; these subscriptions will start with the January or February 1998 issue.	
Mail Coupon To: EQ, P.O. Box 0532, Baldwin, NY 11510; Phone: 212-378-04	00;

ail Coupon To: EQ, P.O. Box 0532, Baldwin, NY 11510; Phone: 212-378-0400; Fax: 212-378-2159; E-mail: EQmagazine@aol.com; Web: http://www.eqmag.com

# Care and Feeding of Electric Utilities

There's more to getting juice than simply plugging in

### **BY MARTIN POLON**



It is almost a given in today's demanding recording environment that those who operate project studios, as well as commercial studios, tend to see themselves as "firemen" — dealing with concentrated "heat" from console problems, digital component compatibility, purchasing decisions, and other high-priority audio recording studio issues. Yet nothing is more important to the operation of any studio than the electrical utilities provided to it and nothing is more likely to be ignored in the face of the other various issues.

Whatever utility in any part of the country provides the electrical services, few studios are able to optimize and maximize the relationship between the utility user and the utility provider. There is nothing easy in today's merger-maniaed utility marketplace, and most customers default to the standard plans recommended by the utility.

Allied with the basic provision of power to the studio facility is the question of having the provided power secure from failure or contamination and at the best possible price. The following tips cannot help but to improve the quality of a studio facility's electrical service and its cost.

1. If a studio is new or new to its site, it is imperative to have an actual

meter read done by its electrical provider on the day occupancy begins. Most, if not all, utilities use estimated reads every other or every two monthly periods. That can leave accumulated charges from a previous user on the meter. Ask the utility to accommodate you by sending a meter reader to verify the start reading. Otherwise it could be several months before you actually know what your facility's power draw actually is and you could pay for accrued usage on the meter prior to the inception of your recording activities.

2. Consider shopping around for power service. With the deregulation of electrical utilities nationwide, alternatives to the historical electrical provider in your area are either in place or soon to be.

3. In some areas, there are also plans available that offer lower rates for night and weekend electrical usage. For many studios, this is when they are busiest and it allows for some savings in electrical cost.

4. If a recording facility is operated out of or in conjunction with a residence or with another business at the same location, the existing electrical service may be inadequate. This is a problem both in terms of available current capacity from the overall service to the residence and in terms of balancing the load with whatever goes on in the rest of the location.

Separate electrical incoming service allows for adequate service for recording in excess of the 100-amp or 200-amp maximum service found in many residences and small buildings. Just the presence of electrical fans, cooking, or washing — not to mention heating (motors and/or heat elements) and air conditioning — can compromise concurrent recording activities in the same electrical arena.

It is not an exaggeration to say that we have learned that each studio recording room must have exclusive claim to at least 100 amps or optimally 200 amps of service for power amplifiers, recording electronics, computers, air conditioning, lighting, electrical service for musicians equipment, etc. This figure allows for electrical load swings during a session without causing voltage and current swings as well. Of course, some rooms have so much equipment that even 200 amps might not be an adequate service.

5. A customer of an electrical utility can have instrumentation put on the AC incoming service to monitor the voltage swing over several 24-hour periods to see if other users are affecting the overall service. Similarly, oscilloscope-like test instruments can monitor for EMF (electro magnetic force) and RFI (radio frequency interference) pollution of the incoming AC.

In either case, the electrical utility will usually assist the studio user and may even provide the necessary test equipment and personnel needed to monitor the incoming service. If problems are found, the offending service can be removed from the "pole" or station transformer loop feeding the studio and/or capacitive and inductive filtering can be installed on the AC incoming feed line. This level of customer service frequently also includes finding a damaged or misdesigned component in adjacent electrical facilities or street lighting that is causing interference that can be picked up by sensitive studio electronics.

6. Some power companies are more technologically sophisticated than others and some are more savvy to special recording studio electrical needs due to the concentration of studios in certain cities (L.A., Chicago, Nashville, NYC, San Francisco, etc.). If your power company is reluctant to help, it still is imperative to perform the tests when a studio starts operating, when major changes have been made, and periodically to ensure quality of service.

Consulting electrical engineers will do the work for a not insignificant fee, but hopefully the local power provider can be coaxed into providing support. This all assumes that the studio has stand-alone electrical service and is not sharing service with other entities.

In an upcoming column, we shall see what the project studio operator can do to control and harmonize the AC input within the studio complex.

# **ACROSS THE BOARD**

continued from page 170

else you dig up. Now record it into any digital audio editing program and zoom way in to the bit level. Now pretend that you can zoom in until the difference between one level and one bit louder is one inch up on the graph and one bit lower in level is one inch down.

This is your step size for 16-bit. If the guitar level for that sample was halfway in between, the converter could only give you a value that was either one inch up or one inch down. If you were recording 20 bits, there would be 16 level choices between each inch mark. The accuracy is within a 16th of an inch. If you were recording 24 bits, there would be 256 steps between each inch boundary.

So, the resolution vertically is improved, which makes the sound reproduction quality better. In the other direction, left to right on the graph, if you increase the sample rate to 96 kHz, you are only doubling the resolution, but 24 bits increases the resolution by 256 times. Cool, huh!

EQ

Next month, the quiz.

# **AUDIO ALCHEMISTS**

continued from page120

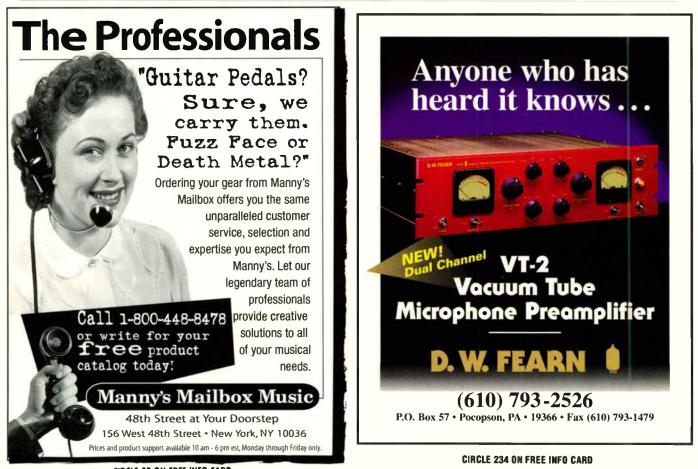
how hard we hit the tubes. On drums and just about any acoustic instrument, we drive the tube at a reasonable level, to warm the sound up a little while still keeping it clean. With electric guitars, we generally take the level down a little bit. Guitarists have their amps and the sounds they want. We just try to recreate it faithfully. For bass we like to use the Retrospec "Juice Box" DI. We'll bring one of those in and let the bass player use it. And in that case, we bring the signal into the mic pre and increase the output stage [i.e., rather than the input level] to get the signal to tape solid; we don't want to double-tube it too much."

Of course, not every setting allows time for a leisurely tweaking of levels. Soundcheck time has a funny way of shrinking, if not evaporating altogether. On the Big Head Todd show they recorded, Lettie and Papitto had just a 15-minute soundcheck. "Luckily we'd just done a show with them at the 9:30 Club in D.C., so we were familiar with their setup," says Lettie. "Also the band's engineer was fantastic. He not only gave us the set list and equipment breakdown, he also came out to the truck and went through the set list song by song to point out where the solos were, where different singers were featured, and things like that.

When preparation time is tight, or nonexistent, Audio Alchemists focus on getting good levels going to their multitracks before turning their attention to their 2track DAT master. As Lettie points out, "the 2-track master isn't going to mean a thing if they've got distortion on the master."

But even so, Lettie and Papitto have had a high success level with their live-to-2-track mixes. Clients often find them suitable for broadcast and don't bother remixing the multitrack masters. "With Big Head Todd, the Album Network didn't remix the project for broadcast. They used our live 2-track DAT mix, which we had put through an ART VLA tube leveling amp and Summit parametric EQ as the final production mix."

Even the club management, who'd made the duo reposition their cables so many times, was pleased in the end. "They were happy with the minimal impact we'd had there," says Lettie. "They said, 'Oh, any-time you guys want to come back and use the place for a remote, or if you got a show-case that wants to record, give us a call.' So it does work out. People are happier with you if you make their life easier."



# REINFORCEMENT WORKSHOP









# JANUARY 14-16, 1998

Where: Chapman University, Orange County, CA
When: January 14-16, 1998
Fee: \$695.00 (Includes workshop material and meals)
Join our respected staff from leading sound
companies and major manufacturers who are at the forefront in the development of high-end live sound.

# Gain access to EXPERIENCE

a collective total of more than 100 years of experience in the live sound industry. Learn sound systems operation with the finest live sound gear while working in small interactive groups. The workshop contains vital information on the live sound business, complete sound system set-up, live music mix system operation, and more!






This unique workshop offers a very special opportunity to learn from the pros. This is an essential experience for anyone who makes their living in live sound or works in a venue where quality sound makes the difference.

# Garl Fordary For More Information: Synergetic Audio Concepts 8780 Rufing Road, Greenville, IN 47124 • Tel: 800.796.2831 • Fax: 812.923.3610

- E-mail: brenda@synaudcon.com
- http://www.synaudcon.com

# The ADATs Are Stacked Against Me

Are you *really* getting all the bits you think you are?



#### **BY ROGER NICHOLS**

Last issue, I talked about used equipment. I left out the part about the used ADAT market that is starting to emerge. They used to be scarce as hen's teeth, but after the introduction of the ADAT-XT, the "vintage" ADATs started showing up in the want ads.

The reason I waited until this month is because I happen to be sitting in front of a stack of four ADAT M-20 20bit machines, which I'm using for a Bela Fleck tracking session. First impression says that after the introduction of the M-20, vintage ADATs will flood the used market. This could be good news for those of us who want to add 24-bit recorders to our ADAT stack. Yep, on top of these four 20-bit machines, I have two vintage (digital equipment more than two years old) ADATs recording eight channels of 24-bit audio.

Where am I getting this 24-bit signal to record, you ask? From a pair of Apogee AD-8000 24-bit analog-to-digital converters, I answer. (I actually only needed one, but two looks better in the stack and it makes everyone think I am serious about it.) From the 24-bit digital out of the Apogee I feed a pair of Rane PagRats. The PagRats split each pair of 24-bit signals into four channels of 16-bit information so that it can be recorded on 16-bit machines. Luckily, I just happen to have these 16-bit machines stacked on top of the four M-20's and the two Apogee AD-8000's.

The Apogee AD-8000 has option slots in the back that will accept future AMBUS cards. One card will interface directly to Pro Tools so that you can use the AD-8000 instead of the Digidesign 888 box. Others will connect directly to DA-88 or ADAT machines. The ADAT interface will have the PagRat software so

that you can perform the bit-split recording. These interfaces were not yet available, so I used the actual PaqRat boxes.

#### **BIT OFF MORE THAN YOU COULD ESCHEW?**

At this point, I would like to clear up some bit concerns. It is clear that more bits and higher sample rates are better. It is also clear that many people aren't always hearing what they think they are hearing.

There is a difference between the resolution of the recording storage medium and the resolution of the converters on the record and playback side. As an example, many DAT machines advertise 20-bit converters for A/D and D/A, but the DAT tape only records 16 bits of the information. If the 20-bit converters sound better. it is because they are doing a better job of producing the resulting 16-bit infor-

mation than the straight 16-bit converters did. A Turbo Porsche doesn't work as hard to go 100 miles per hour as a Geo does. It is the same kind of deal. I have had DATs sent to me with notes saving they were 20-bit DATs. Nope, sorry.

The M-20 ADATs were announced about the same time as the introduction of the TASCAM DA-98. Even sales reps

at trade shows told me that the DA-98 was 20-bit. It does not record 20-bit. but it does use 20-bit converters. Big difference.

The same thing has happened to me when using the Yamaha 02R. All of the digital ins and outs are full 24 bits. You can change the output resolution to be 16-bit, 20-bit, and 24-bit. It is very easy to hear the difference between 16bit out and 20-bit out when you have high-bit audio flowing in to the console digitally. When I finally had some 24-bit audio to play with, I kept switching the output between 20-bit and 24-bit. I didn't hear any difference. I then realized

that the 02R control room

monitor output only has 20-bit, 8x oversampling converters. My Apogee DA 100 was connected to the It is clear digital out, but they are only 20-bit. Just because the switch says 24-bit that many doesn't mean that is what you are going to hear without the proper converters. Basically, I had this 24-bit aren't al-Apogee stack, and I had no way of telling if it was any better, because I couldn't play it back — until the 24bit D/A showed up. Then it was amazing. It is true: once you've heard the 24bit stack, you can't go what they back. think they LAST LITTLE BIT

people

ways

hearing

are

bearing.

Another thing that comes up quite a bit are questions about the difference technically between 16 bits and 20-/24-bit stuff. The general consensus is that the difference between 16-bit and 20-bit is just the dynamic range and noise

floor; 16 bits have 96 dB, 20 bits have 120 dB, and 24 bits have 144 dB. If you are recording rock music or something else that is mostly loud, then you don't need the extra bits. Not true. Here is the way it works.

Let's say you record some really loud music with big bass, big sounding drums, blasting horns, and whatever continued on page 168

# Get Something More Than Just Great Sound from Neumann

#### SPECIAL REBATES AND NEW TLM 193 STEREO SET FROM NEUMANN

Engineers, producers, and performers all across the world demand Neumann microphones for the same simple reason: they are the best sounding mics available anywhere. Right now, however, we offer an additional compelling reason to buy Neumann. Purchase a new Stereo Set



of TLM 193 Large-Diaphragm Condenser Microphones (see rebate tag) by September 30th, 1997, and we will send you a <sup>5</sup>200 rebate plus an elegant and sturdy carrying case to hold both mics and accessories. Or, purchase a single TLM 193 in the same time period and we will send you a <sup>5</sup>100 rebate.

With a frequency response of 20Hz to 20kHz, dynamic range of 130dB, self noise of 10dB-A, and maximum SPL of 140dB, the TLM 193 offers superlative performance. For a limited time, you can own a Neumann—the choice of those who can hear the difference—for a truly exceptional price.



6 Vista Drive, PO Box 987, Dept. 218 • Old Lyme, CT 06371 Tel: 203.434.5220, Ext. 218 • FAX: 203.434.3148 West Coast Tel: 818.845.8815 • FAX: 818.845.7140

### Neuman**u** Canada

221 LaBrosse Ave., PTE-CLAIRE, Quebec H9R 1A3 Tel: 514.426.3013 • FAX: 514.426.2979



Offers valid through September 30th, 1997, only. To receive your rebate and carrying case, simply-send in your dated receipt along with the microphone warranty card(s).

CIRCLE 61 ON FREE INFO CARD World Radio History We Built It From Materials Like Carbon Fiber, Neodymium and Kevlar To Maximize Its Performance.

We Engineered It To Be The Most Accurate Way To Reproduce Sound In A Modern Studio Environment.

Introducing The Breakthrough JBL LSR32 Studio Monitor.

# Find Out Why There's No Other Speaker Like It In The World.



A Harman International Company © 1997 JBL Professional

World Radio History