PROFESSIONAL PROJECT RECORDING & SOUND

A

ompute

MAY • 1999

# **REVIEWS:**

Line 6 POD Opcode DATport

Biamp MSP22 Processor

cioTechniques

Galaxy CORE PA

Alesis MI Active Monitor Otari RADAR II HHB CDR-850 CD Recorder

> T 585 5230

HH 3-DIGIT

ا با برادا با السبية إ

IONS

ooks-Magazine/NG

Books-Blue -. 3.204-221108

4

World Radio History

25450 00000 2

arc

VISIT US ONLINE WWW.EQMAG.COM

From left to right: leff Balding, Dann Huff, and Megadeth's Dave Mustaine Drums

# **Times Infinity**

### And then some...

The Alesis **DM Pro**<sup>®</sup> holds 1,664 of the best acoustic and electronic kicks, snares, toms, cymbals, hi-hats, percussion, chromatic/tonal sounds, special effects and much more. For MIDI studios, pro recording facilities and performing percussionists, DM Pro has 64 programmable kits with up to 64 instruments in each. For triggering from pads and re-triggering from tape, you get 16 lightning-fast trigger inputs and 6 independent audio outputs.

There's more...64 voice polyphony and 20-bit digital resolution for superb realism, 24-bit onboard multieffects, including reverb, delay, pitch effects and more, plus a front-panel expansion card slot...add up to 8MB of user samples and sequences.

DM Pro. An infinite variety of the best drum sounds. Hear it today at your Alesis dealer, or call 800-5-ALESIS or visit www.alesis.com for more information on the world's most advanced drum and percussion tool: DM Pro.



CIRCLE 79 ON FREE INFO CARD World Radio History

© DM Prolis a trademark of Alesis Corporation Alesis Corporation 1633 26th Street Santa Monica CA 90404 800-5-ALESIS www.alesis.com



THE R

# grade DTRS MASTER TAPE after which DTRS system you use.



is introducing a completely new DTRS Master tape that is specifically designed to give you the ultimate performance from any DA-88 compatible digital audio system. DTRS Master delivers consistently lower block error rates (BLER) than other brands of tapes on the market — translating into fewer errors on your critical master recordings. BASF's specially formulated metal powder tape and super smooth surface prolong head life and stand up to the repeated shuttling and playback required in professional audio applications. A specially constructed ABS shell provides precision tracking and reduces risk of dropouts caused by static or dirt. Available in 30, 60 and 113 minute lengths.

### **EMTEC** Magnetics



Bistributed in North America by EMTEC Pro Media, Inc. 
 US 1-888-295-5551 Canada 1-800-817-4478 or visit our web site at www.emtec-usa.com

CIRCLE 12 ON FREE INFO CARD

# **The Final Word in Professional**



Save The Planet We've Get.

World Radio History

## Mastering is...



There. We said it. Right there, out in the open. No asterisk. No caveat. No "except where prohibited by law".

Introducing the dbx Quantum. The first mastering processor that offers a sampling rate of up to 96kHz, a true 48 bit digital signal path with 24 bit output, and the same superior dbx dynamics processing that's been processing the hits for more than 25 years. Quite a trio of features.



- 4 Band Multi Band Stereo Compression
- 5 Band Variable Q Parametric EQ
- Dual Mono or True Stereo Operation
- TYPE IV<sup>™</sup> Conversion System with TSE<sup>™</sup> Tape Saturation Emulation

And with the dbx TYPE IV<sup>™</sup> Conversion System already on board, your signal retains the analog warmth and character it started out with, plus the clarity and versatility demanded by today's digital standards. Our patent-pending TSE <sup>™</sup> Tape Saturation Emulation processing makes it easy.

You need to hear it for yourself. So get up and go to your pro audio dealer today. Your clients will be glad you did.



PROFESSIONAL PRODUCTS CIRCLE 09 ON FREE INFO CARD H A Harman International Company



PROFESSIONAL PROJECT RECORDING & SOUND **VOLUME 10, ISSUE 5** MAY 1999



#### ON THE COVER:

(From left to right) Engineer Jeff Balding, producer Dann Huff, and Megadeth guitarist Dave Mustaine sit in Emerald Studios' "The Tracking Room." Photo by Beth Gwinn.



#### FEATURES

#### GUITAR RECORDING SPECIAL Presenting EQ's third annual look at how to handle six strings in your studio. Stories include: PC QUARTERLY More tips and techniques on integrating a computer into your studio and how to use it properly. Stories include: • COMPUTER DESKTOP CLUTTER SOLUTIONS By Eddie Ciletti

- REVIEW: OPCODE DATPORT USB DIGITAL AUDIO INTERFACE By David Miles Huber......100

#### EQ LIVE

BAD RELIGION: TOURED AND TESTED By Steve La Cerra	
ROAD GEAR	
ROAD TEST: BIAMP MSP22 PROCESSOR By Wade McGregor	
ROAD TEST: GALAXY CORE PASX140 POWERED MONITOR By Mike Sokol	

#### TECHNIQUES/WORKSHOPS

JON GASS BIGGER IS BETTER By Bobby Owsinski	. 48
PERFORMING ENGINEER AS MUSICIAN By Michael Sanchez	54
CAKEWALK/PEAVEY STUDIOMIX TIPS By Craig Anderton	

#### COLUMNS/DEPARTMENTS

MI INSIDER: FRANKFURT MUSIC FAIR HIGHLI	GHTS By Craig Anderton	36
KURMUDGEON'S KOUCH: THE ART OF THE SE	TLIST By Al Kooper	10
BONZAI BEAT: NATHANIEL KUNKEL By Mr. E	Bonzai4	12
THE FEZGUYS: STREAM A LITTLE STREAM OF	ME By Jon Luini & Allen Whitman13	34
MAINTENANCE: PULTEC EQ 101 By Eddie Ca	il <b>etti</b> 13	36
FAST FORWARD: THE HOBBY STUDIO By Ma	rtin Polon15	53
ACROSS THE BOARD: SO WITHOUT FURTHER	DELAY By Roger Nichols	52
EDITORIAL	ROOM WITH A VU: MICHAEL WHALEN	30
LETTERS TO EQ	MICROPHILE: AKG DX 11	
EQ&A14	TECH TIPS: PANASONIC DA7	
PRODUCT VIEWS	EQ AUDITION: ALESIS M1 ACTIVE MONITOR	
	IN REVIEW: OTARI RADAR II	
FIRST LOOK: ART TUBE CHANNEL	IN REVIEW: HHB CDR-850 CD RECORDER	30
FIRST LOOK: ROYER R-121 MICROPHONE28	AD INDEX	31

EQ (ISSN 1050-7868) is published monthly plus Buyer's Guide in December by Miller Freeman PSN Inc., 460 Park Ave. south, 9th fl., New York, NY 10016-7315. Periodicals postage paid at New York, NY and additional mailing offices. POSTMASTER: Send address changes to EQ, P.O. Box 0532, Boldwin, NY 11510-0532. SUBSCRIPTIONS: U.S. \$29.95 for 1 yr. {13 issues}; CANADA add \$10.00 per year for surface; ather countries add \$15.00 per yr, for surface; All add \$30.00 per yr. for Airmail. All subscriptions outside the U.S. must be pre-paid in U.S. funds-by International Money Order, checks draw from a bank located in the USA Visa, Master Card ar American Express. Back-issues \$5. Printed in the U.S.A.



#### Up the value of your mic locker without dropping another nickel into it.

Pit an amateur with \$10,000 worth of microphones against the pro with a \$1,000 mic and the better recording will emerge from the latter corner, pretty much every time. How? Quite simply, pros use their ears.

The best engineers lean hard and often on their monitors to listen critically and tweak accordingly placing mics, setting gains, adjusting eq — getting everything dialed in before the first take.

Furthermore, a detailed, accurate monitoring system is what patches flesh and blood into the electrical system and provides a clear window to the sound at every step of the recording process. This is precisely why the best in the business agree that their monitors are the single most critical piece of hardware in the studio.

All of which is supported by the thinking behind NHTPro active studio monitoring systems. From exactly tailored near and mid-field radiation characteristics to totally new and innovative driver control circuitry, NHTPro systems embody all we know about high performance sound reproduction. Which, as anyone who has had the pleasure of hearing them will attest, is considerable.

To find out more, please visit our website @ NHTPro.com or call toll free 1-877-4NHTPro (464-8776).

by Vergence Technology. NHT is a registered trademark of the Recoton Corporati



w.nhtpro.com

A-20 Monitors



NHTPro's reference monitoring system. The ultimote in high-end sonics for project, production ond post studios. The A-20 combines remorkoble precision, detoil ond dynamics with reol functionality and useability.

A-20 Control Amplifier

Configuration: Modular self-powered neor/mid/for-field monitor. 2-woy 0", ocoustic suspension. Amplifier: 250w/ch continuous. 400u peak. <.4% THD 100Hz - 10kHz. Hum/noise: <10 dB SPL Monitors: Response: 40Hz - 20kHz. Peak output: 117dB. Magnetic shielding.

#### CIRCLE 43 ON FREE INFO CARD



Vol. 10, No. 5 May 1999

PAUL G. GALLO HERB SCHIFF

ANDY MYERS Associate Publish

TIM WETMORE Editorial Directo HECTOR LA TORRE

vecutive Direct MARTIN PORTER

**Executive Edito** ANTHONY SAVONA Managing Editor

CRAIG ANDERTON Technology Edi

STEVE LA CERRA, ROGER MAYCOCK (WEST COAST) Senior Editors

> **ROBERT GRANGER** Associate Edite

MICHAEL SANCHEZ, JANICE BROWN Editoral Assistan

EDDIE CILETTI, DAVID MILES HUBER, DAVID FRANGIONI, AL KOOPER, BOB LUDWIG, JON LUINI, WADE McGREGOR, ROGER NICHOLS, BOBBY OWSINSKI, MARTIN POLON, MIKE SOKOL, TIM TULLY, ALLEN WHITMAN Contributing Editors

MR. BONZAI Editor-At-Lorg

**MP&A EDITORIAL** Editorial/Design Consultant

CHRISTINE CALL Classified Sales Manager of pecialty Sales.

ALBERT MARGOLIS Midwest Regional Sales Manager Tel: 949-582-5951, Fax: 949-582-5015

DAN BROWN West Coast Regional Sales Manager Tel: 650-345-7199, Fax: 650-345-3899

MARSHALL MOSELEY Art Directo

> **MELISSA HALKA** Assistant Art Directo

**GREG GENNARO** Staff Artist

**Editorial Offices** 6 Manhasset Manhasset Ave., Port Washington, NY 11050 Tel: (516) 944-5940, Fax: (516) 767-1745 E-mail: eqmagazine@aol.com

#### PUBLISHED BY MILLER FREEMAN PSN, INC.

RIVA DANZIG Creative Director FRED VEGA Production Manager CRISTINA GALLO Marketing Manager CRISTINA GALLO Markeing Manager ANNETTE GOLLOP Circulation Manager Subscriptions: EQ Magazine P.O. Box 0532, Baldwin, NY 11510 tel: [212] 378:0449 emoil: circulation@psn.com Article Reprints: tel: (212) 378-0440 email: reprints@psn.com Administrative/Sales Offices 460 Park Ave. South, 9th Floor, New York, NY 10016-7315 Tel: (212) 378-0400, Fax: (212) 378-2160 Web sites: www.prosoundnews.com www.eqmog.com



EQ (55N 1050-7868) is published monthly plus Buyer's Guide in Decentier by Miller Freeman PSN Inc., 460 Park Ave. 5, 9th H., Nev York, NY 10016-7315. Periodicals postage paid at New York, NY and additional mailing officer POSTMASTER. Send additions changes to BQ, P.O. Box 0332, Boldwin, NY 11510-0332, SUB-SCREPTIONS: U.S. \$29.95 for 1 yr.; CANADA add \$10 per yr. for surface, other countries add \$15 per yr. for surface, All add \$30 per yr, far Airmail. All subscriptions outside the U.S. must be pre-paid in U.S. hunds by International Money Order, checka draw from a bank located in the USA Viso.

ManterCard or American Express. Back issues \$5. All product information is subject to change publisher assumes no responsibility for such changes. All listed model numbers and product are monutary registered trademarks. **Un** Miller Freeman Printed in the U.S.A.

EQ EDITORIAL

# Are We There Yet...?

The EQ tour bus is back in the garage safe and sound, enjoying some R&R, sipping vital fluids, and preparing for the next tour. Once again, the nation's highways are safe for every man, woman, and child.

EQ's Surround Sound Road Tour was an outright success. (I hope you've been following along on our Web site.) We hit five major recording and sound programs coast to coast, sharing and disseminating information on surround sound. The five programs — Peabody Conservatory, Baltimore, MD; Middle Tennessee State U., Murfreesboro, TN; Full Sail, Winter Park, FL; Conservatory of Recording Arts & Sciences, Tempe, AZ; and Citrus College, Glendora, CA - treated us royally. Their sites, studios, equipment, and personnel were all outstanding. Program members and faculty came out in big-time support and asked important, informed questions. The combination of pros and pros-to-be in the audiences kept discussions flowing on many levels.

Our Tour objective was to get out there with some of the best young and veteran recording minds in order to pose questions and share information. For example, how will surround influence and affect our musical future? What gear do we really need to create surround mixes? What are the "correct" speaker placements and calibrations? Do we need encoding/decoding? What's best for your music mixes --- point source, dipole, or tripole monitoring? Bass management? The questions flowed, and we believe we answered the call. After all, information sharing is EQ's reason for being.

Mike Sokol, contributing editor and engineer-producer (to know him is to love him...), was our seminar point man. No easy task considering the travel schedule, logistics, and the rapidly changing world of surround — the latest updates on speaker designations, DVD-A, Dolby Digital, and more came into us via e-mail on a daily basis. Despite being trucked and trailered across these United States during the month of February, the gear held up perfectly - much credit to Mike, who these days is "Mr. Surround."

Four manufacturers — JBL, Lexicon, Otari, and Panasonic — deserve special mention for sharing our surround vision and supporting the Tour with expertise, equipment, and resources. We installed the Lexicon DC-1 (2) processor, JBL LSR series monitors, Panasonic DA-7 console, and Otari RADAR II hard-disk system as the heart of our system. Everything worked brilliantly together. Those companies certainly walked the walk for this tour.

What now? We're taking a short break and then risking white line fever again with Phase 2. I am checking out more recording programs, so if you are on the faculty or are a program participant, drop me a line about bringing the EQ Surround Sound Road Tour to your door. You can write me at: EQ Magazine, 460 Park Avenue South, 9th Floor, NYC, NY 10016, or log onto www. eqmag.com, check out the site and then post an e-mail regarding the Tour. Manufacturers interested in sponsoring future tours should also contact us.

Surround sound is a new. exciting world that should be accessible to us all. It can open fresh, sonic vistas for us. EQ will be there to share the information you need to do the job right.

See you on the road.

-H.G. La Torre Executive Director

MAY 1999

# So you need a USB MIDI interface for your iMac, G3 or PC?



## We've got a solution for you.

**USB** is the new wave in MIDI and MIDIMAN, the leader in MIDI interfaces, has created it's newest MIDI product the USB MIDISPORT<sup>TM</sup> 2x2. The cross platform MIDISPORT<sup>TM</sup> is a 2 in / 2 out USB MIDI interface with true Plug-n-Play for PCs or Macs and requires no external power supply. For more information or to get your hands on a MIDISPORT see your local dealer or call MIDIMAN at (800) 969-6434.



USA: 800-969-6434 • www.midiman.net • info@midiman.net • UK: +44 1423 886692 • Germany: +49 7941 987000

#### CIRCLE 51 ON FREE INFO CARD

#### **READER SUPPORT**

I just want to apologize for Matt Fusello's letter that appeared in the March issue of *EQ*, concerning *EQ* selling out because you printed the article on David Lynch. Personally, I thought it was a great article, which definitely fit into the pages of your magazine. Apparently, Matt isn't familiar with all the fantastic soundtracks and independent music on which David Lynch works. If he were, I don't think he'd be so quick to judge.

I'll turn the tables, now, in a way that better illustrates what Matt tried to say at the end of his letter. Let's say Trent Reznor, an obviously well-known musician, decided to make a movie. I'm sure that more than one film or video magazine "geared for movie industry professionals" would pick up on it and write an article, and that its readers would find it as interesting as I found your article on David Lynch. Matt was off-base, and I'm sorry he criticized you when it wasn't necessary. Keep up the excellent work!

> Tim Roberson Knoxville, TN

#### **GENE BELIEVER**

I'm a record producer/studio owner/ singer/songwriter in Australia, and I just wanted to tell you how much I enjoyed and related to your editorial titled "The DNA of *EQ*" in the March '99 issue.

There is always the temptation to get a "real job." It's incredibly difficult making family, friends, and everyone else understand why we do this; that is, follow this insecure career/dream. I guess it's just something that you can only feel by being a part of it. Your editorial helped to make a few of my harshest critics see things a little differently. It helped make it easier for them to see why I'd prefer to earn less but be so much happier.

I gave up my day gig at the start of last year, and it's only now that I'm starting to make ends meet doing music full time. In that time, I've managed to make it to the U.S. to participate in a pop festival, do 160 shows in a club band, make two major studio upgrades that have made my studio a wonderful working environment, help, I'd like to think, get three bands who I produced signed to good deals with majors, survived a flood, buy an apartment with my long-suffering fiancé, and, almost at the same time, land myself a deal to release my own album in the U.S.

It doesn't mean that I can start planning to buy a house in the Hollywood Hills, but I've achieved more in the last 15 months by giving *everything* to music than I did in the 14 years before.

I'm sure there's a lesson in there somewhere.

Michael C via Internet

#### **COMES IN COLORS**

As a producer myself, it was really heartening to read Bruce Swedien's interview in your March '99 issue. I just finished (well nearly) an album. Throughout the sessions, I caught myself thinking of the degree to which, in most instances, the instinctive response was indeed "the way" things happened best (don't punch where you could play it from the top, for example). While some hyper-conscious, minute manipulation is an essential part of the recording process from start to finish, the "wholeness" that is achieved in the end (hopefully) seems to be governed more by inspiration than intentional design.

By the way, the condition Bruce alludes to of seeing colors when hearing sounds is called "synesthesia." In fact, this condition appears with taste, touch, and smell as well, it is definitely not a "disease." (My own mom can see the red frequency component in a black-and-white charcoal drawing, but that's a whole other story.) In short, the experience of art can be so encompassing that it has its effects on levels we can only dimly envision as they are occurring to us. With someone as technically proficient and indeed masterful of the nuts and bolts of recording and music as Bruce Swedien, to come out as such an instinctive person must give great faith to all of us who seek to straddle the everchanging line between traditional recording virtues and creative embellishment.

> Aaron Luis Levinson Kosherican Music Ltd. Philadelphia (-on-the-Delaware), USA

#### **HEAD DOCTOR**

After reading Steve La Cerra's April '99 techniques article on aligning analog tape machines using the Metric Halo Labs system, I'd like to add a few comments to further assist *EQ* readers.

First, Steve suggests using two edge tracks (1&8, 1&16, etc.), or second-to-edge tracks, while adjusting azimuth. In my experience, it always has seemed best to start with a pair of adjacent tracks in order to minimize the possibility of azimuth misalignment. For example, use tracks 2 and 3 on a 4-track tape machine, tracks 4 and 5 on an 8-track, 8 and 9 on a 16-track, etc. After you get the azimuth in the ballpark, you can choose a pair of tracks that are further apart for fine-tuning. If you are aligning a stereo cassette machine, you have no choice but to use the left and right channels — pink noise (via test tape) yields the best results.

Next, l reiterate: before placing a calibration tape on the machine, l strongly suggest cleaning and demagnetizing the heads, tape path, and tools.

Further, in the article's final paragraph, Steve discusses headwear problems. If you notice inconsistent level of the *high frequency* tones, especially on the edge tracks, the heads are worn and should be relappped (or replaced) before attempting any electronic adjustments.

While headwear decreases or destabilizes high frequencies, it also increases low-frequency anomalies. This is a particular problem with narrow format machines, which often have no low-frequency playback adjustment, resulting in a common misperception that noise reduction doesn't work. In fact, noise reduction systems require a more critical alignment than "no noise."

One final note: Most test tapes are full track and not "compensated for multitrack reproduction." For this reason, the lowfrequency playback level should be adjusted after first recording a bass sweep from 200 Hz down to 20 Hz. While either monitoring via repro head during record or afterwards on playback, note the peaks and dips. Pick a "center-frequency" somewhere between 40 Hz and 80 Hz that, when set to "0" VU on playback, symmetrically places the peaks and dips on either side of zero.

Now, go align your machines.

Eddie Ciletti Contributing Editor EQ magazine

#### CORRECTION

The April issue's Performing Engineer special had two photos misidentified: • On page 90, the picture of Sheldon Drake is actually of Frank Heiss.

• The picture on page 72 shows Dr. Walker (Ingmar Koch) on the left; he's the driving force behind the Cologne music scene. On the right is LL Nino (Si Denbigh), the co-developer of the Notron live performance MIDI sequencer.

### CAN YOU RECORD 24-BIT/96KHZ AUDIO?



The Yamaha D24 delivers multitrack recording for film, video and radio onto digital media with phenomenal clarity. And then the D24 lets you stretch or compress that perfect audio without changing pitch, so you can fit the soundtrack to your time

limitations. Plus you can cut, copy and paste audio to and from any point on the disc with 0.1 frame accuracy and zero quality loss. All for just \$3499 MSRP. (What else would you expect from the people that made digital mixing affordable?) You can't do any of that with your



D24 records to virtually indestructible MO (Magneto Optical) discs.

tape-based recorder. For more information on the Yamaha D24, contact a Yamaha Commercial Audio Dealer, call (800) 937-7171 ext. 643, or visit our web site. You can do that—and you should.





www.yamaha.com/proaudio/index.htm 01999 Yamaha Corporation of America, 6600 Orangethorpe Avenue, Buena Park, CA 90620

#### CIRCLE 39 ON FREE INFO CARD



### NEVER BEFORE HAS SO MUCH POWER BEEN SO AFFORDABLE.

It's time for you to make the move to digital mixing. Analog mixers just don't offer the performance, features and sound quality required for today's digital recording and 5.1 surround mixing environments.

The Panasonic DA7 digital mixer gives you 16 mic channels with up to 24 channels of analog or digital 1/0 in ADAT, TDIF or AES format; 24-bit audio quality; moving faders and automation for less than you thought possible.

Quite a remarkable feat, but it's what you have come to expect from the company with more digital experience than anyone. In fact, Panasonic set the standard for digital recording years ago with the SV Series of DAT recorders.

So if you're still on the fence about digital mixing, we're certain the DA7 will convince you that now is the time to make your move.

DA7 With products like the SX-1 and DX1000 (the DA7's big brothers), and the SV Series of DAT recorders, Panasonic is truly taking digital further. (Below-the DX1000 digital\_console.)

"The DA7 is extremely musical and easy to use in any recording environment. It offers a sound, warmth and punch that make it truly unique."

Greg Ladanyi, producer/engineer Jackson Browne, Don Henley, The Violets, Fleetwood Mac, Jody Davidson

> DA7 And many magazine editors have raved about the DA7's exceptional sonic quality, intuitive user interface, automation and affordability. (Some editors even bought the DA7 after the review!)





Right product. Right time. Right price. Right now. DATA

DA7 Don't just take our word for it. World-class producers, including Greg Ladanyi (pictured left) and Denny Purcell are using the DA7 for their high-profile projects.

> "I could not have done my last four major 5.1 projects without the DA7."

Denny Purcell, producer/engineer Reba McEntire. Colin Raye, Spaghetti Westem, Joe Cocker

### Only \$170 a month!

We've made it affordable. Now you can own a DA7 with our incredible 36 month, no money down, \$170/month lease-to-own program.\* See your dealer for details or call The Associates at 1-800-526-8638. Make your move to digital now.
\* Program subject to customer credit approval and acceptance by Associates Commercial Corporation.

# Taking Digital Further. Panasonic

Broadcast & Digital Systems Company

Call us to receive an informative brochure and reprints of the magazine reviews. Or simply visit our web site.

> 1-800-777-1146 www.panasonic.com/proaudio

#### HEAD CASE

I have a problem with my Sony DTC-D7. Some time ago, my DAT began to behave oddly. It wouldn't playback old recordings at all or record new ones without loud noise on playback. I opened it up and found that one of the two arms that loads the tape had fallen off. I managed to put it back, and it seems to be firmly attached.

The DAT is now recording fine on blank tape, but it won't completely erase previous recordings. Also, if a new recording is made over an old one, both of them are still there. When I push Play, sometimes I can hear the old one with that noise, but if at that moment I press Stop and than Play again, the new recording can be heard without any obvious troubles.

Is this problem due to this arm I "fixed" causing a kind of "azimuth" misalignment, or maybe is it something even worse (like a bad head)?

> LUX via Internet

Congratulations on being so mechanically inclined. I think these miniature DAT machines are technical wonders, but Sony did not design enough mechanical reliability *or* serviceability into them. That said, what you need is an oscilloscope and a test tape. (The test points are labeled on the main circuit board as RF and SWP.) With them, you can precisely align the guide you restored to its proper place.

The trick is to lock the guide with the set screw located at the base *after* achieving the correct guide alignment. This is one of the most difficult tasks without fully disassembling the mechanism, and, even then, it's a bear. You need to have very fine tools — a set that would make a jeweler jealous!

Keep it up, and you'll be able to make a living at this!

Eddie Ciletti EQ Magazine www.tangible-technology.com

#### **'BASE MANAGEMENT**

Q I would like to learn all I can about equalization and its use. I have Steinberg's Cubase, and I'm still not satisfied with the sounds that I am getting from it. Can you direct me to some articles that would help me? What do you think about Cubase? Can it sound like the big-league studios or did I go in the wrong direction?

> Greg Cabrera via Internet

Cubase is a very cool application . with lots of power, but it will sound only as good as the waveforms and A/D converters you use for your workstation. If you're using the samples that are included on a generic consumergrade "Blaster-type" card that came bundled with your computer, then all the EQ in the world won't fix your mix. You need some professional outboard sound modules. Also, consider adding the Yamaha DSP Factory, which basically gives you the power of an 02R mixer on a computer card. Then you'll have the basic sounds and processing to work with.

If you're attempting to capture audio via the on-board A/D converters included with your PC or Mac, you're in big trouble. They're almost impossible to work with. Get an outboard converter from someone like Event Electronics or Aardvark (the Midiman Flying Cow is pretty decent and inexpensive). I just don't consider the line and mic-level preamps on an OEM sound card worthy of any production using more than 8 bits.

Finally, good production techniques using decent mic preamps and microphones, good compressors, and a highquality reverb are all required. Just because you've got a digital workstation doesn't mean you can ignore all the basic steps to good production. Plus, remember that all audio mixing takes place in the gray matter between the ears. If you can't do a decent mix on an analog console with 8 or 16 tape tracks, then all the computer power in the world won't "fix your mix." The machinery is just the tool of your craft, nothing more or less. Granted, they can be pretty fancy and expensive tools, but you are the craftsman. When you know how all the various tools work and can make them do your will, then you're a true audio engineer. Mike Sokol

> JMS Productions Hagerstown, MD

[Steinberg also replies: How you get your sound into the computer is where the music begins. This means that, if you are serious about sound, you need the best converters possible. Steinberg recommends professional cards like DSP Factory, MindPrint En-Voice preamps, Lexicon Studio, etc. Cubase VST then does the best possible processing of 24 bit /96 kHz with internal resolution of 32-bit floating point for highest dynamics.

The beauty of this technology is that anybody can start with a cheap sound card and then grow with the quality of new converters, but still using the same tools, all while becoming familiar with the basic process of recording. —Thomas Wendt, Steinberg]

#### DRIVEN ONLY ON SUNDAYS


I am about to buy a small multitrack recorder and have narrowed my choices down to a used TASCAM 238 8-track for \$250 or a brand new TASCAM 424 mkII (4-track) for \$359. Both are analog units, of course, and I am tempted to buy the 8-track, though it may be 10 years old. Would this be a foolish buy? How well do such older 8-tracks hold up?

> Wilson via Internet

Fitting 8 tracks on 1/8-inch-wide tape is an engineering marvel, but it's not necessarily the most robust production media. I've done a few remixes in my studio from projects that were tracked on a 238, and while the sound was OK, there were a lot of dropout problems due to tape mishandling. So if that becomes your format of choice, you need to keep things really clean. I don't know if I would trust a 10year-old deck, especially since you don't know what it's been through, and, if the heads fail, you're toast. On the other hand, I don't know if I would buy a new analog 4-track deck either.

I did a review of the 424 mkII last year for EQ's sister publication, Gig magazine (212-378-0400), and while it was fine as a 4-track production tool, I think there are other creative options for musicians with a little more money. Akai, Yamaha, Fostex, TASCAM, Roland, and other manufacturers now make reasonably priced multitrack (4, 8, and 16) digital recorders using hard disk or MiniDisc as their recording mediums. Such mediums give you the ability to cut-and-paste edit, as well as to bounce tracks digitally without generation loss. Or, if you have access to a Pentium-level computer with a decent sound card

#### www.sweetwater.com



### Your complete satisfaction is our business.



sales@sweetwater.com 5335 Bass Road • Fort Wayne, IN 46808 (219) 432-8176 • FAX (219) 432-1758

great gear fair prices expert support

door to door delivery

excellent service

Your direct source for: recording equipment guitars, basses & amps honest opinions sound reinforcement keyboards monitors and more 800.222.4700

Music Technology Direct and the Best Value Guaranteed!

World Radio History

and a few gigabytes of free hard-disk space, you could add something like [Syntrillium's] Cool Edit Pro and a basic mic preamp. Then you could go to a dozen tracks or better, plus have lots of editing and creative options.

Still, it's hard to beat the simplicity of a 4-track Portastudio<sup>™</sup> and an acoustic guitar for playing with song ideas. So don't feel bad about the TASCAM 424mkII deck if that's how you'll use it.

> Mike Sokol JMS Productions Hagerstown, MD

#### WHAT'S THE BUZZ

Q I seem to have run afoul of an ADATXT problem that is turning out to be most dastardly. I'm dealing with an intermittent problem, since the symptoms seem to fluctuate between barely detectable to completely intolerable, an audible artifact on all eight tracks. I initially noticed the anomaly when procuring tom sounds on a real drum kit. The attack is OK, but, during the decay, a buzzing sound is heard. Creepy!

At first, only toms would yield the buzz — not snare nor kick. The double creepy alert was that tracks 1-3-5-7 have a different "buzz-decay" character than do tracks 2-4-6-8. Facts follow:

1. The problem seems to be on the Ato-D side of the chain, because tom tracks recorded on another deck play back fine in the problem deck.

2. I believe I have eliminated all chances of anything outboard as the culprit. (During the process of scientific control, different mics, cables, mic preamps, and even drums have been used. The method has been exhaustive, except for moving the deck out of the studio, which I am reluctant to do because the third deck is fine and, yes, they are all plugged into the same power conditioner. I even eliminated the conditioner and tried at least three 115v circuits.)

3. If you handhold the mic being used and pull it away so the ADAT doesn't have to deal with the decay of the drum, the anomaly is not heard.

4. The deck has been in to Alesis for service twice and I have sent a tape and descriptive letter. They indicated that they changed out the A-to-D converter and (Lord only knows why) they changed the ELCO connector. They said they could detect nothing wrong before or after the new parts were installed.

5. I found out they were using a drum machine rather than an acoustic drum, so I tried a drum machine while the deck was symptomatic, and no anomaly was heard. An immediate switch back to an acoustic drum, and boom — there was the buzz again.

6. Piano can now be added to the list of sonic signatures that cause a buzz.

7. If the deck is used to record, the anomaly is printed to tape and can be heard on (how does the ad campaign go?) 500,000 ADATS worldwide.

8. When the deck came back from service the second time, the problem could only be detected on track 7 and almost imperceptible at that. The buzz is now back on all eight tracks.

9. The buzz can be heard while the deck is in Stop mode and tracks are in Record Ready.

10. Deck two seems to be symptomatic, albeit darn near imperceptible.

Whew! I sure hope you have an idea or two, or should I say....Help me Obiwan Ciletti, you're my only hope!

> Rob Cimmarusti via Internet

The problem you refer to is the dreaded "D" problem, one that has plagued digitized audio "products" from their inception...

All digital audio products are mass produced, increasing their potential to be inconsistent. (See Eddie's March '99 column, "The Price of Maintenance.") You certainly did all the homework, including sending a tape. Since you've pretty much ruled out room, mic, and preamp-related causes, my guess would be clock jitter. This comes from the main system board. It might explain why the problem was inconsistent when the machine was returned to you. You might try running the machine with the cover off to see if "cool runnin'" seems to offer a temporary cure.

That Alesis could not replicate the problem is not a total surprise. They don't have a recording studio in-house, nor is it likely that each test bench is outfitted with a control-room quality audio system and acoustic isolation from other test benches. Tracking the cause of the problem back to the system board might be equally squirelly, and, if I'm wrong, then what else could it be? The only other test would be to put the XT in "analog" mode, so that the signal is not being digitized (when you are monitoring in Stop mode).

> Eddie Ciletti Manhattan Sound Technicians Now of St. Paul, Minnesota

#### **SNAKE HANDLING**

I just received my order for a 1/4inch-TRS-to-male-XLR snake to lay off the 8-track audio we have recorded, and discovered the company we ordered from made an error and shipped me a female-XLR-to-1/4-inch snake instead. When I called to complain, they said they were on back order and it'd be a week to 10 days before I see it. Not good.

You wouldn't just happen to have a male (pin end) XLR-to-1/4-inch 8-line snake laying around for rent, would you? I've got to get this music off right away (though now I guess it'll be next week) and I can't wait 5-10 days.

> Mark Ford Review and Herald Publishing via Internet

Are you really sure you don't want the XLR female-to-1/4-inch snake? The outputs on your Otari tape deck should be XLR males. This is how almost all audio gear is wired, with very few exceptions (the Bizarro universe of old Bogen PA amps being the only example of reverse XLRs that I can think of...).

Here's an easy way to remember your IN-ies from your OUT-ies: Look at the pins of the XLR male connector on a microphone. In the audio universe, the pins always point in the direction of signal flow - always. This holds true for tape returns, microphones, power amplifiers, equalizers, press mults...even AES/EBU connections. You get the idea. You wouldn't believe the number of times I've asked an assistant to lay a feed to the press box and they lay (and gaff down) 200 feet of cable with the ends reversed. So, let's all say it together in unison: "The XLR pins always point in the direction of signal flow."

> Mike Sokol Contributing Editor EQ magazine

# The First Integrated Professional 5.1 Monitoring System With THX<sub>®</sub> Approval

### No Off the Shelf Parts. No Off the Shelf Thinking.

The All-New JBL LSR Monitors are, quite literally, just that. Highlighted by a long list of performance-tailored components and customer-inspired features, they're like no other systems on the market today. The entire line, including the LSR32 3-way, 28P 2-way and 12P Subwoofer, is a technical triumph; resulting in new standards and performance levels for a rapidly emerging multi-channel recording industry.

### **Performance-Tailored Components**

Revolutionary transducer designs, optimized network topologies and innovative materials are some of the reasons why the LSR line is being hailed as 'the world's most advanced monitor'. JBL's all-new *Differential Drive®* woofer permanently dispels the notion that better linearity, higher power handling and greater dynamic accuracy are somehow an unobtainable, evil triangle. *Dynamic braking* produces truly accurate bass at higher SPL's with maximum reliability. Composite materials, including *Carbon Fiber* in the woofer as well as *Titanium* and *Kevlar®* in the high and mid frequency components, insures performance that is always optimally maintained.

### Not Just A Better Spec... A Better Monitoring System

While all companies boast about their specifications, JBL went one step further. To guarantee that every component of the LSR family worked together for optimal performance, LSR development employed JBL's unique 'system=engineered' design philosophy. Simply put: the entire line was researched and refined as one, with an overall performance goal in sight. What this means to you is a monitor and subwoofer that work together as a system; delivering stunningly uniform and accurate performance in both stereo and multi-channel applications.







LSR 28P 8" 2-way close field monitor with bi-amplification and active filtering.



LSR 12P 12" Active Subwoofer with Bass Management System. Carbon Fiber Composite Cone Dual Top Plate Dynamic Brake Coil Neodymium Magnet Aluminum Diecast Heatsink Düal Drive Colls Diecast Frame



H A Harman International Company

-Pira

To find out more about the revolutionary LSR Monitors, visit JBL Professional at www.jblpro.com

Double threat **Michael DeLorenzo**'s acting credits won him a role on "NY Undercover"... his musical gifts landed a recording deal. "The sound of this console is as good as any big analog console I've worked on." he says, adding "My producer **Peter Michael** and I were so surprised by the quality of the onboard dynamics and reverbs that we plan to mix the whole album without outboard gear."

-----

#### WHY GO DIGITAL?

Virtually everybody in this ad has worked on a Big Automated Analog Console. Motorized faders... instant recall of channel, aux, EQ and effects settings... the ability to polish every facet of a mix... It doesn't take long to get used to the fantastic creative benefits of automa-

tion. Now, at a tiny fraction of the cost of those Mega-Consoles, a whole new breed of affordable digital consoles promises the same automation convenience. Our Digital 8-Bus not only delivers better-than-big-console automation, but it's intuitively easy to use, and it has a warm natural sound—while maintaining the pristine sonics of 24-bit digital. CALL OR E-MAIL FOR A FREE VIDEO AND THE NAME OF YOUR NEAREST DEALER... AND FIND OUT WHY YOU SHOULD GO DIGITAL WITH MACKIE.



Lee Roy Parnell's upcoming Arista album may start a new trend in artist-producer-label communication. At every stage of each song's progress, mixes get modemed between Parnell's studio, producer Ed Cherney in Los Angeles, and Arista-Nashville president Tim Dubois' Nashville office on Music Row. (This won't make the airline industry too happy.)



Poke (above) and co-creator Tone's credits include "Allure." Will Smith's "Big Willie Style" album, and NAS' "It Was Written." Their opinion of our new digital mixer? "Making records on the D8B is for real. Tight mixes and we love not having to give up the bread it used to cost to get great sound."



Mad Jef's platinum credits include engineering and programming for the likes of Michael Jackson, Janet. Jam & Lewis. and Grammy winners Sounds of Błackness. Jef didn't expect much from the D8B's processing. His opinion after several mixes? "The onboard effects are so good I'm getting rid of a bunch of outboard gear."



**Naughty By Nature** cut and mixed the platinum album "Next" on their analog 8•Bus. so buying a D8B to mix their new release "19 Naughty IX" was a no-brainer. NBN's KG says the band avoided other digital mixers because they "mess with your sound."

North States

### TOTAL CONTROL. TOTAL CREATIVITY. AND DID WE MENTION...

"Sounds as good as an expensive analog console." We hear it over and over. From seasoned recording veterans. From new, emerging talent. Though musically diverse, the folks in this ad all have one thing in common: highly-tuned BS filters. If the Digital 8•Bus didn't deliver, they wouldn't be using it. Call or e-mail for a free video and the name of your nearest Mackie Digital Systems dealer. Get an in-depth D8B demo and prove it to yourself: Mackie's Digital 8•Bus simply sounds superb.



You'd think with more than 100 million album sales to his credit, we could have treated pop producer **Walter Afanasieff** better. But even his dazzling production credits and deposit at a local retailer couldn't land him a D8B until recently. Was the 9-month wait worth it? As Walter's engineer **David Gleason** says (in his inimitable British accent): "Walter and I both really love this desk."



Virgin/Nashville President/CEO Scott Hendricks has produced over forty #1 records. His newest commercial recording facility is built around a pair of Mackie D8Bs. With a 48- track Sony, 24-track RADAR, oodles of outboard gear, and Pro Tools 24 on hand, Arrowhead Studios' double-D8B 144-channel Mackie rig gets a serious digital workout.



Few know the evolution of recording better than Muscle Shoals legend **Jimmy Johnson**. He engineered hits for Otis Redding on a big-knob mono console, did the Stones' "Brown Sugar" on the first 8-track, produced Lynyrd Skynyrd on 24-track, and is now one of the first to own a Mackie D8B. Johnson says, "The sound I'm getting out of this console is phenomenal. Why did I have to wait so long to get it?"



antitude and a second sec

World Radio History

CIRCLE 17 ON FREE INFO CARD



#### ARTEMIS LAUNCHED

ADIE Digital Editing systems launched its new digital audio workstation, ARTEMIS, a system capable of 192 kHz editing and mixing, full surround sound panning, and configurable to provide up to 24 inputs and outputs. Specifically designed for applications that require large amounts of digital signal processing, ARTEMIS systems are supplied as fully configured,



rack mounting turnkey systems in a range of input/output configurations, from 8 to 24 inputs and outputs. The entry-level ARTEMIS system is equipped with 8 inputs and 8 outputs, and can replay 24 tracks of edited 16-bit audio. Twenty-bit analog conversion is built into the system and external converters are provided for by AES/EBU digital I/O on every channel. For additional information, contact SADiE, Inc. at 615-327-1140. Circle EQ free lit. #112.

#### **A DAC LIKE NO OTHER**

TOYS

GAIN

nalog Devices announces a 24-bit stereo audio DAC, a stand-alone solution that enables OEMs to meet the new 192-kHz audio sample rate standard for DVD players. Named the AD1853, this new IC combines proprietary data-conversion technology with a multibit sigma-delta converter core to deliver improved audio performance at every sample rate from 32 kHz to 192 kHz. The AD1853 is fully compatible with all known DVD formats and sample rates, and is backwards compatible by supporting the 50/15 µs digital re-emphasis intended for compact discs, as well as 32 kHz and 49 kHz Fs. For more information, contact Analog Devices at 781-329-4700 or visit their Web site at www.analog.com. Circle EQ free lit. #113.


#### **DEIFIED DISTORTION**

he Bixonic Expandora is a Japanese-made distortion pedal distributed in North America by Godlyke, Inc. It is housed in a unique cylindrical, brushed aluminum chassis with engraved graphics and it features gain, tone, and level control, an Effect Bypass switch, and an effect LED indicator. It works on a 9-volt battery or via an AC adapter. Other features of the Expandora are two internal DIP switches that are used to alter the unit's gain structure, as well as in conjunction with the Expandora's other controls, to yield a variety of distorted tones. Dynamically sensitive, the Expandora allows users to vary the amount of distortion by backing off on their instrument's volume control. The list price for the Expandora is \$229 and it comes with a one-year full parts and labor warranty. For additional information about the Expandora and other Bixonic products, contact Godlyke, Inc. at 973-835-2100 or e-mail them at godlykehq@aol.com. Circle EQ free lit. #114.

#### HAF YOU HEARD?

afler's P1000 Trans•ana compact single-rack-height amplifier is designed for broadcast studio monitoring and recording, headphone system amplification, surround sound applications, and paging systems. The circuitry of the system is based on TRANSconductance Active Nodal Amplifier topology, which operates the output stage with its full voltage gain, allowing the input stage to operate from a low-voltage regulated supply. The signal is then shifted up in level to the high-voltage section by the driver stage, which forms an active node at ultrasonic frequencies. For further information on the P1000 Trans•ana, call Hafler at 888-HAFLER1 or fax them at 602-894-1528. Circle EQ free lit. #115.

searcon



#### **GET THE POWER**

ower Technology has announced the availability of the 6.0 version of the DSP FX Virtual Pack PC DAW-compatible software effects plug-in package. Version 6.0 of the DSP FX Virtual Pack includes the latest three Direct X plug-ins, the StudioVerb, the Optimizer, and the Aural Activator from Power Technology. The StudioVerb is a Direct X software plug-in that provides a dense and warm reverberation sound, the Aural Activator is a spectral enhancer that adds high-frequency harmonics to the output signal, and the DSP-FX Optimizer is a mastering tool that combines a look-ahead peak limiter with dithering algorithms. Even with the addition of these three latest plug-ins, the DSP-FX Virtual Pack retains its retail price of \$299. A full demo of the Virtual Pack, including a free Multi-Tap Delay plug-in, is available at www.dspfx.com. For more information, contact Power Technology at 415-467-7886. Circle EQ free lit. #116.



#### **NEW AND IMPROVED NEATO**

EATO LLC has announced the release of the NEATO 2000 CD labeler kit, which includes a compact, one-piece NEATO 2000 CD label applicator. Also included in the kit is MediaFACE label design software, 66 color images suitable for backgrounds, templates for alignment of designs on labels, and sheets of jewel case inserts and CD labels suitable for color ink jet printing. Users who register their software also get a free sample pack of labeling and packaging materials. Price is \$29.95. For more information, contact NEATO LLC at 203-466-5170 and visit their Web site at www.neato.com. Circle EQ free lit. #117.




eutrik has introduced a new generation of the BNC connector. The new BNC series comes in three versions to cover all applications. The Neutrik BNC connector series offers a nonlocking "budget" friction-fit connector, and a push-pull connector for high-density applications. All three feature a comfortable cable clamp principle in which the cable is simply inserted into the plug and a machined nut is turned to complete the assembly and crimp ma-

chined contacts are inserted. This design virtually generates an absolute constant wave propagation resistance of 75 or 50 ohms, which is guaranteed throughout the connector into the mating chassis connectors up into the lower GHz area. For more information, call Neutrik at 732-901-9488. Circle EQ free lit. #118.







#### **MAGIC WERKS**

magic's Audiowerk2 is for the MacOS and Windows 95/98 platforms and is a cost-effective digital audio card complete with bundled Emagic software. The Audiowerk2 is based on the Audiowerk8 technology that offers analog inputs and outputs along with stereo digital 1/O (S/PDIF). The analog and digital inputs can be used alternatively, and the analog and digital outputs can be used both simultaneously or individually. Price is \$299. Contact Emagic at 916-477-1051. Circle EQ free lit. #119.



### **PLUG EXAM**

he Tone Plug from GTC Industries is an 11-function audio test generator, no larger than a standard microphone connector. The audio test instrument is capable of generating 11 distinct test functions for the rapid troubleshooting, analysis, and calibration of audio systems and components. Offering five uscr-selectable sine wave test tones at frequencies of 100 Hz, 250 Hz, 400 Hz, 1 kHz, and 10 kHz, the Tone Plug is phantom powered, requiring no batteries or external power supply. An additional five special-function test signals include a 40/2400 Hz signal for testing the VLF components of a system such as sub-

woofers, crossovers, and amplifiers; a short-duration, multifrequency pulse for adjusting time delays, reverbs, and echo units; and an amplitude sweep function for adjusting compressors, limiters, and tape levels. The Tone Plug has a suggested retail price of \$49.95. For more information, contact GTC Industries, Inc. at 630-369-9815 and visit their Web site at www.gtcindustries.com. Circle EQ free lit. #120.





#### **DIY RECORD PLANT**

ediaFORM's CD-3702 system delivers simple operation and unattended duplication of 100 CD-Rs. The CD-3702 provides unattended duplication of data or audio CDs and will detect defective blank media and place these in a separate reject bin. The CD-3702 is easy to follow, whether the user copies immediately from the keypad or uses more advanced features. The two-drive standalone system supports 8X drive, features one-button operation and Pro Audio Compare mode, and copies all current formats. Additionally, the CD-3702's job streaming feature simplifies the task of duplicating sets of CDs. For more information, contact MediaFORM at 610-458-9200 and visit their Web site at www.mediaform.com. Circle EQ free lit. #121.

#### **DEEP BASS**

guilar Amplification has introduced the DB 659, a bass preamplifier designed in the tradition of the DB 680. The tube bass preamplifier features all-tube gain stages, the Aguilar "Deep" switch, which allows users to fatten up bass and add lows to five and six-string basses, and a transformered (Jensen) balanced output. Other features of the DB 659 are the EFX loop with two push-pull pots, one for series or parallel operation and one for line or instrument level return, and treble, mid, and bass shelving filters. Aguilar's DB 659 retails for \$995 and comes with a 10-year limited warranty. For more information, contact Aguilar Amplification at 800-304-1875 and visit their Web site at www.aguilaramp.com. Circle EQ free lit. #122.





#### **DIVINE INTONATION**

C Electronic's new Intonator is a vocal intonation processor that features Pitch Correction, De-Essing, and a special Adaptive Lo-Cut Filter. The Intonator preserves vocals, allowing vibrato, initial intonation, and limited correction individually at 96 kHz internal processing and 24-bit resolution. The Intonator's design is based on TC's DARC-chip technology and has a unique window in which users can process one note at a time, a Pitch Window, and Analog Dual I/Os (ADIOS). The De-esser and Adaptive Low-Cut (ALC) filtering techniques allow the user to manipulate and refine the signal without compromising any of the original tonal characteristics. Price is \$1499. For more information, contact TC Electronic at 805-373-1828 and visit their Web site at www.tcelectronic.com. Circle EQ free lit. #123.

#### NONLINEAR ADAT EDITING

lesis's new solution for affordable nonlinear audio editing for the ADAT customer, the ADAT/EDIT, is now shipping, allowing users to add hard-disk editing and signal processing capabilities to existing ADAT systems. The ADAT/EDIT package includes the ADAT/PCR interface card, ADAT/EDIT audio editing software, ADAT/CONNECT audio transfer software, and all required cables for connecting ADAT to a PC. Developed specifically for users to combine the benefits of tape with the nonlinear world of hard-disk editing, the ADAT/EDIT is compatible with any model of ADAT from the original ADAT classic to the current generation of ADAT Type II machines. ADAT/EDIT is also compatible with popular audio editing software using standard WAV or ASIO drivers and the program imports and exports AIFF, SDII, and WAV files, as well as 24-bit audio from ADATs with singlesample accuracy. For more information, contact AlesIs at 310-255-3495 or visit their Web site at www.alesis.com. Circle EQ free lit. #124.



#### Affordable CD-R Recording Solutions by 😂 **MICROBOARDS CopyWriter A2D DSR 1000 Series** Copy existing or Dur one bütton, cost create original CDs effective duplication series with our new 1 to 1 Simple AT A THINK A On duplicator. sophistication The Copywriter D2D SP/DIF Ins & Outs, 0 will be available soon! PLANTER JBL

**N**CEDAR

2 drive expandable desktop CD

duplication and full color CD printing

all in one! Now with Macintosh and

**Cedar CD Publisher** 

Audio software support.

S O N I C

Web Site

111 .

....

U.S.A. Corporate Headquarters Phone: (612) 470-1848 Toll Free: (800) 646-8881 Fax: (612) 470-1805

 East Coast
 Ui

 Phone: (888) 215-3966
 Pi

 Fax: (610) 495-5437
 Fax

United Kingdom Phone: 44-1789-415-898 Fax: 44-1789-415-575

**Jam Session** 

MICROBOARDE

Your complete Macintosh solution for burning audio CDs!



#### CHAIRMAN OF THE BOARDS

Pedal-Racks' custom pedal-Board systems are the only boards to feature the patented folding rack system. Designed to be removed quickly and easily with a pin and snap ring design, the rack system folds open and closed to allow easy access to up to three rack-mount units.

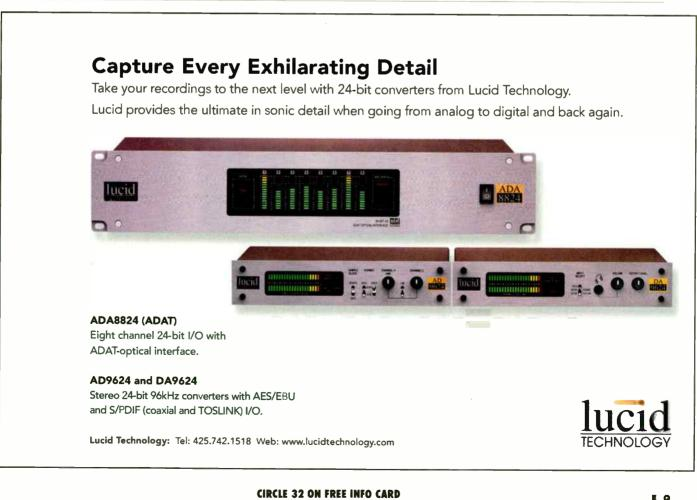


While standard boards are available without the rack unit (starting at \$175 for a 24x 14-inch board), most boards are custom-built to your specific needs and specifications. For more information, contact Pedal-Racks at 800-616-9444, fax them at 516-254-3567, or visit them on the Web at www.pedalboards.com. Circle EQ free lit. #125.

#### **CEDAR UPGRADE**

ust 16 months after its initial release, the CEDAR DCX declicker has received its first major upgrade. The DCX with Version 2 software saves time because it takes out clicks that previously needed a second pass, or even manual removal. All DCX declickers from serial number DCX-1-01294 include Version 2 software as standard. Owners of earlier units can return them to CEDAR Audio USA or their local dealer for a free upgrade. For further information, call CEDAR Audio at 207-828-0024 or fax them at 207-773-2422. Circle EQ free lit. #126.





World Radio History

### MASSIVE PASSIVE STEREO TUBE EQ



#### A PICTURE IS WORTH A THOUSAND WORDS...

Perhaps, but would photographs of our Variable Mu or VOXBOX have created their successes alone?

You have to hear this gear. You have to use this gear. Put your hands on the knobs and crank 'em.

Engineers who have already gotten hold of the MASSIVE PASSIVE have told us: "Why does it make everything sound so much better?", "It's organic and orgasmic.", "It's a f%#king powerhouse.", "It's unlike <u>any</u> other EQ.", "This is IT. The sound I've always dreamt of but couldn't ever get until now."

MANLEY

**GOT THE PICTURE?** 

Craig 'HUTCH' Hutchison designed these The MASSIVE PASSIVE monsters... is a two channel, four band equalizer, with additional high pass and low pass filters. "Passive" refers to the tone shaping part of this clever new EQ design not using any active circuitry. Only metal film resistors, film capacitors and hand-wound inductors sculpt the sound, kinda like a Pultec EQ on hyper-steroids, Super-beefy, hugelyhigh-headroom Manley all-tube make-up gain amplifiers deliver your tunes into the next realm. You'll need to experience this. Contact us for your nearest authorized MANLEY dealer.

MANLEY LABORATORIES, INC. 13880 MAGNOLIA AVE. CHINO, CA. 91710 USA TEL: (909) 627-4256 FAX: (909) 628-2482 emanley@manleylabs.com

http://www.manleylabs.com circle 18 on Free INFO CARD



# ART Tube Channel

ART's versatile processor can add some warmth to your tracks

#### **BY ROGER MAYCOCK**

For those of you in search of a tube preamp that "does a whole lot more," now hear this: Applied Research and Technology (ART) recently introduced the Tube Channel, a professional tube preamplifier, compressor, and equalizer that is neatly packaged in a 1U, rackmount design. In essence, the Tube Channel is exactly what the name implies - an additional channel strip, providing considerable flexibility for the recording engineer. In addition to conventional recording applications, the Tube Channel can be used as a DI box for instruments or integrated into live sound environments at FOH (front of house). The unit also fits nicely into voice-over, broadcast, and edit suites. and makes an ideal tool for anyone who uses a sampler extensively or records directly into a computer.


ART's new Tube Channel is a versatile tube recording channel that features individual circuits to provide a tube mic preamp, an optical compressor, and a 4-band, tube-based parametric EQ. Designed to be used with any digital or analog recording equipment, the Tube Channel accommodates both mic and line level signals. The Tube Channel is an ideal recording accessory for bypassing a mixer and patching directly into a digital recorder, and can also be a valuable tool for adding that warm, tube sound to a digital console. Comprised of two hand-selected 12AX7A tubes designed to yield a transparent sound quality, the preamp

features over 60 dB of gain, +48 V phantom power for use with highquality condenser microphones, and a 20 dB pad - ensuring that virtually any input signal can be optimized prior to feeding the recorder or console. For visually monitoring the amount of tube drive being deployed at any given time, the unit incorporates a unique tube character LED array.

The Tube Channel's optical compressor design is derived from the company's highly acclaimed Pro VLA. The optical compressor features settings for compression and limiting, selectable release times, an adjustable threshold setting, and output level controls. The compression ratio is 2.3:1 for the compressor and 6:1 for the limiter. Gain reduction is displayed via a four-segment LED array. The unit's 4-band parametric EQ section provides selectable high and

low shelving filters with two midbands, which sweep from 20 Hz to 20 kHz. The mid-bands overlap from 200 Hz to 2 kHz.

Of particular note, 1/4-inch insert points are available between each of the Tube Channel's three processing sections. These inserts provide direct outputs from the preamp and the



compressor for signal routing flexibility. These inserts also enable each processing section to be isolated for in-

> dependent usage or to change the order of the processing sections. As an example, you can easily place the EQ before the compressor.

The Tube Channel sports a black faceplate with detented rotary controls, VU output level metering, and its own internal power supply. On the rear panel, both 1/4-inch unbalanced and XLR balanced input and output connectors are present.

The Art Tube Channel could very well become the Swiss Army knife of the recording studio - providing not just a tube preamp, but also the studio essentials for shaping a variety of signals to improve the quality of your recorded tracks. After all, who can't benefit from an additional compressor/limiter or EQ from time to time? It's difficult to imagine a recording professional not being interested in this type of studio tool. Check out the Tube

Channel from ART.

Price is \$499. For more information, contact Applied Research and Technology, Tel: 716-436-2720. Fax: 716-436-3942. Web: www.artroch.com. Circle EQ free lit. #101.

TUBE CHANNE

# THE RIGHT BRUSH FOR EVERY ARTIST

As any artist will attest, the best microphone or instrument can either be the latest in state-of-the-art technology or a timeless classic.

AKG provides the best of both worlds, offering a full pallet of colors and textures, enabling an artist to fully express themselves with a single stroke of the right brush.

# C444 B/ULS

For over 25 years, this microphone has been the defacto standard for large diaphragm condensers. Switchable polar patterns, pads and low frequency attenuation make the C 414 B/ULS ideal for virtually any application.

# SOLID TUBE

Designed to combine the benefits of solid-state and tube technologies, the Solid Tube delivers an exceptionally warm tube sound while maintaining the reliability of solid-state gear.



H A Harman International Company

AKG Acoustics, U. S. 1449 Donelson Pike • Nashville, TN 37217 USA Phone: 615-360-0499 • Fax: 615-360-0275 E-mail: akgusa@harman.com www.akg-acoustics.com

#### CIRCLE 70 ON PREE INFO CARD

# C 414 B/TLII

Specifically designed for vocals, the C 414 B/TLII features a transformerless output and the legendary C12VR capsule that enable vocals to soar over the rhythm section without disturbing the microphone's pristine sound.

# *Royer R-121 Ribbon-Velocity* **Studio Microphone**

Yet another highquality project studio microphone enters the marketplace

#### **BY ROGER MAYCOCK**

Over the course of the past 9-12 months, it seems as though new microphones have been popping up everywhere - some from well-known companies, others from smaller firms. Companies such as Shure, which are primarily known as microphone providers for live sound applications, have introduced high-end studio pieces, while smaller firms have become closely affiliated with larger manufacturers to increase their market penetration, as is the case with GT Electronics and Alesis. Clearly, the prolific amount of new and innovative recording equipment has spurred a resurgence in every segment of the market, and, for those in search of new microphones, these are indeed good times.

First introduced last fall at the AES (Audio Engineering Society) show, Royer Labs has a new offering known as the R-121 ribbon-velocity studio microphone. Royer Labs is a small firm based in L.A.'s San Fernando Valley that was founded by David Royer, who serves as the company's chief engineer, and Rick Perrotta of Matchless Guitar Amplifier fame. The R-121 is Royer's first production ribbon microphone (the second is the Royer/Speiden SF-12 stereo ribbon) and is gaining popularity with several top studio creatives --- including Bruce Swedien, Ed Cherney, Sean Beavan, and Joe Satriani.

Designed to meet the demands of the studio environment, the R-121 exhibits a flat frequency response coupled with a well-balanced panoramic soundfield and an extremely low noise residual. The mic features a high SPL (Sound Pressure Level) with no internal active electronics to overload or produce distortion up to its rating of 135 dB. These characteristics make the R-121 well suited for handling the sharp attack

2

No. of the second second

Non-section of the section of the se

No. of the second second

R-121

transients of percussive sounds, as well as an ideal microphone for recording instruments such as brass, saxophone, or electric guitar. The heart

of the R-121 is its 99.99-percent pure, lowmass, 2.5-micron thick aluminum ribbon. The ribbon transducer assembly incorporates rare earth Neodymium magnets in a specially deflux signed frame. This design forms a powerful magnetic field while reducing unwanted stray magnetic radiation. Heat or humidity does not affect the ribbon element, and there is equal sensitivity from either the front or back.

Royer Labs claims the ribbon e l e m e n t ' s "smooth frequency response and phase linearity, coupled with sensitivity levels surpassing those of 'classic' ribbons, make the R-121 an ideal choice for digital recording." The microphone exhibits a consistent frequency response regardless of distance and an absence of high-frequency phase distortion.

The R-121 is designed to deliver a transparent, acoustical performance with a very high degree of realism. The microphone's figure-8 pattern yields a very natural ambience when used for room-miking applications, and or-chestral and choral recordings. The R-121 works very well for miking acoustic pianos, acoustic guitars, harp, or similar instruments, and is also a competent performer for a variety of overhead miking applications.

The microphone's finish is a burnished satin nickel. A matte black chrome finish is optional. Royer provides a protective wooden case and a mic clip as part of the package and makes a windscreen and shock mount available as optional accessories. Royer Labs provides a lifetime warranty to the original owner and, In the event of difficulties, will either repair or replace the mic as necessary.

For those of you interested in specifications, the R-121 weighs in at 8.6 ounces with dimensions of 6.13 inches in length and 1 inch in width. The unit's output impedance is 300 ohms at 1K (nominal), while its rated load impedance is greater than 1000 ohms. If you prefer, the R-121 can be optionally configured for an output rating of 200 ohms. The microphone has a frequency response ranging from 30 Hz to 15 kHz.

Whether you're looking for a new microphone to handle commercial broadcast or voice-over work, close miking situations, or any of the applications mentioned earlier, Royer Labs' new R-121 ribbon-velocity studio microphone merits close examination. You can never have too many microphones in your studio arsenal, and the R-121 is well worth checking out.

Price is \$995. For more information, contact Royer Labs, Tel: 818-760-8472. Fax: 818-760-8864. Web: www.royerlabs.com. Circle EQ free lit. #102. "It's no secret that I'm a big fan of classic tube gear. I've found that with the Peavey VMP<sup>™</sup>-2 and the VC/L<sup>™</sup>-2, I get the same vibe of great vintage gear of the past, with the reliability that has always been associated with the Peavey name. Way to go guys!"

Jamel

Check out Lee Roy Parnell's latest release, "Every Night's a Saturday Night," as well as his earlier recordings available on Arista/Nashville CDs and tapes. w w w . 1 e e r o y . c o m







VISIT US ON THE WEB www.peavey.com

ey Electronics Corporation + 711 A Street + Meridian, MS 39301 + U.S.A. + (601) 483-5365 + Fax (601) 486-1278 Pearey Europe + Great Folds Road + Oakley Hay + COR8V + Northants NN18 9ET + England Tel +44 (0) 1536 441234 + Fax: +44 (0) 1536 74722 + @1999 fig

World Radio History



# Know the Score

TV and film composer Michael Whalen uses his digital gear to handle his many projects

### **STUDIO NAME:** The Attic **LOCATION:** Boston, MA

**KEY CREW:** Michael Whalen, owner; Paul Rowan, studio manager

**CREDITS:** Whalen has scored nearly 200 dramatic and documentary television projects and several independent feature films, as well created new themes for HBO, ESPN, CBS, PBS, and most recently, Major League Soccer. His current CD on the EverSound label, *The Softest Touch*, is a solo piano album that features the theme from *Good Morning America*. His next album, entitled *The Shadows of October*, is a collection of chamber classical works scheduled for release on June 15th, 1999 on Arabesque Recordings.

#### **CONSOLES:** Yamaha 02R [3] and 01V **DIGITAL WORKSTATIONS:** Synclavier 9600 [System PCI 1.6.2] (768 MB RAM/96 voice]; Fairlight Series III System (16 MB RAM/16

voice); Digidesign Pro Tools 4 with 888 interface and Yamaha CD-R printer; Symbolic Sound KYMA and CAPARA 320 system SAMPLERS: Akai S-6000 [2] and Akai S-3000 [2]

SYNTHESIZERS: Korg Trinity Pro, Trinity Rack, Wavestation, O1/W, and M1R; Roland JD-990 [3], JP-8080, MKS-70; Doepfer Modular, Waldorf Wave (32 voice), Waldorf O, Waldorf Micro, Wave II XT, and Waldorf 4 Pole Filter; Nord Lead II and Modular Rack; Yamaha VL-1, TG77, EX-5R [2], GS-1, DX-1, TX-816, Formant FSR-1, QX-1, and KX-5; Kurzweil K-2500; MiniMoog; Studio Electronics MIDI Moog; Rhodes Chroma, Prophet-5 (rev. 3.3), Sequential Poly Sequencer, and Remote Prophet; ARP Quadra, Omni-2, and Pro Soloist/DGX **DIGITAL TAPE MACHINES:** Sony

PCM-7010 timecode R-DAT and PCM-2800 timecode R-DAT; TASCAM DA-88 [2] and DA-30 mkII R-DAT

**CASSETTE MACHINES:** Sony [2]; TASCAM 122 mkII

OUTBOARD: Lexicon 300, PCM-90, PCM-80, and PCM-42; Neve Dual Mic Pre AMPLIFIERS: Bryston 3B; Hafler Pro 1200

MONITORS: Genelec 1030A and 1031; Auratones

MICROPHONES: Neumann TLM-103; Shure SM57

**VIDEO:** Sony BVU-800 w/BVR-8203/4inch recorder player, VO-7600 w/RM-580 remote 3/4-inch recorder/player, UVW-1800 Beta SP recorder/player, and UVW-1600 Beta SP player; Panasonic S-VHS recorder/player

VIDEO EDITING SYSTEM: Avid Express w/Apple G3 Mac and After Effects graphics package

**MISCELLANEOUS:** Brainstorm Timecode Refresher; Sony 25-inch monitor, LCD 16:9 video projector, 20-inch monitor, 25-inch television, and 13-inch television **PIANO:** Yamaha G Series 5-foot, 7-inch piano; Lester spinet piano (Granny Whalen's)

**GUITARS:** Fender Stratocaster w/Roland GK-2 synth pick-ups and Seymor Duncan humbuckers, Strat (stock), Roland Gui-

tar w/hex pick-up Synclavier interface **PERCUSSION:** Yamaha Recording Custom Drums; Zildjian Cymbals; Paiste Gongs; LP Congas and toys

EQUIPMENT NOTES: Michael relies on his NED Synclavier as his main controller and sequencer. States Whalen: Nothing else sounds quite like it, and, with all the changes they've made to the software recently, it is as fast as anything out there. I've checked out all the alternatives, and they just can't compete for doing music and sound design to picture. For inspiration, I turn to my pair of Yamaha EX5's. My first major synthesizer was a huge Yamaha DX1, and I've just been in love with the Yamaha sound ever since. The architecture is great, and it's extremely fast to work on. STUDIO NOTES: Whalen continues: After putting together several rooms, I learned to keep things open, friendly, and livable. You don't want your clients tripping over equipment and cables, and you don't want to stick the technology in their face. You want them to feel like the human is always in control - not the machines. I kept that in mind when designing my current studio, and clients really seem to have responded well to it. EQ



# UTILITIES RECORD The biggest thing in wouldn't even samplers fit on this page

DATA

PLTCH/A

ILTER

CREATE PROG

DELETE PNOG

TRAST

CURSOR

AKAI projessional

NTIPL

• Up to 128 Voice polyphony

AKAL

I'ENORY O Multis 0 Progr 24 Sa ples

75% Free

EDIT

PROGRAM

- Up to 256 Mb RAM
- Up to 16 outputs
- Multi-channel Digital I/O opt.
- .WAV File Format

The complete list of features is too massive to print here . . . so check out the big picture at your local Akai dealer.



www.akai.com/akaipro

6 1411

Akai Musical Instrument Corporation • 4710 Mercantile Drive • Fort Worth, TX 76137 • [phone] 817-831-9203 • [fax] 817-222-1490 In Canada contact Power Marketing • 372 Richmond St. W. #112 • Toronto, Ontario, Canada MSV 1X6 • [416] 593-8863

#### CIRCLE 02 ON FREE INFO CARD

# AKG **DX 11**

### A dynamic reverb mic with built-in spring reverberator

#### MICROPHONE NAME: AKG DX 11

**FROM THE COLLECTION OF:** Jan Paluchowski, Springfield, MA (originally from Warsaw, Poland)

PRICE (NEW): \$68 U.S., circa January 1969 TYPE OF MIC: Dynamic reverb microphone POLAR PATTERN: Cardioid

FREQUENCY RESPONSE: 50 Hz to 18,000 Hz MAXIMUM SPL FOR 3% DISTORTION: 114 dB or 100 microbars

**IMPEDANCE:** 200 ohms or 15,000 ohms (tolerance of 20%)

POWER REQUIREMENTS: 9 volts DC

SELF-NOISE: less than 22 dB (Filter 1954 DIN 45 405)

**DIMENSIONS:** 10-1/8 long x 2-1/16 wide x 1-5/16 thick (inches)

WEIGHT: 13.9 ounces

MIC NOTES: This AKG DX 11 dynamic reverb microphone holds the rare distinction of including a built-in spring reverberator. Reverb time could be continuously varied by the user from 0 to 2.5 seconds at 800 Hz (4 seconds maximum at 100 Hz). AKG provided a stand adapter (the SA 13) with the DX 11 because the mic was not designed to be handheld. In fact, movement of the microphone body caused mechanical vibration to the spring, resulting in an audible noise at the output. In spite of this limitation, the DX 11 could be seen in use by singers performing at clubs and cafes during the late 1960s and early 1970s. Output of the DX 11 could be converted from high-impedance unbalanced to low-impedance balanced by soldering an otherwise unused lead in the 5-conductor cable.

**USER TIPS:** Owner Jan Paluchowski states: I did not use the DX 11 in recording practice; the only testing I did was to plug it into my Nagra 4.2 and listen to it through headphones. The reverberation characteristic of this mic can be regulated, so I simply wanted to observe the sonic effect. Therefore, the only thing I can say is that I find it quite useful for reverb effects, added when recording a female voice on location, using a full-track, analog Nagra 4.2 loaded with QPSE (preamplifier for dynamic mics), running at 7.5 ips with Ampex tape.



# **Inlock the Power of DSP Factory with AX88**"!



The AX-Link Interface Connects to the AX88 and Other AX-Link Devices as Far Away as 25' (7.62M) from Your Computer, Wow! But up until now this power was locked away behind too few channels of home quality I/O. Not Anymore.

Fits any Available ISA or PCI Slot in

a Mac or PC. Uses

NO Software Drivers,

IRQs or Other Resources

Enter AX88<sup>™</sup>. Eight channels of input, eight channels of output, pristine sound, 24-Bit, PRO +4 levels, fully balanced, Word Clock, and more. Designed by AdB, in cooperation with Yamaha, as the analog front-end to DSP Factory.



The AX8-IF16W (pictured) Connects Two AX88s to One DSP Factory Card for a Full 20 Channel (16+2+2) VO Capability

Word Clock Synchronization Break Out Connector DSP Factory provides the same 32-Bit audio quality and digital processing power of the 02R mixing console used by thousands of professionals around the world to produce chart topping hits and film scores. AX88 gives you access to this power with the most transparent audio available.

The AX88, together with the DSP Factory and your choice of software interface, will turn your PC or Mac into a powerhouse professional, automated, random access recording and mixing environment, all for less than the cost of one ADAT<sup>®</sup>.

AX88 is available now. Visit our web site or give us a call today.

For ADAT equipped studios, check out LX88<sup>™</sup>.

AdB Digital www.adbdigital.com ax88@adbdigital.com 770-623-1410 770-623-1629/FAX

Easily Selectable PRO +4 dBu-10 dBV Levels Standard Equipment on Every AX88

Mains on Both XLR and Phone Eight 24-bit Balanced Inputs

OUTPUT

Eight 24-bit Balanced Outputs with

with Mains (1 & 2) Accessible on Rest (Phone) \_\_\_\_\_ and Front (XLR or Phone) Power, Fidelity, Flexibility. Unlock the possibilities of your next production today.

dB and AX88 are trademarks of AdB International Corporation Yamaha, DSP Factory, & O2R are trademarks of Yamaha Corporation Copying it 1999 All rights reserved. Specifications may change without notice

# Panasonic DA7

Getting in deep with some of the board's processing and automation functions

#### **BY BOBBY FRASIER**

**CREATIVE USE OF DYNAMICS PROCESSORS** Brick Wall Limiting: A limiter and a compressor are really the same device. When you set the compression ratio above 6:1, you enter the realm of limiting. Let's do a quick review of what happens in a compressor. A compressor will let your signal go above a selected threshold at a given ratio. In other words, if you set your threshold at -20 dB, and your ratio at 3:1, for every 3 dB of signal above -20 dB, 1 dB of gain will pass through the circuit. Your meter will then read-19 dB, since you've added 1 dB of gain above your threshold. With the same settings, if your singer hits a peak of 12 dB above your threshold, only 4 dB will be sent through. Your meter would now read -16 dB. By setting higher ratios, particularly the maximum ratio of • (infinity): 1, you greatly limit the signal from going above your selected threshold. By setting your threshold at -1 dB, and your ratio at •: 1, you have now limited the signal to 1 dB above -1 dB, or a maximum of 0 dB, no matter how much signal you feed the limiter. This is good for setting maximum levels when recording digitally. No worries about "overs," and we all know how painful those can be ... Soft Knee Compression: The compressor is one device that, in most instances, should be used and not heard! The DA7 has 42 onboard compressors. The default settings for the compressor are 10 ms Attack Time, 100 ms Release Time, -20 dB Threshold, and 1:1 Compression Ratio. This attack time can "clamp down" on a vocal, causing the vocal to pump. Increase the attack time to the 100-125 ms range. Start your compression earlier by bringing your threshold down slightly lower than you would normally use. If your compression starts at say, -30 dB, try going down to -33 dB or -36 dB. Then, by using a mild ratio of 2:1 or 3:1, you will more closely emulate a soft knee compression, producing a much smoother gain reduction. Try

increasing your release time to 600–800 ms as well. To smooth your signal even further, add similar settings on the Master L/R output, or the bus when recording. Using this multiple detector technique results in a smooth, natural, easy-to-mix compression.

#### **CREATIVE USE OF DELAY**

Drop a Track Back in the Pocket: If you have a lead guitar player on top of the beat, a bass player behind the beat, or drum machine clinically on the beat, use delay to drop these performances back in the pocket. The DA7 has 32 separate onboard delays. By delaying the instrument that is on top of the beat, you can salvage a performance. If an instrument is behind the beat, use de-

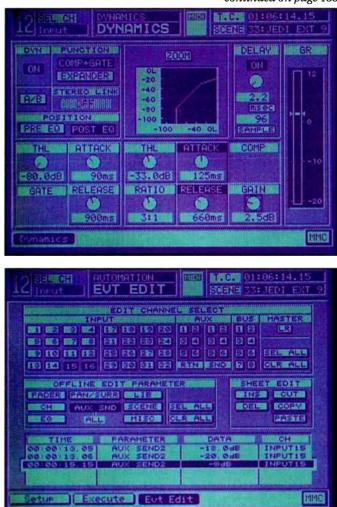
lay on all the other instruments to bring the performance under control. If a drum machine sounds too much like a drum machine, use a little delay on the snare to "pull the groove back." Please use this technique sparingly! Conversely, if you wish to push the beat ahead slightly, do so by delaying the kick drum back a few milliseconds. Experiment to get the feel you are looking for.

#### AUTOMATION AUX OFF

Here's a cool tip for turning aux sends off, on a per channel basis, when using automation. You can use the Event Editor to perform this task in the following manner:

As you are

recording your mix, note exactly where you wish to turn the aux send off, via the Timecode field in the upper right hand Taskbar Area. Stop the automation, save your mix in the Automation Set Up Window, then turn the automation off. This will allow you to get to the Event Editor. Go to the Event Editor (it is the third window of the Automation Window Group) and select the channel or channels you wish to work on. Then select AUX SND in the Offline Edit Parameter area. You can select all or individual auxes. Now the aux send information you have recorded shows up in the EDLstyle event edit list. Scroll down to the Time/Parameter/Data/CH area, and highlight the entire row of any event. Press continued on page 133



SCREEN GEMS: (Top) Panasonic DA7 Dynamics screen. (Bottom) DA7 Event List screen.

## 32 Channels. Built-in MIDI. Solid sync. All together. Now.

### Introducing Dakota, Montana, Sierra & Tango24

The superintegrated digital audio, MIDI, and sync solution, now with 24-bit analog performance!

TANGO

TANGO

#### MONTANA

SIERRA

#### SIERRA

Dakota expansion box with 8x8 MIDI and SMPTE I/O

#### Dakola expansion card with 16 more audio channels, ADAT 9-pin sync output, and video/word clock sync

Superintegrated DAKOTA PCI soundcard

- ADAT lightpipe I/O 16 channels of 24-
- 2 channels S/PDIF audio (coaπ or optical)
- low-latency MIQLI/O
- ADAT 9-pin sync input Ultra-efficient bus-mastering PCI interface vith scatter gather DMA SoDA (SMPTE on Digital Audio) True hardware chaselock to the ode

States and a state of the



### Professional multichannel A/D & D/A converter system

- 8 analog inputs and 8 analog outputs
- 24-bit resolution with 128x oversampling converters
- Frequency response ±0.05dB, 20Hz-20kHz
- S/N ratio (EIAJ) 105dB
- Dynamic range 105dB A-weighted
- + 4dBu or -10dBV signal levels (selectable per channel)
- True differential balanced signals on professional <sup>1</sup>/<sub>4</sub>" TRS jacks
- ADAT optical in/thru/out and word clock in/out
- · Connects to any soundcard with ADAT lightpipe I/O

30-day money-back **GUARANTEE** VISA


TANG

TO ORDER or FIND OUT MORE 800.928.3236 outside USA 603.448.6283 www.frontlerdesign.com



Dakota, Montana, Sierra, Tango24, Zulu and SoDA are trademarks of Frontier Design Group, LLC. All other trademarks and registered trademarks are the property of their respective holders CIRCLE 81 ON FREE INFO CARD **World Radio History** 

# Frankfurt Music Fair Highlights



It's that time of year where we once again dust off our "Fine Messe" pun and present the best from Frankfurt

#### **BY CRAIG ANDERTON**

It's big, really big: 2044 companies, 96,000 visitors, and what appears to be zillions of products — it's the Frankfurt, Germany Musik Messe. Although the show occurred shortly after NAMM, there was still lots of new gear coming out of Europe; besides, Messe provides a chance to catch up on some of the items missed at NAMM. As to trends, the most obvious one is toward devices that provide live, real-time control, and techno is as big as ever.


Check out what Eurogearheads were lusting over. (Note: Owing to currency conversions, many prices are approximate and subject to change without notice.)

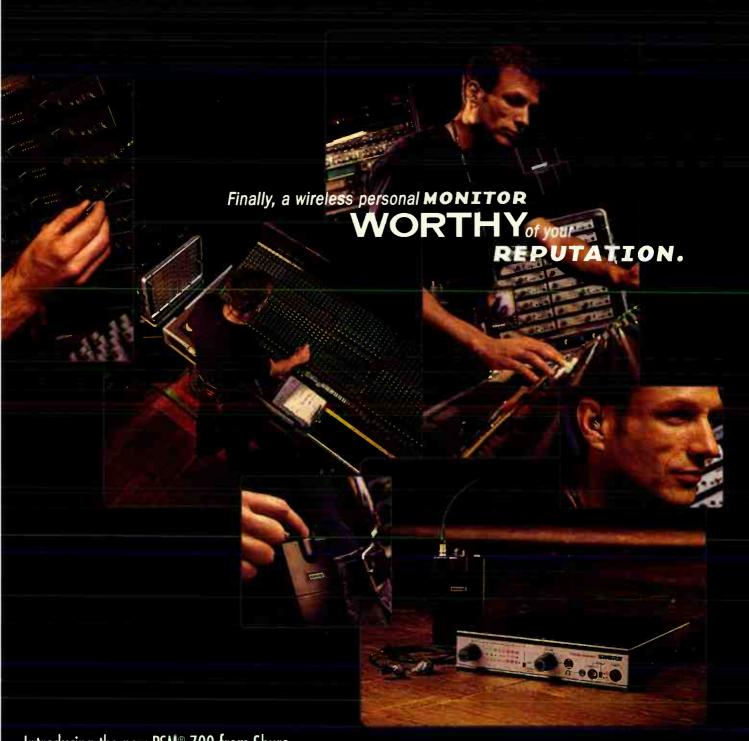
Alesis (tel. 310-255-3495; www.alesis. com): The price of the M20 8-track digital tape recorder, with 24-bit converters and numerous synchronization fea-

tures, has been dropped to \$4999. Allen & Heath (tel. 801-568-7660; www.allen-heath.com): Intended primarily for live use, the Icon digital mixer series boasts 10 ins. 4 outs. 2 stereo FX processors, and 2 master 10-band graphic EOs; every input has a noise gate, compressor, and 4-band parametric EQ. There are 127 "snapshot" memories, 9 "set" memories that chain snapshots, and 19 "venue" memories that include settings for the amp outputs and graphic EQs. Two versions are available: the DP1000 includes dual 300-watt amps, while the DL1000 has balanced XLR outs. Approx. \$1700. Clavia 727-519-9669; (tel. www.clavia.se): The wait is over: Starting this summer, Nord Modular software version 3.0 will be available for the Mac platform as well as Windows. System requirements are PPC hardware and system 7.5.3 or higher. Digigram (tel. 703-875-9100; www.digi-

gram.com): VX Pocket is a PCMCIAcompatible linear audio card with balanced, 24-bit, stereo analog in/out (with mic preamp) and stereo S/PDIF in/out. It works with Microsoft WAV or MacOS Sound Manager-compatible programs, and is designed to transform higher-end laptops into mobile audio workstations. Approx. \$750.

Drawmer (tel. 011-44-1924-378669; www.drawmer.com; distributed in the U.S. by Transamerica Audio Group, Inc., 805-241-4443): The DC2476 digital mastering processor is an all-digital, 24-bit processor with dynamic EQ, main 5-band EQ, 3-band crossover, 3band expander, 3-band bootstrap compressor, 3-band limiter, and 3-band tube modeling; I/O includes stereo analog XLR, AES/EBU, and S/PDIF, word clock, and MIDI. Approx. \$2500. Emagic (tel. 530-477-1051; www. emagic.de): EASI, the Enhanced Audio Streaming Interface, is a cross-platform, open standard designed to facilitate more efficient hard-disk recording. Emagic claims that EASI decreases the CPU load, provides multichannel support with sample-accurate synchronization, and simplifies software





#### Introducing the new PSM<sup>®</sup> 700 from Shure. 16 wireless stereo mixes. One solution. And more power to you.



At this stage in your career, you've heard and seen it all. All, that is, except the PSM 700 wireless personal monitor from Shure. The PSM 700 offers the agility of 2 groups of 16 compatible frequencies, giving you the power to create up to 16 stereo mixes simultaneously. The system is also available with our new E5 dual-driver earphones. These unique – yet universal – earphones feature Shure's Low Mass/High Energy™ drivers, with an extended frequency response for truly incredible sound.

Now everyone on stage can experience the benefits of Shure PSM systems: Touring-quality sound. Unmatched flexibility and control.

PSM 700. Master the art of the personal mix.

To find out more, phone 1-800-25-SHURE. In Europe, phone: 49-7131-72140. Outside Europe and the U.S., phone: 847-866-2200. Fax: 847-866-2585.

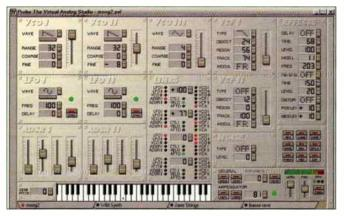


development by allowing tasks to be handed over to the EASI host. Also new: Logic 4.0, rewritten from the ground up, now supports 24/96 recording, sports a new user interface, and comes with 31 high-end plug-ins.

Fostex (tel. 562-921-1112; www.fostex.com): The VC-8 ADAT analog con-



Mil Productions Modulating 2.0



Synoptic Probe Virtual Analog Studio



Waves Pro FX Suite of DSP Plug-Ins

verter provides eight, 20-bit analog ins and outs and TOSLINK (ADAT or S/PDIF) in/out...The VM200 digital mixing console is a 20 x 8 console with 9 motorized faders, 100 scene memories, 50 EQ preset libraries, 2 FX processors, and 3 fader + 3 mute groups. The 20 inputs include 8 analog ins (4 with balanced XLR/phantom power), ADAT optical in, and 4 analog effects returns. Outputs are 8 bus direct ADAT out, as well as stereo L/R, FX 1/2, and aux sends 1-4... The VR800 digital multitrack recorder offers 8track simultaneous digital recording via ADAT optical interface, 16 additional tracks, 3.5-inch drive bay for hard drive/ZIP/MO drinoncomve, pressed recording, scrubbing, variable pitch, and 99 locate point memories.

Hughes & Kettner (tel. 847-439-6771; www.hughes-andkettner.com): In conjunction with Spectral Designs (designers of several VST plug-ins), H&K has Introduced the Zentera digital amp with dual 100-watt amps and dual Celestion Vintage 30 speakers. Using two SHARC floating-point DSP chips, the amp is said to model not just a finished sound, but the interplay that occurs among the various stages in a tube guitar amp. Whatever — it sounded great. Approx. \$2500.

Kenton Electronics (tel. 011-44-181-337-0333; www.kenton.co.uk): The Control Freak is an 0-channel, real-time MIDI controller (*á la* Peavey PC1600 or Keyfax Phat Boy) that can send any type of MIDI message. It has 8 sliders, 8 buttons, 128 user memories, and a two-line, backlit LCD (approx. \$599; the 16-channel version is \$899).

Korg (tel. 516-333-9100; www. korg.com): Optimized for DJ and other real-time control applications, the KAOSS pad is an effects processor that packs several effects, a 5-second sampler, and MIDI control into a tabletop package with a touch-sensitive, X-Y control surface. Sliding your finger across the surface, or tapping it, controls effects in real time; for MIDI, the horizontal and vertical axis can have separate controller numbers. It also features a mic input for real-time vocal control...The Triton workstation/sampler offers a 32 MB ROM set, 16 MB of sample memory (expandable to 64 MB), sample editing, tons of effects, dual polyphonic arpeggiators, 16-track sequencer with individual track looping, and "pattern play" where you can assign sequenced phrases to individual keyboard notes. Yeah, it's deep.

Mil Productions (tel. 011-33-474-025195; www.milprod.com): Modularing 2.0 provides a set of modular MIDI controllers for the MacOS, including sequencers, mono/poly triggers, arpegglator, MIDI delay, virtual keyboard, mixing controller, GM programmet for QuickTime instruments or external MIDI devices, synchronizer, etc. It's also easy to take a snapshot of the system and swap setups with other Modularing users.

SPL (tel. 011-49-2163-98340; www.splelectronics.com; distributed in the U.S. by beyerdynamic, 516-293-3200): Consisting of the Atmos 5.1 recording/mixing console and Brauner ASM5 mic array, this 3D surround recording system includes five Brauner VM1 mic capsules designed specifically for picking up acoustic sources in surround. The Atmos console includes matched mic preamps, motorized master gain controls, 5.1 surround panning matrix, and L/R and SL/SR stereo expander.



Synoptic (tel. 011-33-148-180572; www.synoptic.net): The Probe virtual analog studio for Windows computers includes a 16-voice analog synth emulator, 100-note arpeggiator, 17-track sequencer, effects processor, and vocoder. It responds to MIDI or concurrently running sequencers such as Cubase, Cakewalk, Logic, etc. All sounds can be recorded in real time to hard disk.

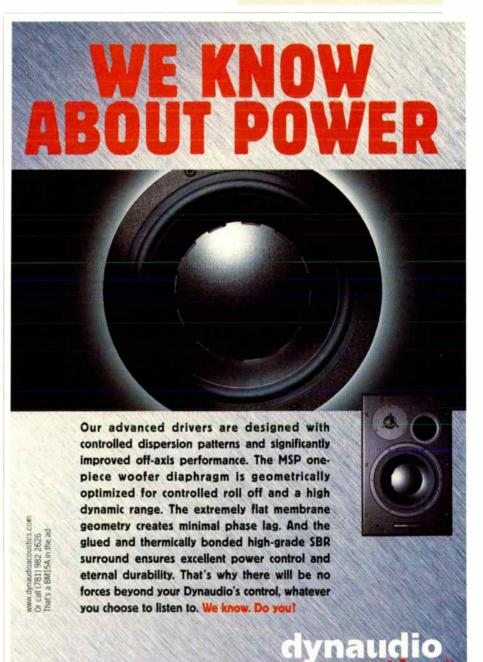
TASCAM (tel. 323-726-0303; www. tascam.com): The TM-D4000 digital mixer has 32 mono input channels (16 assignable to motorized faders) with 6 aux sends, 4-band EQ, and dynamics; inputs 1–8 are analog, while expansion slots for various interfaces (TDIF, ADAT, AES/EBU, or analog) are available for inputs 9–32.

TC Electronic (tel. 805-373-1828; www.tcelectronic.com): SPARK for the MacOS is a digital audio editor that integrates waveform editing, real-time FX (including time-stretching) with flexible routing, project file management, and playlist functions. It supports AIFF, Sound Designer, WAV, and Quick-Time file formats (up to 24/96), and handles VST plug-ins. It looks cool, too...The Intonator is a hardware vocal intonation processor/pitch corrector that also includes vocal-specific de-essing, adaptive low-pass filter, word clock input, MIDI automation, and audio-to-MIDI conversion that allows tracking the correction signal history. I/O consists of analog balanced, AES/EBU, S/PDIF, and TOSLINK/ADAT. Tracoman (tel. 954-929-8999; www.tracoman.com): The MAM SQ16 is a pattern-oriented MIDI sequencer designed for live performance - think TB-303. There are 16 steps per pattern, MIDI echo, 13 instrument tracks, and a DIN-24 sync connector for sync'ing up vintage analog gear (approx. \$599)...The VSR 3 vintage spring reverb is based on the Musitronics reverb springs used in early Hammond organs and ARP synthesizers. Packaged in a 1U rack panel, the VSR 3 also has a guitar input (approx. \$399)...The MAM DRM 1 has eight channels of analog drum sounds with individual controls for level, pitch, decay, bend, attack, FM frequency, distortion, and other parameters (approx. \$995). Waves (tel. 423-689-5395; www. waves.com): The Pro-FX suite of DSP plug-ins is now available for TDM digital audio systems. The bundle includes the UltraPitch, a 6-voice formant-corrected pitch shifter; SuperTap, a 6voice multi-tap delay for effortless rhythmic repeats and doubling; MetaFlanger for vintage tape-flanging and phase emulation; and MondoMod, a unique combination of AM, FM, and Rotation (panning) modulations. Price is \$700.

Xaudio (tel. 011-49-9562-921044; www.xaudio.de): An MP3 "dualturntable" DJ mixer? Yup, with mix, cue, and all the usual features, as well as Windows software for importing sounds. Yes, MP3 has now migrated from your hard drive to the local dance club.

That's it for now. Next issue, it's back to applications, techniques, and generally making mischief with today's gear.

Craig Anderton has just wrapped up a 50-city tour on digital mixing, and is hard at work on his next music project, which will be released in Sonic Foundry's ACID format. Check out one of his latest music production efforts at www.kac-cohen.com.



acours

## The Art of the Setlist



The setlist can make or break the gig so plan it right

#### **BY AL KOOPER**

I know what you're thinking — you're thinking what on earth does a setlist have to do with anything. Well, if you're in a band, it can make or break you. I've seen bands with hit records play a show and have people walking out the entire duration of their show — bad setlist! OK, OK — so tell us, Al, what makes a good setlist? I thought you'd never ask...

In the beginning, you must immediately knock them on their ass. Not for a long time either. Just come out, make a *big* impression and keep the audience from thinking you're just like everybody else. Just do it in three or four minutes. Then do a change-up, but keep it up or medium tempo — save your ballad for fourth or fifth. Energy is the key. If you're a solo performer, it's nice to break down the audience/performer wall, and have a sense of humor about what you're doing — it puts the crowd on your side, which is a good place for them to be. In a standup ballroom situation, talking to the audience is futile except to introduce the song with a title and a one-liner if you have one — let the music speak for you. The audience is standing and their legs don't wanna hear chatter, just rock.

So you've played four or five up-tempo tunes, and then it's ballad time. Give 'em your best one. Your momentum is *really* important up there. When we go out

with The Rekooperators, we try and play one long show at a club. Two sets are death for us because we have to build, climax. take a break, and start all over again. Give me that long steady build and a killer climax, and I'll leave ya with a satisfied crowd every time. By the end of the second show, we're horsemeat - physically and intellectually. Your closer is everything in your show. You can falter along the way, make an error in judgement or two, but if they're still there and you close with a wallop, it wipes out the bad stuff before it. I'm sure Lynyrd Skynyrd had a few nights where the daily grind produced a so-so show, but after "Free Bird"? A satisfied audience every time. And save that extra bit of strength to expound on that last song.

Keep ballads to a minimum, maybe two or three in a 90-minute set. Never begin or end with one. Good songs, of course, are *everything*. Good arrangements don't hurt either. But put them in the right

place or they'll get lost in a sea of mediocrity. The hardest setlist is one for a Blues band. You can degenerate into three-chord hell quite easily, and endless solos by each member of the band only works in jazz clubs or Phish shows. There are all kinds of blues songs: minor-key ones, Latin-beat ones, etc. If you just play a buncha shuf-

Make no mistakeorMake no mistakethabout it, it's not easy tobepump up after beingtein a fart-filled van forth13 bours subsisting oncaCheetos and room-didimwdtemperature beer, andorbefore you play. Butdayou have to saveplansomethingwd

for the show.

fles in a row, you'll end up in Buffalo. Nothing is more uninteresting than an uninspired set from a Blues band that is just going through the motions on their way to Los Angeles. Stevie Ray, Eric Clapton, and Steve Winwood have shown a great variety of style under the Blues banner — it can be done.

But if you're not having a good time

onstage, chances are the audience isn't either. And make no mistake about it, it's not easy to pump up after being in a fart-filled van for 13 hours subsisting on Cheetos and roomtemperature beer, and arriving an hour before you play. But you have to save something for the show. After all, that's why you suffer all the indignities — it's cause you love playing music. If you don't, and you're just paying the rent, the music sounds different. Trust me. So make sure everyone in your band loves the music and has their priorities in order or they'll ruin the fun for everyone else.

OK — I'm off my soapbox now — but, then again, I'm in a dream situation nowadays. I'm in a band where all the other guys play five days a week on national TV. You think they wanna take their weekend and go play music? Hell, yeah they do! And here's why: In our band, they get to play what they love to play — the TV show

pays the rent and the weekends are for *us*. We play what we want for the sheer joy of it with a mutual respect for each other and a carefully written setlist that takes the audiences concerns into consideration. It took me 40 years — but that's the ideal way to play music live. Hope all this helps — see ya next month.



#### 1.15" gold sputtered edge-terminated diaphragm Gold-plated jacks and connectors Power supply with tube "ready" indicator 30' double-shielded oxygen free copper multicore cable Birdcage shockmount Custom aluminum flight case

\$1199 MSRP

ADE IN AUSTRALIA

#### DISTRIBUTED BY



P.O. Box 4189, Santa Barbara, CA 93140-4189 Voice: 805-566-7777 Fax: 805-566-7771 E-mail: info@event1.com Web: www.event1.com

## READE MICROPHONE True Condenser Valve Microphone The New Gold Standard

What gave the best vintage mics their unmistakable warmth and richness? On a select few, It was special technology that allowed the diaphragm to be suspended in the capsule by its edges. Without a center wire, the capsule moves more freely, resulting in super smooth extended low frequency response.

The NTV brings this special approach to capsule design out of the price stratosphere and into your studio. And with it you get audiophile-grade components, an extra low noise twin triode ECC81 tube, and a custom Jensen" output transformer. Put it all together, and you have audio that is as clean and pure as it is rich.

#### Get the new RØDE NTV. And prepare to have your standards raised.

World Radio History

## Nathaniel Kunkel



PHOTO BY ED FREEMAN

A conversation with the producer/engineer behind Lyle Lovett's Grammywinning sound, as well as many others

#### **BY MR. BONZAI**

Mr. Bonzai: What is your favorite new recording gadget/ processor/tool? Nathaniel Kunkel: The new TC M3000 reverb. I sold my [Eventide] SP2016. What kind of gear do you have at home?

A Cuisinart Vari-Speed<sup>™</sup> blender. Same model as yours, l believe. Makes a great piña colada.

What personal rack gear do you carry around to sessions? Too much to mention. It's a sickness really. I need help. Do you have a favorite console? Either the SSL 9000 or the MAD (Musgrave Audio Design) Labs Neve VR. I love them both.

If you could only use one microphone, which one would it be? A Neumann U 67. What's the latest good news with digital? I don't think there's anything new really. It's just all starting to work like it's

96k and the new GML Digital EQ. Anything surprising in analog? I'm surprised to be using my 1/2-inch

Suspect: Nathaniel Kunkel

Occupation: Engineer/Producer

Birthplace: Los Angeles

**Residence:** Los Angeles

Vehicle: 1957 Chevy 210 wagon

Notes: Kunkel began apprenticing with George Massenburg before entering high school. Years of hard work as an assistant led to gigs with James Taylor, Linda Ronstadt, Little Feat, and his first solo recording and mix: Lyle Lovett's 1 Love Everybody in 1994, followed by Lovett's Grammy-winning Country Album of the Year, The Road To Ensenada. Kunkel's mix of Lyle Lovett and His Large Band - Live in Texas will be out this summer.

Kunkel is currently recording tracks for the upcoming album from Crosby, Stills, Nash and Young. Kunkel has also recorded Kenny Loggins's last two albums.

We met at Conway Recording in L.A. while Kunkel was engineering/co-producing debut artist Amye Williams, with guitarist/co-producer Dean Parks, bassist Lee Sklar, and drummer/dad Russell Kunkel.


supposed to. 'Though I am looking forward to seeing the Euphonix R1 run at analog ATR-104 2track (restored by ATR Services] more than my 88.2 digital set up.

What's your first musical memory? I remember being in the basement of our house when my father had a 4-track studio set up. He and Danny Kortchmar were working there. I also remember crawling underneath the console in the main room at L.A.'s Record One and sleeping.

Did you feel that you had a musical calling as a kid?

Musical, yes. I play drums as well, and have since I was about four. It wasn't until around 1985 that I got really into audio, though. In grade

school, I was very interested in technology and lighting, and when I would



SCENES FROM THE BONZAI BEAT: (left) Nathaniel Kunkel and (right) Amye Williams.

4 2





#### Hard Disk Recording

The Project II PCI card lets you record in 16 or 24-bit (dependent on software and interface) using your favorite digital audio sequencer. Thanks to Digidesign's Direct I/O, it offers the lowest latency with effects\* on the market today.

#### Professional Quality I/O

Choose Digidesign's 20-bit 882 20 I/O Audio Interface or the ADAT Bridge I/O for serious sound quality.

#### Sampling

The SampleCell II Plus PCI card is an incredibly versatile sound source featuring 32 voices, Control it with your favorite MIDI controller or sequencer. SampleCell II Plus comes with two CD-ROM sample libraries plus 32 MB of onboard RAM.

#### MIDI Sequencing, Editing, and More Logic Audio AV

from EMagic, specifically engineered for Project II, offers digital audio recording and editing, realtime DSP effects, MIDI sequencing, and professional scoring.

#### Mastering

Digidesign's award-winning MasterList CD is the professional mastering solution for creating one-off CDs or Red-Book standard CD masters for mass duplication.

#### **CD** Creation

The last piece of the puzzle. You get a high performance CD Recorder so you can burn, baby, burn. (Model varies by dealer.)

\*Monitoring with effects processing

# GreyMatter to Gold Matter

The Easy Way

#### INTRODUCING

#### The Project II Studio Bundle...

A complete solution from the leader in digital audio, Project II Studio includes the best of everything you need to take your music from concept to final CD master.

Upgradeable to our awardwinning Pro Tools\*| 24 total audio production solution.



#### www.digidesigd.com



A division of

Your Rules. Our Tools.

#### For more information or to schedule a tree demo, visit your nearest Digidesign dealer or call us at 1-800-333-2137, code 447.

1999. 882 | 20 I/O, ADAT Bridge I/O, MasterList CD, Digidesign, Direct I/O, Pro Tools | 24, Project II, and SampleCell II Plus are trademarks or registered trademarks of Avid Technology, Inc., or its subsidiaries or divisions. All other trademarks contained herein are the property of their respective owners. All features and specifications are subjected to change without notice.

#### CIRCLE 76 ON FREE INFO CARD



go on the road with my dad, I wouldn't leave Alan Owen [L.D. for Showco] alone. It wasn't until I met George Massenburg at the Complex that I really got into audio.


How old were you at that time?

[I was] 14 or 15. My dad was working with Bill Payne and George, scoring


films, and I was hanging out at the studio for the summer. The very next year, just before I got out of school for the year, I spoke with Greg Ladanyi on the phone. At that time, Greg and George owned the Complex. Greg offered me a job — running basically, but I didn't have a driver's license. I was just there,

and would do things like clean the snakes when they came in off the road, clean the connectors, and solder patchbays...poorly. There was a great technical staff there, and I learned how to wire and all that. Meanwhile, George taught me how to drive.

At that point, George was doing a lot



SCENES FROM THE BONZAI BEAT CONT'D: (left) dad and drummer Russell Kunkel and (right) Lee Sklar.



### No Matter How You Serve'em, Nothing Stacks Up Like A Meek!

There are hundreds of compressor limiters for sale in the world. Some offer extra knobs and facilities, yet all miss the fundamental point that a compressor was invented to produce a psychoacoustic effect of power and dynamics and not to perform any electronic protection.

Joemeek is a creative tool and meant to effect, not protect! So, no matter how you stack 'em, JOEMEEK offers a "world class vintage" sound like no other compressor on today's markot.

## JOEMEEK

#### **PMI Audio Group**

23773 Madison Street, Torrance, CA 90505 toll-free 877 563 6335 fax 310 373 4714 site www.pmiaudio.com emeil info@pmiaudio.com

PMI Audio Group Distributors of Professional Audio Products JOEMEEK • BPM Microphones • CLM Dynamics • MD Report



With high speed, low noise and low distortion electronics, the **VSM-1 Tube Microphone's** servo-valve topology and CAD's exclusive 1.10" Optema<sup>™</sup> Series capsule achieve extraordinary bandwidth with exceptional frequency and transient response.

In other words, it sounds big. Really big.

The new high performance VSM-1 Tube Condenser Mic from CAD.

For a dealer nearest you, call 1-888-702-7075.



www.cadmics.com

VSM-1

The future of studio recording has arrived.



of R&D for GML. At the end of the day, he would say, "Great, you go in there and mix because I have to watch the logic analyzer hooked up to the automation computer while it's working." He'd put a mix up and say, "Don't touch any of the EQ — go for it." I would mix and mix and mix.

What is the most important thing you learned from George?

As he used to say to me, "Use those things [ears] strapped to the sides of your head."

What was your first solo gig?

The first record I did solo was Lyle Lovett's *I Love Everybody*.

What's your secret to getting that great guitar sound?

Actually, my secret is not so much a secret. I just copped what George did on the first Lyle record we did. It was a C-24 on Lyle's guitar. I run the C-24 up the neck, not up and down, so your leftright is the floor and ceiling. His vocal mic is a large part of that sound, too. He plays and sings at the same time, and all of his vocals are keepers. I use a U 67 on his vocal. Because there is so much leakage, I don't really try to isolate the vocal and guitar. I just try to get a good blend going. I use the C-24 in M-S and fudge that around, making the guitar and the vocal sit right in an image. Russ: So how do you punch in vocal

parts?

You punch the guitar and the vocal, which is really difficult because Lyle moves, and a large part of it is just being in the same space. Move closer, lift the head of the guitar a little, or to the side, lift your head up.

#### How do you record a piano?

With a C-24 M-S. I open up the piano lid and move my head around inside the piano until I find a good spot. I note where the center of my eyes are and put the center of the middle capsule there. How do you mic your dad's drum kit? That changes a lot really. But, in general, most of my drum sound is Doug Sax's Sheffield microphones on the overheads. They are fantastic. I use a Shure BETA 52 on the kick, AKG 414's on the toms, and a Sennheiser MD-431 on the snare. I rarely use a hihat mic, but if I think I'll need one, I use a U 87 or something big like that. Room mics are either Neumann M 50's if I can get 'em or B&K 4003's. Could you point out one engineer who

has really inspired you? The man who designed the Golden



CROWD CONTROL: (Standing, L-R) Jim Cox, Russell Kunkel, Dean Parks, Nathaniel Kunkel, Amye Williams, Sarah Williams, and Mark Wilshire. (Foreground, L-R) Lee Sklar and John Nelson

Gate Bridge, Joseph Baermann Strauss — I find the Golden Gate inspirational. What do you listen to while you're driving?

KPCC public radio.

If you could go back in time before the birth of recording, what would you like to hear?

The "1812 Overture" during the first performance with live rounds.

Who are some great engineers working today?

Doug Sax and Gavin Lurssen.

Is there anyone in the world you would love to record?

That's a toss up. Either Jules Shear or the Tuvan throat singers.

Do you know any interesting business tricks?

Great people make any business or artistic endeavor successful and fun. Get the best staff.

Who is the most amazing artist you've worked with?

I just did a session for the handicapped children from Widney High School, who had a songwriting class. We recorded, overdubbed, and mixed in three days at Jackson Browne's place. They were the most amazing people. They loved singing so much; just being able to make music made them as happy as they could be. I learned a lot.

What makes a great producer?

Knowing that you can't do everything. Know what you do well, what you don't, and who does. Keeping in mind that it is your job to get the emotion and soul of the music to the listener.

#### Any advice for getting a good start as an engineer?

Only do it if you love it. There're easier ways to make a living. But if you are going to go for it, my only consistent advice would be to pay attention all the time.

#### What was the most valuable thing your dad gave you?

A drum set. Professionalism. Diligence. Commiting yourself and following through until the end. It means completing what you said you would do. In terms of records — when it's done, all that will be remembered is how the record sounds. That ethic is the one that has done me the most good in my job, because people know that it doesn't matter what the budget is — I'm always gonna give them everything I can.

What would you like Santa to bring you this year?

John X's wardrobe.

EQ






#### PCM-R500 Digital Audio Recorder

Reliable 4 Direct Drive Motor Transport; a Jog Shuttle Dial for easy operation; Super Bit Mapping® for near 20-bit performance; and balanced XLR Analog & Digital I/O. Eddie Ciletti in *EQ Magazine* said,"The Sony PCM-R500 is a great buy for the money...a big improvement for DAT users in this price class." Call 1-800-635-SONY ext. R500 or visit www.sony.proaudio.com.

©1999 Sony Electronics Inc. All rights reserved. Sony and Super Bit Mapping are trademarks of Sony.

#### SONY

#### Learn Audio Recording at the Conservatory Like Nowbere Else.



Not all Conservatory Graduates are Grammy Nominees. But this one is.

Andrew Garver Grammy Nominee 41st Annual Grammy's Mastering Engineer, A&M Records

The Conservatory of Recording Arts & Sciences is the only private recording school in the entire country authorized by Avid to teach

Multi-Studio Facility • Hands-on Training • Affordable Tuition Small Classes • 22 Week Master Recording Program • Internships Financial Aid to Qualified Students • Our Graduates are in Demand!



Pro Tools Course 135 in it's curriculum and internships. If

you're serious about starting a career in the music industry, the Conservatory is the place to make it happen.

#### CIRCLE 08 ON FREE INFO CARD

## Bigger is Better

Recording engineer Jon Gass reveals his R&B mixing secrets and how he gets such big sounds

#### **BY BOBBY OWSINSKI**

Babyface, Tony Rich, Mariah Carey, Usher, the Waiting To Exhale soundtrack...mixer Jon Gass's credit list reads like a Who's Who of R&B greats. And with good reason. Gass's unsurpassed style and technique has elevated him to an esteemed position among engineers working with the best of the best on some of today's most creative and demanding music. In this excerpt from my upcoming book Mixdown, Jon explains his totally

unique approach to mixing.

#### EQ: Do you have a philosophy about what you're trying to accomplish when you mix?

Jon Gass: Not really, I just go for it. I'm kind of a musical mixer. I think I try to find the more natural tones of instruments and maybe boost that direction and make everything sound natural as long as it still fits together. I always think of it as a layer cake or something, so I just kind of layer the thing.

Can you hear the final product in your head before you start? That is, do you know what you're going for?

Yeah, I can. I know some people push up just the drums and work on them for awhile, but I start with everything on and I work on it like that. The reason is, in my opinion, all the instruments are going to be there sooner or later, so you might as well just get used to it. And I think that's also what helps me see what I need to do within the first passage. That's when I start picturing. So it doesn't take me long. How do you go about building your mix if you have everything up?

I really start searching out the frequencies that are clashing or rubbing against each other, then I work back towards the drums. But I really try to keep the whole picture in there most of the time, as opposed to isolating things too much.

So what's your approach to EQ? Do you just go through and look for things that are clashing?


Essentially, yes. If there are two or three instruments that are clashing, that's

probably where I get more into the solo — if I need to hear the whole natural sound of the instrument. I'll try to go more that way with each instrument unless there's a couple that are really clashing, and then I'll EQ more aggressively. Otherwise, I'm not scared to EQ quite a bit.

How long does it take you to do a mix? A day and a half is perfect. Two days is long.

What's your approach to compression?

I'm pretty light on compression. Individual tracks, pretty light. Just really to add attack on acoustic guitars, electric guitars...stuff like that. Mostly on things I want to poke out of the mix. If the stuff's EQ'd and layered right, you don't really need to do a ton of compression on the stereo bus. If the thing's laying right, at least with R&B, it just kind of sits there.




GASS MAN: Engineer Jon Gass has worked with some of the biggest acts in R&B, including such artists as Babyface, Mariah Carey, and Usher.

## Learn to Mix with the

The world's biggest educator in audio and multimedia is coming to America, and when it comes to the WOW! factor - it is hard to compare anything to the SAE Institute of Technology.

For three very simple reasons.

First, there are 27 SAE Institutes in 14 countries around the world. Our students have an impressive graduation rate leading to a high percentage of them obtaining professional employment. Only SAE makes it possible for students to transfer between any of our schools. Imagine starting in the US, moving on to London, Paris, Munich or even Sydney! It's all part of the better SAE education system. Currently there are over 12.000 students at SAE!



(And only us)



Second, we teach the whole person. Our practical curriculum is designed for the individual student, we have more studios and facilities than any other audio or multimedia school. Our programs are standardized throughout the world, each SAE Institute adapts its courses to fit in with local market needs. There is no chance of a class of 30 being taught mixing in cramped conditions not at SAE!

Third, we offer fully recognized qualifications, with our accredited Sound Technology Diploma\*\*, the Multimedia Producer Diploma, the Bachelor of Arts (Honors)\* degrees in Recording Arts and Multimedia Arts that lead to Masters and Doctorates. Graduates of SAE have the opportunity of a paid internship with the Walt Disney Corporation. Our programs are industry recognized and widely respected since 1976.



For more information and a free color catalog call any of these centres of educational excellence: New York (212) 944 9121 Nashville 1-877-272 8346

Lundon Paris Singapore Sydney Athens Auckland Zurich Milano Stockholm Hamburg Rotterdam Amsterdam Munich Geneva Melbourne Frankfurt Vienna

Tel: 1-877-27 AUDIO

\* In exclusive educational association with MIDDLESEX UNIVERSITY - LONDON



CIRCLE ABOM TREESINFO CARD

www.sae.edu

\*\* In cooperation in sound engineering with



(Total practical education)

YOU.

When you're talking about layering, do you mean in terms of frequency or level?

Frequency. My ears have always been sensitive to frequency clashing, even back when I played in bands. I didn't know why, but frequencies onstage would drive me insane. Too much bottom maybe on the rhythm guitar amp clashing with the bass amp or something.

Do you add your effects right from the beginning, or do you wait until you

have everything balanced out and then add them?

As I go. I hardly ever use long hall or long reverb effects programs. I use a lot of gear, but it's usually for tight spaces. Sometimes it doesn't sound like I'm using anything in the mix, but I might use 20 different reverb-type boxes, maybe not set for reverb, though, just to create more spaces. You may not hear it in the mix, [but] you can feel it.

How do you go about getting your sound? What determines what you're going to use?

**One fish** two fish red fish blue fish In an ocean full of nearfield monitors, it is almost impossible to know whether or not you will make a good catch. That is, until now. Clearly, there are two distinctively different monitors on the scene. Tannoy Reveal and Reveal Active. Sure, they feature the latest in transducer technology, cabinet integrity and styling, but clearly what sets them apart is performance. Dual high speed mosfet amplifiers are driven by beefy toroidal transformers. The amplifiers are divided by precision active filter networks that combine to help you clearly navigate the murky depths of your next mix, no matter how many fathoms deep it is. But let's face it, they're all just fish stories until you listen for yourself. Go ahead, stick your toes in the water at your nearest dealer

and find out why the New Tannoy Active Reveal is catching on!

Tannoy/TGI North America 300 Gage Avenue, Unit 1, Kitchener, Ontario, Canada N2M 2C8 • 519 745 1158 Fax: 519 745 2364 • Web site: www.tannoy.com I don't have a formula. Whatever feels right. I usually have maybe 24 or 30 'verbs and delays set up almost all the time. Not necessarily set to the same thing, but up. I think I have probably more outboard gear than anybody in the world does. I like to use a lot of different 'verbs. Instead of having 20 Yamaha reverbs, I'd rather have one or two Yama-

If the stuff's

EQ'd and

layered right.

you don't

really need to

do a ton of

compression on

the stereo bus.

has and one or two Lexicons, because they each seem to have their own sound. The more different ones you use, the easier it is to separate the actual sounds. Before you start a mix then, do you have same effects

set up all the time? Yeah. For instance, on the last song I did, there was a MiniMoogtype sound, and I had this kind of a short, tight room 'verb on it that set it back in the mix really nice. On the next song, I didn't get a chance to change the setting, but I just happened to flip it onto the snare and it sounded great. So I didn't change it. It's the same effect from the last song, but it's on a completely different instrument. Do you use most-

ly delays or reverbs or a combination? I use a combina-

tion. I do like the

reverb programs with predelays in them so that you can kind of customize them to the song and the tempo. So everything's timed to tempo...? Depending on the song, yes. Mainly the 1/8th's, 1/4's, or 1/16th's. But, depending on the tune, I'll add in triplets or whatever feels right.



TOLL FREE DEALER ORDER HOT LINE (FAX): 1-800-525-7081

CIRCLE 33 ON FREE INFO CARD

World Radio History 9 9

## **GUTLE NEVER WIN A GRAMMY®** FOR CALLING TECH SUPPORT.

Award-winning productions require simple, foolproof gear. That's why studio pros worldwide trust Aardvark digital audio gear to always deliver natural, dynamic sound, Now we're simplifying PC recording with the Aark 20/20. Its straightforward operation will keep you from the tangle of tech-support, while shielded outboard converters and a low-jitter clock ensure breathtaking fidelity. For more information on the Aark 20/20 and our other professional PC recording products, please call us at 734-665-8899 or visit us on the WEB: www.aardvark-pro.com



Aark 20/20







4 Mic/Line Inputs
6 Line Outputs
24-bit 5/PDIF
MIDI In/Out
Real-Time DSP Effects
\$\$599

10 Inputs/10 Outputs +4 dBu/-10 dBv Switchable

24-bit S/PDIF
Eight 20-bit A/D D/A
MIDI In/Out
TOSLINK Optical
ASIO & Win 95/98
Virtual Monitor Mixer
Word Clock In/Out
Tone & Silence Generator

ADAT<sup>®</sup> Optional
 S899



World Radio History

#### TECHNIQUES RECORDING

## vocalist's

The new Focusrite Platinum VoiceMaster™ provides all the functions

you need to process vocals to get that elusive **hit record** sound.

#### OUTPUT METER & FADER

to optimise output level

#### OPTO DE-ESSER

unique design cuntrols sibilance without degrading vocal performance

#### VOICE OPTIMISED EQ

Breath, Presence & Warmth controls for immediate results

#### OPTO COMPRESSOR

gives you a punchy, fat sound, & includes Treble Enhancer to boost air & brightness

#### VOCAL SATURATOR

a rich band of harmonics adding character

#### NOISF REDUCING EXPANDER

removes background nuise & includes gate mode for use at mixdown

#### DISCRETE TRANSISTOR INPUT

Class A design to get the most from your microphones





Phone USA: Group 1 Ltd. 516 249 1399 Web: www.g1ltd.com

Canada, Sunutechnique (Toronto) 416 947 9112 (Montreal) 514 332 6868 Focusrite UK: +44 (0)1494 462246 sales@focusrite.com it's a

from the rest and knocks spots of it's simile of all, 1 Best o channel. EQ Magazine voice good v competition Very 8 Schol very, different priced L's a Zenon

#### www.focusrite.com

VoiceMaster, Platinum & Focusrite are Trademarks of Focusrite Audio Engineering Ltd. The other thing I like to do with delays is to diffuse them. I'll put a delay through a bunch of stuff just to make it sound worse. We joke about this guy that mixed a long time ago, and he'd have his delay clearer and brighter and louder than the actual lead vocal. I think that's what kind of got me experimenting with ways to really tone it down. Sometimes I put a delay through an [Yamaha] SPX90 and won't even use the program. I just use it to clip the top and bottom end off and diffuse it off the lead vocal a little bit.

When you say you use short spaces, are you trying to move stuff back [in the mix] or just put it in its own space?

Put it in its own space. Sometimes it can be just a chorus, even a Harmonizer® with a really short delay time. What it comes down to is that I like short, dry sounds.

#### How short?

Like 25 ms or less. I use a lot of 10, 12, 15 ms on things. For *Waiting To Exhale*, for instance, a lot of that was really different for me because of the big string arrangements. That wasn't something that I'm used to doing, but I sure loved it.

How did you approach the big strings? The traditional way, that is, by putting a big hall [effects program] on them ...? No, I approached it kind of differently. I didn't think that the stereo pairs were wide enough, so the first thing I did was spread them out about 10 milliseconds or so. Then I took the room tracks and kicked them back maybe 80 or 100 milliseconds, just to really make the room bigger. I was trying to create a bigger room on the room they already had before I started adding 'verb. And, finally, I just added a little bit of reverb on the delayed room tracks. Once I created that, I thought it worked great. It's still kind of dryish, but it's gigantic. So it's really more of just the delays than reverbs.

With all the effects you're using, it sounds like there's a separate effect for each instrument.

Absolutely. I very rarely use the same effect on more than one thing.

How about monitoring? Do you carry your own monitors with you?

No, 1 don't, but 1 really only work in about four different rooms. The rooms I work in regularly have stock NS10's with extremely high power on them, and the mains are always TAD [George]

#### CIRCLE 56 ON FREE INFO CARD

Augspergers tuned by Steve "Coco" Brandon.

Plus, I mix really quiet on the big ones most of the time. That seems strange, but it's something that hit me about 15 years ago when I went to my first mastering session and they were listening quietly on the big ones and it sounded so good. And I was like, "Wow! I could've made that sound better if I could've heard it this way."

Do you have any listening tricks, like walking down the hall or listening in the car?

I like to listen outside the room, but one of my favorite tricks is to turn on the vacuum cleaner and lay it up against the wall in the front of the room. [That] sounds a little strange, but I just kind of want to see if the mix is still cutting through at all. A blender would work, making margaritas or something .... [Laughs.]

When you're doing a mix, how many versions of the same mix do you do?

I'll do the main version, a lead vocal up, just the backgrounds up, and then the lead and backgrounds up. I hardly ever do a vocal down version. Then I'll just go through and pick some instruments that somebody might have questioned and put those up. It usually comes out to be 10 or 12 versions of each song, believe it or not.

Covers your bases, though.

If I don't do that, somebody always says, "It's too bad you didn't do one with this." But if I do that, it never happens. Even though they always pick the main version, I think people just feel better knowing that the alternate versions are printed. You have an interesting approach, and it certainly does work. You try to make things bigger instead of washing them out...

I think part of that is probably from my early recording days. I didn't really have any reverbs, so I had to use more of the ambience that was available. That started adding such a new twist as opposed to everything just miked so close and direct all the time. It adds such a great depth to everything.

That must be the secret then. I'm sure that helps. But, to me, this business is about 95 percent luck, be-

cause if people don't call you and you don't have the right stuff to work on, with the right gear, then it doesn't really matter. There are so many great, great engineers that don't have a lot of work. It's really luck.



200

Platinum ComPo

from Focusrite delivers a

E Q

## Performing Engineer as Musician

DJ Homicide plays his tables as an instrument to help Sugar Ray stay on top

#### **BY MICHAEL SANCHEZ**

With the help of performing engineer Craig "DJ Homicide" Bullock, Sugar Ray has managed to take its blend of Southern-California punk-rock/hip-hop to the outer limits of pop stardom. Bullock explains the

ins and outs of performing and songwriting in a full band, as well as some of the techniques he uses.

#### EQ: How did you end up in a rock band?

Homicide: It was just luck, I guess. I had a buddy who works for Immortal Records. I used to do internships with them; they got me on all the hiphop radio stations. He was like, "You should try to hook up with this band. They need a DJ." I went and tried out, and that was it. These guys took me off the radio and put me on the road. Before that, I worked on 92.3 The Beat in L.A. I had my own show with Snoop Dogg's DJ - DJ Jam.


## What is your role in Sugar Ray's songwriting process?

Some songs are written around stuff that I find. For example, for "RPM" on the last album, I had this race car sound. [Guitarist] Rodney Sheppard and I were like, "Let's make this race-car sound the riff of a song." So, he emulated the car sound on his guitar, and we were going back and forth when the rest of the guys chimed in. So when we write like that, the DJ becomes a huge part of the process. In songs like "Fly" and "Every Morning," where I go in and lay down drum tracks and sounds, the guys come in and play over them. On those songs, if I don't run my beat, there's no song. The band made me really important in the writing process. We try to come up with anything we can at any point and time. Nobody's responsible for the bulk of the writing. It's a matter of whoever comes up with the freshest stuff.

So, you're just one of the musicians? Yeah, turntables are like the newest instrument right now. You can actually tune records to guitars or any kind of sound. Anything that you put on a record, your turntable becomes that. I can become a drummer or guitarist or anything. We use it for everything. We do skits in the middle of our shows where we'll let a kid from the crowd rap over [a song from rapper] Eminem. I use sound effects when the kids mess up; I like to do comedic references or quotes from movies. I just put these things on wax and spin them during shows. It's brought a whole new color and dimension to the music.

Where do you get your sounds and samples from?

I get a lot of sounds from movies, put them down on DAT, and I take them to get pressed on wax. Also, a lot of stuff that we use is from our own vocals. Many songs



PRETTY "FLY": Craig Bullock (a.k.a. DJ Homicide) provides the building blocks for many of Sugar Ray's hit songs.

## Anyone can sample and hold. With Zoom, you can Sample and Model.

#### SampleTrak.

Sample It, stretch it, twist it and turn it with real time control. Write songs with the on-board sequencer. Take it to warp drive with 22 new effects. AutoSync different tempos without changing pitch. Resample it in the digital domain. Store your sounds. Cause when you're done, you'll have tracks like no one else in the world.

SampleTrak. The first sampler that lets you create, not just imitate.

THE ZOOM SAMPLETRAK DIGITAL SAMPLER/SEQUENCER/EFFECTS PROCESSOR



Every post 20cm with Class Stributed in the USA by Samson Technologies Corp. P.O. Box 903 Photo: 1101004-2244 • Fax (516) 364-3888 • www.samsontech.com

CIRCLE 7/POIRFREE INFO CARD

1791-9031



RECORDING You can get the practical, real-world skills needed to successfully start your career as a recording engineer, producer or studio musician. •Hands-on approach, learning by doing • Previous experience not required • Complete 300 hours of training in less than 2 months •6 studios filled with the latest equipment •Small classes, excellent personal attention •Job placement assistance •Financial aid available Low cost, on-campus housing

EARN THE ART OF

For free brochure, call or write today 1-800-848-9900 1-614-663-2544

Recording

THE RECORDING WORKSHOP 455-Q Massieville Rd WorkShop Chillicothe, Ohio 45601 Ohio State Board of Proprietary School Registration #80-07-0696T

**CIRCLE 60 ON FREE INFO CARD** 

#### Better. Super nice compression: three layered stereo compressors in one box. Jeaner. 100 kHz bandwidth. Meticulous circuit design and layout. Cheaper.

"Compression at a near-unbelievable price-performance ratio...absurdly cost effective' -Craig Anderton, EQ



#### TECHNIQUES PERFORMING ENGINEER

on the first album contained hooks and samples from vocals the band already sang. We take it off the board and put it on a record. There's just no limit.

What equipment do you use on stage? I use my Akai MPC2000, and I use a Denon MiniDisc that has five presets I put songs in. I can play five different things at the touch of a button; I trigger them like samples. The MiniDisc is huge for me because it saves me a lot of time. The most important things are my turntables (Technics 1210's, MK3's, and 1200's) and my mixers (Pro Limited 05 and 07). I have an entire little studio I bring on

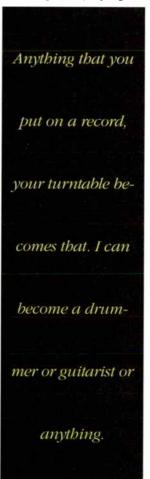
the road with me. I have a TASCAM CD burner, a 2180, a 16-track Roland board, Alesis effects, and an Alesis ADAT. I'm definitely the toy guy in the band; I'm always messing around with different equipment.

Do you use any outboard effects or guitar pedals? Although it's hard to get a clear signal through all the pedals - especially with the turntables — I still use all sorts of effects. With my equipment, you've got a DJ aspect, you've got a MIDI aspect, and then you have a guitar aspect. I use around seven different pedals. It's really fun. It takes DJ'ing somewhere else.

I've got some delays including one called a Gonculator; I got it from one of the guys in Incubus. It's like a robotic-type flange with distortion. I run guitar sounds or a tone through it and just make weird noises. For example, I created sort of a flying saucer sound for a song called "Personal Space Invader" on the new album 114:59. Lava/Atlanticl. The

sound comes from this record I have that consists of sounds from old '80s Atari video games. I put the sound through a delay pedal and scratched fast backwards and forwards to help it sustain.

Another song, called "Glory," starts with a guitar riff, but it's not the guitarist, it's me. That guitar riff comes from the end riff of an old Sugar Ray song. I sampled it, put it on a record, then ran it through my Gonculator pedal and a wah-wah. There's a lot of stuff like that on the album that goes unnoticed because people are simply



listening for straight scratching.

I heard that you have well over 20,000 records in your collection.

Yeah, I'm a vinyl fiend. Usually I bring between 100 and 200 records on the road with me. Anything from hip-hop to drum breaks to jazz records; stuff I can sample and make beats with. The guys can come in and play over this stuff. That's one of the ways the songs get written.

How do you organize specific samples and grooves on stage?

With a Zip drive, organization is easy. I just preprogram the songs - every change

> and every alteration. So when I hit play, it's going to play exactly how I programmed it.

> So how do you go about sync'ing or matching beats? Actually, the band has to sync with me a lot of the time. Once I program a beat, it's gonna play the same every time. They just have to play live over it. If the band doesn't get my sounds right in their monitors, they're going to be off. On the songs that are beat-driven --- like "Fly," "Every Morning," and "She Falls Apart" - the band plays around me.

Have you run into any problems where the band couldn't stay in time with you?

Hell yeah, my whole system went down during [the tour we did with] Everlast. All of my Zip drives broke; all of my discs got messed up. But that's the downside of technology.

#### What separates you from other DJ's?

Throughout our music, there's a lot of stuff where I'm trying to be ambient. Usually I'm trying to fill in spaces, trying to

create a mood with textures and colors. Being in a band makes me more of a complete artist. First, I was just a good DJ, but now I'm more of a musician. The best part about all this is I get to do what I really love, DJ, at a high level. What have you got in the works for the future?

I'm always trying to learn new stuff. I want to put out some real hip-hop bands that have the energy of rock bands. I'm starting to work on a few visions right now. I'm working with a few bands. I'd love to do a solo album - get together with some groups and mix it up. E

56

# LIFALY ALL HIS ABOUT HAFLER

#### Haller There's a buzz on the street... Hafler's the one to use. And there's good reason.

Hafler has been building reference studio amplifiers for over 25 years. Innovative technology and forward thinking have always been the difference between Hafler and everything else, Patented technologies like trans-nova and Diamond that provide a simpler gain path for lower noise and distortion. Technologies that have made Hafler the music professional's choice in studio amplifiers for years. Technological advantages that **no one else has.** 



TRM6

Now these same technologies are part of the Hafler TRM Series. Two near-field monitors - TRM6 and TRM8 - are built to give you the purest music you can get out of a package their size. Two subwoofer monitors - TRM10s and TRM12s - provide ultra low distortion bass and impact that give new



TRM8

definition to your mixes - no matter how diverse or dynamic.

Hafler monitors all use proprietary drivers that we design and

build to work in perfect harmony with their builtin electronics. Hafler monitors don't use high frequency compression, so you get real dynamic range at levels well over 120dB. Our 24dB per octave electronic crossovers are digitally designed to ensure seamless performance from low to high. And Hafler's ultra-rigid sixth order enclosures ensure that only music reaches your ears.



TRM10s

Hafler monitors will deliver mixes that are right on, with sound quality translat ed perfectly every time. One listen, and you'll get it.

It's the buzz.

USC HAFLER. 98T IT RIGHT.

TRM12s



Comecy@hafler.com World Radio History

546 South Rockford Drive • Jempe, AZ 85281 CIRCLE 26 ON FREE INFO CARD

#### WHAT IT IS

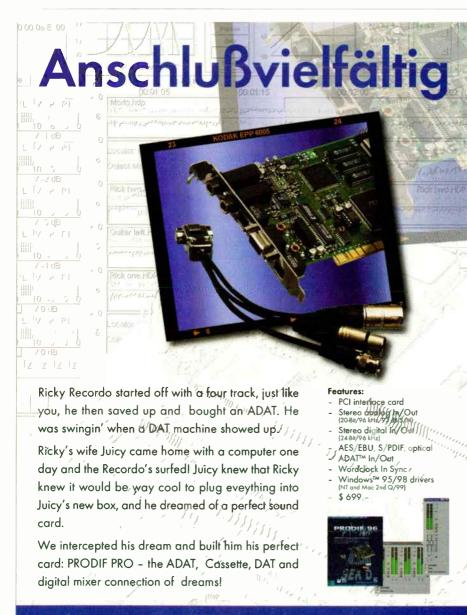
The StudioMix package (\$899 list) consists of Cakewalk Professional 8.0 (a MIDI+digital audio recorder; see review by Wade McGregor in the March '99 issue), hardware console, and cables. The console replaces the tedious process of navigating and mixing with a mouse, thanks to hands-on, hardware controls. These include: nine motorized faders (eight channel modules + master); 18 assignable rotary encoders (two per module); nine assignable buttons (one per module; typically used for writing automation, solo, or mute); five assignable "function keys" that can duplicate any standard menu function (open file, print notation, cut, groove quantize, etc.); and a set of MMC-compatible transport controls — yes, you can control your ADAT, DA-88, etc., from the same control surface.

A jog/shuttle wheel allows for transport control beyond the

usual play, stop, go to end, and go to beginning. "Quantizing" the jog wheel moves it by specific amounts (measure, beat, frame, etc.) — all the way down to individual clock pulses when set to "fine" control.

The final element is an audio section, designed to interface with analog sound cards and a mixdown deck, that is ideal for those on a budget. Connections include XLR balanced mic in, stereo line in, monitor out (with headphone out), stereo to sound card, stereo from sound card, master out, and tape input (a tape monitor switch toggles between the latter two connections). There are also controls for mic gain, line gain, master out, and monitor out.

System requirements are a Windows 95/98/NT computer with minimum 120 MHz Pentium. With slower machines, continued on page 133



Surf ... www.sekd.com Talk ... 1-800-330-7753

Studio für elektronische Klangerzeugung der Universität Dresden

the 16 measures. Now, suppose you want to duck the level to 25 percent for the duration of measure 8. You enable automation prior to measure 8, duck the fader to the desired level, and then disable automation at the beginning of measure 9. However, the fader will not return to halfway, because the last controller value it saw was the one at the beginning of measure 8, not the one at the very beginning of the 16 measures. For these types of "micro-edits," consider using the vector-based audio track automation, and for MIDI tracks, edit controller values. Or just remember to return the fader to the desired position after making any changes.

• Two CAL programs, *Wipe Automation* and *Wipe Selected Automation*, are extremely useful (CAL is Cakewalk's programming language for creating your own commands). Go to Tools > Run CAL Program, and choose the appropriate program to remove the desired automation data.

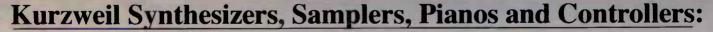
• When paining with the rotary encoders, assign them to the top-most row. When a fader is all the way up, turning a knob on the lower rotaries could accidentally cause your finger to brush against the fader and move it.

• Although Cakewalk Professional can play back a maximum of eight digital audio tracks, you can record far more. This is excellent for assembling composite solos, where you lay down multiple solos, then mix down the best parts of each solo into one final, composite part. Snapshots are particularly helpful for this: go to where you want part of a track to play, turn down faders for all the other channels, and click on the mixer's snapshot (camera) icon. Repeat this process for all tracks until the solo is perfected, then bounce the completed version over to an open track.

The StudioMix is very cool, because it brings spontaneity and multiple-fader mixing into a computer-based environment. Hopefully, these tips will help you get more out of an already clever system.

## START AT THE TOP

with the award winning sound, technology, and power, used by the world's most successful professionals, for as little as \$49.00 per month.\*



1 IIIIIII



Designed with pride and passion. **Dedicated to the proposition** that all music producers are not created equal.


### K U R Z W E I L .It's the sound

voice (253)589-3200 fax (253)984-0245 visit your authorized dealer or www.youngchang.com/kurzweil Box 99995, Lakewood, WA 98499 \*OAC. Details at participating dealers.

CIRCLE 16 ON FREE INFO CARD

*EQ*'s annual look at how to handle six-strings (and their players) in your project studio. In this special section, you'll find tips from Dave Mustaine (pictured), Vernon Reid, Craig Anderton, and Steve La Cerra. 11

World Radio History



**BY LISA ROY** 



# Megadeth heads to Music Row for the band's latest release

What do you get when you combine two parts guitar gods, equal parts guitar techs, one carefully picked engineer, an amassment of creativity, and a mountain of cool gear? You get the perfect mixture for a successful rock record and the sound that is found on Megadeth's latest CD, *Cryptic Writings*. The main ingredients of this finely tweaked recipe for success are guitar guru and produc-

er Dann Huff, his longtime engineer, Jeff Balding, and Megadeth's ultra-fly guitar man, Dave Mustaine. This powerful team has been holed up at Emerald Sound Studios in Nashville for almost five months, creating the follow-up to *Cryptic Writings*, which is to be released this summer.

This project marks the second collaboration between producer Huff and Megadeth, a pairing that raised a few eyebrows in the beginning. According to Mustaine, "My manager, Bud Prager, had an idea for a potential producer, someone who hadn't really done much Rock recently, but was very credible. Dann and I hit it off really well, and now it's reassuring as well as motivating for us to know that we have his backing and input on this project." Huff agrees that, although he spends the majority of his year producing Country music's "A-list," he and Balding have a unique opportunity to bring

another perspective to the recording process for the band. But he admits that recording with Mustaine and crew is "not really a set process. It's more like flying by the seat of our pants!"

Balding concurs that it's difficult to find a method to their madness, but offers a bit more insight into capturing the ultimate mega-guitar sound. "Once they've kind of given me what they're expecting, I try to find what I can do differently to bring it one notch above that. For example, let's not just put Dave's Marshall amp through a great mic preamp to tape, but what can we do to pump it up and go to the next level."

Taking guitar tone to the next level has included using one of Balding and Huff's favorite toys to bring a new dimension to the signature guitar



MEGA-TRIO: The team behind Megadeth's last release, *Cryptic Writings*, as well as the one currently in production. (L-R) Dave Mustaine, Dann Huff, and Jeff Balding.

## Open...

: na fibili

.......

5 .....

Ta'a a 15 - 6

- Den Printer State (S. C.

Open the box, and open your mind to a new world of creative possibilities with the **ADAT StudioPack**<sup>\*\*</sup>. Real gear to record real albums. A professional recording solution that includes everything you need<sup>\*</sup>, right down to the cables. The superb audio quality used to record hundreds of hits. Total compatibility with thousands of other ADAT studios. Want to unlock your own creative potential? Visit www.alesis.com, call 800-5-ALESIS or see your Alesis Dealer today.



ALESIS

SH PA

> Your ADAT StudioPack Includes: ADATLX20°20-Bit Digital Audio Recorder Studio 24° Recording Console with Inline Monitor NanoVerb° Digital Effects Processor NanoCompressor° Stereo Compressor/Limiter Complete Cable Set and Video Manual

Alesis and ADAT are registered trademarks: ADAT StudioPack, LX20. Studio 24, NanoVerb and NanoCompressor are trademarks of Alesis Corporation.
\* Headphones or monitor speakers required



#### CIRCLE 79 ON FREE INFO CARD




sound: Digidesign's Pro Tools. "On the last project," Balding continues, "we used a lot of different amps and a lot of different layers. For this record, we want to go further, maybe not as much layering. I began turning towards Pro Tools and looking at plug-ins. There's a

wide variety of stuff out there that's really great. One of the things that I've used a lot on this project is a plug-in called Amp Farm that simulates different guitar amps. It will simulate a Marshall, it'll do a Fender. On a new song called 'Breadline,' we used Dave's Jackson guitar and Marshall (DI) track through a 'balls-to-thewall' Amp Farm setting and blended it in with the amp sound off tape," he explains.

Pro Tools is not the only change that can be found during the second set of sessions shared by this talented trio. Mustaine admits that his rack which now consists of a Rocktron Piranha preamp. Marshall amps, TC Electronic effects unit, and Rocktron Intellifex, has gone through somewhat of a metamorphosis since the first time he walked into Emerald's "The Tracking Room" in 1996 to work on Cryptic Writings. "The first time in, I was proud of my rack because I had semi-decent gear compared to what I have now. I had Marshall EL34 100/100 dual-monoblock power amps (which I still

use) and a 1960 4x12 cabinet. I think Marshall amps are the greatest rock amps in the world. But, when we came in this time, I started using a Piranha (preamp) from Rocktron. Dann really liked that, and, in fact, some of the scratch tracks we put on this record are tucked into the song in some places. I know that I want the guitars to sound powerful, but I don't want them to be overbearing."

Fortunately, honing that "nonoverbearing" sound that Mustaine desires is Huff and Balding's specialty, and, apparently, a consensus on the sound youthful.' You see these kids wearing baggy clothes, body art, and piercings who listen to this crunchy, guttural-sounding guitar. We wanted that sound to be there along with the articulation. You want to play really well, you want to play fine-crafted instruments



TESTING, 1,2, 3: Experimenting was a big part of Mustaine's sound on the new project.

sound was reached early on after much trial and error with effects and amps. Mustaine agrees that the experimental process has been essential during the production of this record. "We tried a lot of different things. There was a point where we finally just said, 'OK, this is what we want. We want the guitars to that sound good. But when it comes down to EQ'ing at the end of the process, you want to also make it favorable to people who like listening over and over again. You don't want a grating sound so when you hear it it's like, 'Not these guys again.' "

To accomplish this, Balding has

#### M World Radio 9ist9ry9

called on myriad effects to push the limit, including the D-Fi and Opcode Vocoder plug-ins for Pro Tools. He believes that these plug-ins allow them to go completely left of center with a variety of distortions and ring modulations. "If you have the wrong touch with a certain sound, it's not going to work. The sound will do a certain thing when you have an effect on it, and if you don't play to that effect, it's not going to happen. A couple of sounds on this record are really whacked out - like the song 'Insomnia.' The main guitars on this song are Dave's rack - his Piranha. It was two scratch passes. It's easy, we don't have to worry about anything. We just plug in, put a SM57 on it, go to tape, and we're done."

But everyone knows that you can only do so much with effects and ainps. There must be an incredible source to draw from, and many might say that Mustaine's fretboard talent is unparalleled. His sound is as unique as the guitar he most often turns to for creating it, the Dave Mustaine Signature Model Jackson V. "What I play almost 100 percent of the rhythm on is the silver V. The serial number is DM010, and I've had it for years. It's been on just about every single record I've ever cut. This is going to sound perverted, but, to me, music is very sexual and the way the V sits on my lap is a turn on. The neck is kind of flat and fits my hand properly. It has certain overtones to it that I like."

His guitar tech, Ernie Hudson, notes that they travel with a large selection of acoustic guitars as well, including guitars by Guild, Fender, Bourgeois, and Mustaine's favorite acoustic choice — a 12-string Alvarez. "I played a 12-string on this record, and, for me, playing an electric 12-string is OK if you're using it for banging out chords. But when you have to pick it really clean like Dann does, well it's hard enough playing six strings as good as Dann, let alone 12! One of the beauties of having good gear is that when you get out on the road, you can pretty much emulate the sound. We really take a lot of pride in trying to match stuff up as much as we can, so it's important to us when we're in the studio to pay attention to

what Jeff and Dann are doing because they put all this mojo on the songs."

Some of that "mojo" Mustaine is referring to is the result of Balding's miking techniques, which were carefully developed while recording Megadeth. Although some of the most guarded secrets of any engineer are those of miking, Balding gave EQ a glimpse at his choices of mics and preamps on Cryptic Writings, as well as the current production. "For guitar, there's one preamp that, to me, is just the meat-and-potatoes preamp for guitar, especially in the power guitar stuff: vintage Neve, like a 1073," reveals Balding. He's the owner of a rack that includes Neve preamps, EQs, and compressors, GML EQ and limiters, LA-2A's, a Fairchild, and even some old Moog filter EQs. "For this record, I've got a little Neve 10-channel line mixer and I bring four or five mics into that through the 1073's. I try to put one of everything (mics) on the amp. Shure SM57's are great. I always have one of those on it. I've got a Neumann '67 that I'll use further back from the amp, a Sennheiser '421, and an Audio-Technica AT4050 that I'll put up there. I may use one that sounds great or blend two or three together, depending on the song. You just kind of experiment to find stuff that works.

"I don't put them on separate tracks. I sometimes use a lot of compression, and, for this record, the [Empirical Labs] Distressor has been a big compressor. I've been liking the Focusrite D3, sometimes Fairchild, sometimes Neve. It depends on the song. The general flow is a Neve preamp to tape with maybe a comp and not a lot of EQ. With power guitar sounds, if you over-EQ, you really get some wacky phasing stuff going on," he explains.

Balding exposed his recording secrets for one of the new tracks: "On 'Crush 'Em,' there's a Strat solo fill part in the verses. We wanted a sound to set it apart from everything else — something real skanky with a lot of energy in the top. We miked the cabinet with an SM57 for one track. For the other track we miked a stone iso booth at one end of the studio where we normally cut drums. But for this guitar part I had an

#### The Complete Gear Source for the Project Studio Professional!

**Musician's** 

Great Deals on the Tools You Need to Compete in the Pro Project World

> Cybershop 'til you drop at: www.musiciansfriend.com

### Musician's Friend


Join hundreds of thousands of satisfied musician's in receiving the #1 music catalog, absolutely free! CALL: 1-800-776-5173, Subscribe online at: www.musiciansfriend.com or mail this coupon to: Musician's Friend, Dept. 38-006

P.O. Box 4520 • Medford, OR 97501

NAME	E
Addr	825
Спту	
STATE	
ZIP _	

**CIRCLE 24 ON FREE INFO CARD** 





**CIRCLE 10 ON FREE INFO CARD** 



AT4060 in the room and recorded it to a separate track. I could pan them left and right, and we had a gorgeous sound that was delayed naturally because it was far enough from the Marshall cabinet."

Balding is very conscious to try to satisfy both Huff and Mustaine's delicate requirements in the studio. "I'm not a big fan of the mic in the middle of the

"Once t

of give

they're expecting, I

try to find what I

can do differently

to bring it one

notch above that."

—Jeff Balding

speaker as a rule, he contends. "It's bright and brittle. I feel like the speaker cone is there for a purpose. Dann is a big fan of warmer guitar sounds, the core of the guitar sound. To satisfy that, I'll mic at the edge of the speaker cone, pretty close to the speaker, too. Maybe I'll put SM57's in that position, maybe I'll use one of the other mics back a foot or two, or maybe I'll put one 15 feet back. It depends on how loud the amp is." For most of the record, Balding didn't mic the rear of the cabinet: "The only open-back cabinet we had was a Matchless for a new song called 'Wonderlust.' Something basic you have to do is flip the phase of the rear mic. Sometimes I use SM57's or the '421's. On some of the big sounds we'll use a floor mic, which can be anything from a '441 Sennheiser to a PZM."

Generally, you can bet that any session involving Mustaine is going to be pretty loud. He jokes that, in the beginning of this recording relationship, both Balding and Huff were often found in the studio clad with earplugs

and gun muffs. "I would come in after them, and it's like needle point - the music was so low it surprised me! The sound they get out of a volume that low, I would never imagine possible. When it needs I track.

to make the hair on my legs move." Mustaine jokes.

But not all of the Megadeth sessions are filled with loud guitars. Occasional-

ings. For	ings. For this task, Balding most often		
turns to	the Audio-Technica AT4051		
(which he	(which he also uses overhead on drums).		
"I think	that on 'Almost Honest' I did		
use a couple of Neumann mics. They're			
great on acoustic. I used stereo miking			
	on that track through API		
	mic pres with a couple of 550		
	API EQs and a Fairchild com-		
hand and here the	pressor," he recalls.		
hey've kind	"Recording the first track		
	from Cryptic Writings, 'Trust,'		
	was a bit more intricate of a		
	process. As Balding explains,		
en me what	"We did six tracks at a time for		
	a basic Dave nower nath. The		

ly, Mustaine will drag out his 12-string

Alvarez acoustic guitar like he did for the

song "Almost Honest" on Cryptic Writ-

s, 'Trust,' cate of a explains, a time for a basic Dave power path. The last track was a stereo track with a real rough-sounding stereo chorus. Other passes were mono with different amps and guitars each time we did a pass - like the Peavey 5150, Marshall, or Peavey Classic 50. One pass would be a Boogie Dual Rectifier with one of the Jackson guitars, one would be maybe a Les Paul or an SG through a Marshall Plexi miked with an AKG C414 and SM57. I'd use a different mic on some passes or maybe move the mic around to get a different vibe. Two were a cleaner-sounding distortion and the other two would be real heavy, grinding power chords with a lot of bottom. I used Neve's, and didn't do a lot of compression to tape last album; I pretty much went through just a Pultec EQP1A3," he remembers.

Although all three men

respect the gear used on this project, they all concede that the creative element of the process is more important overall. "With all the tools that you have at your disposal these days, it's imagination that still rules," Huff concludes. "If we were in a different studio, the record would essentially be the same, but different things affect you in different ways,

1000 MAY World Radio History

# CD-R

### **WE JUST CHANGED THE RULES**



Thought you couldn't afford a fully loaded, professional CD recorder? Well HHB just changed the rules. The stunning new HHB CDR850 combines cool looks, a great sound and a budget-friendly price with all the features you need for serious studio use, easily accessible from the front panel via a straightforward menu system.

The most comprehensively equipped CD-R in its class, the CDR850 uses both write-once CD-R discs and CD-RW rewritables, and makes recording a one touch operation, thanks to four easy record modes, auto copying of CD, DAT, MD, DCC and DVD track starts, and a built in sample rate converter.

Things are equally impressive round the back, where you'll find XLR balanced and RCA phono analogue inputs and outputs, coaxial and optical digital I/Os, plus an additional AES/EBU digital input. And peace of mind comes as standard with a full

the new CDR850.



12 month parts and labour warranty, and the build quality you'd expect from a world leader in CD-R. So if you thought you couldn't afford a fully loaded professional CD recorder, get down to your HHB dealer today and check out

Developed specifically for professional audio use, HHB CD-R media sets the standards for performance, compatibility and archival security.
Pictured left to right: HHB CDR74 Silver, HHB CDR74 Gold and HHB CDR74 Gold P (printable) discs. Also available: HHB CDR Bulk (not pictured).

HHB Communications USA LLC · 1410 Centinela Avenue, Los Angeles, CA 90025-2501, USA Tel: 310 319 1111 · Fax: 310 319 1311 · E-Mail: sales@hhbusa.com HHB Communications Canada Ltd · 260 King Street East, Toronto, Ontario M5A 4L5, Canada Tel: 416 867 9000 · Fax: 416 867 1080 · E-Mail: sales@hhbcanada.com HHB Communications Ltd · 73-75 Scrubs Lane, London NW10 6QU, UK Tel: 0181 962 5000 · Fax: 0181 962 5050 · E-Mail: sales@hhb.co.uk



http://www.hhb.co.uk

#### CIRCLE 75 ON SREE INFO CARD

BY RICH TOZZOLI



# Vernon Reid discusses how he works in his project studio

Many of you may know Vernon Reid from his monster tone and aggressive guitar sounds from his previous band, Living Colour. Before and after this very successful group, lies a musician who does not limit himself, integrating sounds of fusion, jazz, hip-hop, and other worldly elements into his records. Recently, I began to work with Vernon in his comfortable project studio in New York, so filled with gear, new and old, I almost didn't know where to begin ...

EQ: What got you into project recording? Vernon Reid: My first recorder years ago

was one of those TASCAM Portastudios - that's how I started out. I was like, "Wow, you can actually do this at home!" They are funky little things. That led me to an 8-track version of the Portastudio. I think the Latin Playboys and Mitchell Froom do a lot of work on cassette multitrack machines.

I can't neglect to mention sampling, which came into play back on Living Colour's first record, using Akai S-900's and S-1000's. I started to record direct to DAT, submixing all the elements. I got a Mac Quadra 650, and I was in the debate between dedicated sequencers and dedicated hard-disk recorders vs. software; then I bought an Akai DR-4D. That was my first harddisk recorder, which got me back into multitracking.

That eventually led me to the Roland VS-880. The people at Roland have been pretty great and supportive, plus, their 1680 recorder is amazing. The only

problem is the learning curve thing, where you have to try to be creative while bumping up each from each higher level of gear. I've always found it important to work where I am, as opposed to waiting for the next "Big Thing." Finally, I got a Mac 604e. From there I got into Cubase, then moved up to a G3. What's the Vernon Reid guitar sound? I have this setup that's always varied through the years. I've been using some digital technology, but using tube power amps for warmth. I work with old VHT power amps, wired with Monster


Cable. I use the Roland VG-8 guitar system, as well as Dual Rectifier Mesa Boogie amps. Talking to people about the VG-8, some people are strongly opinionated about it, but I'm into programming it. I've always been into programming my own sounds, and I've gotten some sounds that I really like out of it. The idea of using computer modules on guitar is really just the next step. The best mark of a technology working is it becoming unselfconscious, invisible. But, still, I have my own personal barriers and limits concerning technol-



but he still passes his guitar through tube power amps for added warmth.

# MAHS

## DI Y RACK





#### Only Crate Pro Audio gives you mon

The new SPA1400C will operate with up to 660 watts in stereo at 2 ohms or up to 1320 watts mono-bridged at 4 ohms. They feature two variable-speed fans and a massive amount of heat sink to keep cool in the most demanding situations.

The SPA1400C includes a built-in 24dB/octave, 2-way Linwitz-Riley electronic crossover, giving you the flexibility to feed the upper range to Channel A, while the low range goes to Channel B, or vice-versa. This fully functional 2-way crossover is variable up to 2500Hz so you can use it for highs to mids as well as for sub-wooofers. Balanced XLR thru jacks are switchable giving you the ability to pass the input signal out to other amps in your rack pre or post-crossover. In the "post" (or crossover out) mode,, the XLR thru jacks will reflect the same crossover setting allowing you to send those signals to other amplifiers. So if you've set channel A for your high frequencies, then the channel A thru jack sends only those frequencies.

Siereo Power Amplither

1400

#### Additional Features of the SPA1400C

- Built in 24dB /octave 2-way Linkwitz-Riley electronic crossover. Variable from 40Hz to 2.5kHz
- Assign lows to channel "A" and highs to channel "B" or vice-versa
- 12dB /octave Variable low cut filters
   1= per channel w/ defeat switches
- XLR Male "Thru" connectors selctable pre/or post crossover
- Outputs assignable below or above crossovers point.
- Parallel Mono Switch
- (Signal paralleled after crossover out)

With your purchase of the SPATHOC, you have saved:

- Buying an external crossover
- Buying extra patch cables
- A rack space

**World Radio History** 

Savings totaling more than \$200.00 all in one very convenient package!

#### Crate Pro Audio

1400 Ferguson Ave. • St. Louis, MO 63133 • www.crateamps.com



CIRCLE 31 ON FREE INFO CARD



ogy. A Martin is a Martin is a Martin, hands down. While all this technology is here to utilize, you really have to just use your good sense of feel.

What guitars are you using?

I'm using custom Hamer electric guitars with Tom Anderson or EMG pickups. For acoustic guitars, I have an amazing Taylor koa single cutaway and an Ovation Custom Legend, which is also outfitted with a hex pickup. I have a really cool Parker-Fly that's incredibly lightweight. For vintage funk, I have a '58 Gibson 345, Gibson L5s, and a Howard Roberts Fusion. I also use Z-guitars by Harvey Starr, which are these radical MIDI controllers I use for my sequencing. Instead of strings, they use six rows of keys configured for guitar. I actually worked with Harvey in the development of it. There are actual frets on the instrument, so, even when I play chords, I feel frets, which takes me back to the feeling of playing guitar. It's a tactile thing. I think that's the reason knobs and buttons are making a big comeback as opposed to membrane switches. It's something about feeling that resistance.

What about your new record?

I'm doing my second solo album for Sony. I'm in the process right now of writing and recording bits and pieces. I'm doing a lot of work here at home, working with different vocalists. Also, I have been working with drummers using the Roland V-Drums, using drum models and samplers to have a live feel in the middle of a bunch of tracks and loops. I'm working with some wonderful people, and I have instrumental material as well as songs. Part of what I will do is take some of the material and go into an analog room, using some of the bits and pieces I have as guideposts, and just do something completely live. I may do some of the mixes at home and some outside.

What gear do you really love in your studio?

I have a Groove Tube model 1A mic and mic pre that's very warm and present, especially for male vocals, and an Audio-Technica 4033, which is a good all around vocal mic. I just got ART's Pro MPA and VLA that sound excellent alongside my TLA tube EQs. I have a couple of wacky old devices; a 16-second delay by Electro Harmonix, an Italian Binson Echo-Rec., and a macabre antideluvian Korg guitar synth.

Akai still has the clearest sampler layout, followed by Ensoniq's ASR-X. No one has beaten the ergonometry of Lake Butler Sound's MIDI Mitigator as a MIDI control pedal. For looping guitar phrases, I dig the Lexicon JamMan or the Boomerang. For more complex layering, I like the Oberheim Echoplex. My Eventide H3000's still a favorite. The Craziest single footpedal has to be my DigiTech Space Station. On the software side, I love Cubase 4.0/24's plug-in architecture combined with Bias Peak V. 2.02 and SFX Machine. I love to use Recycle, taking a sample, chopping it up, and playing it at another tempo while maintaining pitch. It becomes another expression altogether. I really like a company called Bitheadz, which has a software sampler called Unity DS-1, and a software-based analog synth called the Retro AS-1. I've also been working with Rebirth by Propellerheads (who also does Recycle). They really opened the architecture to users who come up with radical variations on the basic 303/808/909 scheme called Mods that you can download from the Internet. And an E-bow. I really love that.

Tell me a bit about early Vernon Reid... I started playing guitar when I was about 16. I grew up in Brooklyn, and was largely self-taught, with some lessons. I was raised with AM radio, and was quite influenced by the sound of Motown records such as Marvin Gaye and the Stax sound. I was also really into Led Zeppelin, the Beatles, and James Brown. All that music where the guitar is a big part of the rhythm. Parliament Funkadelic was the first concert I ever went to, when they were wearing diapers. It was like a giant voodoo ceremony at Madison Square Garden. That was wild. Carlos Santana left a lasting impression on me. I had heard him before Hendrix, and, of course, Hendrix blew my mind. I knew that's what I wanted to do.

What was your first professional experience?

After a short stint with R&B producer Kashif, I hooked up with Ronald Shannon Jackson, who was playing with both Cecil Taylor and Ornette Coleman. It was another kind of music — a harmolodic free jazz/blues thing, which I had also been listening to even before I met him. It was the late '70s, early '80s period, during the New York loft jazz thing. That was a reaction to the whole conservative jazz club mentality, and people would take over these spaces in old factory buildings in Manhattan. Before the loft thing became a huge real estate business in the '80s, there were clubs in these lofts, and we were doing a new kind of jazz in these alternative spaces. That's when it really started for me. We recorded "Eye On You," the first of several records as Ronald Shannon Jackson and The Decoding Society, and I went to Europe for the first time. There I met Branford Marsalis. It was his first trip as well, and it was a really magical period. I really learned about being on the road, saw and heard some amazing things, and went through some intense experiences.

Where did Living Colour cut their records, and with whom?

We recorded the basics for Vivid at Skyline studios, the overdubs at Sound On Sound, and did the mixes at Right Track, all in New York. We were the first band to record at Sound On Sound at the time. We actually mixed all the Living Colour records at Right Track. I can't say enough about Ed Stasium and Paul Hamingson. Ed is a master engineer, and when I met him he was working with Mick Jagger, and Paul was assisting. When we did those first two songs, we did them with Ron St. Germaine, who's phenomenal - a sonic guru. He had recorded those Ronald Shannon Jackson records I played on, as well as the duet record I had done with Bill Frissell. He was the engineer for the songs Mick produced. Mick was a really good producer; he was really involved. Ed was mixing Mick Jagger's Primitive Cool album at the time, but finished the rest of Vivid with the band. Ed and Paul worked with us on Time's Up, which was recorded at A&M Studios in L.A. Ron St. Germaine produced and recorded Stain, which was the third Living Colour album that followed the departure of Muzz and the arrival of Doug Wimbish. Doug plays unbelievable stuff on Stain. We did that one at Longview farm in Massachussetts; they treated us the best. Really sweet, EQ kind, attentive people.

#### BU, COAXIAL

A

//////

## The Digital Mixer for the Rest of Us

At last the promise of digital mixing is fulfilled with TASCAM's extremely coverful, compact TM-D1000 - the lowest cost digital mixer even at just \$1255,000 USD

8 ch integral TASCAM (TDIF) digital I/O
 8 ch Alesis digital I/O (with optional interface unit)
 8 mic / line analogue ins; inc. 4 balanced XLR
 optional rack mount kit
 AES / EBU and SPDIF stereo digital I/O
 stereo analogue and separate monitor outs

igurable aux / group outs hable on-board digital effects and changes al additional FX board doubles effects DSP apshot memories equencer automation of console

Take Advantage of our Experience

TDIF-1

Mill /O, MMC and MTC slave and Word symp. /O



TEAC America, Inc., 1733 Teleoraph Road, Montebello, CA gonao (313) Televasos TEAC Canada 110, 1999 Wallace St., Mississauga, Onterio 142 (25 Canada, 1993) 890-8085

CHRCLE SWorld Radio History

BY STEVE LA CERRA

# Capturing the Trailside Rangers' sound using unusual guitar techniques

Trailside Rangers incorporate a paradox of musical styles more difficult to describe than Rocky Road ice cream. Their influences span the musical spectrum from Johnny Cash to Hüsker Dü to REM to Neil Young. It makes for a very interesting band with thoughtful lyrics and a lot of energy. After hearing their first two releases (The Great Divide and Peacemaker), I was delighted to field a call from Trailside guitarist Rowan Bishop to engineer and produce their newest release, Promise and Prayer, for Jericho Hill Records. Since Trailside Rangers are an atypical band, the recording process went down a slightly unusual road, especially when it came to the guitars.

First and foremost to the Trailside Rangers sound is getting a good feel. Quite frankly, I wasn't going to be concerned with stuff like click tracks or spending five days getting a drum sound. It had to be done quickly (the project had a modest budget), it had to sound great, and it had to have the TR vibe. It didn't take much for us all to realize that the band would need to record as much as possible while playing live.

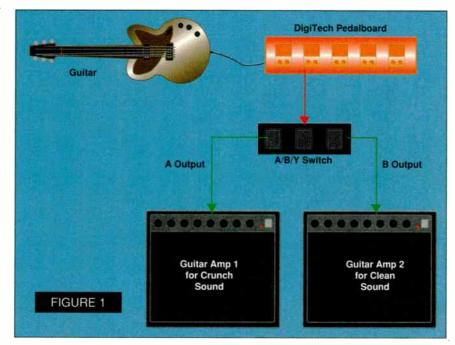
We planned to track at End Result Recording in Brooklyn, NY for two reasons: they had a D&R Orion console that sounded excellent, and they had the space to accommodate the band comfortably --without worry that we'd be stepping all over each other. Then we'd proceed to The Wood Shop for overdubs and mixing. Knowing that the band wanted to track live, I initially thought I could take advantage of the live room and iso booths at End Result, I intended to set up drummer Jason Byrne in the live room, use the iso booths for the guitar and bass amps, and maybe bassist Dale Nixon could play in the control room. I had it all figured out.

Yeah right! To preserve the live feel, the band wanted to all be in the same room with their instruments and amps, so my iso booth idea took a leap out of the 12th floor window. In fact, the band's initial idea was to record as if they were doing a rehearsal or a live show - no headphones, and stage wedges all around for monitoring. Now I had to start thinking about how to keep leakage to a minimum, and how to make sure that any unavoidable leakage wouldn't cause massive phase cancellation. One factor working in my favor was that Dale agreed to play bass in the control room - so the one instrument I expected would leak into every mic in the room (bass) could easily be isolated. Complicating technical matters slight-

ly was the fact that both Rowan and TR lead vocalist/guitarist Joe Wilford had two amps running simultaneously; each was set for a different tone, with A/B pedals for switching between crunch and clean sounds.

#### **RACKING UP THE TRACKS**

We started by setting up Jason's drums in one corner of the live room. Ever the jazz hipster, Jason uses Remo Fibreskyn heads on his kit. These are a sort of imitation calfskin head that have a very dynamic response and are very live. Jason keeps both heads on the kick, as well as the other drums, and was adamant about *not* removing the front kick head, *not* putting a hole in it for a mic, and *not* using any stuff-



# THE NEXT DIGITAL MONSTER APPEARS

NOW PLAYING AT A FOSTEX DEALER NEAR YOU, recording time: 2 hours/5.1gb

**NEED MORE TRACKS?** 

An equally awesome audio experience with the features professional

studios demand!

**POWERFUL!** SIMPLY STUNNING! YOU'VE NEVER HEARD AFFORDABLE AUDIO THIS GREAT! 8 TRACKS OF UNCOMPROMISING "NO COMPRESSION" RECORDING, AN EASY, INTUITIVE INTERFACE, A BUILT-IN SCSI-2 PORT—AND THAT'S JUST THE BEGINNING\*! IT CAN EVEN WRITE .WAV FILES FOR USE ON YOUR COMPUTER OR TO SEND OVER THE INTERNET! BRACE YOURSELF: THE D-108'S AN UNDENIABLE HIT!

nacions den



Fostex Corp. of America • 15431 Blackburn Ave. • Norwalk, CA 90650 Tel: 562-921-1112 • Fax: 562-802-1964 • http://www.fostex.com \* SMPTE Timecodo and Balanced I/O versions available. Shown with optional 8551 Cable

CIRCLE 50 ON FREE INFO CARD



ing inside the drum — so my options were limited in terms of the kick sound. I placed an Electro-Voice RE20 on the kick, Audio-Technica AT4031 on snare, Neumann KM 84 on hat, Sennheiser '421 for rack and floor toms, a beyerdynamic MCE 82 stereo mic overhead, and another AT4031 for a secondary snare drum. Baffles were placed around Jason to keep guitar amp leakage under control. I placed the mics as close to his drums as I possibly could, and tried to point them away from other sound sources. On the first few runthroughs, the beyer MCE 82 stereo mic was about 7 feet in the air, but the guitar amps

leaked in way too loud. As a result, I pulled the MCE 82 down to about 4 feet in height and pointed it slightly towards Jason's seat.

Processing on the drums tracks was very minimal: a bit of lowend rolloff on the kick channel and very light gating on the rack and floor toms. In an effort to keep the hihat out of the snare drum mic, I used a variation of a trick that I believe Bruce Swedien developed: I made a small square acoustic baffle from a piece of Sonex. put a 1-inch hole in the center, and placed it at the back end of the snare mic. Since the back of this mic pointed towards the hihat. the baffle reduced the

amount of hihat leaking into the snare mic. I've noticed in the past that some mic stands can pick up resonance from the hihat and transmit vibration to the mic via the stand, so I wrapped the snare stand boom arm in pipe insulation — the kind you can get at any hardware store. Call me a crackpot (I won't deny it), but I think this makes a difference.

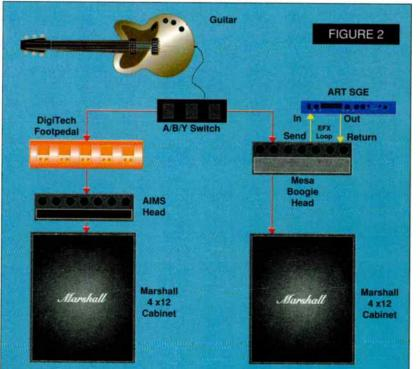
### AN AFFAIR TO REMEMBER

Handling the guitar setups was a relatively complicated affair because both gui-

tarists had arranged their parts with different guitar tones in mind. The whole idea was for Rowan and Joe to be able to play live with the band, yet still get "tweaked" sounds for both clean and crunch guitar parts. We decided that they'd have separate setups for each type of sound. Rowan's rig consisted of two Marshall 4x12 cabinets. One of these was powered by a Marshall JCM800, set up for a crunch guitar sound. On this particular cabinet I placed a Lawson L47MP (set for a narrow cardioid pattern) about 4 inches away from one of the speakers. I pointed it directly at the speaker, but

JCM900 with a Marshall 4 x 12 for a crunch sound. But we ran into a couple of snags. If you look at fig. 1, you can see that the output of Joe's guitar was plugged into a DigiTech pedal board for effects. From the output of the pedal board, the signal goes to an A/B/Y switch so Joe can select either or both of the amps. Since Joe needed effects regardless of which amp was being used, the DigiTech pedal had to be patched *before* the A/B/Y switch.

Unfortunately, every time he switched the effects in or out we'd get a pop from the amp. Plus, there's a slight processor lag in program changes that



moved it off-center, about halfway between the dome and the surround. Rowan's second cabinet was powered with a Mesa Boogie DC-3 head to produce his clean guitar sound. An AKG C414 set to cardioid with a 10 dB pad was used to mic this cabinet. Neither of the mics received any kind of processing to tape.

Getting Joe's guitar sound proved to be quite the challenge. At first, we tried Joe's trusty AIMS head plugged into the speakers of a Fender Twin Reverb for a clean, open-backed sound, and a Marshall could be heard. After a bit of head scratching, we revamped Joe's rig with a new signal flow and different amplifiers (see fig. 2). The guitar was now plugged directly into the A/B/Y switch. One output from the A/B/Y was plugged into the DigiTech pedal board, then to the AIMS head, which was driving a new Marshall 4 x 12 cabinet. This cabinet was miked with a Lawson L47 close-up and towards the center of the cone. On the way to tape, this signal went through a dbx 160X with a 2:1 compression ratio.

The other output of the A/B/Y went to the input of another Mesa Boogie head set

for a crunch sound, and driving a rather old Marshall 4 x 12. A Shure SM57 was placed on this cabinet and went to tape without any processing. The good news of this configuration was that we no longer had to worry about the pedal board popping; the bad news was that we now had no effects for the crunch sound — a problem for Joe since he plays off of his effect sounds in certain songs. Of course, this part has a happy ending: the Boogie head had an effects loop, so I pulled an ART SGE Mach II out of my "goodie" rack and wired

#### M Aworld Radio Histor?

it into the effects loop. I programmed a "reverb with digital delay" patch for Joe, popped a footswitch into the rear-panel bypass jack, and off he went.

### **GETTING A WEDGE IN IT**

With the mics up and the sounds coming together, I turned my attention to getting monitor mixes happening. Jason wanted a headphone mix with bass, guitar, and vocal, but no drums. Monitoring for Joe proved to be another adventure because he wanted to monitor live-style. We dragged a JBL stage wedge (one 15 and a horn) from one of End Results' rehearsal rooms and set it on the floor in the studio. Interestingly, powering this wedge was easy because of the headphone wiring setup at End Result (done a few years earlier by yours truly). Headphone cue outs from the D&R console are routed to the amp room where they go into QSC

MX1500 power amps. The QSC's provide plenty of clean power for multiple sets of 'phones on a big tracking session. Speaker outputs of the QSC amps terminate at XLR panels in the live room and the iso booths. From there, a standard mic cable is typically used to patch in a remote headphone box such as a Furman HR-2. I had already prepared a cable with an XLR on one end and a 1/4-inch plug on the other to connect the wedge. Pins 1 and 2 of the XLR connector were wired to the sleeve and tip (respectively) of the 1/4-inch connector. All we had to do was run the cable between the XLR panel and the wedge.

With the wedge placed in a comfortable spot for Joe, I hung an Audio-Technica AT4033 from a heavy-duty boom stand above the monitor, perpendicular to the floor. The mic went to a channel of the D&R Orion with one side of an ART Pro VLA compressor inserted in the channel's loop. Of course, once we fired the whole thing up, there was feedback between the wedge and the 4033. Backing down the amount of compression helped reduce the feedback, but there was still a lot of leakage from the wedge into the mic. Moving the monitor about three feet away from Joe helped, as did placing a moving blanket on the floor below the wedge. To further reduce problems, I changed the angle of the 4033, moving it to about 60 degrees from the floor. Now the null point of the 4033's cardioid pattern was facing the horn of the monitor, which tightened up both the feedback and leakage problems.

Finally, we were ready to cut tracks! Since we were going to eventually overdub and mix at the Wood Shop, we needed to keep everything within 16 tracks, which really wasn't a problem due to the nature of the band. Tracks were allocated for kick, snare 1 and snare 2, rack 1, rack 2, floor tom,

continued on page 139





# Some guitar-handling techniques for the performing engineer

That's "beat" as in drum machine, Hip-Hop, Techno, etc., not "beat" as in people from the '50s who wore berets, played bongos, and recited poetry. For years, dance music seemed ambivalent at best about guitars, but now guitar is creeping into the mix as well, and not just via samples.

Of course, there's no one way to play guitar in an electronic context. This article is about my particular approach, which is not necessarily intended to serve as a model, but which will hopefully inspire you to come up with your own style.

# **A QUESTION OF PHILOSOPHY**

From the dawn of Rock 'n' Roll to the death of Grunge, the guitar has often been the fo-

cus of popular music. With dance-oriented music, guitar is just one more element of the mix: being into rhythm guitar will probably serve you better than being a hot-shot, zillion-notesper-millisecond kinda lead player. You also need a really precise sense of time (it's never too late to start practicing with a drum machine).

While jamming recently, I considered it a good sign when someone from the audience mentioned that the guitar didn't seem loud enough. I knew the guitar was actually plenty loud; but what I played was intended to layer with and reinforce the mix rather than stand out as a traditional "lead" instrument. Because of this, it blended in so completely that it was just part of the overall sound. However, had it not been there, the difference would have been obvious.

## **GEAR CONSTRAINTS**

My priorities for processing guitar in this context include a tap tempo option for effects, a post-effect volume pedal for muting, a headphone jack, and long maximum delay times (2 seconds or more). Optional goodies are the ability to sample the processed signal, thereby letting you trigger recordings of your own playing, and some kind of gate input so other signals (drum, bass, etc.) can control the guitar's amplitude.

Tap tempo is essential, because Electronica is so rhythm-oriented. Effect changes have to fit in seamlessly with the song. At the very least, you want tap tempo to affect delay; but it's even better if it can also specify a rate for LFOs (flanging, tremolo, etc.), *á la* Line 6 POD [see review on page 82].

A compressor is also important for two reasons: it can extend sustain when playing leads and it can bring up more subtle sounds, such as picking above the nut as an effect or rapping the guitar with your knuckle (it's a cool percussive sound). Compression also facilitates creating controlled feedback, even at relatively low levels.

The volume pedal allows you to mute the guitar while tuning, checking the key, changing patches, or anything else you don't want the audience to hear. Howev-



# DON'T LET THE SIZE OF YOUR WALLET AFFECT THE QUALITY OF YOUR MONITORS

minimise resonance, resulting in



Combining great British pro-audio innovation with exacting manufacturing standards, the HHB Circle range of active and passive monitors delivers detailed, accurate and powerful sound at a new price point for precision studio monitoring. The Circle 5 mid-field monitor features a revolutionary injection moulded cone, varied in thickness to



amazingly low distortion. A controlled order crossover in both the active and passive models ensures that the Circle 5's sound is never tiring, even during long mixing sessions, and the complete absence of any limiting in the active bi-amp module means that the sound remains balanced and accurate at all

listening levels.

Despite standing just over 10 inches high, the diminutive new Circle 3 packs an amazing punch and, again, is available in both active and passive versions.

And with built-in 5 channel active filtering and an on-board, 100 watt amp module, the new Circle 1 powered sub-woofer fits into any stereo or surround sound system without the need for additional amplification.

21216

IRCLE

3

Accurate monitoring is a right, not a privilege. Check out the Circle range at your local HHB dealer.

Five active Circle 5s with the new Circle 1 powered sub: The perfect 5.1 system



 HHB Communications USA LLC · 1410 Centinela Avenue, Los Angeles, CA 90025-2501, USA Tel: 310 319 1111 · Fax: 310 319 1311 · E-Mail: sales@hhbusa.com
 HHB Communications Canada Ltd · 260 King Street East, Toronto, Ontario M5A 4L5, Canada Tel: 416 867 9000 · Fax: 416 867 1080 · E-Mail: sales@hhbcanada.com
 HHB Communications Ltd · 73-75 Scrubs Lane, London NW10 6QU, UK Tel: 0181 962 5000 · Fax: 0181 962 5050 · E-Mail: sales@hhbc.co.uk



British sound at its best

http://www.hhb.co.uk

# CIRCLE 25 ON FREE INFO CARD



er, you want to hear it, which is why the headphones are important for monitoring what's going on inside the box. Get earphones with cups that enclose your ear (not "open air" types that sit on your ears), as this cuts out some of the other sound and allows you to use lower headphone levels — you don't want to blast your ears.

#### THE THREE BASIC FOOD GROUPS

For what I do, three styles seem to work best: extremely percussive effects, languid "leads," and sounds for sounds' sake (think "Third Stone from the Sun," from the first Jimi Hendrix Experience album). The model for the first two approaches are vocals: the percussive effects mirror the rap model, where words are used rhythmically; the leads are more like the divas who sing sustained phrases, often repeatedly. The sounds are there for texture.

Percussive effects come naturally to guitar (after all, it's a percussive instrument); these effects generally fall under one of several categories:

Muted strings. This is simply a "hands" technique — mute the strings while you strum. This is good for creating staccato, 1/8th-note parts.

Noise gate with high threshold. Setting a high threshold leaves only the guitar signal's peaks, thus making strummed guitar more percussive and clipped.

"Drumcoding" guitar. I've discussed this previously, but the basic idea is to use a vocoder to modulate guitar, with drums serving as the "mic" input. This superimposes the drum's rhythmic qualities on the guitar. I never mix in any dry guitar in this application.

Working the volume pedal. This is great for adding rhythmic "washes" to the sound. For example, with a power chord, slam the pedal down on the beat, then pull back slowly over the course of one or two measures. I also use it for tremolo-type effects — push down on the beat and back on the "and" (as in "one-and-two-andthree-and...").

Slides. Guitar slides fit in well with dance music, especially because very few players seem to use this technique with synths. I usually work with tonic-fifth (or fourth)-octave combinations. For example, a figure that might "loop" every measure is to slide down an octave over two beats starting with "one," hit the octave-lower note briefly on "three," then rest on "four." To add variety, from time to time, on some measures, I might slide down from the fifth instead of the octave on "one," or slide up instead of down. The basic idea is to use the slide as an element that is both percussive (like a tom with a real long ring) and melod-

ic, because you're fitting in with the key.

Leads are another story. I play very few leads in the traditional sense, but rather, long, atmospheric types of effects that are more pad-like — there are very few notes, lots of echo, and plenty of sustain (again, the volume pedal is great, as you can fade these long notes in and out). The basic lead styles I use are:

Bent sustained notes with lots of whammy bar action. In this case, I basically take a single note and work with it in as many ways possible — bend, vibrato, whammy bar dives, etc. In other words, the articulations of that note become the lead, rather than playing lots of notes.

Echoed notes with Ebow. The E-bow, a small, handheld device that drives a string into continuous sustain, is my "secret weapon." I usually throw on a ton of echo, so holding the string creates a sort of pad against which I can then layer more sounds. The latest E-bow includes a three-position switch — off, standard sustain, and octave-higher sustain. It's really cool, and people always remark on it.

Feedback. If there's a monitor speaker nearby, touching the end of the guitar neck to the cabinet can often produce extremely smooth controllable feedback effects. This is sort of like a polyphonic Ebow, although sometimes it can be awkward touching the guitar to the speaker. To prevent uncontrolled oscillation, it's usually a good idea to roll off the highs on the guitar's tone control.

and the second se	n
<b>医加尔特的</b> 名	S
And the second second	d
CARTER AND	h
A compressor is	sl
	a
	W
	s
also immediant for	CI
also important for	n
	e
St St. M. St. Sand	
	SI
two reasons: it can	T
	p
	se hi
Lot a state	li
	ti
extend sustain	b
say hoars in the second	lo
Sa tuto a Mili	a
	m
when playing leads	lo
when pidying reaus	10
	B
	If
LE LE BAR LO	th
and it can bring up	di
	fo
a start of the	yc
	m
E manager a d	in
more subtle sounds.	th
	th
	yc
	Se
	w

As to pure sound, that's an "anything goes" situation. There are often times that the overall mix transforms into something more ambient before returning to a strong beat. Scraping strings with the edge of a pick, tapping the body and letting the strings resonate, using massive amounts of distortion and just hitting open strings to create an al-

most white-noise effect, sliding something smooth and hard down the strings (if you don't have a slide handy — and you should — you can probably find an empty beer bottle somewhere that will do the job), and so on. In other words, let your creativity be your guide; remember that a guitar can generate sounds as well as notes.

### STRINGING ALONG

This type of playing can be pretty hard on strings. I use sets with a 0.010-inch for the high E, and unwound G. Extralight gauges have a harder time putting up with whammy bar abuse, and don't sustain as long. Also, graphite saddles and nuts (or other "slippery" materials) really help promote longer string life.

## **BYE FOR NOW**

If you're really adventurous, in the studio you can use a harddisk recorder to slice, dice, fold, bend, staple, and mutilate your part into something even more bizarre and/or interesting. It can also be fun to take the best guitar "bits," blast them into a sampler, and play your guitar from a keyboard. Set the pitch bend wheel for a wide range, and go to town!

Before signing off, I'd again like to emphasize that this is my own personal approach, which may or may not have anything to do with what other guitarists in Techno/Hip-Hop/Dance bands do. But I do know two things: I have lots of fun playing in this style, and, fortunately, many people like listening to it. Give "Techno guitar" a shot, and see what variations you can add to this particular theme.

#### M AWorld Radio Higory

Matches loop tampo and pitch on the fly Matches loop tampo and pitch to a project, in real time totally cool track mixing capability

Multiple trade looping and editing

OUNDRY

Incustes hundreds of stylish logps Or bring in your own

Master or slave to SMPTE timacoda, whatever works for you

Multiple audio outputs /Save your funky fusion as .WAV or AIFF

presents

admission:

\$399

Wired for Windows 95 and Windows NT

# www.sonicfoundry.com/acid 800 577 6642

Other products mentioned are trademarks or registered trademarks of their respective marks

**World Radio History** 

# Is this really the "ultimate direct recording device for guitar"?

The POD draws on Line 6's expertise in guitar amp modeling to create a small, relatively inexpensive box that's billed as the ultimate direct recording device for guitar. That's quite a claim, so let's investigate.

POD's appearance is striking: a Ushaped, rounded, candy-apple red box, made from aluminum. The center contains readouts and buttons, while controls ring the outer perimeter. However, what you see is definitely not all you get — this is a deep and clever box, with many hidden functions.

### CONTROLS


The POD stores 36 user programs (called

"channels," as in "36channel amp") in RAM. They're accessible with program changes, and can reset to the factory defaults. You program sounds with the various knobs, but many programming options, and even entire effects, are hidden within POD and are accessible only via MIDI (more on this later).

Jacks include input, right and left outs, headphones, and AC adapter jack (the wall wart has a separate AC cord so it doesn't hog barrier strip space). An "Air" switch simulates the effect of an amp being miked, and is recommended for going direct.

The heart of the unit, a 16-position rotary switch, selects various amp models from clean to "stack o' Marshalls" sounds. They're all usable; although I suspect most guitarists will gravitate to a half dozen or so favorites, each musician will probably choose a different half dozen. I won't attempt to describe the sounds, as that gets into wine-tasting land ("a pert, yet unassuming distortion, with a hint of tartness and slight sheen"). Nor will I split hairs over whether some things sound *just like* an AC-30 or whatever, because the bottom line is there are some great sounds that feel extremely tube-like.

Other controls include Output Level (not saved as part of a patch; use this to set levels to whatever the POD is feeding), Drive (distortion amount), Bass, Middle, and Treble tone controls, Channel Volume (basically for matching levels among presets), Reverb Amount, Effects Tweak, and Effects Selector. The 16 effects include compressor, tremolo, two choruses, and two flangers; six multieffects that combine one of the previous effects with delay; delay only; delay+swell (an attack fade-in effect); and bypass. An Effect Tweak knob changes one selected parameter for each effect, such as delay mix, compression ratio, etc. "Tap tempo" editing works for delay time (up to 3 seconds), as well as flanger, chorus, and tremolo rate. With the





"A host of new high-end features add more flavor to an already delicious cake . . . The real-time MIDI effects are totally new and very cool."

# -Electronic Musician

"Those who've used Cakewalk (Pro Audio) for years will appreciate the new tools and features and will wonder how they got along without them."

-Maximum PC

Pro Augio 8

5:20

60:00:0

"This product deserves its status as an industry standard, and is highly recommended."

-The Tapeless Studio

"Suddenly, features that were the sole purview of companies like SADIE and Sonic Solutions have become standard issue for Cakewalk."

-AudioMedia

# Pro Audio 8 is available worldwide.

cakewalk

24-bit

00.08:10

97

96<sup>kHz</sup>

Audio

00:20

00:00:05

10

010:00

00:00

# Visit www.cakewalk.com or call 888-CAKEWALK.

Cakewalk is a registered trademark, and Cakewalk Pro Audio and the Cakewalk logo are trademarks of Twelve Tone Systems. Inc. Other trademarks mentioned are held by their respective owners.



"Incredible price/performance ratio."

# -Game Developer

"The addition of non-destructive gain and pan envelopes, non-destructive MIDI effects, flexible mixer console and 24-bit/96 kHz sampling rate make Cakewalk Pro Audio a bona fide production powerhouse."

# --Pro Audio Review Magazine





delay + other effect options, tap tempo always controls delay.

There are some cool subtleties. For example, if the amp being modeled uses spring reverb, then the reverb does a spring algorithm. If the amp didn't include a reverb, you get a room algorithm. Also, the tone controls mimic those of the amp being modeled. In situations where there's not an exact correlation (e.g., the amp had no midrange control), POD assigns any unused controls to additional tone shaping.

Also, there are "hidden" tweaks: hold down the Tap Tempo button, and by twisting the appropriate knobs, you can add a volume boost, distortion boost, or extra presence.

### **MIDI-LAND**

Okay, now forget everything I said about programming, because with MIDI, you can go way beyond the front panel. For example, you can change the spring reverb to room and program its tone, density, diffusion, and decay. You can also access an additional 12 amp models (!), alter delay regeneration, flip the flanging phase...you get the idea. There's even a predistortion wah-wah pedal that you can access only through MIDI or the Line 6 Floorboard, and as the owner of an original Vox wah-wah, I can attest that the effect is uncannily accurate. Best of all, saving a patch retains any changes made with MIDI, even if the parameters can't be accessed via frontpanel controls. Not all multieffects do this; many use MIDI to offset an existing value, and saving ignores the offset.

So how do you access this power? There are four options: Emagic's Mac/Windows-compatible SoundDiver POD editor (included on CD-ROM), a fader box (e.g., Peavey PC1600), a computer sequencer adjunct (such as a Cubase Mixermap or Cakewalk StudioWare panel), or the Line 6 Floorboard. The Floorboard provides lim-

ited MIDI control, but makes it really easy (and fast) to work the POD live. Although the custom version of SoundDiver is a little squirrelly, an update will supposedly be available on the Line 6 Web site.

## SO WHAT'S THE CATCH?

There are really only two significant POD limitations: changing programs or effects produces pops, and, with lots of delay feedback, the pops keep echoing away. However, Line 6 is aware of this problem and is about to release a new EPROM that crossfades smoothly between patches. Mitigating factor: separate delay sections mean that echo tails from one program continue when you select another program, which is very considerate. Also, as you'd expect, some parameters glitch big-time under MIDI control. Delay changes, or changing amp models

with very different effects, cause the most artifacts; changing level-related parameters is less problematic (in fact, the volume control sounds downright smooth). Even then, fast parameter changes can cause zippering.

MANUFACTURER: Line 6, 555 St. Charles Drive, Suite 100, Thousand Oaks, CA 91360. Tel: 805-379-8900. Web: www.line6.com

APPLICATION: Provide vintage guitar amp sounds, plus effects, when recording direct or playing live.

SUMMARY: The reasonable price and cool packaging are the first things you notice, but the depth of programming and versatility also make this package special.

**STRENGTHS:** Sound modeling provides a broad, accurate tonal palette; very deep device when edited with MIDI; several real-time controls; compact and looks coal; floorboard compatibility for real-time foot control; decent selection of effects; on-board tuner.

WEAKNESSES: Switching programs/effects or changing parameters often creates clicks (note: crossfading between programs is scheduled for an upcoming ROM upgrade); accessing many functions requires MIDI savvy, or a computer to run an editing program.

**PRICE: \$399** 

EQ FREE LIT. #: 103

POD is easy to un-
derstand — even
the most technopho-
bic guitarist should
be able to get going
with a minimum of
head scratching.

Also, with lengthy delay times and lots of regeneration, some amp models seem to add a subtle crackling that occurs after about the first 6–8 repeats. This occurs because building up enough echoes can in-

> crease the amplitude to the point of distortion. However, any distortion is avoidable by lowering the Channel Volume setting.

> On a basic level, POD is easy to understand — even the most technophobic guitarist should be able to get going with a minimum of head scratching. On a deeper level, you definitely need to understand MIDI. While the manual describes POD's MIDI operation quite well, it doesn't explain MIDI basics, which may be a drawback for guitarists who aren't up on the subject.

## WHAT ABOUT LIVE?

Although promoted as more of a studio device, I played through POD live with the group Reissdorf Force in Cologne, Germany. POD was perfect for traveling techno guitar: it's small, using a 220V wall wart obviates the need for a power converter, and Tap

Tempo makes it easy to create synchronized effects. Placing a post-POD volume pedal allowed pulling back the volume to "key-match" and check tuning while listening on headphones. (The onboard tuner is extremely handy, but might be even cooler if it muted the output while tuning — perhaps by holding the button for more than two seconds.)

## THE VERDICT

Especially for the bucks, POD delivers a lot in a small package. It lacks some of the flexibility found in processors that cost considerably more, but what's amazing is the degree of flexibility it *does* incorporate. As always, though, the bottom line is sound — and, quite simply, POD has got it right. For my live setup, there's no turning back: POD has taken over the guitar processor slot and shows no signs of giving it up.

# We think our customers say it best...

...."I've now used the A-51s on almost everything including vocals, guitars, and drums. They remind me of very expensive German mics I have tracked with before..."

Adam Kasper, Producer/Engineer, (REM, Pearl Jam, Soundgarden, Ozzy Osborn)

...."We tracked all the acoustic guitars on the new Victoria Shaw album with a stereo pair of A-51s because of the way the ADK microphone gave a true representation of the guitar: a well defined high end, and an accurate low end. This is a mic we will be reaching for a lot !..."

Mick Conley (Engineer for Kathy Mattea) and Buzz Leffler Wright Studios, Nashville

...."Imagine my surprise when I plugged the ADK A-51s into a TL Audio tube valve preamp and instantly got a more vibrant and alive sound ..."

Eliot Bates, M/IQ Productions, Santa Barbara / San Francisco

...."So far I have used this mic on every project I have done since I received it ... I suspect it will become the work horse of my mic closet..."

John P. Sexton, Owner, Pegasus Productions , Louisville, KY

...."These are truly professional microphones that sound comparable to mics costing considerably more..." Joe Hadlock, Owner, BearCreek Studios, Woodinville, WA

...."I am not inherently generous with praises, but this mic really deserves it. I'm looking forward to using this mic on my current and future CD projects..."

Zoran Todorovic, Fearless Music, Beverly Hills, CA

...."I just wanted to tell you that the more we use them, the better we like them. They're great! We find ourselves reaching for them for most every session we do..."

Ken Lee, Masterpiece Sound, Lecanto, FL

...."We love 'em. These are truly world class..." Aaron Blackford and Randy Bradbery, D'Coda Blue Studios, Longview, TX

...."On the recent Pop Concerts I used them on the concert grand and the harp with very favorable results. I found it especially easy to get the full sound of the harp, which is something I don't find with other mics..."

> Michael Johnson, House Soundmixer Arlene Schnitzer Concert Hall, Oregon Symphony





PO Box 82282 Portland, OR 97282-0282 Phone : 503-772-3007 Fax : 503-772-3097 Visit our website at www.adk.cc

0 -108

CIRCLE 7200 FREE INFO CARD

With every passing day, it seems that more technology becomes available that makes a studio computer as necessary as the recording console. Once again, *EQ* presents more ways to integrate the computer into the studio, and keeps you on the cutting edge.





Gain the competitive edge by offering your clients Internet-ready MP3 files of their songs

> By Jon Luini and Allen Whitman

# Evolve or Die: Become a Web-Ready Studio!

Psst! Want to make your studio more attractive than the one across the street? Consider offering your client a CD-R or Zip disk of their audio -- encoded! Suddenly their music is Web-ready and can be uploaded onto the server of their choice. After all, it's 1999, and chances are very good that you already have a computer with a Zip drive and/or a CD burner. When your client walks out of your studio with their finished standard Red Book CD master, they can also be carrying Web-ready audio in two formats: downloadable (near-CD quality) and streaming. Here's the scoop that puts you ahead of the curve in the next wave of digital distribution.

#### HARDWARE REQUIREMENTS:

For PC users, a reasonably fast CPU (233 MHz or faster preferable, 100 MHz absolute minimum) is advised. For Mac users, a PowerPC is recommended. Regardless of the OS, 128 MB of RAM is preferred, though you can get by with a minimum of 64 MB. Lots of disk space is mandatory. You don't want to run out of steam in midstream. The FezGuys suggest trying to keep at least 1 GB of disk space free at all times. This may require a minimum of 2 GB of disk space on your computer (measured *after* all of the applications and OS are loaded). Also necessary are the above-mentioned CD burner and/or Zip drive.

## SOFTWARE REQUIREMENTS

You need a fast, stable MP3 encoder and the RealProducer from RealNctworks. For the MP3 encoder, we recommend Xing's \$35 AudioCatalyst MP3 encoder (go to: www.xingtech.com/mp3/audiocatalyst/) (Mac/PC). The basic RealProducer can be downloaded for free from RealNetworks' Web site (go to: www.real.com/products/ tools/producer/). The FezGuys currently use the older RealEncoder 5, which is nice and stable. It's also free from RealNetworks' Web site, though you have to dig around for it. For some reason known only to them, RealNetworks made it hard to list a simple URL to download it. The RealProducer supports batch encoding, but the process can be simplified considerably by acquiring any of the third-party tools listed on their Web site (prices vary).

### THE PROCESS

After the final mix and mastering, burn a regular Red Book audio CD for your customer, as usual. Now leave that newly burned CD in your computer and, with AudioCatalyst open, rip all of the tracks to 128 kbps MP3 files. The FezGuys recommend spending a few minutes entering the ID4 data (artist, alburn title, and individual song names) prior to encoding to MP3 files.

Since you're also going to make RealAudio streaming files of the music, now is the time to create the WAV files (if you are using Windows) or AIF files (for Mac users)

AudioCatalyst Elle <u>C</u> D <u>S</u> ettings <u>H</u> elp					
19 9 H	PANA	au,	a	X	Artist: Pink Floyd
Refresh Grabi Settings I	Norm.	IT MP3	CDDB Exit	Exit	Album: The Dark Side Of The M
Track name	Time	Filesize	Infor	mation	and the second second
Speak To Me - Breathe	04:02	40.80 Mb			
On The Run	03:35	36.17 Mb			
Time	07:08	72.09 Mb			
The Great Gig In The Sky	04:46	48.12 Mb			
Money	06:34	66.29 Mb			
Us And Them	07:42	77.86 Mb			
Any Colour You Like	03:27	34.93 Mb			
Brain Damage	03:52	39.12 Mb			
V Eclipse	02:04	20.92 Mb			
113 <del></del>	C. C. P.			-	- 4
9 Tracks, Playtime: 43:13 To	tal time left	00:45:41			4 H H H P 4

MAKE YOUR OWN MP3: Xing's AudioCatalyst can be used to encoe MP3 files.









# Plug in Opcode's USB Audio & MIDI Hardware And Like Other Modern Miracles — it Works

t's amazing how some things just work when you plug them in. For example, it Lused to be a pain to set up a computer for music, but Opcode engineers have changed all that with our new line of USB\* audio and MIDI interfaces. Simply plug one in. Don't open your computer, you can even leave it turned on.

And with professional specs like bit-for-bit digital audio transfers and high-speed MIDI for super-accurate timing, your computer music system will be the best on the block.

### **CIRCLE 44 ON FREE INFO CARD**

Plug in a phone and contact your local dealer today or visit www.opcode.com and browse our complete line of integrated hardware and software (and freebies too!).



The Universal Music Connection"

Dpcode Systems, Inc. 650.429.2400 fax 650.429.2401 All trademarks are the property of their respective holders. All specifications subject to change without notice. The Universal Sarial Bus is a new high-speed standard on Mac and Windows for easily connecting devices: no IRQs, no DMAs, no I/O addresses. yeahl world Radio History

# Media FORM

Mediastore: The World's Largest Distributor of MediaFORM CD Duplication Equipment

# available in 8x spa



The MediaFORM 3706 is the most MediaFORM unit ever. This 6 drive

autoloader accommodates up to 200 CDs for unattended cd duplication as well as features Rimage thermal printing directly to cd-r media.



The MediaFORM 3707 is the workhorse of the lot. This 7 drive autoloader accommodates up to 200 CDs for unattended cd duplication

The MediaFORM 3704 is a speedy and efficient solution. This 4 drive autoloader accommodates up to 150 CDs for unattend ed cd duplication.



1 to 16

The MediaFORM 2701 is a cost effective intro to automation. This single drive autoloader accommo es up to 50 CDs for unattended da cd duplication. The MediaFORM 5900 is the industry leader for multidrive systems. This 8 drive system boasts of easy one-touch operation and options for DAT import. Rimage systems allow for network connectivity to Windows NT. Share the benefits of cd publishing and printing as only Rimage can provide recorder systems Picasso Printer! Print durable, vibrant color directly to CD-R media! Add the Picasso 50-CD oder for uncitende



**CIRCLE 59 ON FREE INFO CARD** 



from the master CD-R. Windows AudioCatalyst users can easily retain the uncompressed WAV audio files that will be used for encoding RealAudio. Macintosh AudioCatalyst 1.0 users will need to rip from the CD master to AIF files first, and then create their MP3 files from the AIF files. These uncompressed AIF audio files are what you will use to build RealAudio files. Performing this task now will take a little longer, but saves time by having the files ready to input into the Real-Producer (or RealEncoder) later. It also makes more sense in our logical brains to grab the raw audio first and then encode to each format. It scales better because you can add other formats, or create 30-second samples from AIF/WAV files on your desktop without reading the data from CD again each time - your computer's hard disk is faster than your CD-ROM.

Back to MP3 creation: After filling in the ID4 data, from within AudioCatalyst (or whichever MP3 encoder you choose), select all of the tracks and click: "Go!" Or: "Start." Or: "Get On With it, Already!" AudioCatalyst users can expect each MP3 track to take approximatcly one minute of encoding time per minute of audio (other MP3 encoders may vary considerably). Each MP3 file will take approximately 1 MB of disk space for each minute of audio. A cup of coffee, a load of laundry (what self-respecting project recording studio can possibly get by without an industrial grade, front-loading washer and gas dryer?) and some amusing conversation, and voila, the MP3-encoded files are now ready to copy onto another CD-R or Zip disk.

Tips and techniques about the use and usefulness of the Xing AudioCatalyst encoder are covered in great detail in the FezGuys columns #29 (Mar. '99) and #30 (Apr. '99), available anytime on the Web at www.fezguys.com and www.eqmag.com.

Now it's time to create streaming RealAudio versions of the songs. Use your RealProducer (or RealEncoder) with the WAV (or AIF for Macintosh users) files as source material. The FezGuys recommend that streaming files be provided in three handy bit rates: 28k (mono), 56k (also mono), and 128k or ISDN (stereo). This gives a listener the opportunity to experience sound quality in proportion to the speed they're connected to the Internet. The use and abuse of RealAudio cncoding products is covered in loving detail in FezGuys columns #4 (Feb. '97) and #25 (Nov.

'98), also available anytime at www.fezguys.com.

Your customer may also want 30-second song previews. Allow her to choose the segment she feels best represents what the song is about. Make a separate file of that seginent, pulled from the previously saved WAV (or AIF) files, using your sound editor application (CoolEdit for Windows, SoundEdit16 for Macintosh, etc.). Don't forget to include fade-ins and fade-outs! It's the gloss that makes a Web page shine. Then, from within your RealAudio encoder, open the file of that segment and encode. Use the same three bit-rate settings you created for the complete songs earlier. Remember the 11th commandment: "Be Consistent."

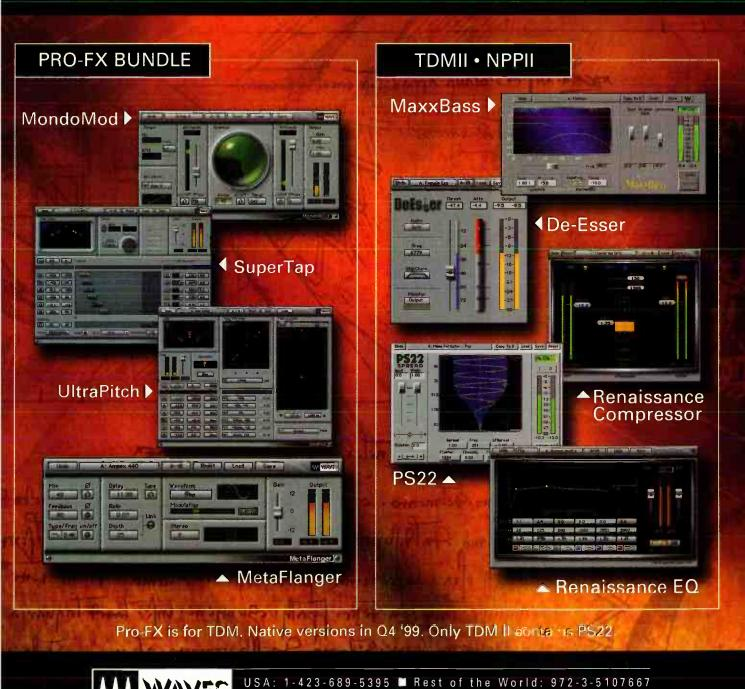
When encoding for low-streaming bit rates (28k and 56k), it's possible to get passable audio quality using your mastered CD as the source material. But if you're the type who likes to go the extra mile (and create listenable RealAudio files), then some kind of sonic optimization is called for. There are several choices. Waves (www.waves.com) is one of a variety of high-quality software plug-ins. A basic compressor, equalizer, and reverb plug-in pack runs about \$100. The Cutting Edge Omnia.net (www.nogrunge.com), reviewed in the March issue, is the Maserati of streaming audio optimization hardware. But at \$3800, it may be just a bit over the top for the project studio. A quick fix for improving sonic legibility is the built-in "normalize" feature in AudioCatalyst. (Note: The Macintosh version does not support this yet.) When using software plug-ins, open your WAV/AIF files and optimize them before creating RealAudio files. If you use outboard processing hardware such as the Omnia or even a basic compressor, you will need to digitize all of your audio as the first step, running it through the device before building your WAV/AIF files. For example, play the CD from a stock CD player, route it through your mixing consoles through your hardware processor, and then send an input into your computer (and sound editor of choice).

By this point, you've got a hard drive full of MP3 and RealAudio files. Make sure to organize them in hierarchical folders in a sensible way. Now double-check their playability - there are few things worse than a CD-R full of corrupted sound files! Once you're satisfied, burn to CD-R or Zip disks. Your client

continued on page 138

# **NACE OF CONTROL OF CO**

For the Masters, yesterday's best isn't good enough. Introducing genuine innovation in effects plug-ins with the Pro-FX bundle as well as the new TDM II & NPP II collections of Waves classics representing genuine value. Today's best is a mix of fresh approaches to classics and innovation from Waves — The Genuine Article. You can rely on us to support your efforts and provide the tools that you have come to depend on.



CIRCLE 52 ON PREE INFO CARD

W

6

V

0

S

C

.

0

m

W

HE GENUINE ARTICLE

W

W



Two monitors are better than one when working with complicated DAW projects By Eddie Ciletti

# Computer Desktop Clutter Solutions

Digital audio and sequencing programs not only like RAM and fast processors — they also need lots of desktop space to display all the open windows typical of these programs. For example, with a MIDI + digital audio sequencer, you'll typically have a track view, a window with some digital audio, master tempo window, level meters, and maybe even some notation. It's enough to make you wish for a 35-inch monitor.

A really large monitor might be beyond your budget, but you still have two options for a bigger desktop: increase the screen resolution or run dual monitors.

The typical desktop is 640 pixels wide by 480 pixels high; fig. 1a shows how 640 x 480 pixels fills a standard 15-inch (14-inch viewable) monitor. Increasing the monitor's resolution will make everything smaller, thus clearing more desktop space. To tweak resolution in Windows machines, click the Display icon in the Windows Control Panel. For the Mac, go to the Monitors control panel.

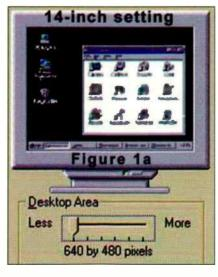
Fig. 1b shows the results of selecting 1152 x 864 resolution (for a 21-inch monitor). Note, however, that increased resolution may not be possible with smaller monitors (less than 17 inches), or if your video card doesn't have enough memory.

Running dual monitors is fairly new to Windows, but has been a mainstay on the MacOS for years. Typically, you use the Mac's standard video out for one monitor and a graphics card for the other monitor. Call up the "Monitors" control panel, choose which monitor is #1 and which is #2, and you're set.

Windows 98 makes installing a second monitor relatively easy. As with any computer tweak, your configuration, as well as the results after any change, will vary. I "modified" a computer with a Pentium II processor and STB monitor card (in the AGP slot). Loaded with 16 MB of video RAM (V-RAM), this card can deliver a resolution of 1600 x 1200 pixels and should connect to the better of the two displays.

After shutting down the system, I installed a no-frills 1 MB Trident card. The operating system re-directed the desktop to this display, now designated Monitor-1; the STB-driven monitor was Monitor-2. The designations can't be swapped, and they may not seem like the optimum choice at first, but be patient. Remember that the good monitor and AGP card should stick together.

Be sure to check out the System folder in the Control Panel. Win98 will see the PCI card first, but may have difficulty correctly re-identifying the AGP card. You may even have to virtually "remove" the card from the system folder, and let Windows try to find it again. (Fig. 2 shows both cards being prop-



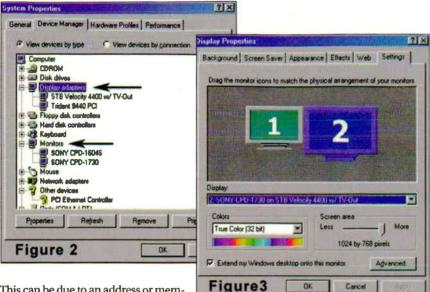
erly identified. Note the option to "Remove" any of the items on the list.)

Whenever reconfiguring, always reboot to make sure things stick, even if you aren't prompted to do so. I am always surprised when things work; you can only laugh when they don't.

If Windows does correctly identify the AGP card during the next reboot, you should see basic DOS-style text on the #2 display. Once the Win98 desktop is through with its gyrations and advertisements (you can remove offenders from the Start menu), open the Control Panel, click Display, then Settings. You should now see two monitor icons, labeled #1 and #2, indicating that each monitor can be optimized for resolution and bit depth (fig. 3).

While the hardware settings for each video card are transparent to the user, the operating system may choose a configuration that creates wild psychedelic effects.





This can be due to an address or memory allocation conflict. Here's what happened to me.

Settings that worked for Monitor-1 after the computer first identified the PCI card may (need to) be altered when the Monitor-2 comes online. For example, I set #1 for 800 x 600 with 256 colors. Enabling #2 (in the Settings window) sent #1 into a no-color, highcontrast, B&W mode! (At least I could drag windows over to #2 to make changes.) Tweaking monitor #1 from 8-bit to 16-bit color mode resolved the conflict, and *voila* two screens!

I assigned the lo-res card (and older monitor) to desktop duty as Monitor-1. Icons require no graphic wizardry. All the programs that require resolution can be dragged onto the hi-res desktop, Monitor-2. Adobe Premiere, for example, would not let me drag a "maximized" window onto #2 without first de-maximizing. (The Windows option between "maximize" and "minimize" is called "size.") Keep this idiosyncrasy in mind, because each program may require a slightly different approach. *Note:* Keep all your icons on Monitor-1. If Monitor-2 fails to boot, the icons will automatically migrate to #1 and stay there (even if the next reboot is glitch-free).

Unless the two monitors are identical (including age), it will be difficult to match the "color temperature." Some monitors allow global Color Temperature settings. The "computer default standard" is 9300 Kelvin (a cold blue-white), while the 6500 Kelvin "video" standard achieves its warmth by using less blue.

I did end up with an error message while booting: "either system.ini or registry can't find pcilink.vxd." I searched for this file, as well as the file seeking it, without success. I don't understand registry-speak, so rather than live with an error message, I reinstalled the operating system by booting from my Win98 startup floppy (you have made one, haven't you?) and installing a new, clean operating system from the Win98 CD-ROM. This is the easiest way to clean up boot-error messages.

# **PIXELS AND RESOLUTION**

Figure 4

8-bit

16-bit

24-bit

32-bit

Squeezing more on the desktop forces the monitor to work harder to produce detail. "Dot pitch" is the spacing between the colored-phosphor deposits on the screen, typi-

Color Palette

True Color

256 Colors

True Color

65536 Colors

16777216 Colors

cally specified from 0.22 mm to 0.30 mm, smaller being better. But resolution goes beyond that. The monitor circuitry must also run at higher frequencies and scan rates. Look for a mon-

itor that can do at least one level beyond your target. Most can do 1280 x 1024. A typical setting is 1024 x 768.

A card's bit depth determines the color's dynamic range, from the brightest to the darkest. The basic minimum is 8 to 10 bits per primary color: red, green, and blue. "Photographic" ac-

> curacy is stated as either 24 bits, or millions of colors, or as "True Color." With Windows, click

> on the Display icon to set bit resolution. The number of options depends on the amount of V-RAM, or the memory lo-

cated on the video card (fig. 4). At least 8 MB is recommended; a couple of MB will work for the basic desktop.




We know you're out there talking about us because so many of our new customers are referrals. Haven't you heard?

Call now for your FREE CATALOG or hit our website!

800 3566-55844 Pro Audio, Video, Lights OFULL COMPASS

CIRCLE 28 ON FREE INFO CARD



How to keep the PC's noise out of your recordings

By David Miles Huber

# Ways to Reduce Hard Drive Noise

A few issues back, a reader wrote in asking that we address the issue of excessive hard drive and multi-spin CD-ROM noise. It's definitely a subject that's been on my mind as of late, and I couldn't agree more that it's a really big problem for music production facilities of all types and sizes.

It always seemed ironic that we have been forced to place our computers smackdab in the middle of the soundfield. This problem has eased some with the onslaught of tower cases, because we've finally been able to get our workhorses off the desk and onto the floor. This has helped keep disk and fan noise pollution to a minimum. (I always recommend that folks get a really big tower with lots-o-bays, so that they won't run out of slots and will have

room to maneuver when doing upgrades or repairs.) Even still, the problem of noise continues to make its presence hoard. That said, the following are a few solutions that can help reduce or eliminate "PC pollution."

### **SILENT SYSTEMS**


One of the most effective ways that I've found to greatly reduce noise for the IBM-compatible PC is the Hushkit (\$114–149.90, depending upon your PC type) from the folks at Silent Systems (www.silentsystems.com; 1-888-HUSHKIT). Hushkit is a noisedampening hardware kit comprised of a special case that mounts into an available 5-1/4inch drive bay to completely onclose a 3-1/2-inch drive in a foamlined, plastic case. Also included is a specially designed CPU fan and AT or ATX-style power supply that directly replaces your PC's current parts. By using a special fan and airflow design, this 230-watt, line-conditioned supply can greatly reduce component and hard drive noise.

I've had a Hushkit in my PC for several years, and it's reduced my PC's noise to the point that you can hardly tell the computer's on. [*See the Hushkit review* on page 98.] I was an instant convert from the moment I installed it. The only catch is that you have to make sure that you have enough open 5-1/4-inch bays to handle both your hard- and CD-ROM drives (i.e., a big tower). Although Hushkits aren't available for Macs, those of you who have systems containing 5-1/4-inch drive bays can still install a SilentDrive hard drive case into your 'puter for \$29.95).

#### **MORE SILENCE**

Another way to eliminate your computer noise problems is to remove the PC from your production room altogether. This is the approach taken by the Ex•ten•dit line of devices from Gefen Systems (www.Gefen.com; 1-800-545-6900).

Ex•ten•dit acts like a super-extension cord, letting you place your monitor, keyboard, and PS/2 or RS232 mouse away from the CPU. From a setup standpoint, this system's theoretically a no-brainer! Just plug the peripherals into the sender unit and use similar cords to plug the receiver unit into the PC. The two boxes are



Before you buy software for your DSP Factory, check to make sure it supports all of the amazing features of this powerful card. MxTrax supports all of the features including:

-REALTIME mixing using DSP

Full P

-REALTIME 4-band parametric EQ on 24 input channels\*

-REALTIME DYNAMICS on 24 input channels\*, including compressors, expanders, companders, gates, and ducking

-REALTIME DELAY on 24 input channels\*

Get the

from your

-REALTIME FADERS on 24 input channels\*

-REALTIME PANNERS on 24 input channels\*

-REALTIME ATTENUATORS on 24 input channels\*

-REALTIME DSP FX - 2 stereo FX (4 with 2 cards), your choice of these 40 effects.

> Reverb Hall, Reverb Room, Reverb Stage, Reverb Plate, Early Ref, Gate Reverb, Reverse Gate, Mono Deloy, Stereo Delay, Mod. Delay, Delay LCR, Echo, Chorus, Flange, Symphonic, Phoser, Auto Pan, Tremolo, HQ Pitch, Dual Pitch, Rotary, Ring Mod, Mod. Filter, Distortion, Amp Simulate, Dyna.Filter, Dyno.Flange, Dyna.Phaser, Rev+Chorus, Rev->Chorus, Rev+Flange, Rev->Flange, Rev+Sympho, Rev->Sympho, Rev+Pan, Delay+ER, Delay->ER, Delay+Rev, Delay->Rev, Dist->Delay (\*48 input channels with 2 cards)

# Plus these great MxTrax features:

911

Create your awn mixers with MxTrax's famous drag-and-drap mixer architecture! No kidding, *build your own mixer*. Create from 1 to 24 input channels. Drop on EQ's, Compressors, Panners, Aux Sends, Solo/Mute/Automate buttons, Expanders, Attenuators, Phose Inverters, Delay. It's as easy as drag-and-drop. Save your mixer to use later in other projects.

**AUTOMATION** All mixer controls can be automated! Record movements in Faders, Panners, Compressor and Gate settings, EQ parameters, and much mare. And updating automation is as easy as grabbing o control during playback and moving it.

**PROJECTS** Save your tracks and saundfiles, your custam mixer, your control automation, and your edits, all with a single mouse click! The Project file remembers your entire project. You can even load in a previous project, and **undo an edit you did last week!** 

EDITING Cut-and-Paste edits are lightning fast. Instantaneous Fades and Gain Change. Unlimited undos!



17113 Minnetonka Blvd. • Suite 300 Minnetonka, MN 55345 • (612) 449-6481 www.minnetonkaaudio.com

CIRCLE 21 ON FREE INFO CARD

Copy Pa Pepta Del te Cut lim. Cop, Tin e De - Time Insert Lime Fade Snar Nudge Grup, Ungroup Spl . M. Bak Gran Change N, molize Sel-+ Nov in Time Marker Zes n m/Out lident Vitical Sang of tack Track Scroll Left/Right Ar.d. Insert, Delete Tracks Gr. up Cu G. Color Group Part Group Delete Group Lod Gri up Crossfade Group Trim Group split Group Gain Change Gr up Normal ze Group Mene in Time Play from Beginning Play Section Poy from Correct Plus to In Point Play to Out Point Loop Jump to Space Point America In Polis Jump to Out Point Jump - Marc.r Zoom In by 2 Zoon Cast m 2 Zemm to Stamole L vel Zoom to Full Recording Restart via eform S ale in P of Tim S als in B at per Minute

Scrub Automatian

Autor in Lon Stop

Nondestructive Waveform Editing

YAMA

OR

CT

CALL NUMBER OF THE PARTY OF THE OWNER OF

CONTRACTOR NAMES

# **QUIET!**

When it comes to keeping the noise down, I like the remote PC concept the best. If you go that route, it's a great idea to keep the computers in your coldest room. Some day, you'll be able to do this with all your gear. When you finally become comfortable with the idea of using a controller work surface (and an affordable, well-designed one becomes available), you can fill the control room only with the essentials, keep it cooler, and make it a better acoustic space. In the meantime, keeping your gear "chilled" will improve reliability and extend life.

Heat reduces the life of your gear. I've made a point to add extra fans to my PC, doing the same kinda mod on them as I do — and I've shown in

then connected over a distance of up to 100 feet for the PC PCX100 version, and up to 250 feet for the TSE100S/R Mac-based unit, by a rather expensive connecting cable (for example, a 25-foot cable for the Mac unit costs an additional \$109). Both these pages — with the DA-88. By reversing the power supply fan direction and installing a filter, cleaner air is drawn into the machine. This helps the power supply the most, but it also keeps dust and other non-musical funk from collecting in your floppy, Zip, and CD drives. I then find another place to put a fan (on the front) to improve the airflow from rear to front.

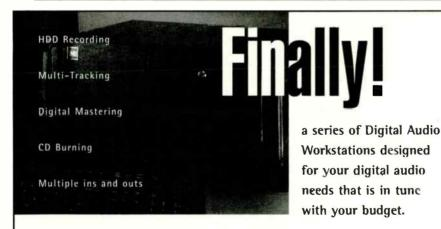
Remember that quieter fans most likely reduce airflow, so anything you can do to reduce heat helps. Be sure there's a fan on your processor (and that it's still spinning), *plus* take note of other heat sources inside your computer — especially DSP chips on the audio and video cards. If necessary, add fans nearby. —*Eddie Ciletti* 

the PC and Mac versions cost \$495 without the connecting cables.

For those of you who like to do things your own way, there are several ways to skin a cat. For example, you might be surprised how far you can get monitor, mouse, and keyboard cables away from the CPU. This would let you place it away from your workspace or in a nearby closet. Alternatively, you could reduce noise by designing a corner gobo or sonic iso-box that could house your computer.

To build the latter, all that's needed is for you (or your favorite woodworker) to design a sturdy wooden box that's been lined with a medium-density foam. You could leave the rear open, or enclose it and design in several low-noise fans that are quiet enough to keep the noise down yet large enough to prevent heat buildup. (I'd recommend using "at least" one fan to blow air directly into the case and one to vent air out at the top of the case.)

For the front, you might want to design a Plexiglas door that can be easily opened and possibly even locked. When closed, it's important that the door let you see all the drive and system activity lights. Pay special care to the proper ventilation of your computer. You don't need to have problems crop up due to excessive heat buildup.



The DSR2000 and the IMI2000 are two complete computer-based Digital Audio Workstations designed by Interactive Microsystems, Inc. Professional digital multi-tracking, digital mastering, CD burning, and CD duplication are no longer out of reach. IMI has designed the 2000 series to meet the requirements of digital audio recording and mastering. Why mess with audio tape when you can edit your recordings using non-destructive editing, and insert seamless crossfades? You can also take advantage of the digital effects. IMI also offers software/hardware packages to convert your existing PC into a DAW. You can also check out IMI's line of computers designed for those who want to upgrade their existing PC. IMI gives you Digital Audio Solutions and *it's about time*.

# Interactive Microsystems Inc.

847.426.1950 www.imidaw.com

# Les Claypool has agreed to read this little card for us:



\*Hello there, I'm Les Claupool and I play in a band called Primus, believe it or not, and the folks at H.E.A.R. have always done some pretty wonderful things... so I've agreed to read this little card

for them and it says, "Are your ears ringing? Are sounds muffled after a show? If so, find out what you need to know about protecting your hearing, Contact H.E.A.R. on the world wide web at

www.hearnet.com." Hot Cheese!"



H.E.A.R. is a non profit 501(c)(3) organization. For an info pack on hearing loss and protection send \$10 to H.E.A.R. P.O. 460847 S.F., CA 94146 or call 415.773.9590 www.hearnet.com

# CIRCLE 96 ON FREE INFO CARD



We concentrated first on the quality of conversion with the AUDI/OTM series. Then we added the professional features you need to get the job done right. Nothing fancy, just great sound and ease of use. 24 bits is our standard, as always. ADAT lightpipes provide compatibility, low cost, case of use, and freedom from ground loops and EMI/RFI. Check them out at your favorite music/pro audio store. Full specifications and suggested list prices available on our website.



AD/24 DA/24

*Eight channels in a standard half rack package.* Mix and match octets of conversion. Balanced XLRs (+4/-10) and 117dB S/N ratio make sure your audio is pure. Features word clock, activity/peak LEDs, 48KHz/44.1KHz sample rates.




AD/9624 DA/9624

Mastering quality converters run at 96KHz/88.2KHz switchable to 48KHz/44.1KHz. Eight channels made them great for DVD/surround. Can also be used as an AES/EBU interface. Connects to STUDI/O via the S/MUX<sup>TM</sup> system. Features +4dBu balanced XLR, switchable dither, bit splitting, precision analog level trims, LED indicators for status and signal level.



Designed for video post, to connect AES/EBU, SPDIF, and TDIF equipment to your DAW via STUDI/O. Features word/video lock, source switching per channel (AES/TDIF), input sample rate tracking (async. sample rate conversion), pull-up/pull-down locked to NTSC/PAL video, activity LED's on each input and output channel, illuminated buttons, switchable SPDIF/AES output format, full 24-bit signal path (20-bit sample rate conversion).





# STUDI/O

Of course, the Award Winning DAW interface which gives you everything you need (pristine 24-bit audio, compatibility, expandability) without everything you don't need (high price). Just about every audio editor around - Mac and PC - is compatible (check our website for up to date compatibility info and application notes), and with the new the S/MUX<sup>TM</sup> system you can now use your favorite application for 96KHz projects.

Sonorus, Inc., 111 E. 12th St., NY, NY 10003, USA Phone: +1-212-253-7700 Fax +1-212-253-7701 http://www.sonorus.com info@sonorus.com
All trademarks registered by their respective companies. @Sonorus, Inc.

World Refrectes 74 ON FREE INFO CARD





Computers should be seen and not heard (at least when they're not supposed to make noise). Here's a way to quiet down those noisy PCs.

By David Miles Huber

# Silent Systems HushKit and SilentDrive

Noise! Noise! Noise! It's everywhere. In the streets, in the car, and even in our studios. It seems like we spend all those bucks getting the best sound possible, only to gunk it all up by placing this big computer box that's full of noisy fans and whirring hard drives right between our speakers. Well, folks, someone's finally come up with a cost-effective solution for substantially quieting the PC down to levels that have to be experienced to be believed.

Yup. It's true. The folks at Silent Systems, Inc. have tackled the problem of PC noise pollution by coming up with simple hardware solutions: SilentDrive and HushKit.

## SILENTDRIVE

SilentDrive reduces up to 98 percent of a 3 1/2-inch hard drive's noise by sealing the drive in a suspended plastic container that fits into a standard 51/4-inch half-height drive bay. The container's innards are lined with sound-dampening foam, while upper and lower metal plates safely conduct heat away from the drive to the computer's outside drive bay casing. Pretty simple!

### HUSHKIT

The HushKit lets you totally re-vamp your PC's noise specs by packaging a single SilentDrive (those of you with dual-drive systems should buy an extra Silent-Drive), along with a specially designed CPU fan and power supply.

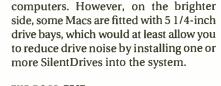
The Eldorado CPU fan (so named because the fan blades look like the fins on the Caddy) reduces noise by using a quieter motor and lighter fan blades (which cut down on air drag, thereby reducing noise.) It's meant as a simple snap-on replacement to PCs with standard Pentium CPU fans. The SilentPower power supply acts as a direct replacement for your PC's current supply. By using a special fan and airflow design, this 230-watt, line-conditioned supply can reduce component noise by up to 90 percent!

It should be pointed out that PCs make use of two different types of power supplies: AT and ATX. The easiest way to tell if you have an AT is to look at the back

of the PC. If vou can see fan blades directly behind the air exit hole, then you have an AT. If no fan blades are visible, you probably have an ATX supply (which is a different type and costs a few extra bucks).

#### **MAC WOES**

Unfortunately, SilentPower isn't available for the Mac at this time. This is due to the wide range of power supply formats that exist among Macintosh



# THE ROAD TEST


typical PC

40

dB

Installing the AT version of HushKit into my PC took only about 45 minutes, without exchanging a single swear word (my basic benchmark these days). I have to tell you that my PC's original chassis started

unit



out its life as a 12 MHz/286. I just kept upgrading it to its present muscle-man state. This has a few advantages and minor disadvantage over present-day PC systems. First, I really like the fact that my older chassis includes two, 5-1/4-inch hard drive bays. This means that I could easily install both of my drives into two Silent Drive containers without having to sacrifice any of my front-accessible bays (which are all filled). Newer mini-towers only have internal bay space for two 3-1/2inch drives and, as such, most folks will have to free up one or two empty 5-1/2inch bays for the SilentDrive containers. For all you serious hardware junkies that don't have any real estate to spare, I'd suggest that you transfer your PC's innards into a full-height tower case. There's not much that I can say about the Eldorado CPU fan, except that the old fan snapped off and the Eldorado snapped into its place without any hitch at all.

MANUFACTURER: Silent Systems, Inc., 20 Commerce Way, Wobum, MA 01801. Tel: 781-932-8444, sales: 888-HUSHKIT 487-4548). Web: www.silentsystems.com.

APPLICATION: A hardware retrofit that significantly reduces the noise output of any IBM-compatible PC, allowing you to hear your music, not the computer.

STRENGTHS: Simple, easy-to-install hardware kit that is foolproof in nature.

WEAKNESSES: No Mac version is available.

MINIMUM SYSTEM REQUIREMENTS: SilentDrive: One available 5 1/4-inch bay per drive; HushKit: AT or ATX IBM PC-compatible computer (that includes just about all of them.)

PRICE: SilentDrive, \$49; HushKit, \$149. EQ FREE LIT. #: 104

Due to the age of my case, I had to remove my old power supply and then bolt the SilentPower supply down to the PC's chassis in a non-standard fashion. Such a situation is rare, since most newer computers have standard power supply fittings that'll easily accommodate the Silent-Power supply. However, even with this small hitch, installing the new power supply took only about 10 minutes.

Then came the moment of truth. I turned on the computer and was struck by an awesome silence! I estimated the noise to be about a quarter as loud as it had originally been just moments earlier. At last, I won't have to turn up the monitors to drown out the PC noise. Q: Would I recommend your installing or having your PC dealer install a HushKit? A: In an absolute heartbeat (which I can now hear...).

**Ultimate Music Production Audio Card** 

- 20 I/O PCI Card
- 4 powerful SHARC DSPs
  24-bit / 96k audio

innin jutut

32-bit realtime DSP suite

• Compatible with your Audio/MIDI software • Expandable & open-ended • 3rd-Party Plug-ins!

# **Need Analog Synths?** ...how about 6 great analogs?!?

- FM Synths!
- Akai compatible Sample Players
- Massive Modular Synth!
- Professional 32 Ch.
- **Digital Mixing Console**



#### CIRCLE 46 ON FREE INFO CARD

# Coming Soon...

So who is Generation EQ? Well, you are — our readers. And we are aware that, to meet your diversified

recording and sound needs, Generation EQ is demanding more from their favorite magazine (that would be us). As a result, we are preparing a major roll-out of several new sections to provide the most timely and authoritative buying information to you.

We'll always be delivering the same tips, techniques, and expert columnists that Generation EQ has relied on every month for ten years. But now there's even more:

# EQ NewS

The type of late-breaking, cutting edge industry and technology information that will make our readers the most savvy professionals in the business. We're not talking the typical trade reports. We're talking about news that will impact your businesses and creative lives. What's up with MP3? Any cutting edge reports on data storage? Any news about DVD-Audio and surround?

# Drive!

As recording continues its embrace of computerized hard disk storage, how can you integrate

these new technologies with your studio systems. *Drive!* will offer computer systems integration advice so that you can make your existing project studios even more productive and creative with PC-based cards, plug-ins, DSP, storage, and networking.

# Groove

All\_New

Sections

Yes, we know that you're performing with your studios. too. Generation EQ is breaking out of the studio and out onto stage, finding work in today's dance scene. This new section will encourage you to adapt your mastery of studio technology into live performing in clubs and stages, as well as recording this new kind of music.

# EQMultimedia

Editorial

Games, video. the Internet, and DVD are all demanding more from today's project audio-torvideo professional. Project post is itself taking over the postproduction scene, the way that project recording did the same to commercial recording over the past ten years. And with a greater number of visual projects to work on, you require audio-for-video from EQ every single month.

and bit-rate setting support at all. To get around these problems, special software routines had to be programmed into the interface. As a result of the quirkiness of USB, you must press the "Set" button in the Configuration Software window before changing to a new rate or bit setting. If you don't, nothing will happen, and you'll be as confused as I was when I first tried to change between rates.

For starters, it's almost an understatement to say that USB lives up to its promises of easy installation. There were no IRQs, DMAs, or I/O addresses to set, and no cases to open. It was basically a welcome no-brainer. Each time you plug the DATport into the PC, it automatically configures itself (even with the power turned on). In addition, it gets its power from the USB (so you don't have to worry about any batteries or pesky wall warts).

The best part by far is the sound. Since your DAT or S/PDIF-equipped device provides the conversion, the sound is absolutely top-notch. For a while now, I've predicted that USB was going to revolutionize pro sound on both the laptop and desktop PC (no matter which platform). The DATport will definitely help lead the way towards making this a reality. *Viva la* USB revolution!

MANUFACTURER: Opcode Systems, Inc., 365 East Middlefield Road, Mountain View, CA 94043. Tel: 650-429-2400. Web: www.opcode.com.

APPLICATION: Provides a simple, straightforward 32 kHz, 44.1 kHz, and 48 kHz S/PDIF digital audio interface to any IBM PC that's equipped with a USB port. (Support for any Mac with USB should be available by the time you read this.)

SUMMARY: DATport creates a highquality, 2-channel digital link between any external digital S/PDIF audio device and any USB-compatible computer that's running under Windows 98.

STRENGTHS: Easy to install and just as easy to use. Finally, laptop and other USBequipped PCs can be used to edit pro-quality audio!

WEAKNESSES: Besides a slightly quirky configuration interface, there really aren't any.

MANUAL: Simple, well-written manual that got me up and running in no time. It could include a bit more info on the "Instant Playback" option and the need to press "Set" when changing between rates.

SYSTEM REQUIREMENTS: Pentium 133 or faster, with Win 98 installed USB port or USB hub Windows 98 CD (for driver installation).

PRICE: \$249.95 EQ FREE LIT. #: 105

# Inspiration...

Creative control at your fingertips! Motor Mix<sup>™</sup> by CM Automation is the world's first dedicated worksurface for mixing digital audio. It is capable of operating any DAW software on any computer platform. Slightly larger than a sheet of notebook paper, Motor Mix has controls that are laid out like a traditional mixing console channel strip. Operating this worksurface is quick, intuitive and easy. You are in complete control of your digital audio mixing software. When inspiration hits, let the music be first and the mouse.

Partners:

MOTU


Use the 100mm motorized faders to make perfect mixes every time. View switches allow you to navigate any number of channels. 8 high resolution rotary knobs control panning, EQ, dynamics, effect send levels and more. When addressing DSP plug-ins, you can power through 8 parameters at a time. Backlit LCD panel displays the channel labels, rotary knob settings, routing and meters. So if the mouse is cramping your style or you are tired of searching for controls on your monitor - consider the power and simplicity of Motor Mix.

AUDIO SOFTWARE.INC



CIRCLE OF ON TREE INFO CARD





Here's a good read while waiting for those large files to process By Craig Anderton

# EQ Book Review

Top 30 Music Shareware Windows

Published by Wizoo

134 pages, softcover; with Win 3.1/95 compatible mixed-mode CD

Author René Algesheimer surfed the 'Net and returned with a collection of 30 cool shareware programs. This 134-page book


not only describes them, but also includes them on an a c c o m p a n y i n g mixed-mode CD-ROM (there are also some audio examples on the CD).

Program categories consist of software synthesizers and groove tools, audio editors and converters, trackers (these generate MOD files), sequencers, audio players, audio CD-to-WAV "rippers," and some miscellaneous programs.

There's also a chapter on shareware, the Internet, and downloading (the CD even includes WinZip if you decide to do some surfing and don't have a suitable ZIP file converter).

Each program description has a similar format: name, specs (author, date, size, system requirements, registration procedures, etc.), and a short description (often with a few useful tips). Also included is a summary that reads like a magazine minireview — a paragraph or two, and a rating of documentation, interface, functionality, stability, vibe, value, and bottom line. This helps you decide whether the program is worth taking the time to learn (and whether it justifies the hard-drive space).

The book is put together really well, but what about the programs? The author claims that hundreds of programs were evaluated; I believe it, as I've spent quite



as I ve spent quite a bit of time checking out shareware programs and definitely agree with the choices. Overall, the selection and quality are excellent.

Of course, it's not surprising that this software doesn't always measure up to commercial versions; what is surprising is how great some of these programs are. They're nothing if not cost-effective; with typical registration costs under \$50 (sometimes way

under), these programs are quite a deal. Simply stated, *Top 30 Shareware Windows* is the fastest, easiest, and best way to find out about them.

Available from Wizoo, c/o Music Trade Center, 495 Lorimer St., Brooklyn, NY 11211. Tel. (718) 963-2777; fax (718) 302-4890, or from www.wizoo.com. PRICE: \$27.90 EQ FREE LIT. #: 106

# StudioNIX DIGITAL RECORDING STATION

# Turn your PC into an affordable digital recording studio

Now from Peavey<sup>®</sup> and Cakewalk<sup>®</sup> comes StudioMix<sup>®</sup>, the integrated multitrack recording software and mixing console for PCs. StudioMix combines the best of both worlds—fast, flexible multitrack software and professional, customizable mixing hardware—all in one seamlessly integrated system. What more would you expect from the industry's leaders?

featuring

motorized

faders

# Record it.

- 8 tracks of digital audio
- 256 tracks of MIDI
- Non-linear track editing

# Mix it.

- 9 Motorized faders
- 8 independent control modules, assignable to MIDI or audio tracks
- Assignable faders, knobs and command macro buttons
- Transport controls
- Fader and knob movements captured in software for instant scene recall
- Built-in audio mixer for mic, stereo line input, mix-out, and line-level monitoring

# Expand it.

- Upgrade the multitrack software for the latest feature enhancements
- Add DirectX audio plug-ins as needed

Test drive this recording breakthrough at your nearest Cakewalk or Peavey dealer.



VISIT US ON THE WEB www.peavey.com and www.cakewalk.com CIRCLE 34 ON TREE INFO CARD



# A Digital Mixer That Works Like A Mixer

un / 1

Wik ) Ricon 6

MDI IST

7/8

111

9/10

# Mic/Line Input

nput

High Quality Low Noise Mic Preamp **Balanced Line** 

Hic/Line Switch

0 dB Pad Gain **Band Fully** 

arametric EQ **Aux Sends** ux 3 & 4 Wired to ternal Reverb 8 Iulti-FX Processor

nvironment ngages Insert Effects liew - Assigns

Channel to Master Mute

Programmable Solo/Cue

# laster ction

12-segment LED VU

Back-lit LCD Display

Data Wheel and Function Keys

/irtual Effects Rack: Up to 12 Additional Effects Can le Inserted on Inputs or Outputs

0 mm Motorized Data Entry ader

wo-watt Headphone Amp

ual Two-mix Outputs Plus wo Analog Auxiliary Outputs

12 Inputs (6 Mic/Line) Plus 2 Stereo & 2 Digital (AES/EBU & S/PDIF)

> **RED 208 Proprietary DSP w/ 40-bit Internal Processing**

20-bit ADs & DAs w/ 64x Oversampling

Internal Reverb & Multi FX on Auxes, Plus Up to 12 Additional Insert Effects, Included Standard

128 Snap Shots, EQ & Effects Library

AES/EBU & S/PDIF Ins & Outs

Dynamic Automation From Channel Knobs

**Optional AES/EBU & ADAT Interface cards** \$1,495 MSRP





<u>) ()</u>

00

06

that works like an analog mixer. Its intuitive interface is so easy to use, you can pick one up on the way to your next gig. If you're comfortable with an analog mixer, the Falcon will be a snap. And, at a list price of only \$1,495, the Falcon provides processing power that rivals digital mixers costing several times more. Equally at home in live sound and recording applications, the feature-packed Falcon is a real value, delivering the performance you would expect from Generalmusic, the industry's most innovative manufacturer.

Generalmusic's Falcon is a digital mixer



Generalmusic Corp. 1164 Tower Lane, Bensenville, IL 60106 Tel: (800) 323-0280 • Fax: (630) 766-8281

www.generalmusic.com

CIRCLE 23 ON FREE INFO CARPorte Radio History

(LOAD SAVE)



Kimbell had an

idea to help him

facilitate the

soundcheck

process for Bad

**Religion.** Little

did <mark>he</mark> know it

would lead to a

live CD called

Tested...

World Radio History



# **TOURED AND TESTED**

HOW TO SOUNDCHECK WITHOUT THE BAND (AND MAYBE EVEN GET A LIVE CD OUT OF THE DEAL) By Steve

On a recent Bad Religion tour, Ronnie Kimball experienced a problem that many engineers deal with at one point or another: the soundcheck crunch. This is what happens when a band either doesn't want to, or, for some practical reason, cannot attend the day's soundcheck. Maybe they have to do an in-store at the same time, maybe they're delayed while flying in to meet the crew, or maybe they just don't care to do it. In any case, the result is the same: the crew and sound engineer have their normal responsibility of setting up the gear and making sure it works, but then (after setting up the backline), also have to emulate the playing style of the band as closely as possible.

Kimball explains the roots of his idea: "In early 1995, during the start of the Gray Race tour, we were on a really tight schedule, doing a lot of festivals where there was no time for a soundcheck. On parts of the tour we were carrying production, but there were other times we couldn't carry production because of where the shows were. So tuning the PA was a bit of a problem. I came across a deal on some ADATs, and I thought, 'Why not put the sounds of the band's instruments on tape?' The next day I could tune the PA using the sounds I had on tape. I'd have all of the signals from the stage, channel for channel. I put together a flight case with three ADATs and a second small shock-mounted rack with a 16-channel mixer, an Eventide H3000SE, and a patchbay. Everywhere I went, these ADATs went along with me — including the hotel room."

## THE ZERO TOLERANCE LAW

Since the tour brought Bad Religion to places as remote as Estonia, one of Ronnie's concerns was supply voltage. Fortunately, all of his gear was "voltage-tolerant, so I didn't have to worry about transformers or any of that nonsense. I just needed the physical cable to mate with the AC receptacles wherever we were working. In the back of my rack, I had a Cannon P-4 connector for the AC input. I made a bunch of AC cables with different connec-

tors (for different countries) on one side, and P-4's on the other. The Cannon end plugged into the back of my rack and the other end plugged into the AC receptacle. It was small, it was sturdy, it changed the connector voltage, and I didn't have to deal with transformers." Ronnie feels that this arrangement was paramount to reliability of the rig. "I cannot stress enough how much better it is using voltage-tolerant equipment rather than using transformers. Transformers are always wired wrong, they're always a pain in the ass, always breaking down, they're noisy, blah, blah, blah! The long arm of the [Ohm's] law states something like: more voltage, less current, and vice versa...blah, blah. This can work for or against you."

The quality of the tapes that engineer Ronnie Kimball made of Bad Religion's nightly performances for soundcheck purposes were of such high quality that they became the band's live CD, outed Tested.

# FINALLY, A POWERFUL 24-BIT DIGITAL EQ THAT THINKS IT'S ANALOG



The incredible new Protea Digital Equalizer from ASHLY is like nothing you've ever experienced for live sound, permanent installations, or even recording. It completely redefines the possibilities of equalization with four independent channels of 28-band, 1/3-octave equalization, accomplished in full 24-bit digital resolution. Its simple, push-button interface is as close to analog as you can get, while maintaining

unprecedented control over all parameters via a high-resolution LCD display which provides immediate visual

representation of all functions. Need to adjust a frequency? Press the button and watch the fader move in real-time on the LCD display. Plus, it provides built-in full-function compressor/limiters, time-delay alignment

functions, high and low pass filters, and much more, all fully

Optional 4.24RO Full-Function Remote Control with Display

programmable and storable. Whether you operate it from the front-panel, from the available full-function remote (which works from up to 1000 feet away with an ordinary mic cable or snake), or via the free

Protēa System Software for Windows<sup>™</sup>, you won't believe the control and quality the Protēa affords you. We've even designed it to grow with you, with 2- and 4-channel digital equalization slave units available for expansion of up to sixteen channels of precise, reliable digital equalization. Never has digital equalization been so easy to use.



Optional Slave Units in Twa (2.24GS) ar Four (4.24GS) Channel Versions, Which Can Operate Independently, are Controllable From The Master, Remote, or a Computer to Greatly Expand Your Possibilities

Power Amplifiers • Graphic Equalizers • Parametric Equalizers • Crossovers • Remote-Controllers • Mixers • Signal Processors



Ashly Audio, Inc. • 847 Holt Road, Webster, NY 14580-9103 Toll Free: 800-828-6308 • Tel: 716-872-0010 • Fax: 716-872-0739 • http://www.ashly.com Sky. Park. Gircle. Suite P. Irvine. (A 97714 • Tel: 714-440-0760 • Fax: 714-440-0766

International Agents: E&E Exports, Inc., 17922 Sky Park Circle, Suite P, Irvine, CA 92714 • Tel: 714-440-0760 • Fax: 714-440-0766 In Canada: Gerraudio Distribution Inc • Toll-Free Tel: 888-462-8346 • In Mexico: Comercializadora Gonher S.A. de C.Y. • Tel: 52 (17) 16-82-00

## THE FATHER OF INVENTION

While Kimball's concept was relatively straightforward, actually making the connections

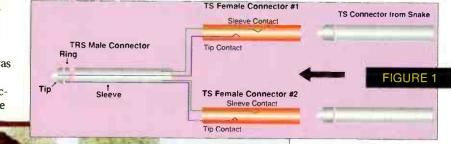
on any given day could be considerably more challenging. Unfortunately, Ronnie couldn't just have made a single wiring harness to use every day for connecting the ADATs - since the band wasn't always carrying production, the front-of-house console varied to the ends of the spectrum. The main problem was that some live consoles have direct outputs on every input channel and some don't. Some consoles have TRS inserts where the tip is the send, while others use the tip for return. Still other designs have the send and the returns on separate jacks. That's not to mention the concern of whether these inserts are pre- or postfader/EQ - and getting the signals to tape without any processing was paramount because with equipment changing everyday, Ronnie needed an accurate representation of the signals at the



noticed that there really wasn't enough signal going to tape most of the time. At that point I was using the +4 I/O on the

ADAT with ELCO-to-TRS cables. It was quick and easy to hook up, but most inserts are at -10. That's when I realized that I really should be using the -10 inputs to the ADATs.

"Eventually, I made a patchbay that would allow me to connect any console to the ADATs, either with or without dynamics. One end of the bay was wired to the console with connectors for each channel. The signal would come out of the insert separate jacks for the insert send and return (such as a Yamaha PM3000), Ronnie simply used the 1/4-to-1/4 lines of the snake to connect the desk to the bay. For consoles that had the inserts on a single 1/4-inch TRS connector, he carried breakout adapters with 1/4-inch TRS male at one end, and two 1/4-inch TS female connectors at the other. The tip of the male TRS was hot for one of the females connectors (!), and the ring of the TRS was hot for the other (see fig. 2). Sleeve (ground) of the TRS went to sleeve on both female TS jacks. If the console





was (for example) a Mackie 8•Bus, the TRS part of the adapter was plugged into the channel insert. Then the female jacks at the other end of the adapter would accept the separate 1/4-inch male ends from the snake, with tip=send and ring=return. Since the 1/4-inch snake was not permanently wired to a TRS, the system could accommodate a console (such as a Soundcraft) where tip=return and send=ring simply by reversing the 1/4inch female jacks. Ronnie also had a snake built for certain consoles that used XI R connectors on the console end for the inserts (believe it or not there are a couple out there).

CABLE GUY: Ronnie Kimball used homemade cables to enhance the board recordings.

mics. Needless to say, it took a bit of experimentation.

"It was a strange progression," reveals Ronnie. "At first, I had some 1/4-inch cables I would connect to the direct outputs of the console. The problem is that the direct output on most desks is postfader and postdynamics. So any time you'd make a move in the house, the direct out would also change, and the signal would go to tape that way. So using the direct output turned out to be a bad idea.

"Then I started taking signal from the insert points. Many consoles have the insert wired pre-EQ, right off the preamp. That worked well for a while, until I send, go to the patchbay (top row), normal through the bottom row to ADAT input. Then, in another section of the bay, the ADAT output came to the top row and was normalled through the patchbay to the insert return. So the ADAT became part of the insert chain. This made patching much easier, and I had the ability to put the tape machine either before or after the patch (see fig. 1)."

As far as making the physical connections between his patchbay and whatever console turned up at the gig, Kimball came up with two snakes to cover just about all of his needs. His main snake was a simple TS 1/4-inch-to-1/4-inch. If a console had

Wherever possible, recordings were made without EO, but this was dependent upon the console's insert or direct out being pre-EQ. If it was post-EQ, then EQ had to be printed. Kimball tried to extract the signal pre-EQ, "so I could roll those tapes the next day and know that, barring the limitations of digital, you're basically getting the signal that was at the mic. The first recordings were also postdynamic, but eventually I went to a stage where there were absolutely no dynamics going to tape. In the latter stages of the tour, I limited only the bass guitar to keep it more constant. 1 didn't need to limit the lead vocal be-



"Sound Forge single-handedly made Windows a respectable audio editing platform." Tim Tully, Videography

This innovative editing program for Windows allows you to bring audio and multimedia projects to life. With an extensive set of processes, tools and effects, you're able to record, edit, and enhance any project with ease. Sound Forge's intuitive interface and familiar Windows environment lets you start creating audio excitement immediately. With support for many file formats, and the ability to create streaming media content for the Internet, it's the one program that keeps you on the leading edge!

Version 4.5 now incorporates our Batch Converter and Spectrum Analysis Plug-Ins, in addition to advanced loop editing and support for Sonic Foundry's ACID.

Now includes streaming media file support for:



Freeoupdate at www.sonicfoundry.com for registered users.



digital audio editing for multimedia and internet content creation

# Also available from Sonic Foundry - DirectX Audio Plug-Ins

Expand the real-time power of Sonic Foundry's Sound Forge and other DirectX host programs, including Sonic Foundry's ACID, with these easy-to-integrate plug-in tools from Sonic Foundry.

# Sonic Foundry Noise Reduction

Three plug-ins in one! Removes broadband noise, clicks, pops, and even restores vinyl for optimum sonic quality.

# Sonic Foundry Acoustic Mirror

Process your audio with unique, acoustical ambiences such as large and small indoor/outdoor environments, in addition to vintage studio mics.

# Sonic Foundry XFX 1, XFX 2, XFX 1

This outstanding series of high-quality effects gives you advanced real-time tools to produce perfect audio results, including enhanced Reverb, Pitch Shift, Noise Gate, Multiband Dynamics, Vibrato, and Distortion.

OR MORE INFORMATION, VISIT OUR WEBSITE AT WWW.SON CFOLMORY COM, CALL 1 800 57 SONIC. OR VISIT YOUR NEAREST DEALER.

Sonic Foundry' and Sound Forge are registered trademarks of Sonic Foundry, Inc. Other products are trademarks of their respective manufacturers.

# Wor CIRCLE 99 ON FREE INFO CARD

That's l tent of "A

the reco same ci one son that wa made, e

# ROAD GEAR

offers specially tuned quarterwave antennas with TNC-type connectors. The all-metal enclosure features a five-segment LED audio level meter. a five-segment LED output level meter, two LEDs to indicate the action of the diversity circuitry, and a

rear-panel squelch adjustment control. For more details, call Electro-Voice, Inc. at 616-695-6831 or fax them at 616-695-1304. Circle EQ free lit. #127.

# \_\_\_\_\_ **RIGHT EON**

JBL Professional's JBL EON1500 delivers high-quality audio using a 15-inch 2-way speaker system with a molded onepiece baffle and 60- x 90-degree constant directivity horn. In addition to many other classic EON features, the EON1500

also boasts a liquid-cooled titanium-diaphragm compression driver and IBL's patented Sonic-Guard circuitry that protects the driver from

overpowering. Featuring an enclo-

sure and baffle molded from durable co-polymer material and a perforated metal grille to protect the woofer. The unit comes in a black enclosure, and, because of its multi-angle design, it can be used as a main PA speaker or as a floor monitor. For more information, call JBL Professional at 818-894-8850, fax them at 818-830-7802, or visit www.jblpro.com. Circle EQ free lit. #128.

MAY

World Radio History


1999

# PERSONAL TASTE

Designed for touring applications, Shure's PSM700

wireless personal monitor is a frequency-agile system with two groups of 16 selectable UHF frequencies (32 total). Up to 16 PSM700 systems, each providing a separate stereo mix, may be op-

erated simultaneously. Featuring Shure's E5 dual-driver universal-fit earphones, the system has a minimum operating range of 300 feet, is fully frequency compatible with all other Shure wireless systems, and offers users the option of stereo, mono, or MixMode operation. The MixMode feature provides users the choice of sending and receiving a pair



of monaural mixes rather than just a single stereo mlx. When this function is active. the balance control on the PSM receiver can be used to adjust the relative volumes of these two mixes to facilitate individual performance needs. The system includes the Shure P7T Transmitter, P7R Body-pack Receiver, and E5 Earphones. The suggested price begins at \$1800. A full range of optional accessories is also offered. For more information, call Shure Brothers, Inc. at 847-866-2200 or fax them at 847-866-2279. Circle EO free lit. #129.



# **BOOGIE BOARD**

Yamaha's M3000 sound reinforcement mixing console is designed for use in a broad range of applications in a variety of venues, such as nightclubs, concert halls, and tours. The M3000 consists of 24 mono and 4 stereo inputs and a 4-band EQ with sweepable and


> modifiable Q for highmid and low-mid frequency ranges. Its 16channel bus configuration features the Yamaha Group/Aux Diversity System (GADiversity) and the system's flexibility allows users to group up to 8 outputs with the other 8 outputs functioning as auxiliary

outs, 6 group outputs, and 10 aux, or all 16 as aux outputs. The M3000 features eight VCA groups, 128 MIDI mute groups, and Yamaha's VCA design, which provides a clean audio path without added noise, distortion, or crosstalk. The M3000 has a retail price of \$10,995. For more information, contact Yamaha at 714-522-9011 or visit their Web site at www.yamaha.com. Circle EQ free lit. #130. FO

Electro-Voice MS30

# ALL ABOUT EV

The new Electro-Voice MS3000 wireless microphone system targets the broadcast and live sound markets. Delivering a signal-to-noise ratio of 104 dB, the system operates in the UHF frequency range of 690 to 720 MHz (TV channels 50-55) on single custom-tuned frequencies and employs EV's patented Secure-Phase diversity technology for optimum signal reception and range. The MS3000 system combines the MR3000 receiver with a choice of handheld and bodypack transmitters that offer a wide range of microphone choices, including the Electro-Voice N/D767 N/DYM dynamic and the BK-1 condenser. For superior reception, the system



114

the

Ins

Se

Cai am at a ma nor

he' His

is cri we'd that to ke simp stage

SPLIT

For s inpu intere el: "I me a the m mear the d the si the co tape a mix. have dynai

112

never

E O



# because Big Rower's cool Big amps aren't.



At 3400 watts total power, 2RU and only 21 lbs, the PLX3402 delivers big power in a

small, light-weight package. No more large racks and aching backs caused by

lugging around old-fashioned, conventional amplifiers. Using our exclusive PowerWave™ 🗱 POWERIAN

high-frequency switching technology, this 21-pound amplifier pumps out more power in less space than a 70-pound

conventional amplifier. The stiffer PowerWave™ power supply also delivers chest-pounding bass and crystal-clear highs. And with 30 years

• 5 models from 200 to 1700 workslift • All models 2010 to 18



of experience building amplifiers for the worlds most demanding professionals, you can count on PLX3402

to perform all night, every night. So check out a PLX3402 and see for yourself why big power is cool

and big amps aren't. For more information call (800) 854-4079 or visit www.qscaudio.com.

#### PLX. High Impact Power.

Prom Wave and the attraction of the control of RTA down acts in USC and in USC have negreterind earth the USC Pater and Index all Other

CIRCLE 43 ON FREE INFO CARD

OSC<sup>®</sup> A U D I O

HEAR THE POWER OF TECHNOLOGY.



## BIAMP MSP22 MULTI-FUNCTION SYSTEM PROCESSOR

#### **By WADE MCGREGOR**

Loudspeakers require signal conditioning to achieve their optimal performance. This conditioning traditionally has come via a rack of equipment that included limiters, equalizers, and crossovers. Over the past ten years, this rack has been reduced to a single box with a DSP chip performing all the functions. Unfortunately, the cost of these DSP-based system processors was, until now, beyond the reach of many clubs and local and regional sound reinforcement users.

The Biamp MSP22 includes the comprehensive processing at a price that makes analog alternatives look expensive. While the design of the MSP22 is focused on installed sound applications, this is a processor that could easily fit into the rack of a sound reinforcement rental company, gigging band, or small church. The two-input and two-output audio path will not suit every sound system application, but the

flexible range of processing can meet the needs of many common loudspeaker systems. Inside the unit are 48 kHz/24-bit A/D and D/A converters. Between these ports is a complete chain of loudspeaker signal processing: compressor/limiters; noise gates; parametric and 1/3-octave equalization; crossover filters; signal delays; and level adjustments. The digital nature of this unit also provides for preset configurations that can be recalled with a simple switch contact. An updated version, the MSP22e (shipping Q3 '99), will allow the user to rearrange the processing modules to suit their application.

The unit offers no controls on the front or rear panel. All adjustments for the MSP22 are handled from a Windows 9Xbased computer connected to the unit's serial port. While this may at first seem daunting to those familiar only with analog processors, there are many advantages to this "blank panel" format. The setup software provides parameter adjustments that can easily be stored (in the unit's nonvolatile memory) or copied to other units. All

the adjustments can be saved in a relatively small computer file. Should a unit need to be serviced, the disk file is downloaded into the replacement unit, making their setup identical (try that with a rack of analog processors). You will, however, always need a computer to

set up or monitor the signals within the unit. Once the computer is removed, unauthorized persons are prevented from making adjustments that could damage or disable the sound system. Anyone who has precisely setup an analog equalizer and then had another "expert" make inappropriate (smile curve) adjustments can appreciate this security.

The setup software (v2.3 at time of writing) offers a graphic

interface that allows clear and precise adjustment of each stage of processing. The initial screen for the MSP22 (see fig. 1) includes input and output gain sliders, level metering throughout each processing stage, preset recall buttons, logic input indicators, and buttons to access the Gain Matrices, Gain Manager, EQ, Crossover, and Delay functions. Clicking on the process buttons opens up the controls (only one process at a time, though) to adjust each of these functions.

The Gain Matrix allows the levels in each channel to be adjusted and to mix the signal between channels, such as a two-way crossover where one input channel is fed to both output channels. The Gain Ma-



MANUFACTURER: Biamp Systems, 10074 S.W. Arctic Drive, Beaverton, OR 97005. Tel: 503-641-7287. Web: www. biamp.com

APPLICATIONS: A 2-channel sound reinforcement system processor for fixed and portable applications.

SUMMARY: A fully featured, two-input/two-output, DSP-based loudspeaker processor that offers great flexibility to those who need to tweak their sound reinforcement system.

**STRENGTHS:** Easy configuration; lots of choice in EQ and crossover filtering; quiet 24-bit converters; affordable.

WEAKNESSES: Must be configured with a Windows-based computer (not included); available only through Biamp dealers (not music stores); no pre-built presets for specific loudspeakers.

PRICE: \$922, including software; \$614 for the MSP11 single-channel version. EQ FREE LIT. #: 107

# For a great sounding show, all you need is talent... We can supply the rest!

CARVIN

IG MAGAZINE'S ROAD TES The club held about 200 people...Set-up was very quick and easy. The system itself sounded great. We had more clean power and overall headroom than we would ever need for a gig this size or twice this size. **Jamie Rio** 

Gig Magazine, November 1998

700 watts! 24 bit stereo effects

For over 52 years, Carvin has been delivering the highest quality gear at the most affordable prices. The 872-832 & 1272-832 systems are prime examples. These versatile mixer & speaker packages are ideal for both rehearsal & live performances. The heart of the system is the 700-watt CX872 or CX1272 stereo power mixer. They offer 8 or 12 channels with XLR mic & line inputs, 3 band ch EQ, effects & monitor sends with stereo pan & level controls. The master section features two 9 band graphic EQs which can be spilt with the dual 350 watt power amps to drive four 8 ohm main speakers & four 8 ohm monitor speakers. The onboard stereo 24bit DSP processor offers 16 premium effects from extended echos to lush reverbs. The 832 high power 15" speakers are made from lightweight poplar plywood covered in Duratuff II<sup>™</sup>. Deep bass punch with crystal clarity is what you'll get from these tuned ported enclosures! The system package also includes two quality CM50 mics with 20' XLR & two 50' speaker cables.

The 7222 monitor package comes with two 722 12" monitors featuring light-weight poplar plywood & two 50' cables that hook right into the mixer. Add a couple of \$\$20 speaker & M\$12 mic stands & you're ready to tackle the big jobs with plenty of power and superb sound. For delivery to your door, call 800-854-2235 & give the system a real workout under our money-back trial period or visit one of our California stores. As always, our product consultants are available to help with any questions.

CARVIN

872-832 System \$1179.95 LX872 700W 8 Ch mixer • Two 832 400W 2 way speakers . Two CM50 mics with C' XLR cables • Two 50' PH50 speaker cables

1272-832 System \$1329.95 • CX1272 700W 12 Ch mixer • Two 832 400W 15" 2-way speakers • Two CM50 mics with 20" LH caples • Two 50' PH50 speaker cables

#### 7222 Monitor Sys \$399.95

• Two 722 300 watt 12" 2-way monitors • Two 50' PH50 speaker cables

\$\$20 Speaker Stands \$59.95 MS12 Boom Mic Stands \$29.95 8 24 channel systems also available!



**World Radio History** 

ARVIN

The Professional's Choice www.carvin.com

CARVIN

CARVIN

USA, Alaska, Hawaii, Canada 800-854-2235 M-F 6:30-6, SAT 9-4 PST

AVAILABLE FACTORY DIRECT or at the following Carvin Stores: San Diego, CA 619-487-8700 . Hollywood, CA 323-851-4200 • Santa Ana, CA 714-558-0655 • Covina, CA 626-815-8787 EBEE Carvin catalog Name Address

State\_ City . Zip CARVIN, 12340 World Trade Dr., San Diego, CA 92128 CX72

CIRCLE 11 ON FREE INFO CARD

trix can also be a convenient place to reduce a stereo mix to mono. This module also includes polarity switches to flip the electrical polarity of the inputs and/or outputs.

The Gain Manager includes a Leveler (automatic gain adjustment), compressor, limiter, and soft gate. The Leveler is tricky to setup, as it interacts with the compressor and limiter, and is best used in fixed installations where the threshold of feedback will not vary dramatically. The compressor automatically sets the ratio depending on the timing and amount the signal exceeds the threshold set with an on-screen slider. A hard limiter is provided for system protection from excessive peaks. The Soft Gate is a downward ex-



pander that can be adjusted to reduce noise through the system, such as the noise from band gear between sets. An

advanced mode (call Biamp technical support for details) provides additional parameters, such as attack and release times. All of the gain management can be bypassed with a single switch.

The EQ provides 28 bands of parametric or 1/3-octave graphic equalization. Unlike many processors, both EQ formats can be in use simultaneously. The parametric EQ (see fig. 2) offers filters that can be adjusted graphically (with your computer mouse) or using the drop-down dialog boxes. The filters are in stepped increments, but with sufficient resolution for all reasonable equalization settings, such as bandwidths between four octaves and

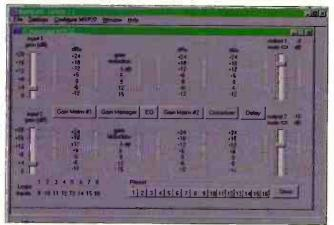


FIGURE 1: The main screen of the MSP22 control software indicates the signal flow through the unit. Outputs can be muted and the remote control port (Logic Inputs) can be monitored for activity.

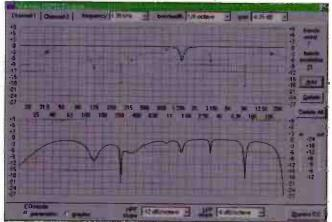


FIGURE 2: The equalization screen of the Biamp MSP22 control software provides a choice of drop-down menus or graphic adjustment for up to 28 bands (per channel) of equalization filters. On the upper graph, blue dots indicate level/frequency adjustment control points, while green circles indicate bandwidth adjustment points. The lower graph displays the combined response of the active filters. An alternate screen (graphic EQ mode) offers a classic 1/3octave graphic EQ display for voicing a system.

1/48th octaves and 1/48th octave and level in 0.25 dB steps. In addition, there are high- and low-pass filters with 6-dB-to-24dB-per-octave slopes. You can copy/paste equalization settings between the two channels from a menu accessed with the rightmouse button.

The Crossover module offers both Linkwitz-Rilev and Butterworth filters between 6 dB/octave and 24 dB/octave. Similar to the equalization, these filters can be adjusted graphically. In addition, the two filters can be symmetrical (linked) or completely different, for those with more sophisticated requirements. The unit only provides for two-way crossover functions, with Output One always the high-frequency output (the MSP22e will allow much greater flexibility, including up to four-way crossovers with two units linked together). In

full-range applications, the crossover functions are simply bypassed. Once the crossover filters are engaged, the software will warn the user repeatedly that bypassing the filters could cause loudspeaker damage. This is mildly annoying during setup, but a good idea if the system is passing audio.

Signal delay is the final stage of processing before the output of each channel. Delays can be adjusted in increments of inches, feet, centimeters, meters, or milliseconds. The inherent latency of the unit (1.333 ms) is the lowest value allowed, and steps up in as little as 21 microsecond increments to a maximum of 1.359979 seconds.

Audio connections are through detachable screw terminal blocks that are inexpensive to terminate and can be disconnected quickly when removing the unit from a rack. The computer connection is via a null-modem female 9-pin sub-D connector (cable supplied) compatible with notebook computer serial ports. The control and setup of the unit is via the BiampWin software that runs under Win9X and is available on the Biamp Web site (in addition to shipping with the unlt). A 25-pin sub-D connector offers logic Inputs that can recall preset functions within the unit.

The 16 presets can provide very flexible operation. For example, a rental company may have 16 different loudspeaker configurations in their inventory. A simple switch panel (hidden inside the rack or simply connected during setup and removed before shipping) recalls the setup for each system configuration. This can allow one processor to be used in any system without requiring tedious calibration for each rental. In the club environment, presets can allow the system to be optimized for each different type of act the venue hosts. Setting up presets is as simple as making the adjustments, pressing the Store button, and selecting a Preset number.

The MSP22 may only have two channels, but it provides nearly every feature you really need to process twoway loudspeaker systems, full-range systems, or ancillary loudspeakers. The updated MSP22e will be available in late spring (same price) with enhanced capabilities, including digital linking between two units. Don't let the installation-style package fool you, the MSP22 can be a solid performer on the road, too.

Wade McGregor is a principal consultant for Mc2 System Design Group, an acoustical consulting firm based in North Vancouver, BC. Visit their home page at www.mcsquared.com.

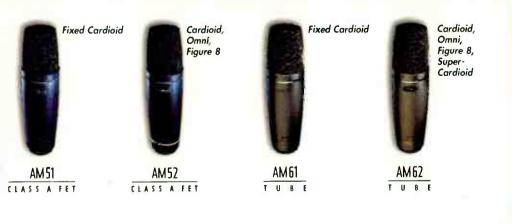
# The Birth Of A Legend

#### The Diaphragm

All GT Electronics AM Series mics use a super-thin 3-micron, gold-evaporated mylar diaphragm for the ultimate in sensitivity and transporent response. Over 1" in diameter, the extra-large diaphragm is precisely tensioned by hand to ensure perfect accuracy.

#### The Tube

The GT AM61 and AM62 maintain an all-tube signal path for preamplification. The tube, a military-spec GT5840M, is the most advanced audio vacuum tube ever made. It offers incredibly low self noise, a long life and nearly non-existent microphonics. The result...classic, warm, rich tone that you demand from a legendary tube mic.



GT Electronics - A Division of Alesis Corporation (R) Alesis is a registered trademark: AM51, AM52, AM61, AM62 and GT Electronics are trademarks of Alesis. CT Electronics - 1422, 24th Streat Santa Manica, CA - 20404, youry atelectronics cou

GT Electronics 1633 26th Street Santa Monica CA 90404 www.gtelectronics.com World Radio History

CIRCLE 77 ON FREE INFO CARD

What turns a studio microphone into a legend?

Natural warmth. Rich character. Crystalline clarity that perfectly captures the fine details of every **nuance**. Most importantly, it provides an indescribable intimacy that makes listening a deeply emotional experience.

Legendary mics are made by people who share a passion for the art of sound. So we gathered together some of the most **passionate** designers in the world to create GT Electronics, a new division of Alesis that's dedicated to the qualities of **legendary** audio equipment design. It all starts with the AM Series large diaphragm studio condenser microphones, which offer **everything** you'd expect from a legendary mic except the legendary price.

GT. The new legend has arrived







an external cabinet. Unlike previous models, plugging in

> an external speaker does not mute the internal speaker. This allows you to plug in one or two passive hot spot monitors from a single powered PA5X140 unit. All in all, this is a very nicely designed package.

A quick caveat here: Corrective monitor equalization should be mostly cuts as opposed to boosts. If you find that you're adding more than a few decibels of boost to any frequency band, you're probably asking for trouble. It's possible to cause any speaker driver to fail if

#### By MIKE SOKOL

Galaxy Audio has made a powered monitor that really works. This thing is just so darn cute, and what's not to love about being able to pick up your whole vocal monitor package in one hand? But I wasn't a quick and easy convert to the idea. I've tried to use powered "spot" monitors in the past, but they never had enough juice to get the job done. You can't expect a 30- or 40-watt amplifier to cut through the roar of the stage instruments. But the CORE PA5X140 has got the juice. With a legit 140-watt amplifier (75 watts to the internal speaker) on-board and a built-in limiter, this thing can get significantly loud.

Built like a brick (13.5 lbs.), the PA5X has a full heat sink on the front panel for cooling and a small, but comprehensive, control panel. Two input channels are included — one an XLR with 24-volt phantom power and the other a 1/4-inch TRS jack. Both inputs will accept mic or line-level signals without complaining. A 3-band equalizer is also included, with frequencies at 300 Hz, 2 kHz, and 16 kHz.

While these are standard frequency centers for music, I wish they had set the centers to maybe 100 Hz, 1 kHz, and 4 kHz, which are more in the problem areas I typically have to cut to correct feedback due to microphone proximity or presence boost. (But, for bigger applications, you would use an external 1/3-octave EQ anyway.)

The back panel includes an RCA jack with line-level output and a 1/4-inch speaker jack for



MANUFACTURER: Galaxy Audio, 601 East Pawnee Ave, Wichita, KS 67211. Tel: 800-369-7768.

APPLICATION: Vocal monitoring for live sound and small sound reinforcement applications.

**SUMMARY:** Powered monitor with a single 5-inch driver, integrated 140-watt amplifier, 2-channel mixer, and 3-band EQ.

**STRENGTHS:** Lots of power in a small package; phantom powered XLR and 1/4-inch TRS inputs allow each musician to adjust the me/them mix; built-in limiter with clip light lets you go to the edge without falling off; stand mount permits raising the monitor, or it works pretty well as a tiny floor monitor.

**WEAKNESSES:** Frequency points of the 3-band EQ could be better placed for vocal applications, but were fine for standard music monitoring; could use a loop-through XLR output, which would pass your mic signal unaffected back to the main mixing console without an external splitter cable.

**PRICE: \$399** 

EQ FREE LIT. #: 108

**Only Peavey** delivers superior performance from microphone to speaker and everything in between.



TSS" ONE

Visit your authorized Peavey dealer and cheek out this great sounding system.

- PEAVEY HAS MANUFACTURED QUALITY SOUND EQUIPMENT FOR OVER 33 YEARS
- PEAVEY MAKES COMPLETE SOUND SYSTEMS
   Ensures computibility. We make every link in the audio cha
- PEAVEY PRODUCTS SHARE TREND-SETTING TECHNOLOGIES Our engineering teams work together, and so does our equipment.
- PEAVEY EQUIPMENT PROVIDES GREAT QUALITY & PERFORMANCE You already know that. We ve been the number one seller of amps and enclosures for over three decades.
- PEAVEY DEALERS OFFER ONE-STOP SHOPPING Find all the components for your system at the same place, at the same time.
- PEAVEY OFFERS EXTENDED WARRANTIES FOR UP TO FIVE YEARS Gives you even more peace of mind and confidence in Peavey.

#### (155 One Equipment List: )

Two 115 TLS" PA Enclosures

- Two 112 TLM" Floor Monitors
- Two PVM" 22 Diamond Mics

XR®600F Mixer/Amp

**Two S2 Mic Stands** 

Four 25' 16-Gauge S/S Speaker Cables

Two 25' HIP LO Z Cables

PEAVE



#### VISIT US ON THE WEB www.peavey.com

avey Electronics Corporation • 711 A Street • Meridian, MS 39301 • U.S.A. • (601) 483 5365 • Fax (601) 486-1278 Peavey Europe • Great Folds Road • Oakley Hay • CORBY • Northants NN18 9ET • England Tel: +44 (0) 1536 461234 • Fax: +44 (0) 1536 747222 • ©1998 CIRCLE 89 ON FREE INFO CARD World Radio History you ask it to do the impossible. So don't try to make this (or any other) 5-inch driver put out mondo bass.

You can't rewrite the laws of physics, but you can break the machinery and you'll probably end up with a wrecked speaker.

I got to try out the PA5X in a variety of studio and live applications, with lots of surprised artists and engineers. First, in my studio, I had to do some electric guitar tracking without an instrument amplifier. The artist brought his effects pedals along, which sounded fine, but he couldn't



get used to headphones. So I set up a PA5X for him with a DI box looping through the line-level 1/4-inch output

from his pedals to the input on the PA5X140. I let the DI box send a miclevel XLR signal to my console while I returned a feed from my monitor group on the console to the XLR input on the PAX5. This allowed him to mix together as much music cue and direct guitar as he wanted. It was a very simple solution that worked perfectly.

Next up I was asked to speak on live sound reinforcement theory at a harp convention in Baltimore. Not har-



Gloria Estefan, Dolly Parton, Neil Young, Lou Reed, Laurie Anderson, Bob Dylan, Madonna, Eric Clapton, George Harrison, Paul McCartney, Paul Simon, Joe Henderson, James Carter, Ernie Watts, Bill Hollman, Saturday Night Live, The Muppets and many others have done great work with the M-1. The M-1 is clearly superior, satisfaction guaranteed. Here's why:

The Jensen JT-16-B Input Transformer. The world's best mic-input transformer. If you thought transformers were a compromise, you haven't heard the JT-16-B!

The 990 Discrete Op-Amp. The 990 discrete op-amp is superior to the monolithic op-amps found in other equipment.

No Coupling Capacitors in the Signal Path. DC servo circuitry and input bias current compensation circuitry eliminate all coupling capacitors and the degradation they cause.

**Standard features:** LED-illuminated push-buttons; phantom power switch; polarity reverse switch; conductive plastic gain pot and high-gain switch; shielded toroidal power transformer with 6-position voltage selector switch; gold plated XLRs; ground-lift switches.

Options: VU-1 meter (shown); PK-1 meter; Jensen JT-11-BM output transformer;



monica-type harps, mind you, but real Concert and Celtic harps with strings. I took along a Barcus Berry piano pickup, a Crown CM-700 mic, and a Shure Beta 57 mic. Oh, and I brought a PA5X as well. Since a harp is built a lot like a piano, the Barcus piano pickup works great for sound reinforcement applications. After demonstrating mic and pickup techniques on a much larger sound system, I plugged in the PA5X alone and pointed it towards the room. Playing to a room of some 50 listeners, many of them couldn't believe that all the sound was coming from the little speaker on a stand. I had to let them listen at the bigger system to be sure it was turned off and there was no smoke and mirrors involved. The phantom power on the XLR input was handy, since it could power a condenser mic without batteries and I could put up a second mic for them to talk into. For sound augmentation in a small room, like a book store or coffeehouse, the PA5X alone would work as FOH speakers. But, of course, it can't make any bass from its small 5-inch driver. I did try plugging the speaker output into an 8-ohm, 15inch sub, and the little PA5X drove the "stack" to really loud, surprisingly good-sounding levels.

Finally, I loaned a pair of the PA5X's to a musician friend who typically uses floor wedges. He liked the idea of tweaking his own vocal levels in the monitor, so he sent a monitor mix from his console to the 1/4-inch TRS input and made a "Y" XLR cable for the mic channel, which allowed him to pass through the mic signal to the console. This configuration allowed him to add in as much of his vocal mic as he liked through the XLR input and fold-back some of the regular monitor feed in the other channel. He was able to place the PA5X right on the corner of the stage console and get a nice cross feed of the mix. And he was able to leave his monitor amplifier and floor wedges home since he felt he had more than ample volume from the PA5X. Result? One happy camper (whatever that means).

Now, I'm not going to get rid of my dedicated amplifier rig for most applications, since it's a little hard to convince professional artists to give up their big wedges. And the PA5X140 simply can't sonically compete with a large pro monitor system. But for the rest of the weekend warrior applications and special situations, it will do the job with quite serious authority. You need to check it out.

CIRCLE 90 ON FREE INFO CARD

## The best UHF wireless microphone is missing just one thing.

# Your microphone.

It used to be that making the switch to UHF wireless meant switching your microphone. Now you can keep your favorite microphone and get the clear, interference-free performance of UHF wireless. The UT-12<sup>™</sup> Universal Plug-On Transmitter from Telex® Communications converts any metal-body, three-pin microphone into a UHF wireless microphone. And you can do it for far less than most UHF wireless microphone systems on the market. Just snap the UT-12 in place on your microphone and you're ready to go. With the UT-12 from Telex, the best UHF wireless microphone is the one you already love. smatter from Telex Communic stal-body three-pin microph microphone And you ca t UHF wir less microphy et. Just snap the UT-I and you re ready to ge , the best UHF wire you already love. Call or visit our Web site : 1998 Teles Commu ter Set Up. Insen the U metal bids microph w Listen for a "chek" th ked onto the nucrop phone to check for p ready to use the m release button to dise the transmitter, XLI emale XLR. System S ne at your normal vo nd system. If the sound the audio amplifier it d to turn down the ou iv r (if you are us Gain control on the tra weak you may hav ontrols. The squ eiver may be adjus terference. Turn the to increase range. duce interference als. It is usually best ransmitter turned of kwise until you he ir sound system. i e i squelched ur best interferen fication UT-12

microphone is missing just one. It used to be that making F wireless meant switching yo nd get the clear, interference-HF wireless. The UT-12 Unit



Call Telex today 1-800-392-3497 or visit our Web site at www.telex.com.

©1998 Telex Communications, Inc



CIRCLE 91 ON FREE INFO CARD

**World Radio History** 

# Alesis M1 Active Monitors

Switching power supplies set these monitors apart from their peers

#### **BY BOBBY OWSINSKI**

Time marches on, and, although speaker technology has remained basically unchanged for the last 75 or so years, some of the accompanying science on the periphery of loudspeakers continues to evolve. Case in point, the new Alesis M1 Active monitors that bring loud-

speakers into the age of digital by employing switching power supplies in the internal amplifiers.

The Alesis M1 Active speaker is a powered two-way monitor utilizing a 6.5-inch woofer featuring a proprietary carbon fiber cone that is 25 percent lighter than the more commonly used polypropylene (for better damping and transient response), and a 1inch Japanese silk dome tweeter that's Ferrofluid cooled. Both drivers use a dualmagnet structure, with the tweeter also employing an additional carbon steel cup to maximize magnetic shielding. A 75watt amplifier feeds the LF driver, while a separate 25-watt amp -

crossed over at a rather low 1500 Hz thanks to an unusually steep 48-dB-peroctave electronic crossover — amplifies the tweeter.

The internal amplifiers are somewhat different from those normally used in powered monitors in that they use switching power supplies. Although common in digital equipment, a switching power supply is used in only a few pieces of current analog gear despite some impressive attributes, including virtually no 60 Hz hum, since the supply works at a frequency of 130 kHz. Also, there are no large transformers required, so there's a reduction in weight, an increase in dynamic range, and less clipping under heavy load conditions.

The M1 Active cabinets are mirror imaged with dual front-mounted ports

and offset tweeters, and are made up of .625-inch medium density fiberboard for the four sides and rear, with the front baffle using 1-inch MDF. To complete the finish, a vinyl composite material is laminated to all sides of the cabinet except the front baffle, which is painted. The cabinet measures at 15 by 8.5 by 9.75 inches and weighs only 19.5 lbs. — incredibly light for a powered monitor. Alesis states that the M1 has a frequency response of 50 Hz to 20 kHz,  $\pm 2$  dB with a maximum peak SPL of 118 dB at 1 meter.

The rear panel has only a center detented input level control and a dual 1/4-inch/XLR input connector. There are no EQ adjustments, although Alesis recommends that either or both of the front ports be plugged in order to adjust



## NEW VLZ PRO". THE FIRST COMPACT MIXERS WITH ESOTERIC MIC PREAMP SPECS AND SOUND QUALITY.

ou won't find any other mixer manufacturer admitting this dirty little truth: For years, expensive outboard mic preamplifiers have yielded better sound than the preamps in any size mixing console including "status mega-consoles." In fact, if you happen to have numerous extra thousands in cash lying around, we urge you buy an esoteric mic preamp or two or three right now.
 But if your equipment budget is slightly more down-to-earth, we'd like you to enjoy the benefits of the

#### MS1402-VLZ PRO

6 XDR<sup>®</sup> mic preamps 14x2 • 4 stereo line inputs • 6 mono mic/line inputs • extra ALT 3-4 stereo bus

ITITITITI

01999 Mackie Jesigns, All rights

eserved. "Mackie'

ind the "Running

Man" figure are reg

stored trademarks

of Mackie Designs

ice trademarks of

Machie Designs Inc.

nc "VLZ" and "XDR

#### CR1604-VLZ PRO

16 XDR" micpreamps 16x4x2 • 16 mono mic line inputs • 4 sub groups • rotatable 1/0 pod

#### MS1202-VLZ<sup>®</sup> PRO

4 XDR<sup>\*\*</sup> mic preamps 12x2 • 4 stereo line inputs • 4 mono mic/line inputs • <u>extra A</u>LT 3-4 stereo bus

**CYNIC'S CORNER.** Did we just slap a new buzzword on our "old" VLZ mixers? Emphatically NO! We spent two years and a quarter of a million dollars to produce the first no-compromise mixer microphone preamplifier design. XDR" is a quantum leap ahead of anything but the most expensive outboard mic preamps. Plug a high-quality condenser mic into a VLZ Pro compact mixer and you'll hear the difference. Run a sideby-side comparison with a <sup>5</sup>1000-perchannel esoteric mic preamp and you'll be blown away. most extensive analog engineering project in Mackie's history: The new XDR<sup>™</sup> Extended Dynamic Range mic preamplifier.

Now for the first time, you can realize the full potential of the world's finest condenser microphones with an affordable compact mixer: Room ambiance so detailed you can practically hear the carpet pattern...high frequency resolution that defines cymbals, triangles and bells down to the molecular level... midrange that's as gentle and fluid as a warm bath...and tight, authoritative bass with intoxicatingly rich harmonic texture. In short, you can now achieve an aural panorama that's breathtakingly realistic, excitingly vivid and truly 3-dimensional.

You probably think we're laying it on a little thick—until you hear the XDR<sup>™</sup> mic preamplifier in person. It really does have...

 The lowest harmonic distortion of any compact mixer mic preamp in existence (for example, ten times less THD than our previous VLZ<sup>™</sup> series).
 Lower Equivalent Input Noise in the critical +20-+30dB operating range than most <sup>5</sup>2000 preamps.
 Over 130dB of dynamic range to handle hot 24-bit/196kHz outputs from digital audio workstations.

• Astonishing bandwidth without RFI side effects. Not only are XDR<sup>™</sup> mic preamps flat within <sup>1</sup>/10<sup>th</sup> of a dB across the bandwidth of any known microphone but they're only 3dB down at 1Hz and 192kHz!



Warm, natural sound 0.0007% THD 130dB dynamic range to handle 24-bit/196k digital input sources Lowest E.I.N. at real world gain settings Impedance independent Near DC-to-light bandwidth The best RFI rejection of any compact mixers in the world Interface. Use the XDR<sup>™</sup> mic preamp with mic/ cable impedance combinations anywhere from 50 to 600 ohms and get the same ruler-flat frequency response. ■ There are also XDR<sup>™</sup> benefits you won't hear: • The best RFI (radio frequency interference) rejection of any compact mixer... without attenuating high frequency response.

Controlled Impedance

• Comprehensive protection against "hot patching" and short circuit damage — a

critical feature even some high-end mic preamps lack.

■ The mixers are pretty cool, too. XDR<sup>™</sup> mic preamps are the latest major enhancement to our industry-standard CR1604, MS1402 and MS1202. For more information, call toll-free, log onto our web site or visit your nearest Mackie Dealer and hear the new VLZ<sup>™</sup> PRO Series. Think of them as <sup>s</sup>2000 mic preamps with superb mixers attached.

888/227-0829



MAUE IN WUUDINVILLE Washington, USA by Genuine Mackoids

CIRCLE 30 ON FREE INFO CARD

www.mackie.com

the low-end response to the room acoustics.

The manual for the M1 is rather extensive, with sections on installation, placement, and surround sound, along with the expected general description of the monitors. I found the section on surround somewhat curious in that much of it referred to Dolby Pro Logic and home theater, which are situations that M1 owners are unlikely to encounter since these monitors are more targeted to the studio than the living room.

In the manual, Alesis also recommends that the tweeters be placed to the inside, not outside, of the listening triangle because any comb filtering is reduced due to the built-in time alignment of the drivers. This is certainly counter to both what other manufacturers and conventional wisdom suggests, but I did, in fact, find that the M1 Actives gave a better stereo image in this position.

I used the M1 Actives to mix a tune intended as a theme song for the upcoming movie *Perfect Little Man*. The song had a lot of different textures from acoustic guitars and pianos to synths and samples to Blues guitar to Hammond B3 — all of which had to be sculpted and molded into a cohesive stereo mix.


My first impression of the M1 was that any instrument with lots of natural high end (cymbals, percussion), when played back through the speaker, seemed well-defined, if not a bit on the bright side. Instruments with a lot of natural low end such as bass guitar and kick reproduced well off the bat — a little too well in fact. My feelings were confirmed as my mix ended up a bit dull sounding on the top and a bit light on the bottom.

A quick look at the frequency response chart in the manual showed that there's about a 2-dB bump in the response from about 80 to 110 Hz and again at about 12 kHz, which once more confirmed what I was hearing. After learning the particular characteristics of the M1's, I was able to go back and complete the mix without any additional problems. I don't consider the frequency bumps to be a big deal, since, all things being equal, it's a lot better to have mixes come out slightly lacking at certain frequencies than the opposite. After all, it's easier to dial frequencies back in during mastering than to try to take excessive amounts out.

At a retail of only \$649 per pair, the M1 Actives give you a tremendous bang for the buck. Only a very few years ago, it would have been unheard of to find a pair of powered monitors at this price, let alone ones that were fully biamped. They might not make you want to throw away your \$2000 monitors, but you'd be hard pressed to find this level of technology anywhere else in this price range. You can tell there's been a lot of thought and effort put into the design of these monitors, and Alesis should be applauded for trying to push the envelope of a rather staid technology.

MANUFACTURER: Alesis Corporation, 1633 26th Street, Santa Monica, CA 90404. Tel. 800-5-ALESIS/ 310-255-3400. E-mail: alecorp@ alesis1.usa.com. Web: www. alesis.com. PRICE: \$649 per pair. EQ FREE LIT. #: 109





## Studio Tube Processors

Bellari products have the sound you've been looking for. They maintain plate voltages ranging from 150 volts in the smaller units, to 250 volts in the rack-mount preamps and processors. What that means to you is warm vocals and instrument tracks that subtly make their presence known in a mix. All Bellari tube compressors use light/photocell elements in their gain cell for smooth, distortion-free compression.

#### RP520 Studio Tube Mic Preamp

- Smooth, warm sound
- 30 dB Input and Output Padding
- Phase Reversal
- Analog Metering

#### RP583 Studio Tube Compressor/Limiter

- Designed for Subtle compression applications such as: Vocals - Program Material - Soft Instruments
- Side Chain for direct detector circuit access
- Smooth, natural tube compression
- All Tube Gain Circuitry

#### **RP562 Studio Sonic Exciter**

- Restores Signal Clarity
- Adds Life and animation to the Sound
- Automatic Sound Separation
- Adjustable 18dB/Octave Subwoofer
- Subwoofer Clip Indication

 RP533 Studio Tube Multi-Processor
 ALL THE GREAT FEATURES INCLUDED IN THE RP520 RP583, AND THE RP562 IN ONE MONO UNIT.





Check out our New LA120 Tube Compressor/Limiter with the same great features of the RP583 in a single channel unit. Bellari is a division of Rolls Corporation

5143 South Main Street Salt Lake City, UT 84107 (801) 263-9053 • FAX (801) 263-9068 email: bellari@rolls.com www.rolls.com

## Audix cx-series

#### TRUE CONDENSERS

Other microphones claim to be "large diaphragm condensers" when they are no more than 1/2" or 3/4" electrets. Their performance simply does not compare to the sound produced by the Audix CX Series which employs a full 1" gold vapor diaphragm requiring a minimum of 48 volts phantom power.

#### HEAR THE DIFFERENCE

A frequency response of 20Hz-20kHz, a low noise floor of 17dBA, and SPL levels up to 145dB ensure an incredibly rich, full and accurate sound with the CX-101 or CX-111. Use them to record vocals and other instruments such as piano, sax, drums and guitar the way they should be recorded.

#### WHY COMPROMISE?

The CX Series offer the type of sound you would expect from mics costing two, three or four times as much without compromising the quality and purity of your sound.

The only compromise we made was the price!

UDIX

AUDIX

# **CX SERIES**

#### CALL: 503-682-6933 FAX: 503-682-7114 www.audixusa.com

Audix Corporation PO Box 4010, Wilsonville, OR 97070 In Canada, Cabletek Electronics LTD, 604-942-1001 fax 604-942-1010 Audix Corporation 1998. All rights reserved. Audix and the Audix logo are trademarks of Audix Corporation.

# IT'S A QUESTION OF SOUND








Overhead

Acoustic Guitar



CIRCLE 88 ON FREE INFO CARD

# **Otari RADAR II** Digital Audio Recorder



#### **BY MIKE SOKOL**

An update to its highly successful predecessor RADAR, RADAR II acts like a high-performance 24-track tape deck without the tape, and has the added bonus of random access. Housed in a 3U chassis, the front panel is devoid of any controls or indicators except for a power switch and hard-drive lock. Every control is placed on the remote, which resembles a slightly enlarged computer keyboard with an additional 24-channel meter bridge. A 9-pin cable hooks it all together, so you can easily put the main box back in a rack in the machine closet, and keep the remote out at your console. A single remote will run a pair of RADAR II's, which is a

pretty cool (and cost-effective) way of getting a 48-track digital recorder you can easily take on live recording gigs. (More on that later.)

Hard drive size is no longer a limitation to disk-based recorders. since the RADAR II comes with a removable 9-GB drive built-in. If you need more recording time, just pop in another drive and go. Or, if you're really concerned, you can hook up an external RAID hard drive array with as many hot-swappable (and redundant) drives as you like. RAID arrays are very cool in that your data is redundantly spread across multiple drives, so you can pull a drive while it's working and destroy it without losing any of your recorded audio. It's a standard technology for big

network servers. So you don't have to fear drive failure on important recording. (In fact, this year's Grammy awards were recorded on a pair of RADAR II's with 27 GB of hard disk space.) An optional Exabyte 8-mm tape drive can selectively back up your sessions, or perform an image backup of the whole hard drive.

#### **DOWN IN BACK**

On the back are connections for Linear Time Code (LTC), as well as AES/EBU, SP/DIF, and MIDI ports. A Sync Reference I/O is included for interfacing with the world of video and film work. There's a 15-pin connection for an SVGA monitor, which allows you to name the individual tracks as well as get a visual display of all recording and looping functions. Also included are ten levels of undo and more single-function keys than the previous model. RADAR does include some basic track editing and looping functions, but don't expect it to replace your workstation any time soon. There's no waveform view, and you can't install software plug-ins for compressors or guitar amplifier emulators.

RADAR isn't just a Windows- or Mac-based computer with a big drive. It was designed from the ground up to get the tracks recorded and survive, no matter what. In fact, Otari rep John Spencer showed me how to enable the auto-save function for the EDL, then killed the power to the system in the middle of an edit. It automatically recovered the file in a few seconds after power-up, and I was back in business. (Otari still recommends a good quality UPS power supply, though.) With that demonstration in mind, EQ and 1 agreed to use the RADAR II on the road for a series of 5.1 multichannel mixing seminars dubbed "The EQ Surround Sound Road Tour."

I used the three TDIF connections to hook RADAR II up to a Panasonic DA7 console, and literally trucked this thing around the country. I started in Baltimore, drove to Middle Tennessee State University near Nashville, then continued on to Full Sail Recording near Orlando, FL. Then I put it on a truck and shipped it to The Conservatory of Recording Arts & Sciences in Tempe, AZ, ending the West Coast swing with a drive to Citrus College outside L.A. We then put it all back on a truck where it finally arrived back in Funkstown, MD. There wasn't a single failure of any kind even after that trip. When I turned it on, it just worked! That's the kind of reliability I need for field recording.

The random access was a big help in my seminars since I was able to load in a bunch of session and premixed tracks that I could recall with a few keystrokes. There wasn't any rewinding or tape searching involved, I just punched in the number of the song I wanted, and it was there in a few milliseconds. Try that with a tape drive. (One of the instructors at The Conservatory told me he's seen studios put in RADAR recorders and justified the cost from the savings in rewind time alone.)

Still, I think the RADAR II really shines for remote recording. Having 24 tracks of ultra-dependable and great sounding (24-bit by 48-kHz) audio at your fingertips is a wonderful thing. And you can ship it in a small road case. I have a few really important on-site recording sessions coming up later this summer, and guess what I'm specifying for the gigs? You guessed it: a RADAR II.

Mike Sokol is either a technical writer who's an audio engineer, or an audio engineer who writes about his work, depending on what day you ask him. Visit his Web site at www.soundav.com for more details.



MANUFACTURER: Otari Manufacturing Corporation, 8236 Remmet Ave, Canoga Park, CA 91304. Tel: 818-598-1200. E-mail: sales@otari.com

**APPLICATION:** A 24-channel hard-disk-based digital audio recorder for studio and live recording applications.

SUMMARY: A tapeless 24-track tape deck with 24-bit/48 kHz recording. Anything you can do with a 24-track tape deck you can do with a RADAR II (or link a pair together for 48 tracks). Plus you never have to wait for rewind.

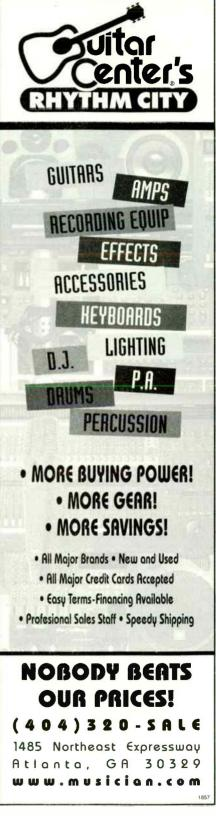
**STRENGTHS:** Robust UNIX-type operating system (no more WinTel blue screen of death); three TDIF ports and 24 A/D converters are included, all using DB-25 connectors; comprehensive remote with meter bridge hooks up with a DB-9 cable; did I say you don't have to rewind?

WEAKNESSES: The fan and drive noise won't allow you to track in the same room with it (this is a problem common to hard drive recorders in general, and you can get a muffler for these things); no waveforms on screen, but the scrub works well.

PRICE: \$25,000

EQ FREE LIT. #: 110





CIRCLE 15 ON FREE INFO CARD

# HHB CDR-850 CD Recorder



## Is this stand-alone CD recorder what you need to keep your clients happy?

#### **BY ROGER MAYCOCK**

Compact disc recorders are all the rage these days - with good reason. They enable you to deliver your creative efforts in a medium that is widely available. While DAT is still the preferred mixdown tool and is likely to remain that way for some time, its failure as a widespread consumer medium meant that you couldn't count on a DAT machine being readily accessible to the managers, agents, and others you intended to shop your recordings to. This situation forced many creative people to dupe their material to the trusty old (and I do mean old) compact cassette. So before your artistic efforts even made it out the front door, your precious material was compromised.

CD-R and CD-RW have changed all that. Nowadays, the biggest challenge


when purchasing a CD recorder is determining whether a dedicated unit such as the HHB CDR-850 reviewed here or one for your computer represents the best choice.

The purple-faced CDR-850 is a 2U rackmountable device weighing in at a substantial 15.4 lbs. The unit is supplied with an owner's manual, a wireless remote, power cord, a pair of stereo RCA terminated audio cables for analog 1/O, a supplemental sheet on the proper handling of CDs. a very useful guide to digital audio recording media, and one HHB (you were expecting otherwise?) CDR74 CD-R disc.

The CDR-850's rear panel provides everything necessary for integrating the recorder into a professional environment. For analog I/O, you'll find XLR balanced and RCA unbalanced connectors. Digital connections include an XLR AES/EBU input and both optical and coaxial S/PDIF inputs and outputs. There is also an 8-pin DIN connector for parallel remote control. The manual provides the pinouts for the jack, enabling a studio tech to easily access the unit. The port's implementation, however, lacks support for Play tally, Pause tally, Rec-Pause tally, Rec-Play tally, and Stop tally. A 15-Pin Dsub connector would have been a

better choice, as the additional pins could make tally information accessible. The 8pin DIN connector takes priority over the wireless remote. If desired, the recorder's infrared capability can be disabled.

The unit's front panel has a clean, straightforward layout. The most noteworthy item here is the Input Selector, which offers the following choices: AES/EBU, optical or coaxial (S/PDIF) digital input, XLR +4 dBu, XLR -8 dBu, or line



MANUFACTURER: HHB Communications USA LLC., 1410 Centinela Avenue, Los Angeles, CA 90025. Tel: 310-319-1111.

APPLICATION: Production of audio CDs for the professional studio environment.

SUMMARY: A well-made, good sounding CD recorder with straightforward, intuitive operation.

**STRENGTHS:** Easy to operate; flexible I/O architecture for both digital and analog connections; handy Skip ID function for use with recordable media; automatic sample rate conversion to 44.1 kHz CD standard; comprehensive feature set.

**WEAKNESSES:** The 8-pin DIN connector for parallel remote control is inadequate for providing any tally information; unit ships with a small consumer-style infrared remote as opposed to the more professional wired variety.

PRICE: \$1249

# Ad Index For fast and easy information, use the reader response card in this issue

PAGE	BRAND	INFO#	PHONE#	PAGE	BRAND	INFO#	PHONE#
51	Aardvark	1	313-665-8899	6]	Kurzweil	16	253-589-3200
33	ADB International	80	770-623-1410	77	Line 6	67	310-390-5956
85	ADK, Inc.	72	503-772-3007	24	Lucid Technologies	32	425-742-1518
31	Akai	2	817-831-9203	18-19, 125	Mackie Designs	17, 30	206 487 4333
27	AKG/Harman Pra	70	615-399-2199	25	Manley Laboratories, Inc.	18	909-627-4256
2, 65, 119	Alesis	77, 79, 94	800-5-ALESIS	164	Mark of the Unicorn	37	617-576-2760
109	Ashly Audio	68	716-544-5191	133, 141	Markertek Video Supply	19, 78	800-522-2025
127	Audix	88	503-682-6933	90	Mediastore	59	714-974-5551
39	AXI/Dynaudio Acoustics	4	781-982-2626	23	Microboards Technology, Inc.	54	800-646-8881
142-145	B&H Photo	3	212-807-7474	9	MIDIMAN	51	800-969-6434
140	BBE Sound, Inc.	5	714-897-6766	95	Minnetonka Software	21	612-449-0187
141	Bell Electronics	6	903-784-3215	141	MTA America	22	716-589-2100
101	beyerdynamic	98	516-293-3200	67	Musician's Friend	24	800-776-5173
83	Cakewalk Music Software	53	617-441-7870	139	Neato	92	800-984-9800
117	Carvin	11	800-854-2235	7	NHT Pro	43	707-751-0270
103	CM Automation/Sentech Electronics	7	818-709-4020	89	Opcode	44	650-812-3382
47	Conservatory of Recording Arts	8	800-562-6383	133	Ontaria Institute of Recording	61	519-686-5010
113	Countryman Associotes	86	650-364-9988	12-13	Panasonic Broadcast	XX	714-373-7277
71	Crate Pro	31	314-727-4512	29, 105, 121	Peavey	25, 34, 89	601-483-5365
99	Creamware	46	604-527-9924	115	QSC	45	714-754-6175
45	ตเ	40	216-593-1111	57	Rockford/Hafler	26	800-366-1619
4-5	dbx	9	801-568-7660	126	Ralls Corporation	69	801-263-9053
43	Digidesign	76	650-842-7900	135	Royer	84	818-760-8472
68	Disc Makers	10	800-468-9353	49	SAE Institute of Technology	48	212-944-9121
68	Discount Distributors	58	516-563-8326	55	Samson Technologies	71	516-364-2244
139	D.W. Fearn	93	610-793-2526	60	SEK'D America/Hohner Midia	66	707-578-2023
39	Dynaudio Acoustics	4	781-982-2626	163	Sennheiser	49	203-434-9190
3	Emtec/BASF	12	800-225-4350	37	Shure Brothers	82	800-25-SHURE
41	Event Electronics	42	805-566-7777	81, 111	Sonic Foundry	97, 99	800-57-SONIC
56	FMR Audio	13	800-343-9976	97	Sonorus	74	212-253-7700
52, 53	Focusrite	56, 57	516-249-1399	47	Sony Electronics	XX	800-635-SONY
75	Fostex	50	562-921-1112	59	Spirit by Soundcraft	29	916-630-3960
35	Frontier Design Group	81	603-448-6283	15, 154-161	Sweetwater Sound	62, 63, 64, 73, 95	219-432-8176
93	Full Compass	28	800-356-5844	24	Symetrix	32	425-787-322?
113	Galaxy Audio	87	800-369-7768	50	Tannoy North America	33	519-745-1158
106	Generalmusic, Inc.	23	800-323-0280	73	TASCAM/TEAC America, Inc.	35	213-726-0303
141	Geoffrey Daking & Company	14	212.749-4931	141	Terrasonde	36	303-545-5848
129	Guitar Center	15	818-735-8800	122	The John Hardy Company	90	847-864-8060
69, 79	HHB Communications, Inc.	75, 85	310-319-1111	56	The Recording Warkshop	60	614-663-2544
96	Interactive Microsystems	96	847-426-1950	137	TRUE Audio Systems	38	860-434-5220
17	JBL Professional	XX	818-894-8850	91	Waves	52	423-689-5395
44	JOEMEEK	65	877-JOEMEEK	11	Yamalia	39	714-522-9011

#### **PLACING START IDS**

With many of today's digital recorders, the placement of Start IDs and, hence, track numbers can be a challenge to set accurately if you are re-recording a collection of programs. With analog sources, you may need to adjust the destination recorder's Auto Detect (level detection) parameter. While the default settings are usually fine for many types of material, programs with widely varying signal levels can cause the recorder to misplace and, as a result, "misnumber" the tracks.

For this reason, CD recorders provide the option of manual or automatic numbering. Unlike a DAT recorder, however, a CD recorder can't just renumber the disc after the fact. With CD-R, you

level analog input. Interestingly, if the desired input selection is already set to that position, it must first be changed to another setting and then returned in order to activate the Input Monitor facility.

Throughout my work with the CDR-850, all the controls felt solid and the disc tray opened and closed with a smooth motion thus inspiring professional confidence.

At power on, the unit's display cycles through a series of "CD?, CD-R?, and CD-RW?" messages as it seeks to determine what form of media is in the drive. After recognizing that the drive is empty, it settles into a conventional display. Upon inserting a disc, the unit once again cycles through the aforementioned messages before recognizing the media, at which point it reads the disc's Table of Contents or identifies it as a new disc and then enters standby.

Playing a CD on the machine is like using any standard CD player. The unit provides all of the expected consumer playback features, several of which must be accessed via the remote. I could execute digital synchro recording with my DAT machine, search for specific tracks, have one track (or all tracks on the disc) repeat, program upwards of 24 tracks in any order, modify or clear the program and fade into or out of a track.

In a broadcast environment, the CDR-850's Auto Pause mode enables the operator to play a single track, at which point the unit stops. There's also a thoughtful touch whereby the digital outputs can be disabled. This feature is useful for preventing signal loops. The unit supports Selectable Copy ID, throw the disc away and start again. With CD-RW, you clear the entire disc and start over.

Digital source recording is typically less susceptible to the "misnumbering" condition as Start IDs are read automatically as part of the subcode information being received at the digital input. Copying a DAT isn't always foolproof, however, and can yield the same results as described earlier. This is because the Auto ID function on many DAT recorders actually places the Start ID slightly after the beginning of each track. By manually renumbering the tape so that the Start IDs occur prior to the first frame of audio, this situation can easily be avoided.

facilitating free copying, a single copy, or no copies of a disc. With a recordable disc, the CDR-850 also provides a Skip ID function that is essentially identical to that of a DAT recorder. When recording from a digital source other than 44.1 kHz, the CDR-850 provides automatic sample-rate conversion to the 44.1 kHz CD reference standard.

I recorded to the CDR-850 both digitally and via analog in order to get a good sampling of its capabilities. Some material was from a commercially available CD, while other tracks were produced in my own studio.

Analog source recording frequently requires attention not only to the placement of Start IDs, but also to the unit's Auto Detect level. The CDR-850 provides settings of -66 dB, -60 dB, -54 dB, -48 dB, -42 dB, and -36 dB. The default is -60 dB. The challenge can occur if a program has dramatically fluctuating levels --- perhaps a pianissimo string passage at the opening or close of the selection. If the Auto Detect setting isn't sensitive to these levels, the Start ID can be misplaced, causing the track numbers to be incorrectly written. For this reason, the CDR-850 provides both Manual and Automatic numbering. (See the sidebar on Start IDs.)

I recorded via the unbalanced line inputs using my DAT as the source. After selecting line on the CDR-850's Input Selector and pressing the Record key to place the machine into Record-Pause and Input Monitor, I adjusted my signal level. When I was satisfied, I pressed Play and the unit immediately entered Record mode as indicated by the red LED over the tray. I then pressed Play on the DAT machine. Upon completion of the program, I pressed Stop on the CDR-850. Playback (indicated by a green LED over the tray) was perfect. The unit's converters sound very good [1-bit A/D converter on input side; multi-level Delta-Sigma D/A on output side]. There is absolutely no reason for avoiding the analog inputs if a digital path isn't an option.

I automated the mix of two small projects in Steinberg's Cubase VST and mixed them digitally to the CDR-850 using my sound card's optical S/PDIF output. The entire process could not have been easier. After correctly identifying a new CD-R disc, I pressed the Record button, which again placed the unit into Input Monitor. Since my levels were carefully set in Cubase, I checked to see if the CDR-850 was accurately reflecting them — it was. At this point, I pressed Play, and immediately thereafter, commenced playback in Cubase. The results were excellent.

When I was ready to mix my second project, I placed the same disc into the unit and pressed the Record key. The CDR-850 was ready to create track #2, and after checking all my levels while in Input Monitor, I pressed Play on the CDR-850, followed by Play in Cubase. Again, my recording was perfect, and each of the two programs on the disc was correctly identified as tracks #1 and #2.

Finalization is a function whereby a CD-R disc is processed in order to make it compatible with standard CD players. With my disc in the tray, I pressed the Finalize key. The CDR-850 informed me the process would take just over 4 minutes, at which point I pressed the Pause key. The recorder displayed remaining time as it processed the disc, and, upon completion, my CD-R disc became a regular CD. It is important to note that while CD recorders like the CDR-850 work with CD-RW media, these discs are not compatible with conventional CD players.

HHB's CDR-850 is a well-made, good sounding recorder that has most of the features you're likely to need. Operation is quite intuitive, and, for the few functions that you can't quite grasp, the manual is perfectly adequate. The unit's tepid support for remote parallel control is its biggest shortcoming, and this is only an issue if you require tally information as part of a larger system environment. While I would certainly prefer a wired remote as opposed to the consumerstyle infrared variety, the unit functions well - but it feels rather "dinky" in your hand. All in all, the HHB CDR-850 is a fine recorder that will serve the overwhelming majority of facilities very well. EQ



continued from page 34

Enter. This will put the data in a buffer. Scroll up to the Sheet Edit area, select Copy, press Enter, then select Paste, and hit Enter, You have now put an identical event next to the event you selected to copy. You can now go into the individual parameters of the event, changing the Parameter field to whichever aux you would like to work on. In the CH field, select the Channel where the aux resides. In the Data field, input • (infinity) using the Jog Dial. In the Time field, input the time you wish this event to occur. (Note: As you change the fields, you must press Enter to record the change.) You can now return to automation, play back your mix, and, when the aux that you set to infinity in the Event Editor hits that timecode location, it will instantaneously turn off. The soon-tobe-released MAX outboard Mixing Automation & eXpansion software will make quick work of this as well.

Bobby Frasier is the sales and marketing development specialist for Panasonic Professional Audio. He currently resides in North Hollywood, CA, next to a Starbucks. But doesn't everybody?

## MEGADETH

continued from page 68

so you have to react to that. That's what I like about doing records here in Nashville — it's a breath of fresh air. We have to keep reminding ourselves that we got into this because we wanted to break the rules. The second you start setting rules up for yourself and start saying 'it can't be done,' having preconceived ideas, then you're boxing yourself in and you start getting old!"

Balding agrees that even he has limitations in what he can do to the sound. "In talking about tone and guitar players, I think it's all about the touch that a guitar player has. With Dave, that's the whole sound of Megadeth. That touch and the sound that comes out of his fingers." Mustaine, who believes the ultimate Rock sound has yet to be captured, shares this final anecdotal thought, "I had a girlfriend when I was a kid that told me it didn't matter how big my pencil was, it was how I wrote my name. I think that has a lot to do with using the same gear as someone else. You can have the same exact pencil, but it's how you write with it."

Additional technical information provided by Mark Hagen, assistant engineer for the Megadeth studio project. Also, Doug Brooks, who is the band assistant, can be reached at DBrooks@laserconnect.net with additional Megadeth technical questions.

## **STUDIOMIX**

continued from page 60

there's some audible latency on digital audio tracks (but not with MIDI) move a fader quickly and the change in audio may lag a bit. Fortunately, this occurs only while recording; during playback, the audio comes in and out as intended. More memory and a faster processor speed minimize latency.

The software allows recording up to a theoretical maximum of 256 tracks of MIDI and digital audio, and playback of eight simultaneous tracks of audio, Your mileage may vary, depending on your computer; if you start loading several DirectX plug-ins into Cakewalk, though, you'll definitely need a faster processor. Cakewalk also allows MIDI plug-ins, which process MIDI data.

## What's industry saying about audio education?

'Students need to concentrate on the basics of audio... cultivating a strong ethic for hard work and attention to detail... developing appropriate attitudes to deal tactfully with people and gain real experience in a pressure environment.'

#### What can you expect from OIART?

A solid foundation in theory reinforced with the most hands-on time available in Canada. An environment that promotes positive work habits and fosters people skills. Lots of time to express your own creativity. An immersion-style integrated curriculum completed in 1 year instead of 2-3 years in less streamlined programs – without cutting corners – so you can get at it sooner.

#### Compare before you choose.



Ontario Institute of Audio Recording Technology 502 Newbold Street, London, ON CANADA NGE 1K6 Telephone: 519.686.5010 Fax: 519.686.0162 www.oiart.org E-mail: inquiry@oiart.org

CIRCLE 61 ON FREE INFO CARD

MAY 1999 World Radio History

ww.markertek.

World's Largest Audio/Video Supply Equipment & Accessory Super Store.

Order **16,000** Items On-Line !

CIRCLE 19 ON FREE INFO CARD

# Stream a Little Stream of Me



## A report from Spring Internet World

#### BY JON LUINI AND ALLEN WHITMAN

"It's difficult to predict the future without history." —Charlie Gilreath

In the yawning chasm of the Los Angeles Convention Center, hordes of freshly minted e-business warriors descend upon each other, stoking a feeding frenzy of commerce, cash, and control. The usual suspects are represented: Intel, MCI, Microsoft, AT&T, and even the hoary old United States Postal Service (using Steve Miller's "Fly Like An Eagle" as their ad-line, proving how music suffuses life at every level). From the eight T1 lines to the 35 miles of Category 5 copper cable strung throughout the buildings, the truly stupendous level of resources and energy dwarfs the annual budget of all the public schools in South Central Los Angeles.

"Excellent sales pitch. Not what I asked for, but..." —Michael Tchong

Long lines of humanity snake in tortuous trails as Street Blimp trucks waste tanker loads of gasoline driving the streets around and around the gigantic halls, displaying orange and yellow placards that tout products with names that can't be pronounced, let alone spelled. It's the business of the Internet and it's business as usual, but with an edge. Everybody, from gray-suited corporate stiffs to promo flacks fresh out of junior college, speaks in the language of "Internet Time." History teaches that as soon as the big corporations start picking up the vemacular of the street, meanings of words devolve into mere sounds. Your FezGuys are there, to separate vapor from verity. We used the sharpest, longest blade we could lay our hands on. And we went snicker-snack.

Statistics flew fast and furious, and Ronald Reagan made it all too clear just how stupid facts can be when stuck in a feedback loop. Try these: the business of music is worth \$38 billion. Over 75 percent of Internet-based music companies didn't exist a couple of years ago. Sixty-five percent of music buyers have access to the Internet. There are over 200 million e-mail addresses. And the brilliant observation that, at this stage of Web audio, we are playing

Headspace, Inc., of San Mateo, CA, announces their groovy new Beatnik 2.0 release, an upgrade for the powerful, great-sounding Beatnik suite of audio tools. The new version supports MP3 compression. MIDI users rejoice! Now you can use MP3 compression for RMF MIDI-controlled samples. Boasting 64 voice polyphony (up from 32) and doubling the simultaneous audio instances from 8 to 16, a body no longer has to be a brain surgeon to have a bunch of sonic stuff all happening at once! Content developers can create "sonified" Web pages once and have them work seamlessly within MSIE or Netscape. Four new reverbs are available. The Pro version (at \$19) offers a fat, 6 MB sound bank and 44.1 kHz, 16-bit CD-quality audio. The package is now available for Mac or Windows. Hooray!

#### Microsoft Windows Media Technologies 4.0:

Mentioned elsewhere in this column, this new technology brags FM-quality stereo streaming at 28.8k bit rates (1) and MP3-quality audio at half the stream size (64 kbps near-CD quality) using three new advanced proprietary codecs (music

"Pong." All this mess to ask the question: "How the hell can we make money using (and we mean 'using') the INTERNET (acronym: Incredible Notion To Entertain Really New E-business Techniques)?"

"The great thing about music is it's really complimentary." —Mark Wachen

Spinner.com, an Internet radio station offering genre-specific music streams, stunned themselves by experiencing a 700 percent increase in traffic since July of last summer. They reported the recent news that "MP3" was the most popular word entered into search engines, displacing, if it can be believed, "SEX." Human nature must be headed towards extinction. The Spinner.com kids went so far as to hint at future interactivity. Ground breaking! People could potentially be their own DJ by programming personalized streaming audio content from a wide variety of musical styles.

"MP3.com sucks balls." —A 19-yearold geek quoted in *Rolling Stone* magazine

Of course, the current hero of Everyman was there. Michael Robertson, chair-

#### WHAT'S NEW

audio, video, and voice audio). Also included are rights management, pay-per-view capability, and a host of other features.

Initial FezGuy ata-glance analysis shows that, without delving too deeply into the inner workings of the technology, the audio does indeed sound far superior to their previous offering. Perhaps even better than the new Real G2 (Cook) codec, making it potentially the best-sounding low-bit-rate codec. Of course, you can trust us to get under the hood with a more detailed report very soon. Our FezPop always said: "If it's true, it ain't bragging."

Also, in the continuing trend towards Web conglomeration, RealNetworks has announced they are purchasing Xing Streamworks. This should be a good thing for consumers and content producers alike. The FezGuys trust that this will result in more tightly integrating MP3 technology into RealNetworks' enormous user base. The downside is that Digital Bitcasting, which have been providing MPEG plug-ins for RealNetworks technologies, may be left out of the loop. Digital Bitcasting is a small company that provides a great service, and we're hoping they'll find an appropriate arena for their obvious talents. man/CEO of battered, but still valiant, MP3.com sat patiently, awaiting his turn to rant the good rant. He looked pre-occupied, staring out into the crowd as if challenging them to a duel. A true rock star without a guitar (he claims he has no experience in music, except for some clarinet in high school), Mr. Robertson fired his insistent tirade right down the throats of the attendees. "Ten thousand artists are currently represented on the site, with 125 new artists being added every day." "250,000 visitors to MP3.com every day." "MP3.com represents a change in the model of the record industry from ownership of music into a serviceoriented business." "The Internet has made the consumer more powerful then the corporation." He went on to announce that artists can receive daily statistics on sales and downloads, unlike the major labels, which typically take 18 months to reveal stats. Also unlike the majors, artists can leave the partnership at any time and take everything with them. Mr. Robertson offered this caveat: "MP3.com is a meritocracy." That means: "A system in which the talented are chosen and moved ahead on the basis of their achievement." The FezGuys know that because we looked it up.

"The software hides all that yucky stuff." —Michael Robertson

But something is slightly off-color here. Michael Robertson has the power of righteousness in him. And though he is right about so many things relating to how record companies treat artists, there is a touch of the born-again Fundamentalist to his message. Mr. Robertson might just be the Internet audio equivalent of the young Annakin Skywalker, poised on the knifeedge of decision. Will he go to the Dark Side and become Darth Vader? Will we be hearing soon that MP3.com is now a wholly owned subsidiary of America Online, in a stock swap worth billions?

Probably not. But after his talk, he is mobbed by eager business card traders.

In other rooms, various new technologies were announced with much hoopla. Microsoft unveiled its new Windows Media Technology 4.0 suite in a blowout at the House of Blues on Sunset Blvd. There was much rejoicing, sort of. Elsewhere, IBM and RealNetworks announced an unsurprising partnership to develop a secure digital download system that they hope will be adopted by the major labels. A yawn was heard throughout the music community as listeners pondered yet another offering in the bewildering array of overly complex, totalitarian Internet audio software. Open standards? Major labels don't need no steenkin' open standards. They're not interested in anyone's rights. They're interested in control. God bless 'em.

"You don't need any bait with a net." —Andy Abramson

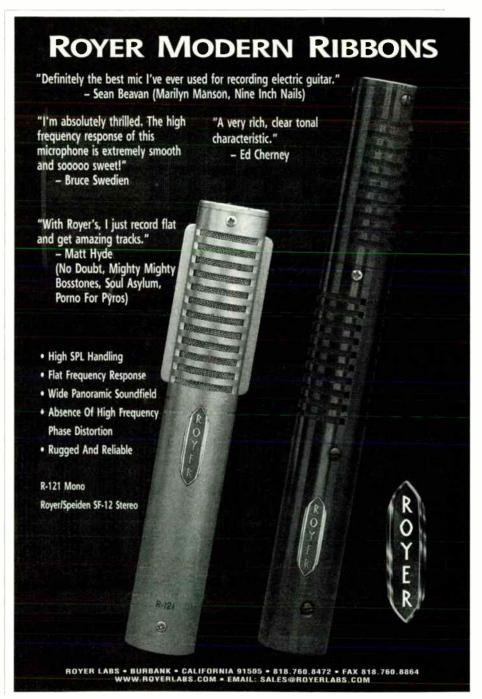
In the licensing session "Navigating the Licensing Minefield," complex issues surrounding legally incorporating music online were covered in a succinct fashion. An actual lawyer strongly recommended that musicians keep control of their publishing and master recording rights. The FezGuys are grateful this formerly inside information is making it into the mainstream conference agenda.

"The emerging dilemma is do you take a traditional label deal?" —Brad Biddle

If the FezGuys have learned anything over the past few years, the answer is probably no.

#### **LETTERS TO FEZGUYS**

I am experimenting for the first time with downloading sound files from the Internet. I need to take a downloaded RealAudio file continued on page 138



#### **CIRCLE 84 ON FREE INFO CARD**

# Pultec EQ 101

Going deep inside and fixing the classic equalizer

#### **BY EDDIE CILETTI**



Who doesn't love Pultec equalizers? Their reliability and versatility, even after 35+ years, is an inspiration to all. Would you believe I once saw them being sold as "surplus" on New York's Canal Street for \$95! Apparently one of the broadcast networks was decommissioning a room and just tossed 'em out.

When you think about an equalizer, the ability to boost and cut is presumed. But it wasn't always so. Where does the "boost" come from? Electronic sleight-of-hand requires that the signal first be attenuated; only then can boost be a possibility. Both Pultec and Lang equalizers are passive, meaning the frequency-manipulating circuitry requires no help from the active world (tubes and transistors), but there is a serious amount of signal loss — more than the total amount of boost — hence the need for "make-up" gain.

Many people e-mail me requesting Pultec schematics. The basic amplifier *sans* power supply is shown in fig. 1. It's funny to compare then and now. Then, "the Black box" was the equalizer circuitry — patented by Western Electric, licensed by Pulse Techniques, the latter company specializing in "amplifier technology." The secret ingredients are "potted" in wax to make it hard to reverse-engineer the magic.

#### **RAISING THE DEAD**

Sometimes the frequency selectors will develop a "dead" position. If you are lucky, the cause of *signalis interruptus* is a dirty switch or a broken wire. To gain entry into the device, it will be necessary to melt the above-mentioned wax. It's a messy job.

Amplifier problems are more easily solved. While still connected, re-

move the tube shields and tap those valves with a finger to check for microphonics and interconnect problems. Tube sockets get crusty over time, so I've been using toothpicks moistened with anhydrous alcohol to clean them. (For safety turn the power off *and* unplug!)

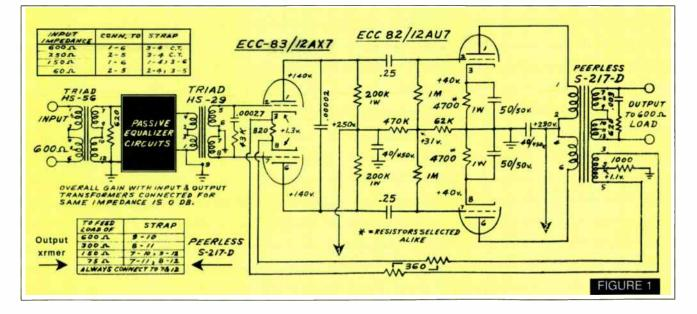
#### **MIRROR IMAGE**

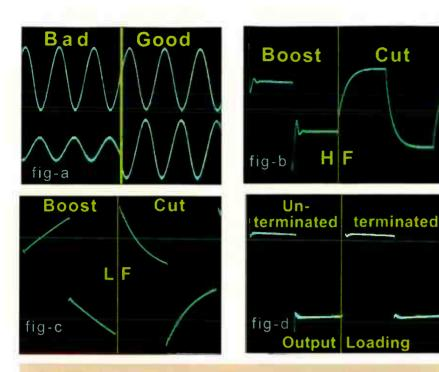
With the big noises gone, I then connected two oscilloscope probes, one to each of the plates of the first stage (pins 1 and 6 of the 12AX7). Using a sine wave oscillator for the basic tests, you'll find the circuit easy to troubleshoot. The transformer-coupled design is naturally balanced — the signal at each plate should be a perfect mirror image. If not, look on the other side of the coupling capacitors (highlighted in reverse-video). If the signal is even worse, especially at low frequencies, change the capacitors. (One of the caps on my unit was completely dead. The other was half its printed value.)

New caps solved the frequency response error and improved the symmetry, but I did ultimately hand-select a few tubes for an even better match. I then switched to a square wave oscillator to check all of the frequency options, cut, and boost.

#### SURFING THE SQUARE

In order to confirm the frequency response of the amplifier and the performance of the various equalizers it is necessary to have some test equipment.





#### **MAKING THE MOST OF THE OSCILLOSCOPE PICTURES**

Figure	Connect 'scope to	Left Pane Description	Right Pane Description
-0	12AX7, pins 1 and 6	Asymmetrical amplitude at the Plates (output) of the first stage indicates loading problem by the next stage.	Improvement after changing interstage caps and the next stage of amplification, the12AU7,
-b	Output	High Frequency Boost spikes the "rise-time" of the square wave.	High Frequency Cut softens the sharp "rise-time" edges
-C	Output	Low Frequency Boost produces this signature "tilt" of the square wave.	Low Frequency Cut produces this characteristic "droop" of the square wave.
-d	Output* (see note)	Pultec Unterminated: transformer ringing looks similar to HF Boost.	Pultec Terminated with 600- ohm resistor. Square wave looks nearly perfect.

\* Note: Equipment from the transformer-coupled era was designed for maximum power transfer, operating at 600 ohms impedance. All gear had the same input and output impedance, not "bridging" as is the norm today (Hi-Z input, low-Z output). If you are connecting a Pultec or similar device at the insert point of a modern console, a 600ohm terminating resistor should be installed at the output.

There are many alternatives, starting with a sine wave oscillator and a voltmeter. A spectrum analyzer is handy for checking those EQ curves, and a sophisticated all-in-one test set makes nice printouts, but...

Applying a 1-kHz square wave is a quick and easy way to get a quick snapshot of the audio spectrum, viewed on an oscilloscope. Unlike a sine wave, which is a single pure tone, a square wave is a complex combination of fundamental and odd harmonics that extend ten times that of the fundamental. With this one signal, you can immediately determine if termination is required, capacitors have failed, and, especially in this case, if all of the equalizer options are responding.

Figures -a through -d show the 'scope traces. Table 1 has the explanations. Each image is divided in half to conserve space yet reveal the differences. Happy viewing.

For more information on Vacuum Tube gear, visit: www.tangible-technology.com



EQ



COMING UP IN JUNE

### COMPANY MAN.

Nile Rodgers discusses his latest role — that of record company executive. Learn how an independent record company — run by an active record producer — does business. And maybe if we're nice, Nile will offer some recording techniques as well.

### **MIC AUDITIONS.**

With all of the new microphone introductions of late, it's hard to keep track. EQ presents auditions of several new mics, including those from CAD, Royer, Korby, ADK, and Alesis.

To be a part of this exciting issue, contact: Andy Myers, Associate Publisher (ext. 457); Christine Cali, Manager of Specialty Sales (ext.454); Albert Margolis, Midwest Sales (949-582-5951); Dan Brown, West Coast Sales (650-345-7199)

### Tel: 212-378-0400 Fax: 212-378-2158

## **MP3 FOR STUDIOS**

continued from page 90

has Internet-ready audio, and all she needs is a page to place it.

Should you charge for this service? The FezGuys struggled with that one. Even batch-encoding audio files can be time consuming (potentially adding as much as one or more days to your work). The process and the payoff (or lack of it) may seem overly complex. Once up and running though, the process becomes merely a couple of clicks on your desktop and some downtime on your computer. Maybe the appropriate way to go is to offer the basic complete song MP3 and RealAudio files for free, and charge a small fee to provide the 30-second streaming song samples. Optimizations of RealAudio lowbit-rate-encoded streaming files could be another add-on. This freebie might make your studio stand out from your competitors. If you find that your studio starts doing a lot of this kind of work (and you can't spare the processing power or the time), it's possible to outsource your encoding to a company like encoding.com (www.encoding.com). It's as simple as FedEx'ing them a CD and appropriate instructions (including track information and how you'd like to receive the encoded files).

The FezGuys invite you to consider that this process will soon become commonplace among studios for hire. So get cracking. Good luck, and may the Fez be with you!

## **BAD RELIGION LIVE**

continued from page 113

is another story. "That was a big thing," Ronnie admits. "Compression, and reamping the vocal through a tube pre if I thought it was a little thin. We used the Focusrite Red 3 on kick drum and the lead vocal, as well as a Red 2 on vocal. I used an Aphex compressor for the bass guitar exclusively. That was pretty much it. I tried to stay away from gates, but I used them where I had to. On the kick and snare, I had Drawmer DS201's - which I still think are the best ever made. The vocal mic was not turned off when Greg wasn't singing, so every once in a while you'll hear Greg walk over to the drum kit. But it's a live record, so we left it in. Greg will do that to get your attention if he thinks you're not paying attention at FOH - he'll put his mic under a crash cymbal!"

When asked if there were any strange or unexpected noises that made their way onto *Tested*, which was the

name given to the live CD, Ronnie relates a quick story about one of their shows. "We were playing in Estonia. Greg told the crowd that he was hungry for a hot dog, but didn't have any local currency. All of a sudden, the stage got pelted with about seven dollars worth of change — which is a *lot* of the local currency raining on the stage. We left it in..."

Ronnie Kimball has plans to record another live record in San Diego, this time for The Cadillac Tramps. He may be reached online at: lonkimbar@aol.com

## FEZGUYS

continued from page 135

and convert it into Sound Designer II or AIF format for importing into Pro Tools software. Digidesign tech support initially said that Pro Tools v4.3 can convert RealAudio files into SDII. When this proved untrue, Product Support told me to call WAVES, to see if Waveconvert software would convert RealAudio files. WAVES said no, and that they don't know of any software that does. Then someone on the Pro Tools users conference said Barbabatch software would do the conversion...but Barbabatch said no. So, my question is: Can RealAudio files be retained and converted? If not, how do I download an audio file in a format that can be converted to SDII? Thank you very much for your help. —Deb Driscoll

Good question! People are often asking for tools to convert a RealAudio file to a WAV or AIF file. Alas, RealNetworks doesn't currently provide one. There are some hacker-type programs floating around the Internet which are reported to do this, but the most straightforward (though admittedly unpleasant) solution we've come across is to take a line-out from your sound card into another audio input (be it traditional analog/digital device or another computer). Then it can be encoded. Remember that unless it's a high-bit-rate RealAudio file, the quality of the resulting AIF/WAV file is going to be rather poor. One other detail to note is that when you have a .ram file on your desktop, it's typically the "metafile," which contains only the pointer to the actual audio file, and not the audio file itself (which is named either .ra or .rm). Your other options are to limit your downloads to formats that are currently supported by Sound Designer II. If the sound file of your choice is not available in a format you can use, you might try e-mailing the site's creators with your request.

Good luck and happy converting! — The FezGuys

## TRAILSIDE RANGERS

continued from page 77

hat, and L/R overhead. Dale played an Epiphone Beatle Bass, which we patched into the console via SansAmp Bass DI. At the channel, an ART Pro VIA was patched into the insert, with a 4:1 ratio and threshold set to give us about 10 dB of compression.

Each guitar amp was given its own track, so we'd have clean and crunch tracks for both Rowan and Joe. Since there were a total of four amplifiers being recorded, our tapes ultimately had tracks for "Rowan guitar, crunch," "Rowan, guitar clean," "Joe guitar clean," and "Joe guitar, crunch." There was good news and bad news about recording the guitars in this manner: first and foremost, we were able to get the tones we wanted for both crunch and clean without any compromise for either. Also, I liked the idea that during mixdown, we'd have these sounds on separate tracks - so we wouldn't have to start messing around with different EQs for different sections of the songs (we'd be mixing without automation).

The drawback was that there would be a lot of leakage on the tracks that weren't being used. In other words, if Rowan was playing a clean sound during the session, the crunch track was still in record, picking up the room sound, drums, and ambient guitars and vocals (I didn't know the songs well enough to punch the clean and crunch tracks in and out during the tracking session). An obvious quick fix would be gating the tracks, but I decided on a different approach: after a day or two of working on the project, I'd know the songs and guitar parts and I could spend some time erasing the spaces in those tracks when one guitar sound or the other wasn't active (this worked out very well).

The day after tracking, we went into The Wood Shop to start overdubs. On that day, Joe and Rowan sang their lead vocal parts for all 10 songs, including "Unfurl My Soul" - an acoustic song entirely recorded that second day. On "Unfurl..." Joe started with a 12-string acoustic that I miked with a Neumann KM 84 through a Demeter VTMP2a mic pre, then to a Vallev Audio Commander, and then to DA-88. We placed the mic's capsule on the tail end of the guitar, about halfway between the end of the bridge and the top of the guitar, angled slightly downwards. When Joe completed the 12-string track, we both had that gleam in our eye and decided to double the part with a 6-string acoustic that was miked in a similar manner.

Probably the most adventurous sound

of the CD came in the song "Gun Hill Mining Disaster," where Rowan had to play a screaming feedback note for the duration of the first verse. His Gibson ES-335 was plugged into a RealTube pedal and then into the Boogie head. To say that we cranked up the gain a little would be like saying Clinton fools around a bit. Even with Rowan standing near the control room door (the studio door open), the amp would wail when he opened the guitar's volume pot. I recall that, while playing this part, Rowan had one hand on the guitar neck and one hand over each ear [this guy must be pretty dexterous ---Ed.]. Lucky for both of us he quickly figured how to get the requisite notes. We rolled tape and laid it down (BTW: the amp was miked with a '57).

Much to the credit of the Trailside Rangers, we tracked, overdubbed, and mixed ten complete songs in eight work days over a period of only two weeks. We did go a bit over budget, but the time was well spent — especially since the guitar tones on tape are true to the band.

Trailside Rangers may be reached through Jericho Hill Records, P.O. Box 71, Swisher, IA 52338-0071, or you can check out their Web site at www. jerichohillrecords.com







## **ACROSS THE BOARD**

continued from page 162

where they were before they left the digital tape. The interface boxes or digital console that gets the audio into the workstation delays the digital audio, the processing of signals through plug-ins delays the digital audio, and the interface box or digital console that passes the digital audio back out to the digital tape delays the digital audio. The easiest place to compensate for this delay is inside Pro Tools, or whatever workstation you are using. Here is how to do it.

1. Identify a percussive track to use for alignment purposes. A click, a snare, guitar chinks, or any other track that contains percussive attacks.

2. Make sure the workstation is chasing the tape machine in sync.

3. Record the track into the workstation though the chain of boxes you plan to use.

4. Without sliding the audio track, assign it to an empty track on the digital tape machine.

5. Record the track in sync from the workstation to the digital tape machine.

6. Delete the audio track in the workstation to avoid confusion during the next step.

7. Make sure the workstation is chasing the tape machine in sync.

8. Set up to transfer the original percussive track *and* the track you just transferred to tape. They *must* be transferred together.

9. Record both tracks into the workstation.

10. Zoom in to the sample level and measure the distance between the attacks of the two different tracks. This is the round-trip delay in samples.

In my setup, this turns out to be about 42 samples, which is about one millisecond. I make the compensations right after recording into Pro Tools. I record the audio, then slide the tracks over 42 samples earlier. I can then cut up tracks, copy them from place to place, and, when it comes time to copy the tracks back to digital tape, all of the compensation is already done.

The amount of delay will vary from setup to setup. ADAT to Pro Tools and back will be different from DA-88 to Logic Audio and back. If you are going through a digital console, the delay will be different than through an Apogee AD-8000. Most digital consoles have a delay of around three milliseconds.

Because timecode is the usual

synchronizing reference, the resolution of the lockup can be off by a few samples here and there. When I transfer additional tracks from the digital tape to Pro Tools, I always digitally bounce a second of the click track (or some other percussive reference) onto the track I am going to transfer. After the track is in Pro Tools, I slide the track earlier until the click piece lines up with the master click reference that is already in Pro Tools (from the initial transfer). Because of sync slippage, the amount of delay may wander from 42 to 48 samples.

The one time I didn't take time to put some click on the track to be transferred was during a horn session with six drooling horn players getting triplescale weekend overtime (the equivalent of about one Porsche per three hours of session). I needed to transfer the three passes (18 tracks) into Pro Tools to make room on the Sony 48-track for three more passes (we then take the best parts of the six passes to make the master horn track). Everything had been going fine in transfer land, so I just transferred the 18 tracks, slid them earlier by 42 samples, and went back to recording.

We recorded two more passes and then recorded just the tag of the song one more time on the third set of tracks. "Great, I think we've got it in there somewhere." The remaining 18 tracks were transferred to Pro Tools, but this time the horn players were gone (they were out of the studio before I let go of the talkback button). I transferred some click to one of the 18 tracks, transferred the horns to Pro Tools, and slid the tracks over until the clicks lined up — exactly 42 samples.


While listening back to the horns, I found that the first 18 tracks were horribly out of sync by about 27 milliseconds. It turned out that there was some sync burp during the transfer, the horns were way off, and there was no reference click. The client asked, "Everything's going to be alright, isn't it?" I smiled and said, "Uh, sure!"

Luckily, I didn't record the whole song the second time on the third set of tracks, so there were some horns left from pass three. Pass three had been transferred into the computer on the first pass of 18 tracks. I now had a common piece of audio on both the first set of 18 tracks and the second set of 18 tracks. I used a horn stab in the second chorus to line up the first set of 18 tracks. Saved by the bell (of the trumpet).

I just got a new Mexican digital audio workstation that has so much internal delay that the audio signal won't come out until tomorrow. It's made by a company called Mañana Digital Audio. Cool.



CIRCLE 22 ON INFO CARD



CIRCLE 14 ON INFO CARD



**CIRCLE 78 ON INFO CARD** 



all

Order 1 800 785 3099 Info 1 903 784 3215 Aax 1 903 785 2844

A Division of Bell Electronics

CIRCLE 06 ON INFO CARD

REACH THE MOST IMPORTANT READERS IN THE INDUSTRY: Advertise in the



Contact Christine Cali (212) 378-0454



## THE PROFESSIONAL'S SOURCE FOR PHOTO,

FOR ORDERS CALL: 800-947-5518 212-444-6688

OR FAX (24 HOURS): 800-947-9003 212-444-5001

TH:

Store & Mail Order Hours: Sunday 10-5 Monday thru Thursday 9-7 Friday 9-1 • Saturday Closed On the Web: http://www.bhphotovideo.com

COLUMN ST

ALCONTRACTOR .

OUR NEW EXPANDED LOCATION







For All Your Photo, Video, Digital Photography and Pro-Audio Needs

FOR A FREE MONTHLY CATALOG, CALL 800-947-6933, 212-444-6633 OR WRITE CIRCLE OB ON PRESSIENT CARD





plete 16 track, 24-bit recording, editing, mixing and effects processing system in a compact tabletop work

16 tracks of hard disk recording, 256 virtual tracks

Large 320 x 240 dot graphic LCD provides simultane-

ous level meters, playlist, EO curves, EFX settings,

2 optional 24-bit stereo effects processors (VS8F-2) provide up to 8 channels of independent effects pro-

DIGITAL

The standard digital multitrack for post-production and winner of the Emmy award for technicit

the DA-88 delivers the best of Tascam's Hi-8 digital for

mat. Its Shuttle/Jog wheel and track delay function allow for precise queing and synchronization and the

modular design allows for easy servicing and performance enhancements with third-party options

· User-definable track delay & crossfade

Shuttle & Jog capability
 Auto punch with rehearsal

1:48 minutes record time on a single 120 min tape · Expandable up to 128 Tracks using 16 machines

esigned especially for musicians, the DA-38 is an Designed especially for musicially, and an extremely fast

an affordable price. It features an extremely fast

transport, Hi-8 compatibility, rugged construction

ergonomic design and sync compatibility with DA 99s

The M20 reprosents Alosis communent to moving the high-standards of world-class audio engineers, The M20 represents Alasis commitment to meeting

producers, studio owners and high-end video and film post production studios. A new professional

digital multi-track, the M20 records 20-bit for out-standing sound quality. Combined with a host of

production features like SMPTE/EBU, the M20 is a

• SVHS Recording format - up to 67 minutes recording • 18-XLR connections (9 in and 9 out) as well as a 56-

isfy your wanderlust.

and dynamic range.

waveforms and more

20-bit A/D D/A converters

FEATURES-

cessing

FEATURES-

## THE PROFESSIONAL'S SOURCE FOR PHOTO,

FOR ORDERS CALL: 800-947-5518 212-444-6688

New

OR FAX (24 HOURS): 800-947-9003 212-444-5001

MOST ORDERS SHIPPED WITHIN 24 HOURS **OVERNIGHT SERVICE AVAILABLE** 

On the Web: http://www.bhphotovideo.com

TASCAM

DA-88 Modular Digital Multitrack

DA-38 Digital Multitrack for Musicians

Roland VS1680 Digitai Production Studio



- New EZ routing function allows users to create and save various recording, mixing, track bouncing, and
- other comprehensive mixer templates for instant recall. · 10 audio inputs: 2 balanced XLR-type inputs w/ phantom power, 6 balanced 1 4" inputs, and 1 stereo digital
- input (ontical/coaxial) 12 audio outs: 8x RCA, 2x stereo digital & phones.
- Direct audio CD recording and data backup using optional VS-CDR-16 CD recorder.

SMPTE, MIDI and Sony 9-Pin sync capability
 Options include RC-808 848 Remote Controllers, IF-

88AE/IF-885D digital interfaces, MU-Series meter bridge, MMC-88 MIDI machine control interface, SY-

#### CR200 Professional CD Recorder The Fostex name is not all this CD Recorder has to The Fostox name is not all this CLI recorder man offer. The CR200 features S/PDIF I/Os, balanced

XLR analog input, 5 record modes as well as a full function remote. A great choice for burning CDs in any studio or home recording environment

#### FFATURES-

- Converts any input signal to CD 44.1kHz standard
   Uses both Professional and Consumer CD formats
- S/PDIF Inputs and Outputs for versatile interfacing
- AES/EBU In, XLR Balanced Ins, Unbalanced Ins & Outs
- 5 Record Modes, Records To Red-Book Standards

IDs Recorded Automatically

- · Durable Platter Mechanism Resists vibrations · Full-function Remote Included
- STUDIO DAT-R -(+(+);++)=;\*;\*

### TASCAM DA-45HR Master DAT Recorder

FOSTEX

The new DA-45HR master DAT recorder provides true 24-bit resolution plus standard 16-bit recording capability for backward compatibility-making this the most versatile and oreat sounding DAT recorder available. With support for both major digital I/O protocols plus the ability to integrate the machine into virtually any analog envi-ronment, the DA-45HR is the ideal production tool for the audio professional.

#### FEATURES-

- Word Clock
- · 24-bit A/D and 20-bit D/A with dither XLR balanced and RCA unbalanced analog I/O
   AFS/FBU and S/PDIF digital I/O

## anasonic, sv-3800

he SV-3800 & SV-4100 feature highly accurate and reliable transport mechanisms with search speeds of up to 400X normal. Both use 20-bit D A converters to satisfy even the highest professional expectations. The SV-4100 adds features such as instant start, program & cue assignment, enhanced system diagnostics, multiple digital inter-faces and more. Panasonic DATs are found in studios throughout the world and are widely recognized as the most reliable DAT machines available on the market today

- Adjustable analog input attenuation, +4/-10dBu
- · L/R independent record levels
- Front panel hour meter display
- · 8-pin parallel remote terminal
- · 250x normal speed search



The new Fostex D-15 features built in 8Mbit of RAM for instant start and scrubbing as well as a host of new features aimed at audio post production and recording studio environments. Optional expansion boards can be added to include SMPTE and RS-422 compatibility, allowing the 0-15 to grow as you do.

- Hold the peak reading on the digital bargraphs with a choice of 5 different settings
- · Supports all frame rates including 30df

· Parallel interface · Front panel trim pots in addition to the level inputs

## PCM-R500



-15TC & D-15TCR

he D-15TC comes with the addition of optional The D-15TC comes with the addition of optioner chase and sync capability installed. It also includes

timecode reading and output. The D-15TCR comes with the further addition of an optional RS-422 port

- SBM recording for improved S N (Sounds like 20bit)
- Independent L/R recording levels
- · Equipped with auto head cleaning for improved sound quality.

## ESIS ADAT M20 20-bit Digital Audio Recorder

......... ...... . . . . .

- · 24-bit, 64x oversampling recording, 20-bit, 128X oversampling playback • Digital I/O
- Includes LRC remote and a digital cable.

#### ADAT XT20



#### FEATURES-

powerful tool

FEATURES-

pin ELCO connection.

10-point autolocate system
Dynamic Braking software lets the transport quickly wind to locate points while gently treating the tape.

### ADAT LX20 Digital Audio Recorder

he most affordable ADAT ever made, the new LX20 features true 20-bit recording at a price you won't The most affordable ADA1 ever made, the new LA20 realises the 20-bit recording at a pilot year and the believe. Compatibility with all other ADATs and digital consoles, the LZ20 provides the same sync options and digital inputs as the big brother XT20 at a lower price point.



- **Digital Audio Recorder**

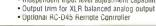
88 Sync Card





- · Servo-balanced 56-pin ELCO connector
- · Built-in electronic patchbay
- · Copy/paste digital edits between machines

· Word Sync In/Thru · Alphanumeric data entry for naming programs · Independent input level adjustment capability





#### FEATURES-

- 64x Oversampling ArD converter for outstanding phase characteristics • Search by start ID or program number
- · Single program play, handy for post.

#### FFATURES-

- efficient (120 minute tape shuttles in about 60 sec.)

ncorporating Sony's legendary high-reliability 4D.0. Mechanism, the PCM-R500 sets a new standard for professional DAT recorders. The Jog/Shuttle wheel offers outstanding operational ease while extensive interface options and multiple menu modes meet a wide range of application needs

#### FEATURES-

CORPORATE ACCOUNTS WELCOME CIRCLE 03 ON FREE INFO CARD

Set-up menu for preference selection. Use this menu for setting ID6, level sync threshold, date & more. Also selects error indicator.

Includes 8-pin parallel & wireless remote controls

· Set cue levels and cue times · Newly designed, 4-motor transport is faster and more







 SL model also features an elastic shock mount which greatly reduces external vibrations

#### BPM CR10

Hand-crafted in East Berlin, the BPM CR10 Studio Condenser Mic features a full frequency résponse for competition against the best of the best

#### FEATURES-

- 1" Gold diaphragm
  Suitable for most guitar and vocal
- recording applications. includes Custom Aluminum Road

Case, XLR-cable, wind screen and elastic suspension

FFATURES-

- Mic or line/instrument inputs on each channel. +4/-10 operation.
- 3-Band EQ with sweepable frequency Optional TYPE IV Conversion System outputs
   Separate 1/4" insert send/return on each channel · Drive control for a wide variety of great tube effects
  - VC1 Studio Channel

The Joe Meek Studio Channel offers three pieces of studio gear in mē. It features a trans

Hig

former coupled mic precompression and a professional enhancer together in a sleek 2U rackmount desion

FEATURES-

- 48V phantom power, Fully balanced operation Mic/Line input switch pass filter for use with large diaphragm mics
- Extra XLR input on front makes for easy patching
   Compression In/Out & VU/Compression meter
  - . Enhancer In/Out switch and enhance indicator
    - Internal power supply 115/230V AC

Minimum Shipping USA (Except AK & Hi) \$6.95, up to 1 lb. Add 75c for each additional lb. For ins, add 50c per \$100 🕲 1998 B&H Photo Video Not responsible for typographical errors Prices valid subject to supplier prices. CIRCLE 03 ON FREE INFO CARD

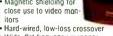
Revea The latest playback monitor

The latest plays Reveal has an extremely detailed, dynamic sound with a wide, flat frequency response

#### FEATURES

" soft dome high frequency unit Long throw 6.5" bass

Magnetic shielding for close use to video mon



- · Wide, flat frequency response
- Gold plated 5-way binding post connectors



suitable for professional recording applications.

#### FEATURES-

Integrated pop screen sur-rounds the capsule, reducing

characteristics Includes elastic shock mount

Dual gold-vaporized large

Includes the AT8560 power supply, AT8447 shock mount, rack mount adapters and case

- Class A. transformerless pream

#### CAREER MARKETPLACE

# 100

Are you an expert on music technology and pro-audio equipment? Would you like to work with an excellent team of knowledgable, friendly people? Do you want to earn an excellent wage and live in a great community with a low cost of living?

Do you wan

Music Sales, Desktop/Web Design, Sales & Administrative Assistant, Tech

Support & More! Contact Kristine!

TRAINING/TUTORIALS

TRAIN AT HOME

sy Home-Study practical training in

Aulti-track Recording, Join our successful vorking graduates or build your own studio.

FREE INFORMATION:

udio Institute of America 4 46th. Ave. Suite AN, San Francisco. CA 94121

VOCALS

FAX (219

Sweetwater

SOUND INC



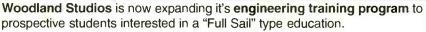
5335 Bass Road • Fort Wayne, IN 46808 • (219) 432-8176 FAX (219) 432-1758 • careers@sweetwater.com • www.sweetwater.com

World Radio History

Music Equipment Sales **Technical Support** Service Graphic Design

caree

If so, we want you! You belong here. Thanks to our exceptional growth, we can offer you an exceptional career. Want to make the best move for your career and your family? If you love music technology and know your stuff, this is your movel

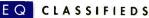


- Our specialized program is limited to (4) four students per year.
- This program has been in effect over a four year period and 100% of the graduates are either independent or staff engineers at major facilities and all are working on major label projects.
- This is an intense hands on program working day to day in the studio on actual sessions combined with classroom instruction and lectures.

Call us for alternatives and information @ (615) 262-2222











#### DUPLICATION/REPLICATION SERVICES

## EuropaDisk

All Manufacturing In-House

Why deal with brokers when you can work direct with our factory and save? Major credit cards accepted.

#### CDs in Retail-Ready Packages

- CDs in Bulk (only 100 CDs minimum!)
- Disks With No Risks • 7"/45 & 12" Vinyl Records (colors available)
- Cassettes in Retail-Ready packages

**BEST PRICE... BEST SERVICE... PERIOD.** 

### EUROPADISK LTD.

http://www.europadisk.com

Free catalog or quote: (800) 455-8555

## **Factory-Direct Pricing.**

#### CD SURCE 1.877.CD PRESS (toll free) www.cdsource.net



Full Service Digital House http://www.4ddai.com 1-800-444-DOAI



A Y 1 9 World Radio Histor



toll free 1 (877) 843-7060 www.aeromiximastering.com **CD'S IN 2 DAYS!** Guaranteed!! SMALL AD BIG SAVINGS CD's fast turn around from 1-10,000

Z

K

canate Audio Labs, Inc. 1-800-801-SONG (7664) 4URDIV

EQ

fre

E Q CLASSIFIEDS



EQ





How to handle your taxes when you don't make a profit — on purpose or otherwise



### **BY MARTIN POLON**

Today, we will look at the tax issues surrounding the running of an unprofitable studio and its related cousin: the studio that is purposefully not run for profit. Incidentally, several readers of this column have questioned why these tax tips are run in early or late spring rather than at the beginning of the year so as to help with April 15 tax filing. The answer is a simple one. The precepts that are discussed here have relevancy for the entire taxable year and really apply to the future filing period rather than the last few months of the current one. Keeping a collection of these columns can be very helpful in guiding a studio to a survivable long-term tax strategy!

The term hobby studio is a tax concept that refers to a small recording studio that is run not as a business activity, but rather as the owner's hobby and is essentially unprofitable. The reason for the lack of profitability is not necessarily important, i.e., the depredations of your mother-in-law, inept management style, poor choices of equipment, and/or the inability to attract musicians to record. It may be just plain lack of desire or even intent to be profitable. What is important to the U.S. Internal Revenue Service (IRS) is basically two factors: Does the small business show a profit at any time in, say, a six-year period, and is it the owner's only income-producing activity. What the IRS does not want to happen is for the losses generated by an unprofitable small business venture, especially in a home studio (home office) setting, being used to defray profit from other business activities indefinitely.

The indications that an activity is a hobby include a lack of advertising in any publication suitable, including the Yellow Pages, community phone directories, and local/regional/community newspapers and music publications. The lack of any substantial amounts of billable studio time in the studio's books, or even the presence of the books (financial ledgers) themselves, also indicates the lack of any real commitment to producing income.

The size and other related activities covered in the tax roturn also impact the view taken by the IRS. If we are talking about a recording studio being the only husiness venture and source of income of its ownership unit, there are virtually no limits to the duration and amount of red ink that can be generated — other than bankruptcy!

The running of a small business out of a house, a garage. or other attached building that is considered part of the house is in effect a license

to steal based on those parts of the tax code that are intended to nurture a fledging business that starts in the home. The tax laws allow the deduction of all equipment purchases up to, say, \$25,000 per year. A substantial portion of the expense related to the home (including mortgage/rent) can be stored up for future write-offs when the young business turns profitable. The purchase of a personal computer can be a deduction, as can telephone charges, Internet fees, etc. The intended model for this activity are three young people just out of high school who work at a McDonald's burger restaurant and pool their salaries to build a studio at one of their homes that shows a profit eventually.

The lack of any substantial amounts of billable studio time in the studio's books indicates the lack of any real commitment to producing income.

The problem occurs with home studios as a hobby business that produce as much as \$50,000 in deductions without any profit against a non-music or even a music-related job that does not require a studio and reduces taxes from the so-called day job by half or more for a lengthy time frame. As long as a studio eventually becomes profitable against other sources of income or takes no deductions, there is no tax concern about abuse.

Perhaps the most simple way to visualize what is obviously a complicated concept is to think about a home swimming pool. No matter what the cost, the swimming pool will be an expense that you will not be able to write-off directly in almost any circumstances (except as required for health as certified by your physician and exceeding a given income percentage). The owner of a home studio can write-off similar or greater expense yearly without concern and additionally deduct whatever percentage of the house

expense the studio is entitled to based on its physical footprint.

Needless to say, this advice is designed to make you think about your tax options. You must consult a certified tax professional to discuss the particulars of your tax situation.

# Tower of Power.





### Put your entire recording studio inside this powerful machine.

Imagine a day when you sit at an uncluttered desk with a computer on it. You begin to create music. And you do it all — sound design, sampling, synthesis, recording, editing, mixing, effects processing and mastering — entirely in the computer.

That day is here.

The computer is Apple's new "Blue" Power Macintosh, the fastest personal computer on the planet — fast enough to run all of the components of a "virtual" recording studio.

The software is Mark of the Unicorn's Digital Performer 2.6, your "command center" for

MIDI sequencing, hard disk audio recording, editing, mixing, effects processing & mastering.

For your virtual sampler and synthesizer, there's Unity DS-1 and Retro AS-1, the powerful new software instruments from BitHeadz.

For effects processing, throw in dozens of world-class plug-ins from today's leading DSP developers, including Waves, Antares, DUY, Arboretum and more.

Need I/O? MOTU has a complete line of USB MIDI interfaces and the latest breakthrough in hard disk recording, the expandable 2408 audio interface.

If you've got to have the feel of real faders under your fingers, there's Mackie's brilliant HUI mixing interface with full automation. And it's now seamlessly integrated with the complete virtual mixing environment in Digital Performer 2.6.

Store and back up your projects with the most reliable name in storage: Glyph Technologies.

And to help you bring it all together, talk to the experts at Sweetwater Sound, who can get you going quickly and efficiently.

So call Sweetwater today and turn your daydream into a dream come true.



MOTU Digital Performer 2.6 Your "command center" for sequencing and recording



BitHeadz Unity and Retro Software sampler and analog syntb




Waves Native Power Pack I/II World-class effects processing



AutoTune plug-in The 'boly grail' of perfect intonation



DUY Native plug-in bundle More world-class effects processing



Arboretum Ionizer "Frequency morphing" and other advanced FX



MOTU MIDI interfaces All the MIDI I/O you'll ever need



MOTTI 2408 audio interface All the audio I/O you'll ever need



Mackie Designs HUI control surface Touch senstive flying faders (if you've <u>gotta</u> bave 'em)



Glyph Technologics Storage solutions Ultimate performance and support

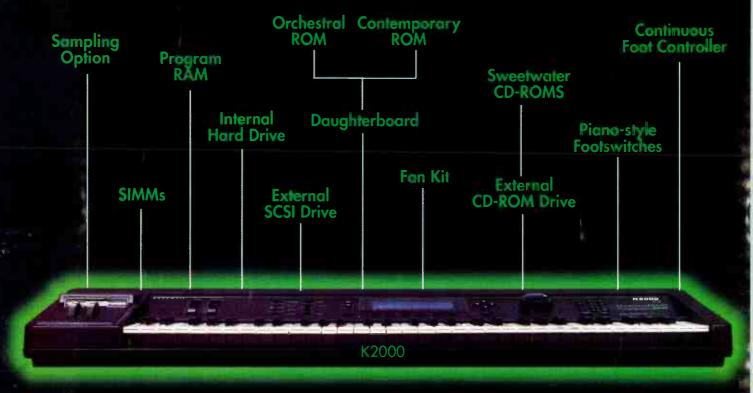


Sweetwater Sound Music Technology Direct The Experts on all this stuff



CIRCLE 64 ON FREE INFO CARD





Your music is unique. So why compromise your sound with an "off-the-shelf" synthesizer/sampler? Instead of accepting the ordinary, consider the **Kurzweil K2000** and **K2500 Series** instruments. Yes, it is true that right out of the

box, your new Kurzweil keyboard or rack module is already the most powerful musical instrument ever made. But that's just the beginning, because you can custom configure your own Kurzweil for unprecedented expressive capabilities.

These charts will give you an idea of the powerful options available to you. With the Kurzweil K2 Series instruments, you get tremendous value as you can select the features you want — without paying for the the ones you don't.

Exactly which options are right for *your* custom Kurzweil? That's were we come in. **Sweetwater Sound** has more experience building and supporting customized Kurzweil instruments than anyone else in the world. In

fact, the very first music technology product we ever represented was the legendary K250 system from Kurzweil. Since then we've been building complete systems, creating lush, critically-acclaimed soundware libraries on CD-ROM and helping thousands and thousands of musicians get the most out of their Kurzweils. Ready for an instrument that transcends the ordinary? Ready for an instrument that's built to your specifications for your music? Ready for the sonic thrill ride of your life? Then you're ready for a custom-configured Kurzweil from Sweetwater.

### ALL OPTIONS NOW AVAILABLE!

• **KDFX Digital Multichannel Effects:** Add new pro quality, 4-Stereo Bus digital effects to your existing internal effects. (*Available for K2500 only*)

- Sample RAM: Install up to 128 MB (up to 64 MB in the K2000) for your Samples.
  - Live Mode: External digital or analog signals can now be processed and controlled via Kurzweil's Variable Architecture Synthesis (V.A.S.T.) engine. (Available for K2500 only)
    - **KB3 Mode:** Realtime Drawbars with all the features of a reat B-3 Organ. (*K2500 only*)
    - Contemporary ROM: 8 MB of Modern sounds and Ethnic Instruments including

percussion.

• Orchestral ROM: 8 MB of superb quality solo and ensemble Symphonic Instruments.

• **Daughterboard:** Required if you want to add the Contemporary or Orchestral ROMs. The K2500 daughterboard comes with an outstanding set of Stereo Grand Piano ROM Samples.





• Program RAM: Holds additional Programs and Songs (not Samples) even after power off.

 Internal Hard Drive: Up to 2 GB of internal data storage, so your Samples, Programs and Songs are easily accessible.

• **DMTI:** Digital Multitrack Interface. Connect your K2500 directly to your Alesis or TASCAM multitrack for pristine digital transfer of audio data. (*Available only for K2500*)

• External Hard or Removable Drives: Virtually limitless storage for all your data.

• Sweetwater CD-ROMs: Push your Kurzweil to the max with Ultimate Guitars. Total Stereo Session Drums. Grand Pianos and many more.

• External CD-ROM Drive: We have the fastest Kurzweil-compatible drives available anywhere!

- Piano-style Footswitches: Elegant single or dual style.
- Continuous Foot Controllers: For hands-free control.

MUSIC TECHNOLOGY DIRECT — and the Best value Guaranteed!

### Call (800) 222-4700 and let's discuss your rise to power!

(219) 432-8176 • FAX (219) 432-1758 • sales@sweetwater.com 5335 BASS ROAD • FORT WAYNE, INDIANA 46808

## K U R Z W E I L . . . SOUN

www.youngchang.com/kurzweil

All options are in stock now. Also available for rackmount Kurzweil K2000 K2500 units.



CIRCLE 95 ON FREE INFO CARD

What do you get when you combine a Windows computer with Mark of the Unicorn's 2408 hard disk recorder? You get an astounding, creative tool with a universe of powerful options for composing, editing, and recording.

Add hard drives, backup, and CD burning from **Steinberg**, Sonic Foundry, BitHoude, Wavee, and Antares for a comprehensive desktop studio!



# We do Windows ...together

## Stainbarg

### Producer Pac / 24

While the world's hottest PC software for recording moduling, mixing, and mastering your music in staming 2 - ui/90xHT insolution? Standards Producer Pac, 24 brings openeration for these top ungrands at a menorula discount —oner 5/3 off And if you purchase Producer Pac / 24 from Sweetwater by September 1, 1999, you get the Madrieto analog tope emulator plug in at no extra integer and bott malivature of \$199, available only tym Sweetwitter Sound!



### Cubase VST / 24

VST is the hub of your MID! adic world. Often copied but revier oup call al. Cubase before: grispic arranging and review. A There is VET 2 is the later accurate on the the fill 24 the cost billing and powerful VST audio processing — another Ster oego fromes statude of



### WaveLab

Fullmine that a stored audic editor Wavel ab's extraordingly accuracy and unmatched plug-in support give you tremendous mastering capabilities. One of out cherts there in their \$70,000 depicated musiering isnation in favor of WaveLab Why? The sound is siky smooth with up to 64 bit internal processing (that's 1024 times the resolution of a 16 bit editory mermion is lightning fast, extensil poli girt support gives in more processing power and " in on le same PC es jour led ionimi Wever ab also toabures advince on the analysis, an ettersive audio damuase and the autoto burn Red Block autilo CEs that are reach fur dub mi on



Wave is Renalisiance Compressor, is on of the most highly regarded and o processors ever. Use it on individual tracks or your entire mix— wherever, on wark amazing scond.

WAVES

**World Radio History** 



### FreeFiller

Costitul Decisions Fib. Fibit pounds 30 phate introl/ banes of preside ED in entries shear or logarithmic model. The search point time accur FreeFibit is that it connects by it the FQ constant a close hum for piece of allow and epoly this another! Don't my that backwith any hardware EOI



Turn the page to discover more wonderful Windows opportunities!



### The undisputed price performance leader for multiple output Windows audio.

Why is the 2408 such a huge, world-wide hit? Its 24 channels of simultaneous input and output for under \$1,000 is simply unmatched by any other device. You get analog I/O, digital I/O and tons of advanced features.

### In Glyph We Trust!

We at Sweetwater Sound have enjoyed unrivaled performance from Glyph and give them our highest recommendation.



9 -

### Put your drives and DigDAT<sup>™</sup> backup in the same bay with Glyph's road-tested rackmounts.

CHNOLOGIES, INC.

It's essential to understand that not all hard drives are created equal! For the maximum number of playback tracks and plug-ins with error-free operation, you need a serious drive that has been specifically tested for digital audio with today's advanced audio software. While that "budget" drive in the PC catalog may be fine for word processing, your music demands bulletproof performance. You'd never trust the cheapest no-name tapes. A premium-quality hard drive is just as important. Glyph consistently combines top components, heavyweight construction, comprehensive testing, and stellar tech support to create the most trustworthy storage devices you can own. Plus, they are available in road-worthy rackmounts—perfect for your pro audio rig!

### Want Fast, Painless Backup?

GLYPH

Nowhere is reliable backup more essential than with your original music. If you lose your files, they're gone forever! Don't like the hassles of backing up? That's why Glyph's DigDAT is such a fundamental foundation for your rig. Easily backup large sessions onto a single DAT tape. Confidently archive and retrieve your tracks quickly, without headaches or days of down time. Backup may not be "sexy," but nothing will win you more creative time than avoiding even a single devastating crash. Adding a Glyph DigDAT is perhaps the single best favor you can do for your music!

### Which Glyph Drive is Right for You?

4 Gig? 9 Gig? 18 Gig? Fast & Wide? Ultra-Wide? The choices can be staggering. That's why your Sweetwater Sales Engineer will work with you to determine the best approach for your personal needs, rather than stick you with a cookie-cutter "solution."

...store in a cool place.

www.sweetwater.com • sales@sweetwater.com Music Technology Direct & the Best Value Guaranteed!

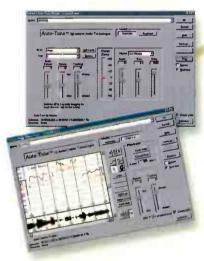
> 5335 BASS ROAD • FORT WAYNE, IN 46808 • (219) 432-8176 • FAX (219) 432-1758 CIRCLE 63 ON FREE INFO CARD

Step 1: Start with a Windows computer.
Step 2: Add the MOTU 2408 recording system.
Step 3: Combine with software from Steinberg,
Sonic Foundry, BitHeadz, Waves, and Antares.
Step 4: Complete with a robust Glyph hard drive,
DAT backup, and CD-Burner.

Step 5: Serve hot and enjoy astonishing power!



# We do Windows



# ANTARES

### Auto-Tune Pitch Corrector—Now for Windows!

When Auto-Tune first hit the market as a TDM plug-in just a short while ago, the response was truly amazing. Delivering intelligent intonation correction without robotic side-effects, Auto-Tune was so good, folks were purchasing \$8,000 systems just to run it! Now the full version of Auto-Tune is available as a DirectX plug-in to use with your Windows audio rig. Correct intonation problems in vocals or solo instruments in realtime, without distortion or artifacts, while preserving all of the expressive nuances of the original performance. Auto-Tune gives you both Automatic and Graphic Modes to fine-tune your fine-tuning! And the pros all love Auto-Tune because the only sonic difference between what goes in and what comes out is the intonation.

"Holy Grail of recording"-Recording Magazine

### **Sonic Foundry Mastering House**

While Mastering House is an incredible collection of professional mastering tools, that's just the beginning. It also brings you brilliant creative capabilites you can use at every stage of the recording process. This new bundle saves you a bundle as well! Let's step inside:

**Sound Forge 4.5**—Your host? The award-winning Sound Forge Audio Editor of course! It slices! It sets the standard for editing Windows audio. Great with the 2408 or any Windows soundcard. MC Sound Forge also serves up steaming loops and DSP effects.

**CD Architect**—Who's spinning the tunes? Why it's CD Architect! Design and build your own audio CDs with speed and precision. You'll rave about the drag-and-drop playlists. Exacting control of crossfades, track markers, EQ, compression, and support for both SCSI and ATAPI IDE burners help you perfect your master CD.

**XFX 1 & 2**—Take your sound out of bounds with the XFX 1 & 2 collections of amazing audio plug-ins. Noise Gate, Multi-band Dynamics, Compression/Expansion, EQ, Reverb, Time Compression, Pitch Shift and Chorus effects — whew! From tracking to mixing to mastering, you'll use these processors day in and day out.



### **More Sonic Foundry Software & Plug-ins**

ACID—"The coolest, easiest way to remix," proclaims acclaimed remixer Doug Beck. "True innovation," says Craig Anderton in EQ magazine Feeling the fervor even further is Jeff Mac of Audio Media magazine who writes, "ACID is an absolute godsend." But Jeff, how do you really feel? Electronic Musician magazine took the easy way out and simply awarded it a 1999 Editor's Choice Award. No matter how you try to describe it, ACID burns through your preconceptions about creating music with a battery of realtime tools. Seamlessly mix & match tempos and pitch from drastically different loops without dropping a beat!

Noise Reduction—Got 60-cycle nasties, annoying clicks & pops, or horrible hums & rumbles? You could spend the rest of your natural life redrawing waveforms by hand. Or you could simply reach for Noise Reduction. It works wonders restoring "damaged" audio. About the only thing Noise Reduction can't quiet down is our enthusiasm for it!

Acoustic Mirror—Tired of the same old Reverb? Acoustic Mirror adds the acoustical coloration of real environments and sound-altering devices to your recordings with uncanny realism and stereo imaging. Simulate everything from large concert halls to vintage tube mics, or generate new effects. It includes an extensive library of high-quality acoustics "signatures" from a wide variety of environments.



----

### 24 I/O, ADAT, TDIF, S/PDIF, Word Clock and more---under \$1 000

Sweetwares Source 2nd interviewed many 2000 processor that we share remaining in the works. Want to get the most out of your 24002 Take advantation of our experience with confloating and uppending this anything excellent for maximum performance, whilever software you choose.



BATK TEAD



Prinkator is forminal toe sound monute world with unrivated software sampling to similar. Our gift a portion of your Vinitor is computer. Unity and Refut hims, thow, we many represented to the most exhibit former to both force estand price protoin an el. There unit only of the most exhibit products we we concorred in a long where and vitor the multiple high quality outputs of the formula Colliger get we yith a got the dimake only and Hellphrea yising? Refuse Astor and Ellipher Sour bottomate.

Utility — The power and convertence of a full screen of Mark environment continued with accessing 24-bit, phase vocked Stereo sampling) imports the or off of the AF Ave. School, 12 and 0, Source mt 2.0, Source Designs Uniscience California Characteristics and 128 semples periode betware

exit residence dents processors ner parchand 16 channel maximplication. Built-in digital audia éditor includes cher 250MB et sounds in proceduments loops & GM parks

Falle — This form doe obtription to path point point as a week own of some of the construction with the end of the week of the source of the s



The Professional Digital Secolar



### **Native Power Packs**

Walk 3 John on a second one in audio processing bit is ins. Once we have been fortunated two great have realized on the second state and in the great have realized on the second state and in the great have realized on the second state and the second state an

#### Native Power Pack I-Legendary Waves processors.

- Track by a state of reaction of the state of the state
- . OTD Participation Equal to -this Sees Arrists with Eq.
- •UTIL\_CONDLESSON Gain- REDURNEL SOFC for LOTID ESHON
- •51 -Stront mage: Ist 'safe' strong ternarion and
- United and the second se

#### Native Power Pack II—acclaimed Renaissance plug-ins:

- Rule scales Compressor—with young and shole operation
- Porsumative Electronic and call blacking and size transportent EDP
- MaxiBara the ubmite bass enhancer!
- Design and the same light frequency requcer-



### Bulletproof Drives, DAT Backup and CD Burners from Glyph!

To get constituting model appropriate Who have MOV Applied potential and include a standard development to the development of the standard mediation to other the depend information defense.

#### DigDAT' --- A Betler Backup!

Handware universities for receipting the weak of the second structure structure


### ...store in a cool place.

www.sweetwater.com • sales@sweetwater.com Music Technology Direct & the Best Value Guaranteed!

SOUND INC. (800) 222-4700

**CIRCLE 62 ON FREE INFO CAR**&

So Without Further Delay...



Coping with tape delays when making digital transfers or copies

### **BY ROGER NICHOLS**

When you hear the words "digital delay," you most often think about those little one rack high boxes that delay audio on purpose. You send the audio signal in one end, set the delay time to match the tempo, and one or more copies of the input audio comes out the other end. Well, all forms of digital audio incorporate delays, and if we don't pay attention, they will nip us in the butt.

#### **PESKY DELAYS IN DIGITAL MULTITRACKS**

When you are working with one tape machine, the internal delays are compensated for so that you don't have to worry about the recordings being in sync with the playback. For this purpose, a stack of machines sync'd to get you more tracks is effectively one manytrack machine. doesn't matter whether the machines are ADATs or DA-88's or Sony 48-track machines, they all work basically the same way.

When you have to make a digital

tape copy, here is where the delay rears its ugly head. I will use ADAT as an example. If you make a copy from one machine to another, there is a delay. If the tape copy you made is never going to be referenced to the original tape, then it doesn't matter how much delay there is. All of the copied tapes will only be referenced to each other, and everything will be fine. If, however, you are making a backup copy of one tape and you are going to sync it up with one of the originals, you will be in big trouble. If you follow the directions in the owner's manual, there is a specific mode that the machines must be placed in, offsetting the source machine to compensate for

the delay. A tape made correctly will be a clone and can be used in sync with the original tapes. Other digital multitracks have this same type of offset mode for making clone copies.

If you don't make the clone tapes properly, 'the instruments on the copy will sound slightly out of sync, and if there is a stereo instrument whose left and right channels are on different tapes, there will be significant phasing in the stereo image.

### MIXED DIGITAL MULTITRACKS

If you have a couple of ADATs and your friend has a couple of DA-88's, you can usually synchronize everything without a problem. There are a bunch of

boxes that will take care of making sure everything is copasetic. The problem comes when you want to make a digital copy of some tracks from one format to the other, and then later decide that you want that guitar back on the original tape. There are boxes from many sources that will transfer your audio digitally back and forth between ADAT machines and DA-88 machines. What is not taken into account is the "round trip delay." This is the total amount of delay going from one format to another, and then back again digitally.

Remember, I said that, for record-

ing on one machine, all of the delays are taken care of internally so that what you record is in sync with what is playing back. This still holds true with mixed formats synchronized together, but only while you are going in and out of the machines via analog. If you want to make your copies via analog, then everything will line up. If you do that, however, you can never again read one of my columns! You know who you are! We only make digital copies here at Digi-Land.

You can compensate for the digital delay manually during these digital copies by advancing the tracks on the source machine. You can measure the

> exact delay in your system by recording a click to all of the tracks of the source machine. Bounce them digitally to the destination machine. Bounce some of the tracks digitally back to the original source machine, leaving at least one original track for reference. Now, take one of the original tracks and one of the tracks that made the round trip bounce and put them into a hard-disk editor. It doesn't matter which one. Zoom in to the sample level and measure the difference between the two signals in samples. This is now the amount of advance that you will have to enter into the source machine before making the digital copy.

### DAW DELAY

If you

make a

copy

from one

machine

to another,-

there is a

delay.

Most of the time I record onto digital tape, either digital multitrack or Sony 48-track. I then transfer the instruments to Pro Tools for editing, flying choruses around, and noise clean-up. After all of the juggling, I transfer the tracks back to the digital tape. What is on the tape is the absolute master. The tracks can't accidentally slip around, and the wrong guitar solo can't accidentally play.

After this round trip to the workstation, I want the tracks to line up exactly *continued on page 140* 

162

EQ

"The their midrange a chine of the second of "The magic of the day of the day

### makes raves

The Sennheiser HD 600 is, guite simply, the finest dynamic headphone ever created. With its exceptionally smooth frequency response, remarkable clarity, and unparalleled comfort, it virtually speaks for itself. It's reassuring to know, of course, that everyone else seems to agree with what it has to say



NP. Kr. ese the best dynamimous NP. Kr. ese the best dynamic NP. Kr. ese they've ever hear NP. Kr. ese they've ever hear NP. Kr. ese the best dynamic is dynamic acommended c WP, 4R, and ST are unanimous

S do nonie Recommended Compo S a do non le Aecommended Componery ...

HD 600


"... the Senateiser No 0000

are a must august august are a must august aug



Sennheiser Electronic Corporation, 1 Enterprise Drive, PO Box 987, Old Lyme, CT 06371 Telephone: 860-434-9190 • Fax: 860-434-1759 • TTY: 860-434-0509 • Web: http://www.sennheiserusa.com Sennheiser Mexico: Av. Xola 613, PH6; Col. Del Valle 03100, Mexico, DF. Telephone: (525) 639-0956. Fax: (525) 639-9482 Sennheiser Canada: 221 Labrösse Avg, Pte-Claire, PQ H9R 1A3. Telephone: 514-426-3013. Fax: 5J4-426-3953 Manufacturing Plant: Am Labor 1, 30900 Wedemark, Germany

**CIRCLE 49 ON FREE INFO CARD** 



Interactive audio loop recording — the way it should be... ...now available only in Digital Performer 2.6



MOTU

CIRICAE 37-000 FREEINFO CARD