THE #I SOURCE FOR RECORDING AND LIVE SOUND TECHNIQUES VIRTUAL INSTRUMENT SPECIAL



Tips, Tricks, Techniques Soft Synth "Racks" 5 Soft Synth Reviews New at NAMM

WW.EQMAG.COM

REVIEWS: Universal Audio 6176 Creamware PowerPulsar Digidesign Digi 002 Sample CDs

Studios of the Stars Billy Bob Thornton Kiefer Sutherland

Kiefer Sutheriand Kevin Bacon



NITED ENTERTAINMENT MEDIA MAGAZINE MARC DESISTO records MICHELLE BRANCH **COMPATIBILITY.** With the release of HDRPro, the new Pro Tools compatibility kit for the HDR24/96, you get software that lets you transfer your audio files to and from the HDR24/96 and Pro Tools. And with the single-bay FireWire drive fitted with a Mackie Media M90 drive frame, you can get your projects onto the Mac desktop quickly and easily.



HDR24/96

HR82

HR624

H B R I D

PRO TOOLS

HDRPRO

Mackie's Hybrid Desktop Production" tools enable artists to create the music they love with the tools they want. Our familiar mixing surfaces add tactile control to one-dimensional software interfaces; our high-octane DSP and state-of-the-art Plug-Ins breathe new life into older systems; our innovative software expands the compatibility of your current gear investments; and our sonically pure studio monitors give you a true reference to all you create.

NEW!

HRS120

PRECISION. Hear the color of your mix, not of your speakers. The award-winning Active Technology™ studio monitors and subwoofers give you amazingly accurate output, true to the incoming signal.

HRS150

A

THE FASTEST GROWING MULTI-DAW, PROFESSIONAL DSP PLATFORM!

POWER. Next generation plug-in architecture. True digital emulations from

Universal Audio[®]. Your music deserves the bestsounding plug-ins available on any DAW platform. Period. Run the full complement of the world's finest plug-ins by using less than just five percent of the host processing power. Now you can take advantage of **multi-card support**, and several new plug-ins are just around the corner. **Download version 3**

free today from www.mackie.com! Plus, an 8-channel optical I/O version dubbed UAD-8 I/O is also on the way...



CAMBRIDGE EQ

BRIDGING THE Classic

CONTROL.

Get complete control of your DAW, regardless of the software you choose. Whether you prefer a dedicated control surface or a full digital console, we've got a solution to give you complete artistic control.



800.258.6883 . WWW.MACKIE.COM

B) 2003 MACNIE UESIGNS INC. ALL RIG. CONTROL," AND THE BUNNING MAN FIGUREE TDADEMARKS OR ÁÉGÍSTÉRÉD TRADÉMARKS OF MACRIE DESIGNS INC. ALL OTHER TRADEMARKS ARE PROPERTY OF THEIR RESPECTIVE OWNERS. MAN, THAT SURE WAS A LOT OF INSTANCES OF THE WORD TRADEMARN. OH, ANOTHER ONE!



VOLUME 14 ISSUE 3



FEATURES

STUDIOS OF THE STARS

Three of Hollywood's hottest leading men reveal their studios By Lisa Roy

- 29 BILLY BOB THORNTON
- 36 KIEFER SUTHERLAND
- 42 BACON BROTHERS

50	PRODUCT VIEWS
	Soft synths at NAMM
52	IT'S A WRAP(PER)
	Soft synth "wrappers" let different soft synth
	standards live in peace
	By Craig Anderton
<mark>58</mark>	BIG BOUNCE=HAPPY CPU
	Convert soft synths to hard disk tracks to lighten
	your CPU's load By Craig Anderton and Mitch Gallagher
62	THE STORM SYNTH RACK
95	Add a synth rack to your Mac/Windows VST hos
	for \$99
	By Craig Anderton
66	PLUGGO 3: SYNTHIFY YOUR MAC
00	Pluggo 3 adds a plethora of VST soft synths to
	your Mac
	By Craig Anderton
70	THE SAMPLE LIBRARY
	AS INSTRUMENT
	They're more compatible — but are they more
	expressive?
	By Craig Anderton
74	S SOFT SYNTH REVIEWS
	Applied Acoustic Systems Lounge Lizard, Bitshif
	Audio pHATfactory 001, Gmedia Oddity,
	LinPlug RM F, RGC:Audio z3ta+ By Craig Anderton
79	MARC DESISTO
/3	Inside Michelle Branch's Spirit Room
	Bu Mr. Bonzai
	by min boned.

- 4 EDITORIAL
- 6 FIRST LOOK: CRANE SONG IBIS
- 8 FIRST LOOK: TC ELECTRONIC SYSTEM 4000
- IO ROOM WITH A VU: GREAT DIVIDE
- 12 ROOM WITH A VU: AUDIO PAINT
- 105 AD INDEX
- I20 ACROSS THE BOARD: HOW TO #384 By Roger Nichols



EQ (ISSN 1050-7868) is published monthly by United Entertainment Media, Inc., a CMP Information Company, 2800 Campus Drive, San Mateo, CA 94403, Periodicals postage paid at San Mateo, CA and additional mailing offices. POSTMASTER: Send address changes to EQ, P.O. Box 0532, Baldwin, NY 11510-0532. SUBSCRIPTIONS: U.S. 529-95 for 1 yr. (13 issues); CANADA add \$10.00 per year for surface; other countries add \$15.00 per yr. for surface; all add \$30.00 per yr. for airmail. All subscriptions outside the U.S.A. must be pre-paid in U.S. tunds by International Money Order, checks draw from a bank located in the USA. Visa, Master Card or American Express. Back issues \$5. Printed in the U.S.A.

REVIEWS

- 90 UNIVERSAL AUDIO 6176 TUBE CHANNEL STRIP By Mitch Gallagher
- 94 DIGIDESIGN DIGI 002 FIREWIRE INTERFACE/CONTROL SURFACE By Roger Nichols
- 98 CREAMWARE POWERPULSAR AUDIO INTERFACE/DSP ACCELERATOR By Craig Anderton
- IO4 SAMPLE CD REVIEWS Primesounds Methods of Mayhem II, Big Fish Audio Performance Loops: Acoustic Guitars, and Sonic Reality Sonic Refill 1.0 By Craig Anderton

TECHNIQUES

- 14 SESSION FILE: STYX VOCALS By Lisa Roy
- IB DAW WORLD: SETTING UP A BUDGET STUDIO AROUND A DAW DAW as studio centerpiece By Tal Herzberg
- 22 DAW: THE MIXER/DAW CONNECTION How to use a small mixer as the front end for your DAW By Ethan Winer
- 26 LIVE: HIP-HOP VOCAL OVERLOAD LL Cool J takes the stage for a tour and the AFC championship By Steve La Cerra

World Radio History

WAVES CREATIVE INNOVATION NEW! VERSION 4

-

PLD

FULL LINE SUPPORT

WWW.

Built for Mac OS X

For more than a decade countless top engineers, award winning producers and musicians have been depending on Waves to create their sound. From high end Pro Tools|HD systems, to cost effective native audio tools, Waves has the superior audio tools for the job. It's true now more than ever.

HI WAYES

GOLD

RENAISSANCE MAXX CLASSIC SOUND - INTUITIVE CONTROL

Our most widely acclaimed audio processors offering unparalleled audio accuracy are now brought together In a 7 processor package.

- NEW! Renaissance Channel Processor
- Includes: Renaissance Compressor, EQ, Reverb, Bass, VOX, De-Esser
- Rich, Smooth, Transparent Sound

WAVES

NEW

RENAISSANCE

RENAISSANCE CHANNEL THE ULTIMATE CHANNEL PROCESSOR

Featuring: vintage modeled EQ and compressor, selectable EQ/Dynamics order, side-chain routing and filtering, true double precision, and much more. This processor takes the concept of channel insert to the limit and beyond.

- Intuitive "Classic" interface

14 day demo available at your waves deale

- Total Setting Control
- Full Channel Functions

A-28 T LAW MAYER

WAYES

PLATINUM



World Radio History

H1548, fax 972 3 60

WWW.WAVES.COM

EDITORIAL

Virtual Visions

It will come as no surprise to most (if not all) of you that it's all about computers these days. The latest area of advancement in the computer's seemingly inexorable move toward studio domination is synthesizers and samplers. There's been a groundswell of activity with virtual instruments for a while now, but the technology and computer power seem to have finally ramped up to where things are really taking off. Witness all the new action at this year's Winter NAMM show — you can find Craig Anderton's report on all that was new at the show on page 50. (By the way, special kudos to Craig for cranking out his report in record time so that it could be in this issue's special virtual instrument section. Look for our usual comprehensive report on all things NAMM in the next issue.)

Hardware, of course, is *far* from dead. New electronic instruments continue to be released and upgraded, and for many applications, they're still the way to go. Another interesting trend is the move toward open hardware platforms. Manifold Labs fired the first shot in this area with Plugzilla, a box dedicated to running VST soft synths and plug-ins. But now the idea is proliferating, with new products such as Roland's VariOS, a rack box that can morph itself into different synths by loading new operating systems, Creamware's Noah, which serves as a hardware host for virtual synths, and Open Labs' eKo, a keyboard-based instrument that runs VST plug-ins and instruments.

Up until now, much of developers' time has been spent creating virtual versions of various vintage synths — which is cool. While it would be great to own a mint-condition original MiniMoog, Prophet, or PPG Wave, the reality is that most of us can't (or wouldn't want to deal with it if we could). So it's great to have plug-ins that give you most of what the vintage boxes offered; they're cheaper, more convenient, and in many cases offer new features and capabilities.

But what I'm most excited for is to see what the brains behind the virtual instruments come up with when they turn their gray matter toward creating new instruments, new sounds, new virtual synth technologies. Keep cranking out those cool vintage repros (if any-

one's listening, I'd like a Wavestation, a Matrix 6, and a CZ101, please) but feel free to blow my mind with something totally new.

—Mitch Gallagher mgallagher@musicplayer.com



Vol. 14, No. 3 MARCH 2003

EDITOR IN CHIEF: Mitch Gallagher, mgallagher@musicplayer.com 1715 S. Rutherford Blvd. Ste. K-252, Murfreesboro, TN 37130

EXECUTIVE EDITOR: Craig Anderton, canderton@musicplayer.com MANAGING EDITOR: Debbie Greenberg SENIOR EDITOR: Steve La Cerra, slacerra@uemedia.com WEST COAST EDITOR: Lisa Roy

ASSISTANT EDITOR: Ari Rubin CONTRIBUTING EDITORS: Jim Bordner, David Frangioni, Roger Nichols, Rich Tozzoli EDITOR-AT-LARGE: Mr. Bonzai

ART DIRECTOR: Doug Gordon

PUBLISHER: Valerie Pippin, vpippin@musicplayer.com

ASSOCIATE PUBLISHER/NORTHWEST ADVERTISING SALES:

Dan Hemandez, Tel: 650-513-4253, Fax: 650-513-4646; dhernandez@musicplayer.com

NORTHEAST/EUROPE ADVERTISING SALES: Gary Ciocci Tel: 603-924-9141, Fax: 603-924-9209; gciocci@musicplayer.com

SOUTHEAST ADVERTISING SALES: Joe McDonough Tel: 212-378-0492, Fax: 212-378-2158; jmcdonough@musicplayer.com

SOUTHWEST ADVERTISING SALES: Pete Sembler Tel: 650-513-4544, Fax: 650-513-4646; psembler@musicplayer.com

SALES ADMINISTRATION MANAGER: Lauren Gerber Tel: 650-513-4528, Fax: 650-513-4646; Igerber@musicplayer.com CLASSIFIED AD MANAGER: Joanne Martin

Tel: 650-513-4376, Fax: 650-513-4646; jmartin@musicplayer.com

THE MUSIC PLAYER GROUP

DIRECTOR OF PUBLISHING: Louise Rogers GROUP PUBLISHER: Valerie Pippin EDITORIAL DIRECTOR: Michael Molenda PRODUCTION MANAGER: Amy Santana SENIOR CIRCULATION MANAGER: Cheri McElroy NEWSSTAND SALES AND MARKETING MANAGER: Pam Santoro FULFILLMENT MANAGER: Paulette Johnson ASSISTANT CIRCULATION MANAGER: Rosario Perez ASSISTANT CIRCULATION MANAGER: Maribel Aleman WEST COAST MARKETING MANAGER: Brad Kaiser REPRINT COORDINATOR: Stella Valdez ADMINISTRATION SUPPORT: Sandra Pollard

WWW.EQMAG.COM

WEB EDITOR: Mitch Gallagher

Published By

UNITED ENTERTAINMENT MEDIA, Inc. a CMP Information Company PRESIDENT/CEO: Tony Keefe SENIOR VICE PRESIDENT: Martin Porter BUSINESS MANAGER: Doug Krainman

PLEASE DIRECT ALL EDITORIAL AND ADVERTISING INQUIRIES TO: egmagazine@aol.com

PLEASE DIRECT ALL SUBSCRIPTION ORDERS, INQUIRIES, AND ADDRESS CHANGES TO: Michele Fonville, 212-378-0449, F: 212-378-2160, mfonville@uemedia.com

WEB SITES: www.eqmag.com & www.keyboardonline.com

Publisher assumes no responsibility for return of unsolicited manuscripts, photos or artwork. *EQ* (ISSN 1050-7868) is published monthly by United Entertainment Media, Inc., a CMP Information compary. Reproduction of material appearing in *Cells* forbidden without written permission. Periodicals postage paid at San Matee, CA and additional mailing offices. POST-MASTER: Send address changes to EQ. PO. Box 0532, Baldwin, NY 1151-0532, SUB-SCRIPTIONS: LLS. & 29.95 for 1 yr.; CANAOA add \$10 per yr. for surface; other countries add \$15 per yr. for surface; All add S30 per yr. for Airmail. All subscriptions outside the LLS. must be pre-paid in LLS. Lunds-by International Money



be pre-paid in U.S. funds-by international Money Order, check draw from a bank located in the USA Visa, MasterCard or American Express, Back issues S5. All product information is subject to change: publisher assumes no responsibility for such changes. All listed model numbers and product names are manufacturers' registered trademarks Printed in the U.S.A.



4 | MARCH2003 | EQ

World Radio History







Yeah...we do DAWs

TASCAM DM-24 v2.0: Now with HUI[™] emulation and much more.

With its new version 2.0 software, TASCAM's DM-24 becomes more than just an incredibly powerful digital mixing console. It adds control surface capabilities for software DAWs like Pro Tools[®], Digital Performer[™] and Nuendo[®] via HUI emulation, with external control of levels, mutes, pans, track arming and aux sends, in addition to standard MIDI control of DAWs like Cubase[®], Logic[™] and Sonar[™].

But that's just the beginning. DM-24 v2.0 is a great front-end for your DAW, with 16 high-quality mic pres, 24-bit converters,

4-band parameteric EQ, dynamics processing and more. Plus, with standard interfacing like 24 channels of TDIF and 8 channels of ADAT, it's a perfect companion to DAW interfaces like Digidesign's 001[™] and MOTU's 2408[™].

Version 2.0 adds over 20 exciting new features to the DM-24, including 60 inputs at mixdown, new 5.1 surround panning, nearly unlimited signal routing, and much more. For all the info on the world's most powerful small-format console, visit your TASCAM dealer or www.tascam.com.



HUI is a registered trademark of Mackie Designs Inc. Pro Tools is a registered trademark of Avid Technology, Inc. and its subsidianes and divisions. Nuendo and Cubase are registered trademarks of Steinberg Media Technologies AG. Digital Performer is a trademark of Mark of the Unicorn. Logic is a trademark of Emagic. Sonor is a trademark of Twelve Tone Systems, Inc. All other trademarks are the property of their respective holders.

www.tascam.com





Crane Song Ibis

Over the past few years, Crane Song Ltd. has introduced audio processing gear that definitely doesn't fit "in the box." For example their Flamingo mic preamp features unusual controls such as "Iron" in/out and a "Sound" switch, which alters the amplifier type. Their latest product, the Ibis EQ, continues that tradition. Ibis is a two-channel parametric equalizer featuring Class A, discrete circuitry, and Crane Song's proprietary "color" control. Each channel offers four EQ bands plus a low-cut filter and a "color" control (more on this shortly). Every band provides control over boost or cut (±12 dB), bandwidth (0.1 to 4 octaves), and frequency select. In addition, the low band may be switched to low-frequency shelf, and the high band may be switched to high-frequency shelf type EQ.

Implementation of frequency selection is where Ibis breaks the mold: Frequency is indicated predominantly by music note values. Frequency controls are centered on and cover musical-step

GRANE SONG IBIS

WHAT IS IT? A two-channel, four-band, discrete Class A equalizer. WHO NEEDS IT? Mastering studios, production studios. WHY IS IT A BIG DEAL? Frequency control on the Ibis Is Indicated In musical note values; Crane Song's proprietary color generator allows creation of unique EQ effects. SHIPPING: Mastering version, TBA. Standard version, TBA. PRICE: Standard version Introductory price, TBA; Mastering version, TBA.

For further information contact Crane Song Ltd. at 715-398-3627 or visit www.cranesong.com, intervals from "C" (32 Hz) to "F" (22,350 Hz). Since some note values are also indicated as frequencies, Ibis helps translate between the vocabulary of musicians and engineer tech-talk. Every band overlaps with its neighbor by approximately two octaves, allowing simultaneous boost and cut within the same frequency range. A switch for each band labeled "+1 Step" shifts ("transposes") the frequency control up a whole step, allowing a choice of 24 frequencies per band. This could be a very cool feature when trying to pinpoint EQ a particular note on, say, a bass track.

In addition to the four bands of EQ, each channel of the Ibis includes a low-cut filter with 11 steps from 20 to 150 Hz. An "out" position allows the filter to be bypassed, while a "steep" button changes filter slope from 12 to 24 dB per octave.

Unique to the Ibis is Crane Song's proprietary "color" generator, providing each channel with two controls that alter the second and third harmonic content of a sound. The color control operates in a manner similar to a compression side-chain, in that audio is unaffected except for the band you'd like to change. Output of the color generator is summed into the audio path along with the dry audio. Via the source control, the color generator can derive its signal from the entire audio program (full bandwidth) or from one of the four EQ bands; a bypass is also provided. The amount of color is determined by the color level control and the EQ band's boost/cut control. For example, if you're using the color generator on an EQ band set for a 100 Hz boost, then the color circuitry will generate additional harmonic content at 200 and 300 Hz. If you're cutting the same audio band, then the color generator would reduce the harmonic content at those frequencies - making the Ibis capable of fatting a sound, adding "air," or completely changing the tonal nature of the source. Intensity of the color is dictated by the color control pot, based on a scale of 0 through 10.

Crane Song's Ibis will be available in a standard version and a mastering version, the primary difference being that all controls on the mastering version are stepped (detented) for the precise repeatability required in mastering applications. On the standard version, only the frequency select is detented. Audio I/O for either version is via rear-panel XLR with a maximum operating level of +25 dBm.

6 | MARCH2003 | EQ

5X MORE POWERFUL THAN THE ORIGINAL O2R AND 96K MORE POWERFUL THAN THE COMPETITION.



With more than five times the processing power

of its renowned predecessor, the new 02R96 is destined to establish another benchmark

in digital mixer history. For roughly the same price as the 02R when it hit the market five years ago,* the 02R96 offers a dramatically expanded feature set unrivaled by current competition. Once again, Yamaha gives you more for less,

- 56 Channels at 24-blt. 96kHz
- Highest quality mic preamps
- Ultimate internal patching flexibility
- Independent compression & gating/ ducking on each input channel
- Dual algorithm, 4-band parametric EQ on each input channel
- Complete surround processing, panning, and monitoring
- Extensive "presets" data libraries (easy to modify or add to)
- Four internal effect processors
- Four 24-bit, 96kHz mini-YGDAI I/O card slots
 - 🛞 YAMAHA

CREATING 'KANDO' TOGETHER

- External machine control kevs
- Touch-sensitive 100mm motorized faders
- Studio Manager software included (PC & MAC)
- DAW control of Protools and Nuendo

© 2003 Yamaha Corporation of America, Pro Audio Products, P.O. Box 6600, Buěňa Párk, CA 90622. www.yamaha.com/proaudio For literature, call (8/7) YAMAHA5 Yamaha is a registered trademark of Yamaha Corporation. All other products mentioned are trademarks of their respective owners. All rights reserved. 02R96 MSRP is \$9,999 Meter bridge and wood panels additional.



TC Electronic Reverb 4000

By Steve La Cerra

TC Electronic's M5000 and System 6000 have carved unique places in DSP history as two of the finest digital reverbs manufactured. Drawing on their experience in developing those products, TC Electronic has introduced the Reverb 4000, a single-engine, stereo version of the System 6000 reverb. In addition to containing all of the True Stereo reverbs from the System 6000, the Reverb 4000 includes popular presets and algorithms from the M5000. The Reverb 4000's DSP muscle is generated using a single effect engine with massive SRAM for realistic creation of acoustic environments.

Built into a single-space rack chassis, the Reverb 4000 employs a front-panel display and interface similar to those used in the M2000 and M3000 effect processors. Dedicated front-panel controls allow instant access to important operations such as preset location, reverb decay, predelay, and high-frequency decay. In addition to front-panel

REVERB 4000

WHAT IS IT? A dedicated stereo reverb with a broad range of reverb algorithms ranging from completely new programs to emulation of vintage reverb units. WHO NEEDS IT? Recording, broadcast, and post studios, live sound engineers. WHY IS IT A BIG DEAL? The Reverb 4000 features TC's VSS-4 technology, and shares algorithms with their highly regarded M5000 and System 6000 effect processors. The Reverb 4000 can be directly controlled via USB. SHIPPING: March 2003 PRICE: \$2,999.

For further information contact TC Electronic at 805-373-1828, or visit www.tcelectronic.com, control, the Reverb 4000 may be connected directly to any USB-equipped computer and controlled via TC's Icon software editor (included). Icon runs on both Mac and PC platforms, providing easy access to effect parameters as well as a complete program overview for editing.

In addition to programs from the M5000 and System 6000, the Reverb 4000 also offers a newly created True Stereo Reverb algorithm. which, for the first time, makes it possible to truly process a composite stereo source, or to render realistic spaces onto two discrete sources. TC's engineers have also developed Reverb 4000 programs for realistic-sounding environments ranging from a closet to a canyon, as well as emulation of vintage reverb units such as the popular EMT 250.

TC's exclusive VSS-4 Two-Source reverb used in the Reverb 4000 generates rooms with character, while additional algorithms create Generic Reverbs providing Polished Sustain, Glossy, Classic, and even mono reverb programs. Beginning with their M3000, TC has continually refined VSS (Virtual Space Simulation) technology, producing benefits such as smooth reverb tails, accurate early reflections, pitch-correctness, and user-defined modulation. VSS-4 is the latest refinement of VSS, which keeps instruments and voices clearly defined regardless of how complex the input signal. VSS-4 also maintains correct pitch and lack of modulation in the reverb tail, yet allows modulation to be added by the user for enhancing the naturalness of the effect.

To interface easily with digital audio workstations or other digital gear, the Reverb 4000's rear panel includes the aforementioned USB port as well as XLR AES/EBU, RCA S/PDIF, and ADAT optical I/O jacks. A word clock input is provided, enabling the Reverb 4000 to achieve sample-accurate sync with external devices (sample rates from 44.1 to 96 kHz are supported). The digital outputs are always active, facilitating a wide variety of output routing options without worry of which input is being used. Analog output is also always active; 24-bit analog I/O is on balanced XLR jacks with 48 or 96 kHz sampling.

Additional features of the Reverb 4000 include an auto-sensing power supply that automatically detects and adjusts itself to any AC voltage supply, and full MIDI implementation (with rear-panel MIDI in, out, and thru jacks) for control over any parameter via sequencer or remote MIDI controller.



Have you heard Pro Tools | HD? Nile Rodaers hi

" The Pro Tools | HD system sounds fantastic. It's incredibly flexible, and the added DSP is a God-send."

NILE RODGERS

Producer Musician

David Bowie Madonna Peter Gabriel Doran Duran aurie Anderson B-52's Chia Britney Spears Mariah Carey

Go to a Digidesign dealer to hear for yourself. <u>www.digidesign.com/HDdealer</u>



1/03. Digidesign and Pro Tools' HD are trademarks or registered trademarks of Avid Technology, Inc., or its subsidiaries or divisions. All other trademarks are the property of their respective holders.



Great Divide Studios

Across the Great Divide

STUDIO NAME: Great Divide Studios LOCATION: Aspen, Colorado

KEY CREW: Jamie Rosenberg (owner, engineer, producer)

CREDITS: Pierre Bensusan, John Oates, Jimmy Ibbotson, Jonathan McEuen, Dan Sheridan, Robert Wagner, The Flying Dogs, The McCloskey Brother's Band, Russel Walden, Joe Brooks, Aspen Music Festival

CONSOLE: Digidesign Pro Control w/Fader Pack, Edit Pack

MONITORS: Genelec 1038, Adam S2A, AKG K270 headphones [5], Sony 7509 [2], 7506 headphones

AMPLIFIERS: Furman HA-6, HR-2 [5] (head-phone system)

RECORDERS: Alesis ADAT XT20, TASCAM DA45HR DAT, 122Mk. III; HHB CDR800

OUTBOARD: Requisite Audio L2M MkII, Empirical Labs EL8 SX [2], Fatso Jr.; Waves L2, Little Labs IBP Analog Phase Adjustment Tool

EFFECTS: Lexicon 300, TC Electronic System 6000, Eventide Orville, Ensoniq DP-Pro, Scholtz R&D Stereo Echo [2], Stereo Chorus, Smart Gate; Line 6 Pod Pro, Bass Pod Pro, Distortion Modeler **MICROPHONES:** Telefunken U47, Neumann M149, U87, U87 w/Inner Tube Audio Mod, KM-184 [2]; Brauner VM1 Klaus Heyne Edition, Royer Labs SF12, R121 [2]; Earthworks QTC-1 [2], CAD VX2, Audio-Technica AT4047, AKG C414 TLII, D112; Shure SM81 [2], SM57 [3], SM7, SM58; Sennheiser E602, MD512, MD421 [3]; Electro-Voice N/D168, Fender F-560 dynamic mic

MICROPHONE PREAMPS: Requisite Audio PAL Plus [2], Millennia Media STT-1 Origin, Focusrite ISA430 Producer Pack, Avalon Designs: VT737sp [2], U5 [2]; Joe Meek VC1Q [2], Grace Designs 801, Great River Electronics MP-2NV, Buzz Audio MA-2.2

SAMPLERS/KEYBOARDS/MIDI: Roland XV-88, GR-33 guitar synth; Boss DR-770, Evolution MK-225C, MOTU MTVAV USB

COMPUTERS: Mac Dual G4/1 MHz with 1.5 GB RAM and 400+ GB of storage, G4 Powerbook 400 MHz with 384 MB RAM, DVD and CD burners; Apple 22-inch Cinema Display [2], Iso-Box for sound isolation

DAW: Digidesign Pro Tools HD3, 192 interface [2] SOFTWARE: Pro Tools 5.3.1, Bitheadz Unity Session, Access Virus plug-in, Spectrasonics Stylus, Waves Platinum Bundle 3.6, Wave Mechanics Sound Blender, Sony Oxford EQ, Serato Pitch 'n Time, McDSP Filter Bank, Analog Channel; DUY Global Bundle, Antares Auto Tune, Metric Halo Spectra Foo, Channel Strip; Bombfactory Classic Compressors, Moogerfoogers, Sansamp, Tel-Ray, Fairchild; Digidesign plug-ins including Reverb One

POWER CONDITIONING/BACKUP: Custom balanced power system by EMF Electric

ACOUSTIC TREATMENT: Acoustic design by Richard Zwiebel, tuned by Bob Hodas.

STUDIO NOTES: "Great Divide Studios started in 1992 as a funky after-hours operation in Aspen's downtown music store, The Great Divide," says Jamie Rosenberg. "We had four ADATs and access to every guitar, amp, and miscellaneous piece of gear that was in the store. We also had a noisy pet store next door (whose crickets, screeching birds, and bubbling fish tanks drove me nuts) and a big window through which the outside world could heckle the talent. Needless to say, we made many great records there and became a viable business.

"One day I got a call from Faith Hill's people to book some vocal overdub sessions while she was performing in town. This was the height of cricketbreeding season and I honestly told them that she probably wouldn't be too comfortable in our studio with all of its anomalies! They took my advice and the gig never happened, but it did inspire me to move out into a new professionally designed studio.

"The new studio (opened in 2001) is a dream come true for me. It sounds great, has great instruments and gear, is incredibly beautiful and we've got something no one else quite has: location, location, location! We're about a mile from downtown Aspen and we have incredible views of four ski resorts. Our core business is local talent, but the bigger name and out-of-town business has been finding its way here as well. I still have the keys to the music store if we ever need something in the middle of the night. Now, if only Faith would call back!"

WEBLINK

Visit Great Divide Studios at www.greatdividestudios.com

Control Your MIX

Personal Monitor Mixer System

A high-power, low-distortion professional personal monitoring system for headphones, in-ear monitors, and floor monitors. Perfect for live, studio, and houses of worship. High quality audio, Flexible, Expandable. Easy to use.





See you at Booth #303





www.HearTechnologies.com 1-256-922-1200

World Radio History

ROOM WITH A VU



Audio Paint

Sonic color on the upper-west side **STUDIO NAME:** Audio Paint LOCATION: New York City, NY KEY CREW: Frank Piazza (owner/producer), Lance McVickar (chief engineer/producer) CREDITS: Promos for Nick At Nite, HBO/Cinemax, Nickelodeon, and Disney; Hit And Runway (Lot 47 Films), Trick (Fineline Pictures), Ash Wednesday (to be released/Edward Burns), Children's Book Series: Mondo Books, Brownstone (Original Cast Records), Cliff Hanger (animated series), Little Toot (Strand Video) **CONSOLE:** Peavey AMR Series 1600 MONITORS: Yamaha NS-10, Tannov PBM6.5, Sony MDR7506 headphones AMPLIFIERS: Hafler P4000 RECORDERS: Sony XE500, DTC790; TASCAM A500, 302, DA-30

OUTBOARD: dbx 160

MICROPHONES: Neumann U87, KM184 [2]; AKG C414 [2], C535, AKG D12, Sennheiser MD421 [2], Shure SM87 [2], Beta 87, Beta 4.0 [2]; Pacific Pro Audio PPA-LD1 [4]

MICROPHONE PREAMPS: Amek 9098 [2], Focusrite Red 6, Aphex Tubessence 107

SAMPLERS/KEYBOARDS/MIDI: Roland JV-1080, E-mu Vintage Keys, Korg 03RW, Kurzweil K2000, Ensoniq EPS, Alesis D4, Yamaha TX7 COMPUTERS: Mac G4/867 MHz with 512 MB RAM; Mac G3/500 MHz with 512 MB RAM [2], Seagate 30 GB and 20 GB ultra-wide SCSI drives, Maxtor 60 GB IDE drive [10], 60 GB Firewire drives [3], 17-, 19-, and 20-inch monitors; Mac Ibook/600 MHz with 512 MB RAM (for editing on the go) [2] DAW: Digidesign Pro Tools HD, 192 I/O, Digi 001, Mbox By Steve La Cerra

SOFTWARE: Digidesign Pro Tools 5.3, 5.1, Soft Samplecell; Native Instruments Absynth, MOTU Digital Performer, TC Electronic Spark, Steinberg Cubase, Propellerhead Reason

INSTRUMENT AMPLIFIERS: Fender Twin Reverb w/custom Aguilar overdrive mod, Musicman HD210, Mesa Boogie, Peavey Bandit, KB/A60

STUDIO NOTES: "Audio Paint is a basement studio in a pre-war, upper-west side building that was formally a horse stable," explains Frank Piazza. "The ceilings are curved and we exposed all of the piping and duct work. We even left the iron housings and chains leftover from the stables! The walls are exposed bedrock, cement, and standard studio wall construction. As result, the 22x21-foot live room is live and very loud. Of course this helps out when we're recording live drums --- we can get some very meaty drum sounds. Sometimes we record vocals in the live room, which definitely makes for a bigger sound (as opposed to the vocal booth). If we want to tighten up the sound a bit we'll use gobos or maybe blankets to deaden some of the reflections.

"Although we don't have a window between the vocal/piano booth and the live room, we do have video cameras and monitors so that performers can see as well as hear each other. It really makes for better communication and interaction."

EQUIPMENT NOTES: "Our Peavey console is quite the workhorse. It's quiet for tracking, and we like the EQ as well. We recently purchased several PPA-LD1 microphones from Pacific Pro Audio, which we've found excellent for vocals, brass, and wind instruments.

"Our Yamaha C3 grand piano is wonderful — in fact people have come here to record with it because of its sound and feel. We mic it with a pair of Shure BG 4.0s through the Amek mic preamps. Somehow the combination rolls out weird frequencies and disturbing harmonics created in the piano booth.

"We are always searching for a great plug-in reverb that compares to a top-of-the-line hardware reverb and [AudioEase] Altiverb is very close. Lance has been creating his own rooms for Altiverb, providing us with a 'signature' sound for our final product. Every studio has access to the same gear, so it's hard to create a sound that is unique. Lance has worked on capturing halls and theaters for Altiverb, which gives us something sonically different from the norm."

WEBLINK

Visit Audio Paint at www.audiopaint.com.

VIENNA SYMPHONIC LIBRARY

STRPROT

OH HESTRAL

LIBRATT

PLICUSSION

PERCUSSION

Simply perform.

ANCE

The Orchestral Cube 50,000 multisamples on DVD-ROM, played

STRINGS

by top musicians from Vienna's world-renowned orchestras. This massive treasury of Strings, Brass, Woodwinds and Percussion was captured with pioneering recording technology in a specially constructed sound stage with practically no noise-floor. It includes the Alternation Thol MIDI utility, which allows you to pre-define 12 consecutive different articulations on one MIDI track, triggered automatically as you play in real-time! Expertly programmed for TASCAM GigaStudio v2.5 and Emagic EXS 24 mk II. 45 GB, \$1,890

The Performance Set 110,000 Performance Elements on DVD-ROM, innovatively mapped and

enhanced by the revolutionary **Performance Tool**, a suite of MIDI utilities that provide incredible authenticity and ease of use. With the aid of this custom software, developed exclusively by the Vienna Symplomic Library, you can create fluid, realistically articulated passages like legato, portamento or glissando. Imagine the authenticity of pre-recorded phrases with the flexibility of multi-samples! An orchestral sampling breakthrough! **48 GB**, **\$1**,490



FIND OUT HOW SIMPLE REALITY CAN BE:

WWW.VSL.CO.AT

VIP the Vienna Innovation Program Become a charter member of VIP as the Vienna Symphonic Library gradually expands to 1,5 million samples. Upgrade to bigger collections on hard disk at affordable prices. Cross-grade to future software platforms and technologies and feel safe in the knowledge that your investment in the future of orchestral music production will tast a lifetime.




This year's EQ Blue Ribbon winner!



www.vsl.co.at

The Demo Cube with over 650 MB of orchestral sample data, MIDI templates, tutorials and audio demos is available for just \$10 directly from ILIO. Call 800-747-4546 or visit www.ilio.com.





By Lisa Roy

Styx Vocals

"I first heard about recording vocals outside from Ron Nevison. He told me that Paul Rogers sang 'Bad Company' outside. And that line, 'And the cold wind blows,' he was adlibbing because it was cold out there. I always loved the way that song sounded and so we just tried it one day," says Tommy Shaw about recording lead vocals in his front yard on the latest Styx offering.

"It's so nice in California. I have the anti-studio. Instead of being closed in, we just have the doors open. If you were to isolate things on the record you could hear the frogs. On one of the tracks we just went ahead and put the frogs on it," confides Shaw about his unique way of making records.

Shaw is speaking of his home studio in Beachwood Canyon in the Hollywood Hills. It's there that 90% of *Cyclorama's* lead vocals were recorded in his front yard. With contributions from vocalists John Waite, Jude Cole, Billy Bob Thornton, Brian Wilson, and Tenacious D, one listen and you'll be setting up your microphone in your front yard, too. There goes the neighborhood!

DATE: 2002 ("We've been doing it off and on throughout the year because we did 90 shows during the recording of this album.") STUDIO: The Shop LOCATION: Hollywood Hills, CA ARTIST: Styx PROJECT: Cyclorama TRACK: Tommy Shaw, James "JY" Young, Glen Burtnik, and Lawrence Gowan — lead vocals PRODUCER: Tommy Shaw, James "JY" Young, and Gary Loizzo ENGINEER: Gary Loizzo

SIGNAL PATH

"We used the new GML Producer Pak," explains co-producer/engineer Gary Loizzo. "That was the actual limiter, mic pre, and equalizer; everything is self-contained in one box. We used the AKG C-12 VR in cardioid pattern and that went straight to Pro Tools through an Apogee Rosetta [converter]. I [also] have Focusrite preamps and they feed a Neve 5355 limiter."

MIC POSITION

"Tommy's studio isn't attached to his home and he has a courtyard that lies between his home and the studio," describes Loizzo. "We ran a headphone box outside along with the C-12 VR microphone and put it between the house and the studio which gave about 10

Being Outside, There's A Natural Resonance that Happens that is Very Natural Sounding.

feet of space all the way around with no reflection. Now we did have to stop occasionally if a helicopter or plane flew over. We had no problems with ground traffic — only things in the sky. I put a windscreen clip-on on the mic stand about two to three inches away from the microphone and then the vocalist would just stand next to that on the grass near a palm tree."

"When you record vocals in a booth there's a deadness to that, there's no sparkle to things. But being outside, there's a natural resonance

Why book time when you can own the whole studio?



Introducing the empowering MRS-1266 Digital Recording Console from Zoom. Now, for the price of a few hours in a studio you can get unlimited use of the following: 12 digital recording tracks, each with 10 virtual tracks, plus independent stereo drum and bass tracks. The MRS-1266 is the only recorder in its class with a fully-programmable drum and bass machine, featuring the best rhythm sounds in the business. Six track simultaneous input recording capability. Extensive digital editing options and hundreds of great sounding Zoom effects and cabinet simulations. Mix and master internally, using an array of room effects and EQ, and then burn your song or complete album to the optional CD-R/RW. With the MRS-1266, you'll never run out of studio time. Who knows? You might even be able to sell some to your friends.

The Zoom MRS-1266 Digital Recording Console



Find out more more about the Zoom path to creative empowerment at www.samsontech.com.

World Radio History





Tommy Shaw coaches John Waite (back to camera) through his vocal performance.

that happens that is very natural sounding."

PROCESSING

"In most cases I take out 3,000 cycles. You've got to remember these guys sing high and they sing loud, so the 2,000 to 3,000 Hz frequency can be very annoying," Loizzo shares. "It helps it come out of the mix more but if you pull a little bit of that back, it makes it sound more up-front. You can make it louder without being harsh. I occasionally added one or two dB at about 10k (shelving) and I rolled off everything under about 100 cycles.

"I was using about 40 dB of gain on the preamp. The microphone was in the flat position and the preamp was set at 100-cycle roll-off. I took out about 3 dB at maybe 2.5k."

TRACK NOTES

"For the last song on the record, 'Genki Desu Ka,' we invited John Waite and Jude Cole over that night to sing," concludes Tommy Shaw. "It rained that night so we couldn't do

JUST BE YOURSELF AND RELAX . . . THE MORE RELAXED YOUR STUDIO IS, THE BETTER YOUR TRACKS ARE GOING TO BE.

their vocals outside like we normally would have, so we brought the mic back in the studio. The rain sounded so good we put a stereo mic just outside the door under the awning and we started the song with the sound of the rain...and the frogs. If it hadn't rained, it would've been a different track. Then at the end of that song, you hear the rain, the frogs, and the crickets, then you'll hear a little knock on the door and it's Tenacious D knocking on my door. They sang harmony on 'Kiss Your Ass Goodbye.' We try to utilize everything that's around us.

"Jack [Black] and I are neighbors and they're [Tenacious D] big Styx fans. When they came in, it was just like watching one of their routines for a solid hour and a half, just one thing after another. They're great singers and great guitarists.

"The thing about recording outside, just watch out for things that make too much noise. But the thing about making records is that it doesn't have to be so formal. When you make a performance that you record, the more relaxed you are, the more relaxed your performance is going to be. Just be yourself and relax and when you're doing it in a casual environment like that, you tend to do things that you wouldn't if you've placed all this importance on 'it's got to be right on this take.' The more relaxed your studio is, the better your tracks are going to be."

Show Your TRUE COLORS

Yamaha has been crafting some of the finest creative tools in the music field for a very long time: musical instruments for over 100 years, PM mixing consoles for 30, and digital mixers for 15. Discerning artists worldwide have preferred these tools, because of their ability to paint a musical picture with unparalleled brilliance. Reveal the depth of your musical vision with every sonic shade and hue under your total control.

If you're serious about your art, check out Yamaha's outstanding new MG-Series mixers today...and show your true creative colors.

A YAMAHA DESIGNED **MG SERIES MIXING CONSOLE** MG10/2 MG12/4 MG16/4 MG16/6FX MG24/14FX MG32/14FX



©2003 Yamaha Corporation of America, Pro Audio Department. P.O. Box 6600, Buena Park, CA 90622-6600, All rights reserved.

Setting up a budget studio around a DAW

By Tal Herzberg

Back in the pre-DAW days, setting up a professional grade recording studio was a huge task that involved many different technical considerations, power requirements, complicated wiring, large space, and some very expensive pieces of gear. Nowadays it's possible to set up a budget-conscious record-making studio in a much smaller space, with much less technical hassle, and for a fraction of the cost, based around a Digital Audio Workstation. Let's examine some of the key elements involved in setting up such facility, establishing a basic checklist.

TRACKING ROOM

The studio space doesn't have to be a large room to feel and sound good. A garage, guesthouse, or even office space can do the trick. My rule of thumb is: If you can't invest in professional acoustic treatment, make the room as dead sounding as possible, with no reflections (the reverb box and plug-ins will work extra hard in the mix!). Run a cable snake between the tracking and control rooms (if you have more than one room) so microphones, DI's, and headphones feeds can be easily connected.

CONTROL ROOM

Same concepts apply here as above: A control room doesn't have to be large to feel and sound good. The smaller it is, the easier it is to soundproof and acoustically control. Consider using bass traps (a sofa might do the job), and diffusers to improve the room's response. Also invest in a desk, a few racks, and some comfortable chairs (support your back!).

CONSOLE OR DAW CONTROLLER?

In order to efficiently interface with the DAW and any other piece of gear in the studio, I recommend using a tactile

hands-on control surface that provides controls and signal routing of some of the main functions and routines we regularly perform. Those include channels functions (level, pan, mute, solo), monitoring functions (switching between sets of speakers, separate volume control for each set, mute and dim, surround monitoring, headphone distribution and talkback), and source switching and routing between the

A TRAINED SET OF EARS OPERATING A SIMPLE BUT EFFECTIVE SETUP LIKE THE ONE DESCRIBED ABOVE CAN DO A LOT OF "DAMAGE" WHILE KEEPING COSTS DOWN, AND WITHOUT COM-PROMISING ON THE QUALITY.

multitrack DAW and other record and playback devices (CD, DAT, video deck). These days we can choose between a traditional mixing console (analog or digital) or a dedicated DAW controller, or a combination of both. Either will most likely host the same monitoring and switching functions (depending on models, but even modestly priced products generally provide all that's needed), but will differ in the way we interface with the DAW tracks and the way we mix them down: Using a DAW controller we control the channels functions inside the DAW's internal software mixer, use plug-ins for signal processing, and sum it all "inside the box." Using an analog or digital hardware

mixer we need to connect multiple outputs from the DAW into multiple inputs of the mixer, and control it all on the console, which requires more audio interfaces and wiring.

Another aspect is automation: A DAW's mixer offers automation of almost every parameter, while most external mixers will have more limited automation functions (or none in the case of many analog mixers). Moving faders and rotary encoders are nice to have, and can be found on most DAW controllers and digital mixers.

Advantages of dedicated mixers include multiple preamps (to connect microphones or line level devices), and multitrack bussing (input routing to the DAW).

Finally, some users point at the difference between digital and analog summing, and may prefer the sound of one over the other. A great combination is achieved by using a DAW controller as a tactile surface, in conjunction with an analog rack mixer that's receiving individual DAW audio interface outputs, summing it all in the analog domain.

PATCH BAY

It can be very convenient to have all inputs and outputs of every device in the studio come up on a patch bay. Interfacing is a breeze if all are properly labeled. And unless something breaks, there's never a need to reach to the back of the racks. Choose between TT or 1/4-inch models and make sure you have enough patch cords available.

SPEAKERS

I recommend having two different sized sets of speakers to monitor through. The most convenient to use are self-powered speakers, which connect straight to the controller or mixer

An incredibly powerful audio editor. Also included: 24-track hard disk recorder.

Introducing the new MX-View Editor for the MX-2424



World Radio History



outputs, and don't require separate power amps. Establish the right polarity between the speakers and the source that feeds them, and always check for phase problems.

MICROPHONES

For most applications, you'll want at least one high-quality multi-pattern condenser microphone, and a few dynamic ones. If you're going to be working with drums, a dedicated bass drum mic is also good to have.

PREAMPS, COMPRESSORS AND EQS

Unless your DAW interface has preamps built in, invest in at least two high-quality preamps with phantom power and phase reverse. For certain things it's also nice to be able to process sounds before they reach the DAW, so you may want external EQs and compressors, but these aren't a must since we can usually use plug-ins instead.

For many applications, the most convenient solutions are all-in-one

channel strips, which combine some combination of a preamp, compressor, and EQ in one chassis. Many models are available, from a variety of pro audio manufacturers.

POWER DISTRIBUTION AND CONDI-TIONING

Consider connecting all your gear to a central power distribution module instead of straight into the wall socket. Various models are available and offer features such as power conditioning, surge protection, emergency shut-off, battery power backup, improved grounding, etc. A good one can improve the signal-to-noise ratio of your setup, and protect it from unexpected AC power problems.

OTHER GADGETS

You'll want to have DI boxes available (for guitars and line sources); a MIDI interface to connect MIDI gear to the DAW; headphone junction boxes; a signal splitter often comes in handy, as well as assorted plugs, adapters, cables, and ground lifters.

SUPPLIES

Maintain a stash of blank CDs, DAT and backup tapes (if you still use them), fuses, writing pads, music notation paper, pencils, pens, markers, screwdrivers, flashlight and batteries, tax forms for sessions musicians, etc.

YOU CAN DO IT

Many chart-topping songs and albums in the past few years have been tracked and mixed on budget DAW-based setups. Aside from the convenience factor, there's often no longer an obvious advantage in going to an expensive large-format studio to work on a record. A trained set of ears operating a simple but effective setup like the one described above can do a lot of "damage" while keeping costs down, and without compromising on the quality.

Tal Herzberg is a Los Angeles-based programmer and engineer. His credits include the Counting Crows, Vanessa Carlton, Christina Aguilera, and the Grammy-awarded "Lady Marmalade" remake.



The model 801 and 201 microphone preamplifiers have been the choice of demanding audio professionals around the world since 1995. With hundreds of units in service and countless awards earned, the model 801 and 201 continue to represent the absolute *state of the art* in high-fidelity microphone preamplification.

While both units boast some of the best technical specifications in the industry, the real achievement is that they are, perhaps, the most musical and natural sounding microphone preamps available. The 801 and 201 have the ability to effortlessly resolve low-level ambient information and reveal the *essence* of the source being recorded.

"I take the 201 with me whenever I record out of town. It's been my pre-amp of choice for Acoustic Piano for several years, but I have to leave the 801 at Skywalker because so many other engineers request it."

-Leslie Ann Jones Director of Music Recording and Scoring, Skywalker Sound



Boulder, CO USA tel 303.443.7454 fax 303.444.4634

Four great reasons to buy at Sweetwater.

Microphones





Guitar



Guitar Technology



Knowledgeable Sales Staff **Comprehensive** Support Largest Selection

Great Prices

Computers & Software





Speakers



perfect buying experience. With other retailers you have to decide which of those elements are important to you and which of them you can live without. There is only one retailer in the industry that lets you have your cake and eat it too: Sweetwater. These four fundamentals are the cornerstones of the "Sweetwater Difference," - a philosophy that ensures that our customers are taken care of before, during and after the sale.

Price. Staff. Support. Selection. These are the four fundamentals of the

Call us today and find out why hundreds of thousands of people choose Sweetwater!



World Radio History

How to use a small mixer as the front end for your DAW

The Mixer/DAW Connection

By Ethan Winer

Many people have a small mixer and want to record basic tracks to their DAW, add overdubs, and simultaneously monitor the output of their DAW. Let's take a look at the best way to connect the various components through a small mixer for these purposes. I'll use the Mackie 1402 VLZ for these examples, but the concepts apply to any mixer that offers an insert point for each input channel.

TECHNIQUES

DAW

INPUTS AND OUTPUTS

Most small mixers contain two independent sections: an input section and a mixer section. The input section contains the input connectors and the preamps, which raise the weak input signals to line level. The mixer section combines all of the preamplified inputs into one stereo signal that you can play through loudspeakers or headphones. You'll



Fig. 1. The 1402's Front Panel Input Section

record each sound source through the preamps to a separate input of your DAW, but you also need to monitor all the channels mixed together to hear yourself as you play or sing, and to hear the tracks already recorded.

The first step is to route each microphone or instrument to a separate input on the sound card or DAW interface. If you have only one stereo interface, you can record only one stereo source or two mono sources at a time. (Of course, you can record any number of additional tracks later as overdubs.) If you have a multi-channel interface, you can record as many separate tracks as the sound card has inputs. However, you should play all tracks through one stereo output, even if your

interface has several outputs. This way the mix is controlled entirely by the settings in your DAW program, independent of the knobs on the hardware mixer.

Figure 1 shows the input section of a Mackie 1402 VLZ mixer. You can connect either XLR microphone or 1/4-inch instrument cables, which go

through the 1402's preamps and then to the mixer section that combines the inputs. The channel insert portion of the 1402 back panel is shown in Figure 2, and this is where you'll connect each preamp output to an input of your sound card. The original purpose of an insert point was to insert a hardware effect box, such as a compressor, into the recording chain. But with a

DAW, you can do that with plug-ins later. For our purposes, the insert point will serve as a splitter to send the preamplified input to the DAW interface while also sending it to the rest of the mixer for monitoring. When an output is taken from the insert point, it's called a *direct out* because the signal is taken directly from the output of the preamp, before passing through the mixer's volume and tone control circuits.




Fig. 2. The 1402's Back Panel Insert Points

With nothing plugged into an insert jack, the output of the preamp goes through the channel volume, pan, and EQ controls on the front panel and is combined in the mixer section with the other preamp outputs. But when you insert a 1/4-inch plug only partway into the jack, the output of the preamp is sent to the inserted plug and also goes to the rest of the mixer. This is the key to recording each source to a separate track. Since the preamp output still goes to the mixer section, you can control how loudly you hear the source through your speakers with that channel's volume slider. And since each preamp output goes directly to the sound card, it's the only thing recorded on that track. If you were to record from the mixer's main output, the new recording would include all the tracks already recorded as well as inputs intended for other tracks.

Figure 3 shows how each channel's insert point output goes to one input of the sound card. The sound card's main stereo output then goes to one of the mixer's stereo inputs so you can hear your recording program's playback. This way you can control the volume you hear for each track being recorded with its input channel volume slider, and control the playback volume of tracks already recorded with

NUENDO



nuendo... a producer's dream

chuck ainlay

Arguably the hottest producer/engineer in Nashville, **Chuck Ainlay** recently put the flexibility of the NUENDO system to work on **Mark Knopfler's** latest solo release *The Ragpicker's Dream*.

"My progress from using NUENDO as an editor with EQ to a full multi-track recorder, processor, and sequencer has been astonishing to me!"

Chuck was able to combine tracks transferred from analog with comps of Mark and his guitar, overdubs by other musicians, and even material recorded on the rooftop of Mark's London studio with a laptop using the NUENDO Audiolink 96 series hardware. NUENDO gave Chuck the technical ability and sound quality that would have not been possible with analog while allowing him to capture all the magic of live recording.

"There are so many ways that I have found the NUENDO system superior to all others that I will never be able to go back."

nuendo producers group

This order of a ord-renowned producers including industry notables such as Chuck Ainlay, Elliot Scheiner. Phil Ramone, Frank Filipetti, Alan Parsons, Rory Kaplan and Greg Ladanyi know what it takes to be the best. They also know why NUENDO is the best digital audio production tool available and have partnered with Steinberg to ensure that it will continue to meet the needs of tomorrow.



Nuendo - another dream comes true.






Insert Point

Outputs

the stereo channel's slider. In this example, mixer channels 1 through 6 control how loudly you hear each source being recorded, and stereo input pair 13-14 controls how loudly you hear the tracks already recorded.

SETTING RECORD LEVELS

Each of the six input channels has two level controls: the preamp gain knob (also called "trim") and the channel volume slider. Both affect the volume you hear through the loudspeakers, but only the preamp gain changes the recording level sent to your sound card. Therefore, when recording, you must first use the preamp gain control to set a suitable recording level, then adjust



Sound Card

Inputs

Computer

Sound Card

Outputs

Left Right

path and isn't recorded. Therefore, you can hear yourself sing in a huge auditorium, and defer the amount of reverb until you make the final mix. Better, since reverb on an aux buss isn't recorded, an inexpensive unit is adequate.

Likewise, I recommend recording without EQ or compression. With analog tape, hiss was always a problem; in the old days it was common to add treble boost or compression while recording if you knew those would be needed later. But modern digital recording has a very low noise level so recording with processing isn't generally needed. More important, it's a lot easier to experiment or change

Fig. 3. Connecting it all together — be sure to push the plugs only partway into the insert point jacks.

the channel slider for a comfortable volume through the loudspeakers or headphones. Since the channel volume slider and equalizer aren't in the path from preamp to sound card, you can freely change them without affecting the recording.

MONITORING WITH EFFECTS

It's nice to hear a little reverb when recording yourself singing or playing.

your mind later if the tracks are recorded with no processing. To me, one of the greatest features of DAW recording is the ability to defer balance and tone decisions until mixdown. The only exception is when an effect is integral to the sound, such as a phaser or echo on an electric guitar.

OTHER DAW ISSUES AND ADVICE

Earlier I stated that you should push

the 1/4-inch plug only partway into the insert jack so the preamp's output will go to the sound card and also to the rest of the mixer. Unfortunately, these jacks are sometimes too loose to make a reliable connection when the plug isn't fully seated or they become worn. One solution is a Radio Shack's adapter, part number 274-1520. This inexpensive gadget can be inserted fully into the mixer's insert jack, yet it retains the connection needed from the preamp to the rest of the mixer. You aren't likely to find this adapter in a Radio Shack store, but you can order it at www.radioshack.com.

In Figure 3 the sound card's main stereo output comes into the mixer on stereo channel 13-14. This provides a separate volume control for the DAW's output, which can be adjusted independently from the volume of the inputs being recorded. But you may be using all of the mixer's stereo inputs for other sources such as a CD player, cassette deck, etc. Or maybe you have a smaller mixer that has fewer inputs. In that case you can connect the sound card's stereo output to the mixer's aux return, if available, or even to a tape input.

Often when you connect an audio device like a mixer to a computer using analog cables a ground loop is created which causes hum. Sometimes you can avoid this by plugging both the mixer and computer into the same AC power outlet or power strip. If that doesn't solve the problem, a good solution is to place audio isolation transformers in series with every connection between the two devices. High quality audio transformers can be expensive, but I've had good results with the Ebtech Hum Eliminator. This device is available in both two- and eight-channel versions, and at less than \$30 per channel is reasonably priced.

Ethan Winer has, at various times, earned a living as a studio musician, computer programmer, audio engineer, composer/arranger, technical writer, and college instructor. He now heads up RealTraps, a manufacturer of bass traps and acoustic treatment.

Wishing You Success

Jonathann Launer - Director Music Videos, TV Shows LARW Graduate 3 Telly Awards, 2 Videographer Awards

> Akane Nakamura - Engineer LARW Graduate "The Marshall Mathers LP" Eminem (over 16 million sold)

Lisa Huang - Engineer LARW Graduate "Silk" The Silk Album (Cert. Platinum) "Gridlock'd The Soundtrack" (Cert. Gold)

> Wassim Zreik - Engineer LARW Graduate Most recent: -Britney Spears Christina Aguilera Mary J. Blige Janet Jackson Boyz 2 Men Enrique Iglesias Destiny's Child, Pink Method Man, Red Man Seal, Mystikal

"I can't tell you how much I learned from being at the Los Angeles Recording Workshop. It set the perfect foundation for working confidently with the biggest and most demanding stars. If you seriously want a recording career, LARW is <u>the</u> place to go". Wassim Zreik

Los Angeles Recording Workshop is one of the best-equipped recording engineer schools on the planet. If you are interested in training for a professional career in Audio we're sure you'll be knocked out by our training facilities, our extensive equipment, our curriculum and our outstanding staff and faculty. Just ask our graduates!





Center for the Recording Arts



LL Cool J takes the stage for a tour and the AFC championship.

Hip-Hop Vocal Overload

LL Cool J has been warming up for a tour this spring and summer in support of his new CD 10. A recent highlight was his half-time appearance at the NFL's AFC Championship game at the Oakland Coliseum. Engineers Herman Leijte (front-of-house) and Steve Johnson (monitors) explain what's happening on stage, and give us a look at operations off-stage at the AFC game.

GET COOL

LL uses a wireless mic, and wherever possible we spec an Audix OM5 capsule with a Sony wireless system. We like the OM5 because LL can cup the mic and it doesn't turn into "AT&T" — we don't have the typical problems with 1.6 kHz, 1.25 kHz, and 1 kHz when a singer cups the mic in their hands. Even when LL cups the OM5 it remains monitor-friendly. Plus it can handle high SPL's so it really works great for hip-hop. We usually have two backup wireless mics just in case.

In monitor-land Steve runs the output of the wireless receiver into an Avalon VT-737 preamp/compressor as LL's "channel." The output of the 737 is split to monitor and FOH consoles. Since the signal from the 737 is hot and LL is a very strong vocalist, he's quite capable of overloading an input at the house console, so we use some compression on the 737. Herman also inserts a compressor on LL's channel in the FOH desk just for safety.

Unlike most shows, Steve handles the majority of LL's vocal effects from the stage. Outputs from the effect units are connected to the monitor console (feeding LL's monitor mix) as well as a pair of channels at front-of-house. The effect faders at the house console are basically left open, and Steve uses aux sends on the monitor console to add reverb or delay when necessary. Reverb typically comes from a Yamaha SPX990 or



Herman Leijte at front-of-house.

By Herman Leijte and Steve Johnson



Steve Johnson in monitor land.



SPX900, set to the factory "Crystal Reverb" setting. Delay times are usually in the area of 230 to 250 milliseconds with 14 to 15% feedback. If Steve has a stereo rig then he'll run [for example] 250 ms on the left and 255 ms on the right for a little extra size. The delay is often used to accent LL's crowd participation, and to make his voice sound really *big* when he asks for the audience to respond to his call. Out front Herman adds a bit of 'verb

to LL's voice from a 990 or a Lexicon PCM unit.

INSTANT REPLAY

On stage, LL's DJ, Cut Creator, is his right-hand man. He spins, scratches, and also MC's with LL. Cut Creator uses a pair of Technics SP1200 tumtables with a DJ mixer, and sends a stereo output to a split for monitor and house. Cut Creator is also responsible for running

the backing tracks via a 360 Systems Instant Replay. The Instant Replay was developed for radio, TV, and A/V applications and is a hard disk recorder capable of 24 hours of stereo 16-bit/44.1 kHz audio. Like the name says, Instant Replay lets you assign audio "cuts" to buttons on the front panel, and start playback of any cut just by hitting the button (there are 50 "hot" buttons). The entire show is loaded into the Instant Replay. Cut Creator went back through LL's ten albums and basically re-recorded the original tracks minus LL's vocal. We have the entire show as a cut on the Instant Replay (with song spacing worked out before hand), but Cut Creator also has access to individual songs. If LL wants to stop or start a cut, or call out a song different from the set, it's ready instantly.

Cut Creator also has two DAT machines running simultaneously for backup. If there's a glitch in the Instant Replay we mute those channels and unmute DAT #1. If DAT #1 goes down, we mute that and unmute DAT #2. The DAT machines are wild-sync'd so we're always close to where we

are supposed to be in the show.

The songs span LL's career, so the tracks differ sonically from year to year, and there's no luxury of bringing up a particular instrument. As a result Herman tweaks EQ on the two Instant Replay channels for every song, bumping up various frequencies on-thefly to emphasize handclaps, background vocals, or a snare drum to keep up with the low end. It may look restricting but it's a challenge and offers a new perspective on what can be accomplished using EQ. To ensure that the low end doesn't get out of control, 80 Hz down to 40 Hz has to be tweaked on the house graphic, depending on the room.

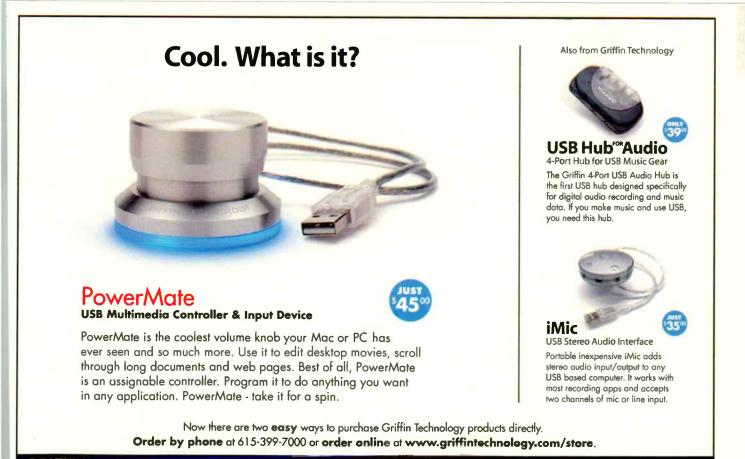
CONFERENCE CALL

One of the big challenges at the AFC Championship Game was that we were both mixing on the same console (just like the old days in the clubs). We had a Yamaha PM3000 under the bleachers at the end zone opposite the stage, with [prefader] auxes feeding monitors, and the main L/R bus feeding the Oakland Coliseum's installed Turbosound cabinets and the TV broadcast. Herman mixed on a pair of stereo wedges, and watched video from the camera crew to see what was happening on stage. Complicating matters was the fact that LL was joined by Amerie, who sang backing vocals on LL's single "Paradise" and remained on stage throughout LL's set.

BOUNCY, BOUNCYBONCY,

One of the big problems in such a large venue is sound bouncing off the opposite end of the venue and returning to the stage. It's a massive delay and can really disturb the performers. To compensate Steve had to make sure that the on-stage monitor level was hot enough to overcome the level of the delayed sound (which he did). Fortunately the performers stayed within the perimeter of the stage and weren't conscious of the delay. It's crazy but that's the acoustic environment and you can't do anything about it. What you can do is use the tools at hand and apply them to the job.

Herman Leijte may be reached online at Koalabum@earthlink.net. Steve Johnson may be reached at SteJohnS@aol.com.



PRISM SOUND ADA-8 FOR DIGIDESIGN™ PRO-TOOLS | HD™

THE PRISM SOUND ADA-8 IS THE KEY THAT WILL UNLOCK THE TRUE SONIC POTENTIAL OF YOUR WORKSTATION. ADA-8 is now available with Pro-Tools | HD™ interface

 Connect up to four Prism Soun ADA-8 units per Digidesign[™] Pro-Tools | HD Core[™] or H| Process[™] card

• Analogue and digital ports ca be fitted for all channels

 Combinations of Digidesign[⊤]
 I/O units and Prism Sound ADAunits can be configured

 A Prism Sound ADA-8 interfact card is also available for the Digidesign™ Pro-Tools | 24 Mix[™] family

CALL NOW TO ARRANG YOUR DEMO



erly to the Digidesigntm Pro

Bero Tools HD™ compatible

PRISM MEDIA PRODUCTS LIMITED William James House Cowley Road Cambridge CB4 OWX UK

Tel : +44 1223 424 988 Fax : + 44 1223 425 023

Web: http://www.prismsound.com

PRISM MEDIA PRODUCTS INC. 21 Pine Street Rockaway NJ 078566 USA


Tel : (973) 983 9577 Fax : (973) 983 9588

Web: http://www.prismsound.com Email: sales@prismsound.com



NOTE: Digidesign do not endorse or support the Prism Sound ADA-8 unit. Not all Pro-ToolsTM controls or configurations are supported by the Prism Sound ADA-8. Prism Sound reserve the right to amend their own product specifications without no

Digidesign, Pro-Tools, Pro-Tools I HD, HD Core, HD Process and Pro-Tools | 24 Mix are trademarks of Digidesign, a division of Avid Technology Inc.



The Cave Billy Bob Thornton's musical retreat

Pulling up the gated driveway in the Beverly Hills hood dimly lit by blue lights, muted pulsating rock beats can be heard. The front door swings open and a guy with long dark hair and a gentle smile invites us into the sanctuary once owned

by Guns n' Roses guitar slinger, Slash. We enter the living room. There sits the Werewolf of London himself, Warren Zevon who is taking a break from the sessions downstairs, munching on a burger and fries. He smiles hello and

gets back to his fuel for the evening. In walks the master of the house, Billy Bob Thornton looking more like a member of Creed than an Oscar-winning director. "Come on downstairs to The Cave, I want to play you some music and

Engineer Jim Mitchell, Billy Bob Thornton and Styx' Tommy Shaw in The Cave.

Slash Slash the S

the o

Neve

Wher

was '

recor

At the

the v

Studios of the Stars

world. I wrote nine songs in three days on my 1972 Gibson Dove and "The Edge of The World" was one of them. I called Johnny [Cash] one day and told him, "I just wrote nine songs in three days. I think it's going to be the best stuff on the record, too. I've just got this feeling." He said, "Oh you had a bad day, didn't you son?" In other words, it's like things are sh*t in your life, you know damn well you're going to get some good songs out of it.

How important is the gear to you?

Technically the thing that was real important to me was making sure the vocals were clear...so you can hear the story. We used mainly vintage equipment expect for the RADAR, which still gives me that analog sound. I'm a huge fan of vintage gear. I love the sound of the Neve 1073's and the dbx 160's, which we use on almost every bass track. Also I want the record to sound just like when Jim recorded it here. It's like the old hillbilly philosophy, like in bluegrass music, the guys will step back from the microphone until it's their turn to



Patch panels located throughout The Cave allow a variety of signals — mic, line, instrument, video, and even speaker level — to be routed anywhere else.

sing, and then they'll step up to it. If you're going to put something in there, we want to hear it. If there were a technical philosophy to what we do, I'd say that's it. Check out Joe Walsh's first solo record. If you want to hear how a record's supposed to sound, listen to that.

Basically, I'd say the main thing is to not let technology get in the way — but to use technology to it's fullest for what it's good for, and mix it with the spirit. It's not just one thing. If records were just technical then you wouldn't even need the artist. You can go in and create them yourselves. You want to use the technology to reach the fullest potential of the particular artist you're working with. And Jim knows how to do that with me.

What do you think about the use of Pro Tools?

I would imagine that everybody in the world uses Pro Tools on records these days. In the studio we resort to Pro Tools mostly for moving things around, editing and stuff like that. What's scary about it is people are using it live now. I have to say when our band performs live, if we screw up on stage, the audience hears it. We go out there as naked as you can be — no Pro Tools.

You have been acknowledged as a director/actor, and you're also a composer/musician/producer, whether performing your own material or working with others. What do you consider yourself first and foremost?

When I was a teenager my band opened up for the Earl Scruggs Review at an outdoor festival in Arkansas. It was our

THE ENGLISH CHANNEL



THE NEXT GENERATION VOICEMASTER HAS ARRIVED

- Award-winning Focusrite Class-A mic pre
- Real-time, latency-free stereo monitoring
- Vintage Harmonics processor for classic vocal effects
- Optional 24-bit/96kHz A-D with
 Word Clock for seamless digital connectivity
- ISA430 De-esser with "listen" feature

digidesign

NORTH AMERICAN DISTRIBUTOR www.digidesign.com

- Improved versions of the VoiceMaster Tube Sound. Optical Expander, EQ & Compressor
- Unmatched flexibility with insert points, FX send/returns and DI functionality

The New VoiceMaster Pro Vocal Channel, the famous Focusrite sound with incredible features and an outstanding price to match.

For a demo, call toll-free 1-866-FOCUSRITE or visit www.focusrite.com for more information.



orld Radio History



ORIGIN STT-1

FOUR Award Winning Millennia Products Inside the STT-1



HV-3D Eight Channel Solid State Preamp

Over 130 product combinations... Class A vacuum tubes or Class A discrete transistors ...at the touch of a button



M-2B Stereo Vacuum Tube Preamp



ntage platinum crackle finish shown (optional) Also available in mirror black finish

0000

VACUUM TUBE

SOLID STATE

TCL-2 Opto-Compressor / Limiter

BULLE LEWIS LEWIS

NOMINEE



designed for the engineer /musician/producer who would rather not spend large blocks of time patching and repatching racks of analog front-end gear to achieve "that sound." Now, it's possible to quickly and easily patch the widest range of sonic color available in one chassis. **ORIGIN** is the *ultimate* expression of Millennia performance, vastly expanding the range of every artist's sonic palette at a price / performance level previously unknown in worldclass audio. Discover why Millennia is the first choice of top artists, engineers, and producers worldwide. Visit our website for Millennia's key user list, technical specs, news and reviews.

World Radio History

530.647.0750

Fax 647,9921

www.mil-media.com

Studios of the Stars




band along with Earl Scruggs and Richie Havens, it was great. Then we did another festival with MC5 and Ted Nugent, I loved it. I've even been a roadie!

The thing is, it doesn't always work for actors who are just actors. There are

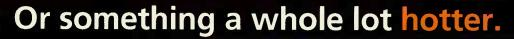
some actors who are horrible and they don't pretend to be musicians. There are some musicians who aren't very good, or who have nothing to say. Frankly, I don't care if somebody can hold a high note for five minutes, if there's nothing The Cave combines vintage gear such as a modified Trident console and Neve preamps with modern technology such as iZ Technology RADAR and Avalon preamps and processors.

behind it. I don't care about it. I don't think that your category dictates how good you are. It's like this person's an actor so he can't be a good musician. It has nothing to do with it. There are no lines. Levon Helms is a great actor. He also happens to be a great musician. I worked with Sean Combs on Monster's Ball and he did a great job. While shooting, he came to me and said, "I'm in your world now. Any advice you've got for me, tell me." I just said, "Look, when I go on tour, I may be calling you." He's an actor now, I don't call him a musician. The thing is actors and musicians are more in the mainstream, which may be why they're put under the microscope. If a painter decides to do sculptures nobody says anything. I just feel fortunate to even know those people and to be able to record and go out on tour while I'm busy on films.



Give your digital tracks a heavenly warmth.





WHETHER YOU WANT to burnish your tracks to an angelic warmth or heat things up with some rich, devilish distortion, Antares's new Tube plug-in gives you the tools to create a wide range of modeled analog tube effects.

Based on technology from our multi-award-winning Microphone Modeler plug-in, Tube is incredibly easy to use and so DSP efficient that even a modest native system will support dozens of track's worth. And with an estimated street price of only \$99.00, you won't have to sell your soul to afford it.



CHOOSE our heavenly blue tube to add the warmth of a classic tube preamp to vocals, acoustic guitar, horns, strings, synth pads, in fact pretty much anything. The Drive control lets you select the degree of dynamic saturation. Or engage OmniTube to add subtle body to the entire signal.

ANTARES

WHERE THE FUTURE'S STILL WHAT IT USED TO BE



GIVE IN to the temptation of our fiery orange tube and ignite your tracks with the deep, warm distortion of an overdriven tube amplifier. Use it in moderation to impart a subtle (or not-so-subtle) effect to almost any track. Or crank it up on electric guitar, bass, synths, even voice.

TUBE IS AVAILABLE NOW for RTAS (Mac and PC), VST (Mac and PC), MAS, and DirectX. Check it out at your local Antares dealer or drop by our website to download a fully functional demo. Then prepare to make that age-old choice:

Good? Or even Better?

ANTARES AUDIO TECHNOLOGIES 231 Technology Circle, Scotts Valley, CA 95066 USA voice: 831 461 7800 | info@antarestech.com | www.antarestech.com

World Radio History

Studios of the Stars

Ironworks Studios Kiefer Sutherland

and Jude Cole launch a major personal recording space

One is a respected producer/songwriter/artist/manager...the other is an immensely sought after film and television actor. Together they form a powerhouse team. Jude Cole and Kiefer Sutherland have created impressive bodies of work separately; Cole's five solo hit albums, his recent production and writing of the duet single for Lindsay Pagano with Paul McCartney, and managing the multi-platinum act Lifehouse are but a few of his accomplishments. Sutherland's lengthy list of cinema credits as well as his current run-away hit drama 24 (for which he has just received a SAG Award nomination as Best Actor in a drama series) only tells part of his success story.

It is with Ironworks Studios that this duo added "studio owner" to their list of credits. "I think it probably started six years ago when we built a much smaller home studio for Jude and made a record titled *Falling Home*, a favorite of mine," remembers Sutherland on why they decided to build a full production facility. "Then we realized if we ultimately wanted to break bands the greatest way to do that would be to bypass a major label and make the record that we want and shop an entire product around. Ironworks is a place that we can do that in."

Upon entering the 15,000 square foot building, you sense that a lot of thought was put into not only the

Kiefer Sutherland and Jude Cole at the SSL console.

gear, but also the aesthetics, which were obviously designed for making records without clock watching. "This building was exactly what I had wanted on the inside. There was a lot of exposed brick and the wood trestle ceiling was something that was very hard to find in Los Angeles, so I fell in love with the building," admits Sutherland. "The studio part is 4,700 square feet and the back end of the building is more of a living area with a gym and kitchen. If the guys are working late they can just crash in the back area...vou don't want to have to leave because if something's working you want to be able to stay as long as possible."

EQ: Acoustically and aesthetically this is a unique and attractive layout. Who designed the studio?

KIEFER SUTHERLAND: Jeff Cooper designed the studio and he did a fantastlc Job. Everyone that has recorded here so far has just been amazed with the variety of sounds. In the main studio that leads out into a corridor, there's a natural reverb that has countless variations depending on how you leave the door ajar. With a building this size that really is facilitating one studio, we've been able to take advantage and really have our inputs and outputs all through the entire building. So we have a lot of options.

Jude's been doing this for almost 20 years now. He was fantastic in the sense that every studio, I guess if you work in it long enough, you develop a complaint about it. So we were allowed to bypass a lot of problems just by virtue of his experience. Jeff Cooper did a beautiful design with regard to this studio.

In keeping with the history of the building (formerly an ironworks) I noticed a lot of ornate iron fittings, something that isn't the norm in most studios. How does that affect the acoustics in the tracking room?

JUDE COLE: You're right, there's iron everywhere the eye can see. But the iron has been hollowed out and filled with a substance that takes away any z effect. In fact, it even adds a very subtle high end but there's no reflection at all. We were curious at first about its effect and now it's really grown into its name [Ironworks]. Not to mention any pictures taken in this room will be instantly recognizable...it's very signature.

You didn't cut any corners when it came to equipment. How did you select the gear?

COLE: Mark Somguinari and myself selected most of the equipment. We talked about it, excluding the extensive guitar and amp collection Kiefer has, which is an exquisite collection that he takes pride in and for good reason. When you see all those guitars together it's a piece of work.

Mark and I pretty much went through the wish list and then reviewed the realities of the budget, which came into play. We put money where we felt it was going to be able to shine the best. We put a lot



The racks at Ironworks are stocked with new, vintage, and vintage re-issue gear. Among the highlights are a Lexicon 960L, Empirical Labs Distressor and Fatso Jr, and Universal Audio LA-2A and 1176LN. Mic preamps include Brent Avrill's Neve 1073 clones's and Chandler Ltd. TG2 EMI Abbey Road reissue and LTD-1 Neve clone. According to Jude Cole, "We've run the gamut of pre's, and nothing touches the Chandlers. We're running everything through them and they never disappoint. Big and open."

of money into compressors and we're just building a microphone collection. The console was very important and I knew I wanted an SSL. We found one that was previously owned by Larrabee, an SSL 4000 G+. It's got a nice round EQ system and it really suits our needs. Why did you go with the RADAR system?

COLE: I was really skeptical about RADAR at first. In fact, I secondguessed it so many times that I almost got two 24-track analog machines. In designing the room it was crucial that I

Studio Stats

CONSOLE: SSL 4072G+ with Ultimation

RECORDERS: iZ Technology RADAR [2], Studer A-827 24-Track 2-inch tape, Digidesign Pro Tools Mix Plus

MONITORING: Genelec 1032, 1034B; Bag End 18-inch sub, Mackie HR824, Yamaha NS-10 [3 pair], Bryston Pro 4B [4]

PROCESSING: Lexicon 960L, PCM90; Yamaha REV-7, SPX-90II; TC Electronic D-Two, Line 6 Echo Pro, POD Pro; Universal Audio LA-2A, 1176LN; Drawmer 201, Empirical Labs Distressor, Fatso Jr. Chandler Ltd. TG1

MICROPHONE PREAMPS: Chandler Ltd. TG2, LTD-1; Brent Averill 1073

MICROPHONES: Audio-Technica 4050, 4060, 4047, ATM-25; AKG SolidTube, C1000S, D190E; Electro-Voice RE-20, Groove Tubes 1A, Neumann U47, U47FET, U87, KSM184, TLM103; Oktava MK012, Sennheiser MD421, Shure SM57, Beta 58A

GUITARS AND AMPLIFIERS: Almost 70 vintage guitars (all with SIT strings), Fender Harvard (1959), Twin Reverb (1695), Bassman w/2x12 cab (1964); Vox AC-30 Top Boost (1963), Marshall 2104 2x12 combo (1979), JCM 900 50 watt w/1960TV 4x12 cab; Matchless combo prototype (1991), Bogner Shiva combo

KEYBOARDS/SYNTHS/SAMPLERS: Hammond B-3 organ with foot pedals and matching PR-20 Tone Cabinet & Leslie 147 (1959), Wurlitzer 200 (1972), Korg Triton, Micro; Roland RS-5, various cool Casio battery-powered hit-makers, a plethora of MIDI gear.

MISCELLANEOUS: Monster Cable throughout, full guitar/repair shop on premises with Stewart-Mac tools. Every guitar pedal known to God and man (okay, close)! Almost every '80s beat box and drum machine ever on record. JVC plasma and Mitsubishi flat-screen monitors.

Studios of the Stars

didn't want to use this room with my eyes. I spent the last two years making Pro Tools records. I really felt like I was beginning to disassemble some good work. Like you go in and cut a track and it would be good and feel really fresh and then you get in with Pro Tools and you start using your eyes. It's really using the wrong sense to create. I think, music is supposed to move people with their ears.

Pro Tools has its place but I wanted to do that in another room, I didn't want


that to be a part of the main room. So I was really skeptical about using RADAR. The first couple things I cut in this room were on tape and it sounded wonderful. Then it was time to transfer the 48 tracks to RADAR... now I doubt very much that I will go back to the tape. It's wonderful. I can't say enough about it.

Tell us about the Pro Tools room at Ironworks.

COLE: Our Pro Tools room has a window directly on the main tracking



Processors at Ironworks include a Lexicon PCM90, Yamaha REV7 and SPX90II, TC Electronic D-Two, and a Line 6 Echo Pro.



If so, then Full Sail is the place for you. Visit us online or pickup the phone and give us a <u>call today!</u>

Financial Aid available to those who qualify • Job placement assistance • Accredited college, ACCSCT



Dynamics processors in regular use at Ironworks include a Universal Audio LA-2A and 1176LN, a Chandler Ltd. TG1, and a Drawmer DS201.

room. It's really a nice feature that I haven't seen in a lot of other rooms. We can track in the Pro Tools room while we're mixing a session in the main room. So while it's a relatively small studio, it really uses every square inch to it's fullest potential.

How did you come to amass such a collection of vintage guitars?

SUTHERLAND: The guitar collection started when Jude and I first met. He's one of the most beautiful guitar players in the world and there were just some guitars that he should have been playing and he couldn't afford. So I would buy a couple guitars and then I would lend them to him. The collection started like that and Jude started to do really well and I said, "I want my guitars back" and that's when I realized we had kind of a collection going and have just been adding onto it over the years.

Finally a monitor mixer for each performer

AN



H-16 Honord Mine-10.75 + 5.6 + 2125* 11

Introducing Personal Monitor Mixing

Transmitter

On Stage you have personal control ever the mix in your monitors. Whether you use powered speakers, headphones or in-ear nonitors, Aviorn's Personal Monitor Mixing System allows each performer to anijust their own monitor mix settings and save multiple presets.

In the Studio musicians have a flexible cur system that adopts to their individual needs. Use as many Personal Mixers as required. The system is infinitely expandiable.

Want to learn more? Visit our website today and take control of your monitor mix.

High-Gain Stereo Outputs • Zero Latency • Infinitely Expandable 16 Channels • 16 Presets • Totally Cool

610.738.9005 | www.aviom.com

A-16 Presonal Mixer \$439 95 A-16T Transmitter \$749 95

Avion Personal Monitor Mixing System





Studios of the Stars

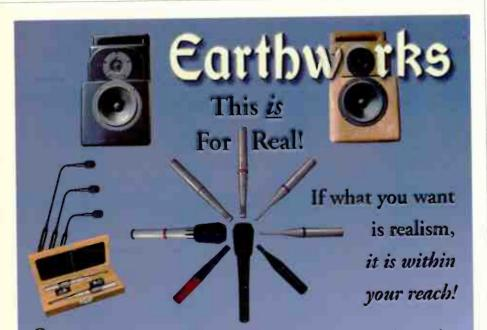
All the Les Paul's are really amazing. The '58 and '56 Les Paul Special, '54 Les Paul Jr., '55 Les Paul Jr., those are fantastic guitars. I've got a '59 Strat, a '66 Strat that plays beautifully. A lot of people like to come in, friends of mine from different bands; they'll borrow it for a session. It's really difficult to say which ones are my favorites, the collection is so extensive — I've got a '51 ES225, which is a rare Gibson hollowbody, that 1 like as well.

What are the pros and cons of

being in a studio partnership so far?

SUTHERLAND: I don't really have any cons because the people that are working here are people that I really like as well as the music that they're making. Our whole vantage point is to make records and have those records sell that will ultimately be the business end of the studio.

As for the partnership with Jude — Jude's like a brother to me. We've been best friends since I was a teenager and we just knew we were going to kind of



Sound is our passion. We make audio tools to capture and reproduce sound accurately. Earthworks mics make it is easy to achieve good quality. They sound so real you'll need *less* EQ to get *more* lifelike & satisfying results. You'll spend less time on mic placement and more time on music. On stage or in the studio; from classical music to the songs of elephants, Earthworks mics accurately capture the essence of many real world sources. They provide *Natural Uncolored Sound* for all your recording needs, including sampling, surround & 96/24.

Earthworks ZDT preamps are perfect, as clean as wire with gain! There is simply no possibility of any distortion, noise or coloration!

Earthworks Sigma 6.2 speakers reveal <u>all</u> the detail in your recordings. Their 40kHz Time Coherent response means they sound and image like you are there. For realism reach for Earthworks!

Earthworks Audio Products

real: 603-654-6427 virtual: www.EarthworksAudio.com postal: Box 517 Wilton NH 03086 USA Planet Carth



Although Kiefer Sutherland and Jude Cole own a massive selection of vintage guitar amplifers, a Line 6 Pod Pro is available as a convenient guitar processor (and for processing other signals).



The Ironworks' main tracking room is quite spacious, and features unusual decorative iron accents. All the iron has been specially treated to reduce resonances and reflections.

live our lives together. For me to watch a talent like that and want to do everything you can to kind of — I don't know — partner up with him and make sure that they've got every opportunity available to be able to express what they do.

COLE: We've just been kind of brothers for the last 17 years. We've always had a great time. It's always been about great music as well. Kiefer's been an incredible supportive friend in my life and obviously there are a lot of musicians that he loves and would love to have the ability to help along the way. I think he just loves the whole environment and he's also a pretty damn good guitar player.

As for the studio, the nice part is not having the constraint of a budget when developing an artist. It's the nicest luxury I've ever had. I'm humbled by it because it took a lot of faith on Kiefer's part to get it going and put it together. This is a product of something that's come from a conversation that's lasted for the last 15 years.

Only the Best Will Do.

Introducing the Kurzweil KSP8 – an 8-bus MDSP (Multi-Bus Digital Signal Processor) that redefines the standards for quality and power in the digital studio. In fact, the KSP8 redefines a whole lot of things – including who can afford to own the very best in audio processing.

Inside its satin-silver skin each KSP8 packs a top-end 8-bus digital mixer, awesome stereo reverbs and surround processing, a huge range of other outstanding effects, and a complete set of synth-style sound modulators – all put to work by powerful patching, automation, and control functions. You get the idea: Instant world-class Studio-In-a-Box.

Start with patented analog I/O circuitry so good you'll be able to sell that high-end outboard A/D (or skip getting one entirely). Every input features 2 EQ stages, each with your choice of top quality EQ's, plus FX sends and stereo or multi-channel panning. All inputs and outputs, in hardware *and* software, have fast, flexible patching to handle your needs from instant to instant.

Add breakthrough reverb and ambience processors that make the most expensive

dedicated reverb units and plug-ins sound second-best. Create luxurious reverb tails and awesome hall environments and then move your subjective listening position anywhere in the soundscape without the dropouts, glitches, or hyperaccelerated leaps of lesser units. (Try it just once, and you'll be a convert.)

Then sweeten the deal with:

- Hundreds of no-compromise processing and effects algorithms that can be chained in thousands of ways.
- 636 effects/processing presets in ROM, with an upcoming library of thousands more from some of the top engineers and creators in the industry.
- Mind-boggling levels of programmability.
- So much DSP power that all 8 mix busses can be running simultaneous independent processor setups with overhead to spare.

Run a digital workstation? Buying a KSP8 is like getting 200+ of the very best plug-ins – only better-sounding – with a couple of outboard rendering engines thrown in for free.

Do live sound? Buying a KSP8 gives you the power of entire racks of the best outboard gear, all of it instantly reconfigurable per set, per performer, per song, even per beat!

Do remix? Buying a KSP8 expands your arsenal of power tools with a full range of synthesizer-like manipulation sources and algorithms capable of creating totally new sonic signatures.

Oh yeah, it's affordable. Even with all the amazing stuff we've packed into it, the KSP8's suggested retail price is less than \$3,000. Expand your system by adding an RSP8 remote (with direct rotary control of 8 parameters in each virtual processor plus joystick panning), then add your choice of optional mLAN, AES/EBU, ADAT, TDIF or analog I/O – and you've still barely crossed \$4,000 list. Not bad for sound and power you could easily spend \$40,000 trying to match!

Trying to describe the KSP8 in an ad is like trying to hold the ocean in a thimble. But why take our word for that, when you can find out so easily for yourself? Call 800-930-KSP8 or send an email to best@ksp8.com for info on how to get your hands on a KSP8 today. After all, it's your sound, your project, your gig, and your money. Get the best.



"...I set up a Studio with one stereo and three mono inputs feeding four stereo effects buses. I configured a stereo Chain for the sax on effects buses 1 and 2 and placed a warm plate reverb on buses 3 and 4 for the vocal. Next I submixed all the bass and drum tracks to stereo and inserted a mastering effects Chain across buses 7 and 8 to pump up the low end and tame the dynamics. Last, I set up a basic club ambience for the entire mix.

"The fact that I was able to process an entire mix of this complexity through a single device is amazing. Better still, it sounded great! If I could only have one piece of gear in my rack, this would be it." —Mark Nelson, Electronic Musician Feb. 2003

K U R Z W E I L[®]

Studios of the Stars



The Bacon Brothers Making music

heck out their music on their web site...they've got a good site," recommended The Bacon Brothers manager William Derella. He was right; with just one click I was downloading "Can't Complain." After several listens it became apparent that this duo is deeply serious about the music they make and how it's recorded. The work has impressed critics, garnering such reviews as "a solid Americana album," "natural musical performances," "extremely well written," and, "there's no denying The Bacon Brothers have put together a nice album here."

So exactly how did those Bacon boys put this record together? "We started the recordings in my mid-town Manhattan studio and we recorded to DA-88's. We then transferred those basic tracks to Pro Tools and moved the project to Paul Guzzone's home studio, who is our co-producer and bass player," explains the musical statesman Michael Bacon. "At one point we took the Pro Tools tracks to a larger facility and recorded 20 strings and overdubbed guitars and drums. It was really kind of all over the place in terms of the techniques and kind of equipment we used."

Just like their music, neither brother is shy of experimenting with technology in the studio, as the multi-talented other half of the Bacon Brothers explains. "We're thinking maybe we need to go the other direction technically, and we're talking about trying to record something in a more down and dirty live sort of way, and not use Pro Tools really, keeping it as analog as possible," describes Kevin.

EQ caught up with the brothers to discuss the studio in Manhattan, scoring

for films with Michael, doing demo's at home with Kevin, recording the Brothers live for DVD, and making igloo's.

EQ: Tell us about Michael Bacon Music Studio in Manhattan.

MICHAEL BACON: I share the space with another fella and each of our control rooms faces a fairly good-sized recording room. When he's using the tracking room all the microphones are plugged into his control room and vice-versa. We don't do any outside projects and we just kind of stay out of each others way so it works well for us.

Do you have the studio mainly to do Bacon Brothers records?

MICHAEL: I write for films and television and I've had a studio in New York in various forms all over the city for about 15 years. Before that it was in our living room and my wife made it pretty clear that she really didn't want a recording studio in the living room. It ended up being very important to always keep the two things separated. Now she manages all my musical business, my film scores, and the band's touring, production, and publishing companies.

Did you do the three Bacon Brothers records at Michael Bacon Music Studio?

KEVIN BACON: No we didn't. We started *Forosoco*, at Avatar Studios. It was our first record and it was a great place to record. We did all the tracks there with our producer at the time, Rob Galbraith. We would work all night at Michael's studio comping vocals on ADAT's and then take the tracks back to Avatar and lay them back.

MICHAEL: We recorded it analog and then transferred to Sony 3348 and then we mixed there as well. We've been saying recently that we miss that whole sort of mode of recording where you go into a big comfortable studio and work on the songs and build them as a



The racks at Michael Bacon Studios comprise a variety of tube, analog, and digital processing gear. Shown here are (left side) Sony DRE 777, TC Electronic M5000, AMS RMX-16, dbx 900 rack, Pultec EQH 2; (right) Panasonic SV3700 DAT, patch panel, SPX 1000, two Pultec EQP 1-A, Pultec EQH 2.

group as opposed to the Pro Tools mode where it's broken down pretty much into very tiny pieces.

It seems that recording in computers is the future. How do you guys feel about that? **KEVIN:** Pro Tools is a fantastic and very helpful tool and yet at the same time when we play live, as a band in the studio or during rehearsals, we really like the feel. The grooves that come out of that and the excitement that comes out

Grab Some Soul

"I think the MSS-IO sounds amazing. It's very hi-fi and open and sweet, but it's not sterile and boring. It's got fidelity, but it's got a lot of character and a lot of soul. It brings things forward in the track. Most of the music I tend to do is rock or alternative, so hi-fi can be a bad word that means characterless, but this is hi-fi with soul."

Joe Chiccarelli

Producer/mixer/engineer, Joe Chiccarelli loves the Natural Sound of the Martech MSS-IO mic preamp; "I'm totally blown away by the realism and detail." His recent use includes sessions with Elton John (vocals), Kronos Quartet (strings), Tim Easton (vocals, acoustic and electric guitars), and Tracy Bonham (drums).

Free Report: Discover why only Natural Sound truly captures the soul of the performance. For the full story on the MSS-IO, call or visit us on the web and request report EQ23.









(800) 582-3555 or +1 (626) 281-3555

455-10



6



1151 W. Valley Blvd, Alhambra CA 91803 USA

www.martinsound.com

Fax +1 (626) 284-3092

Studios of the Stars



The Bacon Brothers make use of an array of vintage and not-so-vintage gear. On the left side of this rack, there's a Lexicon PCM 70, two UREI LA-3A, and a Fairchild 670. On the right, a TC Electronic Fireworx, an API 550B lunch box with four modules, a Pye Limiter, and a TC Electronic Finalizer, Aphex Compellor, and John Hardy two-channel M1 mic preamp.

of that — it becomes less about putting a lot of layers or overdubs and more about having one sound that comes out of a bunch of musicians playing together. That's how I'd like to record our next record. We'll see how that goes...we'll probably end up back in Pro Tools doing everything. [*Laughs*.]

Don't you think there's room for both analog and Pro Tools to co-exist in the studio?

KEVIN: Pro Tools is very seductive. You can walk in, and in a very short amount of time you can get pretty amazing sounding things. But I would like to see us go back to the way we really started playing, which was sitting around in a room and playing live.

You've written and played music together for more than 20 years. I know being a studio owner, Michael spends a lot of time in the studio. Describe your studio experiences Kevin.

KEVIN: I'd spent almost no time in the studio at all before The Bacon Brothers first record. It was a totally new place for me. I always compare it to if you've done a bunch of theatre, you're an actor, and you do the same thing. But it's that first day you walk onto a movie set, you're like, "Oh my God, what the

Studio Stats

CONSOLE: TASCAM M3700 automated console RECORDERS: Otari MX 80 two-inch 24-track, Ampex ATR 102 two-track, Panasonic SV series DAT [4], TASCAM CD recorders [3], Digidesign Pro Tools Mix Plus [3], 888/24 I/O [5] MONITORS: Genelec 1031A, Yamaha NS-10M, Tannoy PBM 6.5, Auratones OUTBOARD: Fairchild 670, Teletronix LA 2A [2], LA 3A [2]; UREI LA 4A [2], Universal Audio 1176LN [2], PYE Limiter [3], RCA BA6A, Neve 33609, SSL G384, Aphex Expressor [2], 320 Compellor; dbx 903 [2], 902 [4]; Greg Hanks BA 660, Pultec EQP 1A [2], EQH 2 [2], MEQ-5 [2]; GML 8200, API 550b [4], TC Electronic Finalizer MICROPHONE PREAMP: Neve 33115 [2], 33114 [2], API 312 [8], John Hardy M-1 [2], Telefunken V 76 [2], V 72 [2] MICROPHONES: Telefunken ELA M 251 [2], Neumann M 50, U 47 [2], M 269, U67, SM 69, KM54 [2], KM53 [2], U 87 [2], FET 47; AKG C12B [2], C12B [2], D12; Sennheiser 421 [2], 441; Shure SM 57 [4], SM 94 [2], SM 7; Coles 4038, RCA KU3A EFFECTS: Sony DRE S777 [two engines], EMT 250, EMT 140 with remote and Martek upgrade, AMS RMX 16, TC Electronic M 5000 [two engines], Fireworx; Lexicon PCM 42 [2], PCM 70; Yamaha SPX 1000, dbx 120 XP, Roland Dimension D, RE 501 Chorus Echo; Maestro Echoplex INSTRUMENT AMPLIFIER: Marshall 50-watt plexi, 4x12 cab: Mesa Boogie Dual Rectifier, Orange 50-watt amplifier, 4x12 cab; Vox AC50, AC30; Fender Deluxe Reverb, 59 Bassman; Gibson Falcon, Ampeg SVT, 8x10 SVT cabinet; Leslie 122

(Special thanks to Jamie Lamm for assistance with this list)

hell is this?" It's a totally different world with different kinds of demands and a different way of performing. I felt like on the first record I was really kind of overwhelmed and sort of thrown by it. I just let Michael and the guys and Rob Galbraith lead the way.

Now I feel a lot more comfortable in the studio. Besides the three records, we've also done many demos and I even record stuff at home. I really like it actually. It's like being on a movie set, which is a very comfortable place for me to be.

What gear do you have in your home studio?

KEVIN: I have a thing called a PSO2, which is made by Zoom and it costs about \$250. [*Laughs.*] It's got three tracks and another track that you can use one of the pre-programmed bass and drums on. You kind of build the songs with that first. It's got a built-in mic and I just overdub on that. You can take it on the road too.


When I first started recording demos I used a basic \$100 keyboard, it was almost like a toy. [*Laughs*.] I just needed a DAT player then and push a button and then play along with it on my guitar. When I work on songs I like to have some kind of beat because it gives me ideas about the way the song's going to feel and it helps when you only have a guitar. So my home gear is really down and dirty. It's really just a writing tool.

When The Bacon Brothers go into to the studio to record, what are some of your must-haves?

MICHAEL: I've spent so much of my life in the studio that I'm pretty much used to anything. I would say being in the studio with people that I feel really comfortable and have enormous respect for the musicianship, pretty much outweighs the gear. Luckily the guy I share studio space with is a total gear freak. He has one of the most amazing microphone collections and he's got every vintage limiter.

KEVIN: I like a big bottle of water and I don't like it too bright if I'm doing vocals. That's pretty much it.

Michael you forged a career fronting the '70s folk-rock band Good News, and then moved into composing for film and television,



Curtis works with 240 bands....

SURE, MOST GUYS COULDN'T HANDLE IT. BUT CURTIS OWNS A DEQ830 – the only eight-channel, 30-band 1/3-octave digital graphic EQ with an interface so fast it feels (and looks) analog. With 100 user programs and 100 curve templates, setup's a snap whether it's the fifth club this week or a complex installation.



And 24-bit 1/4" TRS connectors plus digital I/O keep the audio studio-ready, all in an amazingly affordable and compact 1U rack. Of course, sometimes real men need just two channels . . . that's where the DEQ230 and DEQ230D (with digital I/O) come in. Now if only musicians were so easy to control.

For more information visit www.alesis.com, or call 310-821-5000 for a product line brochure.




Studios of the Stars

earning an Emmy for your score for the documentary *The Kennedy's*. Kevin your credits include singer/ songwriter/guitarist/director and as one of the most prolific screen actors of our generation. What do you consider yourselves first and foremost?

MICHAEL: Musician — because I think that's really the way you survive and try to make a living in creating music. You really have to have a good sense of thinking of yourself as a musician. There's also a lot of daunting challenges because if you do consider yourself a musician you're putting yourself up against Leonard Bernstein and Igor Stravinsky and all these amazing musical minds.

If I call myself a musician, I should be able to do what all those people do. And on the other side, the music I was brought up with, the exquisite simplicity of American folk music and the acoustic guitar, the possibilities of one person, what they can do sitting down with a



Distributed by NeumannUSA • One Enterprise Drive • Old Lyme, CT 06371 Phone: 860-434-5220 • Fax: 860-434-3148 • Canada: Tel: 514-426-3013 • Fax: 514-426-3953 e-mail: info@neumannusa.com • www.neumannusa.com Visit the True Systems website: www.micpreamp.com



A seven-foot Yamaha grand piano is one of the highlights of the tracking space at Michael Bacon Music. The studio also features an array of Gibson, Fender, Taylor, and Silvertone guitars and amps from Marshall, Orange, Mesa Boogie, Vox, Gibson, and Ampeg.

song and an acoustic guitar is also a huge challenge.

When I first moved to New York, I gave up being a singer/songwriter because I had a family to support. When Kevin and I put the band together that brought back all that other side of me that I had to give up; so I consider myself a really lucky person. One of the things we're real excited about is we have a gig next weekend at the first place we ever played eight years ago, just Kevin and I. We've been working our asses off trying to figure out how we change what we do into a duet situation from a six-piece band. The other thing I'm looking forward to is we're shooting a high-definition video of an upcoming live concert at the John Harm Center for the Arts in Englewood, New Jersey. The Bacon Brothers will be on DVD!

KEVIN: I guess if somebody asked me what I consider myself my first response would be I'm an actor and my second response would be I'm a songwriter. I like to be able to do as many things as possible. My daughter and I built a really nice igloo this weekend, so I'm also an igloo builder! You've been writing songs since age 10 Performing them since age 15 Recording every chance you get .

DON'T YOU DESERVE OASIS[®]?

Look, there are plenty of other CD manufacturers out there that claim to be cheaper than us. And some that probably are. But we've never heard a competitor claim to be better than us. Once you've worked with Oasis, you'll know why.

If you have a CD that needs replication, we invite you to call us at (888)296-2747, visit oasisCD.com, or shoot an email to info@oasisCD.com.

But only if you're looking for the best.



The trusted name in disc manufacturing.

toll-free (888) 296-2747 tel (540) 987-8810 fax (540) 987-8812 email info@oasisCD.com web oasisCD.com 12625 Lee Hwy. Box 214 Sperryville, VA 22740



Oasis reviews received masters using RepliChe kto protect against piracy. 96% customer approval rating as of 11/1/02

> Where do you want to take your music?



BX8 Studio Reference Monitors

- 130-watt bi-amped design
 - 8-inch mineral-filled LF drivers
 - 1-inch silk HF drivers
- Acoustic Space Control
- magnetic shielding
- custom ports for extended lows

BX5 Studio Reference Monitors

- 75-watt bi-amped design 🍝
- 5.25-inch mineral-filled LF drivers 📀
 - 1-inch silk HF drivers 🍝
 - Acoustic Space Control 🔇
 - magnetic shielding 🍝
- custom ports for extended lows <


Add an SP-8S Subwoofer for Surround Sound

- 120-watts dedicated bass power
- 8-inch mineral-filled LF driver in custom bass-reflex cabinet
- Adjustable crossover (30-180Hz)
- Stereo Bass Management
- works with any monitors

Today's compact recording setups allow you to make music anywher you want. As a result, you need monitors that adapt to any wor environment. That's just what Acoustic Space Control allows in our ne world-class BX8 and BX5 reference monitors. Since a monitor's bas response can change depending upon proximity to walls, this contrisection allows you to easily optimize performance-whether you need 1 put your Studiophiles on stands, on a shelf or in the corners. You can also compensate for room characteristics like reflective surfaces and anomalie in mid-range and bass response at the flick. Acoustic Space High Freq. Mid-Range Low Cuto of a few switches.

The Studiophile series is also designed to let you take your music to ne dimensions with surround sound so you can mix for today's home theat environments. The Studiophile SP-8S active subwoofer with stereo bar management adds low end that you can really feel to any stereo pair. An the minimal size, weight and price tag make it easy to add more BX8s BX5s to round out a complete surround sound system.





Soft Synth Special

Welcome to the Soft Machine

n May 23, 1997, a small Swedish company named Propellerhead Software released a program called ReBirth. I'm sure they had no idea that their moment of inspired whimsy would change the musical world.

ReBirth was a software emulation of Roland's TR-808 drum machine and TB-303 Bass Line instruments long out of production, but coveted by dance music enthusiasts. The sound was the same,

the front panels were the same, the controls worked the same. But they lived on a computer screen, not the physical world.

Roland, to their credit, correctly took this as an homage, not infringement. . . and the idea of creating software versions of classic instruments was on its way. Native Instruments followed up with an uncannily accurate emulation of the Hammond B3, Minimoog emulations hit the market, Steinberg brought the PPG Wave 2.2 back to life, and classic instruments from the past once more breathed life into contemporary music.

But soft synths are also about innovation, not just emulation. Nemesys GigaSampler laughed at RAM limitations by streaming long samples from hard disk. Cycling '74 and Sound Quest made the software synth equivalent of Lego blocks, so inspired users could build their own synths. Instruments with no hardware precedents, such as Steinberg's Plex, started to emerge. Companies even produced soft versions of their own hardware, such as the Access Virus and recently, the Akai VZ8.

As faster, more powerful computers became more affordable, the trickle of instruments became a flood. Propellerhead delivered ReBirth's follow-up, Reason, and jaws dropped around the world at the brilliance of a virtual studio that lived in software. Digidesign gave soft instruments a hardware boost in their TDM environment. Meanwhile, a new generation of instrument designers created public domain programs of astonishing depth — programs such as Glenn Olander's Crystal (Green Oak) and René Germán Ceballos's Triangle II (rgc:audio) proved that not only can you get something for nothing, you can get a *lot* for nothing.

Instruments started sprouting multiple outs, the DXi standard defined a native instrument protocol optimized for Windows, and parameters became easier to automate. Sample libraries turned into plug-ins, and plug-ins turned into sample libraries. MIDI delay became a thing of the past, as data jacked in directly to the data superhighway of high-speed computers, rather than through a pokey serial port to a pile of parts.

Now we've come full circle: hardware boxes host plug-ins, and fader boxes bring hands-on programmability back to software. As the yin and yang of hardware and software converge, devices such as CreamWare's Noah, Manifold Labs' Plugzilla, and Open Labs' eKo hardware devices dedicated to running plug-ins — point the way to a new direction for software synthesis.

Not all is rosy, though. Petty thieves who distribute "cracked" software threaten the survival of companies who have no real protection against people without a conscience. Conflicting "standards" force engineers to re-work the same plug-ins for different platforms, rather than concentrate on new product development. And as operating systems evolve, some — maybe most of today's instruments won't be able to run on the platforms of the future.

But the soft machine is here to stay. Debates about whether they sound as good as "the real thing" fade as even the detractors realize that soft synths can perform tricks that hardware synths can't do, and probably never will. 200 virtual knobs don't cost a lot; 200 real knobs do.

At one time, you brought instruments to the studio. Now, at least for keyboards, instruments can live in tracks, not racks. Control signals flow through an invisible central nervous system within computers, not on patch cords linking isolated islands of hardware. And music, manifesting itself as a torrent of numbers floating along the pins of integrated circuits and the conduit of an edge connector, now lives in a new environment where the physical world has ever-diminishing power to limit the human imagination.

Welcome to the soft machine. — Craig Anderton

PRODUCT VIEWS Soft Synths At NAMM

Compiled by Craig Anderton

(As part of this issue's special section on software synths, Product Views concentrates on significant soft synth news from the 2003 Winter NAMM show. The complete NAMM report will appear in next month's issue.) tremolo, syncable delays and LFOs, and envelopes with modulation input for all stages. Other features include MIDI learn/forget modes on all parameters, recorder module with start/stop input for cutting perfect loops, and aftertouch support. <u>www.</u> <u>applied-acoustics.com</u>



Akai. The VZ8 software-based sampler is a VSTi (Windows) and an Audio Unit (Mac OS X) implementation of the hardware Z8 Performance Sampler. Featuring up to 24-bit/96 kHz performance, 64 voices for each instance and 16 virtual audio outputs, the VZ8 can trigger samples from RAM or stream from disk. It offers over 30 filter types; a modulation matrix routes up to 35 control sources to over 50 targets. Eight virtual Q-Link controls enable real-time performance control. Sounds can be loaded from Mac/PC hard drives, or using the ak.Sys disk browser, directly from Akai sound library CD-ROMs inserted in your computer's CD-ROM drive. www.akaipro.com

Applied Acoustics Systems.

Tassman Version 3 is now crossplatform compatible (OS 9.x, OS X.2, W i n X P / 2 0 0 0 / M E / 9 8 S E ; MAS/VST/DXi; ASIO/DirectConnect). It features 50 new instruments that cover analog, acoustic, and hybrid types. An integrated browser allows drag-and-drop access to instruments and other program elements; new modules include sequencers, filter models, compressor, dedicated Arturia. The Modular System 3C emulates the original Moog modular synthesizer. Supported plug-in formats are VST, DXi, MAS, RTAS, and HDTM; it works with Windows 95/98/ ME/2K/XP, Mac OS 9.X, and OS X.2 or higher. Its complement of modules includes nine oscillators, three filter slots, six ADSR envelopes, and many more; unlike the original. polyphonic operation is possible.

www.arturia.com

BitHeadz. In addition to OS X support in stand-alone mode, **Unity 3.0**, **Phrazer 2.0**, and **Phrazer LE** will support Audio Units in a future update . . . **Unity Synth Expander 1** (\$199) includes six plug-ins: FM-1 eight-operator FM synth, BR-1 brass physical modeler, EP-1 electric

piano modeler, GL-1 glottal/vocal physical modeler, VS-1 vector synth, and WS-1 wave sequencer synth. They can be brought into Unity Session, Unity DS-1, Unity US-1, or into sequencers as a plug-in... PC Version 3.0 of Unity Session, Unity DS-1, and Unity AS-1 will support Win 2K/XP. <u>www.bitheadz.com</u>

Cakewalk. The **Project5 Soft Synth Workstation** (\$429) includes five instruments, nine effects, sequencing, pattern generation, automation, etc. For more information, see the First Look in the January 2003 *EQ*. **www.cakewalk.com** **CreamWare.** The Noah hardware host for software synthesizers now includes the following instruments: Minimax (Minimoog emulation), B-2003 drawbar organ emulation, Vectron Player (based on the Prophet VS vector synthesizer), Lightwave wavetable synthesizer with 128 waveforms and modulation matrix, and Six-String, which models string characteristics with exceptional realism. <u>www.creamware.com</u>

IK Multimedia. SampleTank2 includes three different synthesis engines: traditional resampling, pitch shifting/time stretching, and the Stretch engine, which offers independent control over basic sound components like intonation, tempo and frequency spectrum. Redesigned synth functionality provides control over up to 64 parameters, and a loop sync feature automatically resyncs loops to the host tempo, with independent pitch/formant control. Other features include a new zone control, mix panel, expanded effects section, 256voice polyphony, and enhanced audio file import. www.ikmultimedia.com

MOTU. The Mach 5 is a surroundcapable sampler for Windows/Mac OS 9/X that can play and transpose 5.1 surround files in real time, and add multichannel effects. It handles up to 24-bit/192 kHz audio (WAV, AIF, SDII), imports Akai, SampleCell,



HALion, EXS24, Pulsar STS, Gigasampler, Kurzweil, Roland, and E-mu samples, and is compatible with MAS, VST, RTAS, HTDM, Audio Units, and DXi. All parameters can be controlled and automated via MIDI. www.motu.com

Native Instruments. Intakt (\$199) is a cross-platform sampler designed for rhythmic loop playback and manipulation. It automatically syncs to tempo, includes a library of loops from Zero-G and East West, and can export a MIDI file for manipulating the loop's "groove" in a host sequencer. The Beat Machine function opens REX files that already contain marker information: the Time Machine does real time stretch/compress. It imports WAV, AIFF, REX1 and REX2 files, Gigasampler, Akai, HALion, EXS, Battery, and Kontakt instruments; supported interfaces include VST 2.0, MAS, DXi, ASIO, Soundmanager, FreeMIDI, OMS, Audio Units, Core Audio, and RTAS... Kompakt (\$199) ships with a 2 GB sample library and can import Kontakt, Gigasampler, HALion, EXS, Akai, and other common formats. It also streams from disk and provides integrated effects, up to 256 voice polyphony, and supports the same interfaces as Impakt...Reaktor 4 (\$499), an upgrade to NI's modular instrument construction kit for VST/DXi/Audio Units, is compatible with all major interface standards and Windows/Mac OS 9/X. It includes the Pro-53's anti-aliasing oscillators, several new filters, and can perform real-time granular effects such as freezing and scattering. Its instrument Library includes dozens of instruments; effects include multi-band compressors, spatializers, surround reverbs, and vocoder...Vokator (\$299) is a vocoder effect plug-in and vocoderbased synthesizer that features a dual-oscillator design; its granular sampler can independently control a sample's pitch and time. A full range of modulators are routable to any of the synthesizer's or sampler's parameters. It supports VST, MAS, Audio Units, DXi II, ASIO, Soundmanager, and Core Audio...Reaktor Session (\$249) features Reaktor 4's audio engine and core instrument library (synthesizers and resynthesizers, samplers and beat-loopers, groove and drum machines, surround and other effects), as well as access to NI's online instruments library. It supports VST 2.0, Audio Units, and DXi. www.native-instruments.com

Ohm Force. The Quad Frohmage Melohman's Pack consists of two plug-ins: a synthesizer that produces new sounds from existing materials, and a quad filter for further soundshaping. It supports RTAS and VST on Mac OS 9.x and PC, and RTAS, VST, and Audio Units for Mac OS X. www.ohmforce.com

Open Labs. eKo (\$1,995 to \$5,200, depending on configuration) is a keyboard-based instrument that hosts VST plug-ins and instruments. In addition to a standard AGO keyboard, there's an internal modem (and QWERTY keyboard) for net surfing to download upgrades and sounds, interchangeable control surface slots, power management system that keeps the system going during power interruptions, 15-inch LCD screen, near-zero latency, and operation based on standard Windows XP and Linux operating systems. Very cool. www.opnlabs.com

Propellerhead Software. Reload

(free to registered users, otherwise \$49) is a utility program for Mac OS X and Windows XP that allows Reason and ReCycle users to load Akai S1000/S3000 sound disks. It can load complete Akai programs and samples, including keyboard mapping and parameters, into the NN-XT as well as samples (including looping) into the NN-19 sampler and ReDrum...**Digidesign** will incorporate **ReWire 2**, allowing Reason instruments to show up in the Pro Tools environment. <u>www.propeller</u> <u>heads.se</u>

Roland. VariOS is a hardware/software system; the VariOS module handles all processing, and is controlled via USB using bundled software. The first software bundle, V-Producer for VariOS, can independently manipulate pitch, time and formant, add effects, and build audio-based arrangements — in real time, and without CPU drain. The VariOS module is updatable via PC card. <u>www.rolandus.com</u>

Sound Quest. Infinity 2.05, a virtual device creation program, contains 390 modules for making audio and MIDI instruments, which you can then load in to hosts as a plug-in. Infinity 2.05 supports DXi, VSTi, VST, DirectX 8.0 and MFX; however, it also accepts DXi, VSTi, VST, DirectX 8.0 and MFX plug-ins as modules, so existing soft synths and effects can serve as components for larger plug-in devices of your own design. The package includes a collection of 40 synthesizers, three drum kits, and over 60 audio processors; it supports control automation within itself and host programs. www.squest.com

Steinberg. The D'Cota synthesizer (\$249.95) incorporates three types of synthesis: analog, spectrum, and wave impulse; an effects section offers delay, distortion, modulators, and three oscillators with more than 60 waveforms for frequency, pulse width, and ring modulation. D'Cota is eight-way multitimbrał with four stereo outputs. www.steinberg.net

Synapse Audio Software. Orion Platinum, a virtual studio for Windows 95/98/ME/NT/2K/XP with ASIO/MME compatibility, includes 10 instruments (synths and drum machines), 27 effects, mixer (with parametric EQ, VU meters, FX sends, inserts, etc.), and supports synth and effect plug-ins (VST, DX, VSTi, DXi, and ReWire). The boxed version includes a 600 MB library of presets and samples; Orion can also load Akai S5000/6000, SoundFont2, and Kurzweil patches. www.synapseaudio.com



IT'S A WRAP(PER) Soft synth "wrappers" let different soft synth standards live in peace

By Craig Anderton

Ithough the cross-platform VST 2.0 protocol is the dominant standard for software instruments, there are several others including MAS for MOTU's Digital Performer, RTAS for Pro Tools, and DXi for Windows-based programs, such as Sonar. Although a program that follows one protocol theoretically can't accept instruments following a different one, there is a workaround: The wrapper.

A wrapper "wraps" a software translation layer around an instrument that fools the host into thinking it's compatible. An analogy is like going to a fancy restaurant and not being let in because you don't have a proper suit and tie. So you "wrap" yourself with the right clothes, and as if by magic, you're restaurant-compatible.

A CASE HISTORY

Because Sonar adopted the DXi standard after VST 2.0 was firmly entrenched, support was slow in coming, which made the need for a wrapper crucial. As a result, Sonar is a great program for investigating how wrappers work, and what you can expect in terms of performance. These experiences translate roughly to using any type of wrapper, such as VST wrappers for Digital Performer.

The two wrappers I've used with Sonar are VST-DX Adapter by Fxpansion and DirectiXer by Kirill Katsnelson. Both have been around for a while, and while both work, at least with my system VST-DX Adapter seems more solid with soft synths. Trial versions are available at <u>www.fxpansion.com</u> and <u>www.</u> tonewise/directixer.com and they're easy to de-install, so you can evaluate them without fear.

HOW VST-DX ADAPTER OPERATES

Wrapper programs generally need to

know where to look for plug-ins. As Cubase SX is also installed on my computer, a folder for VST plug-ins already exists, so I direct the wrapper to find its plug-ins there. If you haven't installed any VST hosts, you'll need to create a folder for VST plug-ins.

With VST-DX Adapter, you invoke a configuration program that allows several options. It can automatically scan the folder you selected, then creates a list of available plug-ins Manually configuring plug-ins may let you circumvent limitations. For example, sometimes a plug-in will fail to load, and although it will show up on the list of plug-ins, will not be recognized as a soft synth. If you go in manually and specify that the device is indeed a soft synth, VST-DX Adapter takes your word for it, and the plug-in then loads properly.

DirectiXer needs to have plug-ins entered manually, which gives you a chance to customize each entry as you assign plug-ins. VST-DX Adapter automates the process more, although everything is editable, should that be necessary.

HIT PERFORMANCE, OR PER-FORMANCE HIT?

Although you might expect perfor-

VST plug-in	Enabled	Install as [DXi N	ew!	
Noise Gate OhmBoyz_vst2win Peak Master phatmatik PhatmatikProVST Plex PPG Wave 2V Predatohm_vst2win Pro-52 Pro-52fx Pro-53fx PSP_VintageWarmer Puncher SampleTank Spektral Delay Spektral Delay Mono StereoEcho	Y Y Y Y Y VST Plug-In halion Enable as D Configure as Do not interco Force stereo Use fixed-siz	DXisynth ept NRPNs operation	C (C (C) Editor	Details nal MIDI contr Off Controllers NRPNs size (X) 775 size (Y) 580	

Fig. 1: VST-DX Adapter allows manually adjusting several important instrument parameters.

along with data about them. You can also select individual plug-ins manually, and edit characteristics unique to the programs (Figure 1). For example, Steinberg's HALion sampler opens up with a compact "macro" window; when you access larger pages, the window may remain limited to the macro size. In VST-DX Adapter, you can specify a fixed editor size (in pixels) to accommodate the larger pages. mance issues, "wrapped" programs work amazingly well. In fact, some VST plug-ins running under a wrapper offer functions not available in DXi plug-ins. However, there are nonetheless instances where a plug-in just won't work properly. For example, there was one HALion rev that didn't work with either wrapper, although previous and subsequent revs worked just fine. Also, sometimes certain features



I n my office, a simple mistake can cost me plenty-in both time and money. With all the equipment I've got, I can't waste time searching for the right cable or the last master tape.

OTT

That's why I use the P-Touch PT-2300 to keep me on track.

It's compact enough to fit in a drawer, and because the labels come in lots of colors and sizes, it's versatile enough to identify everything-like my sound board, master tapes, cables, reels, even schedules and invoices. I can even connect it to a PC for fonts and graphics.

And since P-Touch labels are laminated, they'll stand up to almost anything: late night coffee spills, scratches, hot amps-and all the other stuff that I call business as usual.

So now, instead of spending time tracking down dead mics, I can focus on what's really important-a great mix.

P-Touch systems – the perfect office labels, wherever your office may be. Enter the P-Touch

People Contest and tell us how your P-Touch helps you organize your office. We want to know.

"MY NAME IS AL. THIS IS MY OFFICE."

www.ptouchpeople.com

Available at Staples, OfficeMax, Office Depot and other fine retailers. www.brother.com 1-877-4PTOUCH

> 2002 Brother International Corporation Bridgewater, NJ + Brother Industries Ltd., Nagoya Japan World Radio History

Electronic Labeling Systems

P-Touch[®] Electronic Labeling Systems create industrial strength and standard adhesive-backed, laminated labels to organize virtually anything.

- Laminated tapes: Water, abrasion and heat-resistant to resist stains, scratches, scuffs and radiant heat from equipment
- Industrial adhesive tapes: Adhere up to two times stronger than standard laminated tapes
- "Fluorescent" tapes: Eye catching, bright labels for easy color-coding and visibility
- Security tape: Leaves evidence of tampering if the label is removed



IT'S A WRAP(PER)

Instrument	Format	ArmP	Menv	Aenv	Mrec	XMC
DreamStation DXi2	DXi	N	Y	N	Y	Y
Edirol VSC	DXi	N	Y	N	Y	Y
Emagic EVP73	VST	Y	Y	Y	N	N(1)
Fxpansion DR-008	DXi	N	Y	N	N	Y
Green Oak Crystal	VST	Y(2)	Y(3)	N	N	Y(3)
NI B4	DXi	N	Y	N	N	Y
NI B4	VST	Y	Y	Y	N	Y
NI Battery	DXi	N	Y	N	N	Y
NI Battery	VST	Y	Y	Y	N	Y
NI FM7	DXi	N	Y	N	N	Y
NI FM7	VST	Y	Y	Y	N	Y
NI Kontakt	DXi	N	Y	N	N	Y
NI Kontakt	VST	N(4)	Y	N	N	Y
NI Pro-53	DXi	N	Y	N	N	Y
NI Pro-53	VST	Y	Y	Y	N	Y
ReValver SE	DXi	N	Y	N	N	N
Rgc Audio Triangle II	DXi	N	Y	N	N	Y
Steinberg HALion	VST	N(5)	Y	N	N	Y
Steinberg LM4 MII (6)	VST	Y	Y	Y	N	N
Steinberg Model-E	VST	Y	Y	N	N	Y
Steinberg Neon	VST	Y	Y	Y	N	Y
Steinberg Plex	VST	Y	Y	Y	N	Y

1. This should have worked with MIDI controllers, but seemed to work only with NRPN automation.

2. No parameters showed up, but checking "select all" allowed choosing and programming them.

3. Parameter values follow the envelopes, but controls don't reflect these changes (although they change colors to show they've been tied to external control).

4. No parameters showed up in the Arm

aren't handled correctly, like when you try to arm an instrument for automation and instead of seeing a tidy list of parameters, there's a blank window or gibberish.

Furthermore, no wrapper can translate VST variants that are keyed to a particular program. For example, Cubase SX's A1 synthesizer won't work in other other VST hosts, let alone with a wrapper. Thankfully, though, problems are the exception rather than the rule.

MULTIPLE OUTS OR OUT WITH MULTIPLES?

Both wrappers can recognize instruments with multiple outputs, which is new to Sonar 2.0 (Sonar 1.0 handled stereo only). But because of backward compatibility and other issues, Sonar 2.0 allows two ways to install soft synths. Parameter check list, and checking "Select All" didn't choose them.

5 .A list of parameters appears, but doesn't work for parameter automation, and envelopes can't be created in the audio track. MIDI controller-based automation works, bowever.

6. Generally slow graphic response — you get the feeling it's working hard to do automation, even though the sound is okay.

■ Right-click on an audio track's FX bin and select the instrument, then assign a MIDI track's output to drive it. This approach allows only stereo outs. However, it is the only mode that allows using an instrument as a signal processor (*e.g.*, the filter and effects section of Native Instruments' FM7).

■ Go Insert > DXi Synth > and choose the instrument you want to insert. This installs the synth in the "Synth Rack View," and presents an options screen that allows choosing "All Synth Outputs," which will create an audio track for each instrument output (you can also specify just the main synth output, which is typically stereo). In this case, the instrument resides in the synth rack and has an associated audio track, but the track's FX bin doesn't have an instrument in it. With DXi instruments, the Insert approach works best. But with VST instruments, unless you require multiple outputs, load them into the FX bin. This way, right-clicking on the instrument's name will usually bring up a list of parameters that can be armed for automation (Figure 2). When you arm parameters and click on the toolbar's Record Automation icon, you can move the on-screen controls corresponding to the armed parameters, and their motion will create editable track envelopes in the audio track.

Unfortunately, this particular automation option isn't possible with DXi synthesizers (although it does work well with automatable effects, including VST effects run through a wrapper).

WELL-ARMED

Sometimes, though, there won't be a list of parameters (just boxes), or there may be a blank window. In this case, select "Arm All" and you may be able to automate parameters anyway. However, as today's virtual synths may have dozens of parameters (or more), arming them all might slow things down to the point where you think you have a 25 MHz 386 processor running the show (when you're done, be sure to select "Disarm All").

When arming parameters doesn't work, note that you can also right-click in the audio track itself (go *Envelopes* > *Create Track Envelope* > *click on instrument name*), and then create envelopes for editing specific parameters. However, this is a non-real-time process.

Sometimes you can even combine these approaches. Steinberg's Neon may be old and basic (it's still one of my favorite plug-ins, though), but it works like a champ with VST-DX Adapter (Figure 3). You can add envelopes for parameter control in the Audio track, the MIDI track, and even record MIDI control signals from an external fader box.

Note that DXi devices *can* be designed so that control motions are recorded as MIDI data in the MIDI track driving the instrument. Although this is the case with the DreamStation DXi2 and Edirol VSC

included with Sonar, few other DXi instruments have this capability. However, there's an easy, and in some ways better, workaround: if a DXi device responds to external MIDI controllers (many, if not most, do), use an external MIDI fader or control box (*e.g.*, Peavey PC-1600X, Event EZ-Bus, etc.) to change the parameters in real time using hardware, and record this as MIDI data in the MIDI track.

AUTOMATION RESULTS

Wrappers make it easy to play notes, but the real test comes with automation. The table on the facing page shows the results when automating several instruments using VST-DX Adapter. (Overall, DirectiXer didn't work as well with the soft synths, but does offer a talent VST-DX Adapter doesn't: the ability to record control motions for some VST instruments into MIDI tracks, as NRPNs. This allows loading VST instruments into the Synth View to partake of the multiple outputs, yet still enjoy flexible automation.)



Fig. 2: Right-clicking on the Pro-53 instrument name in Track 3 brings up a list of automatable parameters.

MonitorMAX

Stereo Monitor Controller

Here's what each column heading stands for:

Format: Either DXi or VSTi. ArmP: "Y" (yes) means you can

PanMAX

Automated Surround Panner

load the instrument into the FX bin, right-click, and choose the controls whose motion you want to record in real time.

Menv: Stands for MIDI Track Envelope.

VuMAX

Surround VU Meters

RecordistMAX

Recorder Monitor System

MultiMAX EX Multiformat Monitor Controller ForMAX Surround Monitoring Formatter

Do Pro Audio Without A Console



A Surround DAW Isn't Enough

Realize the full potential of your DAW with a MultiMAX EX surround monitor controller. Work in LCRS, 5.1, 6.1, 7.1, and more. Mix against multiple surround premixes. Check downmix compatibility. Monitor external processing. Adjust monitor level. Mute, dim, solo and trim four speaker systems. Get MultiMAX EX and take your DAW to the MAX.

MonitorMAX™

Stop Shouting Through The Glass!

Wouldn't it be great if your stereo DAW had talkback, cue and monitor control? MonitorMAX empowers your standalone workstation, adding console-like features. Independent monitor and cue select for ten stereo sources, separate level controls, alternate speakers, optional integration with MultiMAX, and of course, talkback. Your only shouting will be for joy.

Mix in Surround with MultiMAX EX. Work in stereo with MonitorMAX. Add both to your workstation for the surround console of the future.

Get our free report, "Surround Sound Secrets"

Call, or visit our website for info on MAX Solutions and ask for report offer EQ21.

ManagerMAX Surround 5.1 Bass Manager BalancerMAX Surround 5.1 Systems Interface CheckMAX Surround Alignment & Diagnostic Tools



Maximize Your Potential MAX Surround Solutions

Martinsound Martinsound

(800) 582-3555 or +1 (626) 281-3555 1151 W. Valley Blvd, Alhambra CA 91803 USA Fax +1 (626) 284-3092 www.martinsound.com

µPannerMAX

Surround 5.0 Panner

FilterMAX Surround 0.1 LFE Filter

IT'S A WRAP(PER)

If "Y," you can right-click in the instrument's MIDI control track, and create envelopes to control parameters. **Aenv:** This works with instruments where you can arm automation parameters. "Y" means you can right-click in the instrument's audio track and create envelopes that modify particular parameters. Note that as you drag the envelope, the



Fig. 3: The audio track contains two envelopes for parameter control; the MIDI track contains two more, as well as a controller curve from a MIDI fader box's output.

MOST OF THE TIME, YOU CAN FORGET AN INSTRUMENT IS BEING "WRAPPED," AND USE IT AS YOU WOULD AN INSTRUMENT IN A HOST'S NATIVE FORMAT.

controlled parameter's knob, switch, etc. will follow the envelope value. An existing envelope will be overwritten if you Arm Parameter and do new control motions.

Mrec: If "Y," you can manipulate knobs on the instrument, and the motions can be recorded in the instrument's associated MIDI track.

XMC: This stands for external MIDI control. If "Y," then you can feed in external MIDI control signals that manipulate the instrument parameters, which can also be recorded in the instrument's MIDI track to provide automation.

Also see the notes below the chart.

Clearly, different instruments respond in different ways to automation. Some methods work better than others, although this is partially a matter of choice. Personally, I often use M-Audio's Oxygen8 with soft synths, because I can play notes and tweak knobs at the same time. Of course, those who aren't as much into real-time control might prefer using envelopes.

IT'S A WRAP

Although we've dwelled on some of the differences and limitations involved in using wrappers, and focused on Sonar to keep things simple (you'll find similar issues with other programs, however), in practice wrappers work very well — especially if you don't feel compelled to load up every public domain plug-in you've ever found on the net. Most of the time, you can forget an instrument is being "wrapped," and use it as you would an instrument in a host's native format.



less ohms. more aahs.

K240 STUDIO HEADPHONES



K141 STUDIO HEADPHONES

AKG's K240M and K141M headphones are industry standards. Now, the newest members of AKG's legendary headphone family have arrived, the K 240 Studio and K 141 Studio.

Our new XXL transducer offers stunning frequency response, 55 ohm impedance provides louder and better sound than ever before, and a plug-in cable makes storage and field service simple. Want to know more? Visit an AKG dealer today and register to win free AKG gear at AKGUSA.com.

AKG Acoustics, U.S. 1914 Airpurk Center Drive Nashville, Jannasson 37217 Ph. 615-620-3800 - Fr. 615-620-3875 / akgusa.com - akgusa@harman.com

Big Bounce = Happy CPU Convert soft synths to hard disk tracks to lighten your CPU's load

By Craig Anderton and Mitch Gallagher

ven the most macho computers can't run a sophisticated hard disk recorder along with loads of processor-hogging virtual effects and synthesizers. One solution lies with using separate DSP hardware to host soft synths; that way, the main processor doesn't have to take a big performance hit. But a more universally applicable option is to convert a soft synth's output into a hard disk track, which consumes much less CPU power than a virtual instrument.

The general idea is that you solo the instrument and the MIDI data that

feeds it, while muting all other tracks. Then, you invoke the pro-"bounce to gram's "export" audio" or audio function to create an audio track. This may appear automatically within the program as another track, or as an exported file, which you then need to import.

At this point you can turn off the instrument, or remove it completely (if needed, save any modified patches before doing so). However, be sure to keep the MIDI track that drove it. A MIDI track consumes almost no CPU power, and if you decide to edit the soft synth track later, no problem --- Instantiate the synth, drive it with MIDI, make your tweaks. re-bounce, then remove the synth again. It's also a good idea to include the soft synth patch name (or number) in the audio track's name, in case you want to re-visit this sound later for tweaking purposes.

Following are step-by-step instructions for converting soft synth tracks into audio for Cubase SX/Nuendo, Sonar, Logic Audio, and Pro Tools. Note that as you are basically mixing down audio, you can mix down more than one soft synth at a time, and these can include any processing from audio plug-ins. Also note that if your digital audio sequencer of choice doesn't support this style of track bouncing (Digital Performer, for



Fig. 1. The VST Instrument and MIDI Track driving it have both been soloed; the audio is being checked for distortion prior to bouncing.

example, doesn't send MIDI data during bounces), you can still bus the output of the synth to another track and record it.

CUBASE SX/NUENDO

1. In the VST Mixer, solo both the VST instrument track and the MIDI track that drives it (Fig. 1). Set all effects, enables, sends, etc. as desired.

2. Use the locators to set up the right and left boundaries of the area you want to bounce to a hard disk track.

3. Play the area to be bounced, and check that neither the instrument nor master meters hit overload. If so, trim levels at the MIDI track or instrument track (or the master out), as needed, to get the level as close as possible to 0.

4. Once the levels are correct, go *File > Export > Audio Mixdown.*

5. A dialog box appears where you can enter the file name, file

type, destination, attributes, whether to include automation and effects, etc. Enter the desired values then click on *Save*.

6. Cubase renders the track to hard disk.

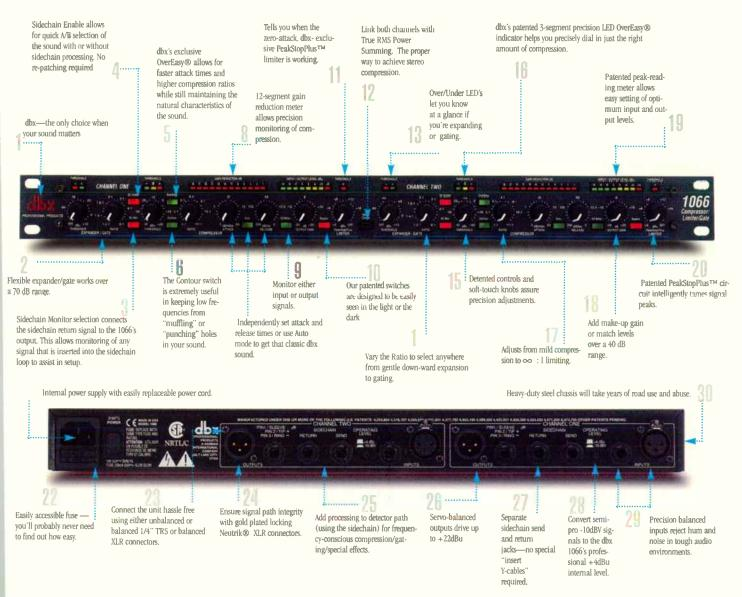
7. Select the track where you want the audio to appear, and place the cursor where you want the audio to begin. (In the Nuendo Audio Mixdown dialog box, you can set the program to automatically import the audio into a new track. If you do so, steps 7 and 8 are unnecessary in that program.)

B. Go *File* > *Import* > *Audio File*, navigate to the file, select it, and click on *Open*. Check the desired parameters in the Import Options dialog box (usually the defaults are fine), then click on OK. The file will appear starting at the designated location.

SONAR

 Select the range you want to bounce by dragging across the desired

dbx Just Sounds Better!



dbx compressors have been the standard in signal processing for over thirty years. After all, our processors are in daily use all around the world with major touring companies, world class recording studios, radio and television broadcast facilities and anywhere else that audio professionals ply their trade.

Why do the best ears in the business time and time again turn to dbx for their processing needs? Maybe it's because we invented the modern day compressor. Perhaps it's because we have over 30 patents to our credit. It could that our technology like OverEasy and PeakStopPlus won't be found in any other compressor. However, we think it's because dbx just sounds better.

It's no wonder that countless gold and platinum albums have used

dbx processing and that eight out of the top ten U.S. tours use dbx each night because their sound is too valuable to trust to anyone else. But don't take our word for it, head on down to your local dealer today and hear for yourself why dbx just sounds better.

dix/s industry-standards: 19830. and 29830.





For more information contact us at: (801) 568-7660 Fax (801) 568-7662 • www.dbspro.com • 8760 S. Sandy Parkway, Sandy, UT 84070 USA

A Harman International Company



Visit us online today to find your local GC Pro account manager for direct access to the broadest range of new & vintage gear available!

GUITAR CENTER PROFESSIONAL



It sounds like it costs more than \$2000, not \$795. I've NEVER heard a \$795 DAC that sounds as good as this Benchmark. It has definitely established a new price/performance ratio. I ve never heard a \$2000 DAC that sounds as good with jittery sources. None, period."

Boh Katz - Mastering Engineer - Digital Domain, Orlando, FL

The two-channel DAC1 is perhaps one of the more significant recent advances in digital-audio conversion technology

It provides some of the finest digital-to-analog conversion through 96-kHz, and will play back 192-kHz with a 48-kHz analog bandwidth. The performance of the DAC1 is unrivaled THD+N is an astonishing =108 dB measured at -3 dBFS, at any playback frequency, at any sample rate, with any degree of input jitter. You can now hear detail that was previously masked by jitter induced artifacts. If the recording was exceptional you'll hear it, if it wasn't you'll hear that as well. The secret? *UltraLock* TM technology

The DAC1 is essential equipment for any location that requires uncolored monitoring. Locations such as mastering and recording studios, broadcast facilities and even high-end home audio environments. The price? An unbelievably low \$795. Call today and experience what is certainly one of the finest DACs in the world.

Senchman

BENCHMARK MEDIA SYSTEMS, INC. 800-262-4675 www.BenchmarkMedia.com

Big Bounce = Happy CPU

region in the time line above the tracks.

2. Solo both the track containing the soft synth audio and the related MIDI track that drives the soft synth. In the track view, control-click on both track numbers so that their backgrounds turn blue (Fig. 2).

3. Make sure the meters for the instrument's audio track *and* the bus it's feeding are both visible. Play the tune, and check that neither the track nor bus meter hit overload. If so, trim levels as needed to get the level as close as possible to 0.

4. Once the levels are correct, go *Edit > Bounce to Track(s).*

5. Enter the desired destination track number, as well as the source bus (*e.g.*, the audio bus fed by the instrument). You can leave all the Mix Enable boxes checked.

6. Click on *OK*, and Sonar creates a hard disk audio track from the instrument output at the specified destination track number (if this is a track that already has audio, the new audio will just "land" on top of it, and *not* overwrite it. The audio can then be dragged elsewhere).

7 For convenience, I generally drag the bounced data into the instrument's corresponding audio track.

LOGIC

1. Select the range you want to bounce by dragging across the desired region in the time line above the tracks.

2. In the Audio Mixer, solo the Audio Instrument track containing the soft synth and the MIDI data that drives it.

3. Play the song, and make sure that the levels are okay, both for the Audio Instrument track, and for the outputs/busses it's feeding. If necessary, trim levels to get as close to 0 on the meters as possible.

4. In the Audio Mixer, go to the Output object the Audio Instrument track Is feeding. Click the Bnce (Bounce) button on the lower right part of the Output object. The Bounce dialog box will open.

5. Set the parameters (bit resolution, file format, dither, etc.) for the output file as required.

6. At the bottom of the bounce dialog box, you're given two choices:



Fig. 2, Measures 1-9 have been selected for bouncing; Track holds the instrument (Editori VSC), Track 2 the MIDI data that drives it, and Track 3 is the resulting audio mixdown.

Bounce, which writes the soft synth output to a file on your hard disk, and Bounce & Add, which does the same thing, then automatically loads the resulting files into Logic's Audio window. I generally use Bounce & Add as it saves having to manually load the files back into Logic. Click the one you want, name the file, then click Save.

✓- If you used Bounce & Add, open the Audio window, and drag the new files to the appropriate audio track(s). If you used Bounce, open the Audio window, and go Audio File > Add Audio File. Locate and select the desired file(s), click Add, then click Done. The files will appear in the Audio window, and can now be dragged to audio tracks in the Arrange window.

PRO TOOLS

1. Select the range you want to bounce by dragging across the desired region in the time line above the tracks in the Edit window.

2. Solo the track containing the soft synth and the MIDI track that drives it.

3. Play the song, and make sure that the levels are okay, both for the soft synth track, and for the outputs/busses it's feeding. If necessary, trim levels to get as close to 0

on the meters as possible.

4. When you're happy with the levels, go *File > Bounce to Disk*.

5. In the Bounce to Disk dialog, set the parameters (bit resolution, file format, etc.) for the output file as required — be sure that you set the right audio output source (this defaults to the main stereo outs, which works fine in most cases).

G. In the Bounce to Disk dialog box, you're given the option to *Import After Bounce*, which writes the soft synth output to a file on your hard disk, then automatically loads the resulting files into Pro Tools' Audio Region List. I normally use this option as it saves having to manually import the files back Into the Pro Tools session. When you're ready, click *Bounce*. Set the location where you want the bounced file, name it, then click *Save*.

✓. If you used Import After Bounce, go to the Audio Region List and drag the new files to the appropriate audio track(s). If you didn't use Import After Bounce, go to the Audio Region List and go Audio > Import Audio File. Locate and select the desired file(s), click Add, then click Done. The files will appear in the Audio Region List, and can now be dragged to audio tracks in the Edit window. ★



THE STORM SYNTH RACK Add a synth rack to your Mac/Windows VST host for \$99

By Craig Anderton

rturia's Storm is an all-in-one studio, but it can also serve as a ReWire device or VST instrument. For those unfamiliar with Storm, it's a "studio construction set" with slots for four instruments and three effects, as chosen from a roster of 11 instruments: analog bass line synth, modeled bass, two tone generators optimized for chord generation, five drum sets each with different "kits," polyphonic synthesizer, and a fun "scratching" module with two virtual turntables. (Storm's two additional "recording" instruments are somewhat redundant with a VST host.) There are also ten effects - chorus,

compressor, distortion, dual delays, flanger, low pass filter, reverb, ring modulator, sequencer filter, and vocoder.

Storm can ReWire into hosts such as Cubase, Logic, Live, etc. (it also works with Sonar if you have a VST "wrapper"). However, as Storm isn't a ReWire 2 device, you can't control it from the host's sequencer — which you can when used as a VST instrument.

APPLYING STORM

Here's an example of how to set up Storm as a VST instrument, using Cubase SX. Hit F11 to call up the VST Instruments window, and insert Storm. Storm automatically grabs five output buses: one for each of the four main instruments, and a "primary" (master) bus. These show up in the VST Mixer.

As Storm loads with patterns for the various instruments, you should

hear them play if you click Play on the Cubase SX transport. (Note that if you're using Sonar, you must define some sort of region before Storm will play, as pressing "Play" on Sonar starts triggering Storm's pattern generators. If there's no area to loop in, the pattern generators get frustrated.)

In the host mixer, bringing up the individual instrument faders and the primary bus causes comb filtering. When using the multiple outputs, I use the primary bus only for adding in effects, which is easy to do. Each instrument has three effects sends and "dry." Dry sends the output to the master bus, so just keep all dry controls down. The effect outs dump into the master (but note they also have send controls, so that effects can feed other effects before going to the master). The master slider then becomes a master effects return control.

MIDI FUN

Although Storm is pattern-oriented, you can clear an instrument's pattern and play sounds via MIDI. Right-click on the blank part of an instrument, select MIDI configuration, check On, and choose the desired channel. Specify that channel in the host MIDI track's Ch parameter (Out should be set to Storm). Set the instruments to different channels, and use the track's output channel assignment to select the one you want to play (or don't channelize the out, and change MIDI channels on your master keyboard). You may want to create additional MIDI tracks so there's one for each instrument.

Ctrl-clicking on a Storm instrument knob lets you specify an external MIDI controller (the learn mode makes this easy). I generally use the controller



The upper left shows the MIDI tracks driving various Storm instruments. Moving clockwise, note the corresponding faders in the MIDI mixer, VST Instrument window where Storm is called up, VST Audio mixer (note the five audio channels containing Storm's audio), and finally, the complete Storm instrument.

Attention Computer Geeks:



We're introducing a new mixer with features you'll appreciate.

Don't take it the wrong way—we have more than our share of computer nerds here at Samson. That's why the new MDR 8 is more than just a great sounding 8-channel mixer. For one, it features our exclusive **Hard Disk Mode**. HDM is an independent monitoring bus that eliminates latency when tracking to a PC. You will find it nowhere else. You'll also find transparent sound, high quality mic preamps and 24-Bit DSP effects that sound so real, you'll actually want to use them. At just \$229*, the MDR 8 mixer costs less than most peripherals. And the geek thing? Take it from us. You'll get used to it.



For more info on MDR Series mixers save your work, close your DAW window and checkout www.samsontech.com

©2002 Samson

THE STORM SYNTH RACK

knobs on my M-Audio Oxygen8, but any fader box will do. If you put the host into record, it will record the control signals, which automates Storm's sound on playback and is indeed a Good Thing. (This is in addition to the parameter automation that's built into the drum boxes, which requires no automation from the host.)

Depending on the host, you may also be able to create control envelopes. For example, I often create envelopes in Sonar's MIDI tracks. Parameters aren't correlated to controller numbers, but you can just Ctrl-click on the Storm parameter you want to control, and it will show the existing assignment, which you can enter in the "create envelope" dialog box. Don't forget that Storm's effects parameters and sends are also automatable.

STORMY WEATHER?

Storm likes CPU power, and was originally intended as a stand-alone instrument. Although I've experienced solid operation with Sonar using Fxpansion's VST-DX Adapter (and



simply bounce tracks to haro orsk audio if the CPU starts complaining) as well as with Cubase VST, operation with Cubase SX has been hitand-miss — sometimes it works just

Arturia's Storm is an All-in-one Studio, but it Can also Serve as a Rewire device Or vst Instrument.

fine, sometimes a few restarts are needed to get things working. To be fair, though, SX is still on Version 1, and compatibility problems are likely to be sorted out over time.

Storm does work well with SX as a ReWire device, although you can't control it with the SX sequencer using ReWire is mostly for playing back compositions and loops created in Storm within the Cubase SX environment. However, you can then take advantage of Cubase's processing, EQ, and level automation to add useful variations. One quirk is that I've needed to use Storm's transport and not SX's, even when running Storm as a slave.

Overall, Storm represents tremendous bang for the buck — either as a VST instrument, ReWire device, or stand-alone loop mojo creation device. Download the demo version (Windows or Mac, including OS X) at <u>www.arturia.com</u> and give it a spin, especially if you're into creating groove-oriented music. 💥

TANOY

100

20 kHz


50 kHz

0 Hz

They once thought the earth was flat too.

In the beginning, man thought the world was flat. Man can still say the same about today's mixes falling off at 20 kHz. Tannoy's Wideband¹¹² technology is designed to provide the extended high frequencies demanded by modern program material and sources such as DVD, SACV and DVD Audio. Wideband¹¹² not only resolves the fine detail of high frequency notes, but also effectively enhances the listening experience at lower frequencies. Join the brave new world of monitoring with Tannoy's active Ellipse 8 for the Wideband¹¹² experience.

Go to our website to find out more about Wideband™ technology.



TANNOY NORTH AMERICA INC • PHONE: (519) 745-1158 • FAX: (519) 745-2365 • DEALER ORDER HOTLINE: (FAX) 1.800-575-7081 LITERATURE HOTLINE: LITPLEASE@TANNOYNA.COM • E-MAIL: INQUIRIES@TANNOYNA.COM • WEB SITE: TANNOY COM

Unth Special S

PLUGGO 3: SYNTHIFY YOUR MAC Pluggo 3 adds a plethora

of VST soft synths to your Mac

By Craig Anderton

B ased on the Max/MSP development kit, Cycling 74's Pluggo has become a staple for adventurous Mac musicians by offering an astounding collection of tools that ranges from utilitarian to downright inspiring. Version 3 adds 21 VST plug-in instruments; given the list price of \$199, and the fact that you also get a ton of processors, this is a helluva deal. (In the context of this special section, we'll look at only the instruments — but the signal processing plug-ins are hotties, too.)

Pluggo runs on Macs as humble as a 604e running System 8.6; as of this writing, an OS X version is due soon. It supports VST 2.0, MAS, RTAS, and can sync to the host tempo with VST 2 and MAS.

AUTOMATION

When I tested Pluggo with Cubase VST, processor automation worked as expected. Although instruments can't be automated similarly, a huge number of instrument parameters respond to MIDI controller data from an external hardware box, "virtual control panel" that you create within the host program, or controller envelopes you draw in the host. This is important, because creative tweaking can make even simple, everyday instruments such as drum machines sound alive.

THE INSTRUMENT ROSTER

Pluggo calls these "essential instru-



Pluggo used to be only about signal processors, but no more: version 3 extends its toolset with a useful, low-cost collection of VST/MAS/RTAS-compatible soft synths.

ments, but some essentials — such as sampling — are missing. No big deal, though, because all the instruments have some degree of Inspiration Factor. Following are thumbnail descriptions.

Analogue Percussion has four identical sound generators, each with two multi-waveform oscillators, and breakpoint envelopes for overall amplitude, pitch, and noise. There are also controls for pitch envelope depth, noise master volume, envelope scaling, etc., and each sound is triggerable over a one-octave range. The end result: four very electronic percussive (and if desired, melodic) sounds.

Additive Heaven has eight adjustable sine wave partials and a master ADSR envelope. Weird harmonics produce bell-like tones; use octave-related partials for tone wheel organ effects.

Analogue Drums is seven standard drum sounds, with various controls.

Bassline is a single-oscillator, TB-303 type sound with sub-bass and filter, LFO, and ADSR envelopes for filter and amplitude.

Deep Bass is a step sequencer with sliders to change filter cutoff and pitch. Pitch settings offset the pitch compared to incoming MIDI notes. The bass controls are the usual suspects: cutoff, resonance, envelope level, attack, decay, glide, etc.

Filtered Drums has eight drum sounds, each with tune, attack, decay, pan, volume, and a button to send the output through a three-mode filter. This can produce an awesome 909-type kick drum.

Big Ben Bell is an FM synthesizer variation that does just bell sounds.

Easy Sampler loads one sample and plays it back. The sample can be looped, tuned, and processed through an ADSR envelope. Not exactly earth-shaking, but responds to MIDI control.

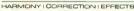
Flying Waves is an X-Y controller that changes pitch and volume of the internal sound generator (or load an external file) — think "software theremin."

FM 4-Op gives those cool FM sounds (clangs, glorps, and other rude sounds); it includes multiple algorithms, laid out in front of you with graphic envelopes.

Vocals on target?

MIC PRE ► MULTIVOICE HARMONY ► PITCH CORRECTION ► HARMONY HOLD[™] ► COMP & EQ ► TC EFFECTS

VOICEWORKS





VoiceWorks has multi-voice harmonies so realistic you can solo them, our acclaimed transparent pitch correction, and fat automatic double-tracking. VoiceWorks includes superb TC Electronic effects and our latest innovation - HarmonyHold[™] which lets you freeze your backing harmonies while you sing over them. Try VoiceWorks at your nearest TC-Helicon dealer.

With VoiceWorks your vocals are on target to hit the mark.

Features

- Superior mic preamp with phantom power, XLR and 1/4" inputs
- TC Electronic Compression and EQ
- Natural, humanized 4-part HybridShift™ harmony with Just and Tempered Tuning
- Lead-voice doubling and thickening
- Proven automatic harmony generation and chord recognition logic
- New HarmonyHold™ processing
- Transparent Pitch Correction with special live performance mode
- TC Electronic tap tempo delay
- Pristine TC Electronic Reverb
- Full MIDI implementation
- 24-bit, 44.1 and 48kHz processing

Just want the basics? Check out VoiceWorks' little brother. Quintet comes with a mic pre, superior 4-part harmony and a great TC Reverb. It's affordable and it sounds great.

Quintet





LEARN MORE BY VISITING:

TC ELECTRONIC INC. USA 10 (605) 373 1828 [FAX] (805) 379 2648

PLUGGO 3: SYNTHIFY YOUR MAC


Harmonic Dreamz is another partialbased synth with 16 partials, detuning, and tremolo.

Laverne is a simple subtractive synth whose interface is simply sliders. It doesn't respond to MIDI controllers, and the response is slow — several public domain synth plugs on the wob are better.

Lofi Drums has three kits: 707, 808, and 909. There are 13 drum sounds, each with Tune, Decay, and Volume, which feed a master section with filter. The samples are 22 kHz, 8-bit types...hence the name. Moving Waves is a unique Pluggo thang, with four oscillators, two LFOs (each pans between an oscillator pair), two high-cut filters, an X-Y matrix controller for changing the LFO range bias, multimode filter (the usual low/hi/bandpass responses), and envelopes for both the filter and envelope. The basic result is moving, animated sound that fulfills the same kind of musical vibe as an arpeggiator.

PGS-1 is a synth with three oscillators, two multi-mode filters, four envelopes, two multi-waveform LFOs, two post-filter VCAs, overdrive and

Between the Dark and Light The Grateful Dead Photography of Jay Blakesberg



Hardcover, 208 pages, 900 + color and B&W photos, ISBN 0-87930-723-4, \$35.00

Special Collector's Limited Edition also available. Visit www.backbeatbooks.com/bdl for details. "It's glorious to have those kinds of moments in a form other than an audio recording — to have a visual record of the sound, in addition to the people and the places."

-Phil Lesh, from the foreword

his photographic history presents an incredible array of images that capture the musical, cultural, and personal magic of the Grateful Dead on- and offstage. An irresistible 25-year visual journey, it showcases more than 900 rich color and blackand-white photos-hundreds never before seen. From photographer Jay Blakesberg's travels following the Dead in the late 1970s, to his intimate studio and home portraits in the '80s and '90s, Between the Dark and Light is a compelling view of an unparalleled pop culture phenomenon whose ripples will resonate for years to come.

Available at fine book and music stores everywhere. Or call toll free (866) 222-5232.



6600 Silacci Way • Gilroy, CA 95020 USA Phone: (408) 848-8294 • Fax: (408) 848-5784 E-mail: backbeat@rushorder.com • Web: www.backbeatbooks.com Distributed to music stores by Hal Leonard Corp.; to bookstores by Publishers Group West. EQ0304

World Radio History

delay, and five mod wheel routings. There's some overdrive within the various stages, so the sound has some grit — but you can convert dirt to truly edgy with the overdrive control. The bad news: no response to external controllers.

Qsynth has an oscillator, modulatable by LFO, that drives three resonant filters. You can get some truly wild sounds and stereo imaging with this one; if avalanches were made out of sound and relatively polite, they'd sound like this.

Quick Drums has eight drum sounds, each with pan, volume, and trigger. There are several useful kits the usual 707/909, but also "dirty" 909 and 808 kits, two "modular" kits with less conventional drum sounds, an HR-16 kit, and a "strange days mix" kit that combines multiple drum sounds.

Shape Synth has two detunable oscillators that feed a waveshaping module, followed by a filter/ADSR and VCA/ADSR. It's great for sustained sounds — work the wave shape control with the mod wheel for evolving, moving pad sounds.

Wavy Waves plays back a 16-step sequence of waveforms. The overall sound can be processed through a filter and amp, each with an ADSR, and there's the ubiquitous LFO. This one left me scratching my head as to exactly what was going on, but it made cool rhythmic effects, and it seemed that any time I turned a control something new and interesting came out.

White Grains is a granular synthesizer that slices a waveform into what seems like little pieces, puts them in a blender, selects "puree," then sets off tiny explosive charges within the blender to add further mayhem. Or at least that's a sound I got. Translation: thumbs up.

Xmod Synth, is an analog modeled synth with three oscillators, two LFOs, two envelopes, and noise generator. All of these are available as modulation sources, which can feed the filter frequency or vary any of the oscillator's FM or pulse width inputs. It creates rich, modulated sounds with lots of animation and motion.

That's quite a list, and these instruments are a lot of fun. Pluggo is available as a download, so check it out; at \$199, it's hard to go wrong.

If We Had To Pick One Word To Describe KRK's New E8T Monitor, It Would Be...



"More"

You're looking at a monitor that takes your mixes as seriously as you do. With its impeccable accuracy, technical superiority and remarkable imaging, the new E8T has all of the heart and soul of the legendary E8, only now, there's even more to get excited about. Like KRK's new Titanium Oxide dome tweeter for extraordinary high frequency detail and clarity. The high temperature voice coil and optimized venting alignment of the woofer gives you incredible bass extension and dynamics without compression. And, as far as power goes, the E8T has a 260 watt Class A A/B discreet bi-amp design with separate 24dB/octave filters and a delay for seamless driver integration and dispersion.

More you say? Okay, the E8T's high frequency attenuation control allows for perfect integration into a wide array of

listening environments. An inert MDF enclosure with optimized geometry virtually eliminates diffraction and resonances. We even matched the driver and systems to within 1dB for imaging that is simply unparalleled.

More performance, more power, more of what you're looking for in a monitor. So, if you're serious about your mix, the E8T is seriously worth your investigation.

Still want more? Then visit us on the web at www.krksys.com or see your local KRK dealer.



KRK... The Authority in Powered Sound

Contact us at www.krksys.com or 805 584-5233

THE SAMPLE LIBRARY AS INSTRUMENT

They're more compatible — but are they more expressive?

by Craig Anderton

he sample library is a great idea — but how do you deal with compatibility for different sample formats? If you create a Red Book audio CD, will people be industrious enough to rip the sounds, trim them, and loop them? If you use the ancient Akai S-1000 format, will it be translated properly?

Those questions give sample developers headaches, but now there's an alternative: meet the "sample-library-as-instrument."

The trend started with IK Multimedia's SampleTank, a VST plug-in with a huge assortment of useful sounds. If you wanted, say, a cello, you didn't fire up a sampler, load the cello sound, then feed the outputs into your DAW: you just inserted the plug-in into a compatible host, and dialed up the cello.

When SampleTank became popular enough that it turned into yet another format, it seemed like a return to "format wars." But IK produced SampleTank LE, a "lite" sample playback engine sample producers could include with their sounds. Thus, although sounds could play on SampleTank, if someone didn't have it, they could use the LE "shell" instead.

The UVI engine, created by Ultimate Sound Bank, powers both the PlugSound series and the Spectrasonics virtual instrument series. However, implementations vary; for example, Spectrasonics' Atmosphere instrument allows complex lavering, and pushes the instrument aspect more deeply than the PlugSound instruments, which are more "plug-and-play." In fact. Spectrasonics eschews the term "sample library," regarding their "core sounds" more as elements to be

combined and modified rather than just played back.

At Winter NAMM, two new contenders appeared: the Modular Virtual Instruments from Yellow Tools, and a collaboration among East West, Zero-G, and Native Instruments to produce libraries that use NI's Kompakt and Impakt engines for playback. Although Impakt is loop-oriented, it's not the option: Bitshift Audio's only pHATfactory 001 (see review, page QQ) marries a loop library to the pHATmatik PRO loop playback/modification engine.

HOW FLEXIBLE?

Plug-ins have several advantages compared to hardware samplers: lower cost, polyphony limited only by your computer, and faster loading time. However, they're often less flexible with respect to programmability, particularly regarding modulation options (although there's a trend toward greater control). For example, SampleTank has four real-time and/or MIDI-triggerable controls, but these are "hard-wired" to particular parameters. (SampleTank II, just announced, gives much greater access to editable parameters.) However, many users find cost-effectiveness and sonic variety more important than extensive programmability.

TYPICAL PRODUCTS

Let's look at some representative products; all the ones listed here have web-based authorization procedures. They require copying the data over to your hard drive, so you'll need a high-capacity drive if you plan to install several of these types of instruments. You'll also need a lot of RAM, as these don't stream from disk. Please note that the following aren't meant as comprehensive reviews, but merely provide an overview of the features and prices you can expect from these new types of instruments.

Sonic Reality OmniSynth

If you're living in DAW-land but miss that General MIDI set in your old hardware synth, here's a soft replacement that uses the VST/MAS SampleTank LE engine. The interface is obvious, and the sounds themselves — which range from useable to superb — fill their roles as "all-purpose-usefulstuff." There are three folders of sounds: a pro set, an "economy" set with slightly smaller programs for less



RAM usage, and a folder of 44 alternate sounds (42 instruments and two drum kits); there's also a bonus CD with more sounds.

Four effects slots draw from the 27 different effects, of which seven can sync to the host BPM. Four "tweak" knobs per program (which generally control attack, release, filter cutoff, and fine tuning) can be tweaked, automated, or accessed with external MIDI controls.

While the sound programming options are limited — I often wanted to tie filter cutoff to velocity or aftertouch, but couldn't — the effects are surprisingly adjustable. However, although the playback engine is important, sounds are the bottom line. OmniSynth delivers the equivalent of a very high-quality General MIDI ROM set for \$129. (www.esoundz.com, www.ikmultimedia.com)

USB PlugSound Hip Hop Toolkit

The UVI engine used in USB's PlugSound instruments has separate envelopes for filter and amp, as well as an LFO (this is slated to sync to host tempo in future updates) with



TRILOGY TOTAL BASS MODULE

ACOUSTIC · ELECTRIC · SYNTH



ILIO Entertainments PO Box 6211 > Malibu, CA 90265 tel. 818.707.7222 > fax. 818.707.8552 Exclusive distributors

THE SAMPLE LIBRARY AS INSTRUMENT

four possible destinations, several filter types, pitch controls, velocity curve, and filter controls (cutoff, resonance, key follow, and envelope amount). However, MIDI control is limited to an additional filter, where you can tweak or automate cutoff and resonance. This filter structure is unusual but cool: moving from center to left lowers a lowpass filter cutoff, while moving from center to right raises a highpass filter cutoff.

The sounds are what you would expect from a hip-hop toolkit — a combination of "construction kits"



(loops and elements) at various BPM, individual loops for instruments such as bass, guitar, keyboards, etc., as well as several "playable" instruments including vinyl



Disc Makers ElitePro1™

Winner of the 2003 EQ Blue Ribbon Award, Best Duplicator

The ElitePro1 automated CD-R/DVD-R duplication and printing system comes with everything you need to start duplicating right out of the box.

- The only duplicator with a built-in Intel[®] PC with monitor, keyboard, and mouse preloaded with Windows[®] XP and all necessary software.
- Includes one 48x CD-R or 4x DVD-R drive. Easily expands to a two-drive system as your need increase.
- Large 125 disc capacity for high production runs.
- A remote user can send work to the ElitePro from any computer on your network.
- The longest warranty in the industry three years on robotics, one year on drives, and free lifetime technical support.



Call 1-888-800-4046 for your FREE Duplication Systems Catalog.

DISC MAKERS®

7905 N. Rt. 130, Pennsauken, NJ 08110 • www.discmakers.com/eq4

FX, hits, guitar, keys, and the like. As with most of these instruments, choosing sounds works by going to a hierarchical menu, so you don't have to deal with the "needle in a haystack" problem. The price is certainly right: \$99.95. Distributed by Ilio (www.ilio.com).

Spectrasonics Trilogy

Stylus (reviewed October 2002) was the first Spectrasonics virtual instrument, followed by Atmosphere, which was originally intended as the ultimate pad creation instrument but grew beyond its initial charter. Both combine great-sounding samples with enough programmability to generate truly unique sounds; much of the info in the Stylus review applies to all the Spectrasonics instruments.

Trilogy (\$349), the latest, is pure bass — electric, acoustic, and synth.



The samples sound as good as, or better than, any bass samples you've heard — period. Although Trilogy uses the UVI engine, there are several additional capabilities compared to the PlugSound instruments: the ability to layer patches and edit each layer independently, alter the mix between the layers, and respond to MIDI continuous controller commands for all significant parameters.

Several basses are available in different sizes (some of the bigger ones are hundreds of megabytes) but even the "lite" ones sound great. Realistic string release sounds for the acoustic basses add to the realism, as does a "true staccato" mode that places sustained notes on the left of the keyboard and staccato notes toward the right. Alternating between the two options gives far more realistic effects with repeated note attacks. If you need bass, you don't really need to look further. Distributed by llio (www.ilio.com).



The Ultimate Production Tour

PRO TOOLS

Join Digidesign for an exciting one-day event featuring Digidesign's most potent, mix-friendiy software yet: Pro Tools 6.0.



Discover how the new and enhanced functionality in Pro Tools 6.0 software including OS X support, DigiBase file management, beefed up MIDI, Beat Detective 2.0, Session Import flexibilities and much more — enables you to build and perfect your mixes like never before.



Learn how to make your mixes sound better than ever through "tips and tricks" demos that show you the real-world benefits of true power-on-demand. Find out how Pro Tools 6.0 provides you with the ultimate production environment. Visit wvw.digidesign.com/tour and reserve a space now.



Registration is limited, so sign up today!

www.digidesign.com/tour 1.800.333.2137 code 104



5 SOFT SYNTH REVIEWS

when dealing with a synth that is, well, an oddity.

WHAT'S NOT: Polyphonic operation would have been nice. On the other hand, in addition to the authenticity issue, you know that all the CPU power is going to the sounds, not generating lots of notes.

THE VERDICT: This is an aficionado's plug-in. You need to know about synthesis to program it and work your way around the front panel, but there's a level of flexibility not found in most other soft synths, especially when creating effects. If you already have sample playback and polyphonic synthesis covered, and want to branch out into more esoteric territory (or if you once had an Oddity and miss it like an old lover), this plug-in will turn your crank.

COPY PROTECTION: Serial number PRICE: \$129.95 (VST, PC/MacOS and X) CONTACT: www.gmediamusic.com

LinPlug RM F Rhythm Sampler

LinPlug produces a variety of cool plug-ins, but what distinguishes the RM F drum module VSTi is that it's *free*. If you're expecting something cut down and cheap, forget it — this is one useful little plug that far exceeds expectations. **THE VIBE:** There's no wasted space or effort here, it's all quite simple and clean. The graphics are functional but



not spectacular; clearly the effort here went into the feature set. But the more you get into the RM F, the more you find that a lot of attention has been paid to details.

WHAT'S HOT: You can load up two samples (stereo or mono, WAV or AIFF, eight to 24 bits, up to 96 kHz) for the 18 instruments, triggerable over different velocity ranges on the note of your choice. Sample start time and volume trim are also adjustable for each sample, and they can play over any channel. Drums can go to a stereo mix or one of six individual outputs; there's also tune and level controls, as well as several "choke" options — sounds can belong to mute groups, or mute the instrument to the right or left when hit.

All parameters are automatable and controllable via MIDI. The learn function is super: click on the CC button, click on a button, diddle your fader — and just keep clicking and diddling until you're done, with the option to have up to 128 controllers.

Although the RM F can load kits from Steinberg's LM-9 and LM-4, you're limited to two samples per pad. RM F can also import kits from the LinPlug Rupsta alpha, and setups you create can be exported (including the ability to gather together samples from disparate sources into one place).

WHAT'S NOT: It's PC-only for now. There's no processing, such as filtering, bit reduction, etc. However, this is mitigated by the separate outputs, which can feed these sorts of processors. There's no velocity crossfading (only triggering) with overlapping velocity ranges, so you can't really "morph" between sounds. But considering what you get for what you pay, any complaints seem downright petty...so I'll just shut up.

THE VERDICT: If you want a quick, easy, simple drum module, this would be worth actual money — so getting it for free is quite a deal. Want more? The \$29 RM 2 offers pitch and amplitude envelopes, the ability to layer up to 32 samples, unrestricted LM-4 import, solo/mute switches, etc.; the \$59 RM III adds in compression, distortion, and velocity-controlled filtering for each pad, along with other extras and drum kits. When it comes to value, these instruments deliver.

COPY PROTECTION: None PRICE: Free (VST) CONTACT: www.linplug.com

rgc:audio z3ta+

My first encounter with software designer rgc:audio was their free Triangle II synth; with its great sound quality and ease of use, I was hooked. So when I saw some raves on my Musicplayer.com forum about the z3ta+, rgc's new VST/DXi/standalone ASIO-compatible synth, I was definitely interested.

But I wasn't ready for this: six oscillators, 60 waveforms, six user waveforms, oscillator interaction via ring mod/hard sync/FM/etc., dual filters (with individual limiters and 10 filter modes), six morphable LFOs with more waveforms than I care to though, so it's more of a relative indicator), and also, a highly versatile waveshaper for each oscillator. Although it's easy to get started, there's also filendly documentation to help you discover some of the more esoteric features. And the z3ta+ is ideal for recording: limiters are sprinkled liberally throughout for those situations where, say, the filter resonance has gone berserk; there's even a master limiter. Of course, you can bash the limiters really hard for



rgc:audio z3ta+

count right now, eight six-stage envelope generators, 16-row modulation matrix with a few brilliant extras, over 200 modulation controls, lots of effects (with synched modulation tempo)...get the idea? This is a synth programmer's dream, and it's not hard to learn, either.

THE VIBE: The look and feel is totally "pro," with a user inteface synth veterans won't have to think about. There's a clean, inviting aura; the z3ta+ has the vibe of being designed by someone who loves synthesizers, saw no need to limit any aspect of the device's performance, and knows how to write tight, efficient code. The sound ranges from old school analog, to pads corpulent enough to take on a Sumo wrestler, to cutting-edge arpeggiator and stepped patches (with host tempo sync) that slide into a remix so smoothly you'd think they were coated with WD-40.

WHAT'S HOT: There are separate windows for an X-Y controller pad, spectrum analyzer (not calibrated, squashing effects if that's your thing.

The MIDI learn function is particularly painless: any on-screen controller ties to any MIDI controller, and multiple parameters can be assigned to a single controller, or multiple controllers to a single parameter.

WHAT'S NOT: There's no Mac version, and the shaper controls can't be modulation destinations.

THE VERDICT: The zt3a+ doesn't really break new ground; you've seen all of the elements before (even the shaper, albeit in more limited form). But that's not the point. What we have here is sort of like a 21st century Oberheim Xpander, with a thorough implementation and righteous price. This is a monster synth with fantastic sound quality — a few minutes spent with the generous selection of patches will make you a bellever.

COPY PROTECTION: Serial number

PRICE: \$149 (VST/Dxi) CONTACT: www.rgcaudio.com



THE HEMI-HEADS ARE HERE!

"ADK Commemorative Tube Mics are a Gas! We used them with the Cincinnatı Pops Orchestra and our Vocals Really Soared!!"

– Tim Hauser, Vocalist, Mänhattan Transfer

"I use ADK LE Matched Pairs for recording my toms, and two ADK Transformerless for overheads. Warm and accurate, the perfect complement to my sound!"

– Joel Rosenblatt, Spyro Gyra Drummer

"The sound is huge and wide open when tracking vocals. The accurate and transparent sound reproduction, especially on the acoustic grand piano, is nothing short of amazing!"

Dale Sticha
 Piano Tech for Sir Elton John

"I've now used the A-51s on almost everything including vocals, guitars, and drums. They remind me of very expensive German mics I have tracked with before."

 Adam Kasper, Producer/Engineer, REM, Pearl Jam, Soundgarden, Foo Fighters

"We took ADK Microphones on our Christmas tour last year with Jaci Velasquez. The entire band was totally impressed by the sound! From the violins to percussion, ADK covered it all. We will be using these mics again in future tours."

– Jay Lipschutz, FOH Engineer, Jaci Velasquez

THE NEW GENERATION OF ADK MICS HAVE ARRIVED.

Coming Soon:

A-48

Area 51

ST

A LE

🔺 S



MADE IN U.S.A. AEROSPACE-TECHNOLOGY HIGHLY FEATURE-LADEN PSYCHOACOUSTIC DIGITAL AND ANALOG SONIC-IMAGING DEVICES.



800 NE TENNEY ROAD SUITE 110-215 VANCOUVER WA 98685-2832 U.S.A. TELEPHONE: 1-360-566-9400 FACSIMILE: 1-360-566-1282 www.ADKMIC.com Info@ADKMIC.com Marc DeSisto with some of the tools of his trade. Ramsa DA7 digital console, Electrix Filter Factory, Electrix Mo-FX analog DDL, TC Electronic 96k Finalizer, Hafler amp, Focusrite mic preamps, Plex CD writer, Glyph hot swap drive, Mac G4 with Pro Tools, Sony DAT machine, Technics turntable, Yamaha NS-10s

larC

Inside Michelle Branch's Spirit Room

Story and photos by Mr Bonzai

A BELLET

hat goes into the making of a platinum-selling debut album by a 16year-old artist? Good songs, compelling per-

formances, great arrangements, and that elusive quality of superb recording. In the case of Michelle Branch, it was engineer Marc DeSisto who captured the sound, in unison with the artist, producer John Shanks, ProTools dude Lars Fox, top musicians, and three mixers: DeSisto, Chris Lord-Alge, and Dave Way.

DeSisto has been adding his touch to good records for some time, with artists such as Melissa Etheridge, U2, Chris Isaak, Stevie Nicks, and Joe Cocker, to name but a few. Let's take a look inside *The Spirit Room*, Branch's reference to the recording studio.

JeSisto

EQ: How did you get involved in this project?

MARC DESISTO: I've been engineering for the producer John Shanks for years and he called me up.

Marc DeSisto

Were there demos made?

It's funny, but I never heard a note of her early song demos. The songs we recorded had a basic bed of loops, grooves, acoustic guitars and a scratch vocal.

What did you think about as you prepared for recording?

I always have my basic setup. When you go into a new environment, it's peace of mind to know what works and is sonically reliable for yourself.

Once you feel comfortable, then you can present your sound as the starting point and see how it fits in the song you are recording.

You mentioned that things moved along briskly with John Shanks providing a lot of the instrumentation....

Yes, he has a great song sense. As a guitar player, his feel is excellent and tight. He is also

fast when he records — let's buckle up and go! All the rhythm tracks are thick on *The Spirit Room*. His equipment arsenal is a serious selection of vintage guitars, amps, cabinets, and guitar FX pedals. The different tones that scream out of the amps are enormous. He is also quite astute with background harmonies and arrangement parts. That can be an extensive process to record.

Did anything strike you about Michelle's writing, delivery, style?

Being that young and writing these songs is admirable. When she sang we let her go. We only stopped when we needed specific vocal lines or sections from her. She doubled her self really great, and when we would solo the vocals, they were on.

Where did you basic track and could you describe the set-ups?

We recorded at Sunset Sound. It's a studio with history. Some of my favorite records were made there — Led Zeppelin, The Stones, Prince — the list goes on.

My set up: Find a superb place in the room to put the drums. Set up all the musicians so they are all in the same

I ALWAYS HAVE MY BASIC SETUP. WHEN YOU GO INTO A NEW ENVIRON-MENT, IT'S PEACE OF MIND TO KNOW WHAT WORKS AND IS SONICALLY RELIABLE FOR YOURSELF.

room together, Beatles-style. Bass drum: Sennheiser '421 close and a Shure Beta 52 on the outside rim with a drum tunnel — that keeps out cymbals and snare leakage and helps a ton for separation. API EQ's on the inserts. Snare top: Shure '57 with a Pultec EQ, adding alongside an AKG '451 with a 20 dB pad and a '57 underneath, out of phase, all combined to one track.

I like to EQ each microphone separately, so I get the sound from each, then get a blend. With every song each blend of the mics is different, so you're creating this tonality on the instrument. The toms: '421s top and bottom, with Drawmer gates and phase reverse. Hi-hats are AKG '451s or '414s — I sometimes like to combine the top cymbal from one hi-hat with the bottom from another set, to get the right sound for that particular song. Sometimes you want a trashy sound and sometimes you want a sweeter sound.

Overheads, either a pair of [Neumann] U 87s or individual cymbal mics. If I am not getting the impact of the cymbals, I will put '451s on each cymbal. Recently, I found an AKG D-19, the "Ringo" mic. I'll put that in the over-

heads, as well, and with that one you just move it up or down till you hear the honk of the snare drum just right. It adds a great visual touch as well.

For drum ambience, I prefer to have six to eight mics in the room. It's usually two U 87s far, two [Neumann] U 67s closer to the drums and not as high. And a mono [Neumann] U 47 six feet away at my ear height, in front of the drums. A

cheap omni lavalier as a high overhead — that is sweet through the [Empirical Labs] Distressor.

So, with all of these mics, I combine them to 12 tracks. You can make mono tracks, too. I am aware of all the phase shift going on, so my key is mono - I start in mono and stay there for awhile. Then I go back into the studio and move mics around. If a microphone sounds thin, move it a bit and you will hear a big difference. I don't use every mic for every song, because every song is different, with a different tempo. Be creative and when the band is rehearsing, make your blends. Now you are onto creating the ambience of the song. Changing drums and making them fit to the song



Seen around the Pro Tools rig at Sunset Sound are (clockwise from lower left) drummer Vinnie Colaiuta, engineer Marc DeSisto, Design FX general manager Michael May, Pro Tools engineer Lars Fox, DFX systems manager Vernon Harveaux, producer John Shanks, and Michelle Branch.

is cool. It's also better to have too many mics set up than too few on tracking sessions.

Let's talk about the drum sound of Kenny Aronoff and Vinnie Colaiuta.

First off, I have so much respect for each guy I can't wait to get to the session. They can play any beat or cool drum fill. Play to any loop *fagetaboutit*! These guys can play anything. I love watching that come together, learning the song and arriving at this trademark fill or something that is theirs. They play different drums and their configurations are

their own. I like to have all my sounds set up before they arrive. Using a drum tech to play first always helps to adjust initial levels, gates, room phase - that stuff. Once he gets there, he'll make his adjustments and when they warm up I am already getting my sound. I find to get the tone of the drummer, it is best to get it while he is playing, when it's natural. Always record it, as well, and then you can play it for him and yourself and focus on areas you don't have yet. Both Kenny and Vinnie are cool about getting it right. Both guy's are totally accommodating.

How did you interface with Lars Fox, the Pro Tools dude?

Supa Lars. Fast with changes. We work together to create templates for the tunes, the ins and outs, so it's consistent from song to song. Pro Tools is the living new tape recorder of endless options and possibilities — crazy!

Guitar recording — amps, direct, mics?

Yeah, more fun stuff. Okay, hear you are looking at all the goodies. I'll start off with a '57 and a '421 on one speaker. Get a flashlight look through



sound control products have become the standard in the industry by providing superior acoustical control products bundled with tons of FREE expert advice!

Our highly trained acoustical consultants are standing by, ready to custom-tailor a solution to fit your style as well as your budget.

Over the years, tons of famous folks have used Auralex products with spectacular results and rave reviews!



Marc DeSisto

the grille and find the spot on the speaker you like to start with. Maybe add a U 67 or a ribbon mic for close ambience. Go listen to the amp. Retain that sound, then in the control room find the proper phase relationship between the mics, by knocking one of the mlcs out of phase. Find their null spot, go back in-phase, and boom — it should fit right in. If it doesn't, move the mics. As songs develop, change the balance

Who did the arrangements?

That's John mostly. Patrick Warren on Chamberlin strings and cello parts.

Michelle Branch, just 16 years old when this record was recorded. How did she adapt to the studio?

Well, it didn't seem like this was the first record she made. When you meet her she is very cool. Watching her,

MIXING IS A VERY INTERESTING STAGE. YOU ARE ALONE FOR AWHILE, IT'S YOUR INTERPRETATION OF THE SONG YOU'VE RECORDED.

of the mics to fit each one. It's a cool way of "EQ-ing." For compression, I'll have a compressed signal underneath the original. [UREI] 1176s work well, Fairchilds always, if they're around.

For acoustic guitars we went into the Neumann FET 47, on the bus it went to a Pultec EQ, [Teletronix] LA 2A with minimal compression, adjusted accordingly for each song.


Bass considerations?

John [Shanks] played bass, probably a Yamaha bass with old strings and a warm sound. Mostly a passive DI with a Pultec H2 EQ to a Joe Meek compressor. Occasionally we used an Ampeg B15, and I like Electro-Voice RE-20s, Pultec, LA-2A. Hard to beat. you appreciate her talent and what was going on with her music as it came to life. She was open to the process, you might say. With that, you get very little resistance. Her vocal mic was an FET 47 with a Millennia mic pre, to an LA-3A. For her guitar, we set up an acoustic guitar station. FET 47, a Neve mic pre to a Pultec EQ to an LA-2A. I had a '451 mic set up, too.

Special tools of yours, processors, mic pre's?

My equipment rack follows me: Distressors, Focusrite mic pre's, BBS EQ, envelope filters, analog delays. An additional assortment of mics, too. I record with Universal Audio 2610 mic preamps — they're great on snare mics and with '57s on guitars. I use both new and old stomp boxes. They

WHO REALLY CARES HOW THE MUSIC SOUNDS?




* Today's pop stars succeed or fail on the strength of their videos. It's all about sex appeal and mass marketing. It's eye candy, with a music track. * Unless, of course, you happen to be smarter than the average monkey. Early on, you discovered music through your ears, and not your eyes. Which is why you should know about Ex'pression Center. When it comes to sound recording and production, this is the place of higher learning. * We take a more evolved approach. You get your Bachelor's Degree in Sound Arts in just 2 years. And you graduate with skills that will enable you to work in virtually any studio in the world. * To find out more, just click on our web address. Discover why education at E.C. sounds a whole lot better than the rest.

DIGITAL ARTS EDUCATION • EMERYVILLE, CA 1-877-833-8800 WWW.EXPRESSION.EDU

EXPRESSION Center for New Media






"I've never heard anything better in a ribbon microphone than Royer's new R-122, ever! Something happened when they put that amp and larger transformer in there and this has become my new favorite ribbon microphone. I always use ribbon mics for their warmth and sweet high frequency response characteristics, but there is something truly unique about the powered R-122's sound quality. My pal Omar Hakim was bouncing off the walls when he heard the first playback with R-122's on overheads on his drum set - they just sound absolutely fantastic! Royer redily nailed it with the R-122.

Bruce Swedien

(Grammy winner, Jennifer Lopez, Michael Jackson, Quincy Jones, Duke Ellington, Count Basie)



Marc DeSisto



In Studio A at Henson Recording during the tracking of new songs for Chris Isaak's Greatest Hits are (L-R) Ron Rutledge, VP/Henson Recording Studios; John Shanks, producer; Marc DeSisto, engineer; Ross Garfield, "The Drum Doctor"; and Tal Herzberg, programmer.

open up doors for ideas. I'm continually looking for live chambers in studios and the ones at Sunset Sound are fantastic.

Mixdown time — your personal approach to mixing?

I mixed at Westlake Studios, SSL G+ mixed down to half-inch tape on an Ampex-102 tape machine. I also had a four-track machine with vari-speed for slapback effects. Great for all vocals, guitars, pianos — got to love it. It's a super sound I love. Mixing is a very interesting stage. You are alone for awhile, it's your interpretation of the song you've recorded. Experiment with effects, mutes, and levels while it is your time. My approach is to get the band to sound as live as possible. Concentrate on a great balance. EQ within the track. Work on panning. Then get the vocal. It's important to create the right vocal sound. It will sit in the track. Then I look for various contrasts, between the verse to the chorus, and into the bridge. I'm continually trying to make an impact on the chorus.

75 years later... Nothing has Changed!



Gefell microphones are still hand made in Germany with the care and precision that one can only equate with old-world craftsmanship and a commitment to excellence. From the early days with Georg Neumann, through the relocation of the factory during the 2nd World War, and the many years separated behind the Iron Curtain, Gefell has remained true to its roots. And these roots run deep...

The original 'Baby-bottle'

From the 1st generation multi-pattern UM57 to the fabulous UM92.1S,

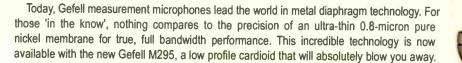
Microtech Gefell continues the tradition with the legendary 'tube sound' that is only possible with the original M7 capsule. That's right, the original M7, with gold sputtered PVC, hand made in the Gefell factory.

That's not to say we have rested on our laurels... Since the beginning Gefell has set the pace for microphone innovation and continues to elevate the bar: The Gefell UM900 Phantom, the world's only 48V phantom powered tube mic; the Gefell M930 Compact, a large-diaphragm studio condenser with optical isolation and the lowest self-noise in the business; and now the Gefell MV230 digital for better than 140dB performance. But wait, there's more...

2003 - UM92.1S capsule.

1957 - UM57 capsule.

(Left to Right) Tube mics: Original UM57 (1957), UM57 V.E.B. (1972), and today's Gefell UM92.1S



Of course there are lots of mics to choose from and for the average person, a massproduced copy is just fine. But if you want something truly special and a cut above, visit one of our exclusive Gefell Dealers and listen to the difference that quality, tradition and pride can make. You may be surprised at how good a hand-made microphone can truly be.

Gefell - Quality, Tradition and Innovation

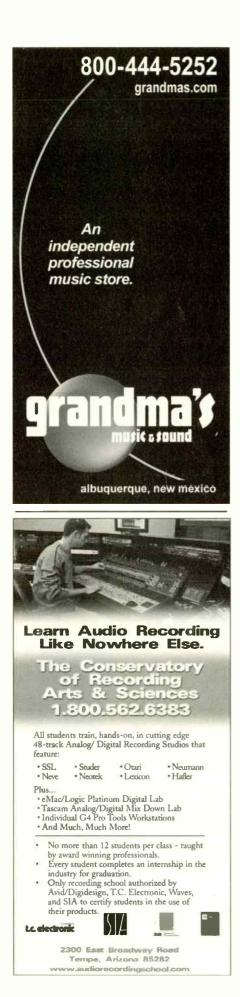


the original hand-made German microphone



Gefell M930 Stereo X/Y

DISTRIBUTED BY C-TEC - CABLETEK ELECTRONICS LTD. - 1638 KEBET WAY, PORT COQUITLAM BC V3C 5W9 TEL: 604-942-1001 FAX: 604-942-1010 EMAIL: info@gefell-mics.com



Marc DeSisto



Did you make any breakthroughs or discover anything new in the recording of this album?

24-bit. Hated to see analog multitrack machines go away!

Did you have a feeling that this album would be so successful?

You want all of the records you make to do well. It's quite a ride and you get to see what's happening with the album and the artist. Literally, her single was "Everywhere." Besides having your work enjoyed by other people, it's exciting, too. Not everyone will like it, we know that.

Recording the songs and watching them fully develop is a complex process and at the end of the day, hopefully you've done something good. I believe this is a modernsounding record with a singer who can sing and play guitar with or without her band, and really capture the listener.

Why did you become an engineer?

It's just a passion to record. When you first walk into a studio there's a scent, and it's like this explosion goes off in my head. I dig music, musical instruments, the movement. Each session is unique, and I like to work with musicians playing live together and recording it that way. Microphones, EQ, effects ---- it's all a blast. The next step is to record the performance, because that's what it's all about. Because emotion is the key factor. When you see a performer live and the audience freaks out, you say "why?" It's because the emotion of what they're singing about means something to the singer and it translates to the audience. So, to capture that in a recording session is a thrill. When you're a kid, you hear new music that blows you away. Your world has just changed. Doing this makes me feel like a kid.

dive deeper



"Cakewalk has done its homework . . . the time is right to dive a little deeper." – MIX

and works

HSR.

-

- "Nothing on the market today can touch SONAR." – Prorec.com
- "SONAR is a hot, modern program?" – Keyboard

=

- "An important new tool for music production" - Electronic Musician
- "SONAR is a true all-in-one wonder." Videomaker
- "Cakewalk's PC masterpiece. Editor's Choice." Computer Music

SONAR[™] is the only digital audio and MIDI production system designed and optimized exclusively for Windows. Developed by Cakewalk, the leaders in PC-based music and sound software for over 15 years.

SONAR 2.2 HIGHLIGHTS

- Unlimited digital audio and MIDI tracks
- Real-time DX effects and DXI soft synths
- ACID[™]-compatible audio looping
- Multi-port drum grid editor
- Enhanced project file management tools
- Support for control surfaces, including new Mackie Control[™]
- Support for Project5[™], Reason[™], ReBirth[™], other ReWire[™] instruments
- OMFI and Broadcast Wave file exchange between Pro Tools[™], Avid[™], Logic[™], other systems
- Support for all Windows audio hardware using WDM, MME, and ASIO drivers
- SONAR XL includes Sonic Timeworksⁱ EQv1 and Compressor X 64-bit mastering effects, and FXpansion Audio's DR-008 DXi drum synth/sampler

SONAR is available at music retailers worldwide. Find out more at www.cakewalk.com/SONAR or call 888.CAKEWALK (617.423.9004 outside U.S.), All trademarks mentioned are the property of their respective owners.







Universal Audio 6176 Tube channel strip

The whole is greater than the sum of the parts Universal Audio has made a big splash with their 1176LN reissue limiters. Likewise, the company has stirred up the preamp world with a reissue of the classic 610 preamp, originally part of the '60s-era console at United Recording in West Hollywood (now Oceanway). Both products have had positive acceptance in the modern recording world, and are in wide use. Now UA has packaged these two vintage units into one package, the 6176, which comprises a single-channel 610 tube mic preamp and an 1176 limiter in one 2-rackspace chassis.

The two "sides" of the 6176 can be used together in a "channel strip" arrangement, where the preamp output feeds the input of the limiter, or the preamp and the limiter can be used entirely independently as separate units. To this end, there are separate inputs and outputs on the back panel for each section. The preamp has both line and mic level XLR inputs, as well as an XLR line level output. Likewise, the 1176 section has an XLR input and and an XLR output. The input impedance of the 1176 section can be changed from 15,000 ohms to 600 ohms



using a back-panel Input Loading switch. Depending on the gear you're interfacing to the 1176, you may find that the tone is a bit brighter using the 15k position.

Around front, the faceplate is divided into two sections. The 610 tube preamp controls are on the left; all the controls from the 610 and 2-610 stand-alone preamps are included: a stepped gain control (-10, -5, 0, +5, +10 dB), an impedance/input select control (500 and 2k mic, line, 47k and 2.2m instrument level), a large output level knob, and a two-band EQ. The high EQ can operate at 4.5k, 7k, or 10k Hz with a range of ±9 dB, while the low EQ can operate at 70, 100, or 200 Hz, with a ±9 dB boost/cut range. There's no dedicated EQ bypass button, but the EQ boost/cut controls are rotary switches with a "0" position that effectively bypasses the circuit. Rounding out the preamp controls are a polarity switch, a 1/4-inch instrument input, and something not found on the original 610 models, a 15 dB pad switch.

DIGIDESIGN DIGI 002

MANUFACTURER: Universal Audio, P.O. Box 3818, Santa Cruz, CA 95063. Tel: 831-466-3737. Web: www.uaudio.com.

SUMMARY: Combining two high-end components in one unit provides great flexibility and power in a convenient, easy-to-use package. STRENGTHS: Preamp and compressor can be used independently or together. Line, instrument, and mic-level inputs. Two units may interconnect for stereo operation. Includes all the features and sound quality that made the originals so cool. Pad switch for preamp (not included on the original). Input loading switch for compressor. LIMITATIONS: No 1/4-inch line-level connections.

PRICE: \$2,495

On the right side of the front panel are the controls for the 1176 section. As with the preamp, these duplicate those found on a stand-alone 1176, although the form fact is slightly different. There are knobs for attack and release times, input and output levels, and a seven-position rotary switch (instead of push button switches) for setting the compression ratio. In addition to bypass, this switch offers 4:1, 8:1, 12:1, and 20:1 ratios. There's also a 1:1 setting that passes the signal through the limiter with no gain reduction ---for adding "color" without compression, according to the manual — and a final switch position that enables the "all four buttons pushed at once" trick from the original. Above the ratio control is a meter function switch for choosing among preamp level, gain reduction, and compressor output being displayed on the front-panel mechanical VU meter.

In the center of the front panel are the power switch and indicator, 48-volt phantom power switch, and a Join/Split switch for choosing whether the two sections of the 6176 operate together as a chain or as independent units. This last item is convenient; I ended up leaving both the preamp and limiter sections physically wired up all the time, and was able to use them together and separately as the task required by simply flipping the switch.

IN USE

The 6176 is quite easy to use — the front panel is clearly laid out, and all the control choices make sense — but this doesn't prevent the unit from offering a ton of flexibility. Aside from the obvious choice of whether or not you're going to use both the preamp and the limiter on a given track, and whether or not you're going to apply EQ to the high, low, or both bands, you're given other options. One example: the

Control Freak introducing the Radial JD•7 Injector™



Creativity, inspiration, excitement ... The Radial JD•7™ opens the door to hundreds of new sounds by allowing your guitar to drive as many as 7 amplifiers at the same time! With the touch of a button. select any amp, punch in effect loops, reverse the polarity, try combinations; there are no limits!

The magic is in the tone ... Or to be more precise, the un-toneSM. Serious guitarists know their sound, and believe me, they ain't gonna allow anyone to mess with the tone of their '57 Strat™ or Les Paul™! Our award winning Class-A circuitry, unity-gain signal path, Jensen™ transformers and Drag™ control combine to retain the very essence of your instrument. Select any output and you get all of the natural dynamics throughout the harmonic register, the way it should be; Nothing added - and nothing lost.

For the first time, Drag[™] is a good thing! Connecting a guitar to an amplifier creates an 'impedance loading' of the guitar's pickups. This loading contributes to the subtle but very distinct signature that makes up the whole dynamic feel of your instrument and amp combination. The JD•7's exclusive Drag™ control simulates the physical guitar-to-amp relationship that is unique to every instrument and amplifier. And it's amazingly musical!

Control Freak Euphoria ... The Radial JD•7 is the 'quitarist-go-producer's' dream come true. Combine amps, modelers and effects to create never before tried combinations and textures. With 7 outputs, you are 5.1 and 7.1 surround ready! But wait... there's more. A balanced output allows you to record the original unprocessed performance, and send that track back to the JD•7's balanced input Now you can sit in the producer's chair with total control of every aspect of your performance!

The Radial JD•7 Injector™ - a creative tool for making music!

www.radialeng.com

line in

ut 1 Input 2 Out 1


Out 2


RADIAL ENGINEERING - #114 - 1585 BROADWAY, PORT COQUITLAM, BC V3C 2M7 TEL: 604-942-1001

Radial

Out 4 Out 3

FAX: 604-942-1010





Radial



JDI Duple channel (stereo) Di box







Radial ToneB ne™ Classic: Smooth tube distortion from the 70's.



Radial ToneBone[™] Hot British: Chainsaw meets steel. Just plain bad to the bone

Radial .148: Ph powered active DI w extreme dynamic range.



for keyboards.

Radial JDV: Class-A active direct box with Drag¹ control for the studio.


Radial Stage Flea 12: Part of a complete range of stage and studio snakes with insect names.

IN REVIEW

preamp impedance setting may or may not make a significant difference in the tone of the mic you're working with. With a Soundelux E47, for example, there was a noticeable sonic difference between the two settings; I preferred the 500 ohm setting when tracking my vocals.

But as far as the preamp section is concerned, the most tonal flexibility is provided by the way the gain controls are set up. It works almost like a guitar amp: If you run the Gain setting low (say, -10) and set the Level control high (above 7 or so), you'll get a crystal clear, transparent tone. But turn up the Gain control to +5 or +10, and turn down the Level control, and the preamp gets fatter, warmer, and almost fuzzy (in a good way). You can spend a lot of hours futzing with the gain controls as you're trying out mics and impedance settings on a sound source; all the results that you get will be good (as far as the sound of the 6176 anyway!). It's up to you to sort through them and choose which settings are best for your recording.

But having this flexibility is great. For fingerpicked acoustic guitar



you need. This guide is an easy-to-read, non-technical, and-most important-fun introduction to putting together and using your studio. You get how-to tips and tricks, cost-effective technological guidance, and creative ideas for using computers to make and distribute original music.

- The basics of sound, digital audio, and MIDI
- Choosing and using the gamut of gear-from hard disks to software,
- plug-ins, mics, acoustics, and more
- · Recording a song in seven easy steps Crafting a soundscape
- Remixing
- Making loop-based music
- · Ten ways to enjoy your studio
- Putting your music online
- Creating your own CDs
- And much more

Available at fine book and music stores everywhere. Or call toll free (866) 222-5232.



6600 Silacci Way • Gilroy, CA 95020 USA • Phone: (408) 848-8294 Fax: (408) 848-5784 • E-mail: backbeat@rushorder.com • Web: www.backbeatbooks.com

Distributed to music stores by Hal Leonard Corp.; to bookstores by Publishers Group West. EQ0203 tracks and other delicate sources. you can dial in a clean, dynamic, round tone, while on crunchy or screaming guitars, you can punch things up with additional fatness and "texture." Similarly on vocals, a clean transparent sound suits certain styles and singers, while cranking things up works wonders to fatten up and round out a nu-metal screamer. Combine this with the ability to quickly drop a full-featured 1176 compressor into your signal path with the flip of a switch, and you've got one extremely powerful, flexible unit.

But that's not all this unit can do. Don't forget that you can use the 1176 section separately from the preamp section. And there's that front-panel hi-Z input that can be used for DI connection of a guitar or bass to the preamp --- this sounds every bit as good as using many stand-alone DI boxes, and has the option of switchable impedance. While this made a subtle difference with some of my guitars (a Les Paul and a Strat equipped with active EMG pickups), the difference was startling with my Tele, which is equipped with "standard" single-coil pickups. The difference was even more dramatic with the under-saddle pickup in an acoustic guitar.

JOIN

In the time I've had to use the 6176. I've become quite enamored of it. The unit is tremendously flexible, both functionally and tonally. I never found a source where I couldn't dial up exactly the preamp sound that I wanted. Throwing a top-end compressor into the mix and a flexible DI input makes this one versatile and powerful package.

To sum it up: The preamp sounds awesome, and is extremely flexible tonally. The EQ is useful for shaping your signals. The 1176 limiter section provides sought-after compression and limiting characteristics. The pre and limiter can be used together as a channel strip or as totally independent units. And there's nice extras, such as the DI. With the 6176. Universal Audio has created a box where the whole is greater than the sum of the parts, and has done it at a reasonable price. All in all, an outstanding package.

Whether you're a GRAMMYTM winning producer or a solo musician, you strive for precision and simplicity: The precision of a professional recording studio and the simplicity to record an entire band direct to your computer. With Aardvark's Q10 you get both. Eight handcrafted Class A mic preamps give you clarity in your vocals that you've never heard before. The classic sound of the two EFRTM guitar inputs and four inserts make your workstation come alive with a real analog feel. Now you can finally record the entire band, drum kit and all, in one easy pass. No need for a mixer, outboard mic pres or another sound card. It's all included. Get the Q10. Then add the band, even if the band is just you.

just add the band.

DIRECT PRO

Aardvark

ROTINO



www.AardvarkAudio.com

Digidesign Digi 002 FireWire interface/control surface

Pro Tools goes FireWire

IN REVIEW

Digidesign spelled it out pretty well in the opening sentence of the Digi 002 manual. "Welcome to Digi 002. The cross-platform, Pro Tools workstation for music, sound design, and multimedia production." The Digi 002 consists of Pro Tools LE software and a miniature digital console that connects to the host computer via FireWire.

Is this new entrant into the Digidesign stable going to become "Pro Tools for the masses"? Let's look at some of the features and see.

Record and play up to 32 mono digital audio tracks.

- Sample rates of 44.1, 48, and 96 kHz.
- 16- and 24-bit capability.
- Up to 128 MIDI tracks.
- Full sample-accurate automation.
- Up to five RTAS (Real Time Audio Suite) plug-ins per track.
- Up to five inserts and five sends per track.
- Routing with 16 internal busses.

DIGIDESIGN DIGI 002

MANUFACTURER: Digidesign, 2001 Junipero Serra Blvd., Daly City, CA 94014. Tel: 650-731-6300. Web: www.digidesign.com.

SUMMARY: A comprehensive portable audio interface/control surface solution for Pro Tools user.

STRENGTHS: A lot of bang for the buck. 96 kHz recording. 1,024-step faders for accurate mix adjustments. The Mini-Me version of Digidesign's Control 24.

LIMITATIONS: Only four mic preamps. Only works with Pro Tools LE software.

PRICE: \$2,495

Keep in mind that Pro Tools LE is a host-based system that uses your computer's processor to do all of the work. Actual sample rates, number of tracks, and number of simultaneous plug-ins depends on processor speed.

Now lets check out the hardware features.

Eight analog audio inputs, four of which have mic preamps and phantom power.

96 kHz, 24-bit A/D and D/A converters.

+4 monitor outputs, two pairs of main outputs, and stereo headphone jack with level control.

Optical connectors for eight channels of ADAT I/O at 48 kHz, or two channels of S/PDIF I/O at 96 kHz/24 bits.

> RCA connectors for coax S/PDIF audio at up to 96 kHz/24-bit.

 16 channel MIDI on one in port and 32 channels of MIDI on two out ports.

■ Eight touch-sensitive moving faders with 0.1 dB resolution.

Dedicated solo, mute, and channel select/ record arm controls.

■ Eight multi-function rotary encoders for pan, send, and program control.

Transport and navigation controls.

■ 10 scribble strips for channel information display.

Footswitch jack for punching in and out while recording.

Wait, there's more. The Digi 002

94 | MARCH2003 | EQ

MANNY'S NYC+ OPENED 1935!





Music Icons Ilke John Lennon, Eric Clapton, James Taylor, Paul Simon, Jimi Hendrix, Keith Richards, the Who, the Red Hot Chili Peppers and more have shopped at the legendary music store on 48th



street, a New York City tradition since 1935! Manny' renowned customer service, wide selection and low prices an

now available at our new Hollywood location! You'll find Guitars, Basses, Amplifiers Effects, Keyboards, Computer Software, Microphones, PA and Recording Gear, Drums Percussion and more! Whether you're on 48th Street or Sunset Blvd, make Manny' your one and only stop for all of your musical gear!



MANNY'S HOLLYWOOD . DRUMS!





MANNY'S HOLLYWOOD . GUITARS!

*Manny's Hollywood Only!

SIGN UP FOR THE

MANNY'S CREDIT CARD! CALL STORE FOR DETAILS!

DARKING *

lanny's

3:433



MANNY'S HOLLYWOOD . KEYBOARDS

FREE SHIPPING ON ORDERS OVER \$200![†]



156 West 48th St. New York City, NY 10036 (212) 819-0576 (Opposite Sam Ash) Become a part of the legend!

7360 Sunset Blvd. Hollywood, CA 90046 (323) 850-1050 (Opposite Guitar Center)

SHOP ONLINE @ MANNYSMUSIC.COM OR CALL @ 1-866-PROMANNY

Out your Manny's credit cand, subject to credit approval. Jums must be purchased at the advertised price to qualify. Certain rules apply to the allocation of payments and finance charges on your promotional purchase if you make ing than one purchase on your store credit cand. Call 1-889-367-4310, or review your caronadure agreement for information. If balance on these purchases is paid in full before the expiration of the 15 promotional purchase if you make ing skept current, accrued Finance Charges will not be imposed on these purchases. If balance on these/forthclases is not jaking in full, before the expiration of the 15 promotional purchase if you make ing accounts not kept current, the Default Rate of 24.96% APR will be applied to all balance on your accound. Minimum Finance Charges \$1.00. See our whether, we mannematic com the complete details. We horders and it details and on the purchase in the purchase is an advected on the set of the applied to all balances on your accound. Minimum Finance Charges \$1.00. See our whether, we mannematic com the complete details. We horders and it details are integed in the purchase in the set of the set

IN REVIEW

console will operate as a stand-alone digital console. If you want to bounce down those eight channels you recorded on ADAT, or use it for band rehearsals, or to EQ your mix one last time as you transfer it between two DAT machines, the Digi 002 console will come in very handy. The stand-alone features include:

■ Eight analog inputs (four with mic preamps) with dedicated volume, pan, solo, and mute controls.

Dedicated three-band EQ on input channels 1-8.

Dedicated compressor/limiter on input channels 1-4.

Built-in reverb and delay.

Four sends on each input channel

Stereo output with dedicated master fader.

■ Main +4 outputs

Monitor +4 outputs with volume control

Stereo headphone output.

10 scribble strips for channel info.

Channel metering using the rotary encoder ring.

And, the Digi 002 is compatible with Macintosh or Windows.

A DRIVE AROUND THE BLOCK

How does the Digi 002 work in the trenches? I took it for a spin to find out. I recorded a three-hour concert consisting of a 100-piece choir accompanied by an 80-piece orchestra. The Digi 002 console was connected via FireWire to a Macintosh Titanium Powerbook. The recordings were made on a 7200 RPM 120 GB FireWire drive connected to the second FireWire port on the Digi 002 console.

I used the mic preamps in the 002 for four of the microphones, and used a small-format digital console for an additional eight microphones. The output from the digital console was ADAT optical. The ADAT optical cable was connected to the Digi 002 console and Pro Tools LE was configured to sync to the ADAT optical.

The concert was also being video taped, so everything had to be in sync. I used an Aardvark AardSync with black burst option to provide all of the clock sources. The black burst video went to the video truck and served as "house sync" for all of the video gear. Word clock was fed to the small-format digital console. Since the Digi 002 was synced to the console, it was also synced to word clock. Since the Digi 002 doesn't offer SMPTE lock (although it does offer MTC trigger-start), I recorded SMPTE on an audio track for later use.

I used four B&K 4002 mics for the orchestra and four Shure KSM-441 mics for the choir, all suspended from the ceiling of the hall. I used two Shure KSM-32 mics on the piano, and two AKG 421EB mics for vocal soloists.

Everything went off without a hitch. Perfect recordings, perfect sync, and perfect mixes. As I write this review the mixes are done and the CDs and DVDs are being manufactured. Everyone was happy, especially me.

I just have one question. Why don't you have one yet?

Roger offers further insight into the Digi 002 system in this month's Across The Board column.



Keyboard & EQ Present the Total Studio Vocal Package from TC Electronic and TC Helicon

Enter today and one lucky winner will take home the following awesome prizes valued at \$4,093:

TC Electronic Gold Channel

The Gold Channel is a digitally enhanced microphone preamplifier and a signal refinement toolbox. Plug in your microphone, connect the Gold Channel's outputs to any analog or digital recorder. The Gold Channel processes with 48-96kHz high resolution processing tools. Features: Expanders, Compressors, Equalizers, De-Essers, Dynamic Equalizers, 24 bit AD/DA converters, S/PDIF digital I/O, AES/EBU digital I/O, Optical (Tos-link and ADAT) digital I/O, and supports both 44.1K and 48K rates.

Value: \$2,495

TC Helicon VoiceOne

The VoiceOne Voice Pitch and Modeling Tool is an innovation breakthrough in vocal technologies and the most advanced and powerful tool ever for audio professionals working with vocals. The broad palette of new dedicated voice tools includes: Vocal-trained Pitch Recognition, Hybrid Shifting algorithms, Flextime(tm) elasticity algorithms, Voice Modeling(tm) and full DSP mode for low latency/extended performance. The VoiceOne hardware consists of: 24 bit AD/DA converters, S/PDIF digital I/O, and supports both 44.1K and 48K rates.



nel

Value: \$1,299

TC Electronic M300

The true Dual Engine design combines 15 Stereo Reverbs with 15 legendary TC Effects including high density 24-bit processing and AD/DA conversion. With an Adaptive built-in power supply there is no need for clumsy wall-warts. Features: • Tap Tempo • MIDI In/Out • MIDI Clock Tempo Sync • Pedal Control of Tap Tempo and Global Bypass • G•Minor Compatible • 5 Direct Access Parameters • 5 Seconds of Delay • 355 Presets: 256 Factory + 99 User • Dual Send/Return & Serial Style Setups • Auto-sensing Digital In & Out @ 44.1 & 48 kHz • 24 bit AD/DA converters



Don't miss this chance to be the lucky winner. Log on to musicplayer.com to enter today! For glyeaway questions, send an email to giveaways@musicplayer.com





Official Rules NO PURCHASE NECESSARY

NO PORCHASE NECESSARY 1. <u>Denter</u>: You may enter by printing your name and address on the official entry card or on a postcard and mailing it to Music Player/The Total Studio Vocal Package Giveaway, PO Box 51015, Bouker CO 80322-1015 or online at <u>www.musicplayer.com</u> beginning approximately February 5, 2003. Entries must be received by March 31, 2003. Enter as often as you wish (as often as once per day online), but each entry must be separately postmarked. Copies, mechanically reproduced, or automated entries, and computer-aided or computer-generated script entries will not be eligible and are void. The sponsor of this game is lighted Enterlanment Media log. ("Screen") and eligible and are void. The sponsor of this game is

aided or computer-generated script entries will not be eligible and are void. The sponsor of this game is United Entertainment Media, inc. ("Sponsor'), and such Sponsor is not responsible for printing or typographical errors in any sweepstakes – related materials, late, lost, or misdirected mail or transactions that are lost, fail to enter into the processing system or are processed or transmitted late. 2. Sweepstakes <u>Drawing</u>: The winner will be drawn at random on or about April 30, 2003. Odds of win-ning each prize depend on the number of eligible entries received. Your purchase of a product or service from the Sponsor or the prize manufacturers will not increase your chances of winning a prize. 3. Eligibility: Game is open to all legal residents of the United States and Canada (other than the residents of Puerto Ricc and the province of Quebec), except for the employees and immediate family (spouses and parents, siblings, children and each of their spouses) of Sponsor, the prize manufacturers, and each of their affiliates, subsidiarles, advertising agencies, and any other company Involved with the design, production, execution or distribution of the sweepstakes drawings. In order to win a prize, residents of Canada will be required to answer correctly a time limited mathematical skill testing question to be administered via telerequired to answer correctly a time limited mathematical skill testing question to be administered via teleohone.

A. <u>Release</u>: Winner releases the Sponsor, the prize manufacturers, and each of their parents, sub-sidianes, affiliates, officers, directors, agents, and employees from any responsibility or liability in connection with any loss, accident, or death incurred in connection with the use of the prizes won in the giveaway. The subscription of the prize source of the prize source of the prizes won in the giveaway. The subscription of the prize source of the prize source of the prizes won in the giveaway. The winner hereby consents to the use of his or her name and/or likeness by the Sponsor for advertising purposes without additional compensation unless prohibited by law. The verified prize ner's parent or legal guardian will be required to sign an Affidavit of Eligibility and a Publicity/Liability Release

ner's parent or legal guardian will be required to sign an Affidavit of Eligibility and a Publicity/Liability Release unless prohibited by law. Those materials must be returned within ten days of notification. Failure to com-ply may result in disqualification and the selection of an alternate winner. All prizes for the game are donat-ed by third parties. The game is not meant to convey any endorsement of any product or service, nor does a third party's donation of any prize have any influence on Sponsor's editorial coverage. 5. Taxes: Any tax liabilities are solely the responsibility of the winner and the winner will be required to pro-vide his or her social security number or tax payer identification number for tax purposes. All federal, state, local, municipal, and provincial laws and regulations apply. 6. General: Sponsor shall be deemed sole interpreter of the rules and conditions. By participating, entrants acknowledge and agree to be bound by these rules and that the decisions of the Sponsor are final. Sweepstakes is void where prohibited by law. Prize components are not exchangeable, transferable or redeemable for cash. Prices shown are estimated retail prices, and actual prices may vary. SPONSOR DOES NOT MAKE AND IS NOT RESPONSIBLE FOR ANY WARRANTIES (INCLUDING IMPLIED WARRANTIES OF MERCHANTABILITY OR OF FITNESS FOR A PARTICULAR PURPOSE) OR ANY GUARANTEE WITH REGARDS TO ANY PRIZE OR PORTION THEREOF. All sweepstakes entries become the property of the Sponsor and will not be returned. In the event of unavailability of stated prize(s) or component(s) thereof, Sponsor and will not be returned. In the event of unavailability of stated prize(s) or component(s) thereof, Sponsor reserves the right to substitute item(s) of comparable value. Sponsor reserves the right, in its sole discretion, to cancel, terminate or suspend the Internet portion of this giveaway should virus, bugs, non-authorized human intervention or other causes beyond its control corrupt or affect the administration, security, fairness or proper play of the giveaway. In such cases, Sponsor reserves the right to select the win-

r, fairness of proper play, services of the prize winners, send a self-addressed, stamped envelope to <u>Winner's List</u>: To obtain the name of the prize winners, send a self-addressed, stamped envelope to Vinner', The Total Studio Vocal Package Giveaway, Music Player Network, 2800 Campus Drive, San Mateo, CA 94403, USA, October 31, 2003.

CreamWare PowerPulsar Audio Interface/DSP Accelerator

Power to burn for computerbased studios When Creamware's Pulsar first appeared, I appreciated the hardware and software engineering. However, because much of my studio remained outside the computer, I didn't really "get" the full picture; the benefits didn't seem to compensate for the price.

But after using PowerPulsar 3.1c (PP for short), I finally got it. PP isn't just about an audio interface, software synths, processing plug-ins, patch bay, mixer, and set of samplers, although that's part of the picture. The key point is that in addition to virtualizing a studio's functions in software, PP integrates a studio's *hardware* as well, thanks to the 15 SHARC DSP chips.

It's as if someone took an inventory of all my outboard gear, removed all the DSP chips, put them on a PCI card, then designed a software interface. You can then run a sequencer (Cubase, Logic, Sonar, etc.) within this environment, but its role is more like a multitrack machine in traditional studios. (We'll call this type of program a "recording app" because PP is more like the "host.") Of course, the



Clockwise from top middle: The STM1632 provides 16 stereo channel strips; next is the routing window. The small strip along the right is the Live Bar, which controls the PowerPulsar and floats over any sequencer you're using. Next up: the Prisma and EZSynth, and MasterVerb processor. Lower left shows the Six-String, and upper left, part of the Modular III. These are set for lots of voices, so the DSP meter is just about hitting max.

CREAMWARE POWERPULSAR

MANUFACTURER: CreamWare US, 6879 Russel Ave.. Burnaby, B.C.. V5J 4R8, Canada. Tel: 604-435-5158. Web: <u>www.creamware.com</u>.

SUMMARY: With 15 SHARC DSP chips, comprehensive software, and 24/96 audio hardware, this system turbocharges existing computer environments with interfacing. mixing, synths, and processors, all of which integrate with hard disk recording programs

STRENGTHS: Customizable. Expandable. Exceptionally low latency. Great selection of soft synths, samplers, and signal processors. Sophisticated mixer. Third-party support. Rich, full sound quality. Visually appealing. XTC mode allows ASIO/VST applications to use PowerPulsar effects and soft synths. Blows my mind every time I boot it up.

LIMITATIONS: Audio pop upon opening and closing. XTC mode not available for Mac. This level of performance doesn't come cheap.

MINIMUM SYSTEM REQUIREMENTS: Windows 95/98/2000/XP, 400 MHz processor, 128 MB RAM; MacOS 9.2. G3/400 MHz, 128 MB RAM.

PRICE: Classic 20 version with software, \$1,999; until 3/31/03, \$2,495 with one optional software package (Mix 'n' Master Pack or Synths 'n' Sampler Pack). Other configurations/variations available.

recording app can host its own soft synths and plug-ins too.

THE HARDWARE

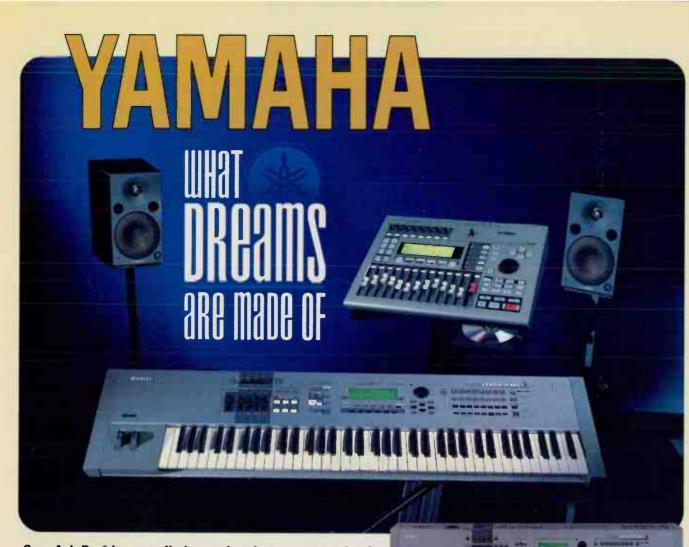
The PCI card is 12 inches long, so it needs room. Four I/O daughterboard options plug into the main board. I reviewed the Classic 20, with 16 channels of ADAT, two channels analog unbalanced, two channels S/PDIF, and MIDI in/out/thru. The ADAT connectors are on the backplane, while a multipin connector/breakout cable provides the other connections.

The PLUS version has balanced analog and AES/EBU instead of S/PDIF; the ADAT24 offers 24 channels of ADAT; and a board with CreamWare's Z-Link interface is optimized for multichannel 24/96 audio (however, any board handles the Sonorus S-Mux protocol for running ADAT interfaces at 24/96).

With WDM or ASIO, under 5 ms of latency was cake. Other drivers include DirectSound, MME, tripleDAT, GigaSampler, Sound Manager and OMS. PP also uses CreamWare's S/TDM bus (SCOPE Time-Division Multiplexing, not the Digidesign protocol), which interconnects additional SCOPE-family boards for extra DSP or I/O.

INSTALLATION

Windows XP installation was simple: The OS saw the new hardware device, asked for the CD, and installed the drivers — done. However, some installation issue (apparently unique to my



Sam Ash Pro[®] knows all about what dreams are made of. For years we've been helping people put together personal home studios. Now with Yamaha's AW16G Professional Audio workstation, the Motif Series of Music Production

Synthesizers, Motif 7, Motif 8 and the RS7000 Music Production Studio, the dream of



being able to create CD quality productions in your own home has become a reality. And nothing makes that reality clearer than a pair of Yamaha MSP5 Powered Monitors. Visit the Sam Ash Pro[®] store nearest you and see how Yamaha, world leader in digital music production products, and Sam Ash, the nation's best known name in music retail, have partnered to make your dreams come true.





New York, NY (212) 586-1100 Miami Lakes, FL (305) 626-9231 Nashville, TN (615) 860-7475

Coming Soon....SAMASHPRO.COM



NG WORKSHO e(e)rid

- The Original, founded 1971 Effective, Hands-On Approach
 Affordable Tuition
- 2 Months, 300+ hrs Training Job Placement Assistance
- 3 to 6 Students per Class
- On-Campus Housing

8 Studios, Latest Gear

You can get the practical, real-world skills needed to successfully start your career as a recording engineer or producer. For over 30 years, thousands of students from the US and around the world have started their career at the Recording Workshop.

Contact us for a Free Brochure 800-848-9900 www.recordingworkshop.com



WORKSHOP

email: info@recw.com outside USA: 740-663-2544 fax: 740-663-2427 455-Q Massieville Rd **RECORDING** Chillicothe OH 45601 School of Audio & Ohio State Board of Proprietary Music Production School Registration #80-07-0696T

ATTENTION Manufacturers! Showcase your products in the Product Spotlight Section of EQ, Keyboard, Guitar Player, and/or **Bass Player.**

IT'S EASY Email a product photo and basic product info

IT'S AFFORDABLE... \$500-\$750 per insertion

IT'S HIGH PROFILE... 6-8 products per page

To get your products published in the next Product Spotlight section or for more information, contact Joanne Martin at jmartin@musicplayer.com or 650-513-4376

IN REVIEW

ON THE OPTION FRONT

I also checked out some optional software: the Minimax (a blockbuster Minimoog emulation, \$249), Modular III (awesome update from the Modular V2, \$249 or \$98 upgrade from V2), and Six-String (\$249). Bottom line: they're great. Six-String does beautiful physical modeling of guitar timbres, from distorted leads to acoustics, but has enough programming options so you can also create abstract, synth-like tones. It's both traditional and original.

Minimax has to be heard to be believed. The sound is incredibly big - I think my head would probably explode if multiple instances were playing in surround with a giant subwoofer, especially with the patches done by Dr. Walker.

setup) failed to copy over all the DSP files. With some help from responsive tech support. I dragged over the missing files from the distribution CD, and all was well.

Ltested Cubase SX and Sonar in the PowerPulsar environment --- zero problems. ASIO programs can also access the interface directly. The system didn't crash once during all my testing. For best results, I highly recommend a second monitor - one for your recording app, and one for PP.

THE STUDIO'S HEART

The hardware lets PP talk to the rest of the world. In its own world, start with the routing window - a cross between a schematic diagram of your studio and a patch bay.

A typical setup starts with one (or several) of the five included mixers, from a micromixer that sums 16 stereo channels, to a 24-channel 5.1 surround mixer with four auxes, to a 62 channel eight-bus console with six mono aux channels, inserts, and dynamics/EQ for each channel. All mixer parameters, like seemingly everything else in PP, can be MIDIcontrolled with a painless "learn" mode. Other modules represent software and hardware I/O (patched with virtual patch cords), and everything can be saved as a setup. So, you can create a setup for tracking in Cubase SX, another for mixing in Sonar, another for live synth performance, etc.

The mixer can blend the synths and samplers, add processors, then patch the outs back into your recording app's input. This works just like plugging an outboard synth into a mixer - but with no latency! Synths can be triggered by your app's sequencer (with multiple soft MIDI ports available) or an external controller plugged into PP's MIDI in.

This means you can load up a great-sounding synth that eats processing power, set it for mondo voices, feed it through PP's lush-sounding reverb and perhaps some other processors, layer it with more synths, play the whole thing with less latency than many (if not most) hardware synths, then record it as a track in your recording app --- all without stressing your computer's CPU.

You get options that aren't part of normal digital life, such as routing sequencer tracks through outboard analog effects then back into the system, or monitoring through effects without annoying echoes - and voices sure sound wonderful through the MasterVerb.

MORE SOFTWARE

There are 60 stereo, 32-bit effects (with many available in mono); these include delay, distortion, filtering, modulation, reverb, dynamics, vocoder, and "utility" effects like a DC filter. They sound great, and really benefit from the DSP headroom.

There are plenty of fat, luscious synths (10 including a modular synth system, vector synthesis playback module, two Minimoog emulations, wavetable synth with Prophet VS waveshaping abilities, drum machine, etc.), and a cool arpeggiator. Of the two samplers, one is mostly for Akai format playback, while the other is more like the PowerSampler (reviewed March '01), with full editing. (Another

ORDER 24/7 FROM OUR SECURED WEB SITE

After you order from BSW, no salesperson will call...and call...and

f you've ever ordered from some mail order pro audio companies, you know that once they have your name in their database, you've made a "friend" for life. Or so it seems after the umpteenth unsolicited call you get during dinner.

Broadcast Supply Worldwide hires pro audio veterans, not ex-used car salesmen. They spend their time fielding technical questions instead of bugging tolks who've already ordered.

BSW doesn't sell guitars, drums or keyboards. That's another reason we're the Secret Source that radio and television stations, recording studios and post houses rely on for rock-bottom prices on top-name pro audio products.

Give us a try and you'll



never call one of those hard-sell places again.

Call for a free 112-pg. catalog!




World's Best Source for Pro Audio Products

IN REVIEW

THE QUICKEST WAY TO TURN YOUR **PROJECT STUDIO INTO A REAL STUDIO!**

There's no denying that audio gear is very sexy. But even a rack full of great equipment won't help if you can't hear what you're mixing. Most studios and control rooms have a large number of peaks and dips throughout the entire low frequency range. This makes it difficult to get a proper balance and nearly impossible to create mixes that sound the same elsewhere. Low frequency response variations as large as 20 dB. are common, especially in smaller rooms. Worse, the peaks and dips change around the room-the sound is thin here, too bassy over there—and nowhere is the response even close to flat. This is where REALTRAPS can help.



REALTRAPS are real wood panel bass traps, just like the big studios use, and they're designed to absorb the acoustic reflections that skew a room's low frequency response. The result is a much fuller and more even bass response throughout the room, so you won't have to guess how your mixes really sound. Although REALTRAPS are less than six inches deep, they provide far more low frequency absorption per square foot than any other type of acoustic treatment. They're also portable and feature angled front panels for mid- and high-frequency diffusion.

Best of all, REALTRAPS are affordable, starting at less than \$3000 per room. For about the same cost as a boutique mike preamp or tube compressor you can upgrade your entire project studio to a truly professional facility with state of the art acoustic treatment.

"These are a must-have." —Peter Moshay (Mariah Carey, Hall & Oates, Paula Abdul) "Your traps are amazing!" —Ed Dzubak, three-time Emmy Award-winning TV composer

"[With REAL TRAPS] the low end immediately tightened up and smoothed out, the bass resonances disappeared, and the bass level at the listening position seemed to increase." --Mitch Gallagher, EQ Magazine

For full specifications, prices, options, and some great explanations of room acoustics, please call or visit our web site at www.realtraps.com.

APS

REALTRAPS - 34 Cedar Vale Drive, New Milford, CT 06776 Toll-free: 866-REALTRAPS (866-732-5872) - sales@realtraps.com



Recording Modes/Techniques, Plug-in usage, Automation, Final Mix & Layback, etc.

Our Board of Directors includes Craig Anderton, Roger Nichols, Kevin Elson. Charles Dye. David Frangioni, and more.

focuses on the advanced operation of Pro Tools TDM systems for music production and the advanced operation of Pro Tools TDM systems for post production.

Call Today for Tuition, Scheduling & Travel Arrangements Info or Log On To www.protoolstraining.com

South East Pro Tools Training Center Miami: 305-945-1230 Nashville: 615-341-0056 ON SITE TRAINING IS AVAILABLE NATIONWIDE.

sampler, the Volksampler, comes with PC systems only). And don't get me started on the Modular Version 2 synth with 140 modules and 80 pre-patched synthesizers . . . and that pales next to the optional Modular III.

I'M IN XTC....

Furthermore, an XTC mode that allows ASIO/VST programs (I tested with Cubase SX and Acid 4.0) to use PP's processors and synths as standard VST and VSTi plug-ins with no CPU loading. However, you can't run the PP system simultaneously; the mixer, routing, etc. aren't available in XTC mode, nor could I get XTC effects to work with Sonar with a VST wrapper.

There was severe distortion running XTC under Cubase SX; CreamWare's site advised disabling SX multiprocessor support. Oh well . . . but it solved the problem. Given the plug-in guality and how much they reduce the processor's load, it's an okay tradeoff.

MOST EXCELLENT. INDEED!

To call this an "audio interface" is like calling the Taj Mahal a house --- technically correct, but conceptually wrong. There is no equivalent product that offers such a wide range of software to "accessorize" a virtualized studio and interface. Nor are you forced into a specific recording app --- PP plays nicely with others.

PP is like adding afterburners to your setup; it's not too much to say it has transformed my studio in a way that reminds me of when I first started using computers. Not dealing with synth latency is a huge attraction, the sound quality is awesome, the software is visually striking, and the whole concept is genius. Although it's not too hard to figure out (despite somewhat scattered documentation), it's deep enough to keep the surprises coming.

So what's the bottom line? For the price of a decent synth, my virtual studio made a quantum leap in power, flexibility, and sound quality. In fact, when it was time to return PowerPulsar to the factory, I had no choice: I bought it.

Reference Transparency



GML 2020 SINGLE CHANNEL INPUT PROCESSOR The definitive, multiple award-winning* single-channel processor, the 2020 combines GML's renowned 8300 preamp, 8200 parametric equalizer, and 8900 dynamic processor in one powerful and flexible unit.

> GML 8200 PARAMETRIC EQUALIZER The industry standard parametric equalizer. Extraordinary resolution, benchmark transparency, generous headroom, and surgical precision make the 8200 the reference unit for professional work.

GML 8300 TRANSFORMERLESS MICROPHONE PREAMPLIFIER

The reference standard low-noise, high-resolution, wide-bandwidth preamplifier for over twenty years, the world-renowned 8300 offers exemplary musical performance in either 2- or 4-channel configurations.

> GML 8900 DYNAMIC GAIN CONTROLLER Featuring a custom all-discrete audio path, the 8900 is a powerful and flexible processor employing revolutionary sensing methods for musically useful, creative dynamic range control.

GML 9500 MASTERING EQUALIZER

Based on the GML 8200, this dual-mono equalizer delivers surgical accuracy and unprecedented transparency, plus the precision and repeatability demanded in critical mastering applications.

George Massenburg Labs

For the name of your local dealer, contact Transamerica Audio Group • (702)365-5155 • sales@transaudiogroup.com GML, LLC • P.O. Box 1366 • Franklin, TN 37065 • Phone (615) 790-9946 • Fax (615) 794-4802

* 2002 Mix Magazine Tec Award, 2001 Pro Audio Review Excellence Award, 2000 EQ Magazine Blue Ribbon Editor's Choice Award.

Sample CD Reviews

METHODS OF MAYHEM II PrimeSounds (<u>www.primesounds.com</u>)


The first Methods of Mayhem sample CD promulgated the idea *SCRONCH CRASH* that nasty is good *BOMP-CHA BOMP-BOMP CHA*, and that distortion *ZWEECH ZWEECH* has its own beauty. So here we have more of the same, in WAV, audio, and REX2 formats.

Drum loops range from 80 to 160 BPM, and include the individual samples used to make up the loop (nice!) so you can create alternate loops yourself. There are *GRONK SNURK* bass effects such as distorted slides and growls, as well as bass loops from 120 to 160 BPM. All are rude, haven't shaved in a week, and probably *DUGGA DUGGA SPLAT* need a bath.

There are lots of guitar squeaks, feedback *VROOOO-WOOO-WOOO*, and noises from not just guitar but a variety of sources. Guitar loops (again with a wide range of BPM) are also well represented, and favor the "distorto-industrial-people-leaping-around-on-stage-and-sneering" kind of vibe. Another folder contains rude percussion loops (that do not sound like traditional percussion instruments), suitable for layering on top of the other insanity. Finally, there are ambient samples *ZZZRRR-WHEEEN-ZZZRRR-BWAAAN*, some of which are seriously disturbed. They sound like they were derived mostly by processing the sound of comets exploding through a digital audio editor.

Amazingly, I'm not going to complain about the acidization, but that's because the 454 MB of WAV files aren't acidized. That's also why there's a goodly assortment of tempos. The REX2 files (125 MB) are of only the loops, not one-shots (makes sense). The audio files are on a separate CD.

So the bottom line *SKRONK ACK ACK ACK* is that if you want nasty, rude sounds with the same pedigree as the original Methods of Mayhem, here they are. A great application would be the scene in the movie where the detective goes into the decrepit club with the really weird kids who are probably engaging in willful chemical self-poisoning; the band playing in the background could be made up entirely from this CD. The sounds also provide fine accents for dance music when you want to shovel some sonic dirt into the mix. Very cool for its intended audience. (one audio CD, one WAV/RX2 CD, \$99)



PERFORMANCE LOOPS: ACOUSTIC GUITARS

Big Fish Audio (www.bigfishaudio.com)

The "performance loops" concept strings together compatible loops to create complete compositions. The loops are taken from multitrack recordings of songs, yielding various chord progressions but also, several loops are repeated with small variations. The loops are basically rhythm guitar parts using six-string (474 MB; mono, stereo, and double-tracked), 12-string (112 MB; stereo and double-tracked), 12-string (112 MB; stereo and double-tracked), and nylon-string guitars (53 MB; various samples). Several styles are represented (ballad, rock, folk rock, some country, funk rock, some Latin, etc.) in both audio and acidized WAV form (the acidization, which is hard to do with sustained sounds, is very well done).

Recording quality is excellent, but more importantly, there are variations to the guitar sounds — some of the acoustic guitars are bright, others have a somewhat more "midrangey" sound. All of them work well. Mode-wise, although the voicings are generally major, there's liberal use of tonic/fifth and suspended chords so they're compatible with minor moods.

The main advantage, yet also disadvantage, of the performance loops approach is that the loops define the song. For example, in the 100 BPM 12-string selection, there are several chord progression loops (A to C, A to G, C to D, D to A, D to E, F-D-G-D, G to C), and loops that vamp on D, E, A, and C. But if you want to go from, for example, Am to F, you can't get there from here without transposition and cut/paste.

ADINDEX

COMPANY	PHONE	WEB	DACCH
Aardvark	734-665-8899	www.AardvarkAudio.com	PAGE # 93
ADAM Professional Audio	805-413-1133	www.adam-audio.com	109
ADK Microphones	360-566-9400	www.adkmic.com	78
AKG Acoustics	615-620-3800	www.akgusa.com	57
Alesis	310-821-5000	www.alesis.com	45
Antares Audio Technologies	831-461-7800	www.antarestech.com	35
Audio One	615-341-0056	www.protoolstraining.com	102
Auralex Acoustics	800-959-3343	www.auralex.com	82
Aviom	610-738-9005	www.aviom.com	39
Backbeat Books	408-848-8294	www.backbeatbooks.com	68, 92, 115
Benchmark Media Systems	800-262-4675	www.BenchmarkMedia.com	
Broadcast Supply Worldwide (BSW)	877-564-0560	www.bswusa.com	60
Brother International	877-4PTOUCH	www.bowther.com	101
Cakewalk	888-CAKEWALK	www.cakewalk.com/SONAR	53
Conservatory Of Recording Arts & Sciences	800-562-6383	www.audiorecordingschool.com	87
DBX	801-568-7660	0	86
Digidesign	800-333-2137	www.dbxpro.com	59
Digidesign	800-333-2137	www.digidesign.com/HDdealer	9
Disc Makers	888-800-4046	www.digidesign.com/tour	76
Earthworks Audio Products	603-654-6427	www.discmakers.com/eq4	72
Ex'pression Center for New Media	877-833-8800	www.EarthworksAudio.com	40
Focusrite		www.expression.edu	83
Full Compass	866-FOCUSRITE	www.focusrite.com	32
Full Sail	800-356-5844	www.fullcompass.com	61, 77
Genelec	800-226-7625	www.fullsail.com	38
George L's	508-652-0900	www.genelec.com	C3
Grace Design	615-868-6976	www.georgels.com	106
Grandma's Music & Sound	303-443-7454	www.gracedesign.com	20
Griffin Technology	800-444-5252	www.grandmas.com	86
Guitar Center Professional	615-399-7000	www.griffintechnology.com	27
		www.gcpro.com	60
Hear Technologies	256-922-1200	www.HearTechnologies.com	11
ILIO Entertainments	800-747-4546	www.ilio.com	13
ILIO Entertainments	800-747-4546	www.spectrasonics.net	71
John Lennon Songwriting Contest		www.jlsc.com	110
KRK Systems	805-584-5233	www.krksys.com	69
Kurzweil	800-930-KSP8	www.ksp8.com	41
LA Recording Workshop	818-763-7400	www.recordingcareer.com	25
Mackie Designs	800-258-6883	www.mackie.com	C2-1
Manny's Music	866-PROMANNY	www.mannysmusic.com	95
Mark Of The Unicorn	617-576-2760	www.motu.com	C4
Martinsound	800-582-3555	www.martinsound.com	43, 55
Massenburg Labs	615-790-9946	www.massenburg.com	
M-Audio	800-969-6434	www.m-audio.com/speakers09	103
Microtech Gefell	604-942-1001	www.gefell-mics.com	48
Millennia Media	530-647-0750	www.mil-media.com	85
Mogami Cable	800-800-6608	www.mogamicable.com	33
Musician's Friend	800-436-6981	www.musiciansfriend.com/free	75
Musictech College	800-594-9500		73
Neumann USA	860-434-5220	www.musictech.com/eq	106
Oasis CD Manufacturing	888-296-2747	www.neumannusa.com/105dmb	56
Prism Sound	973-983-9577	www.oasisCD.com	47
Professional Audio Design	781-982-2600	www.prismsound.com	28
Radial Engineering	604-942-1001	www.proaudiodesign.com	107
RealTraps		www.radialeng.com	91
Recording Workshop	866-RealTraps	www.realtraps.com	102
Royer Labs	800-848-9900	www.recordingworkshop.com	100
Sam Ash Music Stores	818-760-8472	www.royerlabs.com	84
Sam Ash Professional	800-4-SAMASH	www.samash.com	88-89
Samson	212-586-1100	www.samashpro.com	99
	516-364-2244	www.samsontech.com	15, 63
Sonic Circus	617-696-9360	www.soniccircus.com	108
Sonic Foundry Steinborg	800-577-6642	www.sonicfoundry.com	34
Steinberg	818-678-5100	www.nuendo.com	23
Sweetwater Sound	800-222-4700	www.sweetwater.com	20
Sweetwater Sound	800-222-4700	www.sweetwater.com	116-119
T.C. Electronic	805-373-1828	www.tc-helicon.com	67
Tannoy North America Inc.	519-745-1158	www.tannoy.com	65
Tascam/TEAC America	323-726-0303	www.tascam.com	5
Tascam/TEAC America	323-726-0303	www.mx2424.com	
Transamerica Audio Group	702-365-5155	www.transaudiogroup.com	19
True Systems	860-434-5220		64
Waves	865-546-6115	www.micpreamp.com	46
Yamaha Corporation Of America	877-YAMAHA5	www.waves.com	3
Z-Systems	352-371 0990	www.yamaha.com/proaudio	7, 17
	002-011-0000	WWW.Z-6y6.com	96

SAMPLE CD REVIEWS

This type of CD_really shines for situations where you need to come up with a quick acoustic guitar track. ("Hey, we need two minutes of acoustic guitar to accompany our promotional video *Napa Valley Wine Tasting*, can you get it to Fed Ex by 5 PM?" With this CD, you can say yes.) However, because of the variety of loops and the acidization, you can get more versatility out of these parts than expected. There are sprinklings of individual chord hits and other goodies to add more interest.

This is a fine example of a productionoriented CD. Songwriters will find it of very limited use — but those doing audio-for-video, or who need to add acoustic guitar accents to existing tunes, will find it useful indeed. (two CDs, one audio, one acidized WAV, \$99.95)

SONIC REFILL I.O


Sonic Reality (www.esoundz.com) Given Reason's popularity and openended nature, I'm surprised more refills haven't ventured beyond the dance music world. However, SR's Sonic ReFill 1.0 (for Reason 2.0) provides essential acoustic, orchestral, and electric instruments that expand Reason's reach.

ReDrum kits include some tasty acoustic drum sets, shakers, congas, but also some excellent lo-fi kits, a world kit, and a variety of alternatives to Reason's factory refill. SubTractor patches (bass, FX, monosynth, pads, percussive, and poly synth) make good use of the mod wheel - some companies seem to have forgotten it can be used for parameters other than vibrato. Dr. Rex loops include acoustic drums, processed acoustic drums, electronic drums, percussion, and lo-fi drums. They're all fine, but I was hoping for other tempo-stretchable sounds, such as bass or guitar loops. On the other hand, if you save out the slices, you end up with around 1,000 hits you can play with.

The NN-XT patches are standouts, and clearly the collection's centerpiece. There are some wonderful touches, such as having a hint of breath noise in the trumpet with high velocities. Basses, wind and brass, chromatic percussion, effects, guitars, leads, pads, pianos, strings, voices — they're all here. If you've heard Sonic Reality's products, you're already aware they know how to sample, and fit good sound in a reasonable-sized space; the NN-XT patches are no exception. (There are no patches provided for the NN-19, although of course, it will read Dr. Rex files.)

As to Malström, I was somewhat disappointed in the bass and leads; I was expecting something more groundbreaking. But when I dialed in the pads — wow. They really make good use of Malström's talents, as do the synth patches and especially, the effects. I've been told that extra Malström patches will be posted at <u>www.esoundz.com</u> for registered owners, so perhaps SR will get as adventurous with future bass/lead patches as they were with the pads.

In Europe, Reason's new ad campaign says it's "compatible with all styles of music." Sonic Refill 1.0 gives the tools to justify that claim, and pushes Reason further toward being a synth rack for other programs as well as an all-in-one studio. If you want to expand Reason's sonic realm beyond dance music, this is well worth the bucks. (one CD-ROM, \$179) ■



The source for those who kind of, sort of, maybe, know exactly what they want.

Audio professionals come to us because we often suggest alternatives that are more cost effective than the original idea. That's because we're committed to making sure you get exactly the right audio gear for

your studio. Professional Audio Design has over a hundred lines of new, used and vintage equipment in stock. All serviced by our own staff and fully warranted. Put our ten years of industry experience to work for you. Call us. You'll get all that you want, and everything you need.

Professional Audio Design Inc.

ALWAYS A SOUND DECISION

357 Liberty Street, Rockland, MA 02370 781-982-2600. Fax: 781-982-2610. **www.proaudiodesign.com**

Email: info@proaudiodesign.com

00000

ACROSS THE BOARD

► continued from page I20

back through the aux return on the TDMsystem to become part of the final mix.

The Digi 002 was synced to the ADAT optical input, which made the TDM system the master. The SMPTE track was routed out one of the analog connections on the Digi 002 console and connected to the SMPTE input of the USD sync box connected to the TDM system. We used the transport controls on the Digi 002 console to locate to the various sections of the song, and for Play and Stop commands. The TDM system was the time code slave, even though the TDM system was the clock master. It all worked perfectly.

One small speed bump. Bounce-to-Disc couldn't be used because the systems wouldn't lock together during this process. We had no more tracks available on the TDM system to record the mix back to Pro Tools, so we routed the mix digitally out of the TDM system, through the ADAT optical connection to the Digi 002 system, and printed the mix on two new tracks on the Digi 002.

ALTERNATE SYNC

I used SMPTE to sync the Pro Tools TDM system to the Digi 002 because that is-what-I am used-to doing. Because the Digi 002 doesn't support SMPTE, I had to cheat and use the Digi 002 as the time code master and make the TDM system chase. You could sync the Digi 002 to the TDM system by using MTC (MIDI Time Code) as an alternative. You could then have the Digi 002 system act as the slave and chase the TDM system.

On the TDM system you go into the Session Setup window and select Generate Time Code using MTC. On the Digi 002 system all you have to do is place Pro Tools LE in chase mode by clicking on the clock icon in the transport window. MTC coming from the TDM system will trigger the start of the Digi 002 system. You must, of course, have a MIDI connection from the USD interface to the Digi 002 console.

TRIGGER VERSUS CHASE Just a quick explanation of the difference between actual SMPTE chase and triggered sync.

With SMPTE chase mode, SMPTE time code provides the time reference and the speed reference. If the SMPTE time code slows down, the chasing machine must also slow down. If this doesn't happen, you lose sync. This is the common sync method if you are chasing an analog machine.

Trigger sync looks at the SMPTE time code and derives the position of the master tape. The Pro Tools slave system starts playing instantly at the reference time. Once Pro Tools (or any digital DAW or tape machine) starts, it no longer looks at SMPTE for speed. The speed reference comes from word clock or the digital sync (i.e., ADAT optical or S/PDIF connection) between the master and slave device.

Even when using SMPTE, digital audio workstations and digital tape machines use word clock or the digital sync connection to stay synchronized after the machines are locked together. So, trigger sync is not a less accurate method of locking digital devices, it is the only way to lock digital audio devices. Therefore, MTC trigger sync is just as good as SMPTE sync in most cases.

SONIC CIRCUS Serious Studio Infrastructure



The most comprehensive selection of recording equipment in the world

Shop online and take advantage of frequent buyer benefits.



COMING IN THE APRIL ISSUE OF EQ MAGAZINE

ON THE CO

Snoop Dogg returns with a new album, and EQ has the exclusive inside story on how the hip-hop/rap master crafts his chart topping productions.

NAMM 200

EQ's editors combed the aisles and sorted through a mountain of info to bring you the most comprehensive report on what's new and cool in the world of professional audio. From softball-sized (and shaped) mics to surround-capable software samplers, we've got it all covered.

CS EBO


Lately the industry has been blessed with amazingly accurate vintage microphone re-creations. EQ's exclusive roundup will tell you everything you need to know about the new crop of "old" mics.

New products, First Looks, Room with a VU, Session File, DAW World, Roger Nichols' Across the Board, endless tips and techniques, and much more!

TO BE A PART OF THIS ISSUE, CONTACT:

DAN HERNANDEZ, Associate Publisher, Northwest Sales, Midwest Sales, Tel: 650-513-4253

GARY CIOCCI, New England, NE Sales, Tel: 603-924-9141 JOE MCDONOUGH, Northeast, Southeast Sales, Tel: 212-378-0492 PETE SEMBLER, Southern California Sales, Southwest Sales, Tel: 650-513-4544 JOANNE MARTIN, Manager of Specialty Sales/Classified Sales, Tel: 650-513-4376



what's with the striped tweeter?

It's not striped.

It's an A.R.T. – Accelerated Ribbon Technology – folded ribbon tweeter, and it actually represents the first departure from the traditional voice coil principle used by every other pro speaker manufacturer.

You'll instantly notice an unprecedented degree of sonic clarity and detail, resulting in an image so lifelike that that you'll swear you can almost reach out and touch the musicians. You'll track and mix more effectively than ever before, and your work will translate to any other system flawlessly — from the smallest boombox to the most high-end audiophile rig. You'll even hear new things in pieces of music that you've been listening to literally your whole life long...ever notice the squeaking door sound in the first verse of the Beatles song "Yesterday"? You will...

Distributed in the United States by ADAM Audio USA (805) 413-1133



Come meet the entire ADAM family at www.adam-audio.com

The John Lennon SONGWRITING CONTEST



Rock World Gospel/Inspirational Hip-Hop Children's Electronic Pop Folk Rhythm & Blues Jazz Country Latin

YAMAHA

Awards and Prizes

Grand Prize Winners in Each Category S20,000 for "Song of the Year" courtesy of Maxell S60,000 in EMI Music Publishing Contracts S60,000 in Yamaha Project Studio Equipment Over S200,000 in Cash Awards and Prizes A Total of 120 Winners!

maxell M





BNTER your original song(s) fill out this application and ... just imagine

DITY		STATE	APT ZIP
PHONE ()		AGE
EMAIL			
SONG TITLE			
CHECK ONE:		D	
CIRCLE ONE (IF F	PAYING BY CREDIT CARD): VISA	MASTERCARD
CARD #		_	
EXP	SIGNATURE		

🗌 jazz 🗌 country 🔲 latin 🗌 hip-hop

www.ilsc.com

Sponsored by:

Aail your entry to: John Lennon Songwriting Contest 620 Frelinghuysen Avenue Suite #131 Newark, NJ 07114

Each entry must consist of:

- Completed and signed entry form (or photocopy). All signatures must be original. CD(s) or audio cassette(s) containing one song
- only, five (5) minutes or less in length. Lyric sheet typed or printed legibly (please
- include English translation if applicable). Sheets not required for instrumental compositions.
- Check or money order for \$30.00 per song (U.S. currency only) payable to John Lennon Songwriting Contest. If paying by credit card, S30.00 per song will be charged to your account. nust be postmarked no later than September 28, 2003

lease read all rules carefully, and then sign your name in the pace provided. If entrant is under 18 years old, the signature f a parent or guardian is required.

Each song submitted must be contestant's original work. Songs and released through major national distribution in any country will be eligible. Entries may have multiple co-writers, but please designate engues Entries may have marked commercial, but please designate one name only on the application. Contestant may submit as many songs in as many categories as he/she wishes, but each entry requires a separate CD/cassette, entry form, hric sheet, and entrance fee. One check or money order for multiplo entries/categories is permitted. (Entrance feo = non-refundable JLSC = not usponsible for intuition, loct, damaged, misd rected, postage due, stolen, or misappropriated entries.) SIGNATURE

 Twelve (12) Grand Prize Winners will receive \$2,000 in cash, \$5,000 in Yamaha project studio equipment, a \$5,000 advance from EMI Music Publishing. One (1) Grand Prize Winner will receive \$20,000 for the 'Song of the Year' courtesy of Maxell. Thirty-six (35) Finalists will receive \$1,000. Seventy-two (72) Runners-up will receive \$100 from Musicinas/End nom MusiciansFriend.com.

- Musiciansrhenic.com. 3. Contest is open to amateur and professional songwriters. Employees of JLSC, their families, subsidiaries, and affiliates are not eligible. 4. Winners will be chosen by a select panel of judges comprised of
- whites will be judged based upon melody, composition and lyncs songs will be judged based upon melody, composition and lyncs (when applicable). The quality of performance and production

(when applicable). The quality of performance and production will not be considered. Prices will be awarded jointly to all authors of any song; division of prizes is responsibility of winners. Void where prohibited. All federal, state, and local laws and regulations apply. Winners will be notified by mail and must sign and return an afficiavit of eligibility/recording nghis/publicity release within 14 days of notification date. The afficiant will state that winner's song is original work and he/she holds all rights to song. Failure to sign and return such afficavit within 14 days or provision of false/naccurate information therein will result in immediate disqualification and an afternate winner will be selected. difficatility of warses under 18 wars of ano at time of award selected. Affidavits of winners under 18 years of age at time of award must be countersigned by parent or legal guardian. Affidavits subject to venification by JLSC and its agents. Entry constitutes permission to use winners names, likenesses, and voices for future advertising and publicity purposes without additional compensation. 6. CD's, cassettes and yncs will not be returned. Winners will be announced on January 15, 2004 on the contest's website www.lisc.com.

I have read and understand the rules of the John Lennon Songwriting Contest and I accept the terms and conditions of participation. (If entrant is under 18 years old, the signature of a parent or guardian is required.)

DATE

"Lennon" and "John Lennon" are trademarks of Yoko Ono Lennon. All artwork @ Yoko Ono Lennon. Licensed exclusively through Bag One Arts, Inc. Design: Baree Fehrenbach

SummerTI:ME **Technology Certification for Music Educators**

Keep up with the latest music technology strategies for educators with TI:ME certified summer training courses – at a location near you!

TI:ME, the Technology Institute for Music Educators, was exclusively created to help music educators learn how to integrate technology into their everyday teaching strategies. Join TI:ME this summer for training in a variety of technology-based areas:

- 1A Basic Skills in Music Technology: Notation, Sequencing & Electronic Instruments
- 1B Basic Skills in Music Technology: Instructional Software, Communications & Digital Media



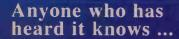
- 2A Notation, Advanced Sequencing, Electronic Instruments
- 2B Multimedia Authoring, Interactive Internet Authoring, Digital Media
- 2C Integrating Technology into the Music Curriculum

At these locations this summer:

USC Thornton, Los Angeles, CA • University of Colorado, Boulder, CO • Central Connecticut State University, New Britain, CT • Ball State University, Muncie, IN • Indiana University, Indianapolis, IN University of Kentucky, Lexington, KY
 Berklee College of Music, Boston, MA
 Danvers High School, Danvers, MA • Ahern Middle School, Foxborough, MA • MESPA Tech. Ctr., Marlborough, MA • Stoughton High School, Stoughton, MA • Wellesley Middle School, Wellesley, MA • Central Michigan University, Mount Pleasant, MI • Five Towns College, Dix Hills, NY • State University of New York, Fredonia, NY • Maple Avenue Middle School, Saratoga Springs, NY • Valley City State University, Valley City, ND • University of Dayton, Dayton, OH • Kent State University, Kent, OH • Temple University, Philadelphia, PA • Archbishop Ryan High School, Philadelphia, PA • Duquesne University, Pittsburgh, PA • Villanova University, Villanova, PA • West Chester University, West Chester, PA • University of Tennessee, Chattanooga, TN • UTSA Downtown Campus, San Antonio, TX • Distance learning at Distance Learning Format through University of Auburn, AL

and Indiana University . MusicTEC Edu-Center, Singapore

Find out more at www.ti-me.org The Technology Institute for Music Educators • Attn: John Dunphy • 305 Maple Ave. • Wyncote, PA 19095 • TimeMusEd@ti-me.org





VT-2 Dual-Channel Vacuum Tube **Microphone Preamplifier**



OFFSSIONAL CONDING EQUIPMENT 610-793-2526 (Fax 610-793-1479) PO Box 57 • Pocopson. PA • 19366 • U.S.A.

www.dwfearn.com

Call Joannne Martin at: (650) 513-4376 Fax: (650) 513-4616 or email at imartin@musicplayer.com









Charcoal gray. \$19.99 each

profile

......



2" Charcoal or Blue ... \$3.99 ea. 3" Charcoal or Blue ... \$4.99 ea. 4" Charcoal ...\$5.99 ea.

Jumbo Sound Blankets

Heavy-duty 76" x68" padded blankets absorb sound wherever they're hung or draped. Fabulous for stage, studio and field use. Top professional quality at a super saver price! Weight: 6 lbs. Black. \$19.99

FREE Markertek Foam Adhesive with any 6 sheet Markerfoam pur-FREE Markettek roalin Auflesive with any 6 sheet warkettoam pur-chase when you mention this al Limited offer. **58**:85 per tube value. America's most unique catalog featuring 372 pages of over 16,000 exclusive and hard-to-find supplies for Pro Audio, Broadcast Video, Audio Visual & Multimedia production.



800-522-2025 • Fax: 845-246-1757 • www.markertek.com

CLASSIFIEDS

TALK WITH A HUMAN BEING ABOUTCDREPLICATION

OASIS® DUPLICATION OFFERS

Mi

sot coi

46

P

d

Innovative Packaging, including the revolutionary Oasis Jewel-Free[™] Box
 Free Radio Promotion on our OASISSAMPLER[™] CD compilations
 National Distribution of your CD to Major Retail & Internet Chains
 The industry's best reputation for quality, for 12 years running

CD & CASSETTE DUPLICATION We do what a label does. For you. See our display ad on page 47. (888) BY-OASIS (888/296-2747) info@oasisCD.com www.oasisCD.com

DDDD B16 Fifth Avenue Pittsburgh, PA 15219 CD Mastering and Replication Cass. Mastering & Replication Digital Audio Post Production CEDAR Sonic Restoration Full Service Digital House http://www.4ddal.com 1-800-4444-00Al

46 PRODUCTIONS

25 CDRs - \$45 / 50 CDRs - \$88 100 CDRs - \$150 / 200 CDRs - \$290 Ask Abolt OLR DISCOUNT FOR ASCAP WENDERS. From CD or CDR master incudes CDR in given box with text prinding on CD label Add S35 for other digital master, S55 for analog master. Orders must be prepaid. Shipping not included 420\S57 I lawk Circle, St. Charles, IL 60175 Phone: (800) 850 5423 • E-mail: info@46p.com Visit Our Web Page at: http://www.46p.com





11

Softcover, 246 pages

ISBN 0-87930-732-3, S24.95

Available at fine book and music stores everywhere.

Or call toll free (866) 222-5232.

Now you can be your own recording engineer, producer, and CD mastering facility - right in your own home - with today's affordable digital audio technology and Digital Home Recording.

UPDATED B EXPANDED

HOW TO PRODUCE CD-QUALITY Recordings At home

CHOOSING THE RIGHT EQUIPMENT AND SOFTWARE

TIPS AND TRICKS FROM RECORDING PROS

dited by Jon En

Techniques, and Tools ome Studio Production

1111

This practical, all-in-one guide is packed with tips and techniques for creating and operating a cost-effective, professional-level digital studio at home. Digital Home Recording illustrates vital recording concepts in hard disk recording, stand-alone workstations, computer-based DAWs, digital audio + MIDI sequencer software, surround sound 5.1, plug-ins, loop-based recording, software-based synths, and samplers, hi-res audio, and MP3 and audio for the Web.

You'll learn what gear is right for you and how to:

- · Choose the right recording gear, hardware, and software
- · Set up, maintain, and protect your studio and equipment
- · Master the basics, and use dozens of expert tricks for setup, recording, mixing, burning, and troubleshooting.



6600 Silacci Way • Gilroy, CA 95020 USA Phone: (408) 848-8294 • Fax: (408) 848-5784 E-mail: backbeat@rushorder.com • Web: www.backbeatbooks.com

Distributed to music stores by Hal Leonard Corp.; to bookstores by Publishers Group West. MTBG0302

World Radio History

Recording

Tros

Updated for

Digital Performer on the Power Mac G4, MOTU audio interfaces, Mackie Control, cutting-edge plug-ins and breakthrough virtual instruments deliver the complete MOTU studio experience.

MOTU

NICITAL PERM

MOTU Digital Performer 3.1 Unlimited undo that remembers everything you've ever done to a project, since the moment you first created it. Customized track grouping that lets you choose what to group. REX file import and Acid-style loop building. Audio workstation technology at its finest.

90

Mackie UAD-1

UAD-1 is a PCI card that allows you to run dozens of sophisticated effects plug-ins inside Digital Performer without bringing your Mac to its knees. What's the secret? A custombuilt, monster DSP. It's like adding an extra \$20,000 worth of effects gear to the dozens of native plug-ins included with DP.

Mackie Control for DP3 Designed in direct collaboration between Mackie and MOTU, the new Mackie Control automated control surface puts 9 touch-sensitive Penny & Giles automated faders under

your fingers (8 plus a master), 8 motion-sensitive rotary encoders, and dozens of customprogrammed switches. Want more faders? Add 8-channel Control XT expanders.

a person and personal state

You'll feel like you are putting your hands on Digital Performer itself.

THE MOTU STUDIO

The New Power Mac G4

Dual-processor heaven for Digital Performer. Don't make Digital Performer sing. Make it scream.


3

NUTE

IOTU

Spectrasonics Atmosphere[®]

Introducing Atmosphere: a breakthrough native virtual plug-in instrument for Digital Performer from renowned developer Spectrasonics that integrates a massive 3.7GB arsenal of lush pads, ambient textures and powerhouse synths with a "powerfully simple" user interface for shaping and creating your own sounds with up to one million layer combinations. Features over 1,000 NEW cutting-edge sounds by acclaimed producer Eric Persing.



80

MOTU 2408mk3 and 24I/O

MOTU's new powerhouse interfaces give you 96kHz analog and digital recording in a system that's expandable to 96 inputs and outputs. Connect all your synths, sound modules, drum machines and effects processors and mix it all from your computer desktop with absolutely zero host buffer latency. Looking for the latest breakthrough in native audio recording? Look no further.

MORE GEAR FOR THE MOTU STUDIO

Applied Acoustics Lounge Lizard

Lounge Lizard is the very first physical modeling virtual instrument for Digital Performer. What does that mean? Incredible realism and warmth. Physical modeling reproduces the sound and feel of a real instrument in ways that synthesizers and samplers can't. Choose from many classic electric piano presets, or shape your own with powerful, yet intuitive controls. Lounge Lizard delivers the complete, authentic electric piano experience to your Digital Performer studio.



TC Works D-Coder

Produced by Waldorf, the legendary German synth company that brought you PPG Wave and Attack, D-Coder is a Vocoding synthesizer plug-in for TC PowerCore and Digital Performer. D-Coder goes way beyond classic vocoder concepts by providing 100 bands (instead of the usual 30 or so) and an integrated tone-generating synthesizer, allowing you to create vocoding effects with no external carrier signal. It's like having a Waldorf Q synth inside DP, but with no processor drain on your Mac, thanks to Powercore.

VoiceMaster Pro/Baby Bottle


The next generation Focusrite VoiceMaster Pro is the complete vocal channel featuring Class A mic pre, Vintage Harmonics processor, Voice-optimized EQ, Opto-compressor, Tube Sound circuit, 24 bit/96 kHz A-D option, revolutionary Latency Free Monitoring and much more. The award-winning Blue Baby Bottle is a handmade, Class A studio mic ideal for recording vocals, percussion, or any acoustic instruments. Add the Blue Pop/Shock kit and you have an oustanding bundle. \$1548 retail value, now \$999 for a limited time.

BIAS Peak 3

Burn Redbook CD's. Read and write MP3, Dolby AAC[™], 24 bit WAVE and more. Batch process hundreds or even thousands of files. Ultra-fast waveform editing. Run standalone or launch directly from DP3. Unlimited undo/redo with graphic edit histories. View multiple audio documents simultaneously. Unique DSP and looping tools like Convolve, Repair Clicks, Loop Tuner[™], Loop Surfer[™], Guess Tempo[™], Duplicate, and more. Hot swap real-time effects in series, parallel, or hybrid using Peak's Vbox[™] SE VST matrix. Native for Mac OS 8.6 thru Mac OS X - including version 10.2 Jaguar. Optimized for Apple's G4 Velocity Engine. The ultimate editing, processing and mastering companion for Digital Performer.







Summit Audio 2BA-221

The better your audio sounds going into your MOTU workstation, the better it sounds period. Introducing the extraordinary new 2BA-221 continuously variable impedance microphone preamp. Mix mic, line, and

Hi-Z instrument inputs through the 2BA-221's hybrid vacuum tube output and/or its solid state output. Modular, expandable input design, swept high pass filter, insert jack, and internal power supply make the 2BA-221

a powerful tracking and mixing tool.

Glyph Trip2

Glyph Technologies, the industry leader in high-performance audio storage, brings you the ultimate in FireWire disk storage: Trip2. Early-warning SMART technology alerts you to potential drive problems before they happen. Slide a Glyph-engineered, vibration-resistant (and therefore ultra-quiet) drive cartridge into one of six expansion bays and feel the bullet proof reliability through your fingertips. Glyph FireWire is the perfect compliment to MOTU PCI on today's latest Power Macs because FireWire disk access and PCI audio streaming are handled on different busses, so you

maximize the performance of your system.

Raxxess IsoRaxx


The only sound you should be hearing in your MOTU studio is the sound of your speakers. Simply install your computer, external hard drive or any other acoustically challenged equipment in your studio into the IsoRaxx. IsoRaxx has all of the features you need to keep your equipment safe and quiet, reducing fan and hard drive noise by an average of 21dB. IsoRaxx's electrostatic filter intake helps keep dust bunnies out of your hard drives, and the lock-and-key front door keeps your gear from growing legs. With IsoRaxx, you won't miss what you've been hearing.

The MOTU Experts

From purchasing a plug-in to building an entire MOTU-based studio from the ground up, Sweetwater's expert sales engineers can help you make the best decisions for your studio - and your music. Call today for the best in price, selection and service.









www.sweetwater.com 5335 Bass Road • Fort Wayne, IN 46808 Voice: (260) 432-8176 • Fax: (260) 432-1758

800-222-4700



How to #384

I wrote a review of Digidesign's new Digi 002 system that appears elsewhere in this issue. I like to review items that I can actually use on sessions that I'm working on. In this real-world environment it's much easier to find the strengths and weaknesses of a new product. Over the years I have purchased many software packages and audio gear that looked good in the reviews, and said everything I wanted to see on the box, but after a week or two of trying to interface the equipment, or put the software features to work, I found some of the claims to be exaggerations, at best.

As an example of my frustrations, let me recount a story. I used to use a page layout program called RagTime (finally available again). RagTime would allow you to have text at any angle across the page, even vertically. When the text was at an angle you could easily click on the text and edit it, change size, change font, and change style while the text was still at an angle. After RagTime became extinct I bought every single page layout program there was, all of them stating that they worked with vertical text. None of them could actually edit the text while the text was at an angle. You had to enter the text horizontally, rotate the text to view it at an angle, rotate the text back to horizontal, edit, and then rotate it back to the position you desired and view it again. In some programs you had to render the rotated text as a TIF object before you could view it, then delete it and start over if you wanted any changes. It was never as easy as looking at your 50% gray text at a 33° angle across the page, and changing all of the parameters to look the way you wanted it to look in a WYSIWYG (What You See Is What You Get) fashion. It took almost 15 years for other page layout programs to offer this feature.

The same happens with audio hardware. The new piece of gear does everything except the one thing that you need it to do, almost all of the time.

002 SAVES THE DAY

ARCH200

I worked on a project that was recorded at a studio that had a Pro Tools Mix3 system. One of the songs ran up against the 64-voice limit. The plans were to record live strings and

horns on this song. We made a slave session that contained a two-track mix of the song so there was plenty of room left over for additional tracks. We recorded the strings and horns and then planned to make a sub-mix of those 24 tracks and import them back to the original song. Great idea!

Once we started working on the final mix of the song, it became clear that we wanted more control over the internal mix and positioning of the strings and horns. We needed the individual tracks, but with a 64-voice limit, and no Pro Tools HD system available, what were we to do?

Well, we brought in a Digi 002 system and opened up the slave session under Pro Tools LE running on a Powerbook. Since we needed the two Pro Tools systems to sync together, we went back to the TDM system and recorded the time code out of the USD box onto one of the Pro Tools audio tracks. We then imported that track into the slave session, resaved the session, and then opened the session on the Digi 002 system. We connected ADAT optical in and out of the Digi 002, fed from an ADAT Bridge connected to the TDM system. Following along so far? Good.

Since we weren't going to use the sub-mix tracks in the TDM system, we could free up enough voices for four stereo aux inputs. One stereo input for the string sub-mix, and one stereo aux input for the horn sub-mix fed from Digi 002 outs 1-2 and 3-4, respectively. We wanted to be able to control the reverb sends from individual tracks on the Digi 002 system, so we routed the string sends to physical outputs 5-6 and the horn sends to physical outputs 7-8. These channels made their way to the TDM system via the ADAT optical cables. In the TDM system, aux 5-6 and aux 7-8 were fed to the reverbs connected to the TDM system. I was using the TC Electronic System 6000 hardware reverb connected to hardware I/O on the TDM system. Now when I wanted more reverb on just the French Horn, I turned up the send on the French Horn track on the Digi 002 session, the signal traveled over the ADAT optical cable to the TDM system, through the TDM aux output to the 6000, and

► continued on page 108

SURROUND

SATISFACTION

There is an undeniable satisfaction when you're surrounded by those little things in life, like the right refreshment, the right company, the right sound...

Introducing the 1029.LSE[™] PowerPak...the one surround system that will convince you that good things can be brewed into small packages.

Starting with the 7060A LSE[™] subwoofer, which serves as the cornerstone to the system with its full-featured 6.1 bass manager, the PowerPak also includes five award-winning 1029A compact active monitors. Each system comes with our surround sound Setup Guide and Genelec Acousti/Tape[™] making installation quick and precise.

This surprisingly compact system delivers healthy doses [29Hz to 20kHz] of accuracy, dynamics and emotion in stereo or multichannel mode while saving precious control room real estate.

Surround yourself with satisfaction! Discover why GENELEC continues to lead the way in active multi-channel monitoring with the 1029.LSE[™] PowerPak and let your satisfaction get the best of you.



GENELEC[®]

www.genelec.com

International inquiries: Genelec Oy, Olvitie 5, FIN-74100, Iisalmi, Finland T +358-17-83881, F +358-17-812267 In the USA: Genelec Inc., 7 Tech Circle, Natick, MA 01760 T 508-652-0900, F 508-652-0909 Email: genelec.usa@genelec.com

INTRODUCING...



THE UNIVERSAL SAMPLER FOR MAC & PC

MAS RTAS HTDM AU VST DXi MachFive delivers an advanced feature set including 5.1 surround sample playback, support for every major sampler and audio file format, built-in multi-channel waveform editing, four LFO's per preset, on-the-fly crossfade looping within the context of a mix, and much more.

For sound design, music production or broadcast, MachFive delivers the perfect balance of superb audio quality, speed, advanced features and across-the-board compatibility.

- Universal compatibility imports SampleCell, GigaSampler, Akai, Roland, E-rnu, EXS24, HALion and all other major sampler formats.
- Drag and drop audio import supports all major audio file formats.
- Superb sound quality supports sample rates up to 192kHz with on-the-fly downsampling.
- Surround work with true multichannel samples in 5.1 surround.

- Fast operation enjoy instant access to all parameters in one window.
- Built-in effects apply up to lour separate effects on each preset for instant recall in any project.
- Plug-in convenience save everything with your host session for instant recall. No separate application to manage. Supports MAS, VST (Mac & PC), RTAS, HTDM, Audio Units and DXi.

