Defining the Future of Recording ECORDING

www.eqmag.com

HES NYC HOT NEW RECORDING GEAR REVEALED!



plus

Compression Workshop
Complete Guide to Reamping
Hardware, Software,
& Sounds reviewed

A 1



PRO TOOLS

INTRODUCING

Supercharge Pro Tools^{*} | HD with the new HD Accel PCI cards, and enjoy the luxurles of the fastest, most powerful digital audio workstation on the planet.



Impact mix bus compressor plug-in

- Consideration and this completion
- Finitial countrient at a familiar law
- Supports all The Tours shall -channel formats
- Scopercy sampling rates in to 199.818

- Nearly 2x the power of Pro Tools (HD) Ax the power of Pro Tools" (24 MIX
- Up to 192 sumilitaneous audio tracits
- Supreme sound quality and plug-in support.
- Compatible with Pro Tools | HD & all HD-compatible plug-ins
- Exclusive support for Accel-optimized TDM plug-ins including Digidesign's new Impact[®] mix bus compressor

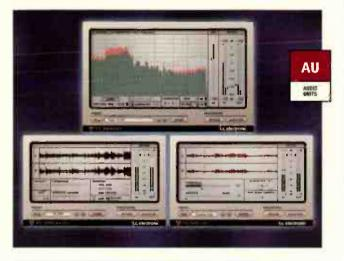
For more information on how you can accelerate your success, visit <u>www.digidesign.com/hdaccel</u>.



Accelerate your success.


TC Electronic Restoration Suite Ground-breaking audio restoration plug-ins for DP4

TC Electronic revolutionizes audio restoration with the new Restoration Suite for the PowerCore platform. Powerful, fast and easy to use, this bundle of hi-end restoration plug-ins provides descratching, denoising and declicking for the most critical applications in audio restoration. The descratching algorithm, based on a collaboration between TC Electronic and Noveltech from Finland, employs a breakthrough firstto-market technology and delivers incredible results. Both the Denoiser and Declicker plug-ins are based on TC's many years of experience in the field of restoration, now with extended functionality. Restoration Suite is one of the first hybrid plug-ins, utilizing CPU and PowerCore DSP processing at the same time to combine the best of both worlds for optimal sound quality and best real-time results.



Glyph Technologies GT 308 Ultimate backup and storage for your MOTU desktop system


The Glyph Technologies GT 308 is the perfect all-in-one storage and backup solution for the MOTU desktop studio. A 3U rack-mount eight-bay enclosure, the GT 308 comes with up to six hot-swappable GT Key FireWire drives, perfect as target drives for multitrack audio recording, storing your MachFive soundbank folder or temporary archiving of your DP4 projects. The right-hand expansion bays offer options of AIT backup, SCSI hot-swap receivers, DVD-R/RW and/or CD-R/RW. Like other GT Series solutions, the GT 308 features QuietMetal[™] for ultra-quiet performance and Glyph's Integrity[™] FireWire hot-swap technology to ensure the best reliability and performance. Included with the GT 308 is the GT 051, a tabletop hot-swap enclosure that makes content more portable and expansion easy.



BIAS Peak 4 — 4 Is More

The ultimate waveform editing companion for DP4 and MachFive

Burns redbook CD's directly. Reads/writes MP3, MP4(AAC[™]), 24 bit WAVE & more. Batch process dozens or even thousands of files. Ultra fast waveform editing now even faster. Launch directly from DP4. Unlimited undo/redo with graphic edit histories. Unique DSP and looping tools like the stunning new sample based ImpulseVerb[™], Change Duration envelope, Harmonic Rotate, Bit Usage graph, Grid Markers from Tempo, plus Repair Clicks, Loop Tuner[™], Loop Surfer[™], Guess Tempo[™], Duplicate, and more. Improved Region Cross-fade Editor and new Content Drawer. Hot swap real-time effects using Peak's included Vbox[™] SE VST matrix. Supports Audio Units and Core Audio. Optimized for Mac OS X, multi- processors, and the Altivec G4 Velocity Engine. Includes new Squeez[™] pro compressor/limiter, Freq[™] EQ, and more.




ADAM Audio P11A Studio Monitors Two-way shielded active monitors for your MOTU studio

With groundbreaking innovation in electro/acoustic transducers, no-compromise design, superior materials and the same A.R.T. (Accelerated Ribbon Technology) folded ribbon tweeter found in all ADAM monitors, ADAM's P11A two-way shielded active monitors deliver your mix with astonishing clarity. Connect a pair to the main outs of your MOTU 828mkII FireWire audio interface — or any MOTU I/O — to hear your mixes with unique imaging and outstanding transient response at a very attractive price point. Europe's "Keyboards" magazine held a studio monitor shootout between no less than 25 professional monitor systems, and the ADAM P11A's came out at the top of the heap. One listen, and you'll be hooked, too!

GADAM

www.sweetwater.com • info@sweetwater.com • 800-22



Room with a VU

- STUDIO NAME: Mojo Vegas Recording Co.
- LOCATION: Ringwood, NJ
- CONTACT: www.mojovegas.com
- KEY CREW: Steve Brown, owner, producer, engineer; Jim
- DeSalvo, engineer, mastering; PJ Farley, producer
- CONSOLE: Mackie 24/8

Mitch

- RECORDERS: TASCAM DA-88 [3], CDR-700 [2], DA-30
- MONITORS: Mackie HR-824, Yamaha NS-10, Auratone, Sony MDR7506 headphones
 - OUTBOARD: FMR Audio RNC, Behringer Multicom, AutoQuad; ART Levelar [2], dbx 163x, Korg DT1 Pro tuner, Peavey Q215 EFFECTS: Antares Auto-Tune, TC Electronic M300 [2], Digitech Vocalist, SansAmp GT-2, SansAmp Bass DI, assorted Maxon, Guyatone, and Boss pedals

MICROPHONE PREAMPS: Focusrite VoiceBox, Behringer Ultragain Pro, Behringer Ultra DI

MICROPHONES: Neumann TLM103, Audix OM5 [4], Audio-Technica ATM25 [4], AT4051 [2]; Shure SM57 [4], Radio Shack megaphone

SAMPLERS/KEYBOARDS: Akai S1000, Korg Triton, Roland Super JV, Peavey DPM-V2

COMPUTERS: Apple Mac G4, Carrillon PC

DAW: Digidesign Digi 001

SOFTWARE: Digidesign Pro Tools LE, Sonic Foundry Acid, Steinberg Nuendo, Emagic Logic

GUITARS: Peavey Wolfgang, one-of-a-kind Hamer V, Les Paul; Fender Custom Shop Telecaster, Stratocaster; Guild steel-string, Taylor steel-string, Schoepher Les Paul 12-string, Kramer bass, Takamine nylon-string AMPLIFIERS: Peavey 5150 CABLES: George L, Monster POWER CONDITIONING: Furman PL-8

STUDIO NOTES: "I've had the studio in my house here in Ringwood, New Jersey, for 10 years," says Mojo Vegas owner Steve Brown. "After the success of Trixter [Brown played guitar in the platinum-selling metal band, and wrote many of their hits], the dream was to have my own version of Eddie Van Halen's 5150 studio . . . so we built Mojo Vegas, a.k.a. 6160.

"Maz, the guitarist in my new band 40 ft. Ringo, and I constructed the studio in the unfinished basement of my house. No big-deal acoustic treatment — just a great room to make records. I'm very much into simple recording: I put the mics up, add a little compression and EQ when I mix, and boom ... rock!

"The studio has been the creative underground lair for me and my partner-in-crime, PJ Farley (bassist in Trixter and 40 ft. Ringo) — we've played together for 15 years.

"We've made a bunch of records here and now we're producing and writing for other artists. I do a lot of work with Creative License Company in New York, where I've placed music with Pfizer, Intel, and Fox TV. I'm also a member of Taxi, where I submit a lot of music.

"Currently, we've just finished mixing a great band from Oklahoma called The Stellas, live at CBGB, we're starting to record the second 40 ft. Ringo CD, and we're shopping a deal for Tommy Lee's guitar player, J3. As we've learned in this crazy music biz, you have to have a bunch of things going at all times to keep the money rolling in."

HEY, *EQ* READERS. WANT US TO FEATURE YOUR STUDIO? SEND PICS AND INFO TO mgallagher@musicplayer.com.

COMMUNICATION

STRALTS!

SATISFACTION

At GENELEC we believe that communication and creativity go hand in hand.

For twenty five years we've listened to our clients and developed the finest and most complete product line of active monitors in the professional audio industry.

With thousands of qualified installations, both large or small, loud or soft, we're ready to guide you through that all important monitor decision. A trip to our web site puts a wealth of detailed information at your fingertips. A phone call gets you GENELEC's special individualized attention, necessary to make the right choice.

We create great speakers because we listen to our customers. You communicate your needs, we build the speakers that satisfy. Call GENELEC today.



GENELEC[®]

www.genelec.com

International inquiries: Genelec Oy, Olvitie 5, FIN-74100, Iisalmi, Finland T +358-17-83881, F +358-17-812267 In the USA: Genelec Inc., 7 Tech Circle, Natick, MA 01760 T 508-652-0900, F 508-652-0909 Email: genelec.usa@genelec.com World Radio History MOTU www.motu.com







02004 MCTU his + 1950 Microsoftig att. Avenue + Dambrid World Radio History 2760 + 617 578 dt.01 flat + www.ro. u.c. ni + nfe@mete.com

Defining the Future of Recording STROKES

www.eqmag.com

HES NYC HOT NEW RECORDING GEAR REVEALED!



plus

Compression Workshop Complete Guide to Reamping Hardware, Software, & Sounds reviewed

1. 3





INTRODUCING

Supercharge Pro Tools[®] | HD with the new HD Accel PCI cards, and enjoy the luxuries of the fastest, most powerful digital audio workstation on the planet.



Impact mix bus compressor plug-in

- Considerable Hills drivpresse
- Printing compositions of a fidencial Chronic
- Summers of the Tons multi-change formats
- Supports sampling rates up to 3.92 kHz

- Nearly 2x the power of Pro Tools (HD)
 4x the power of Pro Tools (24 M1X)
- Up to 192 simultaneous audio tracks.
- Supreme sound quality and plug-in support
- Compatible with Pro Tools HD & all HD-compatible plug-ins
- Exclusive support for Accel-optimized TDM plug-ins including Digidesign's new impact[®] mix bus compressor

For more information on how you can accelerate your success, visit <u>www.digidesign.com/hdaccel</u>.



Accelerate your success.

D32XD

WITH THE D16XD AND D32XD PRO QUALITY DIGITAL RECORDING JUST GOT A WHOLE LOT EASIER.

XD equals Xtended Definition. Stunning 96 kHz/24-bit resolution, true analog compression, up to 16 simultaneous record tracks, effects galore, digital I/O, USB connectivity, and a built-in CD-RW. The new D16XD and flying-fader equipped D32XD digital recorders masterfully blend this state-of-the-art technology with intuitive functionality.

The clean ergonomic layout – highlighted by our exclusive TouchView graphical display – is designed to enhance your creativity throughout the entire recording process. Add even more flexibility with powerful options including 8 additional inputs, 8 more analog compression channels, and 24-bit ADAT lightpipe I/O. If recording music is your life, life just got easier. Check out the new Korg Xtended Definition studios today – and go pro.



FEATURES

2003

14 AES 2003!

DECEMBER

Aisles and aisles of hot new recording gear at the 115th annual AES gathering in New York. Tools and trends - get your drool on herel

Gordon Raphael 32 The Strokes' producer sets up shop

in London.

- 42 The Art of Recording Craig Anderton on compression.
- 46 The Complete Guide to Reamping How to separate sounds from

performance.

EQ "Exceptional Quality" 93 **Awards** Something new is coming to EQ's reviews.

DEPARTMENTS

- 4 Talk Box
- Punch-In 6
- 112 Room With a VU Soundmoves Mastering & Recording, Burbank, CA



EQ REVIEWS

MOTU DP4 🥌 54

ENS

Audio+MIDI DAW for OS X **RØde K2** 58

- Tube condenser microphone 64 **Ableton Live 3** Sequencing, arranging, looping, and live performance software
- 70 **Emagic Space Designer** Convolution reverb plug-in
- 76 **TC PowerCore FireWire** DSP rack
- 78 **Focusrite ISA428** Mic preamp
- 80 Blue The Ball Dynamic microphone
- 82 Prosonig Morph VST sound-morph plug-in
- 84 TASCAM US-122 USB audio and MIDI I/O
- 88 **PreSonus TubePre** Mini tube warmer
- 88 Electro-Harmonix Black Finger & LPB 2ube Tube-based stompboxes
- **M-Audio Studiophile SP-8S** 89 Studio subwoofer

Sounds

- 90 PrimeSounds A Funky Future 🥌
- M-Audio Latin Street 90
- 90 **Ueberschall** House Musique
- **Advertiser Index** 97
- **102 Product Spotlight**



World Radio History

COLUMNS

Session File by Lisa Roy 94 Bass with Sting and Nathaniel Kunkel

Power App Alley

- **Propellerhead Reason** 96 Automating effects parameters via LFOs
- **Cakewalk Sonar** 08 Constrain MIDI notes to scales
- **100 Emagic Logic** Setting up close-field+sub monitoring
- **104 Steinberg Wavelab** Rip and convert audio CDs





105 Classified Ads

"The KSM44 has amazing presence on vocals. It's a great all-around condenser mic." -Eddie Kramer (Jimi Hendrix, Led Zeppelin, Kiss, the Beatles, ...)

"I found the KSM44 to have an excellent natural quality with good presence and a nice open top end. This mic is so smooth in the midrange, even a banjo sounded good!" -Joe Chiccarelli (Beck, U2, Elton John, ...)

"I tested the KSM44 on vocals, bass, guitar, and drums, and haven't stopped using it since. It's hard to describe, but there is an immediacy to the KSM44 that is very appealing – sort of like a dynamic mic, but more elegant." -Brad Wood (Smashing Pumpkins, Liz Phair, Better Than Ezra, ...)

For a mic with such low self-noise, it sure creates a lot of buzz.

"The KSM44 is the quietest microphone I have ever used, and one of the best sounding too." -Tom Jung (Pro Audio Review, DMP Records, ...)

"As I compared the KSM44 to a mic I consider to be an old favorite, my ear immediately chose the KSM44. Shure has a fantastic studio mic that I can use for critical recordings – it's going to become a standard, very fast." -Bil VornDick (Alison Krauss, Bela Fleck, Mark O'Connor, ...)

"My first impressions of the KSM44 were warm, round, full – dare I say it? Fat!" -Bob Ross (Recording Magazine)

"The KSM44 is a remarkable achievement. I am especially impressed with the versatility of this microphone and have yet to find its limits." -Steve Albini (Nirvana, Page and Plant, PJ Harvey, ...)

"I was given the KSM44 prototype early-on, not knowing its intended purpose - so I tried it on everything. Guess what, it worked on everything!" -Chuck Ainlay (Trisha Yearwood, Mark Knopfler, George Strait, ...)



The KSM44 multi-pattern studio condenser microphone has become quite the conversation piece in studios around the world. Maybe that's because its incredibly low self-noise (7 dB) lets you record only what you want to hear. Or maybe it's the three polar patterns and the design of the externally biased dual-diaphragm cartridge. Once you experience it for yourself, you'll be talking, too. To discover what makes the KSM44 so buzzworthy, call 1-800-25-SHURE or visit www.shure.com.

Talk Box

Vol. 14, No. 12 December 2003



THE YEAR IN REVIEW

For those of us who live the nose-to-grindstone studio life, months tend to fly by - and 2003 has been no exception. With 2004 just around the corner, we can all zoom out a bit, close the chapter on the previous 12 months, and consider what we've done with that time. Were we more or less prolific than in years past? Did the quality of our work improve? Did our studios and methodology evolve? Did our music find a global audience, or was it kept closer to home?

On a practical note, December represents a great opportunity to make an archive of all the sessions from the past year. I've been doing this for over a decade, and have a Brinks safe stuffed with CDs, DATs, and ADAT and DA-88 tapes as a result, with each carefully labeled and date-stamped. | also keep a duplicate set squirreled away in another location for safekeeping. Even though I faithfully make backups during and after each project, putting together a tidy year-end compilation (or "box set") has proven beneficial. On several occasions I've revisited some demos that never saw the light of day, and turned them into something new and viable. Other times I've taken little riffs or sounds from a previous session and put them to good use in a new project - especially useful during those breakneck deadline situations when you know exactly what you need, and that drum fill from Project #156 will work perfectly. Perhaps this will be the year that you start an archive, if you haven't already.

Speaking of yearly recaps, 2003 has been a noteworthy year for EQ magazine. In June we debuted our redesign, as well as the newly expanded editorial team. As we go to print, we've learned that EQ has been selected as a finalist for "Best Redesign" award at the upcoming Ozzies (an annual event hosted by Folio magazine). We hope you've been enjoying the new EQ as much as we have, and we look forward to celebrating many more Decembers with you in the future.

-Greg Rule

The BAND STAND

Name a recording, editing, or mixing tip that has served vou well.



Grea Rule. **Executive Editor** If you're using stereo drum loops, split them apart at the transients (á la ReCycle) and move the kicks to their own track, the snares to their own, and so on. This gives you way more control of the loop components when it comes time to mix



Mitch Gallagher. Editor In my last studio I was forced to place my computer's monitor off to the side, rather than in front of me between the speakers. Now t prefer working that way, as I must listen and mix with my ears, rather than with my eyes.



Craig Anderton, **Editor at Large** From Michael Stewart Llearned that it's usually best to shut off your conscious mind when playing. And from German musician Dr. Walker, I learned that a mixing console is an instrument, not just something for setting levels and EQ.

John Kroah Technical Editor Don't spend too much time polishing turds. I used to waste time working

on a loop, live track, or whatever, trying to make it into something it wasn't Now, if I don't like something or it doesn't work I find something else that does.

Executive Editor: Greg Rule, gregrule@musicplayer.com Editor: Mitch Gallagher, mgallagher@musicplayer.com Managing Editor: Debbie Greenberg, dgreenberg@musicplayer.com

Technical Editor: John Krogh, ikrogh@musicplayer.com Editor at Large: Craig Anderton, canderton@musicplayer.com Contributing Editors: Gerry Bassermann, Dan Brown, David Frangioni, Steve La Cerra, Jerry McPherson, Gary Mraz, Roger Nichols, Kevin Owens, Lisa Roy

Art Director: Doug Gordon, dgordon@musicplayer.com Staff Photographer: Paul Haggard, phaggard@musicplayer.com Publisher: Valerie Pippin, vpippin@musicplayer.com

Associate Publisher/Northwest Advertising Sales:

Dan Hernandez, Tel: 650-513-4253, Fax: 650-513-4646; dhernandez@musicplayer.com

East Coast Advertising Sales: Joe McDonough Tel: 212-378-0492, Fax: 212-378-2158; jmcdonough@musicplayer.com

Southwest Advertising Sales: Pete Sembler Tel: 650-513-4544, Fax: 650-513-4646: psembler@musicplayer.com

Northeast/Europe Advertising Sales: Gary Ciocci Tel: 603-924-9141, Fax: 603-924-9209; gciocci@musicplayer.com Sales Administration Manager: Lauren Gerber Tel: 650-513-4528, Fax: 650-513-4646;

loerber@musicplayer.com Manager of Specialty Sales: Joanne Martin Tel: 650-513-4376. Fax: 650-513-4646: imartin@musicplayer.com Sales/Marketing Administration Assistant: Laney Erokan Tel: 650-513-4397, Fax: 650-513-4646; lerokan@musicplayer.com

THE MUSIC PLAYER GROUP

Vice President: Louise Rogers Group Publisher: Valerie Pippin Editorial Director: Michael Molenda Financial Analyst: Cheri McElroy Credit Manager: James Wallace Production Manager: Arny Santana Marketing Director: Carrie Anderson Circulation Manager: Heather Harmon Newsstand Sales and Marketing Manager: Pam Santoro Assistant Circulation Manager: Rosario Perez Assistant Circulation Manager: Maribel Aleman Imaging Technicians: Joe Ging, Martin Ruiz Reprint Coordinator: Karen Jacobs Administration Support: Sandra Pollard

WWW.EQMAG.COM

Web team: Matt Dula, Joe Gero, Coral Xu, I-Hsun Huang, David Pak, Greg Rule

Published By

UNITED ENTERTAINMENT MEDIA, Inc. a CMP Information Company PRESIDENT/CEO: Tony Keefe CONTROLLER: Doug Krainman

Please direct all editorial and advertising inquiries to: eg@musicplayer.com

Please direct all subscription orders, inquiries, and address changes to: Rosario Perez, 650-513-4308, F: 650-513-4642, rperez@musicplayer.com

Websites: www.eqmag.com & www.keyboardmag.com

Publisher assumes no responsibility for return of unsolicited manuscripts, photos or artwork. EQ (ISSN 1050-7868) is published monthly by United Entertainment Media, Inc., a CMP Information company. Reproduction of material appearing in EQ is forbidden without written permission. Periodicals postage paid at San Mateo, CA and additional mailing offices. POSTMASTER: Send address changes to EQ, P.O. Box 0532, Baldwin, NY 11510-0532. SUBSCRIPTIONS: U.S. \$29.95 for 1 yr.; CANADA add S10 per yr. for surface; other countries add \$15 per yr. for surface; All add \$30 per yr. for Airmail. All subscriptions outside the U.S. must be pre-paid in U.S. funds-by International Money Order, checks draw from a bank located in the USA Visa, MasterCard or American Express. Back issues \$5. All product information is subject to change; publisher assumes no responsibility for such changes. All listed model numbers and product ufacturers' registered trademarks. Printed in the U.S.A



NEW! FW-1884

The best DAW control surface with built-in FireWire[™] audio-MIDI interface.

Assignable footswitch jack for punch-ins or MIDI control.

BERE Eight analog outputs for 0 B 回 L/R and 5.1 surround sound matrices

Fourteen DAW shortcut buttons including Save, Revert, All Safe, CLR Solo, Marker, Loop, Cut, Delete Copy,

Paste, ALT/CMD, Undo, Shift and CTRL. Your mouse and keyboard will feel very neglected.

Eight channel inserts.

N Extra Firewire

port so you

external hard disks or

daisy-chain to our FE-8

computer systems.

FRONT

CO-DEVELOPED WITH

expander.

can connect to

Word Clock in

and out for ac-

curate sync with

Channel strip rotary encoders can be assigned to 8 Auxes or-Pan via keypad.

Eight channel strips with 100mm, touchsensitive motorized faders, Mute, Solo and Select buttons, Pan, trim and access to 4-band parametric EO.

It's an 18-input, 24bit/96kHz* Firewire audio I/O box...and a 4-in/4-out MIDI interface! And a mapped controller for Digital Performer[™], Nuendo[®], Logic[™], Sonar[™] and Cubase[•]!

Add banks of eight channel strips with FE-8 expanders.-

Separate Phones. **Monitor and Solo** (AFL/PFL) controls.

Why

spend extra on audio and MIDI I/O boxes? **Co-developed** with Frontier Design Group, the new three-in-one FW-1884 has everything you need to maximize workstation productivty in a single intuitive tool. For far less than the cost of a piecemeal approach.

Fire up the FW-1884 at a TASCAM dealer or visit our web site for more information.

Weighted jog/shuttle.

No more mouse-and key board juggling: **Dedicated transport** buttons plus Nudge, cursor, In/Out/Set, Locate, function and Bank Switch keys.



TASCAM

www. tascam



*Full 96kHz operation on all analog I/O channels with compatible DAW software. ©2003 TASCAM All Rights Reserved. All freatures and specifications are subject to change without notice. Sonar is a trademark of Twelve Tone Systems. Nuendu and Cubase are registered trademarks of Steinberg Media Technologies AG. Digital Performer is a trade-mark of Mark of the Unicorn. Logic is a trademark of Emagic/Apple Computers.

CONTRACTOR

.com

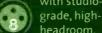
DJ AND PRODUCER

PERSONAL CREATIVITY



100mm,touch-sensitive motorized Master fader. Varoom!

Eight balanced 1/4" / XLR analog Mic/Line inputs with studio-



headroom. low-noise mic preamps and switchable phantom power, XLR Input 8 is even switchable from Mic/Line to Guitar level.

Punch-Tips & News You Can Use

BY GREG & CRAIG

techwatch Infrasound Puts the Low in Lowdown

Think 20 Hz is rock bottom? Think again, according to recently infrasound studies. . . . "People who experience a sense of spirituality in church may be reacting to the extreme bass sound produced by some organ pipes," reports Jonathan Amos, BBC News Online science staff. "Many churches and cathedrals have organ pipes that are so long they emit infrasound [10-20 Hz], which is largely inaudible to the human ear. But in a controlled experiment in which infrasound was pumped into a concert hall, UK scientists found they could instill strange feelings in the audience at will. These included an extreme sense of sorrow, coldness, anxiety, and even shivers down the spine. Sound 'gun' infrasound has become the subject of intense study in recent years. Researchers have found that some animals, such as elephants, can communicate with low-frequency calls. Infrasound can be detected at volcanoes and may provide a way to predict eruptions. And recent work by some of the scientists involved in this latest study found that hauntings - the feeling that something or someone else unseen is in a room or building - may also be explained by the presence of infrasound." For more, browse to http://news.bbc.co.uk/1/hi/sci/tech/3087674.stm.

News

EO Recongnition At presstime EQ was notified that it had been chosen as a finalist for "Best Redesign" at the upcoming 2003 Ozzie Awards, An extra loud shout out to EQ art director Doug Gordon for creating the sleek, clean new look that's turning heads around the world.





Griffin iTrip

Owners of iPods can listen to their mixes through car stereos with Griffin's wireless

iTrip FM Transmitter. At presstime, Griffin announced that the new iTrip for third generation iPods has begun shipping. The new model is similar to the original iTrip units and retains its most popular features, such as unlimited station frequencies and battery-free iPod mating design. The new model improves upon its predecessor with a sleeker body style, new power saving features, and a red LED to match the new iPod's red backlight. The new iTrip is costs \$35 dollars and is available directly from Griffin Technology at www.griffintechnology.com.

Trip

4:48

shadow of The Sun 7 of 14 **BudioSlave Rudioslave**


World Radio History

0:55

menu

Audioslave

PAUL VAN DYK



CD of the Month Paul Van Dvk Reflections

In some studio circles, DJs don't get much respect. After all, they just stand up there and spin other peoples' music, attract lots of groupies, and get paid insane amounts of money for it . . . right? This might be the case with a few overrated, under-talented examples, but it surely is not with folks such as East Berlin export Paul Van Dyk. A top international DJ for years, and also an accomplished producer, he's out to raise respect with Reflections, his new electronic dance album as a producer/artist á la BT, While decidedly more synthetic and trance oriented than BT's latest eclectic offering, Reflections is a gorgeous disc packed with hypnotic rhythm programming, lush synthscapes, and haunting vocals. If you loved Chicane's landmark disc Behind the Sun, you won't want to miss Reflections. "I want people to lose themselves in my music," says Van Dyk in his bio. "Simply spinning or producing some tracks without feelings, without communication, without inspiration . . . this isn't enough. My music grows with the reactions of the listeners, there's communication between us." Learn more at www.paulvandyk.com.



G

letp

7

e

HANDGEEK STUDIO CALENDAR

Palm owners will want to wrap their hands around StudioCalender+, a recording studio management program for Palm OS handhelds that features a session scheduler with fields for client, producer, recording engineer, and second engineer. At just \$9.95, it's a sinfully affordable system for keeping track of clients. recording setups. and billing. It also has an alarm, plus note taking and client invoicing features. A free 30-day demo version of the software is available at the company's website: www.handgeek.com.



News Fletcher Saved

PMI Audio Group announced that acquired all of the rights from the now defunct company, Fletcher ElectroAcoustics. PMI Audio has purchased all of the intellectual property rights, and all of the goodwill from The Richard J. Smith Company in the UK, who acted as the liquidators after Fletcher ElectroAcoustics filed for bankruptcy last year. According to PMI Audio President Alan Hyatt, "This acquisition solidifies our position with Joemeek. Retaining the ownership of all the trademarks and IP rights allows us to protect ourselves from outside companies trying to imitate or market goods by associating them to Joemeek."

The next generation of Meeks will hit the street in the next few months. The new Joemeek units have been totally re-designed to bring the units to a level of quality that would make Joe Meek proud.

PMI Audio Group is a distributor and manufacturer of high-quality recording equipment and accessories. Their lines include: Studio Projects, Toft Audio Designs, Stephen Paul Audio, Joemeek, Groove-Doctors, and Sony Professional Audio. More information can be found at www.pmiaudio.com.

News Gibson Audio

Gibson - not just for guitarists any more. "Gibson is expanding beyond its core instrument business into the exciting and rapidly evolving world of consumer electronics." says a company spokesperson. "With the founding of Gibson Audio, the company brings its long tradition of quality, prestige, and innovation to a new and innovative line of consumer audio products."

Building on Gibson's legacy, Gibson Audio will "design and develop audio products at the point of convergence between cutting edge digital technology and traditional consumer electronics." The new company motto is "pure and simple."

"As digital audio technology brings more and more power to consumers," says Kris Carter, President of Gibson Audio, "there is a great need for simplifying the user experience so that normal Joe and Jane Consumer, who don't have engineering degrees, can enjoy all of the amazing bonefits that these technologies bring."

While Gibson Audio has yet to announce specific product offerings. it has said that the first rollout is slated for the upcoming Consumer Electronics Show.



update **DigiTech RPx400**

When we reviewed the DigiTech RPx400 back in July, drivers for Windows 98/ME were said to be forthcoming. However, this related only to the MIDI drivers; the USB audio drivers that ship with Windows 98SF/ME support the RPx400 like any other audio I/O box. The MIDI driver that allows the RPx400 to be used as a foot controller for the ProTracks software is slated for release in late 2003/early 2004. Until then, RPx400 users can lay down tracks and record, but will need to manually start and stop recording on their PC as opposed to using the foot pedal.

To use the RPx400 currently under 98/ME, it's necessary to disable the MIDI portion of the pedal so Windows doesn't try to load a MIDI driver, which can affect ProTracks. To do this, hold down the RPx400 Store button on power-up. The display will show MIDI Off, meaning that the MIDI portion of the pedal has been disabled. From there, plug the USB cable into the PC and the USB audio drivers should load under 98SE/ME.

The RPx400 will stay in MIDI Off mode until it's reset, so when the new drivers appear, after installing them in the computer, hold down the RPx400 Store button during power-up again to switch MIDI On.

Those who purchased the RPx400 for use with Windows 98/ME can either upgrade to Windows 2000/XP, wait for the drivers, or apply to become beta testers for the new drivers by contacting DigiTech customer support.

In other news, Sonar 3.0 offers control surface support for the RPx400 footswitch.







techwatch AudioPad

Mad science? Not according to MIT grad students James Patten and Ben Recht (a.k.a. Localfields). Their Audiopad is a unique composition and performance instrument for electronic music that tracks the positions of objects on a tabletop surface and converts the motion into music. "One can pull sounds from a giant set of samples, juxtapose archived recordings against warm synthetic melodies, cut between drum loops to create new beats, and apply digital processing all at the same time on the same table," says James. "Audiopad not only allows for spontaneous reinterpretation of musical compositions, but also creates a visual and tactile dialogue between itself, the performer, and the audience.

"Audiopad has a matrix of antenna elements which track the positions of electronically tagged objects on a tabletop surface. Software translates the position information into music and graphical feedback on the tabletop. Each object represents either a musical track or a microphone." Get the facts - and see mini movies of the device in action - at http://web.media.mit.edu/~jpatten/apad/ or email James at ipatten@media.mit.edu.



update **Roland V-Synth**

The Roland V-Synth (reviewed in the August issue) update to V1.50 offers a sub-oscillator for analog modeled oscillators, analog-modeling waveforms taken from the D-50 synthesizer, patch category search function, and a COSM filter model of the TB-303 Bass Line. Go to www.v-synth.com to update; a computer with USB interface is required.

News Industry Blotter

Mackie Designs announced a change the company's corporate designation from Mackie Designs Inc. to Loud Technologies Inc. The change is intended to eliminate confusion between "Mackie" the company, and "Mackie" the brand. The change is also aimed at clarifying the positioning for each of the individual brands under the new Loud Technologies umbrella. Currently there are seven brands in the Loud portfolio: Mackie, the primary music industry retail brand; TAPCO, the entry-level retail brand; EAW, the high-end sound reinforcement and pro touring brand; RCF, the commercial/industrial sound brand; RCF Precision, the OEM loudspeaker components brand; SIA Software, the sound system measurement software brand; and Acuma Labs, the brand of embedded software solutions for pro audio. More info at www.mackie.com and, coming soon, www.loud-technologies.com.

After almost four years, Universal Audio is moving from its current location one block from the Pacific Ocean to a larger, plusher home in leafy Harvey West Park, Santa Cruz, CA. Although this means the engineers will have to travel further to surf, the new premises offer almost 10,000 square feet with room to grow. Universal Audio's phone and fax numbers will remain the same, as will all email addresses. The new mailing address will be: 330 Encinal Street, Santa Cruz, CA 95060.



.....

Brad Lunde, president of Transamerica Audio Group, has announced a new U.S. sales and marketing agreement with New York-based Metric Halo, provider of high-resolution digital audio solutions for computer recording, mixing, signal processing, and analysis. Transamerica has quickly become a premier U.S. importer/distributor for high-end audio. Its current product lineup includes AEA ribbon microphones, Apex,

ATC Loudspeakers, Brauner, Drawmer, Geoffrey Daking & Co., George Massenburg Labs, Mission Audio, Phoenix Audio, Soundelux, SoundField, and Z-Systems.

Harman Pro North America (HPNA), the US distributor for AMEK, BSS Audio, and Soundcraft, today announced that it has relocated all of its operations from Nashville, Tennessee to Northridge, California, According to HPNA Vice President & General Manager Kim Templeman-Holmes, the move will enhance service by providing customers with support until 6:00 PM Pacific time. "From our new location in Northridge, we can support customers in all time zones until the very end of their business day. At the same time, because we are integrated within the larger Harman campus, we will be able to facilitate communications from the field to all levels of Harman management and maximize synergies with the other Harman brands."



www.yamaha.com/proaudio www.yamaha-mg.com

Show Your TRUE COLORS

Yamaha has been crafting some of the finest creative tools in the music field for a very long time: musical instruments for over 100 years, PM mixing consoles for 30, and digital mixers for 15. Discerning artists worldwide have preferred these tools, because of their ability to paint a musical picture with unparalleled brilliance. Reveal the depth of your musical vision with every sonic shade and hue under your total control.

If you're serious about your art, check out Yamaha's outstanding new MG-Series mixers today...and show your true creative colors.

A YAMAHA DESIGNED **MG SERIES MIXING CONSOLE** MG10/2 MG12/4 MG16/4 MG16/6FX MG24/14FX MG32/14FX

randan



EL L

©2003 Yamaha Corporation of America, Pro Audio Department, P.O. Box 6600, Buena Park, CA 90622-6600, All rights reserved.



News BCI Workshops

Just launched: Business Chops for the Independent (BCI) training workshops. BCI workshops provide practical business tools for music industry professionals to increase their business savvy and career opportunities in the industry. The first BCI workshop was held September 15 at Sportsmen's Lodge, in Studio City, California, and was attended by nearly 100 top record producers, engineers, and music business owners, including Andre Fisher (producer, Natalie Cole, Lalah Hathaway, Tony Bennett), John McEwen, Rafa Sardina (engineer/producer, Angie Stone, Luis Miguel), Jimmy Haskell, Bill Dooley (Record Plant), Francis Buckley, Peter Byrne (musician, Naked Eye), Robert Shahnazarian (Sony Music), Matt Forger (engineer, Michael Jackson), Leanne Ungar (producer/engineer, Leonard Cohen, Laurie Anderson), and many more. For info on the next meeting, browse to www.business-chops.com.



Left to right: John Stiernberg (Stiernberg Consulting, and author of *Succeeding In Music*), Ron McCarrell (President and Chief Marketing Officer of DH1 Studios, Inc.), David Schwartz (COO of Mpowered Ideas Media), AI Schmitt, (DH1's Music Director and 11-time Grammy-winning engineer/producer), Claris Sayadian-Dodge (founder and principal of studioexpresso), and Tom Menrath (Director of Business Development, GC Pro/Guitar Center).


photo: Candace Kentopian

Surfboard

As we peruse the inner recesses, nooks, and crannies of the web, we're constantly flagging sites, news items, and useful tidbits that we feel will be of interest to you. Such as:

www.dolby.com/tech/Multichannel Music Mixing.pdf

Three years after the launch of the new multichannel music delivery formats, many artists, engineers, and producers are still looking for fundamental information on how to best mix and manage music in the multichannel environment. Now Dolby Laboratories has authored a primer for the professional music production community on best practices for this rapidly developing market. Available as a free PDF download, Dolby 5.1-Channel Music Production Guidelines is the first such document to clearly present a technical blueprint for



creating music in 5.1 channels. The publication covers a range of topics such as proper equipment and speaker placement, calibration for proper monitoring, metadata planning and implementation, program interchange guidelines, and contains an explanation of the many new terms spawned by 5.1-channel production. It also provides accurate information that dispels myths concerning both center and LFE channel usage. Mix and mastering data sheet templates for 5.1-channel projects are also included.



http://onesource.pan.com

The PAN Network, birthplace of online digital audio, has announced that its OneSource e-CD Distribution System has raised the pay-out percentage on retail sales of digital downloads to as much as 95%. The base pay-out on all digital downloads is now 80%, which itself is the amongst the highest in the industry. When sales are generated directly from the artist or label's website, the artist or label also captures the affiliated retailer pay-out, making the total pay-out as much as 95% of the sale. This means that if an e-CD sells for \$10, the artist or label gets paid as much as \$9.50 on every sale. PAN also

announced that all titles sold through its OneSource e-CD Distribution System now carry a Lifetime Music Guarantee, which insures that if someone buys and downloads an e-CD through OneSource and subsequently suffers a computer disk crash, a virus attack, or otherwise loses their music files, they can re-download whatever they had previously purchased at no additional charge. Because every e-CD delivered by OneSource is personalized with the name of the buyer, the Lifetime Music Guarantee is a natural extension of the technology underlying the OneSource distribution platform.

Apple iTunes Music Store/Russ Landau

Fans of the smash TV series *Survivor* won't want to miss this one. Russ Landau, the show's composer, has had many requests for his sweeping, world-pop *Survivor* themes. Now he's making them available to the public via Apple's iTunes Music Store with *Russ Landau* — *Ancient Voices, the Survivor Themes.* "I'm thrilled that proceeds from this release will be going directly to The Whaleman Foundation," says Landau, "a group that fosters education and preservation of whale habitat. You'll see why




when you hear the theme! I'm also very excited to be releasing this in cooperation with Apple, a company that I feel operates with ethics and humanism." Just one caveat: If you're a PC user, you'll need to enlist a friend with a Mac for download — although Apple promises PC compatibility in the near future

-	-53		-		
-	-	-			
	-	115		1	1
	-	-	-	-	-
34		-			-

www.musicxp.net

Out of the box, Windows XP is an excellent system for digital audio applications. However, a few tweaks can help improve performance, and optimize your machine for audio rather than, say, networking applications. MusicXP.net includes important tuning tips, as well as tips on installing XP, how to remove XP components, and the lowdown on XP services. If you want a lean, mean audio machine for Windows, check in here.









SONARE

PRODUCER EDITION

Inspiration > Speed > Precision

In today's fast-paced production world, it's not enough to have all the features at your fingertips. SONAR 3 offers a complete software-based production environment that expands your creativity with fast, intuitive controls that capture and excite your inspiration; and powerful, precision tools for true real-time editing. And SONAR 3 provides unparalleled customization, allowing you to fine-tune your studio to match your workflow. Take your music to new heights with SONAR 3 today.

Completely redesigned UI Cutting edge mixing environment Advanced MIDI routing & synth layering Integrated per-channel EQ and assignable FX controls **Universal Bus Architecture** Smoother audio engine with gapless effects patching ACID[™] loop & MIDI Groove Clip support DX, DXi, ReWire, VST, VSTi support Integrate MIDI-compatible control surfaces Import/export OMFI & Broadcast WAV VSampler 3.0 DXi multi-format digital sampler Ultrafunk Sonitus:fx audio effects suite **Lexicon Pantheon Reverb** ASIO & WDM compatibility SONARE **Multi-port MTC transmission** いってアン **Confidence** recording Full plug-in delay compensation l

\$719 MSRP





Music News FILE-SHARING DOWN?

The RIAA's weapon of choice in the war on file-sharing, lawsuits (on September 8, 261 suits were initiated against heavy music downloaders), appears to be having a chilling effect on the downloading community. According to Neilsen/NetRatings, Kazaa (the leading file-sharing service for music) has had a 41% drop in unique users (6.5 million to 3.9 million) from late June to late September. Morphous's unique visitor count fell to 261,000 unique visitors by the end of September.

Additional clues about the mindset behind downloading come from a VH-1 poll that found only 8% of respondees felt that a CD price in the \$14-17 range was fair. 46% felt \$10-13 was more realistic, while 43% felt \$6-9 was a reasonable price. Although those who have downloaded music are generally aware of the RIAA lawsuits, 58% of downloaders said that price breaks such as those proposed by Universal, not the fear of being sued, were more likely to get them to buy CDs. With impending price cuts, and releases from more big-name artists (like OutKast and Dave Matthews) flooding into the stores this fall, record companies are hoping for a reversal in the devastating sales slide.

But while the RIAA may be winning some battles, the war is far from over: According to information released by Gallup, a poll of 517 young adults between the ages of 13 and 17 revealed that 83% felt that downloading free music was morally acceptable. Clearly, the roots of downloading go so deep that lawsuits will be a limited solution; there has been a devaluation of the worth of recorded music, and by implication intellectual property, in the minds of the next generation. The real task for the RIAA, and the music industry in general, is to convince people that music has value that requires compensation.

Forum Exchange

EQmag.com Posts of the Month

■"I'm looking at upgrading to XP, but every XP machine I've played with is very slow. So what's up? Are these computers running too much garbage and have no resources left, or is XP just a dog that has everyone fooled?"

Navigation in XP is a little sluggish, but the apps run way better. My PC box ran 98SE for quite some time, then I installed XP Pro. One of the apps I used went from nine hours to render to 42 minutes to render the same file. It boots in about 15 seconds, far faster than any of my Macs. Also, once I got my RAM replaced, XP has only crashed a





few times, and it can almost always recover. I am pretty happy with XP, and I am most definitely a Mac guy. In fact, I find OS X is the same way — a fast, nice OS, but the navigation sometimes takes a second to respond. —Coaster

"I've been recording with an Audio-Technica ATM31A for R&B/rap demos. My brother, a pro singer, says my mic isn't up to scratch; he's used to high-end Neumanns and AKGs. But those cost bucks. Any suggestions on what the pros use as a mic/preamp combination?"

Ask ten different people, you will get about 26 different answers. There is no one correct solution because different mic/pre combos sound different with different voices. An okay mic/pre combo in the hands of a good engineer will sound great, because they know what to do. Anyway, there are a lot of good, reasonably-priced mics. For hip-hop and R&B, I like using the ADK A51s or a Neumann TLM103 with an Avalon VT737. I have also had good luck with the Rode NT series, lower end AKGs, and Earthworks, to name a few. When considering a mic pre, consider bang for the buck and get a channel strip so you will have the pre, compressor, and EQ in one unit. -MusicWorkz

Manhattan Producers Alliance

You read about a new LA-based composers workshop this month, now check out what's going on out on the opposite coast. Award-winning composer Joe Carroll has launched The Manhattan Producers Alliance, a virtual hub for composers, producers, and sound designers. It's a new business model for musicians and composers — a cooperative. Members and their clients can access the shared studio facilities as needed via 24-hour video and audio access, from anywhere in the world that offers a connection to the web.

"The Alliance is a collective of high-end TV and film composers and producers," Carroll explains, "employing a business model that's part Park Avenue co-op and part Amazon.com. Using a system of Webcams, networking equipment, and FTP sites, we share the entire resources of our facility both onsite and remotely with state-of-the-art, 24/7 remote access. Recent changes in audio and video technologies have made it possible for us to use the studios as a base station for each of our businesses, from wherever we may be. We're all principals in our own production companies as well as members of the Alliance. We share and maintain the space together, and we book time as needed."

In describing the origins of the idea for the Alliance, Carroll said, "While working on the score for *Kermit's Swamp Years*, the director and I began fooling around with Webcams and messaging software. I set up my room so the console was constantly feeding the audiocard on a PC with this software running. The director could see and hear the scene I was working on all the time, as well as the studio and control room activity via the Webcam. It was pretty close to having him sitting there. We later refined it a bit and found we could provide passwords to other production staff and clients who could then 'peak in the door' remotely as needed, from 3000 miles away. We also began to do sessions where the band was at the New York studio but I directed the session remotely via the Web. It worked both ways."

Carroll is a composer and songwriter who formed Manic Moose Music in 1988, and specializes in projects for children's film and TV. He recently composed songs and scoring for the aforementioned *Kermit's Swamp Years* (Columbia Tristar), a 2003 Primetime Emmy nominee for Outstanding Children's Program. He also serves as Music Director for the PBS hit *Zoom* (WGBH/PBS), now entering its sixth season. He's currently composing for the upcoming *Share a Story* on PBS, and *Sesame Stories* for Sesame Workshop. Joe can be reached at <u>jcarroll@manicmoose.com</u>.

Expand Your Performance Horizon

The new Horizon Series from Vienna. Broaden your scope of performance possibilities by combining Vienna's superior Silent Stage recordings with the authenticity of our revolutionary Performance Toöl. We've applied all of the knowledge and experience acquired from the creation of our award winning Vienna Symphonic Library to this new collection of instrumental libraries.



VIENNA CONCERT GUIT-R complete nyion gui ir o performances with an extreme vachords, single notes, hammer-ons, pull-ons, effects and more. Includes Vienna's unique Performance Tool for real slides, bends, legatos and repetitions. 10 GB, \$265

-

SOLO STRINGS Violin, viola. cello, double bass – 4 solo instruments with a complete and in-depth range of articulations, making full use of Vienna's unique Performance Tool for real legatos, spiccato, détaché, repetitions and more.

35 GB, \$445

OPUS 1. ORCHESTRA

GLASS & STONES Glass harmonica. yerrophone. musical glasses, and a one-of a kind 5-octave lithophone. Rare instruments that have never been sampled hefore Unique, organir soundscapes and myste tones, a sound designer's dream! 4.5 GB. \$245

dialone-ofial glockenspilet, xylophone, temple blocks, instruments wood blocks – the complete instruments bled hefore from Vienno's Pro Edition. The finishing and myste touch for your orchestral and jazz

arrangements.

MALLETS Celesta vibraphone, manmba,

OVERDRIVE The second se

5.8 GB \$195

SAXOPHONES I Soprano and tenor saxophone, elevated to a whole new level by Vienna's exclusive Performance Tool. No more squawking robotic sampled sax! Includes playing techniques and articulations for symphonic and jazz applications.

10 GB. \$265

PERFORMANCE TOOL Legato, slides, repetitions and much more – simply play these absolutely realistic combinations of notes with the aid of this unique utility, developed exclusively by the Vienna Symphonic Library. Select a mode and play. You'll hear musically perfect passages, without the need for tweaking or fumbling. A real sampling breakthrough!

10.6 GB. \$295



Click on www.vsl.co.at/horizon for inspiring demos and a complete overview of all the instruments and articulations. LIVE AT THE NAMM WINTER SHOW 2004!

WHAT: The Audio Engineering Society 115th Convention
WHERE: New York City, New York
WHEN: October 10–13, 2003
WHO: A Who's Who of the audio industry
WHY: To show new products, present technical papers, debate the merits of various technologies, hang with friends, and get a sneak preview into the future of professional audio



Chalk up two Manhattan miracles in a row.

And D Engineering Society

Audio Engineering Society

5" Convention

The first: The 2001 AES show. With the WTC ruins still smoldering, a nation on hold, and the show delayed because the Javits center was being used as a triage center/morgue, some hardy companies made the trek to the Big Apple — and were rewarded with one of the most poignant AES shows in recent history.

The second: The 2003 AES show. The negative talk before the show was heavy — the tentative economy, a hurting audio business, record industry layoffs, the RIAA playing bad cop/bad cop, high employment rates, and an uneasy feeling about the next move in the war on terror. "Don't expect much," insiders advised us.

But the halls were packed, the manufacturers in fine form, and the audio industry's affair with technology waxed highly passionate. With positive reports on DVD-A and SA-CD ("it's fun just listening to music again"), maturity in the computer OS world, a renaissance of traditional recording methods ("Hey, using faders really does beat mixing with a mouse"), and what may be the first signs of a decline in software piracy ("I downloaded a crack and it hosed my system ... screw this"), it's no wonder there were smiles in the aisles.

It's too soon to tell if this is all about the eternal resilience of a fascinating industry, or a true harbinger of good times ahead. Certainly, we at *EQ* are watching with guarded optimism. Regardless, there's a certain technological stability that places the spotlight more on making music than how you're recording it. The Earthworks demo room, which featured some great players, made the point in a very dramatic way: It's all about the music.

Of course, "stability" doesn't mean "lack of innovation," and there were plenty of ways to make better music, capture better sounds, and distribute the results more broadly — in fact, way too many new items were introduced at the show for us to cover them all in this report. So on the following pages you'll find our picks for the hottest items at the show, the latest trends in the industry, the coolest of the cool new gear. Think it was easy choosing which ones to include? No way ... several rounds of brutal fist fighting were required to narrow down the list.

But despite bruises and contusions, we didn't stop there. We know *EQ* readers want to know *everything*. So we've scoured the known AES universe to bring you a huge Excel spreadsheet filled with as much info as we could gather on everything that was new at the show. Simply point your browser to <u>www.eqmag.com</u>, and download the sheet — and check back often. As we discover items we missed the first time around (and with this much new stuff, you can bet there were a lot of them), we'll be filling in the blanks and updating the list.

If you were at the show, enjoy the following recap of the highlights. But if you couldn't make the show, welcome to the virtual version. Share a virtual cab with some pals, tell the cabbie to go to the Javits Center, put on your virtual badge, wear out your virtual shoes pounding the virtual halls, and enjoy a sizzling hot dose of the Audio Engineering Society's 115th Convention. --Craig Anderton and Mitch Gallagher

THE RES HOT LIST



Hot Connectivity Protocol: FireWire. From hands-on controllers (TASCAM FW-1884, Steinberg ID, etc.) to high-resolution sound cards and plug-ins (MOTU 896HD [pictured above], TC PowerCore, etc.) to direct interfacing solutions (Apogee X-series card for Rosetta 800, Prism FireWire card for ADA-8), FireWire rules Where are you, USB 2.0?

Hot Digital Mixer: The Mackie dXb has dual touch screens, more channels than satellite TV, UAD-1-based signal processing, the ability to host "approved" VST plug-ins, and 96/192 kHz operation. At \$20k, it hits the "upper middle class" sweet spot. www.mackie.com



Hot Synth Plug-In: MOTU MX4 (MAS/RTAS/AU). Its multiple synthesis engines, sophisticated modulation, and ability to span the sonic spectrum from vintage analog to cutting-edge digital raised this above the "new product noise floor." www.motu.com

Hot Packaging Concept: The boxed set. Native Instruments' Komplete and Waves Diamond set is a bundle of pretty much *everything* they make. <u>www.native-instruments.com</u>, <u>www.waves.com</u>

Hot File Interchange Format: AAF (Advanced Authoring Format) is Digi's choice for media interchange — and they're not planning to expand OMFI's capabilities any further. What about AES31? Still percolating, but losing ground.

Hot Audio OS: Mac OS X 10.3. With Longhorn pushed back and Linux still not clicking for audio, Apple has a nice — uh — "window" to consolidate its gains. But if the rumors are right, Longhorn will incorporate some tasty audio surprises. www.apple.com, www.microsoft.com



Hot Virtualization: Arturia CS-80V. The company that brought you the "Moog Modular Emulation of the Gods" is at it again, bringing the Yamaha CS-80 back to life in virtual form. <u>www.arturia.com</u>

Hot Lawsuit: Apple Corps Ltd. suing Apple Computer Inc. If trademarks are about potential confusion in the marketplace, I seriously doubt anyone buying a PowerBook thought they were actually buying a Beatles CD.



Hot Software Technology: Convolution reverb, It's been around a while (Sonic Foundry Acoustic Ivlirrör, Samplitude, etc.) but now it's reached critical mass. TASCAM's GigaPulse is the latest and greatest to bring convolution to the masses. www.tascam.com

Hot Sample Playback Plug-In: IK

Multimedia's SampleTank 2. This has some of the best, most artifact-free time/pitch/formant preservation algorithms we've heard — and a stellar sample library. www.ikmultimedia.com

Hot Data Compression Format: Windows Media, the subject of several seminars at AES. It does surround, beats MP3's sound for a given bit rate, has flexible digital rights



15

HES 2003!



management, and there's a player for the Mac. Microsoft got this one way right, but it won't work with iTunes. www.microsoft.com



Hot Audio Topic: Acoustical treatment. We've got the gear, we've got the ears ... now all we need is a room that doesn't suck (frequencies, that is). Established companies like Auralex and Primacoustic, along with newcomers like StudioPanels and RealTraps, are aiming at the project studio pack. www.auralex.com, www.primacoustic.com, www.studiopanels.com, www.realtraps.com

Hot Copy Protection Device: iLok. It's portable, non-intrusive, convenient, and doesn't

put garbage in your OS. Just don't lose your dongle, or you're hosed. <u>www.paceap.com</u>

Hot Extreme Makeover: Sonar 3. Remember the weird-looking girl with the glasses who sat behind you in school and got all As? Remember how shocked you were when you saw her on the cover of *Vogue?* Same basic deal. www.cakewalk.com



Hot Spic 'n' Span Solution: BIAS SoundSoap Pro. An easy user interface combined with powerful de-noising capabilities adds up to clean tracks. <u>www.bias-inc.com</u>

Hot Volume Control for the Mixerless:

Grace Designs m904 and m906. High-end studio monitoring controller with tons of ins and outs, remote control, and surround support. www.gracedesigns.com

Hot Manufacturer on a Roll: Manley Labs. Ten new products introduced at

Are We Surrounded Yet?

The infrastructure for surround continues to firm up: surround-aware software applications, surround-oriented plug-in suites, surround encoders, matched mics for surround recording, and even ATR's surround-oriented head block for the Studer A827 analog tape recorder.

But the bigger issue is when (pessimists might say "if") surround will take off with the consumer. Trying economic times aren't exactly ideal for launching a new world of consumer electronics, but with DVD+surround speaker systems gaining a toehold among households, there's reason to think that music may follow movies as the next step in surround entertainment.

In fact, in what may be seen several years hence as a pivotal moment in surround's acceptance, Acura is now including a Panasonic ELS 5.1 DVD-Audio surround system (designed with input from Eliot Scheiner) in the Acura TL. A lot of people have said that surround would reach critical mass when it started being built into cars; now we'll see if that's true. -CA



the show; comprising everything from converters to mastering EQs to monitor controllers to mic switchers to preamps. <u>www.manleylabs.com</u>



Hot Anniversary Celebrations: BSS Audio, Genelec, Microtech Gefell, Neumann, Soundcraft. Congratulations to all!

Hot Ribbons: AEA and Royer Labs. Stereo ribbon mics: one vintage-style (AEA R88), one active modern approach (Royer SF12A). www.wesdooley.com, www.royerlabs.com



Hot Channel Strip: GML 2032. Uberengineer George Massenburg delivers his classic 8300 mic preamp combined with the 8200 parametric EQ in single rackspace . . . and the power supply is built-in. www.transaudiogroup.com, www.gmlinc.com



Hot EQ: URS (Unique Recording Software) Classic EQs. Two TDM plug-ins that model the coolest EQs of yesteryear — one a 5-band



Unmistakably Original.

ACID Pro software forever changed the way music is made. Its daring technology blew upen new doors to composition and creation. Its innovative interface simplified music production, and provided powerful, professional tools to musicians and producers worldwide. It started a musical revolution. Exciting. Compelling. Original. All words used to describe ACID Pro software. And the artists that use it.

ACID Pro software is the original loop-based music creation tool for the PC. Nothing else lets you create and produce your own music for audio production, multimedia projects, broadcast music beds, Websites and DV scoring as fast and effectively. Anywhere you need original music, ACID Pro software delivers.

ACID software makes all this possible through:

- A streamlined, efficient workspace
- Real-time pitch shifting and tempo matching
- Unlimited tracks of audio and MIDI
- Extensive audio effects
- 5.1 surround mixing
- Beatmapper[™] remixing tools
- MIDI piano roll and event list editing
- A video scoring track
- · Hundreds of music loops, included with the application.

ACID Pro software, the perfect melding of cutting-edge technology and musical genius, of science and art. A truly original tool, for creating truly original music.

Our ever-expanding collection of sample libraries are optimized for use in ACID software, but are also completely functional in any loop-based music editor, on any platform. Use them to broaden your musical universe. Learn and hear more at: mediasoftware.sonypictures.com/loop_libraries.









To maximize your ACID experience, visit ACIDplanet.com.

SONY

ACID Pro 4.0

Loop-Based Music Creation Software

Available worldwide, or on the Web at: www.sony.com/mediasoftware











SONY

20

Pro

 $\mathbf{\Lambda}$

0

© 2003 Sony Pictures Digital Inc. All rights reserved. Sound Forge is a trademark or registered trademark of Sony Pictures Digital Inc. All other trademarks are the property of their respective owners

HES 2003!

"N" model and the other a 4-band "A" model. Definitely hot. <u>www.ursplug-ins.com</u>

Hot Two-for-One Deal: Universal Audio 2-1176. Two 1176LN compressor/limiters in a single chassis. The two channels can be used dual mono or linked for stereo. www.uaudio.com

Hot Encoding Software: SRS Circle Surround VST Pro. Circle Surround VST Pro delivers up to 6.1 channels of audio via any standard stereo medium. The encoded stream is compatible with any surround decoder as well as stereo and mono playback.<u>www.srslabs.com</u>

Hot Plug-In Host: Hardware. Along with the Muse Research Receptor, Manifold Labs' Plugzilla (announced at last year's AES but still not shipping) announced a surround version, and plug-in support from PSP Audioware. www.plugzilla.com

Hot Upgrade: Version II (V2) software (Mac OS X/W2K/XP) for the Yamaha DM2000 and 02R96 digital mixing consoles adds almost 50 new features. Five new plug-ins include reverb, channel strip with EQ and dynamics, tape emulator, etc. <u>www.yamaha.com</u>

Hot Plug-Ins: There was a *lot* happening in plug-ins. TC Electronics' Filtroid (for PowerCore)



Dual Filter Bank has extensive modulation capabilities, various filter configurations, a sidechain input, and tempo sync. And Sony has brought their Oxford line of plug-ins (including EQ, Dynamic, Inflator level maximizer, and Transient Modulator) to the ProTools LE and TDM platforms. www.tcelectronic.com, www.sony.com/professional



Hot Problem-Fixer: Wave Arts Tracksync. You send a MIDI track out to a keyboard, and

Mac vs. Windows: The Battle Is Over

And the winner is . . . us. The Mac OS has forced Windows to get its software act together, and Windows has put pressure on the Mac to lower hardware prices. As a result, we're living in a unique "best of both worlds" situation, where it costs as much to buy a screamin' state of the art Mac and PC for *less* than what it cost to buy a Mac Plus back in 1984. But you may not need to buy both: Software manufacturers, from giants such as Digi to up-and-coming brain trusts such as Ableton, now make programs that are equally facile — if not virtually identical — on both platforms.

Apple's once-bold move to scrap SCSI and minimize slots is also reflected in the PC world, so lots of FireWire and USB peripherals are platform-agnostic. Granted, Apple's AudioUnits and CoreAudio sort of undermined that period where VST ruled on both platforms, but VST hasn't gone away, and products like FXpansion's VST-AU Adapter will keep it alive for considerably longer.

Of course, some programs aren't cross-platform, and likely never will be (Sonar, Logic Audio, Digital Performer, Final Cut Pro, Vegas, etc.). But the sophistication of *all* programs has reached the point where no matter which platform you use, you'll find what you need.

As the years roll on, each OS, and the hardware on which it runs, may offer some temporary advantages... but technology has a way of catching up. So should you go Mac or PC? At the end of the day, either one delivers. At this point, the choice boils down to personal preference. -CA



record it as a digital audio track. But latency problems screw up the timing. So grab Tracksync, a standalone Mac/Windows program that compares the audio signal to the MIDI data, and offsets the audio as necessary (even if there's jittery timing) to obtain perfect sync. <u>www.wavesarts.com</u>



Hot Groove Box: Akai MPC1000. Been arguing with your bank account about whether you could afford an MPC? This puppy cooks up the phat for under a grand. www.akaipro.com

Hot Fish and Chips: Analog Devices ADSP-21262 SHARC chip. The original SHARC DSP provided processing power for a ton of audio products. The latest, 3rd generation SHARC chip does 1,200 MFLOPS, offers IEEE-compatible 32/40-bit floating point and 32-bit fixed data types, and provides 22 zero-overhead DMA channels. www.analog.com/sharc

Coming Attraction: Mackie dXb Digital Mixer

Mackie's dXb is a 192 kHz-capable, 72 x 72 I/O matrix (36 x 36 at 192k) digital production console. It includes 24 channel strips with 100-mm Penny+Giles optical touch-sensitive faders, and two integrated 15-inch touch screens (one for each bank of 12 faders). These screens access crucial functions such as send levels, inserts, routing, dynamics processing, surround panning, metering, effects, etc.

The rear panel features a customizable card cage that accepts a variety of I/O cards including analog, AES/EBU, FireWire (IEEE-1394a), TDIF, and ADAT optical. A Sync Card (supporting Word-Clock and LTC) and Control Room Card are part of the package. Fixed rear panel I/O consists of Sony 9-pin, MIDI In/Out (MTC/MMC), FireWire (for external data storage), Ethernet, and two USB host ports for connecting a mouse and/or keyboard. ➤





Twin Direct

Designed with "take me anywhere" versatility, TD-1 is geared for adventure. Finally, a no-compromise analog recording channel priced within reach of small studios and home recordists (\$1,395). The new TD-1 *Twin Direct* is all about pristine musical performance, extensive signal path routing, and adventurous behaviour. Employing *REAMP®*, *Speaker Soak®*, *Twin Topology®*, Millennia's acclaimed HV-3 mic preamp, pliant DI, multi-impedance bridging, fully parametric NSEQ, three audio transformers, nine outputs, and military build quality...TD-1 is packed to explore uncharted sonic territory.

Hand-made in Northern California with features too numerous to list (and audio integrity too gorgeous to ignore), TD-1 is the ultimate traveling companion. We encourage you to call your travel agent — and Millennia dealer — for a demo soon.





530-647-0750



World Radio History

w.mil-media.com

HES 2003!



Other features include an onboard UAD-1 Powered Plug-Ins card, the ability to operate as a Mackie Control Universal to provide tactile control for DAWs (*e.g.*, Pro Tools, Logic, Digital Performer, Nuendo, Cubase, Sonar, etc.), a tape-style transport with memory location recall and weighted jog/shuttle wheel, padded armrest with built-in mouse pad, and a control room section that provides A/B monitoring, dual headphone mixes, and talkback. It's also possible to run select VST plug-ins internally without a separate computer, and/or operate plug-ins in a desktop or laptop computer system and interface with the dXb via FireWire.

Price is slated for under \$20,000, depending on configuration. <u>www.mackie.com</u> —CA



Coming Attraction: Core Sound PDAudio

Yes, you *can* take it with you . . . a field-ready recording device, that is. Core Sound's PDAudio is a PDA-based recording system based on the PDAudio-CF (\$199), a Type I Compact Flash S/PDIF interface with optical

The Sports Page

DVD-A VS. SA-CD

It's another Beta versus VHS slugfest, with the winner being the CD's likely successor. Round 1: DVD-A, for being easier to master and having greater market penetration. Round 2: SA-CD, thanks to a huge marketing push by Sony. Round 3: DVD-A gets into cars, SA-CD gets into stores big-time. Tie. Round 4: Stay tuned.

FRAUNHOFER FILESHARERS VS. THE MICROSOFT MEDIAS

In the top of the first, the Filesharers' MP3 format drove in 13 runs, then added a run in the 3rd and two runs in the 4th. But in the bottom of the 5th, the Medias countered with Windows Media Format licensing deals for portable players, better compression algorithms, and massive publicity to narrow the score to 16-10. In the bottom of the 9th, the Medias put in their newly signed player, Windows Media 9. With surround, flexible digital rights management, and faster encoding, the Medias evened the score at 16-all. The game has now gone into extra innings; the winner will meet AAC at the finals. -CA

and coax ins. It mounts in PDA hosts that run Windows CE/PocketPC 2002/PocketPC 2003 or Linux (such as HP/Compaq's iPAQ), but also works with laptop and desktop computers running Linux, Windows 2000, or Windows XP.

PDAudio-CF operates on rechargeable batteries, and can transfer audio data to a laptop/desktop computer (PC or Mac) via removable solid-state memory cards, removable PC Card hard drives, CF Card hard disk drives, high capacity external 2.5" hard drives using the PC Card interface. SD cards, or via wired and wireless local area notworks. The PDA, PDAudio-CE interface, and CF storage cards fit together in a single package, using a dual CF (or PC Card) expansion pack (PDAs with both an on-board CF card slot and SD card slot require no expansion packs). Core also makes the Mic2496 (\$499), a two-channel mic pre with 24/96 A/D converter, phantom power, and optical and coaxial digital outs.

The system needs software for metering, storage management, transport control, etc. So far there's Core Sound's own PDAudio Recorder (Linux) and several third-party applications, such as Gidluck Mastering's Live2496 (\$50). This captures 16- or 24-bit files in WAV format at up to 96 kHz sampling rates. Files can be managed using Windows CE Explorer. <u>www.core-sound.com</u>, <u>www.</u> <u>gidluckmastering.com</u> —CA

Coming Attraction: FXpansion Software Adapters

You know the deal: Your VST plug-in won't work with your shiny new Mac software that likes AudioUnits (or your DirectX-only host, or your Pro Tools RTAS system). And you sure would like to use that cool VST sampler or synthesizer as a ReWire device. But there's nothing you can do, right?

Wrong. FXpansion made its mark with VST-DX Adapter (since sold to Cakewalk, which continues to develop and support it), which tricks DirectX hosts into thinking that VST plug-ins are actually DirectX plugs. Now the company has applied its magic to a new set of adapters. Note that the process really does work — plugs that just plain refuse to adapt are few and far between. In fact, with VST-DX adapter, some plug-ins actually perform *better* when translated from VST than in their native DirectX versions.

VST-RTAS (\$99), for Mac OS X and Windows XP, opens up VST plugs to ProTools



Any retailer can sell you a piece of music gear... Why buy from Sweetwater?



When you call Sweetwater, you not only get great prices on our huge inventory of the latest music technology, you also gain access to a whole staff of experts who know that technology inside and out.

Unlike most retailers, our sales staff is filled with pro audio experts who have years of real world experience using the gear we sell. Plus, our award winning Service Department can handle everything from putting together custom configured music production systems to providing support and service for virtually every product we offer.

Talk to one of our Sales Engineers today, or visit our web site and discover why so many musicians rely on Sweetwater for a level of service that goes far beyond the gear.

Bigger Inventory. Better Prices. Best Service and Support.





HES 2003!

6.X systems (including LE and TDM-based systems). VST-ReWire (\$99) allows using VST plugs as true ReWire devices, capable of working with any ReWire host.

VST-AudioUnit (\$75) for Mac OS X is a welcome addition to Logic Audio 6.x, Digital Performer 4.1, Final Cut Pro, Soundtrack, and other AudioUnit-compatible applications. As with the other adapters, the translation process occurs with minimal impact on system performance or stability.

Coming Attraction: Lexicon Pro Omega Desktop Recording Studio

Omega Studio is an integrated computer recording system that includes the Omega 8x4x2 USB I/O mixer (pictured right), ProTracks Plus 32-track recording software, and Lexicon's Pantheon reverb plug-in. It's intended to be a turnkey package that converts your computer into a 24-bit recording studio.

The mixer is a true mixer, not just a patch bay, with input, output, and monitoring controls, along with two dbx mic preamps (with 48v phantom power) and TRS insert points. The eight inputs (with 24-bit A/D converters) are assignable in pairs to any of four simultaneous record channels. Four TRS active balanced line inputs accept up to +22 dBu unbalanced or balanced signals; there's also a front-panel 1/4" high-impedance instrument input. A S/PDIF input with additional DAC provides zero-latency, direct monitoring of the S/PDIF source to allow simultaneous tracking of analog and digital sources.

ProTracks Plus is an easy-to-use, 32-track recording program that includes all the



elements needed to track, edit, process, sequence, and mix. In addition to non-linear audio editing, plug-in support, and the ability to read and stretch "acidized" loops, its full-featured MIDI capabilities offer event editing, automation, and soft synth compatibility.

The Pantheon reverb plug-in offers 35 factory presets featuring six reverb types (hall, chamber, plate, room, ambience, and custom) and 16 editable parameters. Despite being a surprisingly efficient plug-in, it retains the characteristic "Lexicon sound" found in their hardware units.

The system's estimated street price is around \$350; list price is TBA. <u>www.lexiconpro.com</u> —CA

Loop-Based Music Retreats

But then again, loop-based music is bigger than ever. Say what? The answer is simple: Loops are now just another component of the music-making process. It's like when MIDI first came out; there were quite a few recordings made entirely using MIDI recording processes. And there have been a lot of recordings made only with loops (albeit with some clever chopping, pasting, and tweaking to remove the repetitiveness).

Now we see loops being added where appropriate, with traditional linear recording, MIDI, and other processes flowing into a unified music creation platform. Consider Sonar, which integrated loops into a hard disk/MIDI environment, or Acid Pro, which integrated MIDI into a hard disk/looping environment. Even programs that don't offer Acidized loop support have alternatives, such as REX file support, or easy-to-use time/pitch stretching that simplifies matching any digital audio loop to tempo or key.

And frankly, it's about time for loops to take their proper place in the musical pantheon, because a lot of loop-based music was getting pretty b-o-r-i-n-g. But throw on a great vocalist, some hot guitar or piano licks, real percussion, and other human elements, and the end result becomes far greater than the sum of its parts. -CA



Coming Attraction: Focusrite Liquid Channel

Digidesign and Focusrite were making a striking claim at the AES show: Their new product, the Liquid Channel, provides "Every Preamp and Every Compressor in History --- Accurately Emulated." Bold, to say the least. But from the looks of things, the Liquid Channel is positioned to deliver on this statement. The Liquid channel applies digital SHARC-driven dynamic convolution technology to the front-end of the recording process. This allows the Liquid Channel to emulate or re-create the sound of classic mic preamps and compressors. Not only is the "tone" of the hardware recreated, but the manner in which the original preamp interacts with a given microphone is also duplicated. This is accomplished using extensive analog circuitry that can change its impedance and vary the signal path to reflect transformer or other electronic characteristics.

With entirely digital front-panel controls, all parameters can be stored into any of 99 user memories, allowing instant recall of entire session setups. A new digital EQ based on the Focusrite ISA110 is also included for further tone shaping. To account for varying amounts of 2nd-order harmonic distortion among vintage units, control is provided over this parameter (usually perceived as "warmth") as well.

A USB port on the rear panel allows connection to a computer/software app for archiving of both hardware replicas and user memory, as well as for remote operation of the unit. Forty classic mic preamp presets and 40 classic compressor emulations are included, but more can be downloaded from a dedicated web site.

www.digidesign.com, www.focusrite.com, www.ffliquid.com —MG

Coming Attraction: SSL XLogic Series

For all of us who have lusted after the sound



of an SSL console, but don't have the mega-bucks to drop in this month's budget, relief is on the way. At the AES show, SSL introduced the new XLogic product line, which brings the audio quality of the XL 9000 K series console to rackmount units. There are four units in the new series. First is the XLogic Channel, which condenses a full XL 9000 K SuperAnalogue channel into a single rackspace. Included is the SuperAnalogue preamp, with mic, line, and instrument in, and switched gain. Also included are Twin-Curve



Dynamics processing, high- and lowpass filters, G series and E series Twin-Curve EQ (4-band with parametric mids and



shelving/bell high and low bands), switchable metering, and optional digital output card.

Next up is the XLogic SuperAnalogue Mic Amp, which provides four XL 9000 K mic preamps in a 1U unit. The unit offers a 20 dB pad, phantom power, and high/low impedance operation. Also featured are motorized gain pots, which when combined with a XL console or optional XLogic Remote, can be remote-controlled. In addition, monitoring capability is provided, allowing any preamp channel to be monitored from a single headphone jack.

The XLogic G Series Stereo Compressor comprises the classic SSL G Series center compressor design. External sidechain signals can be used to control compression, and an Autofade feature allows for automatic fade out over a period of time set by the rate control. When the Autofade switch is released, the signal will fade back in.

Wrapping up the series is the XLogic Multichannel Compressor, a 2U rackmount 6-channel compressor. The unit utilizes the SSL center compressor design elements,

MonitorMAX RecordistMAX VuMAX MultiMAX EX ForMAX PanMAX Surround VU Meters Multiformat Monitor Controller Surround Monitoring Formatter Automated Surround Pannel Stereo Monitor Controller **Recorder Monitor System Do Pro Audio Without A Console** MultiMAX EXTH MonitorMAX[™] **Stop Shouting Through The Glass! A Surround DAW Isn't Enough** Realize the full potential of your DAW Wouldn't it be great if your stereo DAW with a MultiMAX EX surround monitor had talkback, cue and monitor control? controller. Work in LCRS, 5.1, 6.1, 7.1, and

Maximize Your Potential MAX Surround Solutions

Martinsound 🖌

(800) 582-3555 or +1 (626) 281-3555 1151 W. Valley Blvd, Alhambra CA 91803 USA Fax +1 (626) 284-3092 www.martinsound.com

FilterMAX

Surround 0.1 LFE Filter

more. Mix against multiple surround premixes. Check downmix compatibility.

Monitor external processing. Adjust monitor level. Mute, dim, solo and trim four speaker systems. Get MultiMAX EX and take your DAW to the MAX. Wouldn't it be great if your stereo DAW had talkback, cue and monitor control? MonitorMAX empowers your standalone workstation, adding console-like features. Independent monitor and cue select for ten stereo sources, separate level controls, alternate speakers, optional integration with MultiMAX, and of course, talkback. Your only shouting will be for joy.

Mix in Surround with MultiMAX EX. Work in stereo with MonitorMAX. Add both to your workstation for the surround console of the future.

Get our free report, "Surround Sound Secrets"

Call, or visit our website for info on MAX Solutions and ask for report offer EQ21.

ManagerMAX Surround 5.1 Bass Manager BalancerMAX Surround 5.1 Systems Interface CheckMAX Surround Alignment & Diagnostic Tools

PannerMAX Surround 5.0 Panner

RES 2003!

but combines them in a unique fashion to address the needs of 5.1 mixing. There are separate 5-channel and LFE compression controls, a special circular "Max" display indicating which channel is driving the sidechain the hardest, separate trim controls for setting the threshold for each channel, and a Dual Stereo mode that allows different compression to be applied to the surrounds or splits the unit into independent 4-channel and stereo compressors.

www.solid-state-logic.com/xlogic --MG

Coming Attraction: Muse Research Receptor

Want to run VST plug-in effects and instruments but you don't have a computer? Or want to use plugs live without dragging a computer along? Or your computer doesn't have enough juice to run as many VST instruments as you want? Or you want to use VST plugs as stand-alone effects? Or you'd like a hardware box that plays VST instruments without all the computer hassle?

If any of these sounds like your situation, the folks at Muse Research have something for you to check out. Their Receptor is a 2-rackspace VST plug-in player that provides a dedicated hardware solution to using VST effects and synths. The box is set up like a mixer with 16 channels, each of which can take its input from an external audio source (1/4* guitar-level input and 1/4* +4/–10 line and stereo S/PDIF I/O are provided; a USB I/O expander will be available as an option) or



load a VST soft synth/sampler. Each channel can load three VST insert effects (which can be arranged in any series/parallel routing), and there are two effects busses and a master bus with three insert effects each.

The unit has its own VGA monitor out and keyboard/mouse input; virtually every parameter can also be controlled via MIDI. In addition, one or more Receptors can be networked and controlled with a Mac or PC using ethernet.

Receptor is compatible with almost

Updates Lock In Users

Thinking of switching sequencers? Probably not. Updates are now aimed more for keeping an existing customer base satisfied rather than taking away another's market share. And the reason is clear: Today's sequencers are so complex, and so full-featured, that the learning curve required to become familiar with another program is daunting. Besides, the features race is pretty much a non-issue. The big deal these days is the user interface and ability to keep up productivity, and the surest route to productivity is to know your software like the back of your hand.

All major hard disk recording/sequencing companies have announced significant upgrades within the past 12 months: Logic Audio 6, Pro Tools 6, Sonar 3, Digital Performer 4.1, Cubase SX 2, Nuendo 2, Acid Pro 4, Live 3, Sequoia 7, and so on. All upgrades have been reasonably priced, if not free, and are clearly intended to solidify a customer base whose loyalty to their programs of choice has increased over time.

For those new to computer-based recording, there's no time like the present, because it's almost impossible to make a wrong decision. The only snag are those pesky "1" updates that fix the bugs that got missed first time around, but even then, beta testing procedures are getting far more rigorous. Furthermore, companies are (whenever possible) limiting themselves to Windows 2000/XP on the PC side, and OS X on the Mac – both stable, reliable systems with fewer surprises than their predecessors. Having to support only one or two operating systems allows for far more robust code. -CA any Windows VST plug-in. The unit has an internal hard drive that comes loaded with a variety of freeware and demo plugs. Demo plugs can be purchased and "unlocked" into full versions at Muse's web store, www.plugorama.com.

The Muse Receptor is expected to ship Q1 of 2004; its final price will be announced soon. **www.museresearch.com** —*MG*

Coming Attraction: Eventide Octavox and Reverb

Eventide has been in the digital processing game since the very beginning, and continues to innovate in the DSP world. Recently the company has turned its attention to the rapidly expanding plug-in arena. The latest plug-ins from the company include two new plugs for Digidesign's TDM platform on the Mac.

First up is Octavox, an 8-voice diatonic pitch shifter. Octavox is based on Eventide's Harmonizer techniques as included in the top-of-the-line Orville hardware processor. In addition to eight voices of pitch shifting and diatonic (scale-based) harmonizing, Octavox includes extensive delay capability for each voice. A new user interface has been designed that allows graphic control over pitch and delay using a unique Notation Grid — sort of "notation meets step sequencer" in concept. The Notation Grid provides a traditional music staff along with a quantized beat grid for aligning notes and



NUENDO 2.0 MEDIA PRODUCTION SYSTEM

Introducing Nuendo 2.0 -The professional solution

Nuendo 2.0 forms the core of a complete solution for today's audio professional. Nuendo's superior audio quality is combined with advanced mixing, routing, editing, and networking capabilites as well as professional components such as the new ID Controller, Time Base Synchronizer, 8 I/Q 96k AD/DA Convertors, and DTS and Dolby Surround Encoding Plug-ins. A system so scalable - from laptop to installation - the choices are endless.

Nuendo 2.0:


- A new configurable mixer, toolbar, and transport control
- Multiple 12 channel busses for "stem" monitoring up to 10.2
- Multiple output configurations for multiple speaker set-ups
- · Plug-in delay compensation throughout entire audio chain
- · Flexible routing: any input to any output at any point
- Hyper-threading support for optimum performance
- · Automation that moves with the audio data
- · Support for Microsoft's WMA Pro (audio and video)
- Multiple time-lines and multiple VST directories
- VST System Link and TCP/IP networking
- Unlimited Rewire 2 channels
- · Comprehensive MIDI functionality

Nuendo 2.0

The solution is clear. The choice is now yours.











US 818.678.5100 - Canada 416.789.7100 More Information on www.steinbergusa.net

Creativity First

HES 2003

		Par			present of	travit er er ur
						Tenor Voice
·		E2115		THE PARTY	+50-	Carroy Veryon
30.68		29.5				6
	20 55					Viotas
· · · · · · · · · · · · · · · · · · ·					160	
G 30 08 -		20 P		110.9		100
		23.0		17 S 109 9	1515	40
0 30 dE -		208		2 m 8 100 %	+51* 7	40
PVE			Ber ander			Carris II.
	and the second s	Bar	IST DA	VS BEAL	ED	0000
And Designed Street	10			and the second s	CU	
	m				and the second second	1 Contraction
7 7	1				ka or ('onian)	0000
1 7	1 k				and the second second	
				7.0	ka or ('onian)	0000

delay times. A snapshot feature provides a way to capture and recall parameter settings with a single mouse-click, and instrument presets optimize Octavox for the pitch recognition characteristics required for various input signals.

Also introduced was the aptly named Reverb, which provides users with the same reverb sound quality, flexibility, and toneshaping capabilities found in Eventide's high-end hardware processors. Reverb's user interface is straight-ahead, containing all parameters in a single window. As in Octavox, a snapshot feature allows for easy capture and recall of all parameters with a single mouse click.

Reverb uses the algorithms found in Orville, including halls, chambers, plates, rooms, and lo-fi effects. Three-band stereo parametric EQ before and after the reverb, reverb contour for tone-shaping, a pair of delays with filters, and compressor are included in each reverb type.Octavox \$595, Reverb \$695. www.eventide.com -MG

Coming Attraction: JBL LSR6300 Monitors

Looking for accurate studio monitor speakers?

Old Vs. New Vs. Virtual

Had a look at vintage gear pricing lately? The hottest products of yesteryear have returned with a vengeance, and they have the price tags to reflect it. If you think today's manufacturers have missed this fact, you've got another think coming ... not only are "boutique" manufacturers making "new" versions of the old classics — Soundelux, Great River, Vintech, Wunder Audio, and many others are the proof — but the folks who originated some of the old favorites are cranking out new versions of their own legacies. Witness SSL releasing rack modules based on their consoles, AMS/Neve relaunching "vintage" products, to say nothing of mic manufacturers such as AKG and Neumann reissuing old-style models. Plus there's the return of "old" manufacturers who are making vintage-style and new gear: Telefunken and Trident, to list two.

But it doesn't stop there. It's no secret that the virtual world isn't above modeling a plug-in or two in the name of vintage sound quality — Unique Recording Software's new TDM vintage EQs, and Crane Song's Phoenix analog tape modeler are just two of many that come to mind. But virtual models are no longer limited to computer plug-ins . . . with their Liquid Channel, Focusrite has reached back into the past and given users access to a ton of cool vintage tonalities all in one compact hardware box.

So what's old is new again and what was once new is now old...er, something like that. The point is that musicmakers are the winners. No matter what system you use to record, you can reach out and grab a piece of hardware or instantiate some software and give your audio vintage vibe, without necessarily paying the vintage price. -MG



The AES show was the place to be. Booth after booth was loaded with speaker after speaker --- all of them sounding great and offering flat response and accurate reproduction of the audio range of frequencies. But as good as today's monitors are, they still can't perform to their best potential if the room you're listening to them in doesn't have ideal acoustic properties. For years acoustic treatment has been used to successfully defuse room problems. Now JBL has launched a series of active studio monitors that allows you to address your room's acoustic issues right at the speaker. The result is said to be more accurate performance at the mix position, regardless of the size of the control room.

The LSR6300 series comprises three models: the LSR6328P, a bi-amped model with 8° woofer and 1° tweeter, the LSR6332 with 12° woofer, 5° midrange, and 1° tweeter, and the LSR6312SP subwoofer, which includes bass management and support for multi-channel audio production. The current LSR25P can be used in systems with any of the new models.

The LSR6300 series features three technologies to combat room acoustics problems: Linear Spatial Reference, Room Mode Correction, and boundary compensation. Linear Spatial Reference technology ensures that mid- and highfrequency content is accurate at the mix position; this is accomplished using carefully controlled radiated response. Room Mode Correction allows the LSR6300 series to address the problem of low-frequency standing waves caused by the room's geometry. The RMC Calibration Kit (included with the LSR6312SP, also available as an option with the other models) includes everything needed to measure room response and identify room modes. Boundary compensation corrects frequency response and spectral shift when the monitors are placed near a wall, corner, or workstation surface. www.jblpro.com -- MG = D

Think inside the Box



In order to be at your best, you need a tool that can do it all - recording, sequencing, sampling, and synthesis. A tool that is powerful, open, expandable and easy to use.

The OpenStudio[™] OMX64[™] and OMX[™] are the first truly Integrated Digital Audio Workstations (iDAW).

Capable of running VST, VSTi, VST2, DXi, DX, RTAS and MAS plug-ins as well as Windows music applications, the OMX64[™] and OMX[™] form a totally new class of Super Instruments.



All the Power With None of the Mess: The OpenStudio[™] platform provides the power of a computer in an easy to use package that eliminates the need to be a computer expert. All hardware components are certified and tested to work together. The preconfigured Windows XP Pro OS means you get the best performance with virtually no latency. The preinstalled software allows you to create on your own terms. A removable HD, CDRW and recessed USB ports for software dongles round out the OMX64[™] and OMX[™]. It's powerful and elegant.

Ultimate Control: The optional Controller One[™] is a 15" LCD Touch Screen designed specifically for the OpenStudio[™] platform but can be used with all Windows or Mac OS based DAWs. Providing unsurpassed clarity and control, the Controller One[™] allows you to place your DAW remotely for more efficient use of your workspace. The built-in (4) port USB port provides you the ability to connect your favorite MIDI controller for no-compromise control.





All-In-One: All OpenStudio[™] models are fully integrated with (10) ins and (10) outs, XLR Microphone inputs with pre amps, balanced XLR line outputs, S/PDIF i/o, wordclock i/o, MIDI in/thru/out/out, 24-bit 96 kHz recording, and a wireless keyboard, mouse and remote control. The OpenStudio[™] User Interface makes using it a snap.

Powered By AMD Opteron™ Processors: Available with up to DUAL AMD Opteron™ Processors running at 64-bits and 8GB of RAM, the OMX64™ is one of the most powerful workstations available. Up to (5) PCI slots allow you to plug in a variety of expansion cards ranging from digidesign's Pro Tools to t.c. electronic's PowerCore. The OMX series iDAWs are simply the most advanced digital processing instruments ever built.

Vorld Padio Histor





www.OpenLabs.com tel: 512.444.4666 fax: 512.233.2963 email: info@openlabs.com

OMX price starting at: \$2,895_{MSRP}

HES 2003!

Mixing in the Box

By Stan Cotey, Digidesign

AES isn't just products, but technical papers. The material below includes some fascinating excerpts from "Mixing in the Box," presented by Stan Cotey at Digidesign, and addresses some of the myths about mixing through a console vs. mixing solely within Pro Tools. —Craig Anderton

The quality of recorded audio on a per-track basis is mostly due to the sonic quality of the analog-to-digital converters and word clock. Concerning audio playback, there's more to consider. Although a well-implemented system with a 24-bit audio path from input to



final output yields a signal-to-noise ratio >140 dB (significantly better than possibly every converter currently available), as the signal level becomes lower, distortion increases.

However, injecting a small amount of "dither" noise reduces distortion. As even the highest quality converters deliver around 120 dB of dynamic range, many of the noise and distortion artifacts produced in a 24-bit audio system are significantly below the noise floor.

So, 24 bits is probably enough if you're capturing and reproducing one channel of audio that requires less than 140 dB of dynamic range. But what about mixing several channels together, where many will likely be attenuated before they hit the unity gain mix bus?

Consider a 64-channel mixer. 64 non-coherent inputs summed at unity gain would yield 18 dB more output level. In order not to clip the 24-bit mix bus, you would have to pull each fader down from zero by 18 dB to compensate. As a 6.02 dB level increase or decrease equals more or less one bit respectively, this gain change leaves us with a bunch of 21-bit signals.

With a 21-bit non-dithered signal's dynamic range of 127.76 dB, some of the artifacts produced will be below the converter's range. But it's not quite this simple; higher-order distortion products can usually be quite easily heard. We're also doing this to a bunch of summed channels, adding to audibility. So for the highest quality, 24-bit mixing is probably not enough.

DITHER AND DOUBLE PRECISION MATH

A 128-channel mixer could theoretically require seven additional bits above 0 dBFS to preserve all the low-level information and not clip the output, and more bits to accommodate faders that have additional gain above 0. Thus, a 24-bit fixed-point mix bus should be expanded to at least 32 bits to prevent signal loss or clipping. However, preserving signal quality when pulling faders down from unity gain requires adding bits at the bottom of the range. As some faders may be at -30 or lower in a mix, we could add five additional bits to keep the low-level resolution, leaving us with a 37-bit mixer.

Is this enough? Probably, but Pro Tools uses a 48-bit mixing bus, allowing 128

Collect the whole set.



\$99 **Tube Preamplifier**

Adds analog warmth and richness to hard disk recordings via S/PDIF.

C.com opti

C·valve

Optical Compressor Adds smooth photo cell compression to recordinas.

\$99 C·com16 Compressor An easy-to-use full-featured Stereo Compressor/Limiter with

16 presets and manual mode.

C.control

\$99

\$99

\$99

Control Room Matrix Provides the source and monitoring controls previously found only in large studio consoles.

C·que 8

Headphone Amp Four channel headphone amplifier with eight outputs. Includes independent mix level and EQ shape control on each channel.

Introducing the new C Class desktop processors from Samson.

Are you into digital recording? Then say hello to your latest obsession. C Class signal processors are sophisticated recording tools in compact half-rack/table-top packages. Each unit is designed to operate independently, or as part of an integrated desktop stack. Sold separately, you can get the one you need right away and expand your stack later. And at just \$99* each, we've made expansion virtually impossible to resist.




For more info on C Class processors lay off the chips and check out samsontech.com.

World Radio History

HES 2003!

channels to be summed at maximum gain with no clipping at one extreme, and the ability to pull any or all of the channels' faders to lower than -80 dB and still keep the full 24-bit signal in the mix. Out of the 48 available bits (a total of 288 dB of dynamic range), the top 8 are preserved for headroom, bits 16-39 provide nearly 144 dB of dynamic range with a single audio channel when set to 0, and the lower 16 bits preserve audio data when the faders are pulled below 0.

The DSPs used in a ProTools TDM system normally have 24-bit inputs, so to operate these with 48-bit signals requires using *double precision* operation. This chops a 48-bit signal into two 24-bit words and operates on





them separately. As this DSP has a 56-bit accumulator, keeping a 48-bit result around is not a problem. The hard thing is doing the math, and piping the signals around.

Double-precision math requires more instruction cycles to process, so an entire system built around this could be wasteful and overly expensive. It's probably best to use double-precision math where needed, and otherwise rely on the system's normal 24-bit, 140+ dB dynamic range.

MASTER FADERS

Pro Tools allows the user to create master faders, which can effectively "scale" the 48-bit mix bus's output gain to bring it in range of a 24-bit output device. Once a master fader is in place, there is no audible difference between pulling a channel fader down and increasing the master fader, or pushing the channel fader up and decreasing the master fader, as long as you don't clip the connected output device. The mixer's headroom can accommodate the combined signals from 128 fully coherent channels, set to maximum fader gain without clipping. While it is impossible to clip the internal mix bus, it is possible to clip an output device, so be careful when using master faders.

CONCLUSION

Clearly, it is impossible to clip the internal mix bus in Pro Tools TDM systems (regardless of the number of tracks and fader gain); and the mixer can maintain a single channel's full 24-bit precision, regardless of practical channel fader position (down to very low levels), across a greater than 280 dB dynamic range. And, you can sum the full number of channels available on a system without any increase in noise.

Careful listening tests with high-end analog and digital consoles have shown that the differences between mixing internally and externally are inaudible to everyone we've yet encountered. There is no data, or information, lost while mixing internally in Pro Tools, no signal is lost when you pull a channel fader down below unity, and there is no difference between setting all of the channel faders to -30 with the master at unity, or setting the master to -30 with the channel faders at unity. As long as you're not clipping the output, and are sending the highest possible signal level before clipping, then all is well.

World Radio History



DSE E

STUDIO MONITORS

Explore the Bandwidth Horizon

Featuring the unique Tannoy Dual Concentric™ driver and WideBand[™] technology, the fully time coherent three way active Ellipse establishes the new quality standard for reference monitoring.

For more information, Go to www.tannoy.com

((WIDEBAND))

T: (519)745-1158 F: (519)745-2364 E: inquiries@tannoyna.com tannoyocom



GORDON RAPHAEL,

Strokes' Producer

Keeps the Spirit of Rock's Golden Era

Alive




he Limehouse section of London, a few miles east of Tower Bridge, is dreary — a post-industrial Dickensian urban landscape of public housing with wash hanging on the line interspersed with century-old factory buildings and clattering railroad tracks. In this kind of neighborhood, where hope often takes the form of a lottery ticket, the little you have, you defend, because it might be all you ever get.

For Gordon Raphael — producer of the Strokes' pivotal first album *Is This It*, which, along with first outings from bands like the White Stripes and the Hives launched a renaissance in sinewy and energetic rock — his move to Limehouse might seem like a step up after nearly six years running his studio in a dingy basement in New York's downtown Alphabet City neighborhood. But even with his own studio in a somewhat foreboding former factory complex (and with a 2-story walkup instead of one flight down like in Manhattan), Limehouse is a gateway, a new beginning for Raphael.

Just weeks before the scheduled release of *Room On Fire*, the Strokes'

by Dan Daley

eagerly anticipated sophomore release, which Raphael also produced and engineered, he is ecstatically happy (in that muted Slacker-like manner that natives of perpetually sunless Seattle can be) to be here at this point in time, when the Strokes' brand of late-'60s raffish, roughneck rock seems poised to do to the cash register what it did to media mindshare the first time out. (For all the hype, the combined sales of the first efforts by the Strokes, the White Stripes, and the Hives have barely cracked the one-million mark.)



"Maybe it's the weather, the rain, but I do feel kind of at home here," he says, with a quick, hopeful smile.

Gordon Raphael is a throwback to a rougher, more viscerally exciting era of rock music. The interior design esthetic of his studio says it all: a mobile of mirrored glass discs hanging from the ceiling of the cramped but intimate tracking room, its black walls illuminated by lava lamps and candles, pictures of Jimmy Page and other hard rock icons ripped from magazines and scattered like rose petals around the room. Even his outboard rack is a relic of the era, still stenciled with The Who's logo and indicating it was part of the late John Entwhistle's stage rig. Raphael is very aware that another Seattle homeboy, Jimi Hendrix, also came to London to infuse his career with new traction, and after two decades of the engineering equivalent of a guitarist's woodshedding, during which he literally hustled bands into doing down and dirty and cheap demos at his studios while ducking landlords (he was evicted twice), he's ready to leverage his success with the Strokes into a new stage of a career that has been more Horatio Alger than Al Schmidt.

ENVIRONMENT

Raphael's studio, Transporterraum 2 (the first Transporterraum was in Manhattan on East 2nd Street and Avenue A, préceded by his equally scruffy Chateau Relaxo studio a few blocks away) is relatively tiny. The tracking room is about 20' x 25', and the control room is 20' square. It has more interior design than acoustical

GORDON RAPHAEL

design, which was done by Joe Havlock, who co-owns and built Bear Creek Studios in Raphael's hometown of Seattle, and whose daughter, Anna Mercedes, is Raphael's partner in the venture as well as a member of the band Miss Machine, which Raphael produced. Manny Havlock, Mercedes' mother and Joe's wife, is Raphael's business manager, helping him launch his Shoplifter Records label, which is distributed only in the UK thus far. It's a wonder Raphael finds time to work on anything, yet he produced 30 artists in the last year, working at London area studios like The Garden, where he produced Liverpool wunderkinds Without Walls and tracks for his own band, Crystal Radio, which has been playing gigs around London's vibrant club scene in anticipation of their own LP and tour.

It was largely that sense of community that drew Raphael to London's music scene. He contrasts it with what he calls New York's lackluster musical environment, one rendered moot by a combination of greed, Manhattan's inherent competitve and adversarial atmosphere, and an increasingly corporate music industry there that has distanced itself from the music it purports to foster. "The [major] labels are a bunch of accountants making



An oldie-but-goodie in use at Transporterraum 2.

bad decisions," he says, in a rare moment of vitriol. "The A&R guys can't wait for six o'clock so they can go home instead of going out to the clubs and actually seeing music," which was exactly how Raphael found his success: stalking Manhattan's clubs nightly, and offering bands he liked quickie demo deals to keep his studio afloat. That's also how he met the Strokes one night, a few days

No Tale of the Tape

Despite Raphael's passion for the golden era of Brit rock, analog tape is not always among his first line of offense in recording. While his first recorder was a 4-track TASCAM open-reel deck, he moved quickly to a TASCAM DA-88 digital 8-track and from there to Logic and Pro Tools.

However, so many people thought that *Is This It* was recorded to 2" analog, Raphael felt compelled to at least try it out for *Room On Fire.* "After recording so many bands in the UK in the last year, I tried pushing as many as I could toward tape, so that I didn't have to watch the screen all the time and could just concentrate on the energy not the editing," he explains. "At times, I didn't use the computers at all and got great results. So I thought I'd try it with the Strokes. I thought, this will just add to the classic sound."

At TMF Studios in Manhattan, he set up the studio's Otari MTR-90 2" deck, laboriously aligning it and preparing for what he was sure would be a vintage sonic result. One pass later, a matter of ten minutes after the band started playing, Julian Casablancas came in for the playback. "He looked me in the eyes and said, 'We've spent months getting these sounds and the tape has changed it all! Why would we ever want to use it?'"

Raphael realized that, while tape was a crucial component of the classic rock sound, its use was not optional 30 years ago. Today, in a digital environment in which every nuance of sound can be heard and pinned down, analog tape is merely one more effect, and in this case one that the Strokes felt degraded the sound. "Tape doesn't automatically give you Led Zeppelin," he agrees. "What everyone says is that tape gives you this nice warm and fat bottom end. But not everyone tells you that the guitars can get a little too shiny and the hi-hat disappears into the kick drum and causes you to have to realign your entire mix as you go along. Not everything from the '60s is still the same, I guess."

later churning out the demo that the UK label Rough Trade would release as the *Modern Age* EP in 2000, which set the stage for a bidding war before RCA landed them for *Is This It*.

"I lived in New York for six years and it's still the same six people going out to the same two bars to see music. They — the musicians and the labels — don't support the music community in America like they do in the UK. I was in Seattle when it was happening, when it was a hotbed of freaky intellectuals and great bands playing every night and having a party afterwards, instead of the land of Microsoft and Starbucks that it is now."

PROCESS

Gordon Raphael makes records the way he made demos for decades. The Strokes' first record derived from the 3-song demo he did after he approached them at a gig. Philosophically, he has more in common with hip-hop than rock; vibe is far more important to him than a 20-foot cruiser console. He bases his technology around a combination of Digidesign Pro Tools and Emagic Logic, fed by a carefully chosen string of outboard pieces, such as his favorite Avalon VT-737 micpre/EQ/compressor (sitting at the top of the Entwhistle rack). "I really liked the touch of Logic combined with the power of Pro Tools as a storage media," he explains. "I can move page to page in Logic with one finger, which frees up my other hand. I use that as my edit interface and then all the D/A conversions are done

NEED A/D & D/A FLEXIBILITY IN YOUR FIREWIRE SYSTEM?

PRISM SOUND ADA-8 WITH FIREWIRE PROVIDES UNMATCHED FLEXIBILITY. NOW YOU CAN USE YOUR ADA-8 WITH EMAGIC LOGIC AUDIO[™] OR DIGIDESIGN PRO-TOOLS[™] AND YOU CAN INTERFACE DIRECTLY WITH DSD PROCESSORS AND EDITING SYSTEMS!

The Dream ADA-8:

- Integrated, modular audio A/D and D/A system
 - Sampling rates from 32k to 96k including 44.1k and 48k standards
 - Built-in 4-curve Prism Sound SNS noiseshaping
 - Two digital I/O slots for AES I/O PLUS direct Workstation Interface or other digital format
 - 8-channel peak metering switchable between record/play
 - Separate digital and analogue stereo monitor outputs
 - Built-in monitor mixer
 - Simultaneous 2-path operation (e.g. A/D and D/A)
- 1-wire and 2-wire AES operation and format conversion at 96k
- Exploit existing 16-bit MDM's for 24/96 projects with built-in MR-X bit mapping (compatible with Prism Sound MR-2024T)



PRISM MEDIA PRODUCTS LIMITED William James House Cowley Road Cambridge CB4 OWX UK

Tel : +44 1223 424 988 Fax : + 44 1223 425 023

Web: http://www.prismsound.com

PRISM MEDIA PRODUCTS INC. 21 Pine Street Rockaway NJ 07866 USA

Tel : (973) 983 9577 Fax : (973) 983 9588

Email: sales@prismsound.com



NOTE: Digidesign do not endorse or support the Prism Sound ADA-8 unit. Not all Pro-ToolsTM controls or configurations are supported by the Prism Sound ADA-8. Prism Sound reserve the right to amend their own product specifications without notice. Digidesign, Pro-Tools, Pro-Tools, HD, HD Core, HD Process and Pro-Tools | 24 Mix are trademarks of Digidesign, a diversion of Akid Teachnology Inc. Logic is a trademark of Emagic.

GORDON RAPHAEL

by the Pro Tools hardware and software. My favorite plug-ins are [McDSP] Filter Bank, [Line 6] Amp Farm, and Bomb Factory compressors, which I use in Logic. The way I look at it, Logic is the face and Pro Tools is the brains. When I first started out Ion hard disk systems]. Logic was laid out in beats, bars, and measures, which you could easily cut and paste, so it was a much more musicianoriented approach to recording. Above all else, I am a musician. The problem with working this way is that you can't run them in tandem. They're so touchy together that if I open Pro Tools after I've launched Logic, I'll crash my computer and have to restart."

It's the musician in Raphael that dictates his production style, which has managed to rise above the limited means he had to work with until the Strokes' second record. "The key is to listen both to what the artists play and to what they have to say," he comments. "It always bugged me



The Strokes' Julian Casablanca "was obsessed with the idea of singing through a small Peavey amplifier," says Gordon Raphael.

when I was an artist renting studio time that engineers would tell me 'this is how we do this and there's no other way.' I've

Six Microphones Or Less

Gordon Raphael outlines his favorite down & dirty drum setups This one is daring: just six mics!

- **1.** A Shure Beta 58 for the kick drum, placed inside the hole aimed diagonally at the front head.
- 2. A Shure SM57 for the snare, right above the rim and aimed parallel to the snare head.
- **3.** One mic (whatever!) somewhere up in the air aiming down over the snare and catching cymbal smashing.
- 4. One Sennheiser 421 black-electric-razor-looking mic on the floor tom, angled down quite close.
- 5. One condenser mic in front of the kick drum four feet away low enough to get all the drums, and to avoid as much of the cymbals as you can! Compressed to taste and a bit distorted to mix in and give some lifelike action.
- 6. A random condenser mic or again whatever! compressed to taste and placed anywhere strange in a room (pointing at a window, aimed at the ceiling, wrapped in newspaper and stuffed between the hi-hats?).

At Transporterraum in New York I'd run the kick, snare, tom, and overhead through a Soundcraft Ghost Mixer. (I always avoid most modern small mixers — they rob tone instead of providing it!) I'd run the explosive condenser mic in front of the kick drum through the Avalon 737 valve preamp, EQ, and compressor. The random mic could be through a Neve preamp. (It's fun when using digital recording to buy just the preamp parts of old mixing boards instead of the whole channel strip — it's cheaper and gives a much cooler sound than most modern gear.) Then run the random mic through an Empirical Labs Distressor, one of the best secret weapons for music out there.

Or ... try this super daring experiment:

1. A single Neuman U-87 or Audio-Technica AT4033A run through a Neve preamp or the Avalon's preamp, then through the Distressor with compression at Nuke setting. This mic was placed 2' from the ground and four feet in front of the drumset in a very small room (our old Chateau Relaxo studio on Ludlow Street) and sounded like the most amazing combination of John Bonham's drums and Massive Attack records. learned not to put my agenda on to other people's music."

Gordon recounts a moment with Strokes lead singer Julian Casablancas during the recording of the original EP. "He asked me to make the vocal a bit louder in one spot, and I thought I knew that where I had it was exactly where it should be. But he asked me again and I relented and I listened and realized that he was absolutely right. From that moment on, I listened very carefully to what all of them had to say about their parts and their sounds.

MIKING

That first Strokes recording was done using the minimal gear complement that Raphael had long worked with. With only a single Digidesign 888 interface, the record was made with eight inputs into Logic: three on the drums, one for Casablancas' vocals, one each for two guitars and bass, and the remaining one as a room mic input. To further complicate things, Casablancas was obsessed with the idea of singing through a small Peavey amplifier, vocalizing into an Audio-Technica AT4033A while Raphael miked the amp with the Neumann 47 he had tried unsuccessfully to get the singer to use in the first place. The resulting edgy distorted vocals have become a trademark of the Strokes, as well as the ensemble small-room band effect dictated by the limited number of inputs.

When it came time to work on the first LP, Raphael stayed with his minimalist

The Standard of Performance.

The most trusted professional digital audio editor moves forward with version 7. Incorporating new features and functions, nothing's more powerful or comprehensive.

Sound Forge software is the established leader for 24 bit, non-destructive two-track digital audio editing and mastering. It's the best application available for audio recording, real-time editing and processing, and streaming media creation. Sound Forge software offers over 40 built-in effects and processes, saves to all popular audio formats, and includes the acclaimed Acoustic Mirror™, Wave Hammer®, and Spectrum Analysis tools. Over a decade auo, Sound Forge software revolutionized the audio industry through its effectiveness and ease-of-use. Now it further raises the standard of performance you require from a digital audio editor.

Sound Forge sofware advances with version 7.0. New features include:

- Automated time-based recording
- Audio threshold record triggering
- Clipped peak detection and marking
- · Windows Media® 9 Series import and export
- · Support for 24fps DV and other video formats

Sony Sound Forge 7.0 software maximizes its legacy to deliver a new level of technological sophistication.

Rely on it,

SON Sound Forge 7.0

Available worldwide, or on the Web at: www.sony.com/mediasoftware









SONY

Sound Forge 7.0

Professional Digital Audio Editing Software



© 2003 Sony Pictures Digital Inc. All nghts reserved. Sound Forge is a trademark or registered trademark of Sony Pictures Digital Inc. All other trademarks are the property of their respective owners.

World Radio History

GORDON RAPHAEL

methodology. The kick drum was miked with a Shure Beta 58, with 57s on the snare top and bottom, and another AT4033A placed in front of the kit, a placement Raphael describes as "my secret weapon. You place it in front of the kick high enough to get the drum kit but low enough to avoid getting the wash of the cymbals. Then I run it through the Avalon 737 and compress it heavily and add some [overloading] distortion, then blend it into the overall mix. It adds some nice nastiness to the track and it gives the entire track a sense of emotion." The secret weapon's warhead was changed for Room On Fire to a Neumann U87 and U47, but the basic concept remained intact. Some of the drum tracks on the first LP were also very obviously gated, achieving what Raphael calls a drum machine effect while they were being played by a live drummer. The method there was to move the hi-hat to the other side of the drum kit, an idea conceived by drummer Farbrizio Moretti. "He decided

he could put it about four feet away from the snare mic and play it with his other hand," Raphael explains. "That way, there was no bleed from the hat [to trigger the gate]." Guitars were miked using Sennheiser 421s hanging over the tops of the Fender DeVille amplifiers, one on either side of the room, run directly into an API preamp.

For the Room On Fire sessions, the methodology remained strikingly similar, despite the fact that Raphael and the band were now working in a larger, conventional studio, TMF Studios in Manhattan, and with a budget that wouldn't cause hard choices between renting a microphone and ordering pizza. "A lot of the recording techniques on Room On Fire were the same ones we used on the EP," Raphael says, noting a few changes, such as the use of an AKG D-112 on the kick drum and the elimination of the Peavey vocal enhancer. The vocals this time were recorded directly through an AT4033A into the Avalon 737 preamp, then

through an LA-2A compressor pushed hard to get a grainy sound — "ferocious," as he describes it. In addition, Raphael then processed the lead vocals with a combination of four plug-ins, including the Bomb Factory LA-2A. "Three layers of compression and one of EQ," he says. And with the exception of the plug-ins, the distortion of the 737 was recorded as part of the vocal sound.

"When RCA stopped by the studio they asked if we could alter the vocal sound," Raphael says, a hint of smugness in his voice. "They thought it was strange sounding and they were a little upset. But we told them we couldn't back it off, it was printed with the vocal. That was the end of that." HyperDraw was also used to define the outline of the vocals more clearly. "It's one of the few times I used the computer as a computer instead of just a recording device," he says. "A lot of people have tried to use the techniques we used on the records to imitate the sound. But what they don't realize is that

TAMPA—the award-winning preamp/compressor



-... IAMPA rocks!" -George Petersen, Mix Magazine

"M-Audio puts together the best of the old and the new." —Terry Howard (Grammy-nominated engineer/producer; Ray Charles)

"The preamp sounds fantastic. This is a winner." –Phil Madeira (keyboardist; Vanessa Williams, Amy Grant, Phil Keaggy) temporally-aligned harmonics for natural sound built-in dual servo compressor direct 24-bit digital S/PDIF and AES/EBU output Class A circuitry throughout classic VU meters

M-AUDIO

"I have engineers asking me if I recorded these vocals and drums to tape first. Worth every penny." –Michael Bearden (keyboardist/musical director; Michael Jackson, Madonna, Jennifer Lopez)

"The M-Audio Tampa is a fine-sounding preamp: clean, clear and gentle on the ears... its compressor alone is worth the price." –Bruce Bartlett, *Pro Audio Review*

World Radio History

www.m-audio.com

All those late nights in the studio Doing that 99th take Finding a rhyme for orange*...

DESERVE OASIS?

Look, there are plenty of other CD manufacturers out there that claim to be cheaper than us. And some that probably are. But we've never heard a competitor claim to be better than us. Once you've worked with Oasis, you'll know why.

CD MANUFACTURING oasisCD.com

The trusted name in disc manufacturing.

toll-free (888) 296-2747 tel (540) 987-8810 fax (540) 987-8812 email info@oasisCD.com web oasisCD.com 12625 Lee Hwy. Box 214 Sperryville, VA 22740

Oasis reviews received masters using RepliCheck to protect against piracy. 96% customer approval rating as of 11/102

INCLUDED WITH YOUR CDs: OasisSampler[™] Radio Promotion ● Distribution: cdstreet, CD Baby, Amazon, borders.com, Virginmega, Waldenbooks... XM Satellite Radio Airplay ● Sonicbids[®] Electronic Press Kit ● Soundtrack Express[™] ● Direct SoundScan[®] Upload ● Display boxes, bar codes and more!

GORDON RAPHAEL

there's clarity to the instruments and vocals on the records, which is the real key to the sound: It's distorted and grungy, but every word, every guitar lick, is clear as a bell."

ROOM ON FIRE

For the making of *Room On Fire*, the Strokes were out of the basement. "The

real difference was that we had the luxury of time — we worked on it three whole months virtually nonstop from 2:00 in the afternoon sometimes until 7:30 the next morning," Raphael recalls. "The hard part really was that the band wanted everything to be better — better songs that Julian had worked on very hard, better playing, better parts — but without



extra charges and no surprises. You'll get Disc Makers' high quality at the lowest price anywhere. We'll also help you sell more CDs with extras like a FREE bar code a FREE Disc Makers Ultimate Indie Resource CD, FREE Disc Makers Digital Audio Distribution, FREE worldwide distribution with CD Baby, and a FREE review of your music by TAXI's A&R staff.



Call **1-800-468-9353** for your FREE catalog and jacket sample.



changing the vibe or the sound." Which is no simple task, and it brought out an innately selfless characteristic in Raphael: In a well-documented event preceding Is This It, Rough Trade directed the Strokes toward a "name" producer - Gil Norton. producer for Counting Crows, The Pixies, and Dashboard Confessional - Raphael demurred when asked by the band if he thought he could compete with a marguee value name. After a short trial, the Strokes called Raphael up and asked him to come back and conjure his gritty magic once more for their debut LP. Like a predictably dysfunctional relationship, the same thing happened prior to Room On Fire, with RCA promoting Radiohead producer Nigel Godrich. Three demos at nearby RPM Studios later, the Strokes were back with Raphael, who views these interludes not as slights but rather as understandable experiments in pursuing the elusive "better."

The mix of Room On Fire was also an echo of earlier recordings, "The Strokes records are pretty much mixed by the time we get to the mix," Raphael says. "That's because they want to hear what the sounds are going to be like as they record them, not wait for them to be processed later on in a mix. The song 'New York City Cops' [which was on the first Strokes album in the UK but wasn't released in the States] was literally mixed when we finished recording it. I think we added one tiny little vocal part. If the band is comfortable with the sound from the minute they walk in, they'll play in such a way that when the playing's done, the record's virtually done."

HOMECOMING

Gordon Raphael's on a roll at the moment. Even the taste-making New Music Express, the UK's Rolling Stone, which had extolled the Strokes as a sonic Second Coming but which tended to curtly dismiss Raphael's other productions over the last year, has been positive about his Crystal Radio band project. Shoplifter Records is beginning to hum. With Transporterraum 2 up and running - its first session was literally the day of our interview - he now has a base in London, the city that inspired so much of his youthful musical aspirations. "So much of the music I loved was made here," he says. "It definitely feels like coming home." EQ

MADD CRAZY, MADD BUMPIN, MADD FLAVA

Imagine! Over 900 "ready to play" hip hop beatz and loopz in rex file format, "ready to load" into REASON®, CUBASE®, LOGIC®, DIGITAL PREFORMER® and CAKEWALK®

Explosive street flava from the producer of **JOINTZ HIP HOP & RNB DRUM LOOPS**

Bangin' loopz and hit making construction kitz, filled with drumz, bass', guitars, hitz and effects. Tons of crazy beatz. An absolute must to keep your productions pumpin'.

200 bumpin' drum loopz, 84 authentic hip hop construction kitz, plus multi phrase, single phrase and one shot loopz. The real JOINIZ...MADD JOINTZ!!!

"STREET DRUMZ" "REP'IN" THE STREETZ **REASON® REDRUM REFIL**

Each CD contains...

• 1,000 Redrum sounds

1,000 .wav files

 1,000 .aiff files Two Volumes Available ONLY \$2995 EACH

"Street Drum*t*" **Special Sampler Edition**

- Halion EXS 24
- Gigasampler 30 Kits per format 64 sounds per Kit **ONLY \$9900**

STREET ORUMZ MPC PRODUCTION KITZ

- Five ZIP Volumes, 1-5 Each ZIP contains... • 6 Drum kitz • 144 Kickz
- 72 Snarés
 72 High Hatz
- 96 FX, Hitz & Percussion Fully mapped for the MPC 2000 XL
- - ONLY \$6900 EACH



Duplication & Replication 212-868-3511

www.samplecdstore.com 866-815-2424 · 234 WEST BOTH ST · NEW YORK, NY-10001

ART OF RECORDING

Say it Loud

was driving along one of those Floridian roads that goes between the coasts, and is flatter than the Spice Girls without auto-tune . . . in other words, a perfect place to crank up my car's CD player. As it segued from a recent CD into Simple Minds' "Real Life," which I hadn't heard in a while, I noticed it was somewhat quieter, so I turned up the volume.

And in the process, I got to experience dynamics, like they used to have on CDs back in the '80s. Much has been said about the evils of overcompression, but we're so used to it that sometimes you need to hear great music, intelligently mixed without excessive compression, to remember what we're missing.

Dynamics are an essential component of a tune's overall emotional impact. Yet some engineers kill those dynamics, because "everyone else does it," and they don't want their songs to sound "weak" compared to others. So we're stuck in a rut where each song has to be louder than the last one — listener fatigue, anyone? I sometimes wonder if the decline in sales of recorded music has something to do with today's mastering style, which makes music that while loud, is ultimately not that much fun to listen to.

So what's an engineer to do? Compromise — find that sweet spot where you preserve a fair amount of dynamics, but also have a master that's loud enough to be "in the ballpark" of today's music. The following tips are designed to help you do just that. Maybe your tune won't be quite as loud as everyone else's, but I bet it will elicit a more emotional response from those willing to turn up their volume control a bit.

NUKE THE SUBSONICS AND DC OFFSET

Digital audio can record and reproduce energy well below 20 Hz from sources like downward transposition/pitch-shifting, and DSP operations that allow control signals (such as fades) to superimpose their spectra onto the audio. While inaudible, they still take up headroom. You may be able to reclaim a dB or two by simply removing everything below 20 Hz. However, note that if you can find individual tracks that contribute to a subsonics problem and do any needed fixes while mixing, this eliminates the need to add filtering on the entire song.

Another culprit, DC offset, reduces headroom because positive or negative peaks are reduced by the amount of offset. Removing residual DC offset, using the "Remove DC offset" function found in most digital audio editors, "centers" the waveform around the 0V point, thus allowing a greater signal level for a given amount of headroom.



Fig. 1. Waves' MaxxBass isolates the signal's original bass and generates harmonics from it. You can then adjust the blend of the original bass with the bass contributed by the MaxxBass.

DO YOU REALLY NEED MONDO BASS?

As the ear is less responsive to bass frequencies, there's a tendency to crank up the bass, especially among those who lack mixing experience. Reducing bass can open up more headroom for other frequencies.

To compensate for this and create the illusion of more bass:

- Use a multiband compressor on just the bass region. The bass will seem as loud, but take up less bandwidth.
- Try the Waves MaxxBass plug-in (Fig. 1; a hardware version is also available), or the Aphex Big Bottom processor. MaxxBass isolates the signal's original bass and generates harmonics from it; psycho-acoustically, upon hearing the upper harmonics, your brain "fills in" the bass's fundamental. The Big Bottom process uses a different, but also highly effective, psychoacoustic principle to emphasize bass.

FIND/SQUASH PEAKS THAT ROB HEADROOM

Another issue involves peak vs. average levels. To understand the difference, consider a drum hit. There's an initial huge burst of energy (the peak) followed by a quick decay and reduction in amplitude. You will need to set the recording level fairly low to make sure the peak doesn't cause an overload. As a result, there's a relatively low average energy.

On the other hand, a sustained organ chord has a high average energy. There's not much of a peak, so you can set the record level such that the sustain uses up the maximum available headroom.

Entire songs also have moments of high peaks, and moments of high average energy. Suppose you're using a hard disk recorder, and playing back a bunch of tracks. Of course, the stereo output meters will fluctuate, but you may notice that at some points, the meters briefly register much higher than for the rest of the tune. This can happen if, for example, several instruments with loud peaks hit at the same time, or if you're using lots of filter resonance on a synth, and a note falls within that resonant peak. If you set levels to accommodate these peaks, then that reduces the song's average level.

You can compensate for this while mastering by using limiting or compression,



SOFT SYNTH WORKSTATION



STUDIO-QUALITY INSTRUMENTS & EFFECTS



PATTERN-BASED SEQUENCERS & PROCESSORS



INTEGRATED ACID-COMPATIBLE LOOPING TOOLS





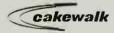
OPEN ENVIRONMENT

The Next Step Is Clear



REAL-TIME LIVE PERFORMANCE FEATURES

> Project5 is available at music retailers world wide. Find out more at **www.project5studio.com**



World Radio History

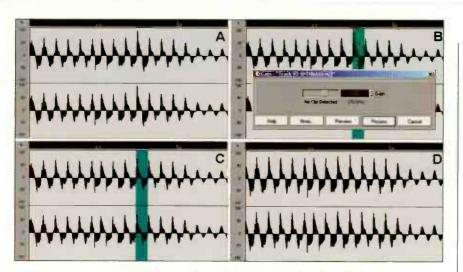


Fig. 2. (A) shows the original signal. In (B), the highest peak has been located and is about to be attenuated by -3 dB. (C) shows what happens after attenuation — it's now only a little higher than the other peaks. In (D), the overall signal has been normalized up to 0.00 dB. Note how the signal has a higher average level than in (A) — all the other peaks are higher than they were before — but there was no need to use traditional dynamics processing.

which brings the peaks down and raises the softer parts. However, if you instead reduce these peaks during the mixing process, you'll end up with a more natural sound because you won't need to use as much dynamics processing while mastering.

The easiest way to do this is as you mix.

play through the song until you find a place

where the meters peak at a significantly higher level than the rest of the tune. Loop the area around that peak, then one by one, mute individual tracks until you find the one that contributes the most amount of signal. For example, suppose a section peaks at 0 dB. You mute one track, and the peak goes to -2. You mute another track,

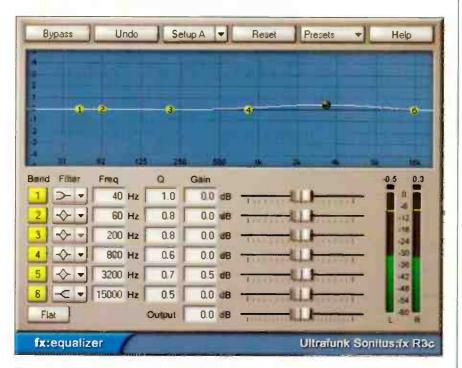


Fig. 3. Some equalizers let you adjust the graph's vertical resolution, making it easier to see tiny amounts of EQ. Here, a very broad 0.5 dB boost has been added at 3.2 kHz.

and the section peaks at -1. You now mute a track and the peak hits -7. Found it! That's the track that's putting out the most amount of energy.

Referring to Fig. 2, zoom in on the track, and use automation or audio processing to insert a small dip that brings the peak down by a few dB. Now play that section again, make sure it still sounds okay, and check the meters. In our example above, that 0 dB peak may now hit at, say, -3 dB. Proceed with this technique through the rest of the track to bring down the biggest peaks. If peaks that were previously pushing the track to 0 are brought down to -3 dB, you can now raise the track's overall level by 3 dB and still not go over 0. This creates a track with an average level that's 3 dB hotter, without having to use any kind of compression or limiting.

CHEAT!

The ear is most sensitive in the 3–4 kHz range, so use EQ to boost that range by a *tiny* amount (Fig. 3), especially in quiet parts. The song will have more presence and sound louder. But be *extremely* careful, as it's easy to go from teeny boost to annoying stridency. *Even 1 dB of boost may be too much*.

SQUASH IF YOU MUST

If vou still need something slightly hotter, bring on a level maximizer or high-quality multiband compressor. However, by implementing the level maximizing tricks mentioned above, you won't need to add much dynamics processing . . . if you've been adding, for example, four to six dB of maximization, you may be able to get equally satisfying results with only one or two dB of maximization, thus squashing only the highest peaks while leaving everything else pretty much intact.

A final consideration involves mastering for the web. While some engineers add massive amounts of compression to audio that will be streamed, in practice data compression allows for a reasonable amount of dynamics. If you're streaming audio, then the sound quality is already taking quite a hit, so preserving dynamics can help make the music sound at least a little bit more natural. If you work with streaming audio, try the techniques mentioned above instead of heavy squashing, so you can judge whether the resulting sound quality is more satisfying overall.

AKG STUDIO HEADPHONES

<< NOISE POLLUTION

NOISE SOLUTION >>

The K 271 Studio and K 171 Studio Headphones. These innovative closed-back headphones offer tons of ambient noise suppression and our new Varimotion XXL transducers deliver the most detailed sound for pro studio use. Filter out the noise, hear the music. **akgusa.com • 615.620.3800**



AS PASSIONATE AS YOU.

THE COMPLETE GUIDE TO RE-AMPING

HOW TO SEPARATE SOUND FROM PERFORMANCE

by Craig Anderton

It used to be that recording a guitar part set its sound in stone. Sure, you could add EQ, reverb, or other processors while mixing, but they provided variations on a theme, not an entirely different theme.

But now, if you wish you'd recorded through a Fender Twin amp instead of an AC30 – no problem. There are two main options for changing your sound after the fact: traditional re-amping, and virtual re-amping with software plug-ins. Although re-amping has been around for awhile, the quest for increased sound quality has spawned new re-amping solutions.

Furthermore, re-amping isn't just for guitar any more. Playing back drums, vocals, synthesizers, and other instruments through guitar amps yields entirely new tonalities.

Before proceeding, I'd like to thank Peter Janis of Radial Engineering (who make boxes for re-amping, among other things) for his research on the history of re-amping, and for contributing several useful tips.

Ready to re-amp? Let's rock.

PART I: Techniques

HARDWARE RE-AMPING

"Classic" re-amping was done originally with mixers, recorders, and amps, and applied mostly to guitars. This remains a common technique, and even virtual re-amping may incorporate a bit of hardware-based re-amping.

The basic idea is to record the dry guitar sound while monitoring through an amp so the guitarist can get the right "feel" (and if feedback is a component of the sound, suitable sustain characteristics). Typically, you record the amp as well because it might end up being the sound you want.

If not, the next re-amping step is to send the dry guitar track out from the recorder and into an amp, set the amp sound as desired, then record the "re-amped" sound. As the recorder's signal will likely be line level, applying it to a standard guitar amp will *really* overload the sucker and create some major distortion. If that's not what you want, you'll need to pad down the signal feeding the amp to something approximating standard guitar levels.

Also note that re-amping makes sense for any instrument (especially synthesizer) that's recorded direct. Running the track through an amp, and miking the amp and/or room ambience, can impart a new sense of "space."

GET A LOAD OF THIS

To capture a characteristic guitar sound,



The Multi Z PIP is only one of several products from Little Labs that does re-amping.



The first commercially available box for re-amping has been tweaked and revised over the years.

you need to record the same thing you would hear if the guitar connected directly to an amp. Although many people like the "high-fidelity" sound of a guitar feeding an ultra-high impedance input, others prefer the slight dulling that occurs with a low-impedance load (*e.g.*, around 5–100 kohms) as found with some effects boxes, older solid-state amps, etc. This is especially useful when the guitar precedes distortion, as distorting high frequencies can give a grating, brittle effect that resembles Sponge Bob on helium.

There are several ways to get your guitar loaded:

- Find a box that loads down your guitar by the desired amount, then split the guitar to both the box and the mixer or soundcard's "guitar" input.
- If your recorder, mixer, or soundcard has a guitar input, try using one of the regular line level inputs instead.
- Use a box with variable input impedance (e.g., the "drag control" on Radial products).
- Create a special patch cord with the desired amount of loading by soldering a resistor between the hot and ground of either one of the plugs. A typical value would be 10 kohms.
- If you're going through host software with plug-ins, insert an EQ and roll off the desired amount of highs before feeding whatever produces distortion (e.g., an outboard amp that feeds back into the host, or an amp simulator plug-in). However, this doesn't sound quite as authentic as actually loading down the pickup, which creates more complex tonal changes.

Note that you need to add this load while recording, as it's the interaction between the pickup's inductance and load that produces the desired effect. Once the dry track is recorded, the pickup is out of the picture.

But just because we have a signal doesn't mean we can go home and collect our royalties, because this signal now goes through a signal path that may include pedals and other devices. As guitarists are very sensitive to the tone of their rigs, even the slightest variation





from what's expected may be a problem. For example, the transformers in some direct boxes or preamps (*e.g.*, the Reamp box and Radial JDI "run backwards") color the sound slightly, so the guitarist might want to send the signal through the transformer, even though transformer isolation is usually not necessary with a signal coming from a recorder.

VIRTUAL RE-AMPING

Plug-ins and low-latency soundcards have opened up "virtual re-amping" options. Guitar-oriented plug-ins include the IK Multimedia AmpliTube, Line 6 Amp Farm, Steinberg Quadrafuzz and Warp, iZotope Trash, Mackie/UAD Nigel, Alien Connections ReValver, Cakewalk Amp Sim, MDA Bandisto, and others.

The concept is similar to re-amping: Record the direct signal to a track, and monitor through an amp. But here, the amp is virtual — and when mixing, you can use different plug-ins for different amp sounds, and/or do traditional hardware re-amping by sending the recorded track through an output, and into a miked hardware amp.

Using plug-ins has limitations. If feedback is part of your sound, there's no easy way to create a feedback loop with a direct-recorded track. This is one reason for monitoring through a real amp, as any effect the amp has on your strings will be recorded in the direct track. Still, this isn't as interactive as feeding back with the amp that creates your final sound. And plug-ins themselves have limitations; although digital technology does a remarkable job of modeling amp sounds, picky purists may pout that some subtleties don't translate well.

Furthermore, monitoring through a host program demands low-latency drivers (*i.e.*, Steinberg ASIO, Apple Core Audio, or Microsoft WDM). Otherwise, you'll hear a delay as you play. Although there will always be some delay due to the A/D and D/A conversion process, with modern systems this is typically under 5 ms. For some perspective, 3 ms of latency is about the same delay that would occur if you moved your head one meter (3 feet) further from a speaker — not really enough to affect the "feel" of your playing.

If latency is an issue, there are other ways to monitor, like ASIO Direct Monitoring (this requires an ASIO2-compatible audio interface). Input signal monitoring is essentially instantaneous; you can also feed the output to a guitar amp for monitoring, while recording the straight signal on tape. However, the signal appearing at the audio interface in is simply directed to the audio interface out, without passing through any plug-ins.

In any event, regardless of whether you use hardware re-amping, virtual re-amping, or a combination, the fact that the process lets you go back and change a track's fundamental sound without having to re-record it is significant. If you haven't tried re-amping yet, give it a shot — it will add a useful new tool to your bag of tricks.

PART II: A History of Re-Amping

As with so many aspects of audio, it's hard to pin down exactly when a technique was first used, and that goes for re-amping. While Reamp made the first commercial box designed expressly for this purpose, engineers had already been creating re-amping setups for years.

Recording historian Doug Mitchell, Associate Professor at Middle Tennessee

Re-Amping in the Real World


Producer/engineer Dave Bottrill (who uses a Radial JD7 for re-amping) says that "It's now my standard practice to record a DI along with the rest of the cabinets or combos I record. Invariably one of the songs I am working on for a record needs some kind of re-amping, and on the Godsmack CD, it proved invaluable when we discovered some faults with the signal path when we recorded some of the guitars. There were analog distortions along the line, and we just took the DI and sent it back through the same path (luckily we hadn't torn down the setup) and were able to recreate the sound exactly without the line crackle.

"Creatively, a re-amping box allows me to send all kinds of signals through my stomp box collection with the correct impedance. For example, I love the sound of drums through my old Electro-Harmonix Micro Synth pedal."

State University, comments that "The process of 're-amping' has actually been utilized since the early days of recording in a variety of methods. However, the actual process may not have been referred to as re-amping until perhaps the late '60s or '70s. From the early possibilities of recording sound, various composers and experimenters utilized what might be termed 're-amping' to take advantage of the recording process and to expand upon its possibilities.

"In 1913 Italian Futurist Luigi Russolo proposed something he termed the 'Art of Noises.' Recordings of any sound (anything was legitimate) were made on Berliner discs and played back via 'noise machines' in live scenarios and re-recorded on 'master' disc cutters. This concept was furthered by Pierre Schaeffer and his 'Musique Concrète' electronic music concept in the '30s and '40s. Schaeffer would utilize sounds such as trains in highly manipulated processes to compose new music ideas. These processes often involved the replaying and acoustic re-recording of material in a manipulated fashion. Other experimenters in this area included Karlheinz Stockhausen and Edgard Varese.

"With the possibilities presented by magnetic recording, the process of what might be termed re-amping was utilized in other 'pop' music areas. Perhaps the first person to take advantage of this was Les Paul. His recordings with Mary Ford often utilized multiple harmonies all performed by Mary. Initially these harmonies were performed via the re-amping process. Later, Les convinced Ampex to make the first 8-track recorder so that he might utilize track comping to perform a similar function. Les is also credited with the utilization of the re-amping process for the creation of reverberant soundfields, by placing a loudspeaker at one end of a long tunnel area under his home and a microphone at the other end. Reverberation time could be



THE COMPLETE GUIDE TO RE-AMPING

altered with the placement of the microphone with respect to the loudspeaker playing back previously recorded material.

"Wall of sound pioneer Phil Spector is perhaps the most widely accredited for the use of the re-amping process, and because of his association with the Beatles, is potentially regarded today as the developer of the process. However, Phil was actually refining a process and exploring its possibility for use in rock music.

"'Re-amping' is often used in film sound design as well. In order for sounds recorded in a post-production environment to match the scene, it is common to re-record them utilizing a re-amping procedure. In film sound this process is also termed 'worldizing.'

Bob Ohlsson of Motown fame, who has worked with Stevie Wonder, Marvin Gaye, the Kinks, and many others had another perspective: "I began doing it in 1968, shortly after we got 16-track machines, because for the first time we could separately record direct guitars, clavinets, and electric pianos. I had never heard of it being done and am pretty sure I was the first to try it at Motown, but I can't imagine lots of others weren't doing the same thing. It seemed

Virtual Re-Amping in Cakewalk Sonar

The May '03 issue of *EQ* covered how to play through plug-ins for a variety of hosts, including Sonar. However, the latest Sonar update changes the procedure a bit; here's the procedure (see screenshot).

- 1. Check that there is no feedback loop from the host output back to the input. To be safe, turn down your monitor speakers.
- 2. Feed the instrument to be virtually re-amped into the desired audio track by choosing the appropriate hardware input.
- 3. Enable the driver for the desired input (under Audio Options > Drivers).
- 4. Turn on the Input Echo function (in the Track view, click on the button to the right of the Record button). It will glow green.
- 5. Enable the track's Record button. You should hear your input source.
- 6. Insert the plug-in(s) of your choice into the FX field.
- 7. Your input source will play through the plug-in . . . start recording!

The key to "virtual re-amping" is that Sonar (and other hosts) records the straight guitar signal to the track. So, any processing that occurs depends entirely on the

guitar signal to the track. So, any processing that occurs depends entirely on the plug-in(s) you've selected; you can process the guitar as desired while mixing, including changing "virtual amps."



This shot shows IK Multimedia's AmpliTube inserted as a realtime effect into Sonar 3.

The experts speak

O SIUF

"I chaose the tools that best help me convert my ideas and Imagination into music. That's why I'm using M-Audio's new Studiophile BX8 reference monitors. They sound absolutely brilliant—even after an exhausting 18-hour writing day. And what I hear in my studio comes across exactly as I intended, wherever my mixes go." Jan Rona (film composer; "Traffic." "Black Howk Down")

"I'm surprised and excited by the tonality of the BX8s. Unlike most speakers I've checked out, they have a nice open middle quality to them—along with the bonus of a smooth low end and not-too-shiny top. I added M-Audio's subwoofer and was really impressed with what it contributed to the mix." (Grammy-winning producer; Paul McCartney, Supar Ray)

"I have to go between analog and digital all the time and the BX5s have become my workhorse." intro/ heaving (ferming-nominated engineer/s

"Little package, big presentation. I wouldn't work a session without them." Steven Barkan (Grammy-nominated engineer/producer; BT Mariah Carey, George Benson)

"Music broadcasts differently on different networks. So this week, the final test of the music created and mixed on M-Audio monitors was listening to it on air. "Will & Grace" (NBC), "Good Morning Miami" (NBC), "Reba" (WB) and "Less Than Perfect" (ABC) all sounded great." Jongman Wohrt (TV composer, Seinteid, Will & Grace")

Studiophile BX8 | BX5 | SBX | LX4




📚 Where do you want to take your music?



WE WILL BEAT ANY DEAL! EVERY MAJOR BRAND~IN STOCK!

Guitars • Amps • Drums • Keyboards • Synthesizers • Samplers Sound Systems • Recording Equipment • Software • Accessories



NEW!!

www.discretedrums.com

Series Two

Craig Anderton's Turbulent Filth Monsters

Nume and percussion

- Eric Darken's One World Percussion
- Series Two Roland Edition Volumes 1 & 2

ACID PRO TOOLS LOGIC AUDIO DIGITAL PERFORMER CAKEWALK SONAR CUBASE NUENDO REASON RECYCLE ROLAND V-STUDIOS BOSS BR-1180 YAMAHA AW 4416 MANY OTHERS

Download demos and order at WWW.DISCRETEDRUMS.COM

THE COMPLETE GUIDE TO RE-AMPING

like a very obvious thing to do in a world where electric instruments were taken direct primarily to cut down on bleed rather than for tonal quality."

And Roger Nichols, who needs no introduction to EQ readers, was another early adopter. "I started using the process in 1972, when I built the re-amper we used on the first Steely Dan album, and almost every one after that. We used it to play direct guitar tracks back through an amp. We were going through a lot of amps; the speakers would get tired or the tubes would melt or something during a night of guitar overdubs.

"We would go through one amp to make sure we got the sound we wanted, and then when the right guitar and settings were locked in, we recorded the direct signal and let the amp rest. After the part was completed, we ran the signal back through the guitar amp and it only had to last long enough to print the results to tape. I still have the box around here somewhere." (According to Jonathan Little of Little Labs, Jeff Harris at the Arizona Conservatory has one of Roger's early boxes.)

In 1980 Jensen Transformers introduced the JT-DBE transformer, and in the application note, a paragraph discusses using this transformer to convert low impedance balanced lines to guitar levels. In the 1980s, Whirlwind also produced a device that could accommodate low-to-hi conversion using a transformer.

In 1994, Reamp commercialized the process by producing a bex (reviewed Nov. '98 EQ) that incorporated a transformer and a volume control. This was a follow-up to the original box that Reamp founder John Cuniberti used on sessions with Steve Vai, and allowed the user to adjust the volume at the amplifier instead of at the mix position. In 1996, the first generation Radial JDI was introduced, and was designed with re-amping, among other applications, in mind; the Radial JD7 Injector, released in 2001, offered a balanced output and input to allow re-amping and subsequent re-distribution of signals to multiple amplifiers. Furthermore, the IBP from Little Labs (reviewed Aug. '03), while intended mainly to provide phase compensation for signals, also provides re-amping functions, as does their Multi Z PIP.

Acknowledgment: Thanks to Frank Wells at Pro Sound News and Mitch Gallagher at EQ magazine for helping us track down these folks. — Peter Janis

FOR OVER 30 YEARS LEXICON HAS BEEN IN WORLD-CLASS RECORDING STUDIOS

NOW YOUR HOME CAN BE ONE OF THEM

DESKTOP RECORDING STUDIO

Lexicon has taken a whole-system approach to desktop recording. Omega Studio is an integrated computer recording system that includes the Omega 8x4x2 USB I/O mixer, Pro Tracks Plus 32-track recording software and Pantheon world-class Lexicon reverb plug-in. Omega Studio contains all of the components necessary to transform your computer into a professional 24-bit recording studio.

Whether you're working on your first demo or your fifth gold record, Omega has the performance to produce your masterpiece.

Maybe you don't have the coin to record in the city of Westminster on Abbey Road, but that's no reason your music shouldn't sound like it.

Visit your local Lexicon dealer today and see what Omega can do for your studio. Omega 8x4x2 USB I/O mixer Differentiating itself from standard computer

exicon

I/O baxes which are typically based on a potch-bay poradigm, the Omega 8x4x2 USB I/O mixer is based on a mixer poradigm and

includes input, output and mixing functions that support a variety of

tracking/monitoring applications while requiring no additional mixing hardware. The I/O mixer is packed with professional features such as ultra-transparent, high resolution A/D converters, extremely low-noise mic preamps with 48-volt phantom power and active balanced line level inputs. MIDI and S/PDIF ports allow connection to a variety of digital equipment.

Pro Tracks™ Plus Recording Suite

Pro Tracks Plus is an easy-to-use, comprehensive 32-track recording suite that includes all the modules you'll need to track, edit, process, sequence and mix your masterpiece. Not only does it include intuitive non-linear editing, plug-in support, and acidized looping features, it contains a full featured MIDI sequencer with outstanding event editing and powerful automation features as well as soft synth support.



Pantheon™ Reverb Plug-in

From the name synonymous with "world's best reverb", Lexicon brings you Pantheon. With 35 factory presets, 6 reverb types and a simple yet powerful user interface, Pantheon is an indispensable tool far your recording studio.





Lexicon Pro 8760 So. Sandy Parkway, Sandy, Utah 84070 • Tel: (801) 568-7567 | Fax: (801) 568-7662 • www.lexiconpro.com • www.protracksrecording.com

A Harman International Company

World Radio History





PROPELLERHEAD Software Reason Adapted

This stand-alone music station software gives you access to an entire rack of excellent studio gear right within Pro Tools - including samplers, analog synths, drum machines, effects, and more. Simply open the ReWire plug-in in Pro Tools to take advantage of all the new sound-generating possibilities.



The state of the s		-
16	1. 21. 25	-
	中的目的目的	1
	and a state of the	11
		- El
1	25	
E-	Constant State	-

ABLETON Live Digidesign Edition

Perfect for live performance or composition, Live Digidesign Edition enables you to incorporate samples from various sources and adjust their tempo in real-time. Just connect it to Pro Tools via ReWire, drag-and-drop your loops into Live Digidesign Edition, and hear everything play back in perfect sync right inside Pro Tools.





IK MULTIMEDIA AmpliTube LE

Recreate popular guitar tones in Pro Tools with AmpliTube LE. With amp, cabinet, and effects controls, AmpliTube LE empowers you to easily craft your preferred guitar tone from physically modeled vintage and modern amps – all right within Pro Tools.



Sampletank

IK MULTIMEDIA SampleTank SE

An incredibly easy-to-use sample playback module, SampleTank SE offers a world of sample playback possibilities. Simply open the SampleTank SE plug-in right within the Pro Tools mixer and you've got instant access to a host of professional samples and integrated effects.



THRAFTS

IK MULTIMEDIA T-RackS EQ

Pulled from the superb T-RackS mastering plug-in suite, T-RackS EQ is perfect for adding that rich, warm tube sound to your Pro Tools tracks. T-RackS EQ offers six bands of analog-modeled parametric equalization, complete with high- and low-pass filters, all in an easy-to-use interface.

All included with every Pro Tools system.

PRO TOOLS



All for ONE, and ONE for All

Introducing the new synergy: In addition to Pro Tools software, all Pro Tools systems now include Propellerhead Software Reason Adapted, Ableton Live Digidesign Edition, and IK Multimedia AmpliTube LE, SampleTank SE, and T-RackS EQ.



The Pro Tools expense at Sweetwater have designed, installed, and tested thousands of Pro Tools Systems. Sweetwater is perfectly suited to provide you with everything a pro Tools hardware and software to Digidesign-approved computer hardware, hard drives, and beyond.

World Radio History

CALL US TODAY! (800) 222-4700 www.sweetwater.com



music technology direct

5335 Bass Road • Fort Wayne, IN 46808 Tel: (260) 432-8176 • Fax (260) 432-1758

Type: MIDI+audio recorder with built-in effects

Platform: Mac OS X

Price: \$795: \$395 competitive upgrade; \$295 upgrade from previous versions of Performer: \$149 upgrade from previous versions of **Digital Performer**

Contact: MOTU, www.motu.com

Minimum requirements:

Power Mac G3 or higher, OS X version 10.2 or higher, 256 MB of RAM; G4 or faster with 1 GB RAM or more recommended

Copy protection: serial number on installation

Audio resolution: up to 24-hit/192 kHz

Audio driver compatibility: CoreAudio, Pro Tools/OAE

MIDI support: CoreMIDI

Plug-in and soft synth support: MAS for OS X, Audio Units, **ReWire 2**

Audio file compatibility: AIFF. WAV, Acidized WAV, SOII, REX, Broadcast Way, MP3

> THE CONVENIENT NEW STUDIO MENU CONTAINS COMMANDS FOR A VARIETY **OF HARDWARE SETTINGS**

Studio	Setup Win	dows	Help	
Contra	ol Panet		OX	
Count	OJ.			
✓ Tools	00			
Backg	0 R			
Perfor	mance		OY	
Step P	ecord		88	
Polar	OP			
Audio	Monitor		0A	
MIDI N	OW			
MIDI I	ΦH			
Input	Quantize		101	
Audio	Bundles		οU	
Autho	Assperants		. 12A	
MIDI	Device Groups	5	01	
Rema	p MIDI Device	\$		
Click			×s	
Click And Countoff Options				
Multi	Record		0 MM	
MIDI F	atch Thru			
Audio	Patch Thru			
	ounding MID		× 1	
Clear	All Clipping Ir	dicators	881	
_		-		

by John Krogh & MOTU DP4

Bye, bye OS 9 . . . hello Brave New World



or Mac users in the audio community, the grand debut of OS X in 2000 brought the promise of an advanced generation of power applications. When the smoke cleared, however, not much was standing in the wake of the announcement. But then, at long last, came an update called Jaguar, and soon after came the cake beneath the icing - MOTU's DP4, for example.

DP (a.k.a. Digital Performer) has a celebrated history that dates back to 1984. Originally called Performer, the popular Mac-only MIDI sequencer evolved slowly but steadily into the digital audio powerhouse it is today. DP provides a full-featured MIDI production environment (including event-list editing, plano-roll editing, drumgrid editing, and notation), plus an integrated high-resolution multitrack audio recorder and automated mixing engine.

While DP's feature set has constantly expanded and improved, one item has remained the same from day one: a stylish, inviting user interface. This is one gorgeous app. But eye candy alone does not a complete production environment make, so let's home in on the new features of version 4.

NEW IN 4.0

One of DP4's most notable new features is also its least glamorous: OS X compatibility. After years of doing things their own way - proprietary plug-in format, MIDI system, and so on - MOTU surprised many by being among the first to adopt and implement OS X's audio and MIDI features. Specifically. . .

Core Audio support. DP4 now takes advantage of OS X's audio services, providing universal compatibility and interoperability with any Core Audio-compatible software and hardware. There's no need for special drivers or wrappers just install your software, plug in your audio hardware, and go.

Part of DP's Core Audio features includes the ability to access multiple audio hardware interfaces simultaneously. (This is actually a function of the operating system.) In one instance, we were able to use




a MOTU 828 FireWire interface together with an Emagic EMI 2|6 USB interface within a single session. Very cool.

There are some issues to consider, though. As of this writing, Core Audio doesn't provide a way to synchronize audio interfaces to a common reference (word clock), which means audio being output from two or more interfaces may drift apart over time. This isn't the same as digital sources not referencing a common digital clock: You won't experience any digital "ugliness" as you would if one interface was connected to the other digitally without being synced. Track drift shouldn't be a problem. however, unless your sessions are extremely long (much longer than the average pop song), or if you spread multiple tracks (overheads, room, and close-miked drum tracks, for example) across two interfaces. The tracks won't stay phase-locked; we honestly can't think of a reason to work this way, so there shouldn't be anything to worry about.

Core MIDI support. It's time to leave OMS and FreeMIDI behind, OS X's Core MIDI works very much like these "legacy" MIDI operating systems; hardware devices are assigned to MIDI interface ports, and these assignments show up in any Core MIDIcompatible host. Rebuilding your FreeMIDI or OMS setup under OS X requires you to use the Audio MIDI Setup utility.

XML patch lists. No, this isn't the last remains of the failed XFL football league. MOTU's own FreeMIDI allowed for patch names to be listed within DP under OS 9, so you could choose patches by name rather than by num-



ber. Apple has apparently taken a tip: their Core MIDI XML Patch List feature works along the same lines. Currently it doesn't support expansion cards, nor does it allow you to edit the names, which you'd want to do so the patch lists accurately reflect the names in your synth(s). Fortunately there's a shareware utility, Cherry Picker, which addresses these shortcomings. It can even import patch list names from FreeMIDI into the XML format. Download it at www.savagetranscendental. com/cherrypicker.

According to MOTU, they've been lobbying Apple to further develop support for patch lists to bring it up to par with what DP users are used to. Thanks to MOTU, all of FreeMIDI's hundreds of patch lists have been ported to Mac OS X, where they can be used by any Core MIDIcompatible software.

■ Drum note names. Just as patch names are available with OS X's MIDI tools so too are drum note names, provided you're using a supported MIDI drum or tone module. Basically, this means you can view sounds in your hardware synths by name, allowing you to build drum kits with instrument names such as "808 kick" and "sizzling hat" rather than C#1 and D-0.

Interapplication MIDI and ReWire 2 support. These two items both involve publishing virtual MIDI inputs and/or outputs, which is why we've lumped them together. DP can publish an unlimited number of MIDI ins and outs, allowing the program to transmit and receive MIDI data streams to and from other Core MIDI-compatible software. This would allow you to send MIDI from one source, such as a standalone soft synths LFO, to DP for

controlling a plug-in parameter, or whatever.

ReWire works in a similar way; ReWire devices (such as any of Reason's synths or samplers) are published to DP, allowing you to select them as if they were hardware devices represented within the Audio MIDI setup.

No problems to report working with DP and Reason using Reason's synths as virtual tone modules, even with low sample buffer settings. We were able to sequence multiple MIDI tracks with very low sample buffer settings (128 samples) and render the results as audio without a single hiccup. Nice.

Core MIDI time stamping, MOTU's own MIDI Time Stamping technology, which is available in their USB MIDI interfaces and is taken advantage of by DP 2.x and 3.x under OS 9, has been around for a couple of years. Again, it seems Apple has recognized a good idea because they've built their own version of time stamping into Core MIDI, allowing hosts that support this aspect of Core MIDI to achieve a 12th of a millisecond timing accuracy on input and a 3rd of a millisecond on output.

On the hardware side, the interface must also be able to work with Core MIDI's time stamping. Not all interfaces do (the Emagic Unitor 8 does not, for example). MOTU's USB interfaces do. however.

■ Freeze Tracks. When this feature was first announced it raised cheers across several online forums because, at the time, Logic Audio was the only Mac program that offered "freezing." Simply put, with freeze you can render (freeze) any number of audio and/or virtual instrument tracks, along with any insert and bus effects, as a single mono, stereo, or surround file, thereby freeing up CPU resources. Tracks can be unfrozen to allow for changes, then refrozen — or not. In the case of Logic, Freeze actually disables plugins and audio track voices to free up the CPU.

It was thought (and rightfully so) that DP 4's Freeze function would work the same way. This isn't exactly the case, though. DP's Freeze does allow you render audio and instrument tracks we were able to test this with Reason and MachFive sampler tracks - but really all it does is simplify the setup process you'd normally go through for a track bounce. DP's Freeze is a realtime function with aux tracks, so you have to wait while these tracks play, and when the process is complete, the tracks and plug-ins are still active. It's up to you to go back and disable any effects and audio voices. (With regular disk tracks, Freeze is also realtime-only, but plug-ins and audio voices are disabled automatically).

Reorganized menus. The look and feel of DP hasn't changed dramatically in version 4, but there are a few nips and tucks that make using the program even cleaner. There's a new Project menu, for example, where all project-related commands, such as adding tracks, are now consolidated. This is also where you'll select windows (Tracks, Mixing Board, etc.). Previously these windows were in the Windows menu. We're not sure moving them to the Project menu makes more sense. In any case, what makes more sense (to us, anyway) is the Studio menu - here's where you get at a number of functions (click and count-off options, step record, etc.) previously

located in the Basics menu. The new Setup menu contains many of the hardware-related settings, such as control surface setup, MIDI device configuration, audio system options, and so on. None of these changes should cause too much confusion.

A final OS note before moving on. While DP4 embraces OS X, it's not OS 9 compatible. Some folks might be disappointed that MOTU isn't continuing their "legacy OS support," but this decision is understandable as the momentum is clearly shifting to OS X for Mac users. Having said that, MOTU has equipped DP4 with a healthy set of file compatibility options, including OMF support and backward compatibility stretching as far back as Performer version 2.41. This means you can share your files with any DP user and vice versa.

4.1 ENHANCEMENTS

The debut of DP4 was a milestone for MOTU, but in Sept. 2003 the company turned up the heat with the release of DP 4.1, which added the following key features:

■ Audio Units support. Hooray! Now DP users can run AU plug-in effects and instruments along with any OS X MAS plug-ins.

■ Pro Tools HD and TDM support. This lets DP users incorporate Pro Tools hardware in their setups using Digidesign Audio Engine (DAE). DP 4.1 supports Digidesign's new Pro Tools HD Accel card as well.

■ Virtual instrument tracks. Audio streams from software instruments are accessible from dedicated virtual instrument tracks. You'll still need to use MIDI tracks to play plug-in synths, however. Ideally we'd like to

MOTU DP4

see this consolidated into one type of track in which you can load a synth plug-in and record MIDI data.

SESSION NOTES

Switching to OS X was a good chance to clean the hard drives, install the current crop of compatible power apps, and compare the experiences. We're happy to say that getting into DP4 was as smooth as silk. It's a gorgeous app that's loaded with features. And we mean *loaded* — the manual is a mere 926 pages thick! A much leaner Getting Started guide is provided for those who want to dive in quick. The included instructional Quicktime videos from Cool School and MacAudioLab were also helpful.

During our sessions, we cranked out loads of tracks with DP4, and were able to put the system through a variety of realword and clinical tests, including exporting and importing OMF files to and from Logic. This went off without a hitch — encouraging news for anyone wanting to share files with Logic, Nuendo, or ProTools users.


We experienced a few oddities along the way, however, including hard crashes when switching between sessions with different sample rates. We also noticed that there seemed to be less onscreen feedback when operations are being executed. For example, there's no indication that the program is doing anything when creating a new sound file from a selection. At the very least we'd expect the "spinning rainbow sphere" to appear. Another item: We wanted to break a long continuous audio file into smaller sections within the Soundbites window, and to speed things along we thought we'd use the assigned key command (Command+Option+N), but this brought up the Nudge Amount window. Turns out, the factory installed commands have this particular command assigned to two different functions. Ideally, the program wouldn't allow you to assign the same command to multiple functions. And here's a real head-scratcher - the disk-track meters in DP4's mix window

don't display incoming audio. Aux tracks will, but not disk tracks. If you want to keep an eye on the levels of what you're about to record, open the Audio Monitor window and view from there. Hopefully MOTU will address this soon.

While we were working with DP, MOTU sent us their MachFive software sampler, so we were able to test Freeze with a *bona fide* software synth plug-in, as well as with a variety of Reason 2.5 instruments piped into DP's mixer via ReWire. This worked very well; better than when we used ReWire with Logic 6, in fact. Based on our experience, we'd have to say MOTU's ReWire support is way more solid than it was in the past.

Regarding control surfaces, we had a Mackie Control and Expander unit at our disposal. Configuring DP to work with these was easy, and once we did, the program and control surface hardware worked flawlessly. We were able to mix one project entirely using the Mackie Control, and the result was a mix that we probably wouldn't

to



SONIC CIRCUS Serious Studio Infrastructure

Proudly announcing North American distribution of AMS/Neve outboard.



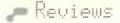
1073 mic pre/eq 1081 mic pre/eq 1084 mic pre/eq 33609J discrete stereo comp/limiter 1081R/AIR remote mic pre system

Accepting orders- 617 696 9360



www.soniccircus.com





MOTU DP4

have been able to pull off if we were just using a mouse.

Tip: If you're experiencing poor screen-redraw performance, pay heed to the Host Buffer Multiplier setting (from the Configure Hardware Driver dialog). This setting multiplies the sample buffer size by whatever number selected (1–4). With low-latency settings (Host Buffer Multiplier of 1 or 2, sample buffer of 128) menu scrolls and screen redraws were painfully slow. With more CPU-friendly settings, you'll be zipping around the interface without any sluggishness.

As for the competition, there's no shortage of it in the OS X native DAW ranks. Comparing DP4 to Logic, to name one, Logic is speedier at certain tasks, such as calculating fades and crossfades Logic also has better bouncing options. There's no direct stereo interleaved bouncing in DP; you have to do a 2-step export process, which isn't exactly intuitive. As for Pro Tools, it has far fewer windows than DP and thus offers a cleaner work environment. But DP4 has plenty of bragging rights (see "Strengths" section below). Visually speaking, it's a beautiful, rich program. This might sound trivial to some, but for those of us who spend intense marathon hours sitting in front of a computer screen, this really isn't so insignificant. DP4 is also the most affordable of the "Big 5" Mac DAWs (although

Strengths:

- Gorgeous user interface
- Great selection of included effects
- Multiple audio drivers available simultaneously
- Runs natively with host CPU or using Digidesign TDM hardware
- Extensive backward compatibility
- Reduced CPU load via Freeze function
- Moderate learning curve
- No dongle

Limitations:

- Freeze is a realtime (not offline) process
 Freeze doesn't disable source aux tracks
- or effects after creating a frozen audio file
 No input metering in mix window for disk tracks
- Can't bounce stereo interleaved files (can only export interleaved, a 2-step process)
- PC and Mac OS 9 users are out of luck

the retail price of Steinberg's Cubase SX is only a mere \$4 more).

CONCLUSIONS

MOTU has done a fantastic job updating DP and porting it to OS X. They've even managed to get ahead of their competition by being first to support certain OS X standards such as XML patch lists. No doubt there's room for improvement, but even so, DP 4 is a powerhouse app and proof that MOTU is able to continue raising their game to new levels. All in all, DP4 offers loads of powerful audio and MIDI features, a stunning UI, and a great set of bundled plug-ins. Those who use PCs and Mac OS 9 are out of luck, but Mac OS X users are in for a real treat.



by Mitch Gallagher

Type: Large-diaphragm tube condenser microphone Price: \$995 Contact: RØde Microphones, www.rodemic.com

Capsule: Gold-sputtered large-diaphragm Polar pattern: Continuously variable, omni through cardioid to figure-8 Electronics: Class A tube Frequency response: 20 Hz–20 kHz Noise: 10 dB, A-weighted Maximum SPL: 162 dB @ 1% THD Supplied accessories: 9-pin cable, power supply, SM2 shockmount, RC2 hardshell carry case

HIDDEN BEHIND THE K2'S UNASSUMING GRILLE IS A LARGE-DIAPHRAGM CAPSULE WITH A GOLD-SPUTTERED DIAPHRAGM. THE POLAR PATTERN IS CONTINUOUSLY VARIABLE FROM OMNI THROUGH CARDIOID TO FIGURE-8.

RØde k2

The latest in tubes from Down Under — at an *amazing* price

ondenser mics have definitely had a renaissance in the past few years. Not only have we seen brilliant new designs, but we've also been graced with the resurrection of the best vintage models. The offerings have covered the entire price range, from the very highest to the lowest. Australian manufacturer RØde has been among the leaders in the charge for microphone value . . . amazing mics for the price, combining true value with true quality.

Now RØde has pushed the envelope even further with the release of the K2 microphone. But we're getting ahead of ourselves....

A BRIEF TOUR

RØde is no stranger to tube microphones. I first encountered the company's work when the Classic tube mic was released a number of years ago. Along with my studio partner, I made countless

"I was as pleased with the sound of these tracks as any I've done."

recordings of guitars, vocals, and other sources with that mic, which combined great presence, fat low end, and excellent high end with great dynamic response.

> Through the years, RØde has released a number of other tube models. Now the company has created the K2 which features sound reminiscent of classic vintage mics while being updated with improved capsule and diaphragm technology, extremely low noise, and increased stability and consistency.

The mic comes packaged in a largeish hardshell case,

which also holds the supplied accessories, including the 9-pin cable that connects the mic to the power supply, the external power supply, and the SM2 shockmount. Speaking of which, the SM2 is one of the better shockmounts I've encountered. The K2 screws into it with a heavy threaded collar, eliminating danger of the mic falling loose. The SM2 itself is a solid affair, and features a nice long-handled clamping screw for setting tilt - no more stripping the skin from your thumb and fingers while trying to tighten a tiny set screw. 1 have only one complaint about the shockmount, which is that when you hang the mic upside down, as when doing vocals, the SM2 doesn't allow quite enough tilt for good placement. (You can work around this by removing the screw and flipping the stand adapter part over.)

The K2 microphone is physically substantial, with good size and weight — it feels solid. There are no switches or controls on the mic itself. The K2 has a continuously variable polar pattern - omni through cardioid to figure 8 but this is controlled from the power supply. There are no pads or filters on the mic. With a maximum SPL spec of 162 dB, there's little need for a pad. But it would be nice to have a highpass filter in certain situations. Fortunately, the K2's proximity effect is moderate, so thumping isn't a serious problem.

SONICS

Sonically, the K2 sounds like a combination of vintage mics. It has smooth, extended top end, fat, round midrange, and solid, thick low end. The







World Radio History

Ross says



I've used my Royer's on every recording I've done since 1998 These mics have made a huge difference to me in my quest for real sounding records. From blues to heavy metal. I keep finding new and effective ways to use the mics and by far they have become my main electric guitar mic. I just finished producing and engineering Ziggy Marley's new record and single and the Royers are everywhere. used them on the drums, organ, percussion, the four piece horn section and of course the guitars. I brought in my old friend David Lindley to play his arsenal of stringed instruments and he was very impressed with the size and detail translated from the mics. Iriel' I don't look back now, only forward and the bottom line is, won't ever make a record again without these mics.

Ross Hogarth (Grammy winning Producer/Engineer - Ziggy Marley, Gov't Mule, Keb Mo, Coal Chamber, Jewel, Roger Waters, Black Crowes)



60

RØde K2

Gearing Up For The Future

Not content to just create great mics at low prices for today's market, RØde is gearing up for the future. The company recently moved into a new factory – and we're not talking simply moving to a new location or a slightly larger facility. Rather the company has invested 10 million dollars in a new building and manufacturing machinery.

The 70,000 square foot facility is located about 20 minutes from downtown Sydney, Australia, and is said to be the only large-scale condenser microphone assembly plant in the southern hemisphere, and one of the largest microphone manufacturing plants in the world. The facility houses a capsule fabrication lab, as well as clean rooms, R&D, sales, and warehousing.

enclosed frequency response chart verifies what your ears will tell you: There is a peak in the upper midrange, centered around 5 kHz. A broad second peak appears centered at 10 kHz, extending to the mic's 3-dB down point at 20 kHz. This peak opens up the top end; not to use a cliché, but it adds "air" to the mic's tonality.

As expected, the sound of the mic varies with polar pattern. In omni mode, the response is flatter, without the upper midrange peak, but with more downward extension to the upper peak. Cardioid and figure 8 modes follow the frequency response curve detailed above. Being able to continuously vary the polar patterns is a great feature. Of course, you can dial in an exact omni, cardioid, or figure 8 pattern if you like. But the "in-between" patterns are equally usable. For example, omni mics are often used for capturing room ambience along with the original source. But sometimes the ambience can be too strong. In this example, dialing the pattern up toward cardioid allows a better balance of ambience to source.

IN USE

For this review, RØde supplied me with a pair of consocutively numbered K2 microphones. I began using one mic for recording vocals. I was immediately impressed with the top end of the mic. It was smooth, without hype, similar to a tube U67. The midrange was fat and round, but with excellent clarity. Thin voices and falsettos were given fullness without sounding harsh, tubby, or EQ'd. Likewise, the bottom end was fat, without sounding muddy or amorphous. Dynamic response was good; the mic felt natural to sing into. Next I used a single K2 to mic a modified Marshall 1x12 combo amplifier set for crunchy rhythm parts. The mic was placed about 12" in front of the amp, and 12" from the floor. No matter what volume, the mic remained unstrained. The top end was smooth, without fizziness. The midrange captured all of the punch of the

🗩 Reviews

"Do me a favor: Put the price aside and give this mic a listen."

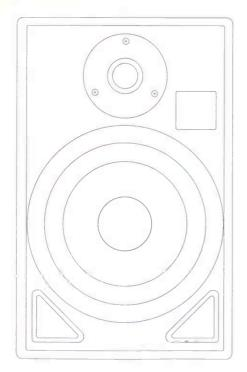
amp, while the bottom end thumped in a way that belied the tone's combo amp origins. *Very* nice. This continued as I tried other amps and other guitars. The sound of the amp was captured accurately, but slightly "enhanced" with fuller midrange and fatter low end.

Moving to acoustic guitar, I began with one mic, placed in the "standard" position, off the 14th fret, where the neck and body meet. Whether miking delicate fingerpicked passages, frenetic rolling patterns, strumming, or single-string lead lines, the K2 sounded great, with fullness and excellent clarity. ►

THINK YOUR PASSIVE MONITORS STILL PERFORM TO SPEC?



THE KRK ST SERIES




THINK AGAIN.

Years of professional use will take it's toll on even the most durable transducer. Many of the most popular monitors over the last ten years are no longer in production and in some cases; it's impossible to get replacement parts. The fact is, your old standard is running out of gas. With the new KRK ST Series you'll be able to keep your amplifier investment and make a significant upgrade to your monitoring system.

The KRK ST Series is an all-new design that incorporates the latest in driver and crossover technology. The net result is a passive monitor that delivers the precision that professionals demand at an affordable price. The KRK ST Series — the new standard in passive near-field monitors.



KRK Systems, LLC • 555 E. Easy St., Simi Valley, CA 93065 Phone: 805.584.5244 • Fox: 805.584-5233 • www.krksys.com • email: info@krksys.com



RØde K2

Reasoning that if one K2 sounded good, adding a second would sound better, I began experimenting with stereo miking using the pair on nylon-string classical guitar. Using the cardioid pattern. I centered the mics on the guitar, placing them 18" apart, 14" from the body. This resulted in a stable, well-centered image that didn't sound "stereo" yet had excellent depth and dimension. I also experimented with dialing in a slightly more omni polar pattern. which brought some room ambience into play, Again, very nice. The sound was detailed with natural bottom end and good presence. I was as pleased with the sound of these tracks as any l've done of classical guitar.

I had similar results on percussion, bass, and trombone. The sound was always detailed and natural sounding, with excellent presence. Dynamics were always tracked accurately.

CONCLUSIONS

As you can tell, I like this microphone very much. Need further endorsement? I did most of this review before I found out what the price of the K2 would be. I had been told to expect the K2 to be of excellent quality (but you're always told that about a product you're going to be reviewing), but would be value-priced. After using and testing the mic, I guessed this meant somewhere around the \$2,000 price point. Imagine my surprise when I heard that the K2 would list at \$995 and have a street price of around \$699! Amazing value indeed.

The danger is that you'll read this review, note the price, and assume that the mic can't be *that* good. Do me a favor: Put the price aside and give this mic a listen. I think you'll be extremely impressed. I sure was...

Strengths:

- Sets a new standard for price/performance and value
- Full, round tone
- Excellent dynamics
- Moderate proximity effect
- Continuously variable polar pattern
- Smooth extended top end

Limitations:

No highpass filter



www.GCPRD.com

Your life is about to get easier!

Visit us online today to find your local GC Pro account manager for direct access to the broadest range of new & vintage gear available!

GUITAR CENTER

your mixes don't translate quicker and easier with ADAMs... your ears aren't much less fried at the end of a long day... you can't hear when it sucks or when it's great while using these speakers...



...then you're either deaf or dead."

Phil O'Keefe, Sound Sanctuary Recording, Riverside CA



62 EQ DECEMBER 2003 www.eqmag.com

Look Into Your Future @ www.recordingcareer.com

recordingcareer.com 818-763-7400

Center for the Recording Arts

Home

900-hour Recording Engineer Program

900-hour Recording Engineer Curriculum

Start Dates

Dorm Housing

Get a School Catalog

Newsletter

Subscribe to our Newsletter

Location

Federal Student Financial Aid

Scholarships

Job Placement

Job Leads

Internships

Graduate Awards

Contact Us

One of the Best-Equipped Recording Engineer Schools on the Planet





A great career starts with a great education. If you're interested in a professional career as a Recording Engineer, we invite you to learn more about our hands-on training facilities, our extensive equipment, our curriculum and our outstanding staff and faculty by visiting our new website at www.recordingcareer.com.

818-763-7400

5278 Lankershim Boulevard, North Hollywood, CA 91601

🥟 Revieus

by Craig Anderton

Type: Sequencing, arranging, looping, and live performance software Platform: Mac. Windows

Price: \$399 (upgrade from Live 1.x, \$99 download, \$129 boxed; Live 2.x. \$69 download. \$99 boxed: Live 2.x purchased or upgraded after 8/1/03, \$30 download. Boxed version includes 400 MB of samples by Big Fish Audio and Power FX. Demo version available.

Contact: www.ableton.com

Minimum system requirements: Mac: G3, 256 MB RAM, Mac OS 9.2 or later. Mac OS X 10.1.5 or later, PC: 400 MHz CPU, 128 MB RAM, Windows 98/2K/XP

Copy protection: Non-PACE challenge/response

Version reviewed: 3.0

Internal resolution: 32-bit, records at 16 or 24 hits

Internal sample rates: whatever the audio driver specifies

Driver support: SoundManager, CoreAudio, DirectX/MME, ASIO, Direct I/O

ReWire modes: Slave or host Audio plug-in support: VST Audio import formats: WAV, AIFF,

SD II (Mac) Audio export formats: WAV, AIFF at 22.05/32/44.1/48/88.2/96/176.4/ 192 kHz

Sync: Receive MIDI clock, MTC; send MIDI clock

Ableton Live 3.0

This unique software continues to amaze

hen Live 1.0 appeared at the Winter 2001 NAMM show, there were two basic reactions: "This is incredible!" and "Huh?"

Which is understandable. Live created a new paradigm, that of a loop-based program that was a live performance instrument as well as a studio tool. Was it like Acid? Well, yes, sorta, but whereas Acid was more about assembling loops into a composition, Live was more about manipulating those loops in real time to create a composition. Oh, so it's live performance software? Well, sorta, except you could record all your moves and go to a view where you could edit everything with envelopes. plug-ins, and the like. Okay, so it's a DAW? Well, not really, because there's no MIDI sequencing or VSTi support . . but you can rewire Live into a

5.11

program that does speak MIDI sequencing, and end up with far more than the sum of the parts.

So let's just leave it at this: Live is one of the most original, creative, and exciting pieces of software I've had the pleasure to use. It's not for everybody - for straight-ahead recording of rock bands and such, a traditional DAW may get you where you want to go faster - but if want to combine loops, digital audio, live performance, hardware control, and ReWire, this is the program to beat.

(Full disclosure: When Ableton was sbout to ship Live 2, they needed someone to "Americanize" the manual. I spent a few hours doing so, got paid for it, and recommended that in the future, they bring the process in-house. They did, which ended our business relationship.)

THE STORY SO FAR

The Ableton site has a demo and PDF manual, so it seems silly to talk too much about details here - for a little download time, you can find out for yourself. Instead, I'll give an overview so you can decide whether you're interested in the program, then cover what's new in version 3.

First up: the interface. Live was one of the first programs to put everything in one full-screen window with several views. But the screen is dominated by either the Session View, which is optimized for live playing and on-the-fly arranging, or the Arrangement view (hit Tab to change from one to other), which shows the results of recording your "moves" and allows comprehensive editing options. These include envelopebased automation, copying and splitting of clips, and the like. >



IN ADDITION TO TRACK AUTOMATION LIVE 3 ADDS CLIP AUTOMATION. THESE ENVELOPES MODULATE THE TRACK ENVELOPES, AND ALLOW YOU TO TWEAK INDIVIDUAL CLIPS WHILE LIVE PLAYS.

LIVE HAS A UNIFIED, UNCLUTTERED WORKSPACE. THIS SHOWS THE SESSION VIEW WHICH OCCUPIES MOST OF THE SCREEN. THE BROWSER IS ALONG THE LEFT, AND THE BOTTOM STRIP SHOWS THE EFFECTS THAT HAVE BEEN DRAGGED INTO A TRACK. THE TOP SEC-TION HAS A VARIETY OF TOOLBARS.

KEYBOARD, TC, MOTU and AKG team up to present the Ultimate Mobile Studio Giveaway!



If you've got a laptop, we have the mobile studio for you!

Enter the **KEYBOARD** competition and one lucky winner will receive a complete rig to record and produce their music with their existing VST or Audio Unit-compatible sequencing application.

Total value:

The Ultimate Mobile Studio Giveaway Includes:

TC Electronic PowerCore FireWire

This 1U rackmount box contains the latest generation PowerCore technology with a FireWire connection. With faster DSPs, 4 times the RAM, and a faster PowerPC, this new system can run even more powerful effects than the PCI version. The PowerCore FireWire includes the same package of plug-in processors as the PCI version, featuring MasterX3, the virtual Finalizer, MegaReverb, ClassicVerb, 247C Limiting Amplifier, Voicestrip — and many more! Value: \$1,795.

MOTU 896 HD

The 896HD audio interface gives you incredible sound quality, lots of input and output options, and FireWire convenience. Monitor up to 8 analog input or output signals, ADAT, and AES/EBU. Each analog input has a mic preamp with switchable 48V phantom power. **Value:** \$1,295.

AKG C-3000

The C-3000 has become a standard in studio miking excellence. With a flat response and lots of detail, this is the perfect mic for vocals, acoustic piano, acoustic guitar, and other sources that demand the finest quality. **Value: \$536.**

AKG K-271

These professional closed headphones let you know exactly what's going on in your mix while helping to block extraneous noise. The K-271s are an industry standard. Value: \$249.

Mobile Studio Carrying Case Custom-made for TC, this case offers space for the MOTU 896 and PowerCore FW, as well as the microphone and headphones from AKG — one case for all, in a cool silver metal finish. Value: \$250.

Log onto www.keyboardmag.com and enter today!

KEYBOARD.







Official Rules

The set of the set of

en places da sua remaine. 1. Sector a la placa The electric data per a la sobre la casa de la casa de Casa de como a la poste da sector a 1. Sector a la casa da casa da

antan fatin ayu din ayun gapta. SEgung tan un tan un anna a anna a

tern and have the solution of the solution of

sena sa antana ya kata Kata kata kata kata kata kata y Tekena kata ya b. Taken, Any taken the set may be executed, where even is the event of the equation provide in the test much plants are set and the function of the test particular the test of the event of the event of the test of the set of the test of the function of the test particular test of the set of the test of test of the test of the test of test of the test of test o

 ξ (Construction between the interpret of the and the interpret of the angle of the D_{μ} provide the entropy of the 1 -

With the second second

Moc - Subo Gui, anay M., Eagling and R. 2001C, mus Dr. , Sin and C. A. 91, S. C. A. Dy A. 2003. OF .

Ableton Live 3.0

The other views are identical whether the main view is Session or Arrangement. The left side shows a hideable browser for auditioning files and dragging them into the Session or Arrangement (curiously, though, it won't show files on the desktop). A hideable strip along the bottom has a permanent info screen on the left, which is like a "mouse rollover" hint function on steroids; it almost makes the manual superfluous. The rest of the strip has three tabs that choose among a view of the selected waveform (along with loop, stretch, pitch, envelope, etc. information), track/send/master effects, or bus routing and metering.

Session view looks somewhat like a mixer, with level, pan, and similar buttons along the bottom. But each track consists of a series of slots, arranged as a column, into which you load loops, one-shots, or even complete pieces of program material (more about this later). Only one slot can play at any time within a track, but there are multiple tracks. A "master" channel lets you click on a row of slots (called a "scene"), which plays all the audio loaded into that row, for all the tracks.

For example, suppose you're building a composition with a drum loop, then a bass loop, then a rhythm guitar, then some vocal one-shots, then you want to drop back to only the drums. Each instrument would have its own track, and you would arrange scenes to play back the desired combinations of loops.

When you select a scene, it begins playing on the next selected quantization interval (typically a bar), so the transition is always smooth. In fact, one of Live's outstanding features is that on anything but the most performance-challenged computer, the audio never stops, no matter what you do: drag in loops, add effects, manipulate effects, browse for material, mix, whatever. This is a real-time engine that just keeps purring.

Note that Live is not a synthesizer, so it doesn't have the same kind of instant gratification as something like Reason. A common way of working with Live goes something like this:

- Choose the pieces of audio (clips) that will make up your composition
- Start running Live, experiment with combining different clips, and arrange them on tracks into scenes
- Load in any effects you want for tracks, buses, and the master

Ableton Live 2 Power

There are a lot of third-party books for programs; unfortunately, some are basically just rewritten manuals. But *Ableton Live 2 Power*, by Dave Hill Jr., is worth a mention because it's everything a third-party book should be.

It fills in background information manuals seldom include (*e.g.*, digital audio basics, how to choose and work with sound cards, copyright issues with samples, driver protocols, etc.), neatly summarizes the program's main functions for those just getting started, offers plenty of power user tips and practical examples, and even includes interesting profiles on the people who use Live, and how they use it (and there are a lot of ways to use it — recall my Power App Alley in the August '03 *EQ*, which talked about how to use Live as a pseudo-sampler).

This book has something to offer people who have a hard time understanding all the implications of the program, but also contributes much to people who already use and love the software. Published by Muska Lipman, ISBN 1-59200-088-6, 319 pages, \$29.95.

- Set up a MIDI control surface to adjust faders, effects parameters, etc. This is optional, but recommended: You can run Live with a mouse, but you can also drive a Porsche no faster than 15 MPH. You really don't want to do either.
- Start recording and creating a song. Live remembers all your fader movements, effects changes, everything.
- Record traditional, linear-style audio tracks if desired.
- When you're done, switch over to the Arrange view, and if needed, edit your work.

But that's just one way of working. . . .

ELASTIC AUDIO

The Arrange view is a great safety net when you're working on a Session. If you do a fantastic piece except for one horrible glitch, just edit it out. When everything is just the way you want it, render to disk as a complete song.

But you can also treat the Arrangement view the same way as you would when building a song in Acid — by dragging over files, looping them, stretching them, and so on. This can be a completely non-realtime activity, but of course, you can also combine performance elements with it.

Live's interface is so drop-dead simple that it's easy to think that there are a limited number of ways to use the program. Not so. Live is extremely versatile, and it encourages coming up with your own way of working. In fact, one of my favorite uses of the Arrangement view is to take advantage of "elastic audio," introduced in Live 2. This warps loop markers into something far more flexible: Placing markers does time compression or expansion on the space between the markers to fit a particular rhythm.

For example, for one Live project, I took a dance-oriented song I did in 1982

called "Modern World," which had a dismal (trust me on this) scratch drum track, complete with "four on the floor" kick. I wanted to add drums using the Discrete Drums loop library, so I brought the entire tune into Live as a clip, adjusted the warp markers (it took a couple minutes to warpify the file), and ended up with a loop-compatible song. From here, it was a piece of cake to add the drums.

In the Arrange view I dragged over loops, split them, threw on some effects, and tweaked until the tune was reborn. I used none of Live's performance aspects; this was all handled like a regular hard disk recorder, with envelope automation. You can hear the end result at <u>www.egmag.com</u>. It's pretty interesting to be able to take a song over two decades old and seamlessly update the rhythm track.

However, using Live in Windows XP (I also tested it on a G3 Mac running 9.2) was not a totally crash-free experience. This seems to have a lot to do with VST effects. Use the minimum number you need, avoid public domain freeware, and make sure no VSTi devices live in the plug-ins folder. As soon as I copied over a select group of plug-ins to the Live VST folder rather than just point to the Steinberg VST folder (which has all kinds of stuff in it), the system became extremely stable.

LIVE 3: INSIDE THE WAVEFORM

Live 3 takes the idea of envelope-based automation (as used on tracks), and applies it to individual loops and clips. These are subsets of the track envelopes. For example, if you create a clip volume envelope, the track envelope acts like a "master volume control" for the clip envelope shape.

You select and edit envelopes in clip view. As with track envelopes, breakpoint

Introducing the world's most powerful virtual analog synth under \$3,000* *OK, way, WAY under (MSRP \$999)

360° hi-rez knobs - more twisting power than Tornado Alley

PDA-style screen - you twist a knob, it jumps to display parameter info

588

Illuminating mod wheels - the more you turn'em, the more they

"This is the VA for péople who hate VA's." - Ken Hughes, Keyboard Magazine "Simply the best virtual analogue recreation yet." - Paul Nagle, Sound on Sound


"The external inputs are fantastic for guitar and drum processing...the vocoder is stellar." - Craig Anderton, musician/outhor

The Alesis ION redefines control. Grab hold of 30 continuously rotational knobs for super-hi-rez tweaking. These knobs go past 11, and way beyond MIDI's 128, all the way to a reality-bending 4,096. With 500 MIPS of synth engine power there is no sound you can't create, alter, or conform precisely to what your ears want to hear. Morpholicious leads. Bright sounds that don't sound "digital." Pads that live and breathe with you. And you can breathe a sigh of relief. Because in addition to ridiculous low end, the ION has a ridiculous low price—so you can really get your hands on it.



It's All About The Performance Baby

For the Alesis Retailer nearest you or far more information give us a coll or visit our website. (401) 658-5760 ~ alesis.com World Redio History





Learn Audio Recording Like Nowhere Else.

The Conservatory of Recording Arts & Sciences 1.800.562.6383

All students train, hands-on, in cutting edge 48-track Analog/ Digital Recording Studios that feature:

• SSL	Studer	• Otari	Neumann		
 Neve 	 Neotek 	 Lexicon 	 Hafler 		
• Tascan • Individ	n Analog/Di	um Digital La gital Mix Dov Fools Worksta More!	wn Lab		
		students per	class - taught		
	y student cor stry for gradu		ernship in the		
 Only recording school authorized by Avid/Digidesign, T.C. Electronic, Waves, 					
		y students in 1	the use of		
their	products.	17			



2300 East Broadway Road Tempe, Arizona 85282 www.audiorecordingschool.com

DIA

STATEMENT OF OWNERSHIP, MANAGEMENT, & CIRCULATION (Required by 39 U S C. 3685)

1 Title of Publication, EO, 2, Publication No.: 1050-7868, 3, Date of Filing: October I, 2003. 4. Frequency of Issue. Monthly 5. No. of Issues Published Annually 12. Annual Subscription Price: \$29.95 7 Complete Mailing Address of Known Office of Publication: Music Player Network, 2800 Campus Dr., San Mateo, CA 94403 8 Complete Mailing Address of Headquarters or General Business Offices of Publisher: United Entertainment Media, Inc., 460 Park Ave. South, 9th floor, New York, NY 10016-7315. 9. Full Names and Complete Mailing Addresses of Publisher Editor, and Managing Editor: Publisher: Valerie Pippin, Executive Editor: Greg Rule, Managing Editor: Debbie Greenberg; Address: 2800 Campus Dr., San Mateo. CA 94403, 10 Owner's Full Name United Business Media, plc., Ludgate House 245 Blackfriars Rd., London, England SE1 9UY. 11. Known Bondholders, Mortgages, nd Other Security Holders Owning or Holding 1 Percent or More of Total An of Bonds, Mortgages or Other Securities: None. 12. Does Not Apply. 13. Publication Name: EQ. 14. Issue Date for Circulation Data Below: October 2003 15. Extent and Nature of Circulation: A Total No. Conies (Net Press Burt): Avarane No. Conies Each Issue During Preceding 12 Months 51,801, Actual No. Copies of Single Issue Published Nearest to Filing Date 49,403. B. Paid and/or Requested Circulation 1 Paid/Requested Outside-County Mail Subscriptions Stated on Form 3541: Average No. Copies Each Issue During Preceding 12 Months 28,872. Actual No. Copies of Single Issue Published Nearest to Filing Date 26,948. 2. Paid In-County Subscribers Stated on Form 3541 (include advertiser's proof and exchange copies): None. 3. Sales through Dealers and Carriers, Street Vendors, Counter Sales, and other non-USPS Paid Distribution: Average No. Copies Each Issue During Preceding 12 Months 11,553. Actual No. Copies of Single Issue Published Nearest to Filing Date 11,319. 4 Other Classes Mailed Through the USPS: Average No. Copies Each Issue During Preceding 12 Months 570. Actual No. Copies of Single Issue Published Nearest to Filing Date 1,727 C. Total Paid and/or Requested Circulation: Average No. Copies Each Issue During Preceding 12 Months 40,995. Actual No. Copies of Single Issue Published Nearest to Filing Date 39 994. 0. Free Distribution by Mail: 1 Duside County as tated on Form 3541: Average No. Copies Each Issue During Preceding 12 Months 1,031, Actual No. Copies of Single Issue Published Nearest to Filing Date 745. 2 In-County as Stated on Form 3541, None 3 Other Classes Mailed Through the USPS. None. E Free Distribution Dutside the Mail: Average No Copies Each Issue During Preceding 12 Months 1,669. Actual No. Copies of Single Issue Published earest to Filing Date 733 F Total Free Distribution Average No. Copies Each Issue During Preceding 12 Months 2,700 Actual No Copies of Single Issue Published Nearest to Filing Date 1,478 G Total Distribution Average No Copies Each Issue During Preceding 12 Months 43,695. Actual No. Copies of Single Issue Published Nearest to Filing Data 41,472, H. Copies Not Distributed: Average No. Copies Each ue During Preceding 12 Months 8,106 Actual No. Copies of Si Published Nearest to Filing Date 7,931. I. Total: Average No. Copies Each Issue During Preceding 12 Months 51,801. Actual No. Copies of Single Issue Published st to Filing Date 49,403. Percentage Paid and/or requested Circulation: Average No Copies Each Issue During Preceding 12 Months 93 82%. Actual No Copies of Single Issue Published Nearest to Filing Date 96 44%. 17. I certify that the sta ments made by me above are true and complete (Signed) Valerie Pippin, Publishe

Ableton Live 3.0

editing or envelope drawing options are available. There are two pop-up menus for selecting envelopes; the top one shows clip, mixer, and each automatable effect loaded into the track.

With clip selected, the lower pop-up shows volume, transposition (yes! real-time pitch-shifting and retuning!), sample offset, etc. With an effect selected, the lower menu shows the various effects parameters. VSTs that support automation (most do) show up here as well. With mixer selected, you can edit volume, pan, and the two send controls.

There are also three shortcut buttons for clip transposition, volume, and track pan. What all this means is you can mute individual beats from a loop, or take a portion and send it to an effect while leaving the rest of the loop unaffected, apply echo only to the first (or whatever) note of a loop . . . it's really amazing to have this degree of micro-control. Just by bringing different sections of a clip in and out, or processing them, you end up with almost a completely different clip. The transposition envelope option is particularly wonderful: Modulate a clip that's in one key to a different one anywhere within the clip.

UNLINKING

To take the clip envelope feature even further, you can unlink the envelope from the clip itself. For example, suppose you have a two-bar loop. Normally, you would draw an envelope that would cover those two bars. But when unlinked, you could change the loop length to, say, eight bars. Those two bars will repeat four times, but you now have eight bars on which you can draw an envelope over those four repeats. So you could, for example, fade out the four repeats over eight bars, or "chop" the amplitude in different ways throughout the extended envelope.

MORE ENHANCEMENTS

The clip envelopes are the big addition to Live 3, but there are also four new effects:

■ Compressor II. This uses sidechain EQ to provide frequency-selective compression just the thing for kicking the bass into the megathrob zone, or doing maximizing if you put it in the master channel.

EQ Three. A three-band DJ style with 48 dB of filter band separation.

■ Resonators. These are five parallel resonant filter structures that add tonality and resonance to sounds. Try them on drums, or white noise for that matter. The effect is similar to putting a bunch of flangers, set for a fixed delay and high resonance, in parallel.

Utility. It's not glamorous, but if you need stereo width, phase, and gain controls, here you go.

THIRD TIME'S A CHARM

Of course there's more, but you can discover the additional MIDI keyboard modes, DJtype crossfader, and other goodies when you download the demo version.

Live can no longer be dismissed as just something for loops, DJs, or electronica. The new features have been integrated in a way that is both unobtrusive and seamless; Live 3 has the same unity of feel and operation as Live 1. While it still excels as a live performance instrument, it's increasingly a studio creature as well.

And rather than upset the balance by adding MIDI, Ableton has wisely chosen to go the ReWire route. Reason and Live make a particularly potent combination — a virtual rack of soft synths coupled with loops but rewiring Live with Sonar, Cubase, etc. gives me MIDI sequencing, the ability to throw backing tracks together quickly in Sonar, and Live's unexcelled improvisational talents on top of the whole thing.

Indeed . . . third time's a charm. Live 3 retains everything that was good about the original version, and adds significant extra capabilities without adding complexity. It truly occupies the sweet spot where ease of use meets sophistication.

Strengths:

- Brilliantly designed software and interface
- At home onstage or in the studio
- Includes 17 built-in, automatable effects
- Accepts VST plug-ins, supports automation
- ReWire support
- Multiple stretching options
- Automation envelopes for tracks and individual clips

Excellent MIDI control options

Limitations:

- No MIDI sequencing
- Crashes when initializing some VST plug-ins for the first time
- No surround support
- Browser doesn't recognize files on the desktop
- Four send buses maximum

MUSICIANS FIGN The World[®]s Largest Music Gear Company



MXD Where Great Recordings Begin!

MXL 2001/MXL603S Condenser Mic Package 2 great mics at a very affordable pricel 273150 List \$299 99

JJJ^{990 Car</sub>}

MXL 990 Cardioid Condenser Mic with Shockmount Large diaphragm, little price 273156 List \$199.99

FREE One-Year Catalog Subscription

Call 800-436-6981 or Click musiciansfriend.com/free

Check out our **FREE** daily gear sweepstakes worth up to \$3,000 @ musiciansfriend.com/free

- Order 24/7
- 45-Day Best Price Guarantee
- 4S-Day Satisfaction Guarantee
- Over 36,000 Products Online
- Over 250,000 Square Feet of Gear Ready to Ship to Your Door
- Rapid Delivery, Most Orders Shipped the Same Day*

Umited to stock on hand; prices subject to change; standard catalog shipping rates apply. *On orders received by SPM ET Mon-Fri. ** Visit www.musicansfriand.com or see your Musician's Friend Catalog for details!

To get your FREE Catalog subscription, fill out this handy coupon and mall to: Musician's Friend, Dept. CR, P.D. Box 1117, Draper, UT 84020-1117
Name

292

Address

State___ Zip Code

E-mail address

992 Condenser Mir, Large diaphragm performance

Area(s) of Interest: __Guitar & Bass __Drums & Percussion __Keyboard __Live Sound __Brass __Woodwind __Orchestral Strings __Concert & Marching Percussion

SOURCE CODE: EQDAL

World Radio History

🔎 Reviews

by John Krogh

Type: Convolution reverb plug-in for Logic Platinum Platform: Mac OS 9/X Price: \$495.95 Contact: www.emagic.de

Channels: mono, mono-to-stereo, stereo.

Impulse response source file support: AIFF, SDII, WAV Sample rate support: 11.025 – 96 kHz Demo period: 12 weeks, fully functional with Emagic XSKey demo activation

System requirements: Logic 6.3 or later

Emagic Space Designer

The ultimate software reverb?

few years ago analog modeling was all the rage, whether it was applied to synthesis or hard-tocome-by outboard processors. Today we take analog modeling for granted, and so apparently it's time for a new fad, which happens to be a relatively new take on reverb processing. The popular way to create fake ambience (i.e., reverb from a box) is to synthesize it based on algorithms. You've got your halls, rooms, stadiums, and such. In most cases, whether we're talking hardware or software devices, we're given algorithms that define characteristics such as room size and shape, number of early reflections, and so on. There's control over these and many other parameters such as high- and/or low-frequency

damping, diffusion, and in some cases room surface, so it's possible to tweak a particular algorithm to sound like a bunch of different spaces. That's one of the beauties of this particular approach to signal processing.

With convolution it's a different story. There are no algorithms to simulate what you'd hear in a real space. Instead, audio samples of a room, closet, cathedral, or whatever are used as the reverb's foundation and the characteristics of these "acoustic snapshots" are applied to an audio signal. In a way, convolution reverb is to conventional reverb devices what samplers are to synthesizers.

Three years ago AudioEase made a big splash when they rolled out Altiverb, a Mac-only convolution reverb that could process audio in real time. It was a hit because it sounded much more natural and realistic than most other 'verbs. This is the beauty of convolution processors.

Fast-forward to October 2003—we now have Space Designer, a Logic-only (and therefore Mac-only) real-time convolution reverb that goes beyond the capabilities of any other reverb of its type. The twist is, Space Designer adds a level of programmability typically only available with algorithm-based reverbs. In a way, it's the best of both worlds.

OVERVIEW

Space Designer's reverb recordings are called impulse responses (IRs), which are convolved, or "grafted," onto an audio signal. Until recently, computers weren't able to do



"Double the Features— THE BEHRINGER HOTMAIL Half the Price"

Their

containers

stered trademarks of their respective description, photograph of statement

part upon any descrip

mentioned and their respective n who relies either wholly or in itaking or representation.

publications pictured or n be suffered by any person

npelied i

e suffered by express or in

th may be by any e

GER

ss of other comparison of the comparison of the

success un usanya wuruun nouzer zuurt , ZUNS , JENSIA, SPEAKON as weil as the names alleNEAFT. Contents in hits adversament are context at time of primurg BEHNIGER* accepts dealers of Distributions and dealers are not agents of BEHNIGER* and have absolutely no at-tion and accepts.

threations and appearant demark owners with BEH BEH

sold t

Products are s

vary.

PIICES TIAN

Price, actual



www.behringer.com

the most successful products in the industry. The huge demand factor and that's what BEHRINGER stands for.

BEHRINGER JUST LISTEN.



Build an

Audio Pl

HUGE HITS

ADEL

irections in

GUITAR RECORDING IN THE DIGITAL WORLD

Products reviewed!

Digitech RPX400 Sy Digitech RPX400 Sy Dangerous Mixing Sy

THE

ONLY

MAGAZINE THAT

JEW

Defining the Future nt Recording

RECORDING THE Top producers share their secrets

FOCUSES 100% ON CURRENT PRO RECORDING TECHNIQUES

No B.S. Just tips and tools for success.

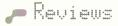
Subscribe today for only \$19.95 (12 issues) by calling 1-888-266-5828

Music Player Network 2800 Campus Drive, San Mateo, CA 94403. (650) 513-4400. Fax (650) 513-4616. www.egmag.com



DOWNLOADABLE SOUNDWARE

Are CDs on the way out?



the math for this process fast enough to make it happen in real time. Technology has made giant leaps, though, and now we're seeing more processors of this type.

A total of 770 MB's worth of IRs are included on CD-ROM and range from small rooms, subtle ambience, dark and bright halls, plates, and even springs, to slap-back delays, modulated FX, canyons, and much more. A good selection is aimed at post production (matching and applying the room sound from audio recorded on location to replaced dialog overdubbed in a studio). There's no shortage of weird sci-fi presets either. In fact, I found SD to be better suited for sound design than for sweetening MIDI orchestral mockups or other projects where I'd want hyper-realistic sounds.

It's possible to add your own IRs — you could sample your favorite studio room or hardware effects processor, for example. Additionally, SD can synthesize its own IRs, making this reverb a sort of hybrid. One of the disadvantages to convolution is that you're essentially stuck with whatever the room sample sounds like — you can't change early reflections, for example, but with SD's synthesized IRs you can. Very cool.

Unique to Space Designer is its envelope section, where you can shape the IR's amplitude and change its color over time by way of the filter envelope. By using an amp envelope with a slow attack and a filter curve that opened up toward the tail end of the IR, I was able to turn a basic hall into an intriguing, earcatching effect. In short, this kind of flexibility is nothing short of inspiring.

To help manage CPU usage (SD requires more processing power than most other native reverbs), the sample rate at which SD does its processing can be reduced to ease the processor burden. The tradeoff is that audio quality takes a hit, but in my experience the difference in sound quality between full bandwidth and rate-reduced processing was not huge.

IN SESSION

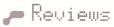
Emagic Space Designer

I tried SD on a variety of solo and ensemble material. Initially I was expecting the same type of sound I'm used to from Altiverb. In other words, natural and real. I was disappointed, however, by many of the included IRs, some of which are ostensibly taken from rooms at Emagic's own office building. These smaller spaces might work well for post, but for music applications I'd want to look elsewhere.

That said, I was duly impressed by the variety and creativity displayed by the FX and ambient-oriented presets. On nylon guitar, for example, I was able to add depth to a basic close-miked track without making it overly boomy or washed out. By shortening the decay time on longer IRs, solo vocals took on a spacious quality without excessive or annoying tails. I should also point out that shortening the decay time reduces CPU load, since the computer doesn't have to process a longer IR file.

I tried loading in a few of my "first-call" rooms, large church, and Lexicon 480





Emagic Space Designer

ambience impulse responses, which I use regularly with Altiverb. According to SD's documentation WAV, AIFF, and Sound Designer II formats are supported However, the IRs that I took from Altiverb (both factory-included IRs and ones I made myself) sounded ringy and artificial in SD.

I also enlisted EQ's Greg Rule for his feelings on SD. He had this to say: "Using a 24/96 dry female vocal as source material, I started auditioning IR presets. I should add that this vocal had proven itself to be an absolute nightmare for every other native reverb processor I'd tried. There's one full-throated heavy vibrato passage, in particular, that sent every other 'verb straight to the junkyard. With this in mind, I pulled up some vocal plates from the Hamamatsu bank, and immediately got chills down my spine. Ditto for the Large Warm Halls in the Denmark collection. Finally, a reverb that didn't choke and that sounded lush and smooth from start to finish. Absolutely gorgeous. I also applied SD to several bone-dry cello tracks, using a

variety of cathedral and chamber settings. I was thoroughly impressed."

CONCLUSIONS

I was initially thinking Space Designer would replace Altiverb for ultra-realistic reverb. However, after working with SD's presets, I quickly realized my comparisons and expectations were off. Fact is, SD is it's own type of processor that shines as a creative tool for sculpting acoustic and synthetic spaces. While I might not be inclined to use it for sequenced orchestral work or for adding room tone to dry drum loops, I wouldn't hesitate to bring it onboard in situations where I needed an expansive soundscape or unique vocal treatment. Along these lines, Greg was completely satisfied with Space Designer's performance on vocals, and perhaps more significant, he had no complaints overall. This just goes to show you how subjective reverb quality is.

Looking at it another way, I love what's Space Designer can do with impulse responses - I just wasn't blown away by

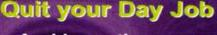
the included presets, and this is an area that I can customize by creating my own IRs. At the end of the day, the tweakability combined with the ability to use real and synthesized acoustic spaces will be hard for any Logic user to resist.

Strengths:

- Can mimic virtually any reverb or delay
- Amp, filter, and density envelopes can be used to tailor existing impulse response files to sound dramatically different from the original source
- Can operate at lower sample rates for reducing CPU load
- Super-smooth tails

Limitations:

- A fair number of the included IRs. sound like "filler." not samples of great recording spaces
- Doesn't operate in surround



And learn the career you've always wanted

In today's competitive Music Industry, a solid education must be coupled with a strong emphisis on practical training (hands on). This has been the focus of SAE Institute for the last 25 years and the reason why we have 12,000 students enrolled world wide beginning their career in the world of audio with SAE. These strong educational principles mixed with industry standard equipment. Plus our staff and programs set us apart from anyone else. SAE prepares you for the real challenges of the music industry.

SAE campuses and their studios are world class and equipped with SSL, Neve, Studer, Digidesign, Otari, Genelec, Mackie, Neumann, Focusrite and many more.



New York Nashville Miami Sydney Paris London Amsterdam Madrid Vienna Milan Zurich Singapore Liverpool Berlin Munich A total of 41campuses world wide to meet your needs

New York 6051 West Divis Hwy ami Beach, FL 33160 7 Music Circle North Nashville, Tn 37203 (615) 244-5848



The Complete **PRO TOOLS**

HANDBOOK Pro Tools | Hil - Pro Tools | 24 HIX - Pro Tools LE for **Home**, **Project** and **Professional Studios**

0

C

C

Softcover with CD-RDM, 440 pages. 0-87930-733-1, \$49.95

This new book by Pro Tools guru José "Chilitos" Valenzuela provides you with an easy-to-use, fully illustrated guide that will unlock the secrets of this powerful digital audio production system. This practical book covers aetting up to speed. configuring and connecting equipment, plus beginning and advanced practical applications with Pro Tools.

Available at fine book and music stores everywhere. Or call toll free (866) 222-5232.



l Way + Gilrey, CA 95020 USA Irea* (408) 484-8294 + Sax* (408) 848-5784 and Garp.; to bookstores by Publishers Group Was

Miami

(305) 944

a whole world of recording

DAW Control & Interface solutions for every situation.

FW-1884 Professional Control Surface & Audio/Midi Interface (shown w/ optional FE-8 sidecar)

1111111



1111111

Firewire transfer 8-100mm motorized faders 8-mic preamps, w/ phantom power 8-channels ADAT, Stereo S/PDIF I/O 24/96kHz converters, L/R & 5.1 capable Mulliple MIDI banks

11111

US-122 USB/Audio/Midi Interface



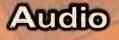
2-XLR/TRS inputs inserts 2-outputs w/ level control Phantom power USB p wered 16 ctr's MICL I/O includes Biggsludio 24 Take Control DAW Controller USB Interface

US-224

24 bit-USB powered 16 ch s MIDI I/O Includes Cubasis VST & Gig: studio 32

US-428 DAW Control Surface & USB Interface

24-bit converters 4-inputs/X_B/TRS/TS or S/PD)F 2-outputs, 2 banks of MIDI 1/0 EQ/AUX/Pan controllers Includes Cubasis VST & Gigastudio 32





Low Prices. Smart People.

800-356-5844 www.fullcompass.com





NEW EDITIO

Lighting



Not a 9 to 5 shopper? Call us at 800-476-9886 8am - 10pm M-F CST 10am - 6pm Sat CST

World Radio History

by Mitch Gallagher

Type: Rackmount DSP engine for native plug-ins Price: \$1,795 Contact: TC Electronic, www.tcelectronic.com

.....

DSP chips: 4x150 MHz Connections: 3 FireWire Included Plug-ins: EOsat, ClassicVerb, MegaReverb, MasterX3, Vintage CL, VoiceStrip, 24/7 • C limiter, 01 synth, Chorus • Delay

Plug-in Formats: VST (Mac and PC), Audio Units (Mac)

Resolution: 24-bit/96 kHz Software Version Reviewed: 1.7.6 Minimum System Requirements: Mac: G3 or G4 with OS 10.2 or higher, 256 MB RAM, VST- or Audio Unitscompatible host application, 400 MBit FireWire connection PC: PIII/500 or faster with Windows XP, VST-compatible host application, 400 MBit FireWire connection

PHYSICALLY, POWERCORE FIREWIRE COULDN'T BE SIMPLER: THE BACK PANEL HAS CONNEC-TORS FOR THE POWER SUPPLY AND THREE FIREWIRE JACKS. UP FRONT, THERE'S A POWER SWITCH AND POWER INDICATOR — THAT'S IT!

TC Electronic PowerCore FireWire

Native DSP migrates from computer to rack

he ever-expanding world of plug-ins needs to be fed lots of CPU cycles to stay happy. For those looking to increase their DSP power, dedicated processing expanders are available; among the latest is the TC Electronic PowerCore FireWire. A previous version of PowerCore is available as a PCI expansion board. The new version connects to your computer via FireWire (as you probably guessed from the name), and is a 1U box. We covered the PowerCore PCI (Jan. '02) and some of the optional plug-ins (May '03) previously, so let's focus on what's different with the new box.

PowerCore FireWire couldn't be simpler: Connect the power supply and hook your computer to one of the three FireWire ports on the back (the extra ports can be used for daisy-chaining other FireWire gear). Install the software, which includes nine plug-ins, and you're good to go.

The new box is more powerful than the card; both have four DSP chips. Those on the card run at 100 MHz, those in the box at 150 MHz. The box also has four times the DSP RAM as the card and a faster central processor. For my tests I used a dual-1 GHz G4 Mac with 1.5 GB of RAM, running OS 10.2.8, and a Digidesign 192 interface for CoreAudio I/O. There were no hardware incompatibilities with Pro Tools.

PowerCore FireWire gives you a healthy amount of DSP juice. In Steinberg Nuendo 2.1.0 I could run twenty-nine 24/7•C

lion

limiters; at that point VST overloaded, but there was still plenty of room for more plug-ins on the PowerCore. Twelve MegaReverbs ran with room to spare — I was able to add four 24/7•C limiters or four Vintage CL compressors on top of this. Twelve ClassicVerbs pretty much topped out the DSP capability. (But if you need more than 12 reverbs, something else may be wrong with your mixes!)

For a real-world example, on a 17-track mix, I used two VoiceStrips, five EQsats, four 24/7•Cs, two Vintage CLs, a ClassicVerb, a MegaReverb, and a MasterX3, and still had nearly half of the PowerCore and 60% CPU power left.

I also used PowerCore FireWire with Logic 6.3.1. After optimizing Logic and PowerCore according to TC Electronic's instructions, Logic was slightly less efficient with host CPU power than Nuendo and required slightly more DSP to run AudioUnits plug-ins — for example, I could get 28 instances of 24/7•C while running 12 tracks.

TWICE THE FUN

You can use up to four PowerCores on a single computer in any combination of FireWire and PCI units. For this review, I had one of each on hand. For comparison, on the PCI PowerCore, eight ClassicVerbs was the max — each took 37% of a chip versus 32% on a FireWire PowerCore (12 total could be loaded on the FireWire box).

With both units active in Nuendo, I could load 32 EQsats before VST started having problems keeping up. Or, I could run 27 EQsats on channels, one ClassicVerb on an effects bus. and one MasterX3 on the stereo bus — and I still had a ton of DSP available. For another mix, I ran 18 EQsats, nine 24/7•Cs, a MegaReverb, and a ClassicVerb before VST topped out. Even with this much DSP power, the limitation is your host computer's native CPU power. The defining factor is the number of PowerCore plug-ins you run, not which ones.

POWER ON DEMAND

If you're looking to run a lot of plug-ins, PowerCore FireWire can do it for you easily. The FireWire/rack design is convenient for those on the go with laptops, those whose PCI slots are full, or those phobic about opening their computers. The bundled plug-in collection is powerful and sounds great. And there's a growing family of optional plug-ins from companies such as Sony, Waldorf, DSound, as well as TC and TC-Helicon.

It's not cheap, but if you add up the price of the plug-ins, the DSP power, and the convenience, PowerCore FireWire comes in at a good value. You'll still need a powerful computer to get the most from PowerCore, but if your CPU is up to it, the system works flawlessly and sounds great.

Strengths:

- Doesn't require PCI slot
- Nine plug-ins included
- Tons of on-demand DSP power
- Growing family of optional plug-ins
- Can use up to four units on a computer
- -----

Limitations:

- Requires OS X or Windows XP
- Host CPU is limiting factor on number
 - of plug-ins you can run

True Blue.



Introducing the Resolv" Studio Monitor family from Samson.

Accurate reproduction, That's what it's all about. And that's exactly what you'll get from every member of the Resolv Monitor family. Custom-designed low frequency drivers and amplifiers, Titanium tweeters and perfectly tuned enclosures. You'll get use-

ful features found no where else, like the 4-position midrange control on the 6.5" and 8" driver models. There's a Resolv solution for every studio and a price for every budget. Resolv Monitors by Samson. True blue studio monitoring performance.



Resolv 120a Subwoofer



Resolv 50a



Resolv 65a



Resolv 80a



samsontech.com

🔊 Reviews

by Mitch Gallagher

Type: 4-channel mic/instrument preamp with selectable impedance and optional digital output Price: \$1,995, optional 8-channel A-D

converter card, \$695

Contact: Focusrite, dist. by Digidesign, <u>www.focusrite.com</u>, <u>www.digidesign.com</u>

Channels: 4

Inputs: 4 instrument (1/4*), 4 mic (XLR), 4 line (1/4*), ADC input 5-8 (XLR) Outputs: four +4 line level (XLR)

Insert: 1/4" send, 1/4" return per channel

Frequency response: 20 Hz (-0.25 dB) to 140 kHz (-3 dB)

EIN: -128 dB @ 60 dB gain

Signal-to-noise ratio: 119 dB

Gain range: 80 dB

Input impedance: 600, 1,400, 2,400, or 6,800 ohms

Highpass filter: variable cutoff 16–420 Hz, 18 dB/octave

> THE ISA 428 PROVIDES FOUR DIFFERENT INPUT IMPEDANCE SETTINGS, ONE OF WHICH DUPLI-CATES THE CLASSIC ISA 110. LOWER IMPED-ANCES ARE GOOD FOR RIBBON MICS, AND ALSO PROVIDE TONAL VARIETY WITH NON-RIBBON MICS.



FOCUSITE ISA 428 Pre Pack

A quartet of flexible preamps

ocusrite has been on a roll, turning out an impressive array of preamps and processors at different price points. On the top end, among the latest releases is the ISA 428, a 4-channel, 2-rackspace model with several interesting features.

The back panel has four sections, one per channel. Each has XLR mic in and line out, as well as 1/4" balanced line inputs and balanced 1/4" insert send and return jacks.

The ISA 428 can optionally be fitted with a user-installable 8-channel analog-to-digital converter card, that provides AES and S/PDIF on 9-pin d-sub connectors at up to 24-bit/192 kHz resolution, and ADAT optical outs at up to 24-bit/96 kHz. The card also has word clock in and out for external sync.

Wait, the ADC card is 8-channel? Correct. In addition to the internal four channels, the back panel of the ISA 428 has four XLR inputs that feed the "extra" four channels. This allows you to use one converter card for two ISA 428s, or, if you're using the 428 as the front-end for a system, to route an additional four line level signals through the 428 converters.

Up front, the 428 has four 1/4" instrument-level inputs on the left. Next are the four channel sections. Each has a lovely mechanical VU meter, a rotary switch for setting overall gain within two ranges: 0–30 dB and 30–60 dB, and a trim control that provides continuously variable gain from 0–20 dB. There are switches for phantom power, phase, and for putting the rear-panel insert connectors into the signal path. Two switches step through multiple selections: One selects mic, line, or instrument inputs, the other changes the preamp input impedance (more on this later). Rounding out each channel is an 18 dB/octave highpass filter with cutoff variable from 16 to 420 Hz and an in/out switch.

On the right side of the front panel are switches (with accompanying LEDs) for turning a pre-converter soft limiter on and off, sample rate selection, bit depth selection, and internal/external clock source; you can also lock to Digidesign 256x Superclock. Finally, there are LED ladders indicating output levels.

THE LOAD DOWN

One of the prime features of the ISA 428 is variable input impedance. Each channel can be independently switched among low (600 ohms), vintage Focusrite ISA 110 (1,400 ohms), medium (2,400 ohms), and high (6.800 ohms). Input impedance affects microphones in two main ways: level (higher input impedance generally means higher level from the mic), and frequency response (higher impedance tends to result in increased high end). In practice, the effect of changing preamp input impedance varies from mic to mic. With a traditional ribbon or dynamic mic.



the effect can be dramatic. With well-isolated models, the effect may be subtle.

Matching impedance to your microphones is a powerful tool, and can definitely enhance the sound, especially with ribbon mics. But even aside from impedance switching, the ISA 428 is one fine-sounding preamp. It has a clear "high-fidelity" sound, with generous body, natural highs, excellent dynamics, and wonderful presence. In the past few months I've had at least a dozen top-notch preamps go through my studio for review. In each case, the 428 has ultimately been my reference; I like the way it sounds that much. I might choose another preamp for a particular sound, but in general the 428 has become the preamp that I reach for first.

Aside from its referencequality sound (which is really all that matters), I like other 428 features, particularly the optional converter card. Sonically, it sounds as good as more expensive converters. Plus, if you're using a digital input card for your DAW or hard disk recorder, it makes a great 8-channel frontend. It's a real value booster.

Give the ISA 428 a look. It's an excellent sounding preamp with a number of useful features. But you'll have to find your own, I'm keeping this one.

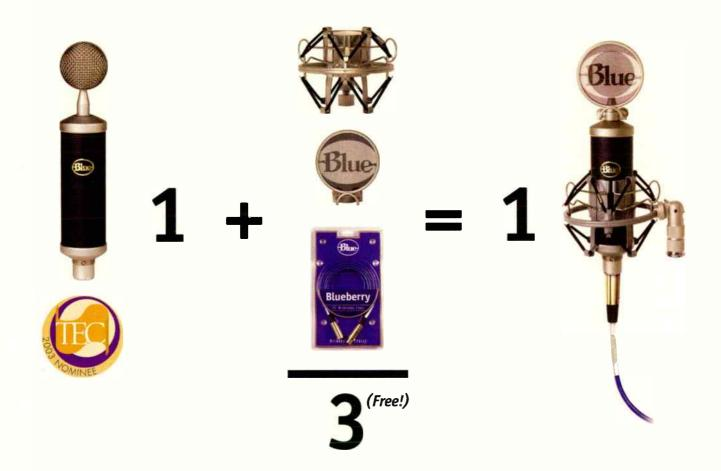
Strengths:

- Selectable input impedance
- Present, rich sound
- Excellent dynamics
- Variable highpass filter
- Optional 8-channel A-D conversion
 80 dB of gain
- -----

Limitations:

None to speak of

Skew the math.



Blue's great Free-for-One sale, going on now.

Here's a smart addition: Buy one of Blue's Baby Bottle mics, and you'll get our custom-built shockmount and pop filter, along with one of our hi-definition Blueberry mic cables for **FREE**.

That's right, zip. Zero. Zilch. That's a \$183.95 savings that adds up to one sweet deal, no matter how you do the numbers. Nominated for the **2003 TEC Award**, the Baby Bottle is a solid-state, class A discrete condenser mic with a fixed pattern of cardioid, hand-crafted with the precision Blue has become famous for. It's ideal for recording vocals, percussion, or any acoustic instrument. The Shock/Pop are custom-designed to work with the Baby Bottle, and our



Microphones

Blueberry cable offers the ultimate in connectivity. All together they're the perfect recording equation! So get on over to your nearby participating Blue dealer today and check out this cool deal — but do it soon, because this offer is good only while supplies last!

Think you can't alford the best? Think again."

by Mitch Gallagher

Type: Large-diaphragm dynamic mic with active electronics Price: \$279 Contact: Blue Microphones, www.bluemic.com

Capsule: Large-diaphragm Polar pattern: Cardioid Electronics: Phantom-powered Class-A Frequency response: 35 Hz to 16 kHz Noise: 17 dB, A-weighted Maximum SPL: 162 dB

GREAT BALLS OF FIRE! WITH ITS SOFTBALL FORM FACTOR, ACTIVE ELECTRONICS, AND INTEGRAL SWIVEL MOUNT, THE BALL HANDILY WINSTHE AWARD FOR UNIQUE MIC DESIGN OF THE YEAR



THERE'S MORE TO THE BALL THAN ITS SPHERICAL SHAPE. INSIDE IT FEATURES PHANTOM-POWERED CLASS-A ELECTRON-ICS, WHICH ARE USED TO MAINTAIN CONSTANT IMPED-ANCE LOAD ON THE CAPSULE.

Blue The Ball

Phantom power — on a dynamic mic?

ately it seems there's a new must-have condenser mic hitting the market almost daily. Dynamics, on the other hand, haven't seen as much action. With The Ball, Blue Microphones has swung the balance back toward dynamics.

Clearly the most distinctive feature of The Ball is its physical shape — the thing looks like a blue softball. It's sure to elicit comments when clients and studio visitors see it. The only problem is what to do with the thing when you're not using it. No case is provided, and I lived in fear that it would roll off whatever shelf or tabletop I set it on. (Blue says that the Ball's ABS plastic shell is nearly indestructible.)

The shape also hides some function; the XLR connector is on the rear, as you'd expect, but built into the mic body is a mount for attaching The Ball to a mic stand. The mount pivots forward and back for adjusting the angle of The Ball, although I found the range of movement to be too short for some applications. For vocal use, for example, you won't be able to use a boom stand; you'll need a straight mic stand.

Once you're past The Ball's appearance, you can dive into what really sets it apart phantom-powered electronics. No typos there, you need phantom power to run the Ball. The Ball's electronics are

designed to isolate the mic from the effects of impedance. Blue explains that when

you plug a dynamic mic into a fixedimpedance preamp, you create a resistive load that varies with frequency, resulting in

sonic changes. The Ball addresses this problem with a Class-A discrete amplifier that maintains a constant 50-ohm load across the frequency spectrum. As a gross test of this, I plugged The Ball, along with several "normal" dynamic mics, into a Focusrite ISA428 preamp (see review on page 78). I recorded the same re-amped quitar passage into each mic at each of the 428's four impedance settings. With the "normal" dynamic mics, there were substantial tonal and level shifts as the impedance was changed. With The Ball, the effects were far less dramatic; level remained constant as impedance changed, and tonal changes were subtle. Under regular circumstances, impedance variances are minute compared to this test, but it does illustrate how well isolated The Ball is from the effects of loading.

IN USE

The Ball can withstand substantial sound pressure without caving — it specs at up to 162 dB SPL. I didn't have a jet engine handy to test this claim, but I will say The Ball remained unstrained on any source I stuck it in front of.

The sound of The Ball can be described as "dynamic mic plus." It has the punchy characteristics I associate with a good dynamic, but it has fatter lower-mids, solid low end, and a smooth top — it made some of the other dynamics sound thin by comparison.

The Ball excelled anywhere you'd use a standard dynamic: electric guitars, bass amp, percussion. I also used The Ball to record male vocals. The sound was full and present, although those accustomed to the fizzy top end of modern condensers won't find it here. The Ball's top end is warmer and less hyped. Proximity effect was controlled, and off-axis rejection of unwanted sound was good.

🗩 Reviews

I was especially fond of The Ball on my 4x12 Marshall cabinet recording distorted rhythm tracks. It provided smoother, less "clinical" top end than a condenser, and had a fat, punchy midrange crunch.

You can also use The Ball on other sources, ones that you wouldn't "traditionally" use a dynamic mic to track. I tried it on steel-string acoustic guitar, for example. While I still prefer a nice condenser on delicate fingerpicked passages, for hard-strummed rhythms, The Ball delivered a punchy, driving sound.

With The Ball, Blue has successfully created a new hybrid: the phantom-powered dynamic mic. For studio or live use, the result is a stable, versatile, fat-sounding mic with a lot of punch and drive that can be used on a wide variety of sources. Best of all, the price is low enough that you can stock up - enough Balls to mic a drum kit won't set you back as much as a single high-end condenser mic. Plus, you can use them to practice juggling between sessions. . . . ED

Strengths:

- Punchy midrange, chunky lows, clear highs
- Integral swivel/stand mount
- High SPL handling
- Looks too cool
- Isolated from loading effects

Limitations:

- No case
- Limited range of swivel
- mount movement

dbx[®] Introduces the World's Most Advanced Digital Graphic Equalizers







The iEQ Dual Channel 15 and 31Band Intelligent Digital Graphic Equalizers offer the best of all worlds. On the surface, the iEQ 15 and 31 offer a tried and true familiar interface with precision sliders and one-push buttons that do not require a PhD to operate. Under the hood however, lie the most powerful digital graphic equalization processing engines ever produced. By processing in the digital domain, the iEQ series is able to offer unheard of signal-to-noise ratio and dynamic range specs. The iEQ series also offers dbx's AFS™ (Advanced Feedback Suppression) with filter Q widths as narrow as 1/80th of an octave, which preserve sonic integrity, while removing all feedback. Additionally, the iEQ series offers Type V[™] Noise Reduction, PeakStopPlus[™] limiting, Low-Cut Filtration and Switchable Boost/Cut options. The intuitive design of the iEQs also allow you to perform system security lockouts, without the need for the cumbersome security covers of the past. For more information, check us out on line or head on down to your local authorized dealer.

Intelligent Digital Graphic Equalizers

Features

- Advanced Feedback Suppression (AFS[™])
- Type V[™] Noise Reduction
- PeakStopPlus[®] Limiting
- I/3 and 2/3-octave Constant Q frequency bands
- Switchable boost/cut ranges of ±6 or ±15 dB
- 18 dB per octave 40Hz low-cut filter
- ±12 dB input gain range
- XLR, TRS and Euroblock Inputs and Outputs
- Internal Toroidal Transformer
- Dynamic range of greater than 113dB
- Relay Bypass for Power Failure System Protection

PROFESSIONAL PRODUCTS

For more information contact us at: (801) 568-7660 Fax (801) 568-7662 • www.dbxpro.com • 8760 S. Sandy Parkway, Sandy, UT 84070 USA

by Michael Anthony

Type: VST plug-in Platform: Mac, Windows Price: \$179 (RTAS TBA) Contact: www.prosoniq.com

Minimum requirements:

MacOS 9.2/X, W95/98/ME/2K/XP, 600 MHz processor, VST-compatible host (RTAS forthcoming) **Copy protection:** Secure download with serial number authorization **Version reviewed:** 1.03 **Demo:** Downloadable Mac/PC demos, several MP3 audio examples

AN OUTSTANDING MORPH FEATURE IS THAT THE 2D MORPHING ZONE CAN BE MIDI-CONTROLLED. HERE, THE X-AXIS IS BEING ASSIGNED TO FOOTPEDAL CONTROL.

Prosoniq morph (Mac/Win, VST)

Transform two sounds into one via morphing

1983, Prosoniq's Stephan Bernsee produced the first successful commercial morphing program for the Atari ST. Although it took about 10 hours to process 3 seconds of audio, the results were stunning. In 1993, he ported an optimized version (but still slower than real time) to the SGI and then to the Mac, as part of Prosoniq's respected sonicWORX audio editing software.

The 2003 incarnation, morph, is a VST plug-in that breaks the realtime barrier . . . and it's a gem. (There's also welcome news for Pro Tools and DP users: With the advent of OS X, Prosoniq has added RTAS MacOS 9/X versions of almost every plug-in in their arsenal, including morph, and these should be available soon.)

SMOKE AND MIRRORS

Morph is simple to use. After opening your VST host application, load the plug-in into an available slot, then open up the interface. Most of morph's complexity lies beneath the surface, well away from the user. There are few controls, and the layout is logical. From left to right, first up are the three main level faders. Clicking on the little button at the top of mix A or B solos the sound relating to that fader, effectively bypassing all other controls. I did find that pulling either mix A or B up too high caused its related signal to saturate the mixer. Within a host, you can route any audio track to the mix faders, but I often just used a stereo pair's right and left channels.

The output volume control balances the various input sounds, but be careful --- the plug-in's overall gain is quite healthy. The really fun part is the Morphing Zone, a 2-D control surface. You use the mouse to grab, and then move, a white dot between the four source points (two for the A input, two for the B input), gradually or rapidly morphing the input sounds in ever-evolving patterns. Fun - and maybe even more so when you control the dot movement within the Morphing Zone using MIDI control messages.

Having two A and B points delivers more freedom of expression, but also influences how the sounds work with each other. Moving the dot up and



down between the left set of A to B points causes the morph to start with the A sound; moving up and down between the right set causes the B sound to be the starting point. However, moving horizontally in either direction from the left or right set of A and B points mixes those two sets together in various relationships, dependant on the relative vertical positions. In short, vertical movements morph, horizontal ones mix.

There's also a decent quality reverb with wet/dry mix, room size, and width controls. Overall, you can do anything from morph one drum loop into another, to morph a voice with a pad for "vocoder" effects.

THE FINAL TALLY

The end results are consistently musical and totally satisfying; audio morphing has finally come of age. For musicians, sound designers, and even DJs involved in live mixing, morph offers some extremely compelling possibilities. This is one of those rare plug-ins that I can highly recommend to just about anyone involved in creative audio applications.

Musician, AV producer and software designer Michael Anthony resides on the southwest coast of Ireland. In addition to running his private label, Citadel, he's also a multimedia consultant.

Strengths:

- Opens up major creative possibilities
- Unimpeachable sound quality
- Intuitive interface
- MIDI control over morphing
- -----

Limitations:

How about a price break for those wanting VST and RTAS versions?

World Radio History

"Brilliant!"

Tany Romano, Front of House, Diana Kraff

ALLE -

SCX

"With more microphones: amorging that own before, the origing that own before, the origing that own before, the Enter the BOS 25. The second init off and the even heart, in provinity affect here? I have recorded accustic base, tabe, statio, clarmet, getter, elem, and vocale-all with unsurpassed clarity Larry Contings, Graemy Award Winning Engineer, Doubt Grieman Quintet

"The SCX-25 is my pote with termonitolic guiter. It orbits a gentic presence boost that makes any ecountic sound better, and its lack of proximity effect makes the base more natural than other mics I have used." John Gatski, PRO AUCIO REVIEW

"Two BCX-25s in a Beby Grand and my work is donat There's just outhing elus like it." Pat Locatorto, Audio Engineen The Tunight Show

My First choice on Grand Plane. Easily one of the firmat ecountic guitar mice with The site and unique design make them sary conserv-friendly. I have them for the second television directors have them for their looks." Vaughe Skow, Austo Producer, Use from the Blasbard Café

What you have is what you get, from only is it the best sounding place mic available, the shape, size and mount allow you to get right at tap of the anomilleard. Soul Mitchell, Front of House, doe Sumple and The Grounders

Three mixed dezens of hands at recent bilingmess fastballs with part and mix-the StOR-25. The band's response is allowys the band's response is allowys the brancolour anual factors the transmission and factors out of a microphone with such a small factorist." Paul Xeight, Noght Sound Systems

"I hangetly think the SOX-25 is non of the best mics available, and destined to became a classic." Dennis Leanard, Supervising Sound Editor, Skywalter Sound "IN A WORLD SUDDENLY CROWDED WITH CHEAPLY MADE STUDIO CONDENSER MICROPHONES DESPERATELY TRYING TO DUTWARM AND DUTSHEEN EACH DTHER, AUDIX HAS MANAGED TO PUSH FORWARD WITH THE SCX-25. A COOL-LOOKING AND INNOVATIVE MICROPHONE THAT CAPTURES DETAIL VERY ACCURATELY WITHOUT SOUNDING ABRASIVE OR HARSH, THE SCX-25 HAS A GREAT FUTURE IN THE DAY TO DAY WORKINGS OF ANY STUDIO." ANDREW GILCHRIST, ENGINEER, ANI DIFRANCO 7 put a pair of SCN-25 mice in Diana a plann in July 2001 and they baves 2 come out since. These are the best plans mice I have ever beard—Britians!" Tany Romana, Frant of Hauss, Dairan Kraff

T leasting plana samples to major largeous discompanian like Emit and Emission. In which I do, neary note is the a mostered CO. Is in painstakingly hand central and hus to be perfect. I have chosen the SEX-25 were simply because they produce better source material." Witten Couldry, Sound Designer, PERECT PLANO SERIES

These is used of an excellent piece mic need lock no further, As an overhead dram mic, it provides a transport and fullsconding presentation that is up there with the best. It's also a great choice for a sizable range of youst emorping duties." Richard Date, ELECTRONIC MUSICIAN

"On Mode's current GD we recorded Wittle and Neg with a pair of SCN_25s in the middle of the band to get a "live" feeland the vocals sounded prost." Low Bradley, Engineer, Producer, Marie Hoggard

Tessentially just set the mice up, bring up the fields, and just at back and enjoy the mist Pate Horne, Horne Audio

The here a mic two the set no cossing top, and with robust midrang and upper base range that bill it wind appearance." Marty Paters, RECORDING MAGAZINE

"Humo play d the roles of artist, engineer, and producer, there is fine balance between the bechnical and the artistic interiments. I find that the SCX-25 the relief black the SCX-25 the relief black the bridge that g p is it faithfully reproduce vocals and except guiter gardless of the style or content of the music." Phil Kengy, I g ndary guitant t



"...destined to become a classic."

Dennis Leonard, Supervising Sound Editor, Skywalker Sound

FOR A DEALER NEAR YOU CALL: 800-966-8261

TEL: 503-682-6933 FAX: 503-682-7114 www.audixusa.com @Audix Corp 20

Audix Corporation, PO 8ox 4010, Wilsonville, OR 97070 In Canada, C-Tec, Tel 604-942-1001, Fax 604-942-1010

®Audix Corp 2003. All rights reserved. Audix and the Audix logo are trademarks of Audix Corporation.

by Greg Rule

Type: USB audio and MIDI interface Price: \$279

Contact: TASCAM, <u>www.tascam.com</u>

Analog audio 1/0: two 1/4" (switchable guitar/line), two XLR (mic preamps with phantom power), two 1/4" inserts, two RCA outputs, 1/4" stereo headphone out MIDI 1/0: one in, one out

Other connectors: USB (cable included)

Bundled software: TASCAM GigaStudio 24, Steinberg Cubasis VST

Included drivers: ASIO, WDM, GSIF, and Apple Core Audio (OS X) Misc.: zero-latency direct monitoring

TASCAM US-122

Audio and MIDI I/O to go

ASCAM, long regarded as an icon of industrialstrength standalone hardware, has been expanding its reach into computer-based recording. The acquisition of Nemesys and their groundbreaking GigaStudio platform made a major statement to that effect. Then came a series of control surfaces and I/O hybrids, some of which were the result of TASCAM's collaboration with Frontier Design Group.

One of their latest tag-team efforts is the US-122, an affordable, 24-bit USB audio/MIDI interface for Mac and PC. It's a sturdy metal box with dedicated knobs for the inputs, headphone output, master outs, and for direct audio loopback, which, when activated, bypasses your host app entirely for latency-free monitoring. Signal present LEDs are provided for both audio and MIDI. Nice.

In my studio tests, installation and setup were simple, and all functions worked perfectly. I applaud the inclusion of inserts, and the dedicated knobs and switches for each function. Big points to TASCAM for bundling GigaStudio 24 and Steinberg's Cubasis VST - and how cool is it that a chromatic tuner mini app is provided as well? TASCAM is quick to tout the fact that the US-122 allows you to monitor two drivers through its outputs. "One audio application can use ASIO," they explain, "and when an email alert plays through WDM, it will pass through the same outputs - so you don't need an extra soundcard for system sounds."

Considering how attractive and well built the unit's casing is, I was a bit disappointed at how wobbly the knobs are. They look tough, but jiggle like Jello. On the other hand, the textured metal surface and finger-friendly blue rubber strip are primo.

The main limitation of note is that the US-122's sample rate tops out at 48 kHz. Admittedly many sessions are just fine at 48 or 44.1, but 24/96 has fast become the new standard for many modern recordists. There's no digital I/O onboard either. And finally, those accustomed to wide-lane FireWire boxes will notice the narrow-band limits, as only two simultaneous input streams are allowed. TASCAM has done a nice job in their manual of suggesting how to maximize the bandwidth for certain scenarios, however.

For its price, the US-122 is a solid contender. With the strong arm of TASCAM behind it, the blue and silver box will surely be seen in a lot of rigs, especially portable ones.

Strengths:

- Direct (latency-free) monitoring
- No external power required
- Phantom power built in
- Bundled software
- Signal present LEDs
- Limitations:
- 48 kHz ceilina
- No digital I/O
- Wobbly knobs



US-122 REAR VIEW.



Home Studio Sneak Peek




Compress Yourself

Professional compression at a home studio price tag. Two vacuum tubes and an allanalog, dual optical design breathe life and warmth into any instrument or recording. The Black Finger's elegant compression preserves the bite and warm transparency you've always dreamed about.

LPB 2UBE

Velvety smooth

Massage your sound before it hits your hard disk or pedal board. The LPB 2ube gives you a velvet entranceway for home recording or live performance, thanks to its dual-tube, stereo analog design. The result is full bandwidth clarity and a warm, fat tone.



electro-harmonix

tel: 718-937.8300 fax: 718.933.9111 email: info@ehx.com www.ehx.com World Radio History



For Your **FREE** One-Year Catalog Subscription Call 800-436-6981 or Click musiciansfriend.com/free

Check out our FREE weekly gear giveaways worth up to \$2,500 @ musiciansfriend.com/free


jEsperamos tu llamada! Llamanos a 800-249-8509 para hablar en Español. Contestaremos tus preguntas y processaremos tu pedidoen seguida. Y visita www.musiciansfriend.com/espanol, tu entrada especial a nuestro Web site.

World Radio History

ATINUM ANA

SINCE 198





Sounds



M-AUDIO ProSessions, Latin Street

Contact: M-Audio, <u>www.m-audio.com</u> Format: Rex and Way CD-ROM Price: \$49.95

Latin Street from M-Audio's rapidly expanding ProSessions family of soundware might be the perfect ethnic spice for your next track. "Latin Street is packed with pure Latin hip-hop and R&B nastiness," touts M-audio. "It's produced by one of today's best Latin songwriter/composers, James Galvez.

Eighteen instrumental construction kits are provided. Tempos range from 80-103 BPM. In each kit is a full multitrack mix along with the individual tracks, which consist of such instruments as acoustic guitar, bass, keys/synths, and drums/ percussion. A few of the mixes lean toward the organic side, but the majority has a more modern hip-hop and R&B electronic flavor. They aren't lengthy, though, as most run for just 2-4 bars. with one J-Lo-soundalike mix (number 16) clocking in at eight bars. Good news on the Acidization front. however - M-Audio did a fine job in this department.

For those unfamiliar with the genre, this disc can serve as a great educational tool. Listen to the way the acoustic guitar tracks weave together within each mix, for example — each playing disparate patterns that create a rich groove when com bined. Awesome.

We were fortunate to receive the first 15 ProSessions volumes in one fell swoop for review consideration. Along with the *Elektron MachineDrum* collection reviewed in September, *Latin Street* is a standout. —GREG RULE



PRIMESOUNDS A Funky Future

Contact: PrimeSounds, U.S. dist. by Big Fish Audio, <u>www.bigfishaudio.com</u> Format: Audio/Wav/Rex Price: \$99.95

From the producers of Methods of Mayhem 2 and Metriam comes A Funky Future. The library offers beats, bass lines, and guitar grooves: All are groovin', but in a processed, lo-fi, and laid back kind of way.

The bass loops on this disc are dunked in a gritty bath. Very lo-fi and vinylesque. The sound quality is at times flappy and scratchy, and is always brimming with attitude. The only real letdown: No key signature info is listed — only tempo.

As for the drum and percussion loops, these creatively processed beats are scratched, filtered, and mangled in very useful, catchy ways. A group of electro percussion loops are provided as well.

The disc closes with a batch of ambient, sci-fi, guitar textures, which definitely adds the "future" to the funk. We love 'em.

A Funky Future is anything but run-of-the-mill. The material is well played, well programmed, and creatively processed. Another excellent collection from David Österberg and crew. —GREG RULE



UEBERSCHALL House Musique — Disco & French House

Contact: Ueberschall, U.S. dist. by East West, <u>www.soundsonline.com</u> Format: Audio CD + WAV/sampler CD-ROM Price: \$99.95

he client called. They want something "fun and clubby" for their latest spot. I'd recommend grabbing Ueberschall's House Musique - it nails the kind of upbeat house sound that's heard just about everywhere from country to pop to daytime TV ads. But don't worry, House Musique isn't watered down - production-wise it's as current as many of the 12" white labels I've heard lately, so you should be able to come off sounding like the real deal (except maybe to house producers).

The library is presented

construction kit-style, with complete arrangements and solo elements, making it possible to concoct several minutes from each kit without being too repetitive. Better still, all the drum and percussion hits are also provided as sample patches in Emagic EXS24, Steinberg HALion, and Native Instruments Kontakt formats, so you can play your own grooves or add accents to the existing loops.

Stylistically, *House* combines disco-influenced bass and skank/scratch electric guitar with modern drums. Many of the bass tracks are live and well played. In some cases the lines have been ReCycled, but they still retain a bit of room sound, which helps give them an organic vibe.

There's no shortage of Clav, wide stereo pads, acoustic and electric pianos, and other sound effects. Rhodes parts don't sound real, more like sample playback renditions from a synth. The attacks don't sound natural, but none of the EPs sound bad. In fact, they have a spacious hi-fi quality that blends well with the lo-fi'd filtery bass lines and drums.

On the whole, the sampled musical hits and loops are cleverly cut and tastefully layered to create club-ready tracks that you'd be hard pressed to discern from commercially released material. Bottom line: For a quick injection of crediblesounding house, or if you're building a collection of dance-oriented kits, *House Musique* delivers the goods. —JOHN KROGH



Reference Transparency



The definitive, multiple award-winning* single-channel processor, the 2020 combines GML's renowned 8300 preamp, 8200 parametric equalizer, and 8900 dynamic processor in one powerful and flexible unit.

GML 8200 PARAMETRIC EQUALIZER The industry-standard parametric equalizer. Extraordinary resolution, benchmark transparency, generous headroom, and surgical precision make the 8200 the reference unit for professional work.

GML 8300 TRANSFORMERLESS MICROPHONE PREAMPLIFIER The reference standard low-noise, high-resolution, wide-bandwidth preamplifier for over twenty years, the world-renowned 8300 offers exemplary musical performance in either 2- or 4-channel configurations.

GML 8900 DYNAMIC GAIN CONTROLLER Featuring a custom all-discrete audio path, the 8900 is a powerful and flexible processor employing revolutionary sensing methods for musically useful, creative dynamic range control.

GML 9500 MASTERING EQUALIZER Based on the GML 8200, this dual-mono equalizer delivers surgical accuracy and

unprecedented transparency, plus the precision and repeatability demanded in critical mastering applications.


For the name of your local dealer, contact Transamerica Audio Group • (702)365-5155 • sales@transaudiogroup.com GML, LLC • P.O. Box 1366 • Franklin, TN 37065 • Phone (615) 790-9946 • Fax (615) 794-4802

* 2002 Mix Magazine Ter, Award, 2001 Pro Audio Review Excellence Award, 2000 EQ Magazine Blue Ribbon Editor's Choice Award.

George Massenburg Labs

Learn More and Register at www.surroundpro.com

Once a year the leading creative minds in professional audio gather to do what they do best - CREATE!



And they're getting ready to do it again at



Special Guest Speaker Grammy Award-Winning PHIL RAMONE



Featuring the 2nd Annual Surround Music Awards



SURROUND MUSIC AWARDS

The 5th Annual International Surround Conference & Showcase December 11-12 • Beverly Hilton Hotel, Beverly Hills CA



For sponsorship opportunities, contact:

Margaret Sekelsky, (212) 378-0491, msekelsky@uemedia.com Tara Preston, (212) 378-0456, tpreston@uemedia.com Karen Godgart, (212) 378-0493, kgodgart@uemedia.com Zahra Majma, (212) 378-0433, zmajma@uemedia.com

World Radio History

Introducing the EQ "Exceptional Quality" Awards!



EQ is on the move. Since our redesign in June 2003, we've continued to seek new ways to push our coverage to the next level. One thing we've really wanted to do is give an extra bit of acknowledgement to products that truly raise the bar — so starting next month, we'll launch the new EQ "Exceptional Quality" awards. Here's how it works:

At the end of each issue's production cycle, the EQ review team will debate the strengths and limitations of each product on test, and come to a group consensus as to whether it deserves extra recognition — an EQ award. If so, you'll see the nifty logo (above) placed next to the product's photo on the review page.

Does this mean that products not chosen for the EQ award have failed, or are unworthy of your hardearned bucks? Not at all. The purpose of the award is to add an extra layer of glimmer to products that go the extra mile. More specifically:

Is it the best of its kind for its intended market?

- Does it break new technological ground?
- Is it a price/performance breakthrough?
- Is it free of significant bugs, defects, flaws, and other critters?
- Overall, did it deliver shock, awe, and create stirrings of *heavy* gear lust?

If the answer is yes to two or more of the above, then we'll crown the product with an *EQ* "Exceptional Quality" Award. We think this approach is the most timely way to recognize merit, as you won't have to wait until a year-end award roundup to learn what products pegged our meters.

World Radio History

Session Files



Sting: Bass

hen I met with Richard Frankel (video producer), he let me know what he was looking for," remembers engineer/surround mixer Nathaniel Kunkel. "Studio Without Walls was needed to record three days of rehearsals at Sting's house in Malibu, then two days of performances at the Mayan. This

would involve not only my audio crew but video as well. There was of course a deadline, so mixing this surround project in Sting's guesthouse right away was discussed as well." It would be a huge undertaking for a home studio

DATE: June 2002 STUDIO: Studio Without Walls LOCATION: Malibu (Sting's House) & Los Angeles (Mayan Theater) **PROJECT: Recording bass** with Sting for Sacred Love DVD-V **PRODUCER: Kipper ENGINEER: Nathaniel Kunkel TECHNICAL ENGINEER:** John Hurst **ASSISTANT ENGINEERS:** Duane Seykora & Noah Lebenzon

(let alone a home without a studio), and would make Kunkel's portable state-of-the-art "Studio Without Walls" — Sting's main source of documenting all audio for the *Sacred Love* DVD — that much more important.

"On this project, SWW went from a small remote recording rig to a large remote recording system to a multichannel mixing system with no down time. It was completely scalable for Sting from his home in Malibu to the Mayan," explains Kunkel. With little room for error, capturing Sting's bass, as well as the rest of the band, meant keeping things simple. "I think people are surprised when they find out how simple my setup for Sting's bass really was," Kunkel says. With Sting positioned in his high-ceiling Moroccan-style living

For processing Sting's bass, Kunkel used a GML 2020 "EQ'd a little and compressed with a straight ratio."



room, Kunkel rolled in SWW just off the dining room, carefully placing his equipment amongst Sting's collection of antiquities. At 9:00 AM the recording began.

SIGNAL PATH

"Sting played his Fender Bass that he's had for years, plugged into a direct box provided by Clair Bros," shares Kunkel. "His bass was coming in on a tie-line so I plugged into that. I used a GML mic pre and that went straight into some Lavry Engineering Converters (formerly known as dB Technologies Blue) that fed Pro Tools HD. No EQ... flat, but when I mixed it, I did EQ a little bit and compress using the GML 2020. During the recording and mixing I monitored with my Dynaudio BM-6p."

PROCESSING

For processing Sting's bass, Kunkel used "the GML 2020, and I EQ'd it a little and compressed it with a straight ratio. I didn't use a soft-knee compression. I used the GML straight up at about a 2:1 or a 3:1 ratio. I basically moved the knobs until it sounded good. And to be honest, not that I read it first, but the manual for the GML limiter really gives you excellent advice on how to set the release constant so it tracks bass well. I set it for the standard type of timing you would imagine, and I varied the ratio until it was harnessed enough. It moved a lot from song to song.

"I mixed the whole thing digitally on my Sony DMX R-100," he continues, "so I used an analog insert in Pro Tools to get back out to the GML 2020. That's how I accessed an analog EQ and limiter in my then digital chain. You know, I don't really EQ and compress anything except vocals to 'tape' when I'm doing a live remote. I'm just trying to capture the line snake with the least amount of interference to the running of the show as possible. I found that once I start introducing things like equalizers and compressors to the signal, I end up creating a lot more problems than I solve. In the case of the vocals, I need to limit the dynamic range of them so I can have the highest resolution recording on my digital medium. But that's only because they're so much more dynamic than most of the instruments coming off of stage. If I have another instrument that's as dynamic as a vocal I'll address it on an individual basis."

TRACK NOTES

"When you have a brilliant bass player like Sting, I'll usually put him through some type of wonderful tube direct box. My personal favorite is the Evil Twin Tube direct box by Eclair Engineering — built by this genius scientist Bruce Seifried, and I'll often use it straight to 'tape'," says Kunkel. "I don't usually compress it or do anything to it during tracking, but for mixing all bets are off, though I find that a really great bass player's signal will usually just stand up by itself.

"The word I would use to describe this recording would be transparent, as in the transparency of the process of recording, where the artist never sees any problems. I think that the technology has improved in such leaps and bounds that reliably recording 40-plus live tracks of audio to hard disk isn't really that impressive of a feat anymore. It's recording that much audio and having none of the problems come to the attention of the artist, especially in a live environment. With video, when you can't go back, the whole band needs to get the performance. They're playing with Sting to get that magical performance. There really isn't a lot of margin for error for them, and even less for me.

"When Kipper first asked me if I was available to record and mix this, I was indescribably happy," Kunkel concludes. "Looking back, I think the surround mix came out better than we could have hoped. Especially when you consider that we rehearsed and recorded/filmed in Sting's home that doesn't have a studio — did live recording at The Mayan, and mixed in surround in Sting's guesthouse."

ESSENTIAL TOOLS FOR PLAYERS, PERFORMERS. **AND PRODUCERS** NEIL YOUNG & CRAIY HORSE | CARVIN TOUR

KFYB

Chops.

Jason Moral

13IAUT

products

David Lindley Jet Primus James Blood Wimer

RODNEY JERKINS

Lang Lang Danilo Perez David Gartielr

> When you're a serious player, performer, or producer, it's your life. And the **Music Player Network** has a magazine for you.

> > The Music Player Network creates magazines for nearly every player in the band. And when it comes to recording, the Music Player Network is defining the future for homebased music production, professional project, or commercial studio work. Wherever your musical interests lie, Music Player Network magazines are the authority, written by editors and writers

who are experienced session players, songwriters, performers, teachers, authors, lecturers, recording artists, remixers, sound designers, engineers, and producers.

Check out the Music Player Network magazines at www.musicplayer.com. Get the latest product news. Subscribe online. Enter our Giveaways. Be part of our Forums communities. You can even buy the CDs we review at www.musicplayercd.com

Music Player Network A division of United Entertainment Media, Inc. 2800 Campus Drive, San Mateo, CA 94403 4 5 Tel. 650-513-4400 Fax 650-513-4642 CMP www.musicplayer.com

Power App Alley

by John Krogh

Propellerhead Reason

Automating effects parameters via LFOs

Objective: Use LFOs from Reason synths to automatically sync effects parameters to bpm.

Background: Many of Reason's effects and instruments have parameters that can easily be synced to bpm. However, some controls, such as the amount of overdrive in Scream and Mälstrom's Shaper amount, aren't available for automation/syncing directly within the units themselves. By routing a syncable LFO from, say, Subtractor, to a modulation input source on any of these "non-syncable" devices, it's possible to create effects changes that sync to bpm.

Step by Step: Dynamic effects processing can be set up in four steps.



need a module such as Subtractor, which can output LFO or envelope signals. Load the module, then load an effects device and an instrument that you'd like to process (for demonstration purposes I chose Scream and a Dr. REX player, respectively).

To control continuous parameters you'll

- 2 Flip the rack around to the back (Tab key). Patch Subtractor's LFO output to one of Scream's available parameters.
- 3 Patch the audio outs from Dr. REX into Scream's inputs, and patch Scream's output into the mixer.
- Flip the rack back around. Set Subtractor's LFO 1 to whatever rate (synced or freerunning) you'd like, then trigger Dr. REX. Depending on which Scream parameter is being modulated and which damage type you've selected, you should hear the effect sweep from less to more extreme overdrive, tape "warble", etc.

the parts

Modulate the LFO rate of the source via another, slower LFO for more interesting synchronized effects.
 Use an envelope to modulate a parameter, and create a MIDI track to trigger the envelope randomly for ever changing effects sweeps.
 For "multi" effects that stay in sync, split the source signal using Spider CV and route the output to multiple effects parameter destinations

AdIndex

These companies would be very happy to assist you in obtaining more information about their products and services. Please contact them via phone or online. For a better response, tell them "I saw It In EQ!"

COMPANY	PHONE	WEB	PAGE #
ADAM Professional Audio	805-413-1133	www.adam-audio.com	62
AKG Acoustics	615-620-3800	www.akgusa.com	45
Alesis	401-658-5760	www.alesis.com	67
Audix	800-966-8261	www.audixusa.com	83
Auralex Acoustics	800-959-3343	www.auralex.com	48
Backbeat Books	866-222-5232	www.backbeatbooks.com	74
Behringer	425-672-0816	www.behringer.com	71
Blue Microphones	805-370-1599	www.bluemic.com	79
Broadcast Supply Worldwide (BSW)	877-564-0560	www.bswusa.com	99
Cakewalk	888-CAKEWALK	www.cakewalk.com	11
Cakewalk	888-CAKEWALK	www.project5studio.com	43
Conservatory Of Recording Arts & Sciences	800-562-6383	www.audiorecordingschool.com	68
DBX Professional Products	801-568-7660	www.dbxpro.com	81
Digidesign	800-333-2137	www.digidesign.com/hdaccel	C2
Disc Makers	800-468-9353	www.discmakers.com/eq	40
Discrete Drums	800-387-5720	www.discretedrums.com	50
Electro-Harmonix	718-937-8300	www.ehx.com	85
Full Compass	800-356-5844	www.fullcompass.com	
Full Sail	800-226-7625	www.fullsail.com	75
Genelec	508-652-0900		28
George Massenburg Labs	615-790-9946	www.genelec.com	C3
Guitar Center Professional	010-730-3340	www.massenburg.com	91
ILIO Entertainments	800-747-4546	www.gcpro.com	62
KRK Systems		www.vsl.co.at/horizon	13
Korg	805-584-5244	www.krksys.com	61
LA Recording Workshop	516-333-8737	www.korg.com	1
Lexicon Pro	818-763-7400	www.recordingcareer.com	63
M-Audio	801-568-7567	www.lexiconpro.com	51
Mark Of The Unicorn	800-969-6434	www.m-audio.com	38, 49
Martinsound	617-576-2760	www.motu.com	C4
	800-582-3555	www.martinsound.com	23
Millennia Music & Media Systems Musician's Friend	530-647-0750	www.mit-media.com	19
	800-436-6981	www.musiciansfriend.com/dupe	59
Musician's Friend	800-436-6981	www.musiciansfriend.com/free	69, 86-87
Neumann USA	860-434-5220	www.neumannusa.com	30
Oasis CD Manufacturing	888-296-2747	www.oasisCD.com	39
Open Labs	512-444-4666	www.OpenLabs.com	27
PMI Audio Group	877-563-6335	www.toftaudiodesigns.com	73
Prism Sound	973-983-9577	www.prismsound.com	35
Pro Tools Training Center	888-277-0457	www.protoolstraining.com	89
Recording Workshop	800-848-9900	www.recordingworkshop.com	89
Royer Labs	818-760-8472	www.royerlabs.com	60
SAE Institute	877-27-Audio	www.sae.edu	74
Sample CD Store	866-815-2424	www.samplecdstore.com	41
Samson Audio	516-364-2244	www.samsontech.com	29, 77
Shure	800-25-SHURE	www.shure.com	3
Sonic Circus	617-696-9360	www.soniccircus.com	56
Sony Pictures Digital	800-577-6642	www.sony.com/mediasoftware	17, 37
Steinberg	818-678-5100	www.steinbergusa.net	25
Summit Audio	831-728-1302	www.summitaudio.com	57
Surround 2003		www.surroundpro.com	92
Sweetwater Sound	800-222-4700	www.sweetwater.com	21, 52-53, 108-111
Tannoy North America Inc.	519-745-1158	www.tannoy.com	31
TASCAM/TEAC America	323-726-0303	www.tascam.com	5
Voyager Sound		www.voyagersound.com	56
West L.A. Music	310-477-1945	www.westlamusic.com	50
Yamaha Corporation of America	877 YAMAHA5	www.yamaha.com/proaudio	9

Power App Alley

by Craig Anderton

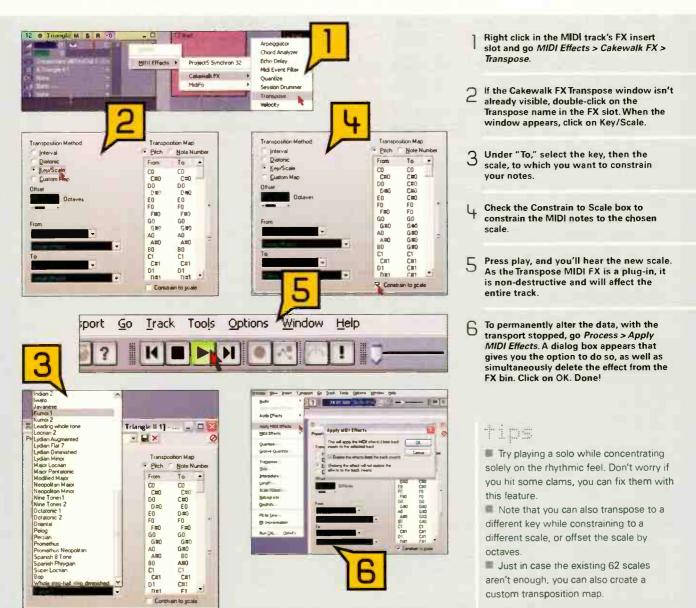
Cakewalk Sonar

Constrain MIDI notes to one of 62 scales

Objective: There's a whole world of possible scale types. This MIDI FX lets you experiment with changing what you've played to other scale types, or constrain notes to a particular scale.

Background: Anyone remember the Hotz Translator? This hardware/software controller could constrain notes to a rich set of scales, which in addition to opening up some creative possibilities, also made it easy to play a quick, error-free lead or bass line. Sonar's Transpose MIDI plug-in provides similar capabilities.

Step by Step: These steps assume you have MIDI data already recorded in a track. Do step 3 repeatedly to audition different scales.



World Radio History

ORDER 24/7 FROM OUR SECURE WEB SITE Tell Santa to load up the sleigh with cool new audio gear from BSW

BSW specializes in pro audio. We're different from the big "box" stores. We focus on the best pro audio gear, with no drums, stomp boxes or video cameras to distract us You won't find insane deals like our home recording package for \$2,19500 or cool stuff like the CBT Recording light anywhere else.

And when you call us for a quote or a question, you get pro audio professionals who can speak your language. Not clueless order-takers. **Right now BSW** is stocked with great audio gear for the holidays. Here are a few of our best sellers so you can give the gift of audio to everyone not on your "naughty" list.

(ALTER)

menninni

2,195

And hey, you've been "good" all year long too, right? For more deals, go online.



or call for your 24-page Holiday Gear Guide!

Get your free holiday gear guide!



CBT • RECORDING • "classic-styled" recording light • sand-cast, buffed aluminum • 14-3/4" long and 4" high • looks great in any studin!

399

CUIKLOK • Z600 • dual level audio desk • cherry laminate shelves • powdercoated 14-gauge steel frame • 8-space rack between levels • main shelf is 68" wide, upper shelf is 77" wide • elegant, modern design for any environment

KORG • RECORDPKG2 • Look at all you get in this high-quality package! • Korg D1600V40 16-track hard disc recorder • Behringer B2031 powered monitors • Audio-Technica AT3035 condenser mic • Shure SM57 dynamic mic • AKG K66 headphone • 2 booni mic stands • cables • 50-pack CDRs

NEW

TASCAM • FW1884 • FireWire DAW control surface and audio/MIDI interface • 8 motorized faders • 8-in/8-out audio • 4 MIDI I/O • 8-channel ADAT lightpipe • S/PDIF I/O • hands-on control, ditch the mouse!







SONY • 7506 • popular studio headphone 10 Hz-20 kHz
 sealed-ear design for maximum isolation • crisp high , full and rich lows • great gift!

NEVL



NEUMANN • TLM127 • new professional studio condenser • highest quality Neumann audio • switchable omni/cardinid pattern wide dynamic range
 includes shockmount



dynamic mic • classic styling with modern acoustic components • presence peak makes it ideal for vocals

1,299



ART • SLM1 • new lower price! • passive nearfield monitor pair • 6-1/2" woofers • 2" tuned ports • accurate monitoring for crucial audio



World Radio History

Power App Alley

by John Krogt

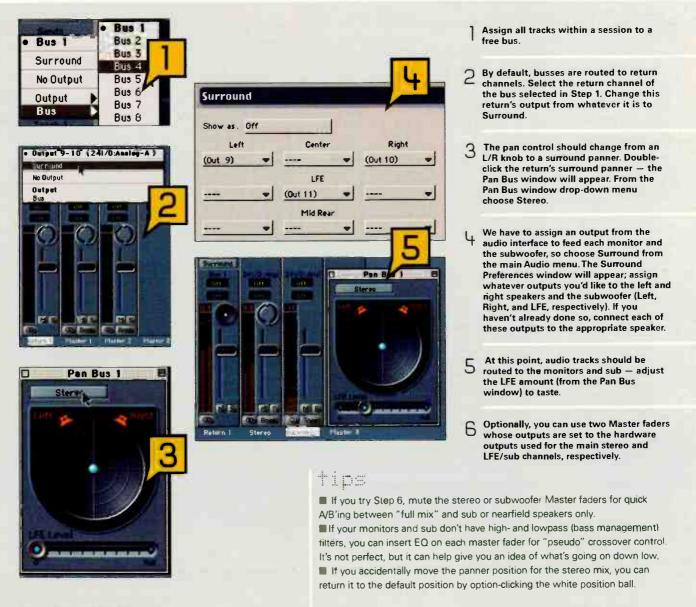
Emagic Logic

Setting up close-field+subwoofer monitoring

Objective: Use Logic's built-in surround sound features to set up a stereo-plus-sub mixing environment.

Background: Logic currently lacks convenient monitoring features for stereo projects through close-field speakers combined with a sub. The built-in surround channel features, however, can be used to set up a mixer configuration where individual tracks are bussed to a return channel that sends output to your nearfield speakers and a subwoofer simultaneously. The end result is a more streamlined way to work in stereo, with and without a sub, and it can all be done using a multi-channel audio interface — no mixer required.

Step by Step: A customizable "2.1" mix configuration can be set up in just six steps.



Reward yourself with what you really want...



... great music gearl

Get the only card that offers you Marsine Gente points!

- 🙂 Earn I Music Gear Network Point for every \$1 in net retail purchases*
- As a special welcome, receive a 5% rebate form for a single purchase from Brook Mays Music**
- Receive rebates for purchases made at Same Day Music, Backbeat Books, Geargenie and Music Gear Network



Apply online today and receive a gig bag FREE!

To apply by phone call 1-866-432-6262. Mention priority CQT2 (TTY users 1-800-833-6262) To apply online: www.applyonlinenow.com/creditcard. Mention priority code CQT3.

th the use of this credit card, please contact the card issuer and administrator, MBNA

28 Bank, N. A., by calling toll-free, by writing to PO. Box 15020, Wilmington, DE 19850, or by visiting online.
gram participants earn reward points through use of the credit card. Flam one (1) point for every one (\$1) dollar in net retail purchases made anywhere
lusic Gear Network Platinum Plus or Preferred card is accepted. Cash advances, purchases of money orders or other cash equivalents, and fraudulent or nonzed transactions do not earn points. Each time you earn 5000 points, we'll mail you one (1) Rebate Reward Certificate for 5% off your eligible purchas ne Day Music, AND one (1) \$10 Rebate Reward Certificate for an eligible purchase made at Geargenie or Music Gear Network. Certificate and register must be mailed to Music Gear Network for you to receive rebate. Points have no cash value and may not be used to pay any credit card balance its accumulate for a maximum of thirty six (36) Months from the Month when they are earned. Certificates expire one (1) year after they are issued

terms apply. Complete details accompany new account materials. The terms of this program may change and the program is void where prohibited by law your new Music Gear Network Platinum Plus or Preferred credit card to make an initial retail purchase anywhere the card is accepted and we'll mail you 1) Welcome Certificate good for a 5% rebate off your next purchase made at Brook Mays. Please allow 10-12 weeks for delivery of the Welcome Certificate qualifying. Welcome Certificate must be mailed to Music Gear Network for you to receive rebate. Other terms apply Details accompany the Welcome rtificates

This limited time offer for a Music Gear Network Gig Bag (est. retail value: \$75) is available only to persons who respond to this advertisement by submitting in line application for the Music Gear Network Platinum Plus or Preferred credit card, and are approved. Limit one bag per new account. Supplies are limited se allow 10-12 weeks for delivery after qualifying. Music Gear Network is the sponsor of this promotion and reserves the right to substitute an item of equal ter value. See on-line application for more details about this offer

Music Gear Network Rewards Program is sponsored and administered by Music Gear Network, LLC MBNA America, MBNA, and Platinum Plus are rica Bank, N. A., Visa is a federally registered service mark of Visa U.S.A. Inc., and is used by MBNA pursuant











PRODUCT SPOTLIGHT

SPECIAL ADVERTISING SECTION

70S2PH Phantom Powered

Measurement Microphone System ACO Pacific, Inc.

Launch Date: November 2003 7052S Type 1.5™ Titanium Measurement Microphone, 4212PH ACOtron™ Preamp and WS1 Windscreen. <10 Hz to >20 kHz, <20 dBa to >140 dBSPL. Phantom 48 to 18 Vdc. MK224PH available.

SRP: \$950

www.acopacific.com 650-595-8588

PS9200KIT Measurement Microphone System

ACO Pacific, Inc. Now Available

A complete Type 1 measurement microphone system. Select 1 of 4 different microphones. Response 2Hz to 40 kHz. Options gain and 1/4" (120kHz) (175 dBSPL) and 1 inch versions. Diecut case.

SRP: PS9200KIT \$1,650 www.acopacific.com 650-595-8588


SA6000 SLARM™ Sound Level Alarm System

ACO Pacific, Inc. Launch Date: 2004 (01)

The SLARM™ monitors surrounding Acoustic Levels and Alerts/Alarms if programmed thresholds are exceeded. A Bluetooth Wireless option permits remote setting, reading of Alerts/Alarms, dBSPL, and History. A/C/Z Weighting. SRP: TBA est. \$995 to \$1,995 based on options selected.

Wireless PDA Display

www.acopacific.com 650-595-8588







P8a 2-way Active Nearfield Monitor Phonic America, Inc.

Launch Date: November 2003

2-way High-Resolution Active Nearfield Monitor features bi-amped design (212 watts/106 watts program). Flat response from 45 Hz to 22 kHz, 8-3/4" woofer and 1" silk dome tweeter, built-in high match, low match, room compensation circuitry. Magnetically shielded with overload protection. MSRP: \$599.99 a pair

www.phonic.com 800-430-7222



Studio Case

Complete music production package which includes a top sequencer and five fantastic-sounding VST instruments. Cubase SE - the new music production software based on awardwinning Cubase. -The Steinberg Studio Case also contains SE versions of 5 great VST instruments: HALion, The Grand, Virtual Guitarist Electric Edition, D'cota and Groove Agent. SRP: \$299.99

www.steinbergusa.net 818-678-5100



To advertise in this section contact Joanne at 650-513-4376 jmartin@musicplayer.com For more information about these products, visit eqmag.com

World Radio History

SPECIAL ADVERTISING SECTION

EQ Twill Shirt

Music Player Network Now Available

Long-sleeved button down twill shirt that features a pleated back and a left chest pocket. Fabric is cotton twill with a nice heavy weight to it. Colors: black only. Sizes: S, M, L, XL, XXL, XXXL, XXXL

SRP: \$45 www.eqmag.com/store



EQ Cap Music Player Network Now Available Adjustable baseball cap of un-constructed cotton twill. Colors: black, white, mustard, or navy. One size fits all. SRP: \$22 www.egmag.com/store



Vacuum Tube Condenser Studio Microphone – TCM-1050 Nady Systems

Now Available

The TCM-1050 features a large (1 ") gold-sputtered, ultra-thin mylar dual diaphragm; tube (6072) preamp; special output transformer for unmatched transparency; 9 selectable polar patterns. Comes with professional aluminum flight case. SRP: \$369.95

www.nady.com 510-652-2411



Studio Monitors—SM Series (SM-120 and SM250A)

Nady Systems Launch Date: June 2003

Offering exceptional quality and unparalleled affordability. The SM-120 (passive--rated 120W peak) and SM-250A (active—100W bi-amped) are both full-range, 2-way nearfield monitors with 61/2" shielded woofers and 1" Ferro fluidcooled, shielded tweeters. SRP: \$159.95 / 269.95

www.nady.com 510-652-2411



2-1176 Twin Vintage Compressor

Universal Audio Launch Date: October 2003 With over 2000 UA reissues sold, the love affair with the legendary1176LN sound lives on, After 36 years of compressor evolution, UA launches the 2-1176, a dual mono/stereo 1176LN with matched FET's & output transformers. SRP: \$2,695 preliminary list. www.uaudio.com

831-466-3737



i7600 SupraCurve Dual 30-Band Digital Graphic EQ/RTA Phonic, Inc.

Launch Date: November 2003

Stereo 1/3-octave EQ; 24-bit AD/DA converters; 32-bit DSP processing for superb performance; MIDI capability allows real time parameter control and program selection; 30 factory presets plus 30 user memory locations; Real Time Analyzer MSRP: **\$299.99**

www.phonic.com (800) 430-7222



CLASSIFIEDS

TRAINING / TUTORIALS



JustStrings.com

PARTS / ACCESSORIES

World's Largest Selection of Guitar & Bass Strings! www.juststrings.com (800) 822-3953

DUPLICATION / REPLICATION





OASIS® DUPLICATION OFFERS

- Innovative Packaging, including the revolutionary Oasis Jewel-Free[™] Box
- Free Radio Promotion on our OASISSAMPLER[™] CD compilations
 National Distribution of your CD to Major Retail & Internet Chains
- The industry's best reputation for quality, for 12 years running



We do what a label does. For you.

(888) BY-OASIS (888/296-2747) info@oasisCD.com www.oasisCD.com

VISIT US ONLINE:

WWW.EOMAG.com





MOTU Studio Native

Run DP4, MachFive and a world of third-party plug-ins on the fastest personal computer ever

MOTU www.motu.com

MOTO



Your all-native MOTU desktop recording studio just got bigger. A LOT bigger. The new Power Mac G5 is like doubling your studio's square footage, and then adding several additional floors stocked from top to bottom with virtual gear. Run more virtual instruments, more plug-in effects, more tracks, more busses, more processing, more everything than you ever thought possible. Yes, it's time to bask in the glory of your MOTU native studio. Starting at just \$1999, the G5 Tower transforms DP4 into a production powerhouse.

1

Digital Performer[™] 4.1 and MachFive[™] Maximize your studio with MachFive and a world of MAS and AU plug-ins

Digital Performer Version 4.1 is now shipping with virtual instrument tracks and support for Audio Unit (AU) plug-ins, the new standard plug-in format for Mac OS X. Dozens of plug-ins are already available, with dozens more appearing on the scene every month. Enjoy unprecedented universal compatibility and interoperability with a G4- or G5-driven Mac OS X experience, thanks to Digital Performer's full adoption of all Mac OS X audio and MIDI standards. Now add MachFive, the new universal sampler plug-in. Consolidate your Sample Cell, Giga, Kurzweil, Akai and other sample libraries and put them at your fingertips in MachFive

Trilogy[™] — Total Bass Module[™] The world's first Electric, Acoustic and Synth Bass Instrument

Trilogy is an awesome triple-threat plug-in instrument that integrates a custom three gigabyte core library of hundreds of brand new acoustic, electric, and synth Bass sounds with a powerful user interface. Create your own sounds! Produced by Eric Persing, it overflows with earthshaking, cone-blowing, subsonic sound. "True Staccato" for realistic repeated notes, MinimoogTM style legato triggering, multimode resonant filters for both independent layers. \$349 for MAS and Audio Units.



=101=1

MOTU NATIVE POWER • CALL SWEETWATER 800-222-4700

017

MACHEIVE



Altiverb[™] sampled acoustics processor The ultimate 'must have' reverb plug-in for DP4 on G4/G5 systems

Showered with acclaim since its debut, this legendary reverb plug-in is now shipping for your DP4 and OS X desktop studio running on a Power Mac G4 or G5. Breath the unsurpassed realism of real acoustic spaces into your mix: halls, cathedrals, studio rooms - in stereo and quad (surround) configurations. Download a constantly growing library of world-class acoustic spaces, at no extra charge, such as LA recording studios, historic French cathedrals, and world-class European concert halls. You can even sample your own spaces. The critics say:

"Altiverb is quite possibly the best-sounding reverb available, bar none." Pro Audio Review, Nov. 2002

"Hands down the most natural-sounding reverb plug-in around." - EQ Magazine, January 2002

"Altiverb Produced results that eclipsed anything I'd heard before." Sound on Sound, May 2002

"Altiverb is flat-out the densest and smoothest native reverb I've ever heard. Moreover, it out-performed an assortment of hardware reverbs I had on-hand for comparison." - Electronic Musician, October 2002





AD

est reverb ever."

cd Acom

diution Magazine, March 2003

www.sweetwater.com • info@sweetwater.com • 800-222-4700

MAS

MOTU AUDIO SYSTEM

AU

AUDIO

Digital Performer 4 interactive training Cool School Vol. 6.1 DP Basics, Vol. 9 DP4, Vol. 10&11 Plug-ins

Check out the latest Digital Performer 4 and plug-ins interactive training products from Cool Breeze Systems. If you prefer the "show me" style of learning, then the Cool School Interactus training environment Is for you. CSi products include hours of concise, well thought out movie tutorials with "before and after" audio examples,



software click-state simulations, a huge DAW-related glossary, and builtin quizzing. Beware: you may dig it.

Antares Auto-Tune[™] 3 and Filter[™] Two new MAS plug-ins for DP4 — a classic and something new

Antares brings two essential plug-ins to your DP4 mix. The legendary Auto-Tune is the "Holy Grail" of pitch correction. The all-new Filter™ plug-in delivers filter effects like you've never heard!



Mackie Control Universal & Extender Automated hands-on control for the DP4 studio

Imagine the feeling of touch-sensitive, automated Penny & Giles faders under your hands, and the fine-tuned twist of a V-Pot™ between your fingers. You adjust plug-in settings, automate filter sweeps in real-time, and trim individual track levels. Your hands fly over responsive controls, perfecting your mix - free from the solitary confinement of your mouse. Mackie Control delivers all this in an expandable, compact, desktop-style design forged by the combined talents of Mackie manufacturing and the MOTU Digital Performer engineering team. Mackie Control brings large-console, Studio A prowess to your Digital Performer desktop studio, with a wide range of customized control features that go well beyond mixing. It's like putting your hands on Digital Performer itself.

Native Instruments B4

This virtual instrument classic is now available for DP4 as an AU

The B4 is another classic keyboard from the 20th century which Native Instruments brings into the studio and onto the stage of the 21st century. The B4 is a complete virtual tonewheel organ, capable of reproducing in authentic detail the sound of the legendary B3 organ and rotating speaker cabinet, including tube amplification and distortion. Beneath the attractive, photo-realistic vintage-looking graphics operates an up-to-date audio engine, with perfect sound and lots of options for fine-tuning, all with full MIDI automation. This instrument is a must-have for every DP4 studio. Includes a full set of 91 tonewheels, photo-realistic graphics in the original look, full MIDI automation and many options for easily fine-tuning the sound.



Mackie UAD-1 Powered Plug-ins Accelerated effects processing for DP4


Install a UAD-1 card in your Mac and then run dozens of sophisticated effects plug-ins inside Digital Performer without bringing your Mac to its knees. What's the secret? UAD-1 is a custom DSP-equipped PCI card. It's like adding an extra \$20,000 worth of effects gear to the dozens of native plug-ins included with DP. UAD-1 ships with a growing list of powered plug-ins, including Nigel, a complete palette of guitar tones combined with every effect a guitarist could ever need. Authentic vintage sounds include the Pultec Program EQ, a stunningly realistic recreation, and the1176LN Limiting Amplifier and Teletronix LA-2A Leveling Amplifier, two more analog classics reborn inside Digital Performer. Apply liberally with host CPU cycles to burn.



MOTU NATIVE POWER • CALL SWEETWATER 800-222-4700


TC Electronic Restoration Suite Ground-breaking audio restoration plug-ins for DP4

TC Electronic revolutionizes audio restoration with the new Restoration Suite for the PowerCore platform. Powerful, fast and easy to use, this bundle of hi-end restoration plug-ins provides descratching, denoising and declicking for the most critical applications in audio restoration. The descratching algorithm, based on a collaboration between TC Electronic and Noveltech from Finland, employs a breakthrough firstto-market technology and delivers incredible results. Both the Denoiser and Declicker plug-ins are based on TC's many years of experience in the field of restoration, now with extended functionality. Restoration Suite is one of the first hybrid plug-ins, utilizing CPU and PowerCore DSP processing at the same time to combine the best of both worlds for optimal sound quality and best real-time results.



Glyph Technologies GT 308 Ultimate backup and storage for your MOTU desktop system

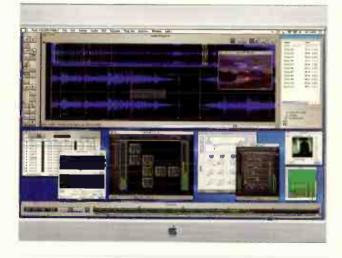
The Glyph Technologies GT 308 is the perfect all-in-one storage and backup solution for the MOTU desktop studio. A 3U rack-mount eight-bay enclosure, the GT 308 comes with up to six hot-swappable GT Key FireWire drives, perfect as target drives for multitrack audio recording, storing your MachFive soundbank folder or temporary archiving of your DP4 projects. The right-hand expansion bays offer options of AIT backup, SCSI hot-swap receivers, DVD-R/RW and/or CD-R/RW. Like other GT Series solutions, the GT 308 features QuietMetaI[™] for ultra-quiet performance and Glyph's Integrity[™] FireWire hot-swap technology to ensure the best reliability and performance. Included with the GT 308 is the GT 051, a tabletop hot-swap enclosure that makes content more portable and expansion easy.



BIAS Peak 4 — 4 Is More

The ultimate waveform editing companion for DP4 and MachFive

Burns redbook CD's directly. Reads/writes MP3, MP4(AAC[™]), 24 bit WAVE & more. Batch process dozens or even thousands of files. Ultra fast waveform editing now even faster. Launch directly from DP4. Unlimited undo/redo with graphic edit histories. Unique DSP and looping tools like the stunning new sample based ImpulseVerb[™], Change Duration envelope, Harmonic Rotate, Bit Usage graph, Grid Markers from Tempo, plus Repair Clicks, Loop Tuner[™], Loop Surfer[™], Guess Tempo[™], Duplicate, and more. Improved Region Cross-fade Editor and new Content Drawer. Hot swap real-time effects using Peak's included Vbox[™] SE VST matrix. Supports Audio Units and Core Audio. Optimized for Mac OS X, multi- processors, and the Altivec G4 Velocity Engine. Includes new Squeez[™] pro compressor/limiter, Freq[™] EQ, and more.



ADAM Audio P11A Studio Monitors Two-way shielded active monitors for your MOTU studio

With groundbreaking innovation in electro/acoustic transducers, no-compromise design, superior materials and the same A.R.T. (Accelerated Ribbon Technology) folded ribbon tweeter found in all ADAM monitors, ADAM's P11A two-way shielded active monitors deliver your mix with astonishing clarity. Connect a pair to the main outs of your MOTU 828mkll FireWire audio interface — or any MOTU I/O — to hear your mixes with unique imaging and outstanding transient response at a very attractive price point. Europe's "Keyboards" magazine held a studio monitor shootout between no less than 25 professional monitor systems, and the ADAM P11A's came out at the top of the heap. One listen, and you'll be hooked, too!



www.sweetwater.com • info@sweetwater.com • 800-222-4700





- STUDIO NAME: SoundMoves Mastering & Recording LOCATION: Burbank, CA
- CONTACT: www.soundmovesaudio.com
- KEY CREW: Michael Woodrum, owner/engineer/producer; Gina Vivona, co-owner; Joann Morgan, studio manager
- CONSOLE: Digidesign Pro Control with Fader Pack, Manley custom 16-channel tube console
- oy Mitch Gallagh RECORDERS: Alesis Masterlink, Panasonic SV3800, TASCAM DA45HR, 102mkll

MONITORS: Pelonis Signature Series 215WBA, JBL 4642A dual 18" sub-bass system, Tannoy AMS-10, Event 20/20 AMPLIFIERS: Pelonis Signature Series, Crown

OUTBOARD: Manley Massive Passive, Vari-Mu; Tube Tech CL-2A, Empirical Labs Distressor with British mod [2], TC Electronic Finalizer 96k, Aardvark AardSync II, Digidesign Sync I/O, MIDI I/O MICROPHONE PREAMPS: Neve 1073 [2], Universal Audio 2-610, Millennia HV-3D 8-channel, Digidesign Pre

MICROPHONES: Audio-Technica AT4060, AT4047 [2], AT4033; Shure SM57 [7], AKG C451CB [matched pair], D112

SAMPLERS/KEYBOARDS: Korg Triton, E-mu Mo Phatt with expansion cards, Audity 2000 with expansion cards; Roland XV-3080 with expansion cards, Akai S-5000 sampler

COMPUTER: Apple dual 1.42 GHz G4 with 1 GB RAM, DVD-RW/CD-RW, 20" Cinema Display, hot swap drives & bays DAW: Digidesign Pro Tools HD4, 192 I/O [2]

SOFTWARE: Digidesign Pro Tools 6, Spectrasonics Stylus, Propellerhead Recycle 2, "tons of plug-ins"

STUDIO NOTES: "I'm sort of an old school kind of guy with a

love for modern technology," confesses owner Michael Woodrum. "I've always wanted to create a studio space that would provide the highest quality recording experience in a creative, inspirational atmosphere with virtually no limitations all at affordable rates, with no extra charges for our Pro Tools rig, microphones, or coffee. And with the opening of SoundMoves, I've finally done it. We've designed an environment that has a truly home-like feel about it with all the creature comforts."

The lounge portion of the facility was originally a one-story house. The adjoining recording facilities occupy what was formerly a warehouse next door. "Imagine a great little house with all the comforts of home attached to a concrete warehouse just begging to be converted into a killer studio," beams Woodrum.

The studio was acoustically engineered by Chris Pelonis of Pelonis Sound and Acoustics and wired by Charlie Bolois and Vertigo Recording Services using Mogami wiring. Balanced power for a lower noise floor ensures cleaner recordings. The tracking room has modular space that allows for customized configuring for everything from full band recording to vocal or instrumental overdubbing. Private Q Headphone Mixers allow musicians to dial in their own headphone mix solving the "more me" dilemma.

Woodrum's background in vintage analog and the latest digital technology allows him to get the most out of a session and his workspace. "Using a combination of tools allows us to achieve virtually anything."



SURROUND

SATISFACTION

There is an undeniable satisfaction when you're surrounded by those little things in life, like the right refreshment, the right company, the right sound...

Introducing the 1029.LSE[™] PowerPak...the one surround system that will convince you that good things can be brewed into small packages.

Starting with the 7060A LSE[™] subwoofer, which serves as the cornerstone to the system with its full-featured 6.1 bass manager, the PowerPak also includes five award-winning 1029A compact active monitors. Each system comes with our surround sound Setup Guide and Genelec Acousti/Tape[™] making installation quick and precise.

This surprisingly compact system delivers healthy doses [29Hz to 20kHz] of accuracy, dynamics and emotion in stereo or multichannel mode while saving precious control room real estate.

Surround yourself with satisfaction! Discover why GENELEC continues to lead the way in active multi-channel monitoring with the 1029.LSE[™] PowerPak and let your satisfaction get the best of you.



GENELEC[®]

www.genelec.com

International inquiries: Genelec Oy, Olvitie 5, FIN-74100, Iisalmi, Finland T +358-17-83881, F +358-17-812267 In the USA: Genelec Inc., 7 Tech Circle, Natick, MA 01760 T 508-652-0900, F 508-652-0909 Email: genelec.usa@genelec.com

Introducing the **896HD**



192kHz FireWire Audio Interface with CueMix DSP™

Turn your computer into a powerful 24-bit, 192kHz digital audio workstation with eight channels of pristine analog recording and playback. The 896HD gives you eight mic inputs, ADAT digital I/O and stereo AES/EBU for a total of 18 inputs and 22 outputs. Connect mics, guitars, synths — even outboard effects — and use CueMix DSP[™] on-board mixing to monitor live inputs, create send/return loops to outboard gear or program a separate headphone mix. Control your entire mix with included software, then disconnect your 896HD and use it as a stand-alone mixer. The 896HD delivers plug-and-play high definition audio recording to your computer desktop.



MOT

MAIN OUT

JINITOR LEVEL

www.motu.com

AES/EBU

ONES

AAMMABLE METERS