# **UPER**CALIFRAGILISTIC**EXTRA**LIDOCIOUS Defining the Future of Recording www.eqmad.com THE ULI MEGAI MICMADNESS ISSIE Starring BRUCE SWEDIEN, DAVID Z, JOEL HAMILTON, TIM GREEN, AL SCHMITT, THE UNSANE, PAT DILLETT, J.J. BLAIR, DAVE RAT

### **ENHANCED MIDI PROGRAMMING**

Tracktion 2 features a fully revamped MIDI editor with faster note entry, quicker editing, more intuitive keyboard control, and improved viewing of notes and controllers simultaneously.

### **EASIER RECORDING**

Tracktion 2 lets you record your ideas as fast as they come. Just drag the audio or MIDI input icon to whatever track you like and hit record.


#### **DRAG-A-FILTER**

Wanna add a VST plug-in, pull up a VSTi instrument, route to an Aux send or add some EQ? Just drag a filter to the track you want to effect. It's really that simple.

### **INSTANT INFO**

Tracktion follows your every move with its Properties Panel. Click on an audio clip and see its fade-out curve; click on a MIDI clip and quantise away; click on a reverb plug-in filter and fine-tune the pre-delay. The relevant info is always at your fingertips.





### **IMPROVED METERING**

When setting levels, T2 can turn the full screen into a giant meter bridge with the press of a button.

### QUICKTIME SUPPORT

Tracktion 2 supports Quicktime™ video playback. Select a movie and start composing music, add effects, replace your dialog, and win your Oscar®.



### **EXTERNAL SYNC**

In addition to Tracktion's ReWire host functionality for use with applications like Reason, T2 supports MIDI Time Code (MTC) and MIDI Machine Control (MMC) input/output, plus MIDI Clock output.



use 64-bit math when mixing tracks

### **SUPERIOR 64-BIT, 192KHZ MIX ENGINE**

Much has been made about the "summing bus" in DAW software. Tracktion 2 features a new high-definition 64-bit mixing engine for uncompromising sound.



# YOU CAN'T PUT A PRICE ON FREEDOM. BUT HOW DOES \$199\* STRIKE YOU?





There's nothing like the creative freedom that comes with having a complete suite of music production tools at your fingertips. Unfortunately, most comprehensive music software packages come with steep learning curves and price tags upwards of \$500. Until now

SampleTank SE .



Introducing the Tracktion 2 music production bundle. A complete, powerful production suite with everything you need to take your music from initial inspiration to final mixed-and-mastered CD—with as-good-or-better results than software costing several times its price.


Our acclaimed Tracktion 2 software represents the easiest way to record on your Mac or PC—with a clean single-screen interface, unlimited track count, a 64-bit mix engine, VST and ReWire support, and the ability to export your music to other audio software with ease.

RMIV -





Amplitube LE, Sample Tank SE Linping RMIV und Finel Mla: just four of over 30 plug-ins included with Tracktion 2.



With bundled Amplitube<sup>™</sup> LE Guitar Amp Simulator and Sampletank<sup>™</sup> SE Sample Player, the LinPlug RMIV<sup>™</sup> drum machine, the reFX Slayer 2<sup>™</sup> gultar and bass plugin, and a full suite of Mackie Mixing and Mastering tools, you'll never lack the right software for the job at hand.

And with T2's list price of only \$199 all this creative freedom won't break your budget.

Download the Tracktion 2 demo today at www.mackie.com/t2.

SIMPLE. POWERFUL. REVOLUTIONARY. TRACKTION 2.

Suggested Retail Price. Actual dealer price may vary.

Far a limited time, get a FREE artist website and 6 manths of hasting fram www.braadjam.cam when you buy and register Tractkian 2.



# 09/05

### **06** I MIKED THE UNSANE

Joel Hamilton hammers it home: harsh sounds and the mics that love them. A primer for punks.

- 08 QUICK PICKS: HEIL SOUND PR40 DYNAMIC MICROPHONE
- **08** THE OBLIGATORY GENIUS GUIDE TO STUNNING MICTACTICS...

Take a passel of pros, mix in serious blackmail threats and you get? The best and brightest offering their best and brightest mic tricks, tips, and hints.

- 10 QUICK PICKS: B.L.U.E. Microphone Snowball
- J.J. Blair is being very, very quiet while hunting for screwy rabbits, mics, and the ever-elusive snipe. Fox Force Five. . .!!! Power ON!!!
- 17 QUICK PICKS: CAD M177 + CAD M179
  - YOU ARE LOUD? I AM LOUDER

Tim Green from Louder Studios (and The F\*%king Champs) wrestles three of his favorite mics to the ground until they scream UNCLE. And they do.

- 24 NOT-SO-QUICK PICKS: AEA R92 Ribbon Mic
- HOWTO STOP WORRYING ABOUT OMNIS

Rich Tozzoli teaches you how to love them instead. A deep, strongly held, and abiding love. That spans the ages. That kind,

- 28 NOT-SO-QUICK PICKS: THE SETITAN, SE 2200A, SE 1AST, SE 2A, SE 3ST
- 30 MY NAME IS DAVE RAT & YOU'RE HERE WITH *ME* NOW

EQ does a hit-and-run Q&A with the man who ran Rollins, the Red Hot Chili Peppers, and Rage Against The Machine. What? You didn't know?

- 38 QUICK PICKS: SHURE KSM 44/32/27/137 + AUDIOTECHNICA 4033CL/4040
- **40** THEY CALL HIM...SWEDIEN!

Or Bruce. Or The Man. Or, or, or . . . well the list is as endless as the greats who credit him with participating in their greatness. From Nat King Cole to J. Lo. Yeah. Exactly.

- The man they call Manley. Phil. Manley. From NR Studios rolls a baker's half dozen of mics through the wringer for your sordid sonic reading pleasures.
- TOP ROUND 1ST CHOICE DRAFT PICKS FOR EQ'S RIBBON RONDELE

If there was going to be ONE person who had anything to say that was remotely coherent, cogent, and compelling on ribbon mics, well Lynn Fuston might be that person. And his picks? Stone cold locks for the upcoming season.

- **62 QUICK PICK: PEARL DS60**
- 64 WHEN GRINDCORE WALKED THE EARTH

Roberto Martinelli, he of <a href="www.maelstrom.nu">www.maelstrom.nu</a> and several grrrr metal bands too numerous to mention here, gives the straight scoop of the best mics to use if you're planning on going to hell. In a hurry.

68 MIC IT UP!

Mitch Gallagher bangs the gong [and breaks the bank?] on the AT2020, MA-200, and the PHANTOM V. Oh yeah? Yeah!

**78** HELP! STRANDED! SEND MORE MICS!

If you were stuck on a desert island and the powers that be had ruled out a, um, powerboat, what mic would you most want to record your maundering missives to a world that had no longer cared?

- **04 TALKBOX**
- 96 ROOM WITH A VU

The Creation Lab: Turlock, CA

# CONTENTS

# Can you picture yourself owning an SSL console?







[Eminem, 50 Cent, Flona Apple]

[Green Day, Counting Crows, Mya]

[Joe Jackson, Bryan Adams, Tracy Chapman]

With the AWS 900 Analogue Workstation System, anyone can take advantage of the outstanding sound quality and feature set of a Solid State Logic console. Combing a world-class mixing console with a powerful integrated DAW controller, the AWS 900 delivers legendary SSL quality in a compact and affordable package. Picturing yourself behind an SSL of your own just got a whole lot easier.

### Make It Happen With GC Pro!

When it's time to add some new gear to your studio or live sound system, GC Pro is dedicated to earning your business. Along with the excellent pricing you'd expect from the world's largest pro audio dealer, you receive the expertise and extraordinary service you deserve.

From the most coveted microphones and the finest outboard gear to vintage instruments and sophisticated DAW systems, we are your one-stop solution. Contact your local GC Pro Account Manager for a personalized consultation.

GC Pro has expert **Account Managers** in nearly every territory of the **USA...** contact us today!

≅ 800-935-MYGC www.gcpro.com



Music • Post • Live Sound • Lighting











www.gcpro.com

## Talk Box



### TRY *THAT* WITH A MEGAPHONE

The images are altogether a sort of cryptic bit of modern Western iconography. That is: the amazing Mr. Please Please himself bent over one, Elvis wrapped around one, or the Sinatra of the bobby soxer heart throb era leaning *all over* one.

What is a microphone, Alex?

What is a microphone?

A prop, an affectation, a suggestion of something . . . else. . . entirely, depending on how you rocked it and *what* you were rocking. Because it needed to be but *suggested* (versus even being *shown*) to get across what was killing itself to be said definitively and, more importantly, more loudly than everybody else: *therefore I am*.

So through the same cool medium of exchange that packed them out for Orpheus and that now, in this day and age, had a name, a face, and a place in space, usually in some singer's enraptured fist, the mic's fallen heir to being accessible like no other bit of music technology has *ever* been accessible.

It's where the recorded songs start.

It's how good recorded songs shine.

And, hell yeah, we gave it its own issue.

Because it deserves it, because it makes a difference, because you can't do without it, and if you can't do with it well, you will do without it. Because nobody else has bothered talking to BRUCE SWEDIEN in a damn, good long while, because what AL SCHMITT, ED CHERNEY, BIL VORNDICK, et al. know many of us can't even begin to guess at, and because what J.J. BLAIR, TIM GREEN, and JOEL HAMILTON put themselves and their mics through a dog shouldn't even have to suffer.

This is our September. Welcome to it.

Cheers,



P.S. Tuba Players [*EQ*, Talkbox, July 2005]? Yes, yes, you can stop writing any time now. You *have* been heard.





Vol. 16, No. 9 September 2005

www.eqmag.com

Editor in Chief: Eugene "Chip" Robinson, erobinson@musicplayer.com Managing Editor: Debbie Greenberg, dgreenberg@musicplayer.com Editor at Large: Craig Anderton, canderton@musicplayer.com Technical Editor: John Krogh, jkrogh@musicplayer.com Group Copy Chief: Kevin Owens, kowens@musicplayer.com Contributors: J.J. Blair, Scott Colburn, Dan Daley, Lynn Fuston, Mitch Gallagher, Tim Green, Joel Hamilton, Jason Lally, Brian Maggi, Phil Manley, Roberto Martinelli, John Payne, Vincent Rose, Bart Thurber, Rich Tozzoli, Monte Vallier

Art Director: Doug Gordon, dgordon@musicplayer.com Staff Photographer: Paul Haggard, phaggard@musicplayer.com

Publisher: Valerie Pippin, vpippin@musicplayer.com Director of Sales: Steve McGill

Director of Sales: Steve McGill
Tel: 650-513-4502, Fax: 650-513-4646; smcgill@musicplayer.com

East Coast/Europe Advertising Sales: Joe McDonough Tel: 212-378-0492, Fax: 212-378-2158; jrncdonough@musicplayer.com

West Coast Advertising Sales: Pete Sembler

Tel: 650-513-4544, Fax: 650-513-4646; psembler@musicplayer.com Advertising Sales Manager/Northwest Sales: Derick Joy Tel: 650-513-4403, Fax: 650-513-4646; djoy@musicplayer.com

Manager of Specialty Sales: Joanne McGowan

Tel: 650-513-4376, Fax: 650-513-4646; jmcgowan@musicplayer.com Specialty Sales Rep: Christine Vela

Tel: 631-223-3562, Fax: 631-673-5955; cvela@musicplayer.com Specialty Sales Asst.: Darlene Labrecque

Production Manager: Amy Santana Imaging Technicians: Joe Ging, Martin Ruiz

#### MUSIC PLAYER NETWORK

Vice President: Louise Rogers Editorial Director: Michael Molenda Financial Analyst: Bob Jenkins Marketing Manager: Laney Erokan

Sales Administration Manager: Lauren Gerber

Sales Assistant: Molly Corman Circulation Manager: Heather Harmon

Newsstand Sales & Marketing Manager: Pam Santoro

Assistant Circulation Managers: Rosario Perez, Maribel Aleman

Circulation Assistant: James Kaltreider

Web Editor: Max Sidman Graphic Designer: Damien Castaneda

Reprint Coordinator: Cindy Zauss, Tel: 909-698-1780

### Corporate

President and CEO: Gary Marshall

Executive Vice President and CFO: John Day
Executive Vice President and COO: Steve Weitzner

Executive Vice President, Corporate Sales & Marketing: Jeff

Patterson

Executive Vice President, Human Resources: Leah Landro

Chief Information Officer: Mike Mikos

Senior Vice President, Operations: Bill Amstutz

Senior Vice President and General Counsel: Sandra Grayson Senior Vice President, Communications: Alexandra Raine Senior Vice President, Corporate Marketing: Kate Spellman Vice President, Group Director of Internet Business: Mike Azzara



CMP Entertainment Media President: Tony Keefe Controller: Doug Krainman

Please direct all advertising and editorial inquiries to: EQ, 2800 Campus Drive, San Mateo, CA 94403 (650) 513-4400; Fax (650) 513-4661; eg@musicplayer.com

Please direct all subscription orders, inquiries, and address changes to: 888-266-5828, outside the U.S. 937-280-0011, eqmag@sfsdayton.com

Back Issues: Back Issues are available for \$10 each by calling (800) 444-4881; outside the US call (785) 841-1631

EQ (ISSN 1050-7868) is published monthly by CMP Entertainment Media. EQ is a trademark of CMP Entertainment Media. All material published in EQ is copyrighted (©) 2005 by CMP Entertainment Media. All ights reserved. Reproduction of material appearing in EQ is prohibited without written permission. POSTMASTER: Send address changes to EQ. PO. Box 369, Vandalia OH 45377-0369. Publisher assumes no responsibility for return of unsolicited manuscripts, photos, or artwork. All product information is subject to change, publisher assumes no responsibility for such changes. All listed model numbers and product names are manufactures resistent drademarks.

Periodicals postage paid at San Mateo, CA and at additional mailing offices.









### Adjustable Power Seat

Featuring unprecedented control over response at the mix position, JBL steps forward with the new LSR6300 Studio Monitors, the first complete solution to tackle problems in the room. Our exclusive RMC™ Room Mode Correction system, including a hand-held acoustic analyzer (shown above in your seat), accurately measures boundary-induced low frequency modes so you can adjust the speaker's 1/10th octave parametric equalizer and correct the problems in the room. Designed from the ground up, the LSR6300's deliver ultra-flat response (+1/-1.5 dB), an exceptionally wide sweet spot free of spatial anomalies and an incredibly accurate window on your mix. Shielded, mountable, and THX® pm3® approved, for stereo or multi-channel, music or post, the LSR6300's truly put you in the power seat.

See your JBL Dealer today for a demo of this extraordinary new monitoring system.

LSR6300 Studio Monitors - Mix Without Boundaries.

Learn more about the power of the LSR6300 Studio Monitors at www.jblpro.com/LSR



The word, the deed and everything in between: what you always wanted to know about miking, mics, different types of the same, and recording them all bundled into one handy dandy mega-muscled feature.

So you have asked and now you shall receive: THE EQ GUIDE to MODERN MIKOLOGY.

Get in where you fit in, sit back and enjoy the ride.

**POST PUNKISTICS** 

### I MIKED THE UNSANE

by Joel Hamilton

There are two things I know.

Every mic is a part of our sonic vocabulary.

Every mic "describes an event" differently.

With that in mind, and a fairly "eloquent" selection of mics, I set out to make a record that really let a band with an aggressive sound be described by a recording that engaged, annoyed, attacked, and affected the listener. The band was UNSANE, known for a sort of very aggressive, heavy,

sonic assault. This is not heavy metal. This is an attack.

But how the hell to get that attack, that gesture, all the way through to the end listener?

### HERE COMETHE DRUMS

Well we started in an obvious place: the drums. Vinnie hits the damn drums like they owe him money, and so I wanted a setup that let that really come across, focus, real impact and the aggression of the room, versus the old "I wanna sound like Bonham" crap that winds up translating as BLINK 182 with a little more room mic in the final mix.

With this in mind, I tried all kinds of stuff, based on my "usual" rock setup.

I had a **Sennheiser E602** in the kick, about two inches away from the beater. That gave me the thwack I wanted without having to EQ. I put a **Neumann FET 47** in front of the kick, for the boom. Snare was top miked only, with a **Revox 3500**, in the same way you see in pictures of every frikkin' session ever. The Revox is like a **Beyer 201** 

with a little more top. Nice. Responds to compression well. Rack and floor toms had one **Oktava MC012** each, in cardioid. I love those things

for toms. I have tried *everything*, and I came back to these cheap condensers for the awesome balance of thwack and boom. So much tone, NO EQ again on any of these, to tape. Actually there was no

EQ at all on this record, on the way in, or during mix. None. Zero. Zip.

Overheads were **EarthworksTC30s**. Omnis as OH. Like hovering above the kit. Open, fast, brutally honest. I had a center ambient mic in the room (mid size, terra cotta tile floor, wood walls). I used a **C12 VR** custom I have, into a tube pre, into a **Neve 33609** limiter for some explosive ambient sounds, but still focused. The C12 VR I have has a good overall balance in front of the kit. Like the source, only better. . . . I also wanted a really distant room mic as well, still mono.

I tried a few different mics that I would normally choose, and settled on a **Neumann CMV563** with a M7 capsule, through a custom **Ampex 601** tube pre I have, into an **AM864/U** "federal" compressor. Slow, floppy time constants, but fast enough release to give me more explosions, and complement the quick release of the Neve 33609 so my releases average out and there is no "pumping" regardless of the tempo of the song. The CMV was like the old guy in the corner, really enjoying the whole experience at the show. Not accurate, not really "the truth" but giving a flattering account of the attack in progress kind of like how FOX news would describe Iraq. . . .

I also had yet another mono room mic, kind of a "wild card" mic that I will throw in the mix on almost every session I do, that gives me an overall character of that particular session, and really gives the drums a sonic fingerprint specific to that session or album. Think "When the Levee Breaks." We could all name it from the first kick hit because it really has a sonic footprint that is instantly recognizable. On this record, that "wild card" was a Lomo 19A19, behind the upright piano, through an 1176 with all four buttons engaged. Fun craziness that wasn't always appropriate, but was always fun. The Lomo is like a dark, smoky, (distorted in this case) storyteller that makes even mundane acts seem a little more sinister, like Tom Waits describing a trip to the grocery store.



WHATIS

# CHECK 1, 2:

What we heard when we got all of these mics really screaming was the sound of war. Vinnie really was making the air work in that room, and with all those mics around, I was sure I was getting what I needed to really make this exciting. In circumstances like this, I felt like I was putting up as many cameras as possible, because the schoolbus is only going to jump the canyon ONCE, you know? And we can always look, listen, and decide later whether it's going to be riding the room mic heavy for the slow one or tight and punchy for the screamers.

#### **BASS FISHING**

The bass in Unsane, a three plece, is really an intrinsic, unique part of the band's overall sound. Capturing the sound of an **SVT** about to explode is no simple task. This bass makes a lot of racket outside of traditional "bass" sounds. To grab this, to really describe this unsettling event Dave Curran calls "bass" for UNSANE, we wound up with the following setup.

We put the SVT in its own room, with a **DI (Avalon U5)** and four mics. I needed something with fangs first, and something that would handle 10 billion dB, so we grabbed a 57. Yes, a **Shure 57**. Put that on the top right speaker of the poor SVT cabinet. I listened to the phase relationship to the DI... awesome. FANGS. The 57 was eating the grille and you could hear it was in an unpleasant place... Perfect. I also really wanted some balls for this sound. We put an **RE20**, eating the grille down by the floor on another speaker: low end, and some top sizzle. Cool fit with the 57 and the post-pedal DI. Assume there was some dicking around with phase for all of these choices. I also wanted something NOT as focused as these close mics, so we put a **Neumann FET47** about four feet back from the center of the 8x10" cabinet. Awesome. Totally snarling lashes of really heavy barbed wire coming at your face: the intended gesture was coming through the monitors.

#### **GUITERROR**


Guitar was much simpler: A twin, a **Fender twin**, ALLTHE WAY UP. Couple that with Chris Spencer's **Telecaster**, and you have a punishing sound. We also had a **Mesa/Boogie Triple Rectifier** for the more driven part of the sound through an old basket-weave **Marshall 4x12** cab. A 57 and an **Echolette 409** on two different speakers for the Triple Rectifier, and a 57 on the twin. Simple, effective, abrasive, but "professionally abrasive."

#### ULTRAVOX

Vocals are shared by Dave and Chris, and for Chris, (after Frank Black finally left the studio, as he was doing the Pixies reunion thingy at Hammerstein here in NYC and stopped by to hang out) we simply plugged in a 57, held in hand. Chris wound up on the floor on his side, wailing away. All 10 songs in an afternoon. Amazing. For Dave I wanted a little more tubed-out drive, so I hauled out an RFT 7151 bottle, and let it get killed by the onslaught. Fully grabbed the intent of both people, and sat well in the rost of the mayhem.

#### AND SO ...

All of these mics were chosen because they describe the original event in the way we wanted. We control the media. We choose the way we are presented to the world in the studio, and these microphones "described" the event so well that we wound up with NO EQ anywhere on the record. Choose microphones, and any piece of gear for that matter, with the intent of flattering the original intent of the artist, and you will wind up with something that really sounds like the artist...only better....



### STATE SECRETS

# THE OBLIGATORY GENIUS GUIDE TO STUNNING MIC TACTICS...

Starring suspects both usual and unusual: Charles Dye, Ron Albert, Al Schmitt, Pat Dillett, David Z, Bil Vorndick, Bob Bullock, and last but by no means least, Joe Chiccarelli

It's a given that successful people figure out a few things on their own along the way. Very successful people also figure out that they might want to keep a few tricks up their sleeves that help keep them unique. But some secrets, as is the habit with secrets, ultimately come out, and here a slew of great engineers and producers share some techniques — on the QT, hush hush, and very confidential — that helped them get to Easy Street.

### by Dan Daley

CHARLES DYE, Grammy winner, best known for his work on Ricky Martin's 1998 love-it-or-hate-it hit "Livin' La Vida Loca."

"For hi-hat I usually go for a sound that's less clanky and more whispy. Using a **451** or similar, I position the mic on the opposite side of the hat from the snare for separation, about one inch beyond the hat's outer edge, and two inches above the edge pointing straight down. The mic is now aimed directly at the floor and not pointing at the hat at all. This off-axis and slightly unconventional position turns out to

HERE COME THE DRUM MICS



give me just the sound I'm looking for with the least amount of equalization. But invariably either the drummer or assistant engineer will at some point 'fix' it for me, thinking someone bumped the mic."

Beyond the high-hat, Dye says he gets ambient drum sounds via early reflections. "I prefer miking the room's ambience by positioning room mics facing a wall or window. The purpose is to get as much reflected sound as possible, without getting any direct. I often profer warmer large diaphragm condensers for this. Most recently at Hit Factory Miami's Studio C I used a pair of tube 47's, placing them on the sidewalls to the left and right of the drums 14 feet in front of the kit. They were 10 to 12 feet high pointing directly at the wood walls 12 inches out. Because the mics were pointing in opposite directions from each other, the ambience was out of phase, so I flipped the phase on one. The sound was a very warm and rich room tone that later sounded great while recording electric quitars as well."

### QUICK PICKS

### HEIL SOUND PR40 DYNAMIC MICROPHONE



This is supposed to be a replacement for the ElectroVoice RE20. Why replace the RE20? Why not?

The Heil PR40 sounds very close to the EV but it is about half the price of a used one. I used the PR40 outside the front head of a kick drum. Sounded exactly like what I thought the RE20 would sound like. Cool. The Heil PR40 doesn't have the same little 85–95Hz bump that the other one has, but I generally notch a little of that out anyway. I tried the PR40 on everything from acoustic guitar, male vocals, a hi-hat, some male narration, a snare drum, and a piano. You know, it worked pretty well on

everything — kind of the same way that a SM57 works OK on almost everything. I really liked it on the narration — it sounded very "broadcasty" and radio announcer-like. And it sounded pretty good on the snare. Also great on the bass amp. It sounded like one of those Beyer Dynamics. I like this mic — it is the affordable RE20 replacement. It comes in a nice wooden box with a stand clip. The mic Is very sturdily built.

The frequency response is from 28Hz and stays perfectly flat to 18kHz with mid-range rise that gives it great natural articulation for VO and broadcast. Apparently all the HAM radio guys really dig this mic. If you're in the market for a truly affordable option, check this one out. A shockmount is going to be available for this model very soon. (\$200 street) —Monte Vallier

Pluses: Relatively flat and wide frequency response, sturdily built to last, all-around workhorse type mic, good price.

Minuses: Needs a shockmount.

**PAT DILLETT**, engineer and producer for They Might Be Giants and David Byrne, has a subtle trick for miking drums.



"I'll place tom and snare microphones at a lower angle to the drum than most people. On toms I usually use [Sennheiser] **421's** or [Shure] **SM98's**, on snare usually a [Shure] **SM57**. I find if I place the mic at a little less than a 30-degree angle to the drumhead —

aimed at the point of attack (or at least the drummer's intended point of attack — don't get me started!) — I end up with a fatter sound. The mic catches the full impact but also grabs more of the skin resonating than a sharper angle placement. Of course, when stage miking, you want a sharper angle to avoid picking up everything else thundering around onstage."

DAVID Z While engineering for Prince during his most creative days in Minneapolis in the 1980s, David did a lot of off-the-wall experimentation. And some even had to do with music.

"On the Family album, we were recording in a huge warehouse. We had to put the drums on the other side of the room because there was no control room. To get a particularly hot snare sound, I put a Sony ECM-50 condenser lavalier microphone inside the snare drum. We took off the top skin, suspended it with tape so it didn't touch any part of the drum, ran the wire out of



the air hole on the side and then taped up the air hole as part of securing the mic. You need some way for the air to escape the drum so I burned a hole in the bottom skin with a cigarette. I still do that to get rid of the boingy-ness of the snares. It freaks drummers out when I do it — even when I tell them I'm going to do it, they don't believe me until I actually burn the hole. But it works, and so did that Sony mic inside the snare, but not for too long. It just got the life whacked out of it. It wasn't designed for that kind of abuse. It lasted for about four songs. But it sounded great."

### STRINGS & THINGS

RON & HOWARD ALBERT have graced the acoustic guitar sounds of Eric Clapton, Keith Richards, Steve Cropper, et al. The key? According to Ron? Hardware.

"The ultimate acoustic guitar sound is a Martin D-45, preferably vintage, with bronze-wound strings. Put a Neumann U-87 into a shockmount and place it on a stand upside down, so the capsule is at the bottom — the secret is that you don't get reflections off the metal body of the microphone that way. Set the mic on axis to the strings, as close as comfortable to the guitarist. Then, run it first through a Pultech PEQ-1A equalizer, because they have the ability to cut and boost in the same frequency range simultaneously. That's what we do — cut and boost the highs and lows; the microphone honks the mids on its own. Then send it through a UREI 1176LN compressor. The setting will vary according to how hard the guitarist plays.

"On vocals, one longtime trick of ours has been to use dynamic microphones, like a **Shure SM-7**, for rock vocals. Dynamics lower the proximity effect and they tend to sit in the mix better, whereas condensers tend to pop out."

JOE CHICCARELLI, production and engineering great whose bona fides run the gamut from the Stranglers to the Kronos Quartet, loves stringing them high.

"Often I'll record solo violin or viola as a color on a country or even a rock track. The violin puts out sound from all over the instrument, from the neck to the body and out the sound holes. Using a close-up and a distant (room) microphone will work well, adding some depth to the sound. However, sometimes the tracks or the mics aren't available to me. So I found that the most realistic sound could be captured with one mic above the instrument in the omni pattern. By moving the mic up and down above the violin I can control the balance between the present (close) sound and the ambience of the room. This seems to yield a result that truly sounds like the instrument in the room with a very three-dimensional quality to the sound."

#### **BRASS TACTICS**

**AL SCHMITT**, whose 17 Grammys out of 34 nominations gives him an exact .500 batting average, has a favorite trick for brass.



"I leave all the microphones in an omni pattern instead of cardioid, like most engineers do. On big sections I'm not worried about things from other parts of the room leaking in, and there's something about the way a fully open microphone sounds. The back is open and it just picks up a more natural array of sounds."

#### **GUITAR-TRONICS**

**ED CHERNEY**, engineer for the Rolling Stones and Bonnie Raitt, knows a thing or two about a thing or two. In this instance: guitar amps.

"For guitar amps, to find the sweetest spot to place the microphone — Shure 57s are usually the classic choice when close miking, although I have really been digging the Royer Ribbon 121 — then plug the guitar cable into the input, but don't plug in the guitar. On the jack that you would plug into the guitar, hold it and put your thumb against the tip of the jack so it hums. Then get down on your hands and knees in front of the amp speaker, cup your other hand behind your ear and listen from about a foot away from the speaker. Move your ear around until you hear the spot where the hum is the fullest and richest — that's where to aim the microphone."

**BIL VORNDICK**, whose engineering and production chops helped win Allison Krause her first Grammy, and who has pioneered modern bluegrass recording techniques, says lap steels may be electric guitars but do need a special touch.

"I like to mic the front and the back of the amp. I will use a single **Shure 57**, **Sennheiser 421**, or a **Royer** on the front of the amp cabinet (depending on which amp) a few inches from the speaker pointed one-third of the way from the center to the outside speaker rim. Then I position a 421 — out of phase from the front mic — pointing into the back of the speaker cabinet about six to eight inches away. (Move it around until you get the exact sound you like.) You can really get more balls out of the amp using the two mics front and back, instead of just the mics that many engineers only use on the front."

BOB BULLOCK, a Nashville-based engineer whose discography includes the most recent discs for Shania Twain, George Strait, and Travis Tritt, has a neat adaptation on a stereo microphone technique applied to an acoustic guitar.



"I'll use a stereo pair of **AKG 451** condenser microphones. I set the first one up over the

[soundbox] of the guitar about six inches away, aimed toward the sound hole and at the three lowest-frequency strings [E, A, and D]. I'll take

the other microphone and aim it toward the neck, around the 12th fret, and aimed toward the highest-pitched strings [G,B, and E]. With this setup, the first microphone is picking up the guitar's lowest frequencies from both the lower-pitched strings and from the area of greatest low-frequency resonance. The other mic gets the upper frequencies. It's the same principle as miking a piano with stereo mics, and when you pan them hard left and right, it gives you the same kind of stereo image. It really sounds great when someone is finger-picking the guitar."

JOE CHICCARELLI (yes, again) recalls two techniques that helped him capture elusive instruments.

"Some time ago I did a project for blues guitarist George Thorogood. George is an amazing guitarist, capable of producing a big sound with his small combo amp that could fill a room with a great spectral balance top to bottom. Often it was hard capturing the type of low end that would emanate further back in the room and would rumble the floors. I had the best luck miking the Fender amp with the typical Neumann U-87, Shure 57, Royer 121 combinations, but I also mic the back of the open speaker cabinet — in the rear at the outer edge of the speaker I found the most punchy low end that I could blend in with my front microphones. To do this properly, I had the best luck with large-diaphragm condensers like the EV RE20 or the AKG D12. To balance all the microphones correctly, you'll have to reverse the phase of the rear microphone. Remember, it's a speaker cone moving positive and negative so the rear motions will most likely be opposite-phase from the front."

### **MIC CHEKA**

### THE GREAT AMERICAN MIC HUNT

by J.J. Blair

Strange things happen on the Internet.

In a particular pro audio forum, I had posted the  $\it EQ$  cover of Jack Joseph Puig [March 2005] giving the "Blue Steel" and then the pic of Dave Navarro, from a different  $\it EQ$  issue, lying shirtless on an SSL and displaying his total recall technique. I went on to suggest

### QUICK PICKS

### B.L.U.E. Microphone Snowball

"What the hell am I supposed to do with this?"
A Snowball?

Come on BLUE, when are you going to run out of cute color/name combos for your spherical mics? What's next: The Meatball? The Melonball? The Eyeball? Whatever. The mics are pretty cool.

The Snowball is white (surprise, surprise). It's also the first USB-powered spherical microphone in existence. The mic is pretty new on the scene and hasn't generated a lot of press. The BLUE website doesn't have any specs listed, and the review mic came in a little Styrofoam box with a USB cable and no literature. So I will wing it.

I don't use any software where I would need, or could even use, a USB microphone. The only thing I could try was GarageBand.



I'd never really used GarageBand except that one time where I was on tour in Japan and we had to do a demo of GarageBand at the Apple store in Tokyo and none of us knew how to use it and we leamed it in the cab on the way to the demo. The demo kind of sucked in a surreal way. But here was my chance to redeem myself. I spent the next

three hours getting totally into the freakiness of the software until 1 had the perfect track to try and record some creepy vocals into. I hooked the Snowball into the USB port on my keyboard, set the audio input preference (the driver automatically loaded) to BLUE USB thingy, and armed a new track for record and presto: there was a nice fat signal.

The Snowball is a dual-capsule microphone. One is for vocals and VO and one is for instruments. There is a three-way switch where you can choose either capsule or both at the same time. The one that is for voice is sort of low-mid enhanced to give your voice a little bit of ball (sic), and the instrument capsule delivers a more high-passed open sound. Both capsules simultaneously sound sort of extra fat and chunky. I can't sing to save my life but I know when a mic sounds good. Especially for the price and the type of market that it'll be satisfying.

I DO have a couple of problems with it though: I think the mic is just too big and bulky for the laptop/backpack brigade. Also the demo model I got had no mount — just a 5/8-inch screw hole on the bottom to attach to a straight stand. What it needs is a way to mount the mic on a little collapsible desk-mount stand you can stick by your keyboard or mouse and get to work. Or maybe they can come up with a flexible swivel mount so you can get it into position with a normal boom stand. This mic will have a very specific audience and they need to cater to that group. The sound is pretty cool, and flexible, and the price is right so maybe this Snowball has a chance in hell. (MSRP \$139) — Monte Vallier

Pluses: USB powered, no need for a mic pre, dual-capsule versatility, looks cool on the desktop, price to quality ratio good.

Minuses: needs portable desktop stand, since there's no pre amp — no control over input gain, bulky and a bit unwieldy, will get dirty, makes you make bad puns.





- Classic Solid-State Opto-Compressor
- ◆ Custom UA Transformers & T4 cell
- ◆ Discrete, Class A Amplifier up to 50dB gain
- ◆ Rear Panel "Gain Mod" switch for gain control
- ◆ Designed by ex-UREI engineer- Dennis Fink

LA-3A Classic Audio Leveler

### Conceived 1969 Cloned 2005



The original LA-3A Leveling Amplifier made its debut at the 1969 NY AES show and marked the departure from the tube design of the LA-2A. The LA-3A incorporated components and design concepts from the Putnam-designed 1176LN Limiting Amplifier. Immediately embraced as a studio workhorse and still widely used today, the LA-3A remains a favorite of engineers and producers worldwide. Our reissue of the LA-3A retains all the internal and external qualities of the original. Original rear panel connections and controls are maintained, while the commonly performed "LA-3A gain mod" is added as an additional switch for maximum gain reduction range.

Technical Specifications (more at uaudio com)

Maximum Gain: 50 dB

Input level: 0dBm at 50dB gain; +20dBm at 30dB gain Output level: +20 dBm nominal, +27 dBm maximum

Release Time: 0.06 seconds for 50% release: 0.5 to 5 seconds

for complete release

Noise: 80 dB below program at threshold of limiting



www.uaudio.com/LA3A-clone analog ears digital minds

©2005 Universal Audio, Inc. All rights reserved. • 866-IAD-1176 • info@uaudio.com • Universal Audio, Inc. UREL is a registered trademark of Harman International Industries. Inc. All features and specifications subject to change without notice.

that perhaps a certain EQ editor would rather be working at Honcho. Well, after a couple of weeks, my phone rang. "Hi, this is Eugene from EQ. You know, the head Honcho."

The upshot?

He wanted me to write an article for THE MIC ISSUE. Either that or he'd throw me a beating and buy me a lifetime subscription to *Honcho*. And it wouldn't get delivered in the brown wrapper. So here I am.

Let me start out by saying to the manufacturers who are or who have become my friends, if I say something about your product that you don't like, I'm sorry. Just remember, I'm not a technician, nor am I an egghead who understands why every circuit sounds the way it does. I'm just a guy who sets up mics, turns knobs, and gets sounds good enough that people have decided it's worth paying me to do it.

So what is an opinionated producer/engineer/musician going to write about for the Microphone Issue? Well, it starts off a long time ago, in a studio far, far away with a passel of mics prime: the Neumann U-47, Neumann U-87, Telefunken U-47, AKG C12VR, Manley Gold Reference, Audio Technica 4060, BLUE Kiwi, BLUE Cactus, Brauner Valvet, Korby Convertible with 47 head assembly, Langevin CR2001,

Lawson L47, Manley Reference, Microtech Gefell UM70S, Microtech Gefell UM92.1, MXL V76T, Neumann M147, Soundelux E47, Soundelux E49, and the Telefunken U47M. . . .



#### **EPISODE ONE: ATTACK OF THE CLONES**

If there were ever a microphone associated with the recording studio, it would be the **U-47**. It is been a staple of studios for over 50 years, and it'd be safe to say that most condenser mics are based on the technical principles developed for the **U-47**. It has also inspired many look alike and sound alike clones. In the past few years, I've seen articles reviewing some of these clones, but I've never seen one big shootout. In my studio, I frequently do shootouts of different pieces of gear, so I thought it would be a great idea to get a hold of some of the more popular model **U-47** clones, or **U-47**-inspired mics, take a couple vintage **U-47**s and put them all through the paces of fecording instruments that a **U-47** is typically used for.

But first, a history lesson: The Neumann (or sometimes Telefunken branded)
U-47 is the grand daddy of all studio mics. Originally built by Georg Neumann in 1946, the original version of the mic uses a dual diaphragm M7 capsule and a Telefunken VF14 tube. Later versions, and most versions you will ever come across use the K47 capsule. The main difference in these capsules is thickness and substrate material. They both use a gold-sputtered 28mm

diaphragm. The M7 uses an 8-10 micron thick diaphragm made of poured PVC and the K47 uses Dupont's Mylar film in a 6-micron thickness. PVC suffers from noticeable shrinkage over time and can significantly change the sound of the capsule, and the manufacturing of these capsules is labor intensive. Mylar is a much more stable and durable polyester-based film and the K47 is still available from Neumann today.

I realize not everybody reading this article has had the pleasure of using a **U-47**, so some of you might be wondering, "What does a **U-47** sound like?" Well, those of us who have used several **U-47**s have a general idea of what they are supposed to sound like. However, because of the variations in capsule type, or even the variations in capsule states, not to mention other important factors such as the health of the tube, the capacitors and the transformer, you are going to be hard pressed to find two vintage **U-47**s that are an exactly matched pair. Even though **U-47**s may vary in terms of overall brightness from one mic to the next, I would generally say that they share a certain 'tubby' sound with excellent low-end response and punchy mids. Also, the VF14 tube, which is an integral part of the **U-47** sound, also tends to add an authority to the midrange that you don't experience with any other tube mic.

So either you already know how great these mics are or you are sick or hearing about how great they are and you want to own one. Buying an original U-47 from a vintage dealer can cost you anywhere from \$6,000 – \$10,000. You can gamble on a mic from eBay for around \$5,500 – \$8,500, and hope that the tube and capsule are in good shape. And then you have all these other mics that look just like the **U-47**, and you don't know quite what to make of them. What should you do?

First off, here's my philosophy on the matter: If you are recording for yourself and you find a mic or any other piece of gear whose sound you like, and the price is fine with you, then by all means, buy it. But if you are a commercial studio or aspire to be one, clients generally want the real thing. This may be ignorance on the client's part, but it is just a fact of commercial studio life. The other thing you might want to take into account is whether or not a piece of gear will retain its value. This is the dilemma of vintage gear: It's a tool and it's an investment. Only time will tell if some of the new mics will be regarded well enough that in the future, they will still fetch top dollar. But on the flipside, new mics offer the convenience

of knowing that they will likely be functioning properly, or that they will still be covered under warranty if something goes wrong. So the trade off of less maintenance might be worth not having a mic appreciate in value to some.

For this shootout, aside from vintage U-47s we used some of the popular U-47 inspired mics; the Korby Convertible with



their 47 capsule, the Soundelux E47, the Lawson L47, the Telefunken North America U47M and Neumann's M147, which is the current offering from Neumann that claims a U-47 lineage. Ithen put them

through the paces of recording instruments in the cardioid mode that one would be likely to use a U47 on: upright bass, alto sax, male vocals, female vocals, mono piano, violin and acoustic guitar. Everything was recorded without a pop screen, through an **Inward Connections Vac Rac** tube mic pre, into an **Apogee AD16X** without the use of soft limiting at 96kHz on to **Pro Tools HD**. However, on the male vocalist, because he had one of those gruff, chainsaw crackling voices, I used a **Manley tube mic preamp**, to ease off some of the harshness caused by the rasp in his voice.

Our three vintage U47s all contained VF14 tubes, original BV8 transformers, and two of the mics used original Neumann K47s, while the third had a BLUE built K47 type, which I had chosen in place of this mic's original K47. Even with the BLUE capsule, this mic matched extremely closely with one of the K47s. One of the mics with the K47s had a clarity in the high end and an airiness to it uncharacteristic of most U47s, but the mid range and low end of the mic was definitely signature U47.


The only true clone of the group is the Telefunken North America U47M (MSRP \$7,495). It came equipped with a new old stock (NOS) VF14 tube, a very faithful reproduction of the original BV8 transformer, and what they said was an original Neumann M7 capsule that had been reskinned with a Mylar diaphragm. Now the problem with the M7 capsule is that the only people currently making M7s with the original PVC material are Microtech Gefell (which is an historical descendent of the original Georg Neumann company). However, they do not sell their capsules to outside parties unless they are replacing an original Gefell made capsule. Even though it's not the original material, the advantage to using Mylar is that the capsule should last longer and retain its characteristic. But in trying the Telefunken USA M7 capsule on the same mic body against the K47 capsules, I found it to be dark. An original M7 capsule should in fact be brighter than a K47, due to the lack of elasticity of the PVC material. However, Telefunken North America does offer K47 capsules. The conventional wisdom on K47s is that they do tend to vary in tone from one to the other, so you might want to look into the possibility of auditioning a few before you settle on the one that winds up in your mic. Since NOS VF14 tubes cost about \$1,200, they also offer a cheaper version with a NOS EF14 tube or even a NOS Nuvistor tube version for \$1,000 less. But it is my opinion that neither of these options will sound as good as a real VF14 tube.

Telefunken North America has done a remarkable job recreating this mic. It looks just like a Telefunken U47!
They also win the prize for coolest case. The mic has its own velvet-lined wooden box, and there is a vintage-looking carrying case for the power supply, mic box, Neumann style shockmount, and cables. The mic uses the same type of Tuchel connector found on the vintage U47. In fact the only cosmetic differences between this mic and its vintage counterpart are the size and coloring of the Telefunken badge, and the fact that the capsule basket has a rounded top. The original Neumann basket curves, but is flat across most of the top. I have no idea if this changes the acoustics of the capsule housing (I doubt it), but this is one small factor in the mic not being a 100 percent copy of the original, if you care about that kind of thing. And just like the original, the mic can be used in cardioid or omni.

The mic that second most closely resembles the original is the Soundelux E47 (MSRP \$3,950/eBay price \$2,400). The E47 uses a K47 style capsule with a 6-micron Mylar diaphragm, but it employs a JAN subminitube and uses an accurate four layer recreation of the BV8 transformer. It has a grey paint job that

resembles the color of the finish on a real U47, and a chrome basket for the capsule. The shape and geometry of the basket differs from the original, as does the cannon-style connector for the cable to the power supply, but overall the mic really evokes the image of a U47. It doesn't come with a carrying case for all the components, but there is a nice wooden box for the mic itself. One nice feature about the E47 is that unlike the U47, there is variable pattern selection available for the capsule.

Next on the look-alike list is the Lawson L47 (\$1,995, direct from the manufacturer). The L47 uses a 3-micron thick K47-style capsule, a 6NIP-EB tube, and a Lundahl transformer. It comes in a waterproof Pelican case, which holds



the mic, the cable, and the power supply. There is no shockmount, but there is a standard mount that attaches to the cable connector. The L47 comes in either a matte gold or nickel finish body and matching chromed basket, and there is a cannon-type connector on the bottom for the PSU cable. The Lawson has capsules that can be interchanged with their L251 system, as well. It gives you the option of either using the capsule in fixed cardioid or in variable mode, also. It's a great looking mic, but one issue I had with it is that when you remove the capsule basket, nothing is left to hold the body housing in place. The ATC type connector that connects the capsule basket to the body is not the most elegant solution for interchangeable capsules, but these features may be part of what allows Lawson to make a mic that sells for under \$2,000.

Then there is the Korby Convertible (MSRP \$4,500 in this configuration), which actually resembles an Ela M251 more than it resembles a U47, but they are not really going for a clone. The Korby Convertible is a system that actually is supposed to give you an option of four capsules that are reminiscent of four classic mics. Their 47 head assembly is in fixed cardioid mode, and they use a Groove Tubes 6201-M tube

and a proprietary transformer in the body. There's an Anvil style flight case that holds

the mic's wooden box, the PSU, the shock mount, the cable, and up to three more head assemblies. The head assemblies are removable without having to undo any screws. They simply pull off, and fit rather firmly with a very solid-looking four-prong plug.

The last on the list is the Neumann M147 (MSRP \$2,899/eBay price \$1,800). It looks like a scaled-down version of the U-47 FET, with a satin nickel finish. It comes in a nice flight case with a shock mount, a regular mount, a PSU, cables, and a satin bag for the mic. Except for being smaller, the capsule basket shares the same look and geometry of the original U-47 capsule. The mic uses a 6111WA tube and is transformerless. The good folks at Coast Recording Supply were kind enough to let me demo this, because for some inexplicable reason, Neumann/Sennheiser only wanted to send me the BCM705 to test, and the manufacturer rep never returned three, count them, *three* phonecalls. Go figure. I was tempted to leave them out, but then a friend pointed out that without Neumann, we wouldn't be having this discussion in the first place. We had to invite the big dog to the shootout.

### SO THE GANG'S ALL HERE, LET'S GET THIS PARTY STARTED.

First up was the upright bass, mic'd from 7° away, pointing at the 'f-hole. All the mics performed well in this situation. The M147, the Lawson, and the Korby sounded rather close to two of the vintage U47s. The exception being that the Lawson was missing some of the low end, but it had a nice presence in the low mids and the overall tone was even enough that you could have EQ'd in some of that 100Hz and lower range that it was missing. The Korby was darkish, but it had a nice round sound to it and full lows. The Soundelux and the Telefunken NA were similar in terms of darkness, and they both seemed to have a lot of resonance in the area of 650Hz. But I wasn't as crazy about the E47 on this instrument, because it seemed to be weak at translating the fundamental frequencies of the notes. I would say that the M147 and the Korby seemed the most usable of the new mics in this situation, with the vintage U47s being the favorites

Next up was a mono piano setup, which was difficult because we were trying to capture some proximity effect while trying not to have any specific parts of the keyboard jump out more than others. One of the vintage U47s was the clear favorite. The M147 sounded rather even, but it suffered from more proximity effect and off-axis rejection than any of the other mics. It just sounded like it was in a different space and like the cardioid pattern was more tightly focused. The Lawson seemed a little scooped out on the low mids, but was clear on the high end. The Soundelux did have some of the sub 100Hz response of the real U47s, but it seemed to have a noticeable bump in the 150Hz area that clearly differentiated it from the other mics. The Korby and the Telefunken NA were both the darkest mics, but the Korby had better low-end response and was punchy in the 1kHz region. While the U47M was lacking some of those deep lows and clear highs, it had a nice flat response to the piano that didn't make any certain frequencies stand out more than any other.

When we recorded violin, we set up the mics about three feet away pointing down toward the instrument. In this particular instance, my favorite mic was the Lawson. It didn't have the lows of the other mics and didn't have any airiness to it, but something about the combination of this mic and instrument was really happening, and had a great vintage sound that made the texture of velvet come to mind. The Korby sounded most similar to the Lawson in this application, but with some extended high end. The bright U47 did not work as well for me in this situation. It was too nasal. But the other U47s sounded very clear and full. The low frequencies really came through best in these mics and would have

### THE ONLY BETTER EQUIPMENT

is attached to the sides of your head.


Your ears are what got you here. The trick is making sure the sound that gets to them is as pure, rich and detailed as possible. That's what Shure KSM studio microphones are for. The KSM44 provides a bright full presence for critical studio tracking. The KSM32 gives you the most articulate reproduction of the original sound source.

008

Shure KSM studio microphones are the result of 40 years of pioneering studio technology. So while we can't replace your ears, we can help you hear better.

www.shure.com

SHURE It's Your Sound



been my next pick after the Lawson. The M147 was smooth, but was missing the low end. The Soundelux lacked some of the lows of the vintage mics and seemed to have a great deal of presence in the 8kHz range. The Telefunken NA seemed rather piercing, but all in all, each mic performed well in this task and had a definite 'U47-ish' quality.

The acoustic guitar recording really spoke volumes about each mic. I recorded a Martin D35 from about five inches pointing directly into the sound hole. The Korby and the M147 were the most similar to the vintage U47s in this instance. The Korby was maybe a tad more robust in the 400 – 500Hz range. The L47 was definitely sounding in the same family, but once again lacked the low end. The darkness that l kept experiencing with the Telefunken NA was a factor in translating the crispness and chiming of the strings, even though the overall response was very even. It just lacked that magic at  $8\,\mathrm{kHz}$  and above. The E47 performed very nicely, and sounded a great deal like the bright vintage U47 minus the sparkle, but with a little more thickness in the lower midrange. It lacked some of the low and however.

My second engineer dusted off his alto sax for the next test. The mic that immediately grabbed me on this task was the Telefunken NA. It just had a terrific texture and presence in the mids that really complemented the fundamentals. One of the vintage U47s had the best bottom and a really smooth, sexy tone. The other vintage U47 matched up pretty closely with the Soundelux and the M147. The Korby was a little thick in the low mids for me, but had a definite U47 texture. The Lawson once again had an exciting top end and sizzle, and had the least amount of bottom.

The next victim was a female singer who had a very Karen Carpenter-esque voice that was smooth and smoky. The Lawson and the bright U47 really captured the air in her voice the best. But when she was singing quietly and low, the Soundelux really excelled. On the contrary, the Korby sounded extremely grainy, if not too much so, when she sang quietly, even though it handled the louder dynamics nicely. The M147 was perhaps too present in the 1–2kHz region, and did not complement her voice, but the Telefunken NA delivered a nice even recording, in spite of the darkness. There was nothing magical about it, but it was pleasant.

Last but not least, the voice that a U47 was made for: A soulful male with a great deal of rasp. The Lawson really delivered the most amount of airiness and sizzle, but once again lacked the low end. The vintage U47s were quite wonderful and full, and the Soundelux really sounded the closest to them. The M147 was too grainy and brought out all the wrong elements of the vocal texture, making it harsh sounding. In this instance, the Korby came off sounding a bit boxy. This is the situation where the Telefunken NA mic really seemed most comfortable. The darkness was not a liability, and the midrange presence translated in all of the right areas.

#### SO WHAT DID I LEARN FROM ALL OF THIS?

Well, first of all, there aren't any of these mics that I wish I had instead of my Neumann U47. I mean, if I were to buy a second U47, I would likely look for a vintage one. However, each manufacturer did a really good job of making each mic sound in that U47 ballpark. If I were on a budget, I would absolutely pick the Lawson. I know

they wanted to get some of the high frequency response that a 3-micron diaphragm achieves, but if you are looking for the booming lows that you can achieve with a U47, this might not be the mic for you.

While not sounding exactly like a U47, the Soundelux is a fair approximation. It's a solidly built mic, and the brand is garnering enough respect that even in a commercial studio, it might help attract clients. Even though it had all the essential elements of a U47, there was an "X" factor missing, that probably was the reason I never picked it as my favorite in any of the applications, even though it did them all very well.

The Korby is a terrific mic, but I don't know that I would use it in lieu of a real U47. However, if you are interested in the system, I can attest to the fact that their 47 head-assembly definitely sounds like a mic in the U47 family.

This particular Telefunken NA U47M didn't totally WOW me, but it sure sounds like a real U47. I would personally choose a K47 capsule if this capsule they sent me is indicative of the reskinned M7 capsules available. The U47M body didn't completely sonically match up with the vintage U47s, but that could be because of aging capacitors or factors with the vintage transformers or tubes. However, it did sound more like the real U47s than any of the other mics. It will put a dent in your wallet more like a real U47, as well. But if you wanted a brand new mic, and money was no object, I couldn't find fault with choosing the U47M.

The big surprise for me however was the M147. I was prepared to hate this mic, based on my experience with new Neumanns. However, for a street price of under \$2,000, it definitely has a U47-ishness to it. It definitely suffers from off-axis rojoction and doesn't have the magic or flexibility on some applications that the similarly priced Lawson L47 has, but this mic has earned some of my respect.

#### **EPISODE DEUX: ELECTRIC BOOGALOO**

The most recognizable mic in the world, as well as the most ubiquitous has to be the Neumann U87 (MSRP \$3,179/eBay \$1,300 – \$2,000). As the U47 is the grand daddy of all condenser mics, the U87 is the godfather of all solid-state large diaphragm condensers. For some reason,

everybody feels they need a U87 if somebody is going to take them seriously. I'm personally not a huge fan of the mic. I find that they tend to be a little too harsh in the high mids, and then they have that high fr EQuency filter that Neumann tends to do when developing mics for German broadcast standards. But you feel you need to have a solid-state mic that kicks ass? What are your options? Well, there are three mics that were sent to me that I preferred to the U87: The BLUE Kiwi (MSRP \$2,399/eBay \$1,899), the Microtech Gefell UM70S (MSRP

\$1,750/street price \$1,450) and the **Langevin CR2001** (MSRP \$800/street price \$700). I compared these all against a vintage U87 that had recently been factory refurbished and recapsuled by Neumann.

**The BLUE Kiwi** looks like the green half-sized version of the BLUE Bottle. I thought I saw a commercial recently with Bo Bryson singing into one, but then I realized it was Chewbacca recording cellular phone ring tones.

Thank you very much.

Anyway, this mic has variable pattern selection unlike the U87, which only offers cardioid, omni and figure eight. The mic uses a lollipop-style capsule that can be removed and replaced with other BLUE capsules. This is a much brighter mic, and more exciting sounding. It really sounded fantastic on acoustic guitar and male vocals. It's very airy,

### QUICK PICKS

### CAD MITT + CAD MITS

CAD is an American company making mics in a factory in Ohio. They came to prominence in the 90s with the Equitek series of mics that started the trend toward high-quality-for-less-money pro-



ject studio type mics. This new range - the M series - will compete handily with the influx of inexpensive mics coming from the Far East. These mics use high-speed, low-noise op amps instead of discrete FET designs. These are quiet, flat, well-made mics. They are sturdily built and feel substantial in your hand. The -20dB pad and 100Hz low cut switches are quality and easy to operate without having to get a pen or something sharp to jab into them. They come with a nice stand mount, but it would be nice if they had a shockmount. They tended to pick up quite a bit of rumble from the stand/floor since they are almost flat down to 10Hz. Although the

100Hz roll off switch can do wonders.

I tested each of these on some acoustic guitar and vocals. In comparing them to the other mics I have that fit into this category of mic type and price they did very well. I recorded the same piece of music with the two CAD mics (in cardioid), an Audio-Technica 4033, a Rode NT2, a Neumann TLM 103, and a B.L.U.E. Bluebird. The signal path and gain structure was the same for all of them: Millennia HV3D mic pre through a Summit DCL 200 compressor into Pro Tools.

OK. Let's go: The CAD mics are really quiet. Compared to the 4033 and the Rode these were absolutely clean. They exhibited damned good musicality and good detail with a neutrality and naturalness. They sounded better to my ears than both the 4033 and the Rode NT2. The AT 4033 is a bit bulky and mid rangy and the NT2 a little bit thinner - not so much body. The TLM 103 and the Bluebird did sound fuller with a 3D depth that the CADs didn't have. But for the price, which is significantly lower than even the Rode and the AT 4033 these mics shine.

The CAD M 179 continuously variable pattern feature is amazing at this price point. I can't think of any others in this price range. The M 179 has a wheel that you turn to access the various capsule patterns. These include hypercardioid, cardioid, wide cardioid, omni, and figure eight. All these patterns have a détent in the wheel but you can smoothly turn the wheel and get in between patterns to customize the sound that you are looking for.

From their low noise and sweet sound performance to rugged construction and tight design and quality to price ratio these mics are well worth checking out. The only draw back so far has been the lack of a shockmount and I'm sure the folks at CAD have one in the works. (CAD M177, CAD M179 = \$169, \$199 street, respectively) — Monte Vallier

Pluses: Rugged construction, neutral clean sound, versatile (multi-pattern M179 especially), low noise, affordable,

Minuses: Susceptible to low-end stand/floor noise coupling, lack of shockmount.

unlike the Neumann. It's more cumbersome than a U87, but it's really an elegant looking and sounding mic. BLUE has established itself as a studio staple, thanks to the Bottle mic and great marketing on the company's part. This is a mic that clients would take seriously.

Another excellent option to the U87 is the brand new Brauner Phantom AE (Anniversary Edition: MSRP \$1,500, street price \$1,275). This cardioid-only mic had a very sexy and open top end, and was what I could call the most elegant sounding of this group. Brauners are starting to turn up in some of the top pro studios, as their reputation becomes firmly established. You should have no problem getting a respectful reception from your clients with this choice.

The Microtech Gefell UM70S uses their PVC-based M7 capsule, which descends from the original U47. It's a really solidly built mic with the same pattern selection, -10db pad, and roll-off as a U87. It has a very similar frequency response, but the mic range is so much creamier. That harsh midrange that I object to with the U87 is not there at all. Gefell, whose history I'll touch on in the next section, is considered by many to be the "real Neumann" by many, and has established a great reputation in top studios. However, people outside the pro audio loop are not that aware of it and it would take some explaining to make a client understand why they want to use this instead of a Neumann-labeled mic. In this respect, its slim profile and small appearance betray the image that should be associated with the sound of this mic. But make no mistake, this mic is a U87 killer. The MTG UM70 has a cult following and I am confident that it will one day achieve its well-deserved classic mic status. If you like the sound of a U87, I bet you will like this better.

The last option is the **Langevin CR2001**, made by Manley Labs. This is the same mic as their CR3A, but in a new styled and much more solid body. Gone is the familiar shape of the U87, in favor of a body that resembles a very slightly scaled down Ela M251. This is a cardioid only mic, featuring a high-pass filter and a -10db pad switch. It uses the same capsule as the Manley Reference mic, but with an FET design and a Manley transformer. This thing just sounds great. Anything I put this mic on against the U87 sounded better on this mic. It has nice crisp highs and a smooth, punchy mid range. I must say that I own several of the predecessors to the CR3A, and I have literally used them on everything, with excellent results. This is a very versatile mic and is well built. It will definitely stand the test of time. It's not going to get you the respect that the U87 or Kiwi will on appearance or name recognition, but I consider this a must own utility mic. And for this price, you can own a few of them. And I guarantee you that in 10 years time (which is how long I have had my CR3As), they will be working and sounding as good as they do today, which is something I can't attest to for the glut of cheaper priced FET condensers that are pouring out of China. Yeah, I do have a bias toward these things, but any engineer who's come into my studio and used the Langevin has left a believer.

#### **EPISODE THREE: THE REAL MIC WORLD**

This is the true story of nine microphones, picked to be used in a studio and have their signal recorded. Find out what happens when instruments stop being polite and start getting real, yo.

Of the piles of mics I received for reviewing, I had to cull the herd to a manageable group, so to make it fair, I just picked anything that was sent to me that used tubes. This is totally random, and there is no theme to this group. We have the AKG C12VR, the Audio-Technica 4060, the BLUE Cactus, the Brauner Valvet, the Manley Reference, the Manley Gold Reference, the Microtech Gefell UM 92.1, the MXL V76T, and the Soundelux E49. Each one of these was used to record the same male and female vocalist as the U47 mics, as well as the acoustic guitar and the piano in the similar fashion.

The AKG C12VR (retail \$4,999/eBay \$2,800) was hyped as the revival of the venerable C12, but the only thing these mics share in common is probably the shape and the 6072 tube. AKG abandoned the original CK12 capsule decades ago because of the difficulty and expense involved with manufacturing these gorgeous-sounding capsules. The modern CK12, which confusingly shares the

same name as its predecessor, uses the same mechanical principle, but shares none of the sonic majesty that has given legendary status to mics employing the original, such as the Telefunken Ela M251.

The C12VR is a dark-sounding mic. I wouldn't say that it's woolly, but it definitely has no sparkle. What it does have however, is a nice even tone and a velvety warmth. It really sounded good on everything we recorded with it, but it did leave me wanting to EQ in some high end. It really translated the full range very evenly, which would lend itself to EQ'ing, in my experience. It's a solid workhorse that was really good in each instance, but that price is pretty damn steep. If for some reason you've gotta have this mic, get it on eBay or something.

The AT4060 (MSRP \$1,499/street price \$1,099) was a surprise. It had some grainy high mids that really stuck out and gave some of the vocals some presence. It was a bit brittle on acoustic, but was very pleasant on piano. It definitely is


### "Some day" has finally arrived...



### New Active Nearfield Monitor

The new BM5A delivers legendary Dynaudio Acoustics performance at a price unheard of for this class of monitor. Our engineers have redesigned and fine-tuned the BM5A according to the latest Dynaudio Acoustics technology, putting a new face on the renowned BM Series.

If you've wanted to upgrade your studio monitors, you can now own some of the world's best selfpowered monitors and never say "some day" again.

























For more details contact your dealer today or visit www.dynaudioacoustics.com

not a mic that translates low end, and the hype in the high mids can betray some situations, but it had a cool texture to it. However, the mic that I was using had a pretty atrocious noise floor. I would hope that this is an aberration, because otherwise with product standards like that, A-T will never shed its "prosumer" image.

The **BLUE Cactus (MSRP \$3,299/street price \$2,499)** was an enigma to me. BLUE has the philosophy of having each of their mics have a really colored sound. Well, this one is colored really dark. I mean, woolly, even. It had a really fantastic low-end response, but this is not a mic to use if you want presence. With a peak at around 5kHz and a steady rolloff from there, this would be a great mic for horns or any application you might prefer a ribbon mic on. It worked OK on the male vocalist, but was not happening on the female. It was way too dark for my taste on acoustic, as I like to have some bump somewhere between 8 and 12kHz in that application. Forget about the piano. It is really cool looking and comes with a bad-ass BLUE anvil case. It also uses the lollipop system, so you could try other capsules on it.

The **Brauner Valvet (MSRP \$3,200/street price \$2,400)** was nothing short of awesome. It sounded great on everything. This is their more moderately priced tube mic, and it really had a sparkle on each voice or instrument, combined with a terrific grain and the perfect amount of sizzle. I could definitely find myself using this mic a lot. In fact, I would really like to start seeing Brauners become as ubiquitous as some of the more stalwart brands, like AKG and Neumann. This mic is definitely a new classic, in my opinion. They also win the prize for coolest new design in a shockmount.

Now the Manley Reference (MSRP \$3,000/street price \$2,700) is a very nice mic with a lot of character. Even though this mic has a fixed-cardioid pattern, it really has a great grain and presence on each voice and instrument. It really made the acoustic and the vocals cut and sizzle. Its big brother, Manley's flagship mic, the Gold Reference (MSRP \$5,500/street price \$4,950) has a different capsule — designed by David Josephson — and a fully sweepable pattern. This is one of the most open sounding mics I've ever heard, without having any hype in one area or another. In a situation where you want to capture a breathy performance, but you might get too much sibilance or harshness from the boosted highs of a C12 or a Ela M251, this would be the perfect alternative. Not as grainy as the black Reference mic, it still has a terrific presence on acoustic and piano, with a flat response that seems to extend well beyond where most mics start to shelve around the 12kHz region.

The **Microtech Gefell** owes its lineage to the legendary Neumann UM57. MTG, which is essentially modern day Neumann Gefell, uses the PVC based M7 capsules that I spoke about when discussing the U47. I found this mic to have all the same warmth and fullness of the UM57, but it was surprisingly dark. My understanding is that this is because of RF filters that the manufacturer has added to the preamp, and that there is a mod that can be done to bypass the filter and open up the top end. However, as is, it is much like the C12VR. It responded great to each voice and instrument, but I really wanted to add some high end to it to get it to pop more. This is another well-respected mic that is likely to attain classic status, but to anybody who buys it, I suggest doing an Internet search to find out how to bypass that filter.

Now the MXL V76T (MSRP \$299/street price \$199) is the least expensive of all the mics I've tested. It's actually pretty musical-sounding and has a cool grainy tube-condenser vibe to it. It's definitely hyped in the high mids and adds character to the vocals, but its mid-range presence seemed tinny on the acoustic. And the mic just did not translate the low end effectively at all on the piano. My concern with this brand, as with many of the OEM Chinese brands, is that consistency is not terrific from one mic to the next. As well, just as Eastern Bloc mics suffered from problems over time because of substandard materials, we have yet to see how these mics will hold up in five or 10 years time. Most of these brands are using all the same parts from a handful of manufacturers, and from everything I have read from people who have visited the plants, the tolerances don't exactly meet the same standards of most Western manufacturers. But at prices this cheap, you might not care if it lasts.

And last, we have the **Soundelux E49 (MSRP \$3,750/street price \$3,325)**. This is based on the Neumann M49, and uses the same K47 style capsule as the Soundelux E47. This was a terrific sounding mic, although it lacked some of that airiness and sizzle of mics like the Manley or the Brauner. It had a very neutral but warm sound. It was one of the most even-sounding mics on the piano. And while it didn't have that ring or brightness to it, it gave a great representation of the acoustic. It had a nice fullness on the male vocal, but I didn't care for it on the female. I wanted to hear some of her breathiness and it made her sound a little boxy. This would make a great utility tube mic, but there was nothing magical about it for me.

Thus ends the hunt. Now go forth and rock.

J.J. Blair is a Grammy winning producer and engineer, based in Los Angeles, where he works out of his personal studio, Fox Force Five Recorders. He is not now, nor has he ever been, a subscriber to Honcho.

Industry-leading Expert Sales Staff

Huge Selection of the gear you need

Sweetwater

music technology direct

Amazing prices that can't be beat

Award-winning Tech support

# THE BEST OF EVERYTHING

But don't just take our word for it...

"I was pretty cynical about how good you guys were until I made the call. Now I'm HOOKED!"

- Ben Van Zee

"Your Internet ordering system is very good!"

- Richard Haynes

"I am so impressed with the response time and the service I've received since buying my gear"

- Lisa Brady

"You guys rock. You're the total package. When I have questions about pro audio and recording, I give you a call."

- Kenneth Cubala

"Best price, support & delivery! What more could I want."

- Bobby Diamond

Read more real customer quotes online at www.sweetwater.com!



**CALL SWEETWATER TODAY!** 

(800) 222-4700 www.sweetwater.com No Minimum Purchase

Speedy FedEx Dehvery • Most Orders Ship Same Day

**World Radio History** 

### **3 THE HARD WAY**

### YOU ARE LOUD? I AM LOUDER

Consider: the classically designed tube microphone, one modern-design tube microphone, and one electret condenser, respectively. Mix in crust metal. Let steep while Tim Green from The Champs and HMIC at Louder Studios SF does what needs to be done to harrow the BLUE Bottle, the Audio-Technica AT3060, and the CAD e100(2).

#### SONGS SUNG BLUE

Modeled after the Neumann CMV, the BLUE Bottle is, in fact, a massive tower of high-grade electronics, an EF86 tube, and transformer. An interface at the top is compatible with an array of BLUE capsules of different patterns and recommended applications. The stock capsule, which ships with the BB is the B6, a large-diaphragm cardioid with a dual backplate. I also tested out the figure eight-patterned B2. BLUE calls this the "vintage capsule" and suggests that it resembles a classic ribbon mic sound with the soft high end, aggressive midrange, and proximity effect the old ribbons are prized for.

Returning from *EQ* central to the waiting guinea pigs, er, band . . . I immediately put the BLUE Bottle into service. The BB, with B6 attached, found itself facing the business end of a Sunn Model T powered 4x12 cabinet. It was then subjected to 122 decibels of

brutality courtesy of crust-metal experts, Dystopia. And I might add: the amp was only at 4! The 9610-power supply has, in addition to its tube-saving soft-start feature, a polarization switch. This lets you either pad the Blue Bottle to handle higher spl's or to add extra gain when needed. With the switch set a -4dB, the mic handled the glare or the Sunn quite gracefully. It retained a good amount of resolution while still conveying the power of the amp. This mic works well under pressure, which is not always the case with large diaphragm condensers.

#### DAY TWO: CAP'N'S LOG

OK, first things first on Day Two: On the included literature with the AT3060 is a claim to the "warm classic tube sound," but, curiously enough, the type of tube is not divulged at any point on the sheet. I suppose we'll just have to trust that there is some sort of tube in there, although, by the sound of this mic, that would be a pretty big leap of faith. Another AT3060 curiosity is the absence of a power supply. The aforementioned phantom tube runs, conveniently enough, on phantom power. The capsule is of the cardioid condenser type and comes with a shockmount compatible with many of the newer AT large diaphragm condensers.

In addition to servo-head amps and a transformerless output, the supercardioid CAD e100(2) employs a somewhat unique system combining phantom power with two internal 9-volt rechargeable batteries to serve the current-hungry, high speed op amps in its amplifier circuit. According to the accompanying literature, these op amps tap into the reservoir of power to handle transients with maximum efficiency. Unfortunately, as we all know, efficiency is not always a prerequisite for musicality. The e100(2) also comes with its own shockmount.

Now: a battery of tests, the likes of which had not been seen since the space race of the 1960's, although it is not known whether NASA conducted its trials using an acoustic guitar, a drum kit, and a singer. If they had, they may have made it a lot farther than the moon. At any rate, the mics were all run through modified Trident 65 preamps. This not only served as a known constant, as all channels were fitted with Panasonic hfs electrolytics and TLE2071 op amps at the same time, but also served as a sort of real world scenario: the price of the AT or the CAD would likely be within the budget of a Trident 65 owner. This would also demand performance of all three mics with no support from a superior preamp to fall back on.



### **MOBILE HOME**

Eight combo jacks (XLR or 1/4") all with phantom power let you connect 8 mics

Each mixer channel has 4 bands of parametric EQ and compression

USB 2.0 connectivity lets you drag and drop files to your computer

Pitch Fix let's you easily correct out-oftune vocal tracks

The AW1600 plays back 16 tracks at a time, has 144 virtual tracks and includes a 36 channel mixer with two system effects all based on the 02R96

The built-in CD recorder and 40 GB hard drive let's you store and master as many songs as you want





PROFESSIONAL AUDIO WORKSTATION

The AW I 600 is a complete professional mobile recording studio. It has everything you need to record, mix and master your songs to the built-in CDR in one portable and rugged package. It's also designed to do one thing and one thing only—be the best multi-track studio possible. So you never have to worry about IRQ settings or OS crashes.

The eight transparent/low noise mic preamps, 36 channel 02R96-based mixing engine with 4 bands of EQ and compression on every channel, even the unique Pitch Fix algorithm to correct the pitch of out-of-tune vocals are all built into a durable metal chassis that's road ready and Yamaha tough. You're always ready to pick up and go anywhere you want to record. And, of course, the AW 1600 is the perfect centerpiece of a home studio.

So whether you never leave the trailer park or are always on the road collaborating with friends and recording live events, the AWI 600 is the perfect mobile/home studio solution.

TOTALLY RELIABLE, EASILY PORTABLE, COMPLETELY PROFESSIONAL



On acoustic guitar, the BB, outfitted with the B6, converted sound into electricity — and then sound again, in a beautiful and graceful manner. The mids and high mids were well defined and the low end was full but not boomy or loose. There was an even, smooth frequency response with more sparkle than was audible if you were sitting in front of the guitar itself. The only shortcoming arose when a Klaus Heyne modified U-67 burst onto the scene. Its low mids were a little less murky and the sound was a bit more open in general - so maybe an unfair comparison, but with the prices being fairly comparable it seemed appropriate. The B2 capsule behaved similarly, but produced a less muddy low midrange and, obviously due to the figure-eight pattern, a more spacious sound. The CAD conveyed a decent high end, but with a honky midrange. Although the AT handled the low mids better, the midrange was even more unruly and abrasive. The AT had less low end than the CAD and a generally thin, anemic sound. The chances of a tube actually residing within this mic are beginning to diminish.

The next trial was by drum and air. The three test mics and the rogue 67 were positioned about five feet from the drum kit. In this case the CAD suffered from a murkier, less defined low midrange, but handled the low end more firmly and generously while making the ultra highs shimmer in a manner befitting a mic in a much higher tax bracket. Again, the AT faired better in the low mids, presenting a much less clouded picture of the room and the drums therein. There was much more high midrange to be found in the AT, making for a somewhat gritty sound. In the unfair comparison department, the BB, armed with the B6, blew

away the competition to the extent that all other mics in the studio were summarily thrown in the garbage. This included the once cocky U-67, whose low mids were less defined than the BB and whose magic elves delivered less high-end sparkle. It was by a thin margin though.

#### LOCAL VOCALS

After the rash decision was reconsidered and the remaining mics were fished from the trashcan, the final and most brutal test was initiated: the vocal test. There is nowhere to hide, nowhere to run, just the naked, human voice in all its frailty. Some mics can mock even the most accomplished chanteuse, while others with more compassion will guide and coddle even the lowliest "vocal stylist".

Here the stakes were raised and each mic was routed first through a Universal Audio re-issued 610 and then a "revison F" UA 1176. The CAD was a little lacking in the low end and the midrange sounded a bit canned, but again, the high end excelled and gave the sound a nice shine. The AT supplied even less low end and rendered an edgy, aggressive midrange. The B6 piloted BB landed a smooth, defined mid and hi-midrange that was not too aggressive, but still very present. It had a nice body to it with no unseemly peaks to be found. In a photo finish, the BB again nudged past the U-67, although with the B2 capsule fitted the race would have run more favorably for the 67. The B2's midrange was a little too gritty for my tastes — at least for this particular singer.

### NOT-SO-QUICK PICKS REA R92 Ribbon Mic

re never owned a ribbion mic. I've borrowed them. I've been able to use some from well-stocked mic cabinets in nice studios. And I ve used the Coles 4038s, Royer 121s and 122s, some old RCA mics, Beyer M160s - you know, the usual suspects. I had never tried any of the AEA ribbon-mic series so I was excited when I got a hold of the new Tylenol capsule shaped R92 It's 7 inches long and 2.5 inches in diameter and surprisingly only weighs 2 pounds - pretty light for a ribbon mic with the large ribbon geometry An RCA 77 is about the same size and weighs eas ly twice as much The C" ke integral shockmount suspends the mic from rubber coated elastic bands and the mic stand attachment though plastic is sturdy enough, making the whole shebang very easy to maneuver into position on a mic stand

I also had a perfect session to try this new mic out on Singer/songwriter Peggy Honeywell (Galaxia) writes qu'et old-style

folk music that would be at home at the Grand Ol' Opry circa 1948 She plays a steel string acoustic guitar and a banjo and prefers to record herself singing and playing and not to overdub. I thought the smoothness of a ribbon just might work. The AEA R92 needs a lot of gain. The manual says it needs 60-65dB clean gain" to get good levels on anything with a low level source Peggy sings and plays very delicately and quietly so I reached around for a good preamp. I had been using the John Hardy M2 solid-state pres a lot then so I put the mic in and routed the output to a Summit DCL 200 tube compressor for an additional gain stage and maybe a ittle peak taming and into Pro Tools While the John Hardy was quiet enough, it didn't have enough gain — I found myself making it up too much at the compressor and adding a good amount of noise it could tell the mic sounded good though. The next thing I reached for was a 1956 Berlant Concertone Series 30 preamp that I got on

eBay This amp had been modded a bit with balanced XLR ins and outs and was very clean Tons of quiet gain - perfectly fit the tone of the recording | put the mic about a foot away from Peggy's face slightly tilted up. Her voice sounded smooth and warm — exactly what we were looking for I put a pair of AKG 452s through the John Hardys on her guitar to get a clean stereo guitar sound and was amazed at the way the AEA R92's pattern rejected the guitar Phase issues were easy to deal with and the recordings sounded great

Next I had a piano overdub to do for Helene Renaud's band Beam i have an old upright grand and I took the front cover off and put the AEA R92 horizontally facing the middle of the strings about a foot away. This time I used a Millennia HV3D mic pre with the +18dB gain switch pushed in The super-clean mic pre and the relatively quiet R92 performed perfectly for what we needed



for the song. A mono, chordal accompaniment that felt smooth and present with a healthy low end — exactly like the plano sounds men you stick your head in it.

We had some flugethorn overdubs to do later and I knew that the AEA R92 would some in the situation. Ribbon mics are made for horns. Using the same bath — Millennia HV3D pre through the Summa DCI 200 compressor — the mic sounded lantastic. Two or

Nor was I moved by the supposed enhanced proximity effect boasted by the capsule's literature.

#### AND THE BEATINGS GO ON

Clearly the BB stood head and shoulders above the other contestants, but this is like entering two obese satyrs with exhuma in a Miss America contest. These mics were simply out of their league, so another battery of tests was administered. I've always been a fan of Audio Technica; from the AT25 to the 4033 (not to mention some excellent headphones) they consistently deliver the goods well under budget. So I felt I owed a second chance to this 3060, their new, mysterious offspring and, while I was at it, its flat-faced cousin, the e100(2).

The pair went up against the same drum kit, but this time with the benefit of the UA 610 and under the watchful eye of the old standby, the AT 4033. Again both mics failed to make their mark as the 4033 delivered a big, solid low end with mellow mids and shimmery highs, while the 3060 lacked body and sparkle and suffered from the same boxiness and murkiness that the e100(2) did.

The acoustic guitar returned for the next test. Here the e100(2) brought a little warmth via a bigger low end and smoother high mids while the 3060 was stuck in the mud of its own murky midrange and overall canned sound. The e100(2) actually held its own against the 4033 bringing a little more body and smoothness to the guitar, if not as much high-mid detail.

At this point I decided no amount of testing was going to save the 3060. The case may be that the alleged tube inside this thing is actually a plastic tube filled with 741 op amps. Being a big AT fan, I really wanted to like this mic, but I doubt I could find a place for it in my studio. At half the retail price of the 3060, the e100(2) was not too

shabby at all. If \$300 is at the higher end of your budget I would consider this mic.

But obviously the big winner here was the BLUE Bottle armed with the B6 capsule. The only real shortcoming was the massive size of the bottle coupled with the limited maneuverability of its capsule. Despite the capsule's ability to pivot slightly, I'd be hard pressed to fit this thing into any tight spaces or unusual angles.

### **LEARNING TO LOVE THE BOMB OR...**

### HOW TO STOP WORRYING ABOUT OMNIS

by Rich Tozzoli

Enough already!

I've heard all the sordid stories out there about omni microphones — they feedback, you can't get any separation with them, there's too much leakage, they're not directional. Look, while choosing the right mic is never easy, don't just blindly reach into that closet for a cardioid. Omnis can help you make better recordings — with no fear of professional suckitude.

three feet away from the beli gave us a buttery yet detailed and dynamic sound that was to die for

Life I said never Turing o vned a ribbon mic before, I needed to get some perspective on now this mic stacked up to some classic ribbons. I called a friend who has lots of ribbon mics in his studio's microphone filing cabinet. Kevin Ink at The Studio Fnat Time Forgot Lasted him if we could do some comparisons with a couple of his favorite ribbon mics. He uncovered an early RCA 44BX that was hanging from a colossal Atlas stand and a RCA77DX (from the studio in Gary, Indiana, where the Jackson 5 did at their parly demost that was similarly hoisted. I took the AEA R92 out of the plastic box that it comes with and handed it to him. "Now, why is this mic so light?" was the first big Kenn said. They must be doing something special with the magnets Indeed

We started by putting all three mics in front of his piano trame situation as mine — from controlled about a foot away from the

strings in the middle all pointed pasically at the same spot. Then we put them in front of an upright bass and finally I played some acoustic guitar into each one. He had them all going through Neve 1073s with +70dB of gain The, all sounded good and exactly like you'd expect, but each was different The 44BX was the fattest with a deep well-balanced low end but not too much detail in the highs The 77DX was noisy and had smooth lows but an annoying high-mid chirpiness. The AEA R92 had the cleanest, smoothest, most even mequency response but didn't have the expansive low end that the 44BX had

Kevin said, "The R92 had more highs and less lows than the 44BX. The high detal was very flattering. All around I'd say that the R92 is a more useful mile than the 44BX — definitely more than the 77DX. It is the nown frequency response than it is bother than most vintage ribbon. For all around usability — especially for the price. But still gotta have the 44 for sax."

He suggested for a final test that I try it out on an electric guitar since this is where ribbons also excell velusori Royer and Coles ribbons on amps before and been very happy with the results — so when I plugged the Tele into the Deluxe I was prepared for something nice, but what I got was fantastic Putting the R92 a little off axis, about 18 inches away from the speaker resulted in a deep, creamy presence without the normally irritating 3.5k brain drill this combousually exhibits

But I wanted to test the inherent figure eight pattern that this michas so I turned the mic around so the back lobe was facing the speaker and I put a reflective piece of plywood leaning on a stand about three first in front of the amp so I could pick up the reflection in the front lobe of the michalter moving the wood around to get the phase to be interesting. I was aurent to be interesting, I was aurent to be interesting, I was aurent to be interesting. I was aurent to be interesting, I was aurent to be interesting. I was aurent to be interesting, I was aurent to be interesting. I was aurent to be interesting, I was aurent to be interesting, I was aurent to be interesting.

coming directly off the speaker I should have been doing this a looooninggg time ago

To sum it all up, this microphone exceeded all expectations that I had The versatility the design, the oscillent wind-blast protection, the reduced proximity bass boost, the clean, the even frequency response, great high end, and very affordable price make this a must have for anyone looking for a real ribbon to add variety to their sound or to replace some finicky vintage mics MSRP \$900

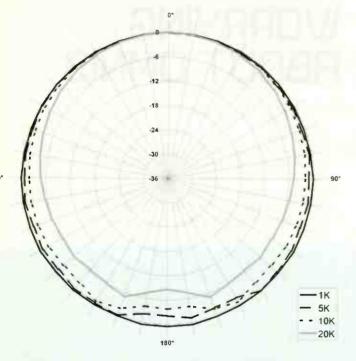
- Monte Vallier

Pluses Smooth frequency response with detailed high quilit, ight eight and easy maneuver on a stand great mind-plat profession at least or an easy.

Minuses Normalis of Centum in 60 to 0081, microstand connector is plastic, elastic bands to ding reconstallookmount man be a weak point eventually

#### **TELLING YOU WHAT YOU ALREADY KNOW**

The basic design of the omni microphone is such that it captures sound in a full 360-degree, or omnidirectional radius (see Figure 1). Unlike cardioid, hypercardioid, or supercardioid mics that reject sounds from the side and rear, omni's record that space. While you may be thinking, "I was taught to always minimize leakage", guite often that 'leakage' is useful ambience. For example, when recording drums in a good room, I will often use a pair of omni mics as overheads or ambient mics. The room tone will often add life and depth to drum recordings. so why 'reject' it? Certainly, the better the room, the better the sound, but it also helps me minimize how much reverb I add in the mix stage. Try it for yourself and you'll explore a whole new sound.



Another interesting fact about many omni microphones is that they can handle very high sound pressure levels (SPLs). As two of my favorites, the DPA 4007 microphone can handle up to 155dBs before clipping, and the Earthworks TC30K can take up to 150dB SPL. This lets you place them very close to a source without worrying about overloading — great for the aforementioned drum overheads, kick drums, or cabinet mics on electrics guitars. So go ahead and place an omni in front of a loud source — they can handle it with ease.

#### PLACE IN SPACE

Speaking of placement, another benefit of omnis is that they don't suffer from proximity effect (the boosting of lows as you get closer to the source). This simple fact lets you place them closer to an instrument or amp if you choose to — therefore capturing more of the direct sound. If you want more ambience in the recording, just move the mics farther away from the source.

On live recordings, I often use a pair (or more) of omni mics placed out in the audience to capture the vibe off the stage and PA system. Often referred to as a 'spaced omni' approach, this delivers me plenty of left/right separation and provides the 'natural' feel of a recording — instead of just a dry mix with artificial reverbs. Sometimes I place them out with the Front of House (FOH) console. If that distance is too far and slapback occurs when raising the tracks in the mix stage, simply nudge them back in time. That allows

you to create the exact distance you want the listener to hear - or feel for that matter.

#### THE DEAL

Omni microphones tend to have very small capsules, which are quite simple in design. This provides a cleaner, more dynamic sound with a nice, flat, extended low-frequency response. The pair of Earthworks QTC-1s I own have a listed frequency range from 4Hz to 40kHz. These work great on acoustic instruments of any kind; bass, piano, strings/woodwinds, and especially acoustic guitars. Working with the late great engineer David Baker, we recorded Al Di Meola's vintage 1930's Martin using a pair of Schoeps cardoids in an X/Y configuration at the soundhole, with the Earthworks omni's set about four feet from the guitar and four feet apart. The omnis, when mixed with the X/Y mics, added a beautiful natural sheen to the instrument and really opened up the sound. Think beyond mono, Grasshopper. . .

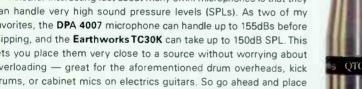
Directional microphones are also more sensitive to wind/pop and handling noise than omni mics are because of their larger

diaphragms. This led me to experiment with using an omni mic on vocals. I placed the mic pointing straight up at about the height of the singer's chin, so the voice would project into the space just above the tip. We liked the sound so much we used it on every track on the record — without using a pop filter. In capturing the singer's guitar (world/flamenco guitarist Hernan Romero), I used a pair of QTC-1s, with one pointed at the neck/soundhole position and one placed down by the body of the instrument. Panning each at the 3 and 9 o'clock position, they delivered a warm, punchy and "real" sound - exactly what the artist was seeking. Distortion, or lack thereof, is another positive characteristic of omni microphones. Flamenco guitarists can be very transient, and omni mics with their small diaphragms can handle the spikes and SPL peaks amazingly well - with no distortion.

Good omni mics can virtually eliminate the need for EQ, since their response is so smooth and accurate. On a recent hi-res recording up at Clubhouse Studios in Rhinebeck, NY, engineer Paul Antonell and I used four omni mics (stereo DPA 4006s and Earthworks QTC-1s) in the main room to capture the surround tracks. It was 11 pieces playing together live; a string quartet, several woodwinds, percussion, Peter Primamore on piano, Tony Levin on bass, Jerry Moratta on drums and Ciele Minucci on guitar. We placed the mics by finding the sweet spots in the room, and then simply went with our instincts. Panning the DPAs into the front left/right and the Earthworks into the surrounds, it feels like you're sitting in the middle of all these great musicians. Also, the percussion (in isolation) was recorded with simply a pair of overhead omni's - providing excellent transients and overall sound.

So if you've got an omni mic, or two, in the closet, and you've hesitated in using them, fear not. For a clean, clear, open sound, you simply can't beat the omni.

Pluses: Extended low-frequency response, can handle high sound pressure levels (SPLs), captures sound equally in a 360-degree field, no proximity effect, great for ambient room/live miking.





# Over 100 Grammy®, Dove, and CMA Artists Trust Their Sound To ADK.



"After hearing the TT, I was not surprised that Johnny Matthis and Gladys Knight as well as Mr. Charles, selected two of the TT Valve Mics for their vocals. That the TL Decca Tree worked so well on Ray's Steinway Grand was a nice bonus! But what surprised us the most was how many uses we found for the original Model "S". From Guitars to Drums, Horns to Violas, ADK Mics were everywhere on the "Genius Loves Company" CD. Most mic companies give you one or two good mics. With ADK, you get an arsenal!"

-Terry Howard, Multiple Grammy® Winner: Ray Charles, James Taylor, Michael McDonald, Gladys Knight, Barbra Streisand, Willie Nelson, Duran Düran, Merle Haggard, Ellis Hall

"I used the ADK TC microphone to record vocals for one of my artists I usually use a Neumann® U87 or a Telefunken® 251 on. It blew me away. I love the "proximity effect" of this microphone. The body of the sound, the presence in the midrange, the smooth top end; I couldn't believe it! If this is any indication of the quality of the rest of the ADK line, you have a serious hit on your hands!"

–Bob Rosa, Grammy⊚-Winning Mixer/Engineer: Whitney Houston, Mariah Carey, Ednita Nazario, Paulina Rubio

"The Vienna is an absolutely beautiful sounding microphone! It has all the warmth of a rare vintage mic, but adds a slight presence boost in the high end that just screams 'expensive'! A producer could have a closet full of ONLY ADK mics, and still be ready to record ANY session in ANY style! How many mic manufacturers can say that?"

-Ted Perlman, Producer, Arranger, Composer: Ron Isley, Bob Dylan, Burt Bacharach, Young MC, Chicago, Kellie Coffey

"ADK Commemorative Tube Mics are a Gas! We used them with the Cincinnati Pops Orchestra and our Vocals Really Soared!!"

-Tim Hauser, Vocalist, Manhattan Transfer

"I've now used the ADK Model "S" on almost everything including vocals, guitars, and drums. They remind me of very expensive German mics I have tracked with before."

-Adam Kasper, Producer/Engineer, Cat Power, REM, Pearl Jam, Soundgarden, Foo Fighters

ADK has a strict policy regarding endorsements and testimonials All web or advertised comments or use of pnotographs are unpaid Telefunken and Neumann are Registered Trademarks their respective companies and have no relationship to ADK Microphones Grammy is a Registered Trademark of the Grammy Foundation

### THE NEW GENERATION OF ADK MICS HAS ARRIVED!





First in Affordable Retro-Sonics. sm

800 NE TENNEY ROAD SUITE 110-215
VANCOUVER WA 98685-2832 U.S.A.
TELEPHONE. 1-360-566-9400
FACSIMILE: 1-360-566-1282
www.ADKMIC.com Into@ADKMIC.com

### NOT-SO-QUICK PICKS

### THE SE TITAN, SE 2200A, SE IAST, SE 2A, SE 3ST

Everyone is looking for great sounding, versatile mics that don't break the bank or cost so much that you're afraid to use them in certain applications. The SE Electronics line of mics may be the answer.

I got a number of SE Electronics mics from the factory to try out. I decided to incorporate them into my everyday work rather than just testing and comparing. I've been working on recordings for a couple different bands that feature female vocalists and organic, natural instrumentation. A problem I've always had is finding the right mic for quiet, intimate female vocals. I don't have access to a mic closet with all kinds of old tube mics, so I have to go with what's available. I have access to a **Neumann TLM 103** that I've been using a lot for vocals. For male vocals it sounds OK. It's definitely not ideal for female vocals — I usually have to de-ess heavily and bump some mids to get it to sit right

Out of the collection that SE sent me, two mics were appropriate to try on the vocals of the ladies in the band Willow Willow (they have a psychedelic, folkish, pop sound — think a Beatlesy McGarrigle Sisters with beautiful harmonies where the vocal is the whole enchilada): the SE 2200A large-diaphragm condenser, and the SE Titan. The Titan is a transformerless class-A FET that's kind of oddly bulbous and stubby. I put the SE 2200A up first. It comes with a sturdy shockmount that reminded me of the Neumann mounts. I've been using a Millennia HV 3D set of pres that I've absolutely fallen in love with. This preamp is so clean and powerful. When you turn the gain knob, each of the 1.5dB steps gives you a warm whoomp of gain that is very satisfying indeed.

Anyway, after the Millennia pre comes the **Summit DCL 200** tube compressor. This box goes with me everywhere. I love how this compressor sounds in cahoots with the clean power of the Millennia. After all the beauty in the signal path, we end up in Pro Tools. Whatever.

I had one of the ladies do some takes with the SE 2200A and we stopped and listened. It sounded a lot like the TLM 103 - a bit of a push around 6.5-7kHz — so I had to put a de-esser on the track to make it work. It didn't exhibit the same lows as the 103. It was a tiny bit thinner. I took down the 2200A and put up the SE Titan. The Titan looks kind of cool with its large ball of a windscreen and space station-like shockmount. The mic is kind of heavy, but the sturdy screw-on mount does a good job. It's not too bulky either. I had the Titan going through the same path. We did some more takes and immediately noticed the difference. They couldn't explain why, they just knew the mic sounded right. When a singer is comfortable and likes what they hear in the phones, you know you have a good chance at getting some good work done. It was smooth and present from the high mids on up to the delicate highs. The roundness of their voices was also captured well. I was able to take the de-esser out of the chain. We finished tracking with the Titan that day and have used it on each vocal session since. The Titan is a bit pricey (around \$1,250 street) compared to the SE 2200A (around \$340) but worth comparing to other mics in the range. The SE 2200A is definitely worth hearing. For the price it nearly sounds the same as the Neumann TLM. 103, which costs more than twice as much.

#### THE SMALL-DIAPHRAGM CONDENSERS

I needed to replace some nylon-string acoustic finger-picked guitar

on one of the Willow Willow songs. A perfect time to audition the two stereo pairs of mics that SE had sent me: the **SE 1ASTs** and the **SE 3STs**. Both of these are matched stereo pairs. The SE1As come with a nice wooden case that has a couple of clips and a stereo-bar stand mount. The SE 3s come in a flight case with clamp-style shockmounts and a stereo-bar stand mount.

I mounted the SE1A pair in a stereo fashion with one pointing at the neck/body connection and the other at the back of the sound hole. It was pretty easy to get the mics into position. We recorded a take while their singer was warming up. I had the mics going through the Millennia HV 3D pres and decided to soften the attack a bit with Avalon SP747's super transparent compressor. A very clean path indeed! I usually use my set of old AKG 452s in a situation like this. I'm very tuned into what they sound like. They are my benchmark. The SE1As sounded bright — a bit too bright for the nylon strings. The highs made me think that there was a lot of detail I've been missing with my 452s, but I'm not sure that's a good thing. I took the SE 1As off the stand and set up the SE3s. They are quite a bit larger than the SE 1As. Actually, they seemed a bit large to be so-called "pencil mics". They have a handy switchable low end roll-off (-10dB/octave starting at 120Hz) and a -10dB pad. Very useful. The shockmounts are OK but I have a pet peeve with cheap shockmounts. Let me just say that they are passable. The clothespin clamp fell apart the first time I used it. It was easy to fix and with a little sensitivity I've been able to keep it together since. They should also include stand clips for tighter positioning purposes.

After a few more warm-up takes using the SE3s through the same signal path I was sold. The SE3s had a heft and a warm low-end presence that was not there with the SE1As. The highs were pleasing and detailed without being annoying or brittle like the SE1As. I was impressed. My AKG 452s sounded dark and distant when compared. We finished the session with the SE3s on the stand

The next day I recorded some percussion overdubs for a friend's demo. I brought the AKG 452s, which are my standard for light stereo percussion (tambourines, shakers, and bongos), the SE3s, and a pair of SE2A Multi Capsule small-diaphragm condensers. These guys have switchable capsules that come in the case: a standard set of cardioid, hypercardioid, and omni. They also come with the same shockmount that the SE3s come with. I was curious to see if they sounded any different than the SE1As.

I went with a pair of **Brent Averil 1272** pres through a Summit DCL200 of course. The SE2As in cardioid sounded just as bright as the SE1As. Not such a bad thing with tambourine. The omni capsule sounded good but brought too much of the not-so-pleasing reflections into play. I didn't like how they sounded on the bongos: a bit thin and boxy.

The SE3s went up on the stand next. With the same path, but a little less gain, the SE3s sounded great. I had the percussionist stand about 2-3 feet away with the tambo and the shakers and the sound was perfect for the track. The depth of the stereo field, the tight low mid presence on the bongos, the tasty highs without being brittle on the tambourine, and the "shhhh" of the shakers all worked very well I didn't even bother putting the AKGs to the test

If I had more time I would have loved to try all these mics out on a full drum kit recording. I can imagine that the brightness of the SE1As and SE2As would be great on hats and as room mics and the SE3s would be grand stereo overheads. I bet the




trademarks of Avid Technology, Inc. or its subsidiaries or divisions. All other trademarks are the property of their respective holders.

Digidesign ICON, and Pro Tools HD Accel are trademarks or



Big things often come in small packages. Like D-Command, the newest member of the Digidesign ICON tactile worksurface family. Packing amazing control and ICON-exclusive Pro Tools functionality into a compact console, D-Command puts you in command of your creativity.







Visit wave depictures to be 1000 for 1000 powers when 1000 for all and the 20-year In-

Intuitive, touch-sensitive console control • Pro Tools | HD Accel DSP and I/O resources • 192 kHz sample rate support

Precision 48-bit mix bus • Industry's finest plug-in options • Automatic Delay Compensation • Integrated video and delivery

Total session recall • Unparalleled automation features • 200x more bandwidth than MIDI-based controllers

SE2200A would male a strong mone distributed too

At these mics will be able to find a place in your collection. They are quality, affordable mics. Apparently on the SE Electronics website you can sign up to test their mics on a loar end is and try, them out pefore you buy Be warned — our ist might not want to give them back. SE Titan Transformerless, multi-pattern class A FET (\$1,250), SE 2200A large-diaphragm cardioid condenser (\$339). SE 1AST pair small-diaphragm cardioid condensers \$380/bair! SE 2A multi-capsule small diaphragm condenser (\$339). SE 3ST pair

card old shall diaphragm condenser (\$600/pair) - Fonte Valler

Pluses Quality-to-price ratio very strong, versatile, lots of gain—these are all relatively oud mics, and they're quiet inde wooden coxes and standy aluminum if gnt cases.

Minuses: Lack of stand clips for the SE2As and SE3s, shockmount a little flaky, stereo par needs a spacer so X/Y stereo overlapping pattern can be gone.

### **RAT POLITICS**

# MY NAME IS DAVE RAT & YOU'RE HERE WITH ME NOW

Dave Rat was born in Alabama, grew up in California, and has done a few things: tested games for Mattel, tested missiles for Hughes Aircraft, and tested the outer parameters of sonic savagery with his Rat Sound dealio. Sound engineer, sound equipment designer, developer of the Micro Wedge (ratsound.com), and provider of concert touring sound for Black Flag, Red Hot Chili Peppers, Rage Against The Machine, REM, Jimmy Eat World, Bad Religion, The Bangles, Blink 182, Beck, The Cult, The Foo Fighters . . . is that enough? Cause there are a hell of a

telemarketer or any other variety of ass clown you better watch out cause you picked the wrong guy on the wrong day. Lucky for me Dave doesn't know yet what a total punk I can be so we had a fine old chat, and I present it now to you my loyal servants.

—Jason Lally

Dave Rat: Is this article about whether or not women wearing clothes affects the sound quality at a strip club differently then if she were, say, wearing more clothing at a different kind of club?

**EQ**: Yes, of course that is exactly what this is about! So what are your feelings on the subject?

DR: As much as possible.

EQ: As much clothing?

**DR**: (*Laughing*) No, no, as much feeling!

**EQ**: Let me be serious for a moment: How'd you get started in the sound game?

DR: I was hanging around a lot of punk bands at a place called The Church in Hermosa Beach. Bands like Black Flag and Red Cross would rehearse there, SST

records was basically started there. So I would record bands with two microphones and a cassette deck, in exchange the bands would get me into the clubs. That was around 1979 I think. Then from one

band I would meet another and so on until I was doing backyard parties and even building my own speakers.

I mean I had just bought a four-track recorder and I was on my way to record a friend's band, and there was this guy, Tom, that lived below the studio and he said he had some gear I could check out. I walked into his place and he had a PA set up in the living room! It was so cool. He then told me he was building some monitors to go along with the PA and asked would I like to help? He built four and I built four, and that was what I used for my first PA and also how I learned to build speaker cabinets.

**EQ**: You are a man of many talents. I understand at one point you were repairing mics for a living?

DR: Rat Sound had grown as a PA company and we were doing more and more shows, and even some installations. Then we got robbed at gunpoint, they tied us up and loaded all our stuff into my van and drove away. So we didn't have any PA gear to make any money, and my partner Brian and I had quit our real jobs at Hughes Aircraft and so Rat Sound almost went under.

So I started repairing amps and mics to support myself. I would maintain the sound systems of various Hollywood clubs as well. Also, I would go to all of the rehearsal halls and recording studios and convince them to let me work on their boxes of broken mics. I mean every studio had one. I would make a deal: two for one — for every two mics I fix I get to keep one of equal value.



lot more names I could drop . . . damn, you guys are starting to piss me off.

Anyways, he's got this funny way of answering the phone: both warm and with a hint of warning, like if you're a

# ALL OF THE WARMTH... NONE OF THE HASSLE

THE MXL V6 SILICON VALVE™ SOLID STATE MICROPHONE

Most agree the sound of a good tube microphone is wonderful. We have all heard the warmth and silky-ness that they can produce. But most will also agree that it's a lot of work to set them up, and valuable time is wasted waiting for them to heat. This, and the inevitable tube replacement reality. We also make some of the best tube mics available, like the V69 Mogami Edition, and we have a solution to these age old dilemmas.

The new MXL V6 SILICON VALVE™ solid-state microphone.

The unique design of the V6 employ's solid-state FET amplifier techniques and carefully selected components to simulate what tubes do naturally. The V6 has a sweet silky sound that until now was achievable only by vacuum tubes. We know it's hard to believe, so don't take our word for it, listen to what the experts have to say...



"We had already fallen in love with the company's products, and now the MXL tradition continues with the new V6 microphone. The mic has a classic look and solid construction coupled with an incredible sensitivity to capture the subtleties of human performance. The V6 has the full, rich sound we need to produce hit records".

Joey P and Dale "Rambro" Ramsey,

Producers of Grammy award winning artists including Ludacrls, Justin Timberlake, Jay-Z, Sean "P. Diddy" Combs, TLC, and Stevie Wonder

"Here is a mic with all the sonic elegance and qualities of vintage tube mics in a phantom powered condenser. They rocked the house as room mics, every bit as good as my matched pair of U 67's and also sounded warm and transparent on vocals. I am a fan!!!".

Joel Jaffe,

award winning Chief Engineer of Studio D Recording, Sausalito California

"The V6 easily lives up to the claims made by Marshall Electronics. It's a big sounding mic, with plenty of open top end, good dynamic response, low noise, and a warm tone. It lines up next to the V69 very well, delivering similar tone, and excellent value. I don't know how they do it, but Marshall continuos its history of delivering value-packed microphones".

Mitch Gallagher, EQ magazine

Experience the amazing tube-like sound for yourself at an MXL Retailer near you

DESIGNED AND MANUFACTURED IN LOS ANGELES, CA



Tel.: (310) 333-0606 Toll Free: (800) 800-6608 www.MXLMics.com

EQ: They would go for that?

DR: Of course, it didn't really cost them anything and in the end they had working mics that they'd written off as dead. Also, I would keep all the broken parts for later use. When I was done I would take the mics that I had earned and sell them. I was able to fix up to 20 to 30 mics a day on some days, and getting between \$100 and \$500 per mic. So it turned out to be pretty good money.

**EQ**: So then you funneled the money back into Rat Sound to keep it afloat?

**DR**: (Laughing) No I funneled it into my belly so I could eat, but that kept me alive and that helped me restart the business.

**EQ**: What about recording live shows? It can be so difficult for a multitude of reasons, what's your approach about?

DR: There seems to be two trains of

thought when it comes to live recordings. One is to try and capture the absolute best sound you can to tape. That comes more from the studio-recording point of view. The other, which I think is far more applicable to live shows, is to capture the most accurate snapshot of your subject that you possibly can. When you have the raw but accurate snapshot, you can then begin to manipulate it any way you want. That way you may not be getting the best sound, but it is UNdoctored so at least you know you're not making any steps in the wrong direction. Even when I was doing the Chili Peppers or mixing Rage Against the Machine or any band that I have done live multi tracks with, I could take the output of the tape machines, play the show from the night before and plug them back into the mic preamps, and use the exact same settings I use live except for the gain stage on the front end and it will sound like the band is right there back onstage. I can actually sound check a band without the band being there, using tape

inputs: It's the same mics, the same input levels, the same compression, etc. So my opinion is this: Go as close to direct microphone to tape, undoctored, and no EQ, though occasionally I would introduce peak limiting or some kind of protection mechanism, just to make sure we don't go over.

EQ: Which mics do you favor?

DR: I put together my optimum mic package for what I need. I can listen to a guitar rig and know what a SM 57 or Audix D3 will sound like on that rig. At this point in my career I pretty much know what most instrument/mic combinations will sound like once I hear the instrument, so I choose mics from that perspective.

But when I'm building my mic chart I take two things into account. One is the mic instrument combination that I consider optimum. Two is safety/versatility, for example I currently use an SM/Beta 91 and Audix D6. Both have assets, and I could get





In the studio, performance is everything.

Our award winning C Series mics are engineered to capture every nuance, every drop of emotion you pour out. We'll supply the mic. You bring the performance!

"People are amazed when they hear the sound of my grand piano on recordings. I tell them I used a pair of C1's and watch their jaws drop. It's just amazing to me how good they sound - needing almost no FQ!"

Steve Nathan - Session Keyboardist (Alan Jackson, Martina McBride, etc.)


"Accuracy, clarity, and smooth creamy sound describe the 13!"

Marty Peters - Recording Magazine

"The C3 in Omni Pattern got a beautiful, spacious sound that really captured the sound of my Martin D-35!"

John Gatsky - Pro Audio Review





audio-technica
 always listening.

www.audio-technica.com

away with either. I use the combination of the two to be versatile, so I can alter the sound from song to song just by using a fader rather than EQ and also as safety: If one mic goes down I can just dial the other one up. Having a single-mic kick drum go down is catastrophic to a show.

Same theory on the snare: On top I use an SM/Beta 98 and on the bottom an

SM 57 or Audix i5, depending on the drum. I really like what Audix's done with the capsule that's in the OM7, the D3, and a similar version, which is in the I5, as well as the D6 kick drum mic. That whole series that uses what I believe they call the VLM transducer sounds great. Anyway on the toms and hi-hats you will see a lot of SM/Beta 98s as part of my set up, I

love them, those mics are just great and I have not found anything that could replace them yet. I find the mics I use for live shows are convenient as well, nothing too big and I don't use any mic stands on a drum kit everything is clamped.

EQ: Why?

DR: It looks good! And it's easier to set up because the mics don't move as much so they stay in position. I can't begin to understand why a touring band would still have mic stands for drums. Clamps are much lighter, much smaller. The only thing that people might think is strange in this is that I clamp under the cymbals, but for live I think the difference between the sound above the cymbal and below the cymbal is irrelevant. Drum mics should be heard, not seen.

**EQ**: Hey, wait a minute, you helped develop the OM7, right?

DR: Well, when the OM7 was initially released, they came by the old Rat Shop and showed it to us. We try to be open to new products. We listened to it and it was a good-sounding mic. It had a flat top grille on it, instead of a round grille, it kinda looked like an oversized Beta 87ish grille. The mic had excellent feedback rejection but I knew that most bands I worked with would never use it. The feel of the shape of the mic on their lips is as important as the weight, feel, and sound of the mic. The threads were the same, so we started using the mics but with different grilles from another one of their mics. We ordered so many of them and started selling them to so many bands that Audix eventually sent us seven mics with different low-frequency tunings and the grille selection that we requested. We picked the one we lelt was best, and with some minor adjustments, that is the OM7 that you see today.

**EQ**: OK, what do you do when a musician is being an ass clown, like the guitar player can't tune his guitar but is blaming his sucking on you?

**DR**: (Laughs) How I deal with it now is very different than how I dealt with it in the old days.

EQ: Gimme a good one, new or old!





## ... NOW YOUR HOME CAN BE ONE OF THEM.



#### OMEGA DESKTOP RECORDING STUDIO™ INCLUDES:

Steinberg® Cubase LE®— Multi-Track Recording Software

Lexicon® Omega — 8 Input x 4 Bus x 2 Output USB I/O Mixer

Lexicon® Pantheon™— World Class VST Reverb Plug-In

More than 30 years ago, when Lexicon invented digital reverb, most recording studios were multi-million dollar rooms occupied only by famous rock stars and big record labels. And while Lexicon still lives in that rarified air of stardom with the world's most sought-after reverbs, now you can find us a lot closer to home.

Now Lexicon brings you the Omega Desktop Recording Studio, a completely integrated recording system with everything you need to transform your computer into a full-on professional 24-bit digital studio, all in one box. In addition to Steinberg Cubase LE® recording and production software, you'll get an 8-input, 4-Bus, 2-out-put USB I/O mixer with inserts, instrument input, MIDI I/O and complete metering and monitoring functions. Record up to 4 tracks at once from 8 audio sources, and mix up to 48 audio and 64 MIDI tracks almost anywhere...with the lush, exquisitely rich reverbs that made Lexicon famous in a VST version of Lexicon's Pantheon® reverb plug-in.

Pick up an Omega Studio at your Lexicon Pro dealer today, and discover for yourself why that famed "Lexicon Sound" has been on the majority of hit recordings

since 1971 Who knows? Maybe the next one will be yours.



#### COMPLETE RECORDING SOLUTION

DR: Okay, once upon a time there was this up-and-coming band, the house was packed, there was no monitor engineer, I was mixing front of house and monitors from the back. The singer had broken the top off the grille of an SM58 but I didn't know it at the time, as I couldn't see the stage. All of a sudden I hear the singer of this cheesy rock band in a whiny voice say ... "oh Mr. Soundman? We have half a microphone here ..." He was being a real ... umm. ...

EQ: Dick?

**DR**: (Laughs) Yeah, he was less than friendly. I'm thinking, "half a microphone what does that even mean?" I get up to the stage, put the new mic on the cable, and hand it to him. Before I am five feet away he starts to taunt me again . . ."

Thank you Mr. Soundman . . . about time, Mr. Soundman and on and on." By now I'm furious. He broke the mic, it hadn't stopped working, and he's abusing me as I

plow through the over-packed room to help fix things.

Well, that was just around the time that SPX 90s had come out, and as soon as they started the next song I switched over to 100 percent octave-up pitch on the vocals. This was through the house only, so he wouldn't hear it. He played the next few songs singing like Minnie Mouse. I was trying to keep a straight face but it was so funny.

At this point in my career I introduce myself to the band, make sure they know who I am, and what I plan to do. At this point I wouldn't work with anyone who was abusive. The bands know that there's someone out there who's going to work his hardest to make them sound good but it's an 'I respect you, you respect me' kind of deal. And if anyone is acting overly unprofessional muting the mic is always an option.

**EQ**: OK, Dave, let's say I'm a new engineer and I finally feel ready to buy some gear. I don't want to make a mistake, I just want to have good utilitarian workhorse mics. What

do you suggest? This is a four-piece touring rock band with five thousand dollars.

DR: Alright, first you gotta buy an SM 91 and a D6 for the kick drum. For the snare top, maybe a 98 or 57. You gotta have four SM57s cause everybody's gonna want 'em and they're great utility mics. Tom mics, three SM98s would be my choice. Vocal mics, love the OM7s. Gonna buy three of those because they can get loud and they don't feed back nearly as much as other mics. I will also use those on quitars at times. Bass quitar mic, I again would use an SM98 (the best bass mic I have ever used!). I don't buy into the expensive tube DI's, except for looks and if it makes the bass player happy. Sound-wise though, come on! Throw in two or three other mics that make you happy just to have some diversity and any condenser whose model number is not a multiple of the number nine and you should be fine. All told you could put together a fantastic mic package like this for around \$4,000.



# It sounds like me

"I never realized the difference an uncolored mic pre could make to my sound. When I listened to my recording using the HV-3C it finally sounded like me..."

C. K. Talbot - musician/engineer



Optional analog-to-digital converter available. 192 kHz PCM and 2X DSD



Millennia Music & Media Systems

www.mil-media.com

#### QUICK PICKS

SHURE KSM 44/32/27/137 + AUDIO-TECHNICA 4033CL/4040

I took the opportunity to try these mics in a varlety of recording situations. As far as the preamps I used, unless otherwise stated. I tracked through a Soundcraft Spirit board and then out to a tape machine (a 1" 16-track TASCAM MS-16). Here's the breakdown:

ACOUSTIC GITS: Both the KSM 32 and 44 (set to cardioid) worked great. I placed them 6" from the point where the fingerboard and body meet; they

were full, warm, and very big. For the acoustic solo overdub I used the smaller diameter KSM 137, placed in about the same location for a crisp, tight sound. So far, so good.



e300 - multi pattern externally biased condenser



e100 - supercardiold electret condenser

## pure attitude

"The e100 and e300 are made for the digital recording environment.

Crisp and clean with a bit of attitude built in, everything I put through them sits great in my tracks." - Jimmy Bralower - producer / musician Eric Clapton,

Brian Wilson, Steve Winwood, Madonna

"The vocals I got using the new CAD e300 & e100 mics sounded so good I re-cut tracks I'd just done with other mics. The other mics are back in the closet for now." - Chris Pelcer - songwriter / producer Rod Stewart, VanZant, Peter Cetera, Coyote Ugly Soundtrack

"I LOVE these mics! I'm taking them with me to every session
I do from here on." - Rusty McFarland - 2-time Grammy winning
producer / engineer / musician Asleep At The Wheel, B.B. King, James Brown

"I love the e300! Great top end, with a smooth response. The e100's are great as a pair for acoustic stereo imaging." - Tony Harrell - producer / 1st call Nashville session keyboardist. Martina McBride, Montgomery Gentry, Trace Adkins, Wynonna Judd

"Wow! This e300 is the most versatile mic I've ever used. I can relax and sing!! Truly inspiring!" - Pat Buchanan - songwriter/ producer / 1st call Nashville session guitarist. Faith Hill, Dixie Chicks, Kenny Chesney, Rodney Crowell, Hall & Oates, Cyndi Lauper

800-762-9266



DRUMS (5-PIECE KIT): We started with the KSM 44 on the mid-sized rack tom, 5" above and angled slightly in, pattern set to cardioid. This gave me a good, rich tone that emphasized the lower midrange without being boomy. It really cut through the mix, and the bleed from the other drums was minimal (and this was a very thrashing drummer). I placed the KSM32 on the floor tom with the same set-up, again getting a full, rich tom sound, with good rejection. Tried the KSM 137 on the hi-hat and was disappointed - too midrangy in the 500Hz range, and too much bleed from the surrounding drums. I also tried the KSM 27 on the same rack tom; although the sound was fairly balanced it would've worked better on a smaller sized tom in this case. For a room mic I put up the KSM 44 in omni and ran it through a Focusrite preamp, but I didn't like the sound: too bright and brash.

ELECTRIC BASS: Surprisingly, the KSM 27 (through a Drawmer 1960 pre) worked really well as a bass amp mic for the bassist's rig, a GK 4x10. Four inches away and slightly off center, the sound was reasonably deep, not boomy, and had good midrange. It also handled the loud amp-volume well.

VOCALS: The AT 4033CL really stood out in this test using a male vocalist. This mic has a very modern vocal sound. It's crisp, with a slight mid-range dip around 1k and has a nice, tight low end. It mixes well in the track and gives good presence to the vocal. The AT 4040 was also well suited in the same regard, giving good body and character. For recording two male lead vocalists at once, I tried using the Shure KSM 44 set to a figure-8 pattern with the two singers facing each other, about 4"

continued on page 50

### Introducing Creative Control.

LCD screen with dedicated encoder for fast and easy scrup

Includes numerous color-coded inserts for easy setup with your favortic soft-synth applications

20 editable configurations

Dedicated inputs for both sustain and expression pedals

Can be powered by your lapted or desktop via USB Batteries or external power adapter

USB 1.1 for MIDI and Audio in and out

ASIO 2.0 driver support for Windows

Mar OS Y Cora Audia support

Completely assignable software control with ten 360 high resolution endless knobs, ien buttons, and three active layers for over 40 immediately accessible controls

Large non-slip, high resolution pitch and modulation wheels

16-channel MIDI input and output

Revolutionary AXYZ controller dome tracks hand movements in 3 dimensions for new levels of control over audio effects and virtual instruments

High quality 25-note keyboard with great-feeling, full-sized backlit pitch and modulation wheels

24-bit, 44.1/48 kHz audio with balanced, stereo audio inputs and outputs

PHOTONX25

Superior soft synth control and professional audio I/O

ALESIS WWW.alesis.com







# EDIEN!

What he knows, what he does, and who he's done it to telescopes through the last significant half century of music production before landing squarely in the halls of the greats. Ladies and gentlemen: Bruce Swedien.

by John Payne photography by Craig Rubadoux

## THEY CALL HIM ... SWEDIEN!

Music first, and love what you do: Not some weird new-age-isms but legendary recording engineer Bruce Swedien's secret weapons. Well, those and his trusty collection of mics old and new. An explanation as to why he's a five-time Grammy winner?

Perhans.

And talking with Swedien about his use of mics invariably comes back to these values, along with the amazing list of musical luminaries he's crossed paths with along the way, each

and every one of whom hasn't just inspired Swedien's career in music recording, beginning with the music of the post-swing era and on through to his contemporary multimedia digital projects, but his view of life and music in general.

The Florida-based Swedien began his career by studying electrical engineering at the University of Minnesota. "But it didn't take me too long to figure out that schooling wasn't going to help me a lot. A lot of the basic stuff was interesting, but my interest in recording music didn't really materialize until I built my own studio in Minneapolis and really learned to work with microphones."

He'd been an intern at the campus radio and TV station at school, and had a significant chance encounter. "We broadcast the Minneapolis Symphony, and I got to meet a young engineer from New York who came to Minnesota for the sole purpose of broadcasting and recording the Minnesota Symphony on RCA Red Seal. And he brought with him a microphone that was

going to change my life forever. The mic was a Neumann U47, designed in 1929, and in fact, strangely, not all that different from mics of any previous recording era.

The New York engineer's name was Bob Fine, a specialist in classical recordings. "To this day," says Swedien, "I get goose bumps when I remember. We were recording the Minneapolis Symphony, and the definition that this microphone brought to those recordings was absolutely incredible. And Fine's technique was to suspend one U47 about 15 feet


above the conductor's head, and that picked up darn near the whole orchestra. The U47 was actually designed around this World War II military radio tube called the VF14, and it was probably done because there were probably a whole lot of 'em left over; eventually Neumann made somewhere in the area of 10,000 U47 microphones

At that time, the early '50s, the U47 sold for \$390 dollars, which was very pricey. "But people like me found out quickly that the sensitivity of this fantastic microphone greatly enhanced the detail in the recording," says Swedien. "I had worked with other condenser microphones, such as the Altec Lansing, and they were good, but until this Neumann U47 came around, there was nothing that was even close."

Then. Or since. "I don't think anything truly new has happened, particularly in condenser microphones, just refinement and better components. But my friend in Finland, Martin Kantolo, is a microphone genius who's built a custom-built mic that

I love to record the drums on an unpainted plywood platform. I set up the drum set on my plywood drum platform. I use my special kick drum cover that covers the whole front of the kick drum. There's a slot with a zipper in it that the mic fits through. When the kick drum mic is in place, in the slot in my drum cover, I zip the opening tight around the mic.

#### NU-47



This is an extremely high quality, prototype microphone designed and built by my good friend Martin Kantola, who hails from the Swedish-speaking part of Finland. I first met Martin in 1992 in Helsinki, when I was doing a Master Class at the Sibelius Academy. Both Martin and I are fascinated by the art of microphone design. The basic concept behind the NU-47 was to make the most capable hyper-fidelity microphone possible, designed expressly for the recording of featured solo sound sources in modern music recording. Of course, it's a fantastic vocal microphone. There have been very few NU-47's made. One was made for Icelandic singer Björk, who absolutely loves the sound of this incredible new microphone. She told us that, "It captures both the small and the big sounds that I make!"

**World Radio History** 

# Thank you.

Belgium

Brazil

Canada

Czech Republic

Denmark

Finland

France

Germany

Greece

Italy

The Netherlands

Norway

Poland

Russia

South Africa

Spain

Sweden

UK

**USA** 





## SONAR4

At the prestigious 2005 MIPA awards, 58 publications from around the world voted to pick the best music technology products. The winner for "Best Recording Software" was SONAR 4 Producer Edition.

SONAR 4 represents the culmination of years of development. But successful products aren't created in a vacuum. The award-winning improvements in SONAR came listening to you, our customers. That's why we want to thank you for years of support. We also want to thank the music publications who recognize our contributions to the art of recording.

At Cakewalk we're committed to delivering the best creative tools. If you're not one of our customers yet, we invite you to discover SONAR. Download the demo at www.SONAR4.com.

cakewalk.

**World Radio History** 

Rempete Syless

Guitar Player Keyboard


Hodern Drummer

## THEY CALL HIM ... SWEDIEN!

#### **ROYER R-122**

One Saturday morning, John Jennings of Royer Microphone Labs called me and said, "Bruce, I have a new ribbon mic and you simply must hear it!" Now, when my old pal John Jennings says something like that to me, it makes me want to listen to his new mic ASAP!

Well, I listened! All I can say is "WOW!" This new Royer Active Ribbon mic really takes the art of the ribbon microphone to a whole new level! Making the R-122 into a true active ribbon mic, plus the addition of the larger output transformer, makes this fantastic mic a space-age contender for first choice for highest quality music recording.





I've been using, and while it doesn't have anything truly new, it really refines the art of microphone building."

Swedien's love for the U47 mic had to do with its extremely wide frequency response and sensitivity. "When we were recording the orchestra, you could hear the triangles and cymbals in some of it, and it was absolutely perfect; the definition and detail that mic provided was so unique at that point in time. It went on to be the Beatles' favorite mic, and my pal George Martin, who produced those records, says to this day it's his favorite microphone."

Techniques such as suspending the microphone above the conductor's head prefigure much of the thinking about sonic spatiality in today's recording studios. "I'm speaking from the viewpoint of 1952 here, but we were doing only monophonic recordings of orchestras. And a few years later, '58 or '59, we began to experiment with stereo, and eventually I would record a large orchestra like that, with two or three mics over the conductor's head. But in mono, picture this: the microphone was suspended about 12 to 15 feet above the conductor's head, so that the goal of the U-47 microphone technique was to hear the orchestra in the same balance as the conductor did. Of course later on we would use what we'd call sweetener mics, if there was a solo or something like that - we'd close-mic that."

Recording a large orchestra means that the engineer can't just spread mics throughout the room without having to worry about the balancing of the instruments. To gain insight into that sort of spatial intelligence, it helps that the engineer himself is musically sensitive. "I've found that my musical training was very helpful," says Swedien. "I had a music minor at the University of Minnestoa, and I studied voice, and I studied piano - long enough to figure out I'd better do something else. I wasn't all that talented musically, but I do have a good ear, and one of the real benefits of all that musical training is to be able to read music. So when I record a large orchestra, I will have the score in front of me; it's much easier to balance an orchestra, especially when you're recording classical music. I can look at the score and instantly know what notes should be heard."

Capturing an accurate sound was the original and admirable job of any recording engineer back in the old days, but it eventually became clear to Swedien that that wasn't his primary goal in recording, a lesson he learned in his work recording Count Basie and Duke Ellington in the '50s and '60s. "About 1960, I began to get very bored with just capturing an accurate sound of the

bands. I learned that the real value of microphone technique is to be able to present to the listeners my concept of what the music should sound like. That allows me to use my imagination. It allows me to create a recorded sound field that probably does not occur naturally. When I discovered that, I got really excited about recording music. The real joy of what I do is to create an image -you know, I like to call my recordings 'sonic sculptures' rather than just a recording. To me, re-creating an acoustical event is not terribly exciting. To do it well is exciting, yes, but that's not really what I do."

## **Look and sound** like a million bucks. **Pay only \$990.**

DISC MAKERS® CD AND DVD MANUFACTURING MADE EASY



#### 1,000 CDs in jackets for only \$990.

Package includes our award-winning, three-color on-disc printing, and full-color jackets with high-gloss UV coating.

You'll be thrilled with how incredible your CDs look and sound when you choose Disc Makers. You get 1,000 CDs in full-color jackets for the remarkable price of only \$990. And you get them super quick. Complete your package by adding our affordable award-winning graphic design, mastering services, and promotional resources such as posters and postcards.



GET OUR FREE FACTORY-DIRECT CATALOG

1-866-294-8829 • www.discmakers.com/eq

## THEY CALL HIM. .. SWEDIEN!

Working with Basie especially found Swedien "really going crazy with combining microphone techniques, and finding out what could actually be done in music recording by *not* capturing an acoustic event — by creating a recording that could *only* occur in my imagination."

Recording the big bands presented special challenges owing to their particular instrumention. "I was recording both of the Dorsey Brothers in the late '50s, and the biggest problem was getting bass on the records. It's not hard to get low frequencies on tape, but transfering it to disc properly was, because the grooves have to really load up with lower frequencies. But then, I'm kind of a frustrated bass player."

Recording of the brass sections presented other challenges. "Basie's band was four trumpets, four trombones, five saxes, piano, bass,

drums, guitar, and vocals. At one point we wanted to try something a little different, and we decided to record the band *after* they played a gig. So, the band was just *slammin'*. We started the sessions at 2 a.m. but that was probably some of the best fun I've had in the studio. I had my Telefunken U47.

I recorded Basie in Studio A at Universal Recordings in Chicago, a beautiful, big studio, about 75-80 feet long with a 30-foot ceiling and 50 feet wide. We had risers, and I used the Neumann U47 on the trumpets, one mike; I used a Neumann

always take my A.S.C. (Acoustic Sciences Corporation) Studio Tube Traps with me to my recording sessions. I have the traps that are 53 inches high and 9 inches in diameter. The Studio Trap is adjustable for height. Each trap actually has two sides with little marks to identify them; one side is reflective and the other is absorptive. In many recording situations I won't pay too much attention to those little marks. In other words, I wouldn't carefully organize them, aimed in one direction, or face them all in one neat little row or something. I'll generally make a random Tube Trap setup. I'll try to make the room sound as natural as I can. I usually put the Traps more toward the outside perimeter of the room and not between the sound source and the microphone. If the room has an area that might be perhaps too reverberant, or if I hear a reflection or standing-wave I don't like, or if the area I wanted to record or mix in is simply sonically too belligerent, I can use my Tube Traps to immediately modify the sound field. I find that Tube Traps make a dramatic difference.

M-49 on the three tenor trombones and then another 49 on the bass trombone; then for the saxophones, five of them. I was experimenting at the time — Universal was one of the only studios that had really good microphones, and I think that was because of Bill Putnam, the renowned guy that built that studio. We had two Neumann U48s, made after the 47, and it was bi-directional, whereas the 47s were directional."

The advantage with the U48 though, didn't hit until Swedien recorded the sax sections. "I'd use the two mics, bidirection-


#### **NEUMANN - U-47**

I bought this fantastic microphone new in 1956! It cost \$390! In those days that was a lot of money! I bought two of them. I brought both of them with me when Bea and I moved to Chicago from Minneapolis in 1957.

When I began my work at Universal Studios in Chicago, the first world-class artist that I recorded with this lovely microphone was Nat 'King' Cole. The next major artist to sing into this very microphone was Sarah Vaughan. Next, Joe Williams with Count Basie's Band, followed by Ella, Michael, and, a few months ago Jennifer [Lopez].

The original U-47s were actually made by Neumann and distributed by Telefunken, as well as being sold under the Neumann name.

One of my cherished U-47's was stolen in 1981 when we were recording the Michael Jackson album *Thriller*! An absolutely incredible microphone, isn't it amazing to think that a 50 year old mic can still be the undeniable first choice for many high profile sound sources?



This super heavy duty microphone boom stand has held my favorite microphones steady for many number one records, for many different artists. It weighs a lot, is made of cast bronze, and is very solid. When I grow up, I want to be just like my RCA mic boom! Big, safe, unyielding, and steady!

#### **RCA MIC BOOM**


als, one on top of the other, and record the saxes with a coincident mic technique, or using cross figure of eight mics to record a stereo sound field. Then I thought to myself, 'geez, what about putting a 20-foot square of carpet down and have the five saxes in a circle and use two Neumann U48s above each other, in bi-directional, and record the saxes and spread them across the image....' And it just worked beautifully. It was quite a departure from ordinary recording at that time."

Of course, the musicianship of the band itself played a big part in the beauty of the recorded sound. Says Swedien, "The saxes in Basie's band would pretty much balance themselves. But my idea was to have the saxes in a full circle around these two mics. The lower mic was on a floor mic stand and vertical. It was set for bidirectional, or a figure-of-eight pattern. The upper mic was suspended, and also set for bi-directional, or figure-of-eight, but the pattern of the two mics were crossed. The upper mic was suspended as close as I could get it to the lower mic, almost touch-

ing, an eighth of an inch or less. The object of this technique is to get the mic capsules as close together as possible. This appli-

cation of this microphone technique was the beginning of my continuous use of the Classic "Blumlein Pair" microphone technique. Then I arranged the five saxophones in a full circle around these two microphones. And these guys were so incredible, if there was a solo or something, I would ask them to stand up or move in, or whatever. . . ."

The advent of stereo was not exactly heralded as the coming of a new dawn in recording technology though. "In 1960," he says, "the record labels didn't want to know about stereo; stereo was a non-issue as far as recording music. But there were a few of us guys who were very interested in it — me, Al Schmitt, Phil





www.frontierdesign.com

Apple Copt

## THEY CALL HIM ... SWEDIEN!

Ramone, and Tom Dowd. A few of us would talk about it all the time, and for a few of us, stereo was gonna be a big deal, but the record labels didn't want to know about it.

As a matter of fact, some of the labels, if they saw a stereo tape machine in the control room at the start of one of these big band sessions, they would make you move it out. You know why? They didn't want to pay for the tape."

Neo-post-modern Luddites aside, it's the people he's worked with that've made Swedien the musical thinker, forward-thinking engineer, and sonic philosopher he is today. Such as Bill Putnam, "literally the father of modern recording," he says. "He built Ocean Way in L.A., as well as Universal in Chicago. If you look at a modern recording console, the position of the dials and effects, the way things are located on a console, all that originated with Putnam's imagination. He was my mentor. I literally followed him around in Chicago, and he would let me do things. I was with him for a year before he went to California, and actually Studio B was not completed yet, but was to be my studio to work in. I was at Universal for 11 years; then I built a studio for an advertising music company. For Richard Marx's father, who was an incredible piano player, Dick Marx."

Swedien's old friend Quincy Jones, too (with whom Swedien did *The Wiz* soundtrack, among many other projects) was a huge

Mics I use: A Lot!
Overheads - Royer R-122 or Neumann U-87s
Kick Drum - Sennheiser 421
Snare Drum - Shure SM-57
Hi-Hat - Royer R-122
Toms - Neumann U-87s

inspiration, not just for the genius of his musicianship but for his gourmand's way of enjoying food, fun, and life itself. "And you could call him in the middle of the night with a problem, and he'd be there for you. He was a lot of fun to be with in the studio."

But it was Duke Ellington who ultimately changed Swedien's life in the most major way. "When I got to Chicago from Minnesota, as a young Swedish-American, I'd come from a place where you weren't supposed to *like* what you did for a living; that just wasn't done. That always bothered me 'cause I didn't understand it. In Chicago, one of the first bands I worked with was Ellington's. And just the way he dressed, you could tell that he was excited about music and his life. I remember sitting and talking with Duke and asking him, Is it okay to *like* what you do?"

"This is all I've ever done," says Swedien. "I've been lucky. All I've ever wanted to do is record music. Liking what you do is a plus, in fact. I've always loved what I did, and I'm just as excited about it today as I ever was."

"I've got two last bits for you. Music first. And another thing: Microphones are the secret weapons of recording engineers and producers. Microphones are literally voodoo. They'll capture you."



# \$100,000 IN CASH AND PRIZES ENTER YOUR SONGS NOW

GAIN EXPOSURE AND HAVE YOUR SONGS HEARD BY THE MUSIC INDUSTRY'S TOP PROFESSIONALS

JUDGES: TOM WAITS - LORETTA LYNN - JOSS STONE - MERCYME - AMY RAY (INDIGO GIRLS) - DARRYL MCDANIELS (RUN D.M.C.) - LEANN RIMES - BENJI MADDEN (GOOD CHARLOTTE) - MACY GRAY - ISAAC BROCK (MODEST MOUSE) - JEFF STINCO (SIMPLE PLAN) - BEBE WINANS - STEVE VAI - JOHN SCOFIELD - PETER HOOK (NEW ORDER) - CHARLIE MUSSELWHITE - THE DONNAS - MONTE LIPMAN (PRESIDENT. UNIVERSAL RECORDS) - CAMERON STRANG (PRESIDENT, NEW WEST RECORDS) - DAN STORPER (PRESIDENT, PUTAMAYO WORLD MUSIC) MICHAEL MCDONALD (PRESIDENT, ATO RECORDS) - ALEXANDRA PATSAVAS (OWNER, THE CHOP SHOP MUSIC SUPERVISION - CREDITS INCLUDE THE OC. GREY'S ANATOMY. WITHOUT A TRACE, CARNIVALE, RESCUE ME) - GLEN BARROS (CEO/PRESIDENT, CONCORD RECORDS) -BARBARA SEDUN (VP CREATIVE, EMI MUSIC PUBLISHING CANADA) - TARA GRIGGS-MAGEE (EXECUTIVE VP OF GOSPEL/URBAN MUSIC, SONY RECORDS) - CORY ROBBINS (FOUNDER/PRESIDENT, ROBBINS ENTERTAINMENT) PATRICK MOXEY(PRESIDENT, ULTRA RECORDS/YOU RECORDS/SEQUENCE RECORDS/ESCONDIDA MUSIC/EMPIRE MGMT.) - AND MANY MORE...

ENTRY DEADLINE: OCTOBER 14, 2005

The World's Most Accurate Microphone

### Why?

Incredible Impulse Response

The QTC40 stands alone in how quickly it responds to fast transients; it is astounding on acoustic guitar, drums, brass and more.

### Faster Diaphragm Settling Time

The QTC40 is unsurpassed in how quickly its diaphragm comes to rest allowing you to hear subtle details that other microphones mask.

Extended Frequency Response to 40kHz Allows the QTC40 to capture sound with unprecedented clarity.

Time Coherent for Sonic Accuracy
All frequencies reach the QTC40 diaphragm
at the same time with no phase errors or time
delays for unrivalled sonic accuracy.



The QTC40 has a very fast rise tim, and its diaphragm comes to rest in only 45 microseconds (i.e. when it goes back to a straight line). The competitive microphone is world renowned and is nearly 3 times the cost of the QTC40. Compare their rise time and diaphragm settling time. What you see above translates into a dramatic audible difference



Available in singles or matched pairs. Matched pairs come in a cherry wood box.

#### What Does This Mean To Me?

When you record with a QTC40 and compare it to the same performance recorded with any other microphone (of any price) it will simply astound you. It is like taking a blanket off the performance. You will hear incredible minute details, more attack and excitement on percussive and string instruments in addition to an openness and spaciousness you have not heard before. It is perfect for studio, on-location, amplified or acoustic instruments.

OF QUESTO

A QTC40 should be in the microphone arsenal of any serious recording facility. Don't believe us, the proof is in the hearing. Contact your Earthworks dealer and take one for a test drive. Then you will agree, that it is indeed, Spectacular.



To locate your nearest Earthworks dealer call (603) 654-6427, or email sales@earthworksaudio.com or on the web at www.EarthworksAudio.com World Radio History

from their pop filters. A slight bit of compression evened things out, and the sound was tight and even, without too much of the room being picked up. We also tried the Shure KSM 27 for backing vocals but the mic didn't really shine in this application; it was a little dull and lifeless.

ELECTRIC GUITAR: I only tried the AT 4040 on this instrument as I usually use a ribbon and dynamic mic combo. With the 4040 I placed it about 4" back and off center from the best sounding speaker

(a very loud 4x12 cabinet and 5150 head) and got a really good dark, thick sound. Combined with a Shure 57 it gave the guitar a unique blend that mixed well.

TRUMPET: For this hard-to-capture instrument we ended up running the mics through a Focusrite preamp and moving the player back about three feet to get more of the room and to even out the sound. Both the AT 4040 and 4033CL worked well for this, with just a bit of room ambience coming through. The Shure mics were a little

drier sounding, with the KSM 27 being a little too thin to use.

KSM 44 Multi-Pattern Large-Diaphragm Condenser \$1,393, KSM 32 Fixed Pattern Large-Diaphragm Condenser \$1,070, KSM 27 Fixed-Pattern Large-Diaphragm Condenser \$575, KSM 137 Fixed-Pattern Small-Diaphragm Condenser \$575, Audio-Technica 4040 Fixed-Pattern Large-Diaphragm Condenser \$495, 4033CL Fixed-Pattern Large-Diaphragm Condenser \$595

-Bart Thurber

#### THEY CALL ME MANLEY

## AKG vs. AUDIO TECHNICA vs. B.L.U.E

by Phil Manley

Six large-diaphragm condenser mics: two AKG (C414B-XLS and C414B-XL II), two Audio-Technica (AT 4050 and 4047/SV), and two BLUE mics (Type B and Baby Bottle). All comparable in terms of possible application. I tried to use them in a variety of settings, seeing as they are all multi-purpose microphones. The vocal tests were done in a studio using a Universal Audio 2-610 mic pre and a blackface 1176, no EQ. The acoustic guitar tests were done in my home studio using the pres on my MOTU mk II, no compression, no EQ. The bass and drums tests were done using mic pres from a Trident Series 65 mixing board.

**AKG.** The 414 is a long-standing favorite in studios everywhere. This mic has a long history and the C 414B-XLS and XL II are AKG's current installments. There are only two obvious differences between these two mics. Most obviously, the XLS has a silver front grille and the XL II has a gold front grille. Soundwise, the XL II has a +3dB rise in all frequencies above 2kHz. This translates to a very bright and present microphone. C 414s have always been very bright and responsive, and the XL II does not disappoint in the bright category. When recording acoustic guitar, the XL II does an excellent job of capturing all the subtle nuances of pick attack while still delivering a full-bodied and robust low end. There is a slight dip in the midrange around 1000Hz though, which gives the quitar a slightly scooped sound.

Another design change AKG has introduced with these two mics is electronic switching for polar patterns, LF roll-off, and pad. Switches on 414s past seemed only problematic if they'd been shorn off by egregious mishandling. Like electronic locks and windows in modern cars, I wonder if AKG should have left these switches as analog. That is to say, is it really an improvement, especially once the momentary electronic switches fail? But that is neither here nor there, since they seem to be working now.

Besides the new switches, AKG has added a few extra settings to these mics. There's a new, wide cardioid setting, which falls somewhere in between the omni and cardioid settings. Wide cardioid can be useful when trying to reduce proximity effect. It also has a slightly more open high end than regular cardioid. Other new features include different pad settings. Old 414's had –10 and –20dB pad settings. This new generation offers –6, –12 and –18dB settings. Also, the same with the roll-off, AKG has added a third roll-off point, offering roll-off's at 40, 80, and 160Hz. These new features seem a little excessive, however not entirely useless. It's hard to fault AKG for trying. They're working with an amazing microphone design in the first place.

One major flaw with these mics: The XL II's jack was loose, causing a very bad hum. The hum would also increase as I reached to switch the polar pattern. I determined this hum to be unacceptable and fiddled with the jack for a second when I felt it finally click into place. Hmmm. Quality control anyone? In AKG's defense, I've used 414's as long as I've been recording, and I've rarely ever been let down. I guess crap happens, even (or especially) in Austria.

These mics excel in so many different applications. My favorite use for these mics? On toms. They capture a very realistic, full-bodied sound event when put over the edge of a tom, aimed at the center for added stick attack. Unfortunately, they can suffer from badly dented grilles in the hands of a wild drummer. Though, I've never seen one damaged so badly that it hasn't kept on choodlin'.

When recording vocals with the XL II one should be wary. Sometimes the XL II was a little too detailed. Perhaps the slightly mellower XLS is better suited for vocals. Unless you want a very breathy vocal, in which case the enhanced presence of the XL II might be preferred.

Audio-Technica 4047/SV and 4050. I've always been a fan of Audio-Technica for their excellent bang-for-the-buck products. These mics are no exception. Both members of A-T's top-of-the-line "40" series, both mics are excellent competitors when compared to other brands with similar specs.





FOR MOST FOLKS, ANY FIREWIRE INTERFACE WILL DO.

FOR THE OBSESSED, THERE'S ONYX.

Ordinary FireWire audio interfaces are fine for capturing your musical ideas on the go. But if you're the type of musician or engineer who won't compromise quality, then you need to audition the Onyx 400F Studio Recording Preamp with 192kHz FireWire I/O.

This professional 10-channel premium mic preamp / audio interface features four boutique-quality Onyx mic preamps, with superior headroom, sonic detail and clarity vs. the competition (123dB dynamic range and .0007% THD, measured in the real world). The Onyx 400F also offers TRS inserts for inserting your favorite outboard gear into your

signal path before sending it to your Mac or PC. And an internal 10 x 10 DSP Matrix Mixer with 64-bit floating point processing and full recall—a feature not found on any other FireWire interface, at any price.

With mastering-grade 24-bit/192kHz AKM audio converters, true 192kHz operation at full channel count, a powerful standalone operation mode, and robust aluminum-and-steel construction, the Onyx 400F boasts fanatical attention to every last detail. Not to mention exceptionally open, natural and revealing sound worthy of your finest projects. Visit www.mackie.com/onyx400f to feed your obsession.



MACKIE ONYX 400F: FOUR BOUTIQUE MIC PREAMPS W/ 192KHZ FIREWIRE I/O. PLUG IN TO ONYX.



MACKIE.

The 4050 is an elderstatesman in the 40 family. This multi-purpose multi-pattern large diaphragm condenser mic can handle pretty much anything without flinching. Perhaps this is AT's answer to the 414? It excels in many of the same apps. The 4050 made my '67 Gibson Country-Western acoustic jump out of the speaker like a bucking bronco. It's literally like you're in the room with the guitar. Incredible detail without sounding unnatural. Again, with a lot of clarity to fingerpicked notes and a full depth to the sound, this mic "hears wood". The omni setting provided a more open high end while the figure-8 provided a more exaggerated proximity effect. The output of this mic is higher than most, perhaps because of its transformerless design. Also, this mic can withstand up to 15dB with the 10dB pad engaged, making it well suited for any sort of percussion, or miking an AK-47 at close range. This mic can really handle anything you throw at it. I thought it sounded a little brash when used as a drum overhead. Perhaps a little too much high-mid information. Or perhaps it was the drummer bashing on his hi-hats? Wait that was me playing drums. Wait, I can't play drums. The frequency response between polar patterns is remarkably the same, making it useful when switching between patterns not for tonal differences, but merely to isolate a sound source from unwanted bleed

The 4047/SV is a newcomer to the 40 family. Its design is based on the early FET mics, namely the U-47 FET. Its amplifier is transformer coupled and has a specially tuned element that adds up to a pretty cool sounding mic. Not quite as detailed in the highs as the 4050, this mic is more reminiscent of a time when things were a little mellower. It provides the aural equivalent of velour - soft and warm. It sounded great on acoustic and even better on vocals. It really excels on low-frequency instruments — particularly bass guitar and kick drum. Used as a close mic on an Ampeg SVT 8x10 cab, this mic was slamming! Very full, round low end with extended girth, as well as enough high mids to provide clarity in the mix. On a closed headed 24" Ludwig kick drum, this mic sounded great about 8" off the front head, aimed dead center. It captured the whole kick with a good balance of lows to highs. Again, a great all-purpose mic if you're looking for something a little mellower than the 4050. Sometimes mellower is a really good thing in this digital age.

BLUE A very pleasant surprise. I'd always seen these mics but had never had the opportunity to try them. These mics have a very distinctive art deco style that sets them apart from most. The Type B is purported to be part of BLUE's affordable line, but you'd never know it from the sound. This mic has amazing depth and clarity and a unique character that sets it apart from all the other mics mentioned earlier. Using a Class-A discrete circuit and interchangable capsules, the mic amplifier body is based loosely on the original Neumann CMV condenser microphone although this mic is much smaller than the original CMV, thankfully. This mic has a very distinguished look about it, surely to inspire comments from vocalists. It's the sound that will inspire the most comments, however. Using a cardioid capsule, there is a certain immediacy to the midrange that makes instruments sound pleasant and present. The highs are exceptionally clear without being annoyingly detailed. The low end is amazing — very round and extended. Using this mic on vocals, I could hear the vocalist's throat. I know this sounds weird, but I could. It's almost as though I could hear the air traveling through his throat. Very intense depth of field, like a large format camera.

The people at the BLUE factory in Latvia clearly have an understanding of an older way of building things. The detail in the craftsman-

ship is astonishing. The mics come in very satisfying Baltic birch wooded boxes. Presentation is obviously a big deal to the people at BLUE.

The Baby Bottle. This mic held its own against a Klaus Heynemodified U-67 (a benchmark, for sure) and its parent Bottle mic. In fact, the vocalist preferred the Baby Bottle to both the Neumann and the bigger Bottle. The Baby Bottle has a more focused mid range and a slightly less extended high-frequency response than the Type B. The low end was comparable to the Type B using the cardioid capsule. This focused mid range helped the vocals cut through the mix without any EQ at all. The Baby Bottle has a fixed cardioid element, not a modular capsule like the Type B, making it slightly less flexible than the Type B. But whatever, this mic rules. The exquisite sound of the BLUE mics lives up to their audacious looks.

#### OHYEAH?

In summary, the AKG C 414 XLS and XL II are repackaged classics with a few design changes, perhaps in a sideways direction. The sound remains classic — full and present with a super-real detail that's synonymous with all 414s. Audio-Technica provides the most affordable bang for buck large-diaphragm condenser mics with the 4050 and 4047/SV. The 4050 is A-T's answer to the 414 and it does it well. A jump out of the speaker sound. The 4047 has a mellower, softer, warmer sound for sure. This mic excels in the low end. Try it on a bass and you'll be thinking of James Jamerson wearing a soft, worn-in Pendleton pullover. And lastly, the BLUE Type B and Baby Bottle mics really surpassed all expectations, delivering an incredible depth of field, intense clarity without being annoyingly detailed, and a bottom end that doesn't quit. That is to say nothing of their distinctive good looks.





# The John Lennon

#### NGWRITING



#### Categories

Rock World Gospel/Inspirational Hip-Hop Children's Electronic Pop Folk Rhythm & Blues Jazz Country Latin

#### Awards and Prizes

\$20,000 for the Maxell Song of the Year \$60,000 in EMI Music Publishing Contracts \$60,000 in Project Studio Equipment 12,000 Custom CDs Courtesy of Disc Makers Open to Songwriters and Bands

### TER your original song(s) fill out this application and...just imagine

Make your ch		der for \$30.00 p	er song payable to
EXP.	SIGNATURE		
CARD #			
CIRCLE ONE (II	PAYING BY CREDE	T CARD): VISA	MASTERCARD
CHECK ONE:	LYRICS INCLUDE	D INSTRUM	ENTAL COMPOSITION
SONG TITLE			
EMAIL			
PHONE (	)		AGE
CITY		STATE	ZIP
			APT.
ADDRESS			

□ rock □ world □ gospel/inspirational ☐ children's ☐ electronic ☐ pop ☐ folk □ r&b □ jazz □ country □ latin □ hip-hop

www.jlsc.com

Mail your entry to: John Lennon Songwriting Contest 620 Frelinghuysen Avenue Suite #131 Newark, NJ 07114

#### Bach entry must consist of:

- Completed and signed entry form (or photocopy). All signatures must be original.
- CD(s) or audio cassette(s) containing one song only, five (5) minutes or less in length.
- Lyric sheet typed or printed legibly (please include English translation if applicable). Sheets not required for instrumental compositions.
- Check or money order for \$30.00 per song (U.S. 5. currency only) payable to John Lennon Songwriting Contest. If paying by credit card, \$30.00 per song will be charged to your account.

Entries must be postmarked no later than December 15, 2005.

Please read all rules carefully, and then sign your name in the space provided. If entrant is under 18 years old, the signature of a parent

- provided. If entrant is under 18 years old, the signature of a parent or guardian is required.

  1.Each song submitted must be contestant's original work. Songs may not exceed five (5) minutes in length. Songs may have multiple co-writers, but please designate one name only on the application, Contestant may submit as many categories as he/she wishes, but each entry requires a separate casstre, D, or wfls Tile, entry form, lytic sheet, and entrance fee is non-refundable. JLSC is not responsible for late, lost, damaged, misdirected, postage due, stolen, or misappropriated entries. The JLSC is not responsible for late, fost, damaged. The contest of the properties of the pr

Prize Winners in each Session will go head-to-head in an online voting competition to become the Lennon Award Winner in their respective category. The 12 Lennon Award Winners will receive a \$5000 EMI Music Publishing Contract, and 1,000 CDs in full color, premium 6-panel Displasts, worth \$1,900 courtesy of Discrades. Thirty-as (66) Finalists from each Session will receive \$100 gift certificates from Musiciansfriend.com. One (1) Lennon Award winning song will receive \$20,000 for the 'Song of the Year' courtesy of Müsicial. 3. Contest is open to amateur and professional songwriters. Employees of JLSC, their families, subsidiaries, and affiliates are not eligible.

It Winners will be chosen by a select panel of judges comprised of noted songwriters, producers, and music industry professionals. Songs will be judged based on melody, composition and lyrics (when applicable). The quality of performance and production will not be considered. Prizes will be warded jointly to all authors of any song division of prizes is responsibility of winners. Prize Winners in each Session will go I

- jointly to all authors of any song; division of prizes is responsibility of winners. Voild where prohibited. All federal, state, and local laws and regulations apply.
- Void where prohibited. All federal, state, and local laws and regulations apply.

  One (1) band will be selected by WARPED TOUR '05 organizers to true and perform for one week on WARPED TOUR '06. Performance will be considered kinners will be notified by mail and must sign and return an artification of eighbility/recording rights/publicity release within 14 days of notification date. The affidativ will state that winner's song is original work and he/she holds all rights to song. Failure to sign and return such affidavit within 14 days or convision of tales/faccurate information therem will resent in removalities. provision of false/inaccurate information therein will result in immediate disqualifluation and an alternate winner will be selected, Affidavits of winners disqualfhation and an internate winner will be selected. Affidativis of winners under 18 years of age at time of award must be countersigned by parent or legal guardian. Affidativis subject to verification by JLSC and its agents. Entry constitutes permission to use winners harmes, likenesses, and voices to future advertising and publicity purposes without additional compensation. 7. CDs, cassettes, and lyrics will not be returned. 8, Whiter Amouncements: Winners of Session III will be announced on March 1, 2006. The Maxed "Song of the Year" will be announced on July 15, 2006. For more information contact info@lisc.com.

  I have read and understand the rules of the John Leene Sengertiting Contest and I accept the terms and conditions of participation, (fl entrant is under 18 years old, the signature of a parent or guardian is required.)

DATE











THE RIBBON ROOKIES

## TOP ROUND 1ST CHOICE DRAFT PICKS FOR *EQ*'S RIBBON RONDELE

by Lynn Fuston

The past 10 years has seen the number of new mics making moves in the recording field exponentially expand. Nowhere is this more evident than with ribbon mics. A field that was stagnant for the past 45 years has suddenly seen incredible growth, and while others may not have noticed, to a ribbon fan like me, this is a very exciting time.

You see, we're in a "ribbon renaissance" right now with much of this renewed interest being sparked by the success of some of the Royer Labs mics. With the intro of the **R-121** in 1997, Royer proved that ribbons *can* be dependable workhorses for studio and stage and not just delicate recording instruments.

Now, consequently, innovative designs from companies like AEA, Royer, Crowley and Tripp, Coles, and Nady are joining the venerable mics of yesteryear, like the RCA 44, RCA 77DX and Coles 4038.

So when I was offered the opportunity to check out some of the new ribbon mics, I eagerly accepted. Six of the ribbons I auditioned were introduced just in the last two years. I thought it'd be interesting to see how they compared to the old standard ribbon mics. The team of new mics consisted of the Royer R-121 and R-122, AEA R84 and R92, Coles 4040, Crowley & Tripp Studio

Vocalist and Proscenium, and the Nady RSM-2. The veterans consisted of the legendary RCA 44B and 77DX, two of the most revered ribbon mics ever to grace a studio. Though they have been

out of production for years, their value continues to rise and they are still commonly used in studios today.

Another classic ribbon is the **Coles 4038**, the heralded BBC mic. Though this year marks the 50th anniversary of its introduction, it is still in production and can be purchased new today. The **Beyer Dynamic M160** is another veteran that has proven its worth on lots of legendary rock albums, including what many believe to be the "greatest drum sound in the history of rock," the 1971 Led Zeppelin classic "When the Levee Breaks" featuring drummer John Bonham recorded in the stairway at Headley Grange.

So I lined up all 12 of these mics to see how they compared. The sources were rock drums, alto sax, electric guitar, and female voice. Each mic was carefully calibrated to ensure a level playing field. Listening tests were performed using

Chandler TG2 preamps and Cranesong HEDD converters.

The Ribbon Mics (alphabetical order)

Beyer Dynamic M160

Crowley & Tripp Proscenium Crowley & Tripp Studio

AEA R84

Coles 4038 Coles 4040

Vocalist Nady RSM-2 RCA 44B

RCA 77DX

Royer R-121

Royer R-122



#### AEA R84

While there are several "new ribbon" manufacturers that seem to be trying to change the rules by flattening the frequency response, the coolest thing about the R84 is that it sounds like a vintage ribbon with the advantage of lighter weight and smaller size. While it is still a large mic, its yoke and integrated shockmount make it easy to position. On brass and strings, It sounds divine, lending a "Hollywood film score" vibe. While I don't love it on drums and electric guitar, I know others who do. On sax, it sounded very warm with lots of tone, but little air. On voice, it sounds very natural but dark. It takes EQ well, and one can easily add 6dB on the top end to flatten out its response. The pronounced proximity effect, true to most ribbons, is very evident in the R84 and I frequently position it 16-36" from the source.

#### AEA R92

This is the same "large ribbon" mic as the R84 but in a different housing and voiced for




## SEE IT FROM THE OTHER SIDE



Individual Lab Time
Hands-on Training
Over 40 Schools Worldwide
Full and Part Time Courses
Job Placement Assistance for All Graduates
Financial Assistance for Those Who Qualify

AMS-NEVE - Official Training

**Solid State Logic -** Approved Training





New York City\*

1293 Broadway, 9th Floor New York, NY 10001 212-944-9121

Los Angeles

6565 Sunset Blvd., Suite 100 Los Angeles, CA 90028 323-466-6323

Miami

16051 West Dixie Highway Suite 200 North Miami Beach, FL 33160 305-944-7494

Nashville<sup>△</sup>

7 Music Circle North Nashville, TN 37203 615-244-5848

Every new student enrolling in our Audio Technology Program at SAE Institute in the US receives their own Apple iBook and Pro Tools LE digital recording system!

Subject to change without notice: terms and restrictions apply.



1-877-27-AUDIO • www.sae.edu

## Bruce says "I've never heard anything better in a ribbon microphone than Royer's new R-122, ever! Something happened when they put that amp and larger transformer in there and this has become my new favorite ribbon microphone. I always use ribbon mics for their warmth and sweet high frequency response characteristics, but there is something truly unique about the powered R-122's sound quality. My pal Omar Hakim was bouncing off the walls when he heard the first playback with R-122's on overheads on his drum set - they just sound absolutely fantastic! Royer really nailed it with the R-122. Bruce Swedien (Grammy winner, Jennifer Lopez, Michael Jackson, Quincy Jones, Duke Ellington, Count Basie) Visit royerlabs.com to hear Bruce speak about ribbons and to see photos of his current recording session.

## MICROPHONECHECK 1, 2



up-close work. It's a brighter mic with drastically less proximity effect, allowing the talent to work in a more typical LDC fashion, 4-6\* from the mic. It has more definition up top than the R84, but lacks the warmth and majesty that the 84 presents. For the guitar amp and drums, I liked it better. It sounded very nice on sax and voice as well.

#### Beyer Dynamic M160

The only handheld mic in this group, the M160 is unusual because of its small size, unidirectional pickup pattern- and double-ribbon design. It's still being made, along with its bidirectional sibling, the M130. I was honestly surprised it is still in production, since I've seen so few of them in the past 20 years. This mic has an unusual but very distinctive sound. On saxophone, it sounded very present, almost hyped, while still having a nice low end. I didn't care for it on voice, but it made up for that by sounding wonderful on the drums. On electric guitar, I preferred other mics more. It's the second least expensive mic in this lineup. Highly recommended.

#### Coles 4038


With its waffle-iron looking swivel head, the 4038 is one of the most unique mic designs ever and still the favorite ribbon mic of many engineers. It has one of the most unique sonic characters of these mics. With a very pronounced midrange peak, it sounded amazing on drums, even in mono. For female voice, it had a nice presence without much high end. On sax, it had a presence that would cut right through a track, but it sounded a bit pinched to me. On guitar it was not my favorite.

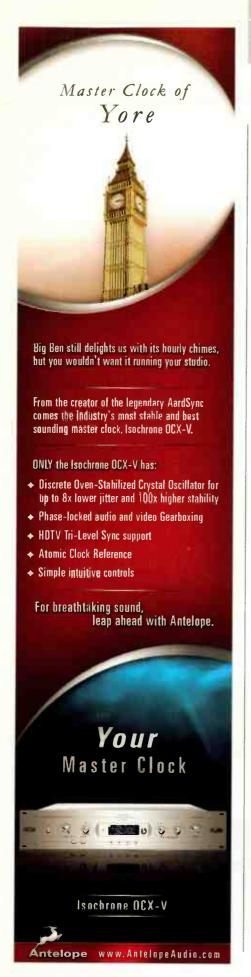
#### Coles 4040

This is a completely new design from Coles and it looks and sounds nothing like the 4038. Its cylindrical shape and dimensions are more reminiscent of a Neumann FET47. It has drastically more top end than the 4038 and feels like the low end extends another octave. While it doesn't have the "uniqueness" of the 4038, it still sounds wonderful. On drums, it was great. The low end "oomph" of the floor tom was delightful. For guitar, it has a lot of power and body that some of the others did not. On saxophone, it felt scooped in the midrange compared to the 4038.

#### Crowley & Tripp Proscenium

When you first pull the Proscenium from its beautiful hardwood case, you may be surprised that it doesn't "look" like a ribbon mic. Several people asked about why I had "condenser mics" in the ribbon session pictures. It looks like a side address LDC. The weight of the mic is the only thing that betrays its lineage. All of the Crowley & Tripp mics are built in the same housing, which is compact and heavy. They all share the same ribbon and magnet assembly. But each model is voiced differently for different applications. The Proscenium is the fullest sounding, designed to be used at medium distances like at the front of a stage, hence the name. I thought it sounded very nice, an admirable first product from this new company. This is a mic that would find many





While I originally intended to research audible differences between the mics, mics were accidentally hotswapped with phantom power applied. While this is not standard operating procedure, all of them survived. Another misconception about the fragility of ribbon mics was tested as well. One of the mics accidentally fell from its resting place atop a stool and landed on the wood floor. Just how delicate are these new ribbon mics? Well, it still worked fine. Yes, it was a Royer. Don't try this at home, but know that if you do, it doesn't automatically mean a repair trip.

uses around the studio. Although I listened to it on only four sources for this comparison, I also tried it on cello and it sounded excellent on all of them. It has less character than the Royers but sounds more neutral than the AEAs. Based on this brief listoning, I would recommend It.

#### Crowley & Trlpp Studio Vocalist

Is the world ready for a "bright" ribbon mic? If so, then the Studio Vocalist is going to be a huge hit. With the fullness of a ribbon and the presence of a frequency-tailored dynamic mic, it could well fit the bill for someone looking for something other than an LDC for vocals. To my ear, it sounds like a marriage of the Proscenium and an SM-57. You can see the upper midrange bump on the frequency response chart and you will hear it too as soon as you plug it in. By comparison with other ribbon mics, it sounds very midrangey. I didn't like it on this female voice in the lineup against the others. But when I took the voice recording home and listened to it in isolation, I heard the admirable qualities that had caused the singer to pick it as her favorite. I used it again on her voice later in the week and it sounded wonderful. The immediacy of an LDC without the fizzy top end and a relaxed presentation (typical of ribbons) that I rarely hear from a condenser. At this price point, I think this may fill a niche that has been empty before. On electric guitar and sax (and trumpet the day before), I thought the mids were too harsh, though on the drums I liked it

#### Nady RSM-2

Frequently referred to as "the Chinese ribbon," this mic is the least expensive of the group by a long shot, by more than half. Borrowing from previous designs, it's establish-

I am frequently asked how different ribbons stack up in terms of output level. I had never tested them, until now. After calibrating them, I noted how much gain each mic took as I mic'd the guitar cabinet. Not intended as a scientific measurement (far from it), these are simply the face plate markings from the Chandler TG2's. They are only intended as a simple reference.

NOW - reduced pricing . . . EVEN MORE Radio & XM Satellite exposure, free website and a NO-OBLIGATION FREE CD just for inquiring!



You've probably already heard about the best place to manufacture your disc

So c'mon—give us a call!

You've more than likely already heard—from your fellow musicians, the BBB, and independent reviewers—that Oasis offers the most reliable and innovative CD and DVD manufacturing and marketing services.

#### So isn't it time for you to give us a call?

We think it is—if you've put your heart and soul into your project. And you want the discs and packaging you send out into the world to truly reflect (or even improve upon) your original vision. And you need help with the crucial task of getting people out there to actually hear your music.

Because if that describes your situation, may we suggest what it calls for?

It calls for Oasis.



web oasisCD.com tel (888) 296-2747, (540) 987-8810 email info@oasisCD.com



Oasis is the only national 6.50 manufacturing company certified by both The Better Business Bureau and BBBonline.

#### FREE MONEY-MAKING CD:

"How to Have a Successful CD Release Party...Without Breaking the Bank!"

Just call (888)296-2747 or visit oasisCD.com/freeCD and enter code EQ (And if you want a free full-color catalog we'll throw that in too!)

#### INCLUDED WITH YOUR CD or DVD PROJECT—THE OASIS TOP™ TOOLS OF PROMOTION:

Your Music on an OasisSampler™ Distributed to Radio Nationwide



XM Satellite Radio Airplay



Galaris/Oasis CD-ROM with 14,000+ Music Industry Contacts



Distribution for your CD/DVD: iTunes Wusic Store



amazon.com

BORDERS.com
Waldenbooks.com

A Full Year of Electronic Press Kit® Service and Exclusive Live Performance Opportunities:

inyl record! It uses bla

chnology! Yes, your fre



SoundScan®, Music-Career Software, Retail Cases, Barcodes



FREE Website with the features musicians need!



6 months free no obligation!

## TRIAL . FREE 7 DAY TRIAL . FREE 7 DAY 1 Æ The Z5600 has won many awards and thousands of fans with its ultra clean and detailed valve sound, nine polar patterns and great performance enhancing looks. This excellent mic delivers a superb vocal recording. with natural warmth and incredible detail, and is an incredibly versatile mic, use it on anything from live drums to a choir. With 9 graded steps between three main capsule patterns, omni, cardioid and figure of eight the Z5600A finds uses in a huge number of applications. Complete with full aluminium flight case, shock mount and a power supply with pattern switching and cables. TRIAL . FREE 7 DAY TRIAL . FREE 7 DAY **Exclusive Worldwide Representative** 617-623-5581 www.sonic-distribution.com

## MICROPHONECHECK 1, 2



ing a niche for itself by introducing the ribbon sound to engineers who have been curious about ribbons but wouldn't spend \$1000+ to satisfy their curiosity. Think of it as a "ribbon primer" for the uninitiated. Ribbon zealots, like myself, who seem to always run out of ribbon mics before they run out of instruments to put them on, will be thankful to have an extra ribbon or two, even if it sees less action than the standards. The RSM-2 has very low output, second only to the R92, and is one of the darkest mics in this lineup. So make sure you have a high-galn preamp and EQ ready. Still, it does have those characteristics of a ribbon mic that are so endearing — warmth, bidirectionality, proximity effect. Some have likened it to the R84, but it is very different sonically. I found the Nady sounded good on electric guitar, with a wooly, gnarly tone. On sax, it felt restricted. For voice, it sounded too dark. On drums, I might find it useful but more like an effect. I think it has a place in the market. For the engineer who is just getting started, there are mics like SM-57s that will be used more and cost less. But for someone who has a decent mic collection, but no ribbons yet, this is a good starting point.

#### RCA 44B

This is the granddad of ribbon mics. For most of the world, this is the one mic they recognize, usually with an NBC or CBS logo on top of it. It played a significant role, not only in the history of studio recording, but in radio and early live sound as well. But how does it sound compared to the mics we use today? For a mic that was introduced in 1932, it holds up admirably. Still a favorite on film scoring stages, the 44 has a dark, full sound that was designed for working at a distance. In circumstances that are typical today, with singers three inches from the mic, it does not sound as good. But get back 3 to 4 feet or more and it has a wonderful natural sound. The character of the 44 can be best described as warm and full. For the drums it didn't sound crisp at all. On sax, it has a vintage tone like you have heard on recordings from the 1940s and 50s. For female voice, I didn't care for it at all, unlike its cousin the 77, which sounded great. It excels on orchestral trumpets and brass, where distance from the instrument is key to its natural sound. It takes the edge off brassy sounding sources and makes them more pleasing to the ear, at least my ear. That's part of the reason that ribbons have experienced such resurgence. They tend to counteract the fatiguing high-end sound of digital recorders. The 44 is a classic and for good reason. It still sounds as good today as it always has.

#### RCA 77DX

This mic surprised me the most. I have tried it in the studio many times and always found things I liked better. But in this listening test, it was one of my favorites. While it doesn't sound anywhere near flat, it imparts a very unique quality to each source. With continuously vari-

# Thinking TAPCO? Think Sweetwater.



S•5 Active Studio Monitor MSRP \$ 499 00

"Clear and focused."

SW•10 Active Subvicoier "Impressive evenness." - Electronic Musician

"Beautifully designed."

- Sound on Sound





\$•8 Active Studio Monitor

Judging from recent magazine reviews. If you're thinking about buying a new set of studio mointors, you should be thinking about the TAPCO S Series. With their genuine Mackiedesigned pedigree and top-notch components, the TAPCO S•5 and S•8 nearfield monitors and new SW•10 subwoofer are being praised as the best in their class. Need a second opinion? Give your Sweetwater sales engineers a cail and ask 'em what they think. That should say it all.



**Sweetwater** 

music technology direct

1-800 222-4700 •

www.sweetwater.com • 5335 Bass Road, Fort Wayne, IN 46808

able pattern control, from omni- to unidirectional, and two hi-pass options, it is the most flexible ribbon mic I've ever encountered. I used a single setting (Uni, M) for all my listening. On the drums, it picked up the pitch of the snare like no other mic in the lineup. For E/G it had an aggressive, edgy, in-your-face sound that none of the others captured. For sax, it was very forward with an unpleasant bite, at least on this horn. On voice, in the studio I thought it sounded small, but on computer speakers outside the studio it had a wonderful presence.

#### Royer R-121

Since its introduction nearly eight years ago, the Royer 121 has become a new standard for recording electric guitar cabinets among engineers who make their living cutting rock and roll and heavy metal music. If all a mic needs is one good trick to justify its existence, then the 121 has earned a well-deserved place in the microphone hall of fame. But it excels at more than that. Its high SPL handling capability makes it a great choice for miking kick drum, snare, brass, and percussion. It does a wonderful job on woodwinds and acoustic guitar as well. For this comparison, the 121 sounded great picking up the drum sound, very good on the saxophone, and although I found it too dark for the vocal sound, it was amazing on the electric guitar sound.

#### Royer R-122

The R-122 is a higher output version of the 121. The magnet assembly is identical, the ribbon identical, the housing identical except for the length of the body (the 122 is longer). The frequency response chart should be identical, right? Well, regardless of what the specs tell you, the 122, with its different transformer and buffered output stage, is a different sounding mic. The output is hotter by about 11dB, according to my measurements, and that can make a big difference when your preamp doesn't have enough gain, like whether you can use a ribbon or not. This ingenious ribbon mic delights first engineers and confounds second engineers. It is the only ribbon I know that requires phantom power - it will not work without it. (I've lost count of how many times I've heard, "There must be something wrong with your Royer. It's not making any sound.") The 122 is brighter in the midrange. For those who like the sound of the 121 but consistently find it too dark, the 122 is the mic for you. On brass, especially low brass like bass trombone and tuba, and for percussion, and woodwinds like clarinet and oboe, I have found it without equal. For this listening session, it did an admirable job on the drum kit, but I like it better as an overhead mic where it picks up not only the cymbals but the tone and body of the toms as well. On guitar cabinets it sounds like a brighter 121, which you may like better or not. On saxophone it sounds very nice, more present than the rounder R84. For voice, I usually prefer other mics. That was my experience here as well.

#### **FULL DISCLOSURE**

I personally own pairs of the AEA R84, R92 and Royer R-122, so I have much more experience with those. My time with the other mics is limited to a few days in the studio.

Did you know that the classic Led Zeppelin song "When the Levee Breaks" was actually written in 1929 by "Memphis Minnie" McCoy, a famous female blues musician who was born in 1897?

#### For more info on these mics:

www.beyerdynamic.com www.independentaudio.com (Coles) www.nady.com www.royerlabs.com www.soundwaveresearch.com (C&T) www.wesdooley.com (AEA)

#### QUICK PICK PEARL DS60

What it is: [from the website] The Pearl DS60 condenser microphone is a multiple-choice stereo microphone. It is the Pearl classic — designed in the '60s offering stereo recording in different modes. The mic contains two rectangular dual-membrane capsules mounted one above the other 90 degrees apart. These capsules capture the nuances of a live performance by achieving a very flat and resonance-free frequency response that extends deep into the lower frequencies and high into the upper frequencies.

#### How it works:

Trying to select and mount two identical mics in your choice of stereo patterns can become difficult at best. Usually the mesh itself or the body of the mic make it nearly impossible to get the capsules as close together as you would like. The DS60 takes the guesswork out of the equation and has mounted two identical capsules inside one body. This is not a new concept but it is an expanded one. These are two large diaphragm capsules with dual layers.

I was intrigued by the mic because I can clearly see the diaphragms and can see how they will line up. There is an indicator etched on the body that shows which was the face of the mic in X/Y mode, as well as another location for M/S.

The other neat thing is that the mic comes with a special cable that terminates in four XLR plugs. It is through the selection of these signals that you can create X/Y, M/S, and Blumlein stereo patterns with the bonus of also using the cardioid, figure-8 and omni characteristics.

This mic is amazing in its detail whether used in close proximity or at a distance. The stereo image created by this mic is mono compatible and very true.

I'm always searching for quality products that provide versatility, and the DS60 fits this bill very nicely. (MSRP \$6,600) —by Scott Colburn

# The best pot better.

Best Digital Audio Workstation/Audio Interface of 2005

E-MU'S Digital Audio Systems have won numerous awards for delivering premium 24/192 converters and powerful DSP processing rivaling the most expensive systems in the world at a price that every musician can afford. E-MU now offers you more features and software than ever before, with new version 1.81 software and an over-the-top software bundle that gives you everything you need to record, mix, master and burn your projects at a professional level.

Check out E-MU's Digital Audio Systems and see how the best keeps getting better.

New E-MU Production Tools Software Bundle included





\$499.99\*



\$399.99\*



\$199.99



\$99.99\*

CardBus Digital Audio Systems for Laptops new shipping!

#### New Version 1.81 Software

- 64-bit driver support
- New sample rates supported
- New optimized ASIO and WDM drivers
- Improved effects and session management









\$499.99\*



\$399.99\*


\* Estimated street price
\*\* not included with the 0404



www.emu.com

Tall-free 888•372•1372





#### **HEAVY DUTY**

# WHEN GRINDCORE WALKED THE of the EARTH Other quitar

by Roberto Martinelli

EQ needed some harder representation, so they got us, the metal dudes, to give you the straight talk about what gear is good, what sucks, and what is good but ain't worth the price for your hard and heavy projects. And by "us, the metal dudes," we're talking about 10-year veteran grinders Utter Bastard and melodic metal worshippers Rubicon, both Bay Area based and both bent on genre domination.

#### PHASE NUMERO ONE

We were so ready to totally kick the Blue Ball (yes, we hear you snickering) to the curb, but then we realized that we hadn't turned on the phantom power switch on our Digi-002 rack. Could you blame us? Blue says it's the first phantom power dynamic mic ever, not that we could figure out what the point was. According to Blue, this gimmick . . . uh, we mean, feature, is good because "a phantom-powered proprietary active balancing circuit maintains a constant pure-resistive 50-Ohm load The experts at Guitar Center had no idea, so we contacted Blue directly. Here's what their rep, Brian McConnon, had to say. "The basic principal of the Ball 'powered dynamic' has to do with the mic's outout stage. A typical dynamic mic gets its output voltage from an electromagnet, making it able to take high SPL, but giving up consistency in frequency response, phase coherence, output gain and noise level. The Ball is a dynamic mic until its active output stage, where it derives voltage from phantom power. This gives the user the best of both the dynamic and condenser worlds by maintaining high SPL while improving consistency and characteristics in frequeny response, phase coherence, output gain, and noise.

The mic is intended to be used anywhere a typical dynamic would be used, but also can be used for more subtle uses normally calling for a condenser, such as drum overheads, strings, or acoustic instruments. It could also be a better choice for the stage because of its rugged construction."

So we looked to see what our peers were saying. A bunch of people went on and on about how cool it looks. Sure, it reminds us of the Jedi lightsaber training ball, but if you're buying mics 'cause they LOOK cool then you should probably get into something else. Others were really into how cool it sounded when recording their guitar amps, which seems like what this thing would be made for.

Turns out that application yielded the least good results, at least if what you want is a beefy, heavy guitar sound. The Ball (suggested retail price \$139, street price \$99) might be good if you want a high, clear, thin sound like on a black metal album with bathroom production, but the meat is very lean, if you catch our drift.


What the Ball surprised us with was how well it recorded vocals. The results, in both harsh and melodic singing (as well as talking), were not too far off the results of our favorite mic of this month's batch, the CAD E-300 2 condenser mic, which is like five times the (street) price. So if you just need to record single vocals, the Ball would be an inexpensive way to get a good result, and for those enamored with aesthetics, the Ball might make a good stage piece, especially since you can, like, palm the sucker and have your hand in permanent seething pose that all the most evil metallers hit.

#### AND THEN ..

To get a better idea of where we stood, we put the Ball up against a directional condenser microphone, the **Marshall MXL 3000** (SRP \$249, street price \$69), in the amp recording event, which we ran through an Ampeg amp with an inexpensive Epiphone guitar with an upgraded pickup and a Death Metal distortion pedal. The Marshall was much less clear, but heavier and meatier. My guitarist liked this better, and for grind or punk or old school death, he'd be right.

But as far as we're concerned, you can't say much about an affordable dynamic mic without bringing up the **Shure SM-57** (SRP \$158, street price \$89), the workhorse of bands both famous and unknown. And sure enough, the SM-57 blew both the Blue and Marshall away for amp recording, being both beefier, heavier, and clearer than either of them.

It really boils down to this though: if you don't have a lot of cash or mics, but need a quintessentially versatile mic that's also nigh bulletproof, stick with the SM-57. It's at this point that we should mention that we



## BROAD SCOPE AUDIO

- · Desktop Audio
- · Live Sound/PA
- · Pro Recording
- Broadcast/ENG
- Electronic Field Production

#### **B&H Pro Audio...**

is uniquely positioned to meet the diverse needs of today's Audio Professional.
Our 30,000 sq. ft. Superstore, comprehensive Website, and experienced sales staff provide real world solutions for the increasingly specific requirements of Pro Media's converging technologies.
Our huge inventory and prompt worldwide shipping make B&H a true one-stop source for every pro-audio need.

800-947-5518 212-444-66**8**8

420 Ninth Avenue New York, NY 10001 visit B&H Online at www.bhproaudio.com

The Professional's Source



PHOTO - VIDEO - PRO AUDIO

also reviewed the stand made especially for the Blue Ball called The Ringer. While this also looked "cool," making us feel like we were in a future/retro episode of Radioland Murders, the only thing that's any good about it is the fact that it's got a shockmount, which we're not really sold on anyway. The problem that this mount exacerbates is making an already unwieldy mic even worse. For example, we couldn't imagine trying to mic a drum kit in any way with the Ball. Neither the mic nor The Ringer comes with any attachment to adjust the Ball's angle, meaning all you can do is 90 degrees from the stand arm (all the Ringer allows you to do is spin the Ball around). What's more, t h e Ball's shape means that miking toms would probably mean you'd have to forgo playing cymbals at the same

time and overdub them like the story goes about what they did on one of those very early Slayer albums.

Final verdict: two years after its release, there may be a reason why The Blue Ball is still the world's only phantom-powered dynamic microphone.

#### SCREECHING, EVER SCREECHING

Alright, so it might have been a little silly to record a guitar amp with a condenser microphone, so we hooked up the Marshall MXL 3000 for some vocal and acoustic guitar tests. We put it up against the CAD E-300 2 and the Neumann BCM 104: all condenser microphones.

Here's what we got.

Our grind growler's lows sounded almost brighter than his screams on the CAD, and the buzzing room fan and humming bass amp that we forgot to turn off were not at all picked up, meaning that the mic did a great job in recording only that which was intended to be recorded. The Neumann came through better on the higher pitched stuff, while the CAD sounded more like it was right up against your ear. But we guess it depends on what you want. To nitpick, we also noticed that there was a bit of distortion on the CAD, even though the level didn't peak, but we have a feeling this was because of the recording medium. Meanwhile, the Neumann was out-of-control sensitive for loud stuff, making it extremely impractical to record anything with power, unless you risk breaking the thing to turn on the decibel-limiting switch (see below).

For the acoustic guitar event, the standings were reversed, with the Marshall and the CAD being about equal, and the Neumann being good, but noticeably inferior. Where the Marshall was heavier, it was also more boomy, while the CAD was brighter but thinner.

Despite these comments, the quality of the recordings of these three microphones done through Pro Tools 6.4 on a Macintosh laptop that we heard through our Yorkville YSM1p speakers were not all that dramatically different. Essentially, it boiled down to a question of price and features. Sure, the Neumann might have been ever so slightly better than the CAD, which was a bit better than the very reasonably priced Marshall, but is the Neumann (SRP \$1,079.99, street \$829) really worth two times the price of the CAD (SRP \$699, street price \$499)? We say, definitely no.

Remember those movies in which the heroes had to gently remove the plutonium core from the doomsday warhead or else all the world would explode? Neumann did its best to re-create that tension for you on a personal level. And while the whole world might not come to an end, you'll be pretty flaming pissed if you damage the fragile innards of your thousand dollar Neumann after you pull out the little the screw to remove the protective casing and take out the core just so you can enable the -14db switch. This is the only way to do this. Someone tell Neumann that planned obsolescence is supposed to only appear coincidental.

In contrast, the **CAD E-300 2** has its decibel-reducing switch conveniently right on the front of the microphone. It also has switches that toggle uniphi-, and omni-directional recording, and a power switch, none of which the Neumann has. The CAD also comes with a shock mount and a good protective case (the Neumann does not). All this for the same practical recording quality, and at half the price. We're psyched for when we'll have backup singers for Rubicon, and for when we record drums, to use the CAD as an overall room recorder, even farther behind our twin **AKG C-1000** overheads.

Now, if you're some sort of mic geek, you're shaking your head, saying, "yeah, but the Neumann is meant for BROADCASTING, not for screaming, growling, or doing alarm clock vocals in general." Point taken, and one of the **BCM 104's** vaunted features, the replaceable screen (for hygiene purposes), is proof of what race this horse is running in. But vocals are vocals: whether they're excruciating or sublime, you still want to hear all the facets of their sound, and two times the price is still two times the price.

Oh, by the way, just to stir up some more trouble, we checked to see how our aforementioned **AKG C-1000s** (SRP \$318. Street price \$199, or two for \$298) fared against the other condenser mics we're reviewing. Just for the hell of it. Wouldn't it be so much easier if everything performed according to price? You'd know what you were paying for. Well, the C-1000 was in the same ballpark as the CAD and Neumann (who were superior). So again, if you don't have a bunch of money and need versatility, pick up a couple C-1000s (or Marshall MXLs, as they're even more reasonably priced, but not quite as good or versatile). If you need a highly versatile mic with the intention of recording vocals, the CAD E-300 2 is highly recommended. And don't forget to get a pop shield.

#### **BLUE BALL**

**Pluses**: sounds good on vocals, it looks snazzy, might usher in a new era of posing if vocalists palmed it on stage

Minuses: bulky size and lack of mobility give it limited uses, guitar amp recording was clear, but thin, Ringer attachment rather silly, and enough with the blister packaging, already

#### MARSHALL MXL 3000

Pluses: reasonably priced uni-directional condenser microphone, good sound for vocals, acoustic guitar and overhead miking, solid protective case

Minuses: uni-directional means limited uses for vocals, setting up the mount to attach to a stand a bit of a pain

#### **CAD E-300 2**

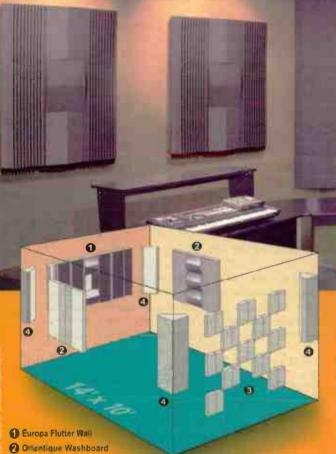
Pluses: picks up what you want to record in high quality, without recording unwanted ambient noises, very practical and intelligent switches, highly versatile in vocal duties, as well as an overhead or room mic Minuses: can be a little tricky to mount

#### NELIMANN RCM 104

**Pluses:** perhaps the best of the lot purely for vocals, intended for broadcasting, changeable protective screens may be attractive for situations with multiple users

Minuses: instrument miking not as hot as you'd expect, utterly preposterous placement of important switches, isn't worth the price for just about any music recording project, no protective case (aside from the cardboard cylinder that it comes in), angle adjustment impossible with basic microphone purchase

# Take Control of Your Room!



- Scand Scatter Blocks
- Australis Bass Trap



#### **Europa Flutter Wall**

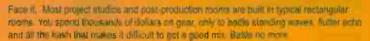
Reduced Irent-to-and/ umo stational inglies and munior folgetists. Durens of country pullerns to choose from Promistinal \$149



London Z14 Studio

#### Orientique Washboard

Ablashs primary reflections and aldestyside futter: Eliany critative outtoms to choose from Processor of \$140°



in this is and Primage, sticle a new concept in breadly, it is coustinal treatment that is easy to install, additionally and has the use and performance of an included with designed studio.

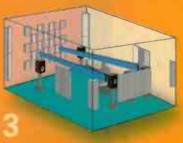
Primary is bained a modular concept whereby printed in colonic stept libeoro is are combined to regalize the four main problems community to all square forms. The Europe Flutter Wall controls front-to-back flutter and works with the Scandia Scatter Blocks to reduce standing makes. The Orientique Mash poards reputers the mash and population primary reflections. The Australia Bass Trap is a corrier and be lifted tighter and have and brings balance into , war from

#### **London Calling for Under \$679**

The London Z14 is one of more than a dozen studio packages available. London combines all four industries steins into one affordable parkage common Station stan at \$550" Other packages included lie live. York Voice-Over Books, Rig Volus Suites, and Montreal Studios. With complicity room treatments starting at \$350° on other accustic. treatment is a afficial to a first and the proof

For more information visit www.primincountil com or see your local pro-audio shop and

#### Tell 'em vou want to take control!



#### Scandla Scatter Blocks

Afterdably attenuable to diffusion. Nation sounding and mittens starting again 12 cmall in patients to the repulsion in the state of the



PRIMACOUSTIC

#### Australis Bass Trap

Effective down to 45Hz, services on basis testantina orașe Carlivilaiă n comers or on walls Prost at 585" mpt



3 X 3!!!

## Mic It Up!

Three microphones. Three price ranges. Do you have to drop big bucks to get a great microphone?

by Mitch Gallagher

The Tweaky Bits

AT2020

Price: \$169 MSRP, \$100 street

Type: Fixed-charge back plate, permanently

polarized condenser
Electronics: solid-state
Polar pattern: cardioid

Frequency response: 20Hz – 20kHz Maximum SPL: 144dB @ 1kHz Power: 48-volt phantom

Included accessories: pivoting standmount,

soft carrying pouch

Contact: audio-technica.com

MA-200

Price: \$995 MSRP

Type: externally excited condenser

Electronics: tube
Polar pattern: cardioid

Frequency response: 30Hz - 18kHz, ±2.5dB

Maximum SPL: 136dB @ 1kHz Power: dedicated power supply

Included accessories: hard carrying case, hard mic case, power supply, cable, shockmount

Contact: mojaveaudio.com

Phantom V

**Price:** \$2,675 MSRP, \$2,200 street **Type:** Pressure gradient transducer

Electronics: solid-state

Polar pattern: cardioid, omni, figure-8 Frequency response: 20Hz – 22kHz

Maximum SPL: 142dB Power: 48-volt phantom

Included accessories: hard carrying case,

shockmount

Contact: brauner-microphones.com (distributed

in the U.S. by TransAudio Group,

transaudiogroup.com)

It's a mic lover's world out there. I mean, how many hundred models are there available on the market today? All types of mics from all over the world, and at all price ranges. I've got a mic locker that's stocked with a variety of different things; some, like my **Soundelux U99** get used all the time. Others — and I'm not mentioning any names here — maybe should go up on eBay. But in reality, they're all colors that I use to get particular effects, so I hang on to all of them because they're all useful.

But right now I'm sitting in front of three large-diaphragm mics. They couldn't be more different from one another: tube, solid-state, single-pattern, multiple-pattern, pad, no pad, from Germany, China, and at prices that span a wide range — one of them is 15 times as expensive as one of the others. But here's what we're talking about:

Audio-Technica AT2020 (\$169 MSRP, \$100 street)
Mojave Audio MA-200 (\$995 MSRP)
Brauner Phantom V (\$2,675 MSRP, \$2,200 street)

No rational engineer would ever say that these three mics are competitors. They're at far too different price points to make any kind of apples-to-apples comparisons. But that's why *I'm* here, to set these mics up and give them a listen on a variety of sources to figure out: Is one *really* 15 times better than another? And can you get by without spending a wad of cash for a large-diaphragm condenser?

I cocooned in to give these mics a once over. My new studio (am I ever gonna settle in one place for long?) features a nice, quiet, acoustically controlled iso booth that's perfect for really focusing in on the sound of a source with a microphone. For today's sessions I'll be hitting the diaphragms with male vocals, steel- and nylonstring acoustic guitar, and a couple of screaming guitar amps.

#### THE BASICS

The AT2020 is finished in matte black, and has a look, heft, and "feel" that's reminiscent of my AT4040s and AT4050, though it has the same squared-off top and grille style as the AT3035 and AT3060. The mic comes with a soft carrying pouch and a pivoting standmount, which threads onto the bottom of the mic for security. The AT2020 fills out the Audio-Technica line with an amazingly affordable side-address large-diaphragm mic that's aimed at general-purpose use in home and project studios. But there's no reason it

can't be used in pro studios, too.

The MA-200 resembles a U 87 in appearance, with a matte black body and silver grille. It's a heavy mic, and screws onto the included spider-style shockmount. Other accessories include a hard case for the mic, a power supply, 7-pin mic cable, and a larger hard case that holds the mic (in its case) and all its accessories. The mic was designed by David Royer of Royer Labs ribbon mic fame, and is manufactured in China using components specified by Royer. In fact, Mojave ships some components (such as the Jensen transformers and tubes) to China for the assembly. A 24-hour burn-in and all quality-control checking is done in the U.S.

The Phantom V is brother to the Brauner Phantom C, which is a cardioid-only version. It's finished in satin nickel, and includes a 10dB pad

Jealousy rears its ugly head.




It's about quality, not quantity." • Visit crownroyal.com

CROWN ROYAL IMPORTED IN THE BOTTLE - DLENDED CANAD IN WASKY - 10. ALCOHOL BY VOLUME (80 PROOF) - 2005 THE CROWN HOLD CO. PARY LOR VALVE CT

### JOSEPHSON ENGINEERING



"Literally the only microphone used on every session."
-Steve Albini



## MICROPHONECHECK 1, 2



and a polar-pattern selection switch on its body. The Phantom V is surprisingly solid and heavy, and snaps firmly into its unique "C"-shaped shock mount. Also included is a hard case that holds the mic mounted in its shock mount. Dirk Brauner designed and builds the Phantoms in Germany; the intent was to make a lower-cost, flexible large-diaphragm mic based on the capsule in the VM-1 mic that could be used both for vocal and instrument miking applications.

#### IN USE

The first application most engineers think of for large-diaphragm mics is vocals. All three of our contenders excel in this application. The AT2020 offers a nice, round tone with good dynamic response. The mic doesn't suffer from the "over-hyped top" syndrome that many moderately priced mics seem to be afflicted with. The top is open and contained, with good detail, but without excess fizz or harsh screech.

The MA-200 has a wonderfully fat, chewy midrange, with full, tight bottom (*Eaasssy*...—Editor). It also has natural-sounding top-end. If you've heard a tube '47 or one of several clones on the market, the MA-200's mids and lows will immediately sound familiar to you;



### **KEEP IT SIMPLE**

The i5 is designed with one purpose in mind: To be the best all-purpose dynamic instrument microphone on the market at a price that everyone can afford. We succeeded!

With over 20 years of experience in designing and manufacturing high quality, high performance dynamic microphones, Audix brings you the i5 - a perfect solution for a wide variety of tasks. Both on stage and in the studio, the i5 handles guitar cabinets, horns, percussion, acoustic instruments, and even vocals.

Simple, elegant, and easy to use, the i5 is able to handle over 140 dB of SPL without distortion.

### **Main Features**

- All purpose utility mic for stage and studio
- · Easy to set up, simple to use
- Right cardioid pattern for feedback control
- VLM (very low mass) technology
- Frequency response: 50 Hz 15 kHz
- · Clear, natural sound reproduction
- · Durable cast body with protective steel grill
- · Built to last a lifetime







### MICROPHONECHECK 1, 2

to my ears it's a bit more open on the top end. True story: My wife heard tracks I'd recorded of my voice from upstairs and thought that I was singing live — the MA-200 can sound *very* natural.

The Phantom V loves vocals. In cardioid mode it has full bottom end, and a present, punchy midrange that really makes vocals pop. The top end is airy and detailed. The dynamics are outstanding. The Brauner mics don't attempt to copy "vintage" mic sounds; they proudly sport a tonality all their own that works very well. Vocals tracked with the Phantom V have a nice presence that sits well in mixes, with excellent intelligibility.

All three mics did well on steel-string and nylon-string acoustic guitars; any one of them was great for tracking. The AT2020 has natural midrange and good dynamics. Its restrained low end kept boominess under control when the mic was too close to the soundhole; excellent for seating a strummed steel-string part in a rock mix. The MA-200 sounded fat and rich, with round bottom end and natural highs. It had wonderful presence without sounding strident. The Phantom had extended low end and exciting detail on top; you could really hear fingers on the strings. It benefited from being placed slightly farther back than the other two mics. I especially liked the Phantom in figure-8 pattern for steel-string where it had fatter bottom. For classical quitar I preferred the omni pattern with its more balanced bottom end and lack of proximity effect.

On electric guitar, the Brauner had thick bottom end and lots of clean top; this worked particularly well on cleaner tones. The MA-200 picked up midrange crunch like crazy, and captured nice low-end thump. There was no annoying fizziness in Its top end. The AT2020 delivered round midrange, without excess bottom; its tone sat well in a dense mix without EQ.

The shockmounts for the MA-200 and Phantom V worked very well. The Phantom's shockmount was especially easy to position with its long, easy-to-grab adjustment lever. The AT2020's pivot mount was more difficult to get into certain positions; I had trouble hanging the mic upside-down for vocals, for example. The Brauner snaps into its mount quite tightly. The AT2020 and

# Here's why MORE musicians shop at



Over 40,000 products to choose from.

# Guaranteed Low Prices!

We'll meet or beat any verifiable advertised price.

### & FREE Shipping!

We'll send your gear **FREE** on most orders over \$199.

### 🎳 Fast Delivery!

Most orders **DELIVERED TO YOUR DOOR** in 2 to 3 business days.

### 100% Satisfaction!

Take 45 days to decide you're totally satisfied.

THAT'S THE BEST GUARANTEE

IN THE MUSIC INDUSTRY!

### **Easy-to-Use Website!**

The #1 source for music gear and information online!

### VIP Concert Sweepstakes

Win VIP concert experiences, great gear, and more!

www.musiciansfriend.com/free

VISIT OUR VEBSITE *TODAY* 

Musician's Friend

CALL FOR YOUR FREE CATALOGS NOW

1-800-436-6981



visit www.musiciansfriend.com/free, call 1-800-436-6981,

or fill out this coupon, put it in an envelope, and mail it to: Musician's Friend, Dept. CR, P.O. Box 1117, Draper, UT 84020-1117

STATE

SPECIFY SOURCE CODE:

NAME

**ADDRESS** 

CITY

ZIP

EMAIL ADDRESS

**World Radio History** 

# MISSING AN ISSUE OF EQ?



# Call now to complete your collection!

### 800-444-4881

Monday - Friday 7am - 5pm cst Outside the U.S. call 785-838-7500

### **Music Player Network**

A Division of United Entertainment Media, Inc.

2800 Campus Drive 
San Mateo, CA 94403
Tel. 650-513-4400 
Fax 650-513-4642

www.musicplayer.com www.eqmag.com



CMP

MICROPHONECHECK 1, 2



MA-200 both screw into their mounts for extra security. The AT2020 can also use the optional AT8458 shockmount.

All three mics have low self-noise — even on quiet sources like classical guitar, none of them had noise problems. The pad on the Phantom allows it to stand up to ridiculously loud sources, but all three mics handled high volumes well.

### WHICH ONE?

The obvious answer to "which of these mics should I buy?" is: All of them! Each of these mics has a unique tonality and is valuable for that fact alone. Beyond that, it really depends on what you're after. If you want an affordable mic that will work on a wide variety of sources, the AT2020 is hard to beat. It sounds great, is quiet, and, sheesh, at that price, go out and buy a pile of them. Not that you'll want anything to happen to them, but for a "pro" studio, if they get beat up by errant drum sticks, you won't be out a bundle. For a home or project studio, this is a great mic to get you started. Good for vocals and instruments, if you can only afford one decent condenser mic, the AT2020 should be a contender for you.

At its \$1,000 price point, the MA-200 is simply amazing. You'll immediately recognize the



# DESKTOP AUDIO

- · Stand-Alone Software
- · Audio Interfaces
- · Plug-ins
- · Virtual Instruments
- · Computers
- · Computer Peripherals
- · USB/MIDI Controllers
- · Sampling Libraries

### PRO RECORDING

- Microphones
- · Preamps
- · Mixers
- · Processors
- · Studio Monitors
- · Digital Recorders
- Duplicators
- · AD/DA Converters


800-947-5518 212-444-6688 420 Ninth Avenue New York, NY 10001

visit B&H Online at www.bhproaudio.com

The Professional's Source







### MICROPHONECHECK 1, 2

debt it owes to the tube '47 — if you're after that fat, punchy, chewy '47 tonality with a more open top end, the MA-200 will do it for you. Some mic snobs might be put off by this mic's Chinese manufacture. Forget about It. The MA-200 rocks no matter where it was made. For a grand, it's a stupid-good deal. In fact, the MA-200 has become one of my favorite microphones.

And even though the Brauner comes in quite a bit more expensive than the other two mics, it offers multiple polar patterns, a 10dB pad, and an open, full, rich tonality that's especially flattering to vocals. It also excels on acoustic instruments. If your budget allows you to step up, then the Brauner mics are superior transducers that offer a complementary sound to many of the old standards.

Taken in context, all three of these mics are excellent sounding instruments, and are each great values at their respective price points. If you're waiting for me to declare one the winner, you'll be disappointed. All three do what they are intended to do at their price DOINT. Does the AT2020 compete directly with the Phantom V. for example? Yes and no. I'm not going to tell you there's no difference in the response of a \$170 mic and a \$2,700 mic - of course there is. The extra money for the Brauner is well worth the detail, dynamic response, and richness. But that doesn't mean that the AT2020 isn't a fine microphone, offering a sound all its own that's equally valid in the right applications — even in a mega-studio.

As for me, I can only afford one of these right now, and what my studio needs is best met by the MA-200. And that's the only way to choose a mic, regardless of whether the price is rock bottom or sky high: buy what you need and what sounds good.





your favorite

artists up close

& personal

MEET THE STARS MAKE CDs, GET AUTOGRAPHS, HANGOUT, AND INTERACT! LEARN HOW TO PLAY!—IT'S EASY MASTER CLASSES TAUGHT BY TOP-MUSICIANS **EXCLUSIVE PERFORMANCES** HOME RECORDING WORKSHOPS

MEET THE EDITORS OF GUITAR PLAYER, BASS PLAYER, **KEYBOARD & EO MAGAZINES** 

& MUCH MORE!

LES PAUL Keynote Speaker

**LARRY CARLTON** 

LISA LOEB

the hottest gear

on the market

**JOHNNY A** 

**DAVID ELLEFSON** 

**ERIC KRASNO** 

PEPPER'S GHOST

**ANDY JOHNS** 

subject to change

Proceeds from Music Player Live! will benefit VH1 Save The Music's charitable programs

PLUS—GET YOUR HANDS ON THE LATEST GEAR AT MUSIC PLAYER LIVE! AND IF YOU DIG IT, YOU CAN BUY IT HERE THROUGH OUR EXCLUSIVE RETAIL PARTNER.



**FLAGSHIP SPONSORS** 





an all star

concert













**GOLD SPONSORS** 



































For more information please visit www.musicplayerlive.com











**World Radio History** 



by Lynn Fuston

So, let's say you're out on a cruise ship in the South Pacific and your ship goes down. You swim ashore on a deserted tropical island. Fortunately, you were able to grab one thing before the ship sank — the backpack containing your trusty PowerBook and portable recording system.

You look around at all the wonders of this tropical paradise and hear the birds chirping and immediately think "I need to record this." You reach into your backpack and pull out? That one mic that you managed to salvage from the sinking luxury liner. And that would be...?

### THE CREW

### Michael Bishop

Oscar Peterson, Dave Brubeck Quartet, Dizzy Gillespie, Gerry Mulligan, Mel Torme

### Ross Hogarth

Ziggy Marley, Coal Chamber, Mötley Crüe, Melissa Etheridge, John Mellencamp

### Pucc Long

Wilco, Sixpence None the Richer, Relient K, Newsboys, Dolly Parton, DC Talk

### F. Reid Shippen

India Arie, Atticus Fault, John Hiatt, Cece Winans, Back Street Boys, Avalon

### Bil Vorndick

Bela Fleck, Jerry Douglas, Doc Watson, Leon Redbone, T-Bone Burnett

### Michael Wagener

Motley Crue, Accept, Metallica, Alice Cooper, Skid Row, Janet Jackson, Queen


### MICHAEL BISHOP

"If money was an issue, I think I'd pick three of the Audio-Technica 4049a, small diaphragm omni mics (\$595). I've used it just enough to know that it works well. My other option would be the Oktava MC-012 (\$193) with the interchangeable capsules.

My first choice, though, would be the Sennheiser MKH-800 (\$2950). All the headroom you could ever want, infinitely variable patterns, frequency response to 50kHz, super quiet, terrific resolution without making itself apparent. It would work anywhere to record anything. And the omni pattern sounds like a true omni. That would be my best choice.

### ROSS HOGARTH

"If I could only pick three mics, I would start this way: large diaphragm condenser (LDC), ribbon, small diaphragm condenser (SDC). To feel like I would have the tools needed to be effective in any situation, I would need those bases covered. I think



Every order placed from July 26 to October 25, 2005, enters you to win. For complete details visit <a href="https://www.musiciansfriend.com/joss">www.musiciansfriend.com/joss</a>

Call 1-800-217-5203 for your FREE catalog. Source Code: JOSS

No purchase necessary. Not available in Florida or New York.

# MICROPHONECHECK 1, 2

However unlikely it may be, this is a true tropical island recording story.

Dateline: May 2001. Location: Western Samoa, halfway between Hawaii and New Zealand. One engineer, one PowerBook, three mics, and lots of Samoans. To read the rest of the story of my "studio in a suitcase" adventure, check out <a href="http://www.3daudioinc.com/samoa\_travelog.html">http://www.3daudioinc.com/samoa\_travelog.html</a>.

recording vocals is first and foremost.


So on a budget, I would go with the older AKG 414. It's an incredibly versatile mic. It can take gain, has a built-in pad and roll off, and the CK12 capsule sounds generally excellent on many singers. It is an all around good useful mic. Many other mics fall into this category, like the Shure KSM 32 (\$1029), Neumann U87 (\$3180), Soundelux U195 (\$1350), Mojave M200 (\$995), Audio-Technica 4033 (\$595) or 4060 (\$1495). The LDC also rules as a pair for room-ambience recording or distant miking.


For my ribbon mic, it would have to be a **Royer 121** (\$1195). I'd pick this because it has such wonderful midrange on guitars, horns, B3, percussion, drums, you name it. I don't think I could make any recording without a ribbon mic. So I'd pick the Royer over the other ribbons for its incredible versatility.

For my small condenser? Either a Schoeps CMC 5U (\$1324 with MK2H capsule), or a DPA (B&K) 4011 (\$1850) or a Neumann KM 84 / 184 (\$950). I know it is not exactly low budget, but the DPA 4011 remains

my most used SDC. For me, the focus and clarity of an SDC is needed in the studio to balance the large condenser and ribbon mics. For close miking of acoustic guitars, percussion, and overheads on drums/cymbals, I will go to the SDC. As far as a pair, it's hard to decide whether to take the large condenser pair over the small condenser pair. I think it would depend on the defined space I would be recording in. In general, I think the small condenser pair would be used more frequently in a smaller confined space.

With an unlimited budget, I would stick to the same categories. I would start with a great old AKG C12 or an original Neumann U47 or a Telefunken 251 with a pattern select box that works so I could record in omni as an option. These mics are just the consummate vocal mics. They also shine as acoustic instrument mics and all around beautiful tools. As far as newer builds on tube mics in particular, Tracy Korby,







These companies would be very happy to assist you in obtaining more information about their products and services. Please contact them via phone or online. For a better response, tell them "I saw it in EQ!"

COMPANY	BUONE	For a better response, tell them it saw it in EQ:	DI COM
ADK	PHONE 360 566 9400	WEB www.adkmic.com	PAGE #
Alesis	401-658-5760	www.adkmic.com www.aalesis.com	39
Antelope	401-030-3700	www.antelopeaudio.com	58
Applied Research & Technology (ART)	585-436-2720	www.artproaudio.com	34
Audio Technica	330-686-2600	www.artproaudio.com	33
Audix	800-966-8261	www.audio-technica.com	71
Auralex Acoustics	800-95-WEDGE	www.auralex.com	72
B&H Pro Audio	800-947-5518	www.bhproaudio.com	65, 75
Broadcast Supply Worldwide (BSW)	800-426-8434		83
CAD	800-762-9266	www.bswusa.com www.cadmics.com	38
Cakewalk	888-CAKEWALK		43
Clarion	800-Vivaldi	www.sonar4.com	72
Conservatory Of Recording Arts & Sciences	800-562-6383	www.clarionins.com	36
Crane Song	715-398-3627	www.audiorecordingschool.com/eq.html	
Crown Royal	713-390-3027	www.cranesong.com	80 69
Digidesign	650-731-6300	www.crownroyal.com	29
Disc Makers	866-294-8829	www.digidesign.com/icon	
Earthworks	603-654-6427	www.discmakers.com/eq	45 49
E-MU	877-742-6084	www.earthworksaudio.com	63
Frontier Design Group	800-928-3236	www.emu.com	47
GC Pro	800-935-MYGC	www.frontierdesign.com	3
Ilibruck	800-662-0032	www.gcpro.com www.illbruck-sonex.com/eq	82
International Songwriting Competition	615-251-4441	www.morack-sonex.com/eq www.songwritingcompetition.com	48
JBL	818-894-8850	www.jblpro.com/LSR	5
John Lennon Songwriting Contest	010-054-0000		53
Josephson Engineering	831-420-0888	www.jlsc.com www.josephson.com	70
Lexicon Pro	801-568-7567		35
M-Audio	626-633-9050	www.lexiconpro.com www.m-audio.com	C3
Mackie	800-898-3211	www.mackje.com	C2-1, 51
Mark Nason Footwear	000-030-3211	www.skechers.com	57
Mark Of The Unicorn		www.motu.com	C4
Marshall Electronics / MXL	800-800-6608	www.mota.com www.mogamicable.com	31
Millennia	530-647-0750	www.mil-media.com	37
Musician's Friend	800-436-6981	www.musiciansfriend.com/free	73
Musician's Friend	800-436-6981	www.musiciansfriend.com/joss	75
Music Player Live!	000 100 0001	www.musicplayerlive.com	77
Oasis CD Manufacturing	888-296-2747	www.oasisCD.com	59
Omnirax	800-332-3393	www.omnirax.com	76
Phonic	800-430-7222	www.phonic.com	44
PMI Audio Group	877-563-6335	www.joemeek.com	32
Primeacoustic	604-942-1001	www.primacoustic.om	67
Royer Labs	818-847-0121	www.royerlabs.com	56
SAE Institute	877-27-AUDIO	www.sae.edu	55
Shure	077 27 710010	www.shure.com	15
Sonic Circus	888-SC4-GEAR	www.soniccircus.com	80
Sonic Distribution	617-623-5581	www.sonic-distribution.com	60
Sweetwater Sound	800-222-4700	www.sweetwater.com	21
Sweetwater Sound / MOTU	800-222-4700	www.sweetwater.com 92-93, 94-95	
Sweetwater Sound / Tapco	800-222-4700	www.sweetwater.com	
T.C. Flectronic	818-665-4900	www.tcelectronic.com	61
Universal Audio	866-UAD-1176		
Vintech	877-4-MIC-PRE	www.uaudio.com/LA3A-clone 11 www.vintech-audio.com 82	
West L.A. Music	310-477-1945	www.westlamusic.com 76	
Yamaha Corporation of America	877-YAMAHA5	www.yamaha.com	23

# MICROPHONECHECK 1, 2

Soundelux, Blue, and some others are doing very fine work.

Next I would add a stereo **Royer SF24** phantom-powered ribbon (\$3795). This is my new favorite mic. It's an amazingly detailed ribbon mic with many of the great attributes of condenser mics. These days I don't do a recording without having the SF24 up and ready.

Lastly I would probably go with an old **Neumann KM 54** as my small condenser, or still stay with the **DPA 4011**. The Neumann KM 54 is just a beautiful mic, with its nickel capsule. Either way I would be a happy guy.

### **RUSS LONG**

On a budget, the **A-T 4047** (\$745) is an amazing sounding mic for an amazing price. It sounds vintage and is astonishingly versatile.

My new favorite dynamic is the **Heil PR-40** (\$325). It sounds every bit as good as any \$750 condenser, and it takes a ton of level. It can work wonders on kick and snare and then do just as well on a vocal

or acoustic guitar.

I'd pick a pair of **A-T 3031s** (\$259) as well. This mic works well on any acoustic instrument and is an all around great-sounding mic that only costs around \$200.

If price was no object, then the **Brauner VM1-KHE** (\$10,000) is the most amazing vocal mic I've ever heard and it's the only extremely high-end mic I've found that works on almost everyone.

Add a pair of **Earthworks SR-77** (\$2100/pair). They sound good on everything. Extremely natural with a great sounding top end (that extends to 30kHz).

And the **Royer R-122** (\$1,695), which makes guitars sound legendary.

### F. REID SHIPPEN

Budget: **SM-57** (\$158): What can I say. It just sounds good.

### Marshall V69 Mogami Edition (\$399):

An amazing mic for an amazing price.

**A-T 4051** (\$595): sounds killer on acoustic guitar.

Price No Object: SM-57, U67 (x2)

Royer 121 or Coles 4038 (\$1,424)

### **BIL VORNDICK**

Budget: **Shure KSM-27** (\$575): works on vocals, instruments or amps. **Shure KSM 109** (\$305): works great on acoustic instruments. **Shure SM-57**: sounds good on anything.

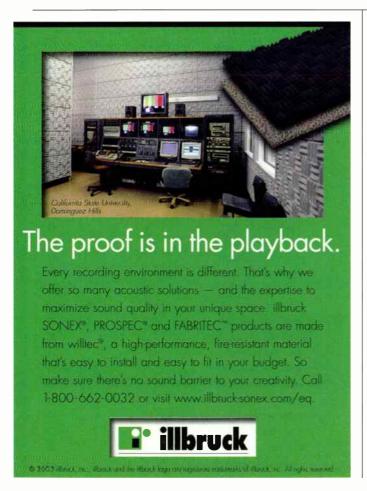
Price No Object: Neumann U67: because it sounds good in so many different applications. Neumann U47: you could use that to mic a whole drum kit.

Stereo AKG C-24: you could use it on anything else.

### **MICHAEL WAGENER**

On a budget? Two **SM-57s** and an **SM-58** (\$188). I can make a record with those.

On the other end of the scale, the **Soundfield MkV** (\$8,580) would be on my list. It's the most natural sounding mic I've ever heard. It will do stereo and surround. Add a **Soundelux E47** (\$4,500) for male vocals and a **Royer 121** for electric guitars. I could be happy with just those three.





# For \$1299<sup>99</sup> you get a world-class front end to your computer recording setup!



Tascam FW1884 DAW with FREE AKG K240 Headphone & C2000B Mic plus Boom Stand and 25' Mic Cable!

BSW's FW1884 package is an incredible deal! For the price of the FW1884 alone we're throwing in an AKG K2405 professional studio headphone, the C2000B studio condenser microphone, a sturdy mic boom stand and a 25 ft. mic cable! All with free shipping! Plus now, through 9/30/05 get a \$150 rebate on the FW1884 direct from Tascam! For details go to www.bswusa.com. The FW1884 is a professional DAW control surface and audio/MIDI interface that uses high-speed FireWire connectivity to deliver lightning-fast, robust performance. NEW Version 1.30 software allows the FW1884 to send commands to soft synths, plug-ins and MiDI sequencers directly through its FireWire interface, adds GSIF-2 compatibility to function as a low-latency audio/MIDI interface for GigaStudio3, and improves compatibility with Apple

PowerMac G5 computers. Order today!!

LowestPrice@bswusa.com Package Only \$1,29999

ist \$₹,079 You Save \$779 AND get FREE SHIPPING when you order on the web • Order Item Number: FW1884PKG

### Save SERIOUS MOOLA with BSW on these fine items:

FRONTIER

The World's **First Wireless Remote Control** for Your DAW!!

TranzPort frees you from

your computer, allowing you to control your Pro Tools, Cubase, DP or other DAW system...from anywhere in your studio. Instead of being stuck in front of your computer to compose and record, TranzPort gives you the freedom to move around. Use transport controls, set markers, control pans, punch in/out, start loops, and more. TranzPort is bidirectional so it provides feedback to you on signal levels timecode position, track names, etc.. Get it from BSW today!

TRANZPORT List \$249.00

LowestPrice only\$199

### 25-Key MIDI Keyboard Controller

The Alesis Photon X25 combines superior USB/MIDI control and

quality recording into one super-functional controller. With the Axyz Controller dome, and over 60 immediately accessible controls, you'll have powerful MIDI control of your plug-ins. Plus it provides 24-bit, 44.1/48 kHz audio via balanced, stereo I/Os. Order online and get FREE shipping!

PHOTONX25 List \$299.00

LowestPrice only \$199!

Same Day Shipping

ALESIS

### **Active Desktop Monitors**

M-Audio's advanced crossover technology insure the highest-fidelity sound in convenient desktop monitors. With the DX4s you get 4" LF driver/1" HF drivers, 18 watts/channel amplification volume control, 1/8" headphone jack (that's cool), 1/4" TRS and RCA connectors. Sold as pair

DX4 List \$199.95 LowestPrice only \$149 pr.



Finally an affordable 9V-powered condenser mic with all the accessories for your home desktop recording studio. Perfect for vocals, instruments or for voice-over speech to liven CD recordings, podcasts or for sound effects. Includes Marshall MXL microphone, desktop stand, XLR cable w/mini-plug and 1/4 adaptors and 9V battery.

MXL-DRK List \$149.95

LowestPrice only \$99!

Marshall Electronics

### **AKG Wireless Headphones**

Looking for a professional wireless headphone? This AKG set provides semi-open ear cups and a self-adjusting headband for a comfortable fit. Auto-tuning provides reliable reception and automatic gain control makes hookup and operation simple, K206AFC List \$134.00

LowestPrice only \$99%!

### **Lowest Price** on MOTU MachFive!!

MOTU MachFive is the ultimate sampling software, and it also works as a plug-in. It features

MOTU superb sound quality with 24-bit/192 kHz/surround support; unlimited polyphony/low latency; create stacks, splits and layers in seconds; arge selection of effects. Check out more MOTU products and get the lowest prices at www.bswusa.com. \*\*MACHFIVE List \$395.00



### It's Finally Here! The Presonus ADL 600 Tube Pre

The ADL 600 two-channel tube mic preamp is packed with six vacuum tubes (three per channel), military-grade switched attenuators, with analog VU and LED metering. The ADL 600 utilizes extremely high voltage power rails (600V peak to peak) delivering 75 dB of gain, over 30 dB of headroom, and extremely wide frequency range of 5 Hz-80 kHz. Wow.

ADL600 List \$2,495.00

LowestPrice@bswusa.com

PreSonus 44

FREE SHIPPING ON MOST ORDERS OVER \$189!!! Just make your purchase on our website and we'll cover the shipping!

Lowest Prices at: www.bswusa.com

1-800-426-8434

LowestPrice bswuse com

**World Radio History** 



### THE FIREPOD

FIREPOD is a 24-bit/96K 10x10 FireWire recording system with eight class A PreSonus microphone preamplifiers, SPDIF and MIDI I/O, and Cubase LE 48-track music production software.

SRP: \$799.99

www.presonus.com 225-216-7887

### Central Station

### PreSonus

Now Available

The Central Station is the ultimate studio-monitoring interface featuring a purely passive signal path with five sets of stereo inputs (three analog, two digital), three sets of speaker outputs, talkback, mute, dim, mono, and more. (optional remote control)

SRP: \$699.99 www.presonus.com





### **FIREBOX**

### PreSonus

Now Available

The FIREBOX is a professional mobile recording system with six inputs including two Class A microphone/instrument preamps, eight outputs, 24-Bit/96k sample rate, MIDI and SPDIF I/O, and Steinberg's Cubase LE 48-track recording software.





### BlueTube DP

PreSonus

Now Available

The BlueTube DP is a two-channel microphone and instrument preamplifier with Dual Path technology enabling the ability to switch between a transparent solid state preamplifier and a rich warm vacuum tube preamplifier on each channel.

### SRP: \$199.99

www.presonus.com 225-216-7887



### Eureka PreSonus

Now Available

The Eureka is a professional recording channel strip featuring a discrete class A transformer-coupled microphone preamplifier, compressor, and three-band parametric equalizer great for use with all types of microphones and instruments.

### SRP: \$699.99

www.presonus.com 225-216-7887

To advertise in this section of EQ contact Christine Vela at 631-223-3562 or cvela@musicplayer.com For more information about these products, visit www.eqmag.com

### SPECIAL ADVERTISING SECTION



### Radial Convertible V-12 Modular Snake system

Radial Engineering Now Available

604-942-1001

At last - a snake system with flexibility! Order it now to meet today's budget and expand it later to meet tomorrows demands. Built Radial tough to handle the road!

Pricing varies - call for quote www.radialeng.com



### Nady Systems

RSM Series Ribbon Studio Microphones

Now Available

The most affordably priced classic ribbon (velocity) mic series available. Vintage aluminum ribbon designs for unmatched smooth, natural ribbon sound and stunning realism, perfect for vocals and instruments. High-quality brass construction.

SRP: RSM-1: \$199.95: RSM-2: \$249.95:

RSM-4: \$359.95 www.nady.com 510-652-2411



### DCA Twin

Antelope Audio

Launch Date: November 2005 DCA Twin introduces a novel feature interchannel phase alignment control. This digital mic preamp offers M/S matrix, Pseudo Stereo mode, and Antelope's legendary clocking

and A/D conversion. SRP: \$2,696

www.antelopeaudio.com 415-869-9661

### **Auralex ELITE Pro System EPS-168T**

Auralex Acoustics, Inc.

Now Available

Class A, fabric-wrapped, all-inclusive acoustical treatment solution for your studio. Comes complete with absorption, corner bass traps and diffusion in your choice of 4 fabric colors, along with everything you need to install it yourself.







Receptor: the ultimate synth / sampler / sound module for live or studio use. Self-contained, optimized and dedicated to running your virtual instruments, Receptor lets you get back to making music.

SRP: \$1,599

www.museresearch.com 650-326-5400

continued on next page →

### CMX53FX

Crate Audio

Launch Date: September 2005

Compact rackmount mixer: 5 mono/mic channels, 3 dual 1/4" stereo channels, 255 effects w/TapTempo delay (footswitchable), 3 band EQ w/sweep mids. Rack kit included.

### \$369.99



### AT4043/SV Cardioid Condenser Microphone

Audio-Technica Now Available

The AT4047/SV delivers sonic character reminiscent of early F.E.T. studio microphones. Exceptionally low noise, wide dynamic range, high-SPL capability, switchable 10 dB pad, low-frequency roll-off. Includes shock mount.

### SRP: \$745

www.audio-technica.com 330-686-2600



# Blue

### Bluebird

Blue Microphones

Now Available

The Bluebird is a versatile large-diaphragm cardioid condenser, utilizing Blue's renowned microphone technology and Class A discrete circuit. It includes a high-definition mic cable, a custom shockmount and a metal mesh pop filter.

SRP: \$699

www.bluemic.com 818-879-5200



### Radial/Cabletek Radial J33 Phono Preamp/DI

Radial Engineering

Now Available

A High quality RIAA phono preamp/direct box to connect your turntable directly to a mic pre or mixing console. The J33 bypasses noisy DJ mixers for archival vinyl transfer or live performance.

### Contact Radial for a quote.

www.radialeng.com 604-942-1001


### Sonic Reality Refills Vol. 1-30

Sonic Reality

Now Available

Sound Libraries and Combinator Modules for Reason 3 Sonic Reality's refills are now in Reason 3 with more workstation sounds for every style of music. Similar to plug-ins, each title puts a new Combinator sound module into your Reason 3 rack.

### SRP: 3 packs-\$109, Box set (1-5) \$139, \$49



### Garritan JAZZ and Big Band

Garritan

Launch Date: June 2005

A complete jazz & big band collection featuring trumpets, trombones, many saxophones, rhythm section and more. Variety of mutes, extended ranges, expressive control. NI Kontakt Player—Mac & PC, VST, AU, DXi & RTAS.

SRP: \$259

http://www.garritan.com 360-376-5766



### MARKETPLACE

To Advertise in Marketplace please contact Christine Vela at 631.223.3562 or cvela@musicplayer.com





Custom Digital Audio Workstations

**ROCK SOLID.** 

info@pcaudioLabs.com

818.986.2673





MARKERFOAM" ACOUSTIC FOAM
GIANT 54"x54" • \$21.99

IMMEDIATE SHIPPING

Kill Nolse Quick! Maximum density sheets of Markerfoom mount aapy & look professional. A low cost, super-effective sound absorption solution that's proven in studios worldwide. Request

2" Reg. \$29.95 Now \$21.99 • 3" Reg. \$39.95 Now \$29.99

Foam Catalog & free samples today. Blue or gray available

### MARKERTEK BLADE TILES™

America's Best Acoustic Tile Value! High Performance...Low, Low Cost!

BT2 16"x16"x2", charcoal or blue ...\$4.99 ea.
BT3 16"x16"x3", charcoal or blue ...\$6.49 ea.
BT4 16"x16"x4", charcoal ...............\$7.99 ea.



### **BASS TRAPS**

Serious Low Frequency Absorption!
Triangular design to fit the corners of your room!
23.5" H x 11" D. Charcoal Gray.

MF-BT1 • \$22.99 Ea.

FREE Foam Adhesive with any Purchase of 6 or more foam sheets! Promo Code # EQFA



### MARKERTEK JUMBO SOUND ABSORB BLANKETS

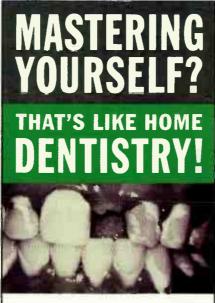
Heavy-duty 76"x68" padded blankets absorb sound wherever they're hung or draped. Fabulous for stage, studio and field use. Top professional quality at a super saver price! Weight: 6 lbs. Black. SAB-1 • \$19.99

markertek .com

MARKERTEK VIDEO SUPPLY

www.markertek.com • 800-522-2025

All fearn product in recovery that it is 11.F.1 if the control by






www.treelady.com

412-816-0300



### MARKETPLACE

Christine Vela at 631.223.3562 or cvela@musicplayer.com



# You've already heard it.



\$799.00

MSRP

www.chameleonlabs.com 206.264.7602



- Distribution: CD Baby, Borders.com, CD Now, Amazon.com, Virginmega, Waldenbooks
- XM Satellite Radio Airplay
- Sonicbids Electronic Press Kit
- CD-ROM of 14,000 Music Industry Contacts
- Direct SoundScan Upload
- Patent-Pending Retail Display Racks



www.oasisCD.com

tel (888) 296-2747, (540) 987-8810 email info@oasisCD.com






### CLASSIFIEDS

### CATEGORIES

ACQUISTIC PRODUCTS AND SERVICES SOUND/SEQUENCERS/SOFTWARE TALENT AND EMPLOYMENT GEAR FOR SALE **OUPLICATION** MASTERING **EDUCATION AND TUTORIAL ACCESSORIES** STUDIO FURNISHINGS

### ACQUISTIC PRODUCTS AND SERVICES



(Change parallel walls to non-parallel) Immediate Shipping! www.whisperroom.com

### PH: 423-585-5827 FX: 423-585-5831

### ocalBooth.con

MODULAR SOUND REDUCTION SYSTEMS



Listen to your dreams. Follow your heart.
Don't ever stop.

# **ACOUSTIC**

Consulting **Products** 

...soundcontrolroom...

toll free 866-788-1238



Full product line for sound control and noise elimination.

Web: http://www.acousticsfirst.com









### **EDUCATION AND TUTORIAL**



# **This Job Rocks!**

- Mark Magdich, Sweetwater Sales Engineer



- Do you know professional audio, MIDI. guitars, keyboards, studio and live sound?
- Are you a music technology expert?
- · Do you love talking about gear, technology, and music with other audio pros?
- Do you believe in providing stellar customer service?
- · Do you want a job you can be proud of, working for a company you can believe in?

If you are a highly motivated music technology expert, Sweetwater wants to speak with you! We are growing fast, so we're seeking several Sales Engineers to fill new positions for our award-winning Sales Team.

Visit www.sweetwater.com/careers now for full details and online application.



### GEAR FOR SALE

EVERY MAJOR BRAND OF EVERYTHING. MILLIONS OF DOLLARS OF MUSICAL GEAR IN STOCK.

### **ALTO MUSIC**

Guitars, recording, keyboards, amplifiers, drums, pro sound, new & used. One of the largest selections in the country.

We ship everywhere.

(845) 692-6922 • saies@aitomusic.com 180 Carpenter Ave., Middletown, NY 10940 Ask for Uncle Freddy - He loves Ya!

Visit us at EQmag.com

### WHAT PART OF THE WORD GONIZEI DON'T YOU GET. MONKEYBOY??

Earn Income with your Home Studio! http://eq.homestudioprofits.com

### SOUNDS / SEQUENCES / SOFTWARE

Dopest Hip-Hop/R&B sound libraries on floppy disks. MPC-2000, MPC-2000xl, MPC-3000, ASR, EPS, SP1200 and .WAV. (310) 842-7670. www.soundsforsamplers.com.

Drum samples for Drumagog: Large collection of high quality samples, ideal for rock and metal. Produced by engineers who understand the essence of drums. www.farviewrecording.com

# Real Drums, Real Songs, Real Easy,

Pro-Level Loops in Easy-to-Use Song Sets tm Stereo & Multitrack in Major Formats www.drumsondemand.com

### DUPLICATION

FAULT LINE AUDIO production CD / DVD REPLICATION / INTERNET DISTRIBUTION FACTORY DIRECT NO MIDDLE MAN CD'S STAMPED / NOT CDR'S

MADE IN THE USA / BEST PRICES GUARANTEED! 831-338-6005 / sales@faultlineaudio.com

### CD - R DUPLICATION 100 CD's \$1.39 ea.

With Color Inserts 1.99 ea. ( 2 Page & Tray )



Price Includes: CD - R, Duplication, Thermal Imprinting, Jewell Box, Inserting of cover, & Shrinkwrapped

(936) 756-6861

# You should care who makes your CD.

We do.

- the best customer service in the business\*
- instant online auote
- inhouse mastering, design & multimedia
- quality finished CDs, DVDs & vinyl



www.musicmanufacturing.com

US: 1-800-293-2075 Canada: 1-800-667-4237

New York • Toronto • Montreal • St. Johns \*Read our client survey results to find out more.

### MASTERING





You will have the fat, slammin' major-label sound that sells discs... or the work is free.

Custom gear, First-class results. Free 16-pg brochure 800-884-2576 www.drtmastering.com

### QUAILITY CD MASTERING

30+ years experience / Big Sound All styles – Complete / CD \$400 1- 816-221- 4300 www.brcaudio.com









PRINTING
GRAPHIC DESIGN
AUDIO MASTERING
DVD AUTHORING
POSTERS
BUSINESS CARDS
POSTCARDS
BARCODES
AND MORE

Get a FREE Catalog 1.800.409.8513 www.lonelyrecords.com

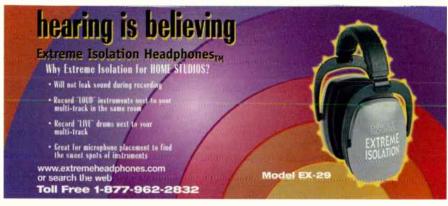


# DEADLINE: the 10 of every month DON'T MISS OUT ON NEXT MONTH'S ISSUE!

CALL CHRISTINE VELA AT: 631-223-3562 DR EMAIL AT: cvela@musicplayer.com

# JustStrings.com

World's Largest Selection of Guitar & Bass Strings! www.juststrings.com (800) 822-3953





We Will Beat ANY Price! 800-346-4638



GET IT SOLD IN EQ.CLASSIFIEDS! CALL CHRISTINE VELA AT: 631-223-3562 OR EMAIL AT: cvela@musicplayer.com

### STUDIO FURNISHINGS





# Gear racks, media drawers and more The RACKIT™ System Factory direct since 1984

Free brochure (please mention EQ)
Per Madsen Design (800) 821-4883

www.rackittm.com



### **AD ORDER FORM**

An ad in EQ's Classifieds reaches more than 40,000° serious musicians for only \$2.40 per word plus \$7.00 for an address. Minimum charge: \$25.00. Please underline words to appear in bold type and add \$0.50 per every bold word. Please indicate clearly any words to appear in all caps and add \$0.25 per every cap word. Each phone number, e-mail address, or website address counts as one word. Display Classifieds are \$152.00 per vertical column inch. Color (Display Classifieds only); 25% extra. 3 months minimum schedule required. Deadlines are the 10th of the month, 2 months prior to cover date (for example, August 10th for the October issue, on sale in early October). All Classified ads are also posted on our Website (www.eqmag.com) at no additional charge. Businesses must list business name in ad. All ads must be received in writing, paid in full in advance. All ads must be music-related. Retail advertisers may not list discounted prices or percentages on specific models, unless items are used or discontinued. Advertisers must provide us with complete name, street address, and phone number, whether or not included in the ad copy (you may list a PO Box address in your ad, however). Mail ads to: EQ Classifieds, Attr.: Darlene Labrecque, 2800 Campus Dr. San Mateo, CA 94403, FAX (if paying by MasterCard, or Visa): (650) 513-4616. For more information, call Darlene Labrecque at (650) 513-4217; E-mail: dlabrecque@musicplayer.com. (\*Audited circulation; does not include pass-along rate.)

Company Name	Conta	ct Name	EQ
Address	City	State	e Zip
Telephone	E-mail		TO COMPUTE COST OF AD
Please print your ad clearly. Use	a separate sheet of paper if you need more r	oom.	#words x \$2.40 = #bold words x \$ .50 = #ALL CAPS wds x \$ .25 = Address \$7.00 =
			Total cost per issue = (minimum \$25.00)
			x number of issues to run x  Total payment =  Payment enclosed, or Charge my
(do not include address when counting words)			□ Visa □ MasterCard □ American Express  Card #
	struments	plication ☐ Websites S	expiration date:

### The MOTU Power-on-Demand Studio

Digital Performer, the Traveler and a host of development partner products deliver on-demand processing and world-class sound.

### The look.

Whether you've got a G4 PowerBook, G5 Power Mac or bolh, the Apple State Commo Grave gives your MOTU power-on-demand studio the world class look your eyes want — and the look your clients respect. A 77% increase in screen real estate gives you the space you need to visualize your entire DP project. An eye-popping 2560x1600 pixel resolution lets you view 64 faders at one time in the Mixing Board!





### The effects.

Cycling 74 Cycling 74



### The help.

Of course, the tech support wizards at Sweetwater can help you with any operational issues you might encounter with your MOTU power-on-demand studio, but if you want complete peace of mind, the AppleCare measurement is the perfect insurance policy. No matter what perils await your portable rig on the road or your studio setup at home, with AppleCare, you're investment in your Apple gear is totally protected.



### The piano.

Three incredible grand pianos, Bösendorfer®, Steinway®, and Yamaha®, in one Virtual Instrument for Digital Performer.

Synthogy has been knocking the critics flat with its stunning realism and unsurpassed playing experience! It features more than 32 GB of premium piano samples and a custom engine built exclusively for the exacting demands of recreating the piano.

Produced by piano sound design pioneer Joe lerardi and DSP wiz George Taylor, you have to play it to believe it. Trust us, you will!



**World Radio History** 

### Waves on-demand processing.

The Waves And delivers on-demand Waves processing to your MOTU native desktop studio via standard Ethernet. Open your existing Waves plug-ins as usual in Digital Performer via the new Waves Netshell™. But now you can run up to 6 Waves IR-1 Convolution reverbs at 44.1kHz at once, and save your CPU power. Need more Waves processing? Just add another APA-44M with the snap of an RJ45 Ethernet cable. It's that simple. For extreme processing needs, connect up to 8 units to your network. The APA-44M is equally at home connected to a laptop, desktop or both. Just transfer your Waves authorized iLok. You can even share a stack of APA-44M's among several computers across the Waves Netshell network. The APA-44M ushers in a new era of state-of-the-art, distributed-network Waves processing for your MOTU power-on-demand studio.





### The mix.

The new **Grace Design** is the final word in high fidelity headphone amplification and is the new must-have tool for audio playback in your MOTU power-on-demand studio. Combining a full compliment of analog and 24-bit/192kHz digital inputs with dual headphone and unbalanced line outputs, the m902 is an ideal solution for critical editing, mastering and monitor control for a MOTU studio of any scope.

### Mastering & restoration.

Your DP mastering and processing lab awaits you: BIAS make a delivers award winning editing and sound design tools, plus the world's very best native mastering solution for Mac QS X. With advanced playlisting. Superb final-stage processing. Disc burning. Plus PQ subcodes, DDP export (optional add on), and other 100% Redbook-compliant features. Need even more power? Check out our Peak Pro XT 5 bundle with over \$1,000 worth of additional tools, including our acclaimed SoundSoap Pro, SoundSoap 2 (noise reduction and restoration), Sqweez-3 & 5 (linear phase multiband-compression/limiter/upward expander), Reveal (precision analysis suite), PitchCraft (super natural pitch correction/transformation), Repli-Q (linear phase EQ matching), SuperFreq (4,6,8, & 10 band parametric EQ) and GateEx (advanced noise gate with downward expander) — all at an amazing price. So, when you're ready to master, Peak Pro 5 has everything you need. It's the perfect complement to DP. Or, perhaps we should say, it's the perfect finishing touch.





### The feel.

Looking for the ultimate compact keyboard controller for your MOTU studio?

The Alesis Manual 1823 delivers the revolutionary Alesis AXYZ controller dome and ten 360-degree rotary knobs, giving you powerful hands-on MIDI control of your Digital Performer studio and software plug-ins. Advanced features include 24-Bit 44.1/48 kHz USB audio I/O with balanced stereo audio inputs and outputs, 25 key, velocity sensitive keyboard, full-size pitch and modulation wheels, and an LCD screen with

dedicated encoder for

fast and easy set-up.



(800) 222-4700 www.sweetwater.com





### The MOTU Power-on-Demand Studio

### Audio Ease

### Your first choice in convolution reverb

Altiverb broke new ground as the first ever convolution reverb plug-in, delivering stunningly realistic acoustic spaces to your MOTU desktop studio. Altiverb V5 continues to lead the way with cutting edge features. Altiverb V5's ever growing Impulse Response library provides the most diverse and highest quality acoustic samples on the market. Recent additions are shown below from the Altiverb Fall 2004 East Coast Tour. Version 5 dolivers more seconds of reverb, more instances, and less CPU overhead than any other convolution reverb. And its

new adjustable parameters are a snap to use! Altiverb takes full advantage of the Altivec™ processor in your PowerBook G4 or desktop Power Mac G4 or G5. THE must-have reverb

for every MDTU studio.



Shift resonances and room modes while adjusting reverb times.

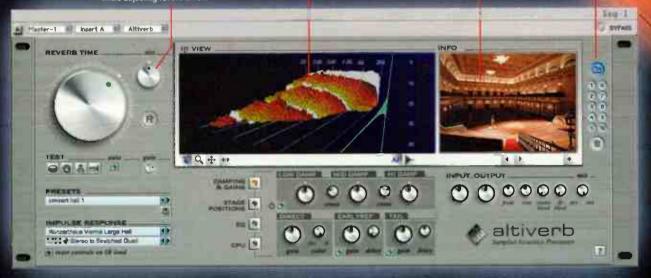
See a 15 minute demo move at www.audioease.com

The new multi-channel waveform overview reveals crucial detail about gain levels and timing during the first tenth of a second of a reverb tail. The rotatable and zoomable 3D time/frequency plot reveals even more about damping, EQ and resonances.

- Highest quality samples on the market.
- · Legendary concern halls and studios.
- Versatile and hires-EQ section
- Click-and-
- 'Size' parameter will be sonances and much modes
- Gains and delegation and tail
- Waterfall diagram shows time-frequency behavior in 3D.
- Surround up to 192 U.Z.
- Snapshot automation for including the control of the

A rotating Virtual Reality movie helps you feel the presence of each space.

automine management preset in man



Altiverb is the most efficient convolution reverb. Reduce CPU load even human with extensive vertings.



Place the violins stage left, colles stage right and percussion in the back, all in starce.



Use up to four bands of EQ, tallored for reverb tail adjustment, to fine-time the soul



Allaire



Schubert Hall --- Vienna





www.ailairestudios.com

www.mechanicshall.org - Photo by Steve Rosemhal

Sound on Sound Studios - NYC www.soundensoundstudios.com

### The control room.

The PreSonus is the missing link between your MÖTU recording interface, studio monitors, input sources and the artist. Featuring 5 sets of stereo inputs (3 analog and 2 digital with 192kHz D/A conversion), the Central Station allows you to switch between 3 different sets of studio monitor outputs while maintaining a purely passive signal path. The main audio path uses no amplifier stages including op amps, active IC's or chips. This eliminates coloration, noise and distortion, enabling you to hear your mixes more clearly and minimize ear fatigue. In addition, the Central Station features a

complete studio communication solution with built-in condenser talkback microphone, MUTE, DIM, two separate headphone outputs plus a cue output to enhance the creative process. A fast-acting 30 segment LED is also supplied for flawless visual metering of levels both in dBu and dBfs mode. Communicate with the artist via talkback. Send a headphone mix to the artist while listening to the main mix in the control room and more. The Central Station brings all of your inpuls and outputs together to work in harmony to enhance the creative process and ease mixing and music production.



# 00000000

### The faders.

Imagine the feeling of touch-sensitive, automated Penny & Gites faders under your hands, and the fine-tuned twist of a V-Pot™ between your lingers. You adjust plug-in settings, automate filter sweeps in real-time, and trim individual track levels. Your hands fly over resnonsive controls. perfecting your mix — free from the solitary confinement of your mouse. Mackie Control delivers all this in an expandable, compact, desktopstyle design forged by the combined talents of Mackie manufacturing and the MDTU Digital Performer engineering team. Mackie brings large-console, Studio A prowess to your Digital Performer desktop studio, with a wide range of customized control features that go well beyond mixing. It's like putting your hands on DP itself.

### The desk.

When you're on the road and looking to record a full band, the Mackie of mixers from Mackie is the perfect complement to your MOTU Traveler. Whisper quiet and built like a tank, Onyx mixers feature an all-new mic preamp design capable of handling virtually any microphone. With the optional Firewire card, you can connect an Onyx mixer to your laptop with a single Firewire cable and have all the extra mic preamps and line inputs you need to capture every drum mic, vocal mic, individual synth output and DI the band throws at you. Since Digital Performer works seamlessly with multiple Core Audio devices, configuring a Traveler/Onyx system is a snap.





### The monitors.

The Mackie are considered some of the most loved and trusted nearfield studio monitors of all time, and with good reason. These award-winning bi-amplified monitors offer a performance that rivals monitors costing two or three times their price. Namely, a stereo field that's wide, deep and incredibly detailed. Low frequencies that are no more or less than what you've recorded. High and mid-range frequencies that are clean and articulated, Plus the sweetest of sweet spots. Whether it's the 6-inch HR-624, 8-inch HR-824 or dual 6-inch 626, there's an HR Series monitor that will tell you the truth, the whole truth, and nothing but the truth.



(800) 222-4700 www.sweetwater.com









# Room with a VU

STUDIO NAME: The Creation Lab CONTACT: www.thecreationlab.com

LOCATION: Turlock, CA

KEY CREW: Michael Everett, producer, chief engineer; Matt

Swanson, producer

**CONSOLE:** Yamaha DM2000 96-channel digital recording console **RECORDING FORMATS:** RADAR II, Studer A800 2\* analog tape

machine, Pro Tools HD 3 accel

MONITORS: Genelec 8050A, Mackie HR824, JBL 4206 MICROPHONES: Neumann U-87 and KM-84s, RCA 77 DX, AKG 414s, Sennheiser MD 421s, Audio-Technica AT 4033s and 3055s. AKG D112

PRE-AMPS & DI'S: Neve 34128s, LaChapell Audio tube amp, Countryman DIs

COMPRESSORS/LIMITERS: Neve 33609s, Urei 1176N, Urei LA-4s, Dbx 165A Overeasy

**EFFECT PROCESSORS:** Aphex 602B Aural Exciter, Aphex Compellor's, Audio Design F769x Vocal Stresser, Urei 565, Lexicon 224x, Lexicon PCM 70

**COMPUTERS:** 2-Macintosh G5/3G/250 23\* Apple cinema display

**STORAGE:** Glyph GT 103, DVD-R, FireWire support, external drives (80-100)

**KEYBOARDS:** Yamaha Motif ES8, Hammond B3 organ **STUDIO NOTES:** If you don't know California there's no way to really describe Turlock except to try to use a local corollary that hits sort of close to the bone of surprise that we feel when we hear that there's actually a studio here. Try Bayonne, New

Jersey. Try Maumee, Ohio. Or maybe Delta, Utah, is more your style? You see it's as likely that there *would* be a studio here as anywhere and really, wise-guyisms aside, why *wouldn't* there be a studio here?

But, you know, there's *still* that Snoopy doghouse shock when you see what KIND of studio there is here. Acoustically designed by Chris McCollum, he of Masterfonics, Quad Studios, the Grand Ole Opry, the Holler, and Kevin Anderson, whose bona fides extend to the Eagles and Ronnie Milsap, the Creation Lab is a little slice of country IN the country, or at least as much of the country as the Central Valley has to offer, replete with all that authentic cow-country appeal, duallies on dusty roads, rodeos, and people who actually know the difference between the real country and the faux one.

And according to Mike Everett, that's about all that's different. "We've got all of what anybody would want anywhere else added on top of being able to pull in all of what might be needed to get something done from start to finish from original songs, producers, and studio musicians to publishing needs, consultation, cd and dvd duplication, whatever. And it's a lot closer for those west of the Continental Divide than Nashville."

Indeed.

So yeah, there are the gold records, the celeb stories (ooo, love that Henry Kaiser was there) and so on, but in the end, probably the coolest part about the Creation Lab outside of the fact that they're in Turlock, are the thumps and slide guitars tumbling out of their monitors.

Check it out. . . .

HEY, EQ READERS. WANT US TO FEATURE YOUR STUDIO? SEND PICS AND INFO TO eq@musicplayer.com.

# Towers of Power.



### The new BX8a and BX5a.

Prepare to be surprised at the power and performance of the new M-Audio BX8a and BX5a—the successors to our popular BX8 and BX5. Our engineers pushed the laws of physics with new material combinations and integral cabinet/electronic design concepts, followed by countless hours of critical listening and tweaking. One result is that the low-frequency drivers operate more efficiently and behave as if they were actually in a larger cabinet—and that means tighter bass. Overall, the BX8a and BX5a deliver better accuracy and detail than monitors costing hundreds of dollars more. Audition them at your M-Audio dealer today.

- Kevlar low-frequency drivers > durability
- silk high-frequency drivers > longevity
- custom port design > low turbulence
- integral design > better performance
- · custom damping > enhanced bass



"My M-Audio monitors are accurate and easy on the ears at a variety of volumes and listening positions, even after 12-hour sessions. They let me give the mixing engineer tracks that didn't require much tweaking for integration into the rest of the project-so! know my music remains faithful to my vision."

-Mark Isham, composer, "Crāsh"

M Aville for M Avide trige, TXX, IXXX and EXXI and EXXI and EXXI and Exxist in meaning or region and independent of Average Resembling Inc. All other trademarks in meaning the Main respective inventor

M-AUDIO

recording interfaces | USB keyboards | studio monitors | microphones | preamps | sound libraries | music software

## MOTU MOTU INSTRUMENT

Universal Plug-in Compatibility (AU, MAS, RTAS, VST, DXi).

 $8\mbox{GB}$  orchestral sound library with hundreds of instruments.

Convolution reverb for authentic acoustic spaces.

Load sounds into MachFive for consolidated access.

Superb sound quality with the 32-bit UVI Engine.

Instant access to all parameters in one window.

Unlimited polyphony and ultra-low software latency.

Create multitimbral stacks and layers in seconds.

Visit motu.com for video and MP3 demonstrations.