MARCH, 1956

50¢



The set of the se

JAZZ BY JEAN—A new column about records HOW LOUD IS SOUND? THE ARTISTIC INTEGRITY OF THE RECORD TRANSFORMER DESIGN FOR ZERO-IMPEDANCE AMPLIFIERS



ANTONIO STRADIVARI: MASTER CRAFTSMAN

This master craftsman brought the art of violin making to its highest pitch of perfection. The Stradivari method of violin making created a standard for all times; but the secret of his varnish, soft in texture, and shading from orange to red, though much investigated, has remained a mystery to this day. • Was Stradivari a genius—or did he set such high standards for his work that the results dwarfed the efforts of all his contemporaries and successors? • Since the early days of high fidelity the name Radio Craftsmen has been synonymous with "the sound of quality." Others have tried to equal their accomplishments but few will pay the price of leader-



ship....which is no compromise with quality. • A careful examination of the materials and workmanship in a Craftsmen unit, beginning with the unique chrome plated chassis, will show that no compromise has been made in producing the world's finest high fidelity equipment. • Ask for a demonstration

of the Craftsmen high fidelity components at your dealer now. Or write for your free, illustrated catalog.

RADIO CRAFTSMEN INC. a subsidiary of **PRECISION RADIATION INSTRUMENTS** 4223 West Jefferson Boulevard, Los Angeles 16, California

THE NEW CRAFTSMEN MODEL CT-2 AM-FM TUNER FEATURES "MAGNA RAY" TUNING-ANOTHER CRAFTSMEN FIRST

3.52%

WON'T CARE

.97%

WILL ASK FOR A REFUND OF \$15.00

(and they'll get it)

BUT...

The announcement on the reverse side of this flap is of importance to



of AUDIO subscribers



AUDIO wisbes to thank BRITISH INDUSTRIES CORPORATION for relinquisbing this space for one month to make room for this important announcement

96.48% of AUDIO

subscribers are not yet

Life Subscribers

but many have suggested that we reduce the cost to the old rate of \$25.00



.97% subscribed at the \$50.00 rate, and they will receive a \$15.00 refund.

When the original announcement was made in 1953, the yearly rate was \$3.00. Increased production costs made it necessary to increase the yearly rate to \$4.00, and shortly thereafter the LIFE SUBSCRIPTION was increased to \$50.00

BUT NOW-until April 15, 1956

10U

can become a

Life Subscriber

at the special rate of

\$35.00

U.S.A. Only

Tear out the subscription card at the back of the magazine, enclose in an envelope with your check or money order and mail NOW! Your subscription will begin at once and will continue for the remainder of your natural life. You may renew your present subscription now to become a Life Subscription when the present term expires. But, DO IT NOW! Your subscription must be postmarked not later than April 15, 1956. MARCH, 1956 VOL. 40, No. 3 Successor to RADIO, Est. 1917.



C. G. McProud, Editor and Publisher

Henry A. Schober, Business Manager Harrie K. Richardson, Associate Editor Lewis C. Stone, Associate Editor Emery Justus, Canadian Editor Florence Rowland, Production Manager Edgar E. Newman, Circulation Director



Sanford L. Cahn, Advertising Director

Special Representative— H. Thorpe Covington, 7530 Sheridan Road, Chicago 30, 111. Mid West Representative— Sanford R. Cowan, 67 West 44th St., New York 36, N. Y.

West Coast Representatives— James C. Galloway and J. W. Harbison, 6535 Wilshire Boulevard, Los Angeles 48, Calif.

CONTENTS

Audio Patents	
Letters	
Coming Events	
About Music—Harold Lawrence	
Editor's Report	14
How Loud is Silence?-Charles E. White	- 13
The Artistic Integrity of the Record—Otto Mayer-Serra	20
At Home with Audio-Lewis C. Stone	2
Transformer Design for "Zero" Impedence Amplifiers-R. N. Grossner	27
Audioclinic—Joseph Giovanelli	39
Preamplifiers and Control Units-SOUND, Chap. 6-Edgar M. Villchur	36
Equipment Report—10-Watt Munston Amplifier—Miratwin MST-2D Magnetic Pickup Cartridge—H. H. Scott 311 FM Tuner	4(
Jazz by Jean-Jean Shepherd	48
Record Revue-Edward Tatnall Canby	50
New Literature	
New Products	50
Audio ETC-Edward Tatnall Canby	60
Industry People	70
Advertising Index	75

AUDIO (title registered U. S. Pat. 07.) is published monthly by Radio Magazines, Inc., Henry A. Schober, President; C. G. McProud, Sceretary, Executive and Editorial Offices, 204 Front St., Mineola, N. Y. Subscription rates—U. S. Possessions, Canada and Mezico, \$4.00 for one year, \$7.00 for two years all other countries, \$5.00 per year, Single copies 50c. frinted in U. S. A at Lancaster, P. A. Hi rights reserved. Entire contents copyright 19.65 by Radio Magazines, Inc. Entered as Second Class Matter February 9, 1950 at the Post Office, Lancaster, P.a. under the Act of March 3, 1879.

RADIO MAGAZINES, INC., P. O. Box 629, MINEOLA, N. Y.

AUDIO • MARCH, 1956



installation . . . enhance your reputation . . . insure customer satisfaction by eliminating or reducing callbacks due to critical gain control settings often necessary when conventional microphones have been installed.

SHURE BROTHERS, Inc. Microphones and Acoustic Devices

SHUBF

225 W. Huron St., Chicago 10, Illinois Cable Address: SHUREMICRO

1



The Model 4201 Program Equalizer has been developed to provide utmost versatility for the compensation of sound recording and broadcast channels. High and low frequencies may be boosted or attenuated while the program is in progress with negligible effect on volume levels. It may be switched in or out instantaneously to permit compensation at predetermined portions of the program. This feature is especially useful in tape dubbing work.





AUDIO PATENTS

MONTH OR SO AGO I telephoned Mr. Henry E. Sharpe to get some de-tails on a new patent which had been issued to him and looked interesting for this department. I didn't know Mr.

this department. I didn't know Mr. Sharpe,¹ but he turned out to be not only

a patent attorney but also Vice-Chairman

of the Committee on Public Relations of the New York Patent Law Association. Our conversation turned to patent matters in general and it developed that Mr.

Sharpe is knee deep in a campaign to help the Patent Office recruit new patent examiners. It appears that the shortage of

them is largely responsible for the fact

that it takes three years or more for a patent application to be processed. Mr. Sharpe whetted my interest in this subject

and I pass on some of the information to you. Many AUDIO readers are undoubtedly

eligible for examiner positions and may be

interested; for those who are not, I purvey

herewith in addition a little background

on the way the P. O. runs, which should be

of interest because of the very strong in-

fluence of that government activity on technological progress in this country.

be a pattern examiner if you have a college degree (even a recent one) (a) in any field of engineering or applied science, or (b) with a chemistry major including 26

hours in chemistry, or (c) with a physics (d) with any other major that included either 40 combined semester hours in en-gineering, chemistry or physics, or 28 com-

bined semester hours in chemistry and

Pay begins at \$4345 a year and after six months you rise to \$4930. Merit raises

after another year and another 18 months

can be to \$5440 and \$6390 yearly, respec-

tively. Two and a half to three years later

if you merit it, you can get up to \$7570. Further advancement, says the Patent Of-fice, can take you up to \$13,760 a year.

You get 13 working days of vacation each of the first three years, 20 working days after that, and if you reach the 15-year mark, 26 working days are yours to spend in pleasurable pursuits every summer. If

you are after an advanced degree, the au-

thorities point out that there are seven

schools in Washington which give suitable

you fulfill any of the above requirements.

Just apply to the Commissioner of Patents.

Washington 25, D. C., and presumably if your qualifications look interesting, you

Some idea of the need for new examiners

(300 are wanted in 1956) can be had from the fact that as of last April there were

133,000 applications in the Office awaiting action by examiners, as well as 80,000 wait-ing for responses from applicants. This backlog, which exists all the time, is why

applicants have to wait many months for

each Office action and have to suffer the

results of incomplete protection on their inventions and developments.

* Audio Consultant, 255 W. 84th St.,

1 Nor, I think, did he know me. Take

There is no examination for the job if

physics.

evening courses.

will be sent instructions.

New York 24, N. Y.

that-and that, ego!

To begin with the want ad, you, too, can

RICHARD H. DORF*

Progress of an Application

When you want to get a patent on an invention, you or your attorney must file an application in prescribed form, which includes a complete description of the invention, one or more drawings where necessary, an oath to the effect that you are the sole and original inventor, and so on, and the fee.

After routine processing, your papers reach an examiner, whichever one it may be assigned to within the one of the 66 Divisions into which your invention is classified. The examiner studies your application and claims, searches U. S. and foreign patents, and the literature to see if he can find any evidence that someone has invented "vour" gadget first or has come close gadget first or has come close enough to rule you out as the first in-ventor. The usual result of this is a so-called Patent Office "action" citing prior art to show why at least some and perhaps all of your claims cannot be allowed. This

us of your attorney. Usually, you (if you are not a guard-house lawyer) immediately concede that the examiner was right and are ready to drop the whole thing. However, your at-torney is not so ready to call it quits, for he knows that between the black and the white there is gray—and furthermore, an examiner can be entirely mistaken and doesn't mind being told so-politely. So, sometime within six months after receipt of the action, he drafts a response which may point out where the examiner is wrong why certain of the rejected claims and should be allowed, or he may redraft claims to eliminate technical objections, or he may add new claims, taking care that nothing added strays from the invention as originally described. Again the examiner considers the application, this time as amended. He may accept and allow some of the changed or added claims, or he may again disallow some or all claims, depending on what he believes to be the proper interpretation of such prior art as he has found. This interchange between attorney and examiner can go on indefinitely, the-oretically, until both are satisfied. In fact, it is rare that more than three actions are taken by the examiner, after which the patent is either issued with the unrejected claims or is abandoned.

At least one fly can invade the ointment during this processing period-an inter-ference. This is declared when two applications in process at the same time are thought to conflict. It is then up to the two applicants to prove priority of inven-tion. Interferences can be declared only while both applications are in process; an application which has resulted in an issued patent is considered to be anticipation of any application granted and cannot be attacked except through the courts in an inapplication takes to become a patent, the longer you are open to interferences from others who may have had the same idea as you a little later. And the fewer examiners on the job, the longer your application takes.

You may, of course, disagree with the examiner's final rejections of some or all (Continued on page 65)

AUDIO • MARCH, 1956



now presents its new MODEL 301 'the Professional" transcription turntable



FEATURES:

MOTOR: 4-pole shaded de-sign, specifically engineered for his unit: Entrely Garard-built heovy die-cast housing. Dromite-olly bolanced amature. Retor set into permonently accurate, self-centering, self-lubricating phosphor bronze bushings.

FREE-FLOATING ISO-LATED MOTOR MOUNT: A newly developed GARRARD principle,awhereby the enlie molor is supended in air by two sets of consterboloncing tension springs. This unique mounting eliminates even the benest possibility of vibro-tion being transferred to the unit deter.

NOISELESS MAIN SPIN-DLE: Rotates on single, spe-cially designed frictionless semi-elliptical beering of phosphor bronze which eliminates noise and rumble and is simple and inexpen-sive to check and replace,

B.I.C. ENDORSED QUALITY

BUILT-IN PRESSURE LUB-RICATING SYSTEM: Over-Sted great-housing permanently mounted on main spindle to insure continuous, proper lubrication at oll times. Knurted knob, easily accessible from top of unit for twrning, forces additional lubricant into spindle, when required.

History Constant

O VARIABLE SPEED CON-tROL: Simple, foolProof, eddy current brace parents in-stantaneous variation of oil 3 speers, Poulitive action at all times through permanent magnet, which interacts with revolving metel disc. No friction, no fass of efficiency.

SPEED SAFETY LOCK: Makes It mandatory to shut unit off before switching speeds. An important safety device, preventing jomming of idlers and operating mechanism. RESISTOR-CONDENSOR NETWORK: Eliminates shutofi nolse, which is normally induced through pickup to loud-speaker.

6

PERFECTED TURRET-DRIVE MECHANISM: Large, true pulleys actuate oversized live rubber Inter-wheel, which is mounted on boil bearings and retracts upon shutoff.

SHUTOFF BRAKE: Srcps free turn-table revolutions when unit is, switched off.

Exclusive mounting-mis unit to be mounted firmly to motorboard in fixed relationship to to take arm. Entite motorboard lin-cluding truntoble and tone arm is then spring-suspended on base. Special contail Garrad springs and other hardware provided.

B HEAVY UNIT PLATE: En-


SPECIFICATIONS: Voltage: Dual range, 100 to 130 and 200 to 250 volts. 50 cycle pully available. Wow: Less than 0.2% Flutter: Less than 0.0% (Goumont-Kales Waw and Flutter Muter Type 541 3000 cycle constant frequency records at 33/b, 45 and 78 ram. Rumble: Vitually non-existent. Cobinet space required: 16⁴ back to frant x 13/4⁴ wide x 2/3⁴ above (excluding pictus) and 3/2⁴ below top of motorboard. Weight: Net 16 fbs.

A quality-endorsed product of the British Industries Group: GARRARD Record Players
 LEAK Amplifiers
 WHARFEDALE Loudspeakers
 RIVER EDGE Cabinets
 GENALEX Tubes

MULTICORE Solders

Write for illustrated B.I.C. High Fidelity Plan Book . . . British Industries Corp., Dept. GC-16 Port Washington, New York Please send B.I.C. High Fidelity Plan Book.

www.americananadiohistory.com



016

WHY RECOMMENDED: This machine has been designed to provide the

professional user and quality enthusiast with

9

INDIVIDUAL INSPECTION REPORT and owner's manual: Great attention has been given Great attention has been given to quality control details "appreciated by the connoisseur; including the most exhaustive performance test-procedure ever devised by a gramaphone manufacturer. Accurate measurements of speed, wow, flutter, rumble, flash and insulation are contained in an individual Inspection card, enclosed with each Gatrard Turntable and referring to that turntable only. Also furnished are a comprehensive 24 page book-bound owner's manual and a permanent, heavy-duty atrobacope.

8



Typical installation on base with a popular tone arm

ame			
1001100	_	A.	
μγ		ZoneState	

NG-SOL® **HI-FI TUBES** For Equipment deserving of the name Hi-Fi

Premium performance to satisfy the most critical Hi-Fi enthusiast is engineered into these popular Tung-Sal Tubes. Their ratings, uniformity and dependability demonstrate that Tung-Sol quality control methods con ochieve in volume production the performonce levels required for highest quality equipment. Available through your tube dealer.

12AX7 TWIN TRIODE VOLTAGE AMPLIFIER picks up low level signals without introducing hum.

12AX7

6550

Aluminized Picture Tubes

TUNG-SOL ELECTRIC Inc.

Radio And TV Tubes

Soles Offices: Atlanta, Columbus, Culver City, Dallas, Denver, Detroit, Melroso Park (111.), Nowark, Seattle.

Newark 4, N. J

5881 BEAM POWER AMPLIFIER provides the ultimate in reliability where the 6L6 is normally called for.

6550 BEAM POWER AMPLIFIER first in the 100 watt power range designed specifically for audio service.

LETTERS

Biflex Speakers

Sir

In his letter published in AUDIO of January, 1956, Mr. H. A. Hartley criticizes my article in the November issue describing Biflex loudspeakers, and claims that the system of cone com-pliance described by me is his invention dating back to 1938. United States Patent No. 1,846,937 issued to A. V. Bedford in 1932 (six years before Mr. Hartley's invention date) discloses as Chaim #1: "A diaphragm comprising a plurality of sections of successively larger and activities and activities and of successively larger area, and coupling means for said sections comprising damping members connected to adjacent sections." Mid-compliances and the use of viscous materials are disclosed in United States Patent No. 1,876,831 issued in 1932 and No. 2,071,829 issued in 1937. I believe these patents fully describe the systems that Mr. Hartley claims to have invented in 1938. Our study of the U. S. patent structure did not reveal inventions in this field by Mr. Hartley.

The refinements of application and design engineering using these compliance principles as an extension of the art was dis-cussed in my article. The analog which appeared in this article was simplified for the purpose of explaining in simple, basic terms the actions of the various components of the moving system of the Biflex loudspeaker. The text covered the various ele-ments, but although Mr. Hartley finds fault with the mathematics, actually no mathematical analysis whatever was given. matics, actually no mathematical analysis whatever was given. More important, he apparently missed the explanation which treats the purpose of the mechanical resistance on the edge compliance of the cone $(RM_t \text{ and } C_t)$. The addition of what he refers to as "goo" on the edge compliance does not per-ceptibly change the resonant frequency. As was explained in my article, the only function of RM_t , which is the mechanical resistance termination in the form of a viscous solid layer, is to absorb the concret travelling in the cone and precent its reto absorb the energy traveling in the coue and prevent its re-flection. When such reflections are permitted to occur, serious irregularities will result due to standing waves in the cone. Edge compliance damping has been used by many manufacturers in the United States for at least the past decade to prewent this condition. This important feature of design seems to have been overlooked by Hartley, as has the need for protecting the magnetic gap and voice coil from ferrous particles and dust.

The voice-coil compliance suggested by Mr. Hartley for im-proved high-frequency response is a well known expedient which proved ingrittequency response is a wen known experient which proved unnecessary in the Biflex design, for the benefits re-ceived therefrom would, in my opinion, have been more than offset by loss in efficiency and other considerations. The wide acceptance of the new Biflex line of Altee Lansing

speakers by the public and praise from critical listeners seem ample testimony for the soundness of design and exceptional quality of these speakers.

ALEXIS BADMAIEFF, Altee Lansing Corporation, 9356 Santa Monica Blvd., Beverly Hills, California.

Gremlins Again

SIR:

SIR: Several significant errors appear in the schematic wiring diagrams presented in my article "High-Quality Dual Channel Amplifier" in the January issue. In the low-pass section of the high-impedance dividing network, (Fig. 2), the final capacitor in the three-section R-C network is 0.0025 instead of .0025. In the power amplifier the portion of the cathode resistor of the 6J7 tube which is not bypassed (Fig. 3) is 33 ohms rather than 2000 hence. The input caupiling caupation is 0.1 μ . These 33,000 ohms. The input coupling capacitor is 0.1 µf. These errors do not appear in the original circuit diagrams supplied.

It might be worth mentioning that the power amplifier (Fig. 3) is easily modified to accommodate type 6550 tubes. The same output transformer is ideally suited to this purpose. The power output is doubled for the same distortion. Circuit changes include employment of a different cathode bias resistor and a server putputs a butter with a burner sensitive and a server putputs and the same distortion. screen voltage dividing network with a bypass capacitor, and increasing the power supply voltage by using a capacitor input filter (Fig. 4)

CHARLES W. HARRISON, JR. Commander, USN, 1401 N. Pocomoke St., Arlington 5, Virginia.

(Several readers noticed these errors. ED.)

SIR

An unfortunate draftsman's error in my article "Transistor Tips and Techniques" in the February issue rendered Fig. 5

niconductors

Purpose

A

A AMPRI

5881

"Scotch" Magnetic Tape solos in "The Benny Goodman Story"



Star of the Universal-International Technicolor Film and the NBC-TV SHOW "TONIGHT"-Steve Allen in the role of Benny Goodman

IT'S STEVE ALLEN not Benny Goodman you'll see in the new Universal-International Technicolor Film, "The Benny Goodman Story". But the music you'll hear is by the "King of Swing" himself—as originally recorded for this picture on "SCOTCH" Magnetic Recording Tape.

Actually, "SCOTCH" Magnetic Tape plays two important roles in the new U-I film. Not only were the original Goodman performances recorded on "SCOTCH" Brand, but the entire finished sound track as well. The brilliant results make "The Benny Goodman Story" an audio as well as visual success! In film studios, in business and in the home wherever flawless recording results are required, "SCOTCH" Magnetic Tapes take top honors. Produced by the world's largest manufacturer of coated products, "SCOTCH" Magnetic Tapes enjoy an established world-wide reputation for

unsurpassed fidelity, reel-to-reel uniformity and technical superiority. Put these tapes to the test by using them on your own machine...soon!



The term "SCOTCH" and the plaid design are registered trademarks for Magnetic Tape made in U.S.A. by MINNESOTA MINING AND MFG. CO., St. Paul 6, Minn. Export Sales Office: 99 Park Avenue, New York 16, N.Y.

H U G H E S F A L C O N

Research and Development at Tucson

The Hughes Research and Development Laboratories have now been extended to Tucson, Arizona, where the deadly air-to-air Falcon is presently being produced for the U.S. Air Force and Canadian continental defense interceptors.

This is in line with a long-range program that includes application of the Hughes Falcon to more and more types of military aircraft.

ENGINEERS Physicists

New positions are being created in fields of specialization covering the complete range of structural, hydraulic, electronic, and electromechanical engineering. Experimental, analytical, or design abilities will be required of those who work in these areas.

Scientific Staff' Relations



RESEARCH AND DEVELOPMENT LABORATORIES

TUCSON, ARIZONA



meaningless. First, the two points R and S were interchanged. Second, the horizontal axis should have been labeled COLLECTOR VOLTAGE instead of Supply Voltage, and the vertical axis should have been labeled COLLECTOR CURRENT instead of Collector Voltage.

This should clear up any confusion, and should allow readers to observe the similarities between the transistor characteristic curve families and those for vacuum tubes. PAUL PENFIELD, JR.,

752 Lakeside, Birmingham, Michigan.

(We know of another one, too. On the cover of the February issue, the word DI-RECTION should have appeared instead of the word Distortion alongside the diagram of the magnetic pickup. ED.)



- March 19-22—IRE National Convention. Waldorf-Astoria Hotel and Kingsbridge Armory, New York.
- April 10-12-Radio Electronic Component Manufacturers Federation Show, Grosvenor House, London, England.
- April 13-15-The London Audio Fair 1956. Washington Hotel, Curzon St., London, England.
- April 16, 18, 19—Broadcast Engineering Conference, in conjunction with the 34th annual Convention of the National Association of Radio and Television Broadcasters. Conrad Hilton Hotel, Chicago.
- April 23-24-New England Radio-Electronics Meeting, "Stocktaking of Electronic Progress." Sheraton-Plaza Hotel, Boston, Mass.
- April 29-May 4-79th Convention of the Society of Motion Picture and Television Engineers, Hotel Statler, New York City.
- April 23-May 6-British Industries Fair. Earls' Court, London, England.
- May 1-3-Joint Electronic Components Conference, I.R.E., National Bureau of Standards, Washington, D. C.
- May 21-24-Electronic Parts Distributors Show. Conrad Hilton Hotel, Chicago, Ill.
- June 17-23—Second International Congress on Acoustics. Registration at Mass. Inst. of Technology, Cambridge, Mass.
- June 18-29—Special Summer Program in Switching Circuits, M. I. T., Cambridge, Mass.
- Aug. 21-24-WESCON, I.R.E. Convention and West Coast Electronic Manufacturers Association show, Pan Pacific Auditorium, Los Angeles, Calif.

Oct. 17-21-Second "Feria de Alta Fidelidad," Mexico, D. F. Sponsored by Asociacion Mexicana de Impulsores de Alta Fidelidad. For information, write Mario R. Aguilar, Lopez 43, Mexico 1, D.F.



The top performance features of the finest PRESTO units are yours in this 2-unit combination—R-27 tape recorder and A-920B amplifier. *Check the features of the recording unit:* 3-motor drive; separated record, erase and playback heads; fast forward and rewind. There's no take-up reel clutch or idler pulley. Compare the features of the companion amplifier: 10 watt output at 16 ohms, selfcontained power supply, separate preamps and VU meter and two playback speakers. You can monitor the tape during recording. This professional performer is yours for just \$588 complete.



... finest low-priced professional turntable has world-famous flick shift—one sideway flick selects any speed.

There is no finer, smoother-running or easier-to-operate instrument for control room, studio or hi-fi system than the *Pirouette* T-18—the PRESTO achievement that sets a new high in turntable design. You select any speed—331/3, 45 or 78 rpm-with a sideway flick of the exclusive PRESTO 3-speed shift. You engage the proper idler for the speed you want with one motion. There are no bothersome arms or shift cams. And check the extras you get: extra heavyweight wide-beveled table, deep-well bearing, sleek styling in telephone black and brushed chrome. \$53.50. With hysteresis motor, \$108.



Uatch for the NEW PRESTO

K-11 DISC RECORDER

... improved professional version of PRESTO's alltime favorite K-10 — incorporates revolutionary T-18H turntable*

K-11 is the smart new disc recorder you can fit into your sound system — or use as an on-location recorder. It's featherweight with a completely new pick-up arm, fully encased hi-fi speaker, smart new panel design with push button controls and the dependable PRESTO cutting head. You get excellent broadcast-quality fidelity. For those times when a disc recorder is preferable, the K-11 is your best bet. Cuts discs up to 131/4 inches in diameter. Three-speed operation.

*with hysteresis motor

Export Division: 25 Warren Street, New York 7, N. Y. Canadian Division: Instantaneous Recording Service, 42 Lombard St., Toronto

RECORDING CORPORATION PARAMUS, NEW JERSEY

WORLD'S FOREMOST MANUFACTURER OF PRECISION RECORDING EQUIPMENT AND DISCS

AUDIO • MARCH, 1956

7

TOP PERFORMANCE

NORELCO F.R.S. SERIES FULL RESONANCE **TWIN-CONE** SPEAKERS



Philips of the Netherlands precisionbuilt full resonance speakers are a special twin-cone design which provide energy transmission almost independent of frequency. Sound pressure with-in an angle of 90° does not vary by more than \pm 6 db. in an ordinary room. Choice of coupling factor between high range and low range cones is responsible for the excellent spatial distribution of the acoustic energy even at highest frequencies.

This sample characteristic curve has been measured in an anechoid cham-ber without a baffle-and is far below the maximum performance characteristics possible. The low note reproducwill extend linearly down to the tion fundamental resonance of the speaker with a suitably dimensioned enclosure. Send for recommended enclosure specifications.



Speaker cones are specially designed to provide maximum resonance for each model. Voice coils are hand wound to assure adequate tension maximum efficiency. Special alloy magnets provide high power and are in-dividually aligned.

These are the same speakers used in Norelco radios, acclaimed the world over. They are now available to the trade. Speakers range from 12 to 5 inches in all standard impedances and are priced from \$59.98 to \$9.90 audiophile net.

ADD TO ... and improve any sound system with Norelco FULL RESONANCE SPEAKERS



Send to Dept. A3today for more details



North American Philips Co., Inc. 100 E. 42nd Street New York 17, N.Y.

HAROLD LAWRENCE*

Handel With Care

HERE IS NO QUESTION that Bach and Handel were the dominant figures in the a late Baroque era. Yet, in the repre-sentation given the two composers in con-certs, publications and recordings, there is a staggering preponderance in favor of Bach.

Most of Bach's works are readily avail-able in many editions. In the concert hall, no organ recital series would be complete without the inclusion of at least one entire program devoted to Bach's compositions, not to mention a complete Bach cycle. Chamber orchestras regularly perform the Brandenburg Concertos, the Suites, and the Violin and Clavier Concertos. Pianists and harpsichordists play the Partitas, Eng-lish and French Suites, the Italian Con-certo, the Toccatas and of course, that key-hoard bible, The Well-Tempered Clavier. No violinist worth his rosin would dream of omitting the Violin Sonatas (accompanied and unaccompanied) from his repertoire. The same can be said for the Cello Sonatas. And in churches of many lands, the Passions and the Mass in B Minor are familiar works.

This was not always the case. For nearly a century after his death, Bach was a dim figure out of the past in the eyes of all but a few musicians. One of these, Felix Mendelssohn, took more than a private interest in Bach's music and nearly singlehandedly brought about a Bach renaissance that eventually led to a full recognition of the composer's genius.

Recognition came to Handel early in life and lasted (particularly in England) until the present. But it was of a static nature. While Bach's first nineteenth-century champion, Mendelssohn, was busy reviving such masterpieces as the St. Mat thew Passion, and later musicians and composers extended the public's appreciation to include the great scope of Bach's over-all production, nothing of the kind happened to Handel's music.

* 26 West Ninth Street, New York 11, N. Y.

After nearly 200 years, the picture of George Frederick Mandel (1685-1759) is still incomplete. He is known to music lovers by a limited number of works, and most of these in "arranged" forms. His arrangers have been nearly all conductors. Sir Hamilton Harty was responsible for the Suites from Water Music and Royal Fireworks; Sir Henry J. Wood modernized the Organ Concerto No. 9; Sir Thomas Beecham "suitened" The Faithful Shepherd; and Eugene Ormandy gave the Philadelphia Orchestra treatment to the Organ Concerto in D. Of original Handel, the most frequently-heard works are the Con-certi Grossi, Op. 6, the Violin Sonata No. 4, the movement of the Clavier Suite in E subtitled, "The Harmonious Blacksmith," and some of the organ concertos. Apart from regular performances of Messiah and From regular performances of messam and occasional hearings of Judas Maccabacus, Israel in Egypt and a few other operas and oratorios (Xerxes, Handel's only comic opera and the setting for the famous Largo, was recently given a halfhearted revival in New York), the dramatic Handel is virtually unknown is virtually unknown. The curious fact is that while practically


every note of Messiah is familiar to music lovers everywhere, no more than a few isolated arias and choruses remain from other operas and oratorios: "Where'er you walk" (Semele), "Alma mia" (Flor-idante), "See the Conquering Hero Comes" (Judas Maccabaeus) are some examples.

What, then, accounts for the almost universal neglect of the rest of Handel's vast output . . . the hundred cantatas, the dozens of unplayed operas and oratorios, and the large body of vocal. chamber, in-strumental and church music? Have they strumental and church music i have they simply failed to withstand the ravages of time or, as one critic put it, "Is Handel, like early nineteenth century silver, ouly second-hand and not antique?"

The answer has been offered that since his works were seldom performed more than once or twice during his lifetime, they were therefore quickly forgotten. By

-Bettman Archive

Caricature of three famous singers of the day in a scene from Handel's opera, Caesar" "Julius (c. 1724). From left to right: Cae-(Berenstadt), sar Cleopatra (Cuzzoni), and Marc Antony (Senesino).



AUDIO • MARCH, 1956





The British Electronics Industry is making giant strides with new developments in a variety of fields. Mullard tubes are an important contribution to this progress.

For medium power equipments British high fidelity experts choose the

The Mullard range of high fidelity tubes is accepted in Britain as the standard by which others are judged. This is because many years of research and development have been spent in producing a range that will meet the requirements of high fidelity sound reproduction in all respects. Take the Mullard EL84 for example. A pair of these tubes provide a power output of 10W at a distortion level of less than 1%. Furthermore, their transconductance of over 11,000 umhos results in an exceptionally high sensitivity. The EL84 may be used for higher powers too. Two

tubes in push-pull will provide outputs of up to 17W at an overall distortion of 4%.

At maximum ratings one EL84 has a plate dissipation of 12W and gives an output of 5-6W for an input signal of less than 5V r.m.s.

Supplies of the EL84 for replacement in British equipments are available from the companies mentioned below.



interpart machings	rincipal	Ratings
--------------------	----------	---------

Heater					6.3∨, 0.76
Max. plate	e voltage				300V
Max. plate	dissipati	оп			12W
Max. scree	en voltage	2			300V
Max. scree	en dissipat	tion (max. si	gnal)	4W
Max. cath	ode curre	nt			65mA
Base					

Small button noval 9-pin

Supplies available from:-

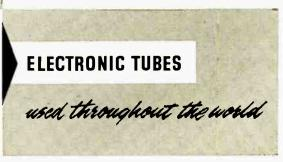
In the U.S.A. International Electronics Corporation, Dept. A3, 81 Spring Street, N.Y.12, New York, U.S.A.

Rogers Majestic Electronics Limited, In Canada Dept. HG, 11-19 Brentcliffe Road, Toronto 17, Ontario, Canada.





Mullard is the Trade Mark of Mullard Ltd. and is registered [Mullard] in most of the principal countries of the world.





Color Realism Choose SHURE Studio Microphones

If you are attempting to maintain standards as high as those of motion picture, TV, radio and professional recording studios . . . if you desire recorded music that is *alive* with clarity and richness . . . if you require a durable microphone that can be used for years without deviation from its original standards . . . you *need* a SHURE Studio Microphone for your recordings.

• Model "333"

A slender, uni-directional microphone of amazing ruggedness and striking design. It reduces random noise pickup by 73%, almost completely eliminating the distracting background noises so frequently encountered in making recordings outside a controlled studio. The "333" provides a readily accessible multi-impedance switch that permits its use with all types of amplifiers and varying lengths of cable. Other features include a Voice-Music Switch, anti-"Pff" filter screen, and a vibrationisolation unit mounted in live rubber. The "333" provides high-output and a smooth frequency response, with a production uniformity guaranteed to $\pm 21/2$ db, 30 to 15,000 cps.

Model "525"

An exceptionally fine probe microphone of broadcast quality. The "525" is an omni-directional microphone with a frequency response of 40 to 15,000 cps, production uniformity guaranteed to $\pm 21/_2$ db. Other features include multi-impedance switch . . . high output . . . and "Duracoustic" diaphragm. specially designed to withstand moisture, heat, cold, and physical shock. The "525" is furnished with a swivel adaptor and a neck lavalier cord and belt clip assembly.

Model "300"

A bi-directional gradient microphone that reduces reverberation and the pickup of random noise energy by 66%! The "300" can be placed at a 73% greater distance from the performer than is possible with omni-directional microphones, providing greater freedom and allowing group recording. This high fidelity microphone also features a readily accessible Voice-Music Switch, multi-impedance switch, anti-"Pff" filter screen, vibration-isolation unit mounted in live rubber ...frequency response with a production uniformity guaranteed to $\pm 21/_{2}$ db, 40 to 15.000 cps.

NOTE: Models "333" and "525" multi-impedance switch is for 50-150-250 ohms impedance. Model "300" multi-impedance switch is for 50-250 ohms and high impedance.



SHURE BROTHERS, INC. 225 WEST HURON STREET + CHICAGO 10, ILLINOIS the same token, not many of Bach's works were repeated in public performance during his day, yet they are standard fare today. And, as for Schubert, some of that composer's_symphonies were not played until years after he died: the Symphony in C (''Great'') received its premiere in 1839 and the ''Unfinished'' in 1865, eleven and thirty-seven years following his death! In the cnse of Handel's operas and oratorios (the most flagrant omissions in the repertoire), there is a more plausible explanation.

When Handel came to London in 1710, opera was enjoying a great vogue. The accent was then on spectacles and star performers. Thus, in *Rinaldo*, Handel's English operatic debut, the sets included a "Chariot drawn by two Dragons," a "black cloud ... fill'd with dreadful Monsters spitting Fire and Smoke," "Waterfalls ... Thunder, Lightning, and anazing noises," and a "delightful Grove in which the Birds are heard to sing, and seen flying up and down among the Trees." Reviewing a performance of *Rinaldo*, Sir Richard Steele in the "Spectator" had some comments to make about the Birds: "The Sparrows and Chaffinches at the Hay-Warket fly as yet very irregularly over the Stage; and instead of perching on the Trees and performing their Parts, these young Actors either get into the Galleries or put out the Candles..." In the face of all these diversions, no-

In the face of all these diversions, nobody paid much attention to the libretto. Resides, it was in a foreign language which the average nobleman could not understand. But what did that matter when the cast included three of the finest Italian singers of the day? To these ingredients was added the fresh, vigorous spirit of Handel's music. Result: *Rinaldo* was an immediate success.

Operatic life in early Hanoverian England was strictly an offshoot of the continent—a copy of the Italian original, and a poor copy at that. Insipid libretti that passed nuster on the boards of the Hay Market would have been hissed off the stage in Milan and Florence by a comprehending audience. While it was true that Handel later edited the texts of some of his oratorios, he seldom bothered with the books of his operas. Unfortunately, there was no da Ponte to work with in London. But even a passable libretto was ultimately at the mercy of an artificial operatic formula that is now thoroughly strange to modern ears.

Without the burden of costumes, sets and inept libretti, Handel's concert oratorios—with their emphasis on large choral forces—stood more of a chance of survival than the operas.

For all that, too many critics and conductors overlook a significant fact. During a period of more than thirty years, Handel devoted his major creative efforts to operatic writing. While it may be true that, in terms of artistic entities, these operas contain obsolete thentrical devices, should we therefore ignore them all, using only a few excerpts for ''clear-the-throat'' purposes in song recitals Certainly Handeland we-deserve more than this.

By now the reader is probably under the impression that a revival of Handel's neglected dramatic music would please the specialist more than the layman. Maybe the bits and scraps salvaged from these works represent all there is of lasting value. The facts would appear to support such a contention. After all, didn't Handel turu out one opera after another in rapid succession⁹ How then could he have sustained a high level of inspiration⁹ One instance is all that is needed to demolish this (Continued on page 64)

AUDIO • MARCH, 1956

why build a high fidelity turntable like a battleship?

A high fidelity turntable, like a battleship, must be rugged, heavy, massive ... yet easy to control. Both must be completely dependable, smooth in performance, and quiet in operation.

52 POUNDS OF LISTENING PLEASURE

Imagine the pound by pound advantages found only in Gray's turntable assembly designed exclusively for High Fidelity recordings:

- A ¼" steel motorboard for complete rigidity.
- An 18 lb. flywheel action turntable with a 4-inch tapered bearing that positively eliminates wobble forever.
- A turntable and motorboard assembly that is 10 times the mass of the motor, prevents the transference of all mechanical disturbance.

For the gentle touch, Gray's floating action, Viscous Damped Tone Arm, and the novel cue light for accurate starting groove location, add the ultimate in operating enjoyment.

Be assured you are obtaining maximum performance from your High Fidelity system. Only Gray has a turntable "built like a battleship". Styled by one of the country's leading designers, this unit adds a note of distinction to any surroundings. The standard finishes are pebbled gray, red, green, or yellow. Deluxe models are available in mahogany, walnut, and blond.

Write for more information or see your local dealer.

Models \$89.00 to \$169.50 depending upon the completeness of assembly and choice of motor.

Slightly Higher West of Mississippi.



2.24





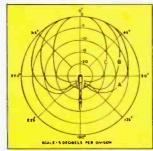
ARCH & DEVELOPMENT COMPANY, INC. Manchester, Connecticut Subsidiary of The Gray Manufacturing Company

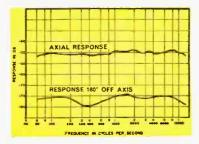
Cut Ambient Noise, Feedback and Reverberation...





Every public address installation...every personal tape recorder... every radio amateur rig...can be improved with the new high-fidelity "664." This new E-V Variable D* unidirectional cardioid provides highly efficient sound selectivity without interference of unwanted sounds ...gives clear, natural pick-up and reproduction of voice and music... brings broadcast quality to p.a. Exclusive E-V dynamic features make the "664" highly resistant to mechanical shock and climatic conditions... guarantee extra rugged service indoors and outdoors.





Polar Pattern-Uniform at All Frequencies A-300 cps B-5,000 cps C-10,000 cps Smooth, Peak-Free Frequency Response

Gives High Front-to-Back Discrimination and Smooth, Wide-Range Response—Without Close-Talking Boominess

HOW IT WORKS

Exclusive E-V Variable D* (variable distance) provides three sound-cancelling entrances at different fixed distances in back of the diaphragm. These entrances, utilizing the proper acoustical Impedance, combine to form effective front-to-back spacing which varies in distance from the diaphragm inversely with frequency. The resulting phase and amplitude conditions provide a

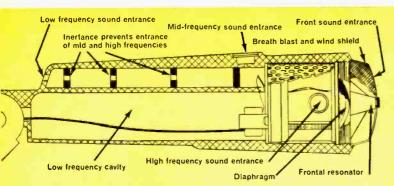
uniform cardiold pattern at all

frequencies.

Directly in front, the "664" picks up sound at full level. Sounds to the side can be cut in intensity as much as 50%, while those directly behind the microphone are cut to 10% or less of normal intensity. Cardioid pattern is uniform ... response is smooth, peak-free ... at ail frequencies.

Proper microphone placement eliminates unwanted sounds—permits you to pick up and reproduce the sound you want, as you want it—clearly, distinctly, naturally. Extends pick-up range at front. Can be beamed to augment or cancel out sound sources. Permits higher sound level without fear of feedback.

Single moving element (exclusive E-V Acoustalloy Diaphragm) withstands high humidity, temperature extremes, corrosive effects of salt air, and severe mechanical shocks. Gives more in-service, less out-ofservice performance . . . provides dependable, long-life operation.



NO FINER CHOICE THAN ELECTRO-VOICE FOR HIGH-FIDELITY SOUND REPRODUCTION



... STOP UNWANTED SOUNDS

with the NEW 664 VARIABLE D*

Now...Broadcast Performance Designed for Public Address

COMPLETELY NEW ALL-PURPOSE CARDIOID DYNAMIC MICROPHONE BRINGS NEW EFFICIENCY OVER WIDE FREQUENCY RANGE

All the advantages of the E-V Variable D* are now available in the new high-fidelity "664"...for public address, recording, communications and similar applications. Uniform cardioid polar pattern provides high front-to-back discrimination against unwanted sounds, without close-talking boominess. Easily solves sound pick-up and reproduction problems under a great variety of conditions. Gives distinct, natural reproduction of voice and music. Increases working distance from microphone. Gives greater protection against feedback. Especially useful where

ambient noise and severe reverberation exist. Pop-proof filter minimizes wind and breath blasts. E-V Acoustalloy diaphragm guarantees smooth wide-range reproduction. Can be used on a floor or desk stand or carried in the hand. No finer microphone for performance and value! Write for Technical Specification Sheet A63.

*EV Pat. Pend.

Model 664. Variable D* Super-Cardiold Dynamic Microphone. Uniform response at all frequencies from 60 to 13,000 cps. Output level —55 db. 150 ohm and high impedance. Impedance changed by moving one connection in connector. Line balanced to ground and phased. Accoustalloy diaphragm, shielded from dust and magnetic particles. Alnico V and Armco magnetic iron in non-welded circuit. Swivel pernits aiming directly at sound source for most effective pick-up. Pressure cast case. ½—27 thread. Satin chrome finish. 18 ft. cable with MC4M connector. On-Off switch. Size: 1½ in. diam. 7½ in. long not including stud. Net wt. 11 lb. 10 oz. List Price \$79.50

Model 419 Desk Stand available for use with the "664" (extra).



Export: 13 East 40th Street, New York 16, N. Y. U. S. A. Cables: Arlab

HIGH-FIDELITY MICROPHONES . SPEAKER SYSTEMS . PHONO-CARTRIDGES . AND OTHER ELECTRO-ACOUSTIC PRODUCTS

EDITOR'S REPORT

SUCCESSFUL L. A. HI-FI SHOW

WHILE MOST OF THE AUDIO SHOWS that have been held throughout the country have been adjudged successful, it has become increasingly apparent that when an admission fee is charged, the quality of the attendance is considerably improved over that at the "free" shows. Whether this can be attributed to the possibility that people will place no greater value on a product than do those who are offering the product—and this assumes that the privilege of attending a show is, in fact, a "product"—or whether it just reduces the freeloaders who will go anywhere so long as it is does not cost them anything, still awaits determination.

The fact remains, however, that wherever an admission fee has been charged the people who come show a greater interest in the products offered, are more zealous in their desire to see everything there is to see, and are universally more courteous in their treatment of other visitors and the people who are manning the exhibits.

The first show at which an admission fee was charged was in Toronto last April—a city where there was no previous experience with an audio show which could serve as a precedent. Toronto is a large city, but it does not compare in population to either New York or Los Angeles, and some exhibitors blamed the 50¢ fee for what they considered a "low" attendance—which nevertheless reached some 5500. It must also be remembered that this was the first audio show in Toronto and only the second in Canada.

The Institute of High Fidelity Manufacturers opened its first industry show in Philadelphia last November, and an admission fee was again charged. For Philadelphia, the 17,000 attendance was exceptionally good, and after the show closed exhibitors were practically unanimous in praising the type of visitor that came.

Montreal and Toronto both had their second shows early this year, both charged fees, both had good attendance, and both had people who were seriously interested in audio.

The most recent show in Los Angeles—sponsored jointly by the I.H.F.M. and the West Coast Electronic Manufacturers Association—drew an attendance of nearly 20,000, reliably authenticated by the number of fifty centses paid in, and all of the people appeared to have a very real interest in what they came to see. From the exhibitors' standpoint the show was a huge success.

With the additional "kitty" to draw from, future IHFM shows will continue to be successful—not only in the numbers of people that attend, but also from the broader angle of spreading the story of hi-fi to more and more people each year, because the kitty will permit adequate publicity for the shows with the natural consequence of greater and more valuable attendance. We are wholeheartedly in favor of continuing the admission fee.

INNOVATIONS

Two new features appear in this month's issue-

JAZZ BY JEAN, in which Jean Shepherd discusses a form of music which has as dedicated a following as the "classics"; and the "Be Your Own Record Critic" ginnmick wherein you may acquire some LP records for writing your own criticism on one of them which will be selected each month by Edward Tatnall Canby. The former is on page 46, the latter on page 50.

Jean Shepherd, our newest acquisition as a contributor, is heard regularly on the air over WOR, New York, at the unlikely hours of 1:00 to 5:30 a.m. We think he talks about jazz in an interesting manner, and our own opinion of his brand of humor was substantiated in an article by Dr. Howard Decker in the November 28, 1955, issue of *The New Republic*. Dr. Decker claims that a new type of humor has developed on the radio over the past five years, one that is highly personal and which depends on humor of viewpoint rather than upon the joke or situation. Jean was listed among the top five humorists—as distinguished from comedians—on the radio. We commend his column to you, and suggest that if you live close enough to hear WOR you might derive a lot of entertainment from his droll wit.

TRUTH IN ADVERTISING-Cont'd.

In November of last year, M. Harvey Gernsback president of Gernsback Publications, Inc., and editorial director of *Radio-Electronics*—sent a letter to his magazine's advertisers stating some regulations which were to go into effect with the beginning of the new year. Principally, these regulations provided that mailorder tube advertisers must state in their advertisements that they warrant the tubes offered to be new and unused, that they are not mechanical or electrical rejects, and that they are not washed and/or rebranded. We sincerely approve of Mr. Gernsback's stand, and commend him for it.

We commend him for two reasons-first, because we believe that those who buy from mail-order (or any other) advertising have a right to be protected from unscrupulous or downright false advertising; and second ; because Audio has always been conscious of its obligation to readers with respect to the advertising pages. Over the past years, we have refused a few ads -some we have stopped after one appearance, others after numerous complaints. We do not permit the advertising of prices below the manufacturer's stated prices except in the case of bona fide closing out sales or for used equipment; we do not permit the description of a product in unsupportably enthusiastic terms : we insist upon knowing who the principal is when the ad is placed through an agency; in short, we try to make sure that the reader gets "only the facts, ma'am."

We think that our advertisers deserve a salute, too, because we have so rarely found any reason to question the products that they offer. Naturally, each one believes his products to be the best (if he didn't, he should set about to improve them so that they were) and he is entitled to say so. But it is to the everlasting credit of the greatest majority of the hi-fi manufacturers that they do so with fairness and honesty.

At Last ... and for the first time!

A PICKUP FOR CALIBRATING RECORDS!

Frequency in Cycles Per Second

INSTINUMENT ELECTRO

100



Important as it is to the recording industry, the FLUXVALVE offers values never before available to thousands of record playing enthusiasts!

- Very Wide Range (VWR)
- Unequalled transient response
- Long record and stylus life
- Low overall distortion
- Hermetically sealed
- Easily replaceable styli ₩

☆ Less than 1 mil stylus on special order

THE FLUXVALVE PICKUP was originally developed for professional applications, particularly recording studios where accurate correlation between lacquer, master and pressings is essential, and has always been difficult. Now with the FLUXVALVE magnetic turnover pickup with which to make precise and *reproducible* recordmeasurements, a vital control step is simplified.


For a new listening experience, ask your dealer to demonstrate the new FLUXVALVE... words cannot describe the difference... but you will hear it!



PICKERING & CO., INC. OCEANSIDE, N.Y. Professional Audio Components *Tor those who can hear the difference* ... Demonstrated and sold by Leading Radio Parts Distributors everywhere. For the one nearest you and for detailed literature: write Dept. A-10

EXPORT: AD, AURIEMA, INC., 89 BROAD ST., NEW YORK / CANADA: CHARLES W. POINTON LTD., 6 ALCINA AVE., TORONTO

AUDIO • MARCH, 1956



Crystal structure models. Top row, left to right: cuprite, zincblende, rutile, perovskite, tridymite. Second row: cristobalite, potassium dihydrogen phosphate, diamond, pyrites, arsenic. Third row: caesiam chloride, sodium chloride, wurtzite, copper, niccolite. Fourth row: spinel, graphite, beryllium, carbon dioxide. alpha-quartz.

FROM ATOMS TO STARS

Research at Bell Telephone Laboratories ranges from the ultimate structure of solids to the radio signals from outer space. Radio interference research created the new science of radio astronomy; research in solids produced the transistor and the Bell Solar Battery.

Between atoms and stars lie great areas of effort and achievement in physics, electronics, metallurgy, chemistry and biology. Mechanical engineers visualize and design new devices. Mathematicians foreshadow new communications techniques. Despite the diversity of their talents, Bell Laboratories scientists and engineers have much in common. A habit of teamwork channels these talents into great communications advances. These men have developed



Models of the atomic patterns in solids help Bell Laboratories scientists visualize their electrical behavior.

the world's finest telephone system. In doing so, many have become leaders in their fields. Opportunities for achievement await properly qualified scientists and engineers at Bell Telephone Laboratories.



Directional antenna used by Karl G. Jansky in discovery of stellar radio signals at Bell Telephone Laboratories in 1932.



BELL TELEPHONE LABORATORIES

WORLD CENTER OF COMMUNICATIONS RESEARCH . LARGEST INDUSTRIAL LABORATORY IN THE UNITED STATES

How Loud is Silence?

Research has determined that the lower limit of our hearing threshold is close to the noise level generated by the movement of the air molecules. The possibility of reaching this sensitivity appears remote, however, because of the noises continually present within the ear itself.

CHARLES E. WHITE*

N AUDIOLOGY, as in all scientific studies, a knowledge of measurable limits is always desirable and, if unknown, extensive efforts are made to establish their values. Considerable work has been done and numerous reports written concerning the maximum limit of sound tolerated by the human car. The other limit, that of the threshold of hearing, also has received a great deal of attention and the trend in the past twenty years has been to push back this limit to lower and lower values. Consequently, there arises a healthy interest in what constitutes the theoretical minimum sound field which might be distinguished by the ear.

Calculation of Brownian Motion

The minimum sound field which could be distinguished by the ear is that intensity which just exceeds the Brownian movement of the particles of air. Through the work of a number of scientists there are available considerable data relating to the presence and detection of the absolute minimum field. In the forefront appear the references to the theoretical limit of aural acuity as discussed by Sivian and White¹ in 1933.

Employed in their dissertation was a relationship between the energy generated by thermal agitation, or the Johnson effect, and the energy capable of being propagated, or detected, by a piston source within an infinite baffle, which is used as an analogy for the ear.

Thermal Energy = $4KTR \times df$

Received or Propogated

 $\text{Energy} = (S \times P_f)^2 \times df$

T is absolute temperature Centigrade,

R is the resistance component of the impedance across which is developed thermal agitation, P_f is the thermal-acoustic pressure,

S is the area over which P_f is developed.

From these relationships is expressed an equation :

$$(S \times P_f)^2 \frac{df}{R} = 4KT \times df \qquad (1)$$

where R is denoted as the acoustic radiation resistance at the frequency df. If S is considered to be a disc, equation (1) becomes

$$(\pi a^2 P_f)^2 \frac{df}{R} = 4KT \times df \qquad (2)$$

By reference to Rayleigh², the reaction of air to the displacement of a dise in an infinite baffle is represented in part by a frictional force which is proportional to the radius of the dise and the displacement of the dise surface and inversely proportional to wavelength.

From the equation for this frictional force, the radiation resistance may be determined, and when substituted into equation (2), the thermal acoustic pressure becomes

$$Pf = \left[\frac{4KT\rho e}{a^{2}\mu\pi} \left(1 - \frac{J_{T}(2Ka)}{Ka}\right)\right]^{\frac{1}{2}} (3)$$

where $J_1(2Ka)$ is a Bessel function. As a approaches zero, the original energy equation becomes

$$P_f^2 \times df = 8\pi KT \frac{\rho}{\pi} f^2 \times df$$
 (4)

and the r.m.s. pressure p in any frequency interval $(f_2 - f_1)$ is determined to be

$$\vec{P} = \left[\frac{\vartheta}{3} \pi K T \frac{\rho}{c} (f_2^{\ 3} - f_1^{\ 3}) \right]^{\frac{1}{2}}$$
(5)

Herein was presented for the first time an approach to the calculation of absolute hearing threshold. Using equation

² Lord Rayleigh, "Theory of Sound," Vol. 2, Sect. 302. Dover, 1945.

Fig. 1. Ratio of intensity of masked tone, 1_m, to intensity per cycle of noise, 1_r, plotted against width of noise band in cycles. (After Fletcher, Revs. Modern Phys., Vol. 12: pp. 47-65, 1940.) (5) Sivian and White determined the pressure P to be equal to approximately 5×10^{-5} microbar for a frequency range 1000-6000 eps. This level, which is 86 db below one microbar, was felt by them to be quite close to the minimum threshold measured in the laboratory, which is an average of 76 db below one microbar in the same frequency range.

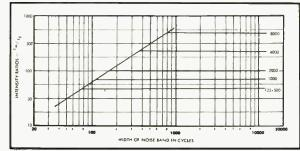
In 1948, deVries³ approached the subject from the physioneural viewpoint. The referenced article dealt with the minimum perceptible stimulus for vision, tonched on nerve excitation and then briefly touched upon hearing stimulus. In the article, deVries stated that the minimum perceptible stimulus corresponded to the absorption of a single light quantum by a molecule of visual purple in each of several retinal rods. For simplification, he assumed that only one rod need be excited. This gave an equation for the number of spontaneous thermal excitations:

$$q \doteq \left\lfloor \frac{N}{\tau} \right\rfloor^{-E/_{kl}} \tag{6}$$

In this equation, E is the energy necessary to decompose a visual purple molecule. The exponent denotes the probability that the essential part of the molecule has a thermal energy greater than E at a given moment. In every second, there are $1/\tau$ new distributions of energy and N is the number of sensitive molecules in one cell. Equation (6) is rewritten as

$$E = 2.3 KT \log \left(\frac{1}{q} \frac{N}{\tau}\right) \qquad (7)$$

³ deVries. "Minimum perceptihle energy of Brownian motion in sensory process." *Nature*, Vol. 161, p. 63, Jan. 10, 1948.



17

[•] P. O. Box 137, New London, Conn. ¹ Sivian and White, "Minimum audible sound fields." J. Acous. Soc. Am., 4, pp. 305-307, 1933.

From this formula it is possible to calculate the energy required to excite the molecules or, more aptly, to set a minimum boundary for excitation which will prevent the eye from incurring spontaneous excitations. This value has been calculated from experimental anatomical data giving a figure of E = 53KTfor excitation of less than one response per second. Carrying on this line of reasoning, deVries then pointed out that it is possible to calculate the energy necessary to excite a nerve. He derived a figure of 25 KT as being the least figure for which a nerve would be stable.

In deriving a formula for calculating the pressure of the Brownian movement, Sivian and White1 observed that it was extremely doubtful that the loudness of the various frequencies over the band considered by them would add together in a simple manner. Continuing in this vein, deVries stated4 that it was more probable that subliminal excitations would add only if they corresponded to the same region of the basilar membrane. Using this reasoning, he selected a band width of 400 cycles at a frequency of 2000 cps and calculated the Brownian movement to be equal to 4.8×10^{-13} erg/ sec or an equivalent energy of $0.4 \times 4.8 \times$ 10.13 erg, (1.9×10.13 erg). Compared with the standard minimum audible energy threshold at the eardrum of 2.4×10.10 erg, the figure obtained by deVries is approximately - 31.0 db.

Here it should be noted that the use of a band width of 400 cycles by deVries was based upon the masking studies of Wegel and Lane as reported in the Physics Review, Volume 23, p. 266, 1924. Since this report, considerable experimentation has been carried out to determine the critical bands of frequency which are effective in masking pure tones. Fletcher⁵ presented the results of his work on this subject in the form of a graph, Fig. 1. This graph is a plot of the ratio of the intensities of the tone under observation I_m and the intensity of the noise band I_f versus the width of the noise band in cycles. The parameters are the frequencies of the pure tones employed in the study.

It will be noted that for a particular test frequency, the ratio of I_m/I_f increases with increase in band width until the band width reaches a value beyond which no effective increase in the ratio of I_m/I_f is required. This value is represented on the figure by the intersection of the horizontal line pertaining to the definite frequency with the sloping line originating at 30.30.

and

Reference to the figure gives a band width of 80 cycles for a frequency of

⁴ deVries, "Brownian movement and hearing," *Physica*, Vol. 14, No. 1, pp. 48-60, 1948.

⁵ Fletcher, Speech and Hearing, pp. 171-2. Van Nostrand, 1953.

1500 cps. Substitution of this value into the equation of Sivian and White results in a noise value of 2.48×10-6 dynes/cm² or a level of -39.3 db relative to standard threshold of 2.0 × 10⁻⁴ dvne/ om². These calculations are repeated for enough points to give the curve (F) in Fig. 2.

Inspired by Fletcher's work in developing the subject of critical bands, Schafer, Gale, Shewmaker and Thompson continued the study⁶ at three test frequencies-200, 800, and 3200 cps. Their experiments showed critical band widths of 65, 65, and 240 cycles at the three test frequencies respectively. Employing these band widths for computation of the Brownian movement and extrapolating results in a curve (S) which very elosely approximates curve (F).

Threshold of Audibility

At this point, consideration should be given to the value obtained for the intensity of sound at threshold as derived by a number of experimenters. Greatest sensitivity obtained by Sivian and White1 for free field conditions was 1.9×10^{-10} erg/cm²/sec at a frequency of 3800 cps. At 1500 cps, the sensitivity obtained was 7.6×10^{-10} erg/cm²/sec. Using a figure of 0.43 cm² for the area of the ear drum, the figures obtained may be converted to energies which are equal to 8.2×10^{-11} erg/sec at 3800 cps and 3.3×10⁻¹⁰ erg/ sec at 1500 cps.

⁶ Schafer, et al, "Frequency selectivity of the ear as determined by masking experiments." J. Acous. Soc. Am., Vol. 22, No. 4, pp. 492-3, 1950.

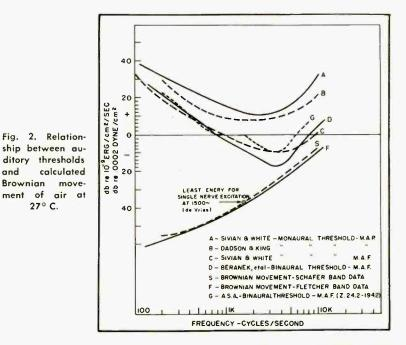
One other factor affecting the sensitivity of the ear drum needs to be considered-namely, that factor representing the percentage of energy transmitted to the inner ear. It is considered that approximately 20 per cent of the acoustic energy presented to the ear drum is reflected at a frequency of 1500 cps.7 As a consequence, Sivian and White's data would give a threshold energy flow of 2.6 × 10⁻¹⁰ erg/sec.

In a series of experiments, deVries found⁵ that duration of the signal determined the minimum audible intensity of sound. For short signals (0.2 second or less) the intensity was inversely proportional to the length of signal, indicating that the energy for audibility was a constant. By comparing with longer duration signals, he obtained a factor of 0.4 which he used to convert data obtained by Sivian and White to minimum audible energy. Use of this factor gives the minimum audible energy at 1500 eps as 7.2×10⁻¹¹ erg for an average good observer.

Through this same procedure, deVries converted data7 obtained from Geffcken8 giving a threshold energy of 0.8×10⁻¹¹ erg at a frequency of 1500 cps for a good observer. It must be borne in mind that Geffcken's data were obtained by the minimum audible pressure method which he claimed, in this case, to give results which agree with those of the minimum

7 deVries, "The minimum audible energy." Acta Oto-Laryngology, Vol. 36, pp. 230-235. 1948.

⁸ Geffeken, "Untersuchun akustische Schwellerwerte." "Untersuchungen über Ann d. Physik 19, pp. 829-848, 1934.



audible method. This agreement of data is at slight variance with results determined by Munson.⁹ Of more importance is the fact that Wever and Lawrence¹⁰ indicate that deVries is in error in these calculations by assuming an area of 0.3 cm^2 for the ear drum and a duration time factor of 0.4. It is their contention that more correct data would be an area of 0.43 cm^2 and a time factor of 0.2. For the purpose of continuity in this article, however, data employed by deVries will be used to complete the discussion.

Previously, a value of 25KT was presented as the least figure of energy for which a nerve would be stable. This corresponds to an energy of 4.14×10^{-14} erg at a temperature of 27° C. Use is made at this point of the standard threshold intensity of 10^{-9} erg/cm²/see which, converted to energy absorbed by the ear drum per second becomes $2.4 \times$ 10^{-19} erg. By comparison to the standard reference level, the least required energy to excite a nerve is -37.6 db.

The average threshold of hearing obtained by Sivian and White, using the minimum audible field method, at a frequency of 1500 cps, was -3.8 db relative to standard threshold. The threshold obtained by Geffcken was -14.8 db relative to standard threshold. It is readily apparent that a wide gap exists between these thresholds and the threshold of spontaneous excitation of nerves.

Figure 2 presents part of the threshold data discussed previously in this paper and illustrates the proximity of the calculated Brownian movement to the thresholds as determined by various experimenters. In order to evaluate the auditory threshold data more accurately, the figure not only illustrates the results of experiments by Sivian and White1 but includes as well, data collated by Beranek¹¹ and experimental data from Dadson and King.12 Note particularly, that closest approach of auditory threshold to detection of Brownian movement is in the frequency range 3000-5000 cps and in this range, detection of Brownian movement is separated from the extrapolated curve derived from Schafer's data by merely 6 db when compared with Curve (D). Before assumption is made that we are poised (audibly) on the verge of a vast new sound field, it is well to recognize that Curve (D) is not the direct result of measured data nor is

⁹ Munson and Wiener, "In search of the missing 6 db," J. Acous. Soc. Am. 24, No. 5, pp. 498-501, 1952.

¹⁰ Wever and Lawrence, *Physiological Acoustics*, p. 64. Princeton University Press, 1954.

¹¹ Beranek, Acoustics, p. 395. Mc-Graw-Hill, 1953.

¹² Dadson and King, "Determination of normal threshold of hearing. J. Laryng. and Otol., Vol. 46, No. 8, pp. 366-78, 1952.

this made clear in the caption beneath the curve as presented in Beranek's book. A personal communication from Dr. Beranek states in part "It is very possible that curve No. 3 in my paper is not a curve that can be actually measured because it was obtained by the following process. I took the threshold of hearing as published by the American Standards Association and subtracted from it the difference between the binaural curve for a sound source in front of the listener and the binaural curve for a number of sources located randomly in a horizontal plane about the listener's head. Therefore Curve No. 3 was a derived curve and not a measured curve."

Under the circumstances, we are restricted to use of the curves (C) and (G), both of which are substantiated by laboratory data from subjective measurements. Deviation of these curves from the calculated Brownian movement is approximately 14.5 db at the closest proximity, indicating inability to deteet the Brownian motion of the air.

A consideration of greater importance, as concerns Brownian motion in general, is the Brownian movement of the ear itself. Generally speaking, the movement of the air will cause only a part of the total phenomena ascribed to Brownian motion as detected by ear. It is pointed out by deVries4 that the ear drum and the inner ear may be compared to two electrical circuits coupled by a transformer. Under conditions of good coupling, there will be correlation between the Brownian currents in the two circuits. If there is a decrease in the coupling, the correlation between currents will be smaller but the energies will remain the same. Through this analogy then, de Vries believes that, if Brownian movement could be heard, it would be that of the ear itself, not the movement of the air at the drum. He estimates the former movement to be 100 times larger in the frequency range 1000-1500 cps. From this, we may expect that the ultimate audible threshold will be determined by the ear's Brownian motion and not that of the air at the ear drum.

Detectability of Brownian Motion

Data have been presented previously concerning the estimated requirement for least energy to excite single nerves. This value (25KT) has been indicated in Fig. 2. A question arises immediately concerning the lack of detection of the Brownian movement signals by the ear. This has been examined by deVries¹³ and the discussion which follows is based upon his reasoning.

Minimum audible energy for frequencies between 1000 and 1500 cps is

¹³ deVries, "Brownian motion of transmission of energy in the cochlea." J. Acous. Soc. Am., Vol. 23, No. 6, pp. 527-33, 1952. 8×10^{-12} erg or 200KT.¹ From the work of von Békésy and Wegel and Lane, it has been established that 60 per cent of the energy resulting from the presentation of a pure tone at a frequency of 1000 cps causes excitation of a small length (5.0 mm) of the basilar membrane. Accordingly, presenting energy to the ear will cause excitation of approximately 5.0 mm of the basilar membrane at a frequency of 1500 cps. Such a length of the membrane will include about 3000 sense cells. Equal distribution of the original energy at threshold (200KT)would mean an excitation energy for each cell of .0018KT. More important, the damping time of the ear is about .003 second, which means that at any time an energy of only .0018 x .003 or 5.4 x $10^{-6}KT$ erg is available to the sense cell. Such a low value of energy would preelude firing of the cells unless some accumulative process was available to the ear.

Let us assume then, that the ear is capable of integrating sound over a period of 0.2 second. The original energy of 200KT is present for 0.2 second and distribution among 3000 cells gives an effective excitation of 0.067KT. This is the threshold capability of the ear. Then study the effect of Brownian noise added to this excitation. Masking experiments set a band width per cell of approximately 75 cycles at a frequency of 1500 cps. The Brownian noise will correspond to 75KT/second and in 0.2 second would be equal to 38KT (it cannot be more or the sense cells would be active permanently). The fluctuations will be approximately $\sqrt{38KT}$ or 6.2KT. This signalto-noise ratio of .067/6.2 would effectively prevent detection of the signal and once again an impasse is reached as regards the theory of the functioning of the ear.

These discrepancies of the hearing theories have pointed to consideration of theories not affected by the "all or nothing" nerve firing limitations and have led to the belief that the action of the basilar membrane fibers is of a nature other than that previously considered. Consideration is given by de-Vries13 to a new theory which relates tension of the nerve fibers of the membrane, as affected by motion, to an electrical voltage whose polarity and magni-tude are governed directly by the tension forces. Through his theory he explains that the action of the Brownian motion of a cell would be dissipated over a comparatively large area by virtue of a multipled parallel connection of cells, whereas a displacement of the tectorial membrane would cause all cells to act together, giving an in-phase voltage.

This theory, supported in part by some experiments of von Békésy, may aid in developing a better comprehension of the

(Continued on page 68)

The Artistic Integrity of the Record

OTTO MAYER-SERRA

Why shouldn't the ultimate aim of musical performers—solo or group, vocal or instrumental—be to achieve their own kind of fame through recorded performances rather than through concert hall appearances? Can't records be an end in themselves?

THE STEADILY GROWING ACHIEVEMENTS in the field of recording and reproduction techniques have created a new reality of musical performance which has not yet been grasped or fully understood in its artistic and sociological significance. The high-fidelity record should not be judged by the current criteria derived from the performance of music in the concert hall, but we should break away from preconceived ideas of concert performance standards when we move in the field of audio. It is time to take a new critical attitude which will allow us to analyze the record from within its own sphere.

The comparison of the 78 record with the performance in the concert hall was unavoidable, as the old technique offered us a mere suggestion of how music really could and should sound. The LP record, in many respects superior to the living performance, makes such a comparison preposterous. After having listened to thousands of records in the last years, it no longer occurs to us to compare the recorded sound of an orchestra with its "real" sound in the concert hall. The current advertisements of audio equipment "which bring you the realism of the concert performance in your own home," strike us as being beside the point. When recently a famous conductor declared to us in an interview that the record is for him "a kind of photography, which needs, as does all photographic art, excellent illumination," we realized more than ever the need for a clarification of concepts. How many people today owe their musical education exclusively to recorded music-people who have never attended a concert performance or an operaf

The idea that the record is a mere black and white photograph of a splendid and colorful reality comes from the long existence of the 78 record, and because of the serious shortcomings of recording techniques, "canned music" was thought to be inferior to the fresh product. There is no reason to approach the LP record of today in that frame of mind.

The comparison between recorded music and the photographic reproduction of a painting is not adequate, because, a piece of music, if it is not brought to sonorous reality from its score, has no reality at all. Music only ''lives'' when it is played or sung, and its performance today has the same reality if its impact upon the public is made via the concert hall or via the microphone which transcribes the music onto a record. In both cases, music has to be rescued from the dead notes of its score through the action of a similar physical process whose basic laws are the same although the media of realization are different. Neither of these two ways of making music live is perfect, but both give us specific compensations for their respective shortcomings.

Live Concert Limitations

The handicaps of the living performance are many and are very well known: there may be mistakes in interpretation, planos may get out of tune during a recital. performers may be at less than their best because of mood or health, the hall may suffer from acoustical imperfections or from "dead" spots, the public may be noisy or afflicted with colds and coughs. . . . To these things add the inconvenience of being obliged on a certain day at a certain hour to leave your comfortable home and perhaps slog through the rain to a cold (or stuffy) concert hall. Perhaps you had a very busy and tiring day and might really prefer to rest on a couch at home and read a detective story. Furthermore, you may have to listen to a symphony which bores you or one performed by an incompetent (in your opinion) conductor to be able to hear your favorite violinist or some modern work which may come at the end of the program.

But, on the other hand, the compensations are many. You get a sound quality of a different order from that received from recorded music, and you also get the

OTTO MAYER-SERRA

Born Barcelona, 1904, from German-Spanish family, Studied musicology at Berlin, Colonia, and Greifswald, receiving his Ph.D. in 1929, Became, successively, assistant to Dr. Hermann Scherchen at the State Radio, Berlin, music critic and teacher in Barcelona, researcher on Mexican and Latin American music in Mexico, author of several books, including the first Dictionary of Latin American Music. He became a music critic, and was, for several years, publicity manager of Carlos Chávez, manager of the Svalpab Symphony Orchestra. In 1952, he founded the first record magazine in Spanish, 33 1/3, which carries a regular 24page supplement dedicated to high fidelity.

full impact of the personal appearance of the artist. There is the always fascinating "show" of a big orchestra in full action, and the general assistance of visual perception which helps us understand how the artist achieves his technical virtuosity dazzling octaves, the fairy-like notes of a bouncing bow, or the force and grace of a conductor's baton. The personal glamor, showmanship, and stage presence of many artists add an important element to their performance. In opera, of course, this is a substantial part of the whole, when added to the components of scenery, costumes, and lighting. And let's not forget the social compensation of concert and opera-going-the eagerness of the ladies to show off a beautiful gown and jewels (a very important element in maintaining the interest of our concert life and opera season), the pleasure of meeting friends during intermission and talking over with them the latest gossip and the splendor of the tenor's high C, and the atmosphere of an auditorium full of people dedicated to an evening of artistic excitement. Furthermore, there is a feeling of belonging to a privileged group, whether you sit with the furred and jeweled ladies in a box, or with the intellectually arrogant students in the gallery.

All this is denied to the record listener. But he can claim an impressive number of compensations of his own. He can choose the right time to hear the right music and he can listen to it in the intimate surroundings of his home. Instead of being submitted to the effects of mass psychology, he can listen to the music and to it alone (perhaps with a score in his hands), he can enjoy it in all its artistic purity without being in any way distracted by extramusical elements. The most famous artists and orchestras play for him alone, giving him a feeling of special privilege, for he can be utterly close to the music and its greatest performers. The piano is always in tune, even if he listens to Gieseking or Backhaus for hours. No wrong notes, no mistakes, no false entrances; this is music in its supreme perfection.

The Real Differences

The most important difference between the live performance and the record is obviausly the quality of the sound. The lectureconcerts of Gilbert A. Briggs revealed that recording and reproduction techniques have reached such a high standard that—in spite of their qualitative differences—the similarity between live sound and recorded sound is so close that many experienced listeners could not, by the testimony of their ears alone, distinguish between recorded music and living music. This means that we have come to the point where recorded music has reached the development of its own integrity as a full-fledged means of making music come alive in its own right. It is no longer a substitute; it is an entity.

Each score written by a composer requires its realization by a performer. The composer always needs an intermediary between the products of his imagination and the public in order to make himself heard; this is also the case of the group of composers of the *musique conorèle* who write directly for electronic instruments.

In earlier ages of our musical history, the composer himself was always the performer of his music. With the general "division of labor" of the 19th century, the composers and performers split into two different groups of "specialists." The composer dedicated himself to creating his scores and relied on trained instrumental performers or singers to present them. He used an intermediary who became the means of transmitting to us the music he wrote. But the record uses two intermediaries—the performer, and the electronic process of reproduction.

It has been said that the change in the technical means of presentation of music has been to the detriment of the composer. who wrote his works for live performances in the concert hall. But during the last century new technical resources and different media were customarily used in performances of music written for quite different groupings of instruments and sizes of halls. As early as 1784, a century after his death. Handel's "Messiah" was performed at Westminster Abbey with an orchestra of 250 players and an enormous choir, whereas for his first performance of the work, Handel had only forty instrumentalists and twenty voices at his disposition. Bach is played on concert grands and electric organs today, and the modern devices of lighting and scenery at the present Bayreuth Festivals are very much beyond Wagner's conception. Mozart's operas are performed in halls ten times as big as the theatres he wrote them for. This means that the original cast, performer, instru-ment or hall for which the composer wrote has vanished into oblivion. The record is only yet another link in the chain of new material means of performance, and does not alone establish a radically new principle of the reproduction of a score.

The only measure of faithful performance is that of adherence to the truth of the score. On this basis, the record generally gives us greater faithfulness than the living performance.

During a concert, the performer, as we have seen, is not in complete control of all the elements involved in order to guarantee perfection. The final product of a record is always the result of a tremendous amount of study, worry, and dedication to achieve perfection. A careful research of all the acoustical problems involved is being carried out (hall or studio characteristics, reverberation, diffusion or reflection of sound, resonance, phase differences, dynamic values, and so on). Infinite experiments are being made in placing the musicians and microphones. Every attempt is made to eleminate the slightest mistake in interpretation. For the first time in the history of musical performances, nothing is left to chance: each record is meant to be a definite and perfect realization of the score, not only in its artistic meaning, but, also, in all its acoustical implications.

"High Fidelity" Implies Perfection

This should be the real meaning of "high fidelity." This now so-much-abused label should be much more than a description of design qualifications or recording techniques. Actually it implies a new meaning -that of sound production in the spirit of utter faithfulness to the score in all its aspects to an extent no composer had ever dreamed to be possible. During the last decades, the much discussed "fidelity" to the scores of composers, championed by men like Mahler and Toscanini, meant only the exact realization of every detail of the score as written down by the composer. Today real "high fidelity" is a great deal more: the performer and the artistic director of a recording are constantly checking over the complete realization of the score and the exactitude of its musical and dynamic values, but also, working with the sound engineer, the perfect acoustical balance with all its implications from the point of view of the listener-something which the conductor in the concert hall, standing as close as he does to his orchestra, can seldom achieve. Musicians like Hermann Scherchen claim the necessity of recording each composer's works within a specific sound atmosphere, according to the style of each work. Some of the most alert artists even go so far as to try to develop a specific recording style, which might be of the greatest importance for the future of the LP record, and might reflect upon concert-hall performances in the same way in which the development of the cinema and television have affected the stage.

Therefore an acoustical clarity and balance is reached on the record which permits us to hear details frequently lost in the concert hall. Although the power output of home music is infinitely smaller and the whole impact is received from only one single source (or from two in stereophonic reproduction), our ears quickly get used to the different sound level and quality, and we have no difficulty in identifying the truth of a reproduction as much as the definition of details—solo passages, both instrumental and vocal, polyphonic texture, rhythmic and accompanying figures, balance of dynamic values, and so on.

Although pleasure in the sound qualities themselves afforded by a good equipment has won many friends to the enjoyment of music, "high fidelity" in its broadest sense means a revaluation of the artistic content of a composition. Hi-fi in the current sense has no artistic value by itself. It gives only limited pleasure in its sonorous virtuosity, much as a pianist gives pleasure through the agility of his fingers. But, as in all virtuosity, it accomplishes its whole reason for being only if it is put to the services of art. Many outstanding "hi-fi" recordings, with mediocre performances, show us the danger of this new road opened up to us by electronic achievement.

Fame Through Records

The new world of the record (or the tape) has reached its autonomy, although many of its problems are still submitted to renewed exploration and solution. Many artists became famous recording artists who had never achieved fame through personal appearances. There are wonderful conductors and singers on records—phonogenic artists, as Igor Markévitch calls them —who are failures in the concert hall, and others—Maria Callas, to name only one famous example—who seldom give us the emotion on a record which they are able to project from a stage.

In a recent interesting article in the Saturday Review, in which Irving Kolodin spoke of the disappointment to the public of certain famous recording artists when they were heard in person, he stated:

"It may be that the end of the film actor's purpose is to make films, whereas the end of the record performer's purpose is to make his name known in the concert hall or opera theatre. Thus, the film is an entity in itself, whereas the record is but an intermediate step to the point of true celebrity."

Why an intermediate step? If we admit that true celebrity can be reached in films by an actor who has never appeared on Broadway, why not admit that true celebrity can be reached by an artist who has never been applauded in Carnegie Hall? We firmly believe that the world of the record is strong enough (and will continually grow stronger) so that certain artists who achieve fame in this medium will consider it an end in itself, especially since being successful in the record world brings with it an economic reward in many cases superior to the fees earned in public appearances. These two worlds of sound production are already so widely split apart that in tests made by the Dutch Philips between the same pieces played by records and by living musicians, only 17 per cent out of 300 listeners (including professional musicians) were able to give the right answer.

This means that in spite of the enormous difference between the two means of sound reproduction, the record and its reproduction have already conquered most of the qualities of the living performance, to a point at which the specific characteristics of the recorded sound (including its shortcomings) appear to the listener, educated in the concert hall, less striking than the similarities between both of them.

Probably we are only half way along the road in the exploration of electronic sound reproduction. This is one reason more why we should give up the comparison of artists and recordings with living performances. Artists on records should be judged exclusively on their own merits as recording artists, and records should be evaluated on the highest level of present recording techniques.

at home with AUUU

LEWIS C. STONE

There Is No Hi-Finality

I. Resurvey of living room results in revised requirements for speakers and new self-built enclosure in de-luxe hi-fi system.

THEY TELL US that letter writing, like the art of conversation, is on the wane if not yet a lost art. It is no paradox, either, to remark that we'd rather talk than write; and that we prefer spectation to conversation has become a bleak fact, Fadiman's radio spot so-named notwithstanding. Reflecting this condition we have been careful, in this department, to use "communication" when suggesting or acknowledging articulate reader participation. And now, literally speaking, it has happened: this time about an equipment change, a topic on the agenda of this department. One of our readers has put longue to mike and sent us a reel of tape-talk recording a communication, or audionote, about speakers—the cone and voice-coil kind, that is.

Fig. 1. Objective: at-home-with-audio conditioned speaker system. Behind plastic grille, a three-way system combining two Bozak woofers and a Bozak mid-range with Altec-Lansing tweeter, in self-built infinite baffle.



In the transcript that follows further along, reader Schwartz explains in his own pointedly laconic words why (this happened less than a year after his then finalized hi-fi system was described in these pages, March, 1955) he decided to change from a two- to a three-way speaker system, from bass reflex to infinite baffle housing—which he built himself, and that too he describes, from lumber cut to furniture finish.

We find it difficult to resist inferring (as would you, in our place) from the following dissertation on the savories of hi-fi, that between one year's hi-fi show and the next, life for the confirmed practising hi-fi enthusiast is a rather aromatic mixture of blessings enjoyed now with a tantalizing, but bearable, suspense as to blessings yet to come in the hi-fi thereafters. There's always a F1 ^{ht-ht} in his future.

And they tell us that it just ain't the same system, come the aftermath of getting booster shots of hi-fidolatry at those revival meetings called audio shows. And how else? The customers are prodded and primed and educated the year around by the hi-fi press (such as, respectfully yrs, AUDIO, et al). Then, naturally they are completely fascinated, stimulated and won over by the massed "sight of sound" at one audio rodeo or another. Indefatigably at bray day after day, the fixtures at these exhibitions manage successfully (as they were intended, via the hi-fi andio dealer) to tune, amplify, spin, track, reel, treble, bassreflex, folded-horn, infinite-baffle, and catenoid their ways into ranch and split-level, apartment and attic, basement and boudoir, or wherever-singly and in droves (on which all depended). And of course the "way" was paved with sound hi-fi dollars, to a guestimated top of near one hundred million, this past year.

The Forever Buyer

Having managed over some years to get the affordable best in audio equipment, our hi-fier-of-the-month was recently urged by "popular" demand (that is, some friends, as we shall see later) to do something about the speakers as they sounded "in the room of their lecation." Not that the speakers in use were less than the best of their kind, but that they seemed to these experts, to get less than their just due in that room's acoustic properties, structural characteristics, and space limitations. Like him (and you, and you) these audio friends had learned, when considering speaker-behavior "at home" to get themselves into a decidedly subjective state of (to coin a phrase) "just listening around for the right feeling."

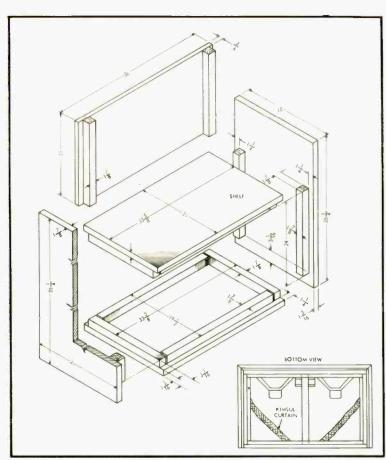


Fig. 3. Isometric view highlights simple building method. Heavy strips are secured to flats as in pallet or skid type construction. They reinforce corners when panels are fitted together. Inset shows placement of Kimsul curtains to eliminate internal standing waves.

Listening to these people, "flat" as well as with the inner ear of acquisitiveness, our reporting reader was a somewhat vulnerable hi-fier with throbbing, exposed audio-tory nerve sensitive to all and sundry in the speaker line, that trekked from booth to booth at a recent carnaval du son (N. Y.) His was an errand of decision, not merely a foray by a windowshopper who, even as he scans the merchandise, intones a "good-bye" to many a good buy before (finally) he lets out the "hello" of acceptance leading to purchase.

We daresay that as a hi-fier yourself we doubt you'll play surprise when we report that, like you, your hobby brethren also dabble in other forms of gadgetry. Anyway, the hi-fiers we have visited turned out to be combination "pie (for pieture) and piekup" fans. For them, the tangible realism of stereophonic sound is opposite-numbered with a Stereo-Realist camera or the like. For one of them, visited recently, a Hasselblad camera with accessories (costly ?!) is in the offing (ex a Contax). Naturally, it is often a toss-up which of these hobbies will be shown off first to the visitor: color slide or movie reel; or sound unreeled from dise, or spooled from live-recorded tape reel. But for all of his hi-flying, our combo-hobbyist is a responsible persom that is, responsible for hundreds of millions of dollars in purchases for living in the round—and per annua, too.

The Buying Complex


And we are told that a good deal of switching of make or model, or choice of an entirely new hi-fi additive (for

AUDIO • MARCH, 1956



Fig. 2. Mock-up of installation in cabinet of extra-heavy veneer lumber. Lower compartment is full size Bozak enclosure; upper has been added to hold hold-over tweeter. T-pad on shelf, at left.

Fig. 4. Corner of well-stocked workshop shows heavy veneer panel under clamps. Other tools shown: Delta radical saw, band saw; Stanley portable router; Lestro Scintilla saber saw; Jorgensen wood clamps; Pony bar clamp fixtures.







Fig. 5. Bozak assembly in place, with Altec-Lansing tweeter on shelf over. Non-resonant baffle is monolithic Chemstone fitted to framing over gasket, secured with bolts.



instance) it due not only to what the engineer has put in for the ear to "see" but also what the designer (who may be the same person) has with corresponding skill put on cosmetically for the eye to want. More subtly, but powerfully effective and decisive, the buy-ways of the deep-dyed hi-fb buff are sometimes a little on the devious side, traversed within the envy-clad walls of an enclave of small frustrations seeking compensation. Also that the final buying decisions may perch a-straddle on the bastions of brag and boast: those solid, two-fisted, snob-nested allies of the seasonal or annual sell-and-purchase routines. (On which we all depend).

Then, too, a sense of competition with one's best hi-fi friends is vitally a factor in the big surge behind many an urge to splurge. Maybe lots of brand new models of hi-fi components are bought long before their earlier counterparts are ready for the diseard. More circumspect, essentially, are the decisions made with regard to speakers, as the wisdom of having chosen speaker A over B comes to light perhaps only after you've bought and lived with either or both, were that possible. You buy your speaker after having it demonstrated (in and out of comparator labyrinths) and maybe a glance at its specifications and engineering data. But the fine performance levels that claim the eye, via tabulation and published response curves, are not always and infallibly as fine seeming to the more subjective (to the point of being capricious) ear. In these things nature holds all the patents. So far all we've managed are piddling infringements. As to speakers, do not think it presumptuous to leave it to the comparator labyrinths of your own ears to judge how well these patents have been infringed.

First and last, speakers are the "blind mouths" of the hi-fi universe today. Their sound is not alone, for your room is the far from silent partner in these cone-and-horn deals. The speaker's test is, finally, there. And whether that test is passed depends on what your ears perceive pleasingly of the emitted sounds. Directly yes, and subject of course to your judicious exercise of the speaker's and the amplifier's environmental controls. We all know that plaster of ceiling Fig. 6. Sub-vital statistic: Orderliness of cabled wire-up is recommended, but curl-paper wire-do is practised. T-pad for treble attenuation on top shelf, crossover on bottom. Note bolts holding baffle for woofer-mid-range speaker array.

Fig. 7. Saran grille cloth covers front and two sides of infinite baffle enclosure. Owner shown putting body-English into job of stretching fabric tight and plumb as he fastens lap-over to rear panel with automatic stapler.



and wall, wood of door and floor, void of opening, furniture upholstered and unholstered, hangings, rugs, shelvings, and so on, all of these absorptive and reflecting surfaces in your (average) living room—the peaks, the null points they cause and create—all of these, not to mention exactly where in the room you have decided to place it, affect and modify the sound-producing formulae engineered and built into a particular speaker or system of speakers. Of these angles of speaker selection, this month's subject is a case in point.

His Coneship, the Loudspeaker

Up to a point and down to a point (a built-in, bracketted range) a speaker may produce sounds without lisp or guttural: harmonic or intermodulation distortion, that is, And there's no heterodoxy in this fact that the car's version does not always coincide with the (for instance) curves of frequency vs. sound pressure seen in many an analytical circular issue about speakers. Actually these curves show nothing more than that speaker's response to a given frequency with x-number of db of sound output. Below a certain frequency the speaker is so lightly loaded that it gives out with very little fundamental, or so we are told. And how is this sound output routinely measured? Of course the where of it is a part of the process. A speaker on test is put through its paces with a signal generator to which is coupled a recording oscillograph, which traces the response curves mechanically. When the signal generator is producing (say) 30 cps, the bobbling recording nib will be resting on the 30-eps line of the graph paper. As this moving finger writes it will trace a most visible curve on the graph as 30-cps response, and so on along the spectrum, nice looking curves. with contours a la Mlle, Monroe, pretty as all get out.

But the speaker (alas) may have no 30-eps response; instead frequency doubles to 60 eps. Yet this off-beat distortion will leave its signature on the graph paper as 30 eps despite the 60-eps sound actually produced. Inconclusive, and counterfeit to say the least, especially as to the bass end. A more proper informative pay-off would be, as some audio engineers suggest, to have the above curve



Fig. 8. Glue-screw procedure for firmness is feature of this speaker housing jab. Owner uses brace-operated screwdriver for easier hondling. Note bench is at comfartable working height just belaw bent elbow.

Fig. 9. Chuck of hand-power drill halds screw-mate to drill pilot hale for screw threads, shank clearance and countersink for screw-heads, all in ane aperatian.

accompanied with a curve opposing distortion *vs.* frequency, or a constant distortion contour curve, as well as indicating the damping factor of the amplifier driving the speaker. Then, they say, would your speaker-questing hi-fi buyer be happier in making a proper selection.

Quite so, to all this, which about translates a procedure for testing loudspeakers, suggested by ASA and RETMA as points to be covered in any published data of such tests:

1) Recording of amplifier damping factor, 2) Reference of acoustic output to a specified absolute level. For a speaker may have extended low-frequency response at very low output, but poor low-frequency at any appreciable power, due to the inability of the cone to move far enough. (For, in these circumstances, as stated in this department October 1955, "... an amplifier vents torrents of decibelicose tantrums upon a mismate like an under-excursioned cone"). 3) Frequency response data should also include measurement of the fundamental output: something like an associated distortion-frequency eurye, discounting distortion components, 4) Distortion measurements should be related to acoustic output as well as to electrical input, since the latter does not take into account speaker efficiency. Ten watts into speaker A may produce less sound than one watt into speaker B; so the damping factor has to be noted, or else measuring the instantaneous value and phase of the speaker impedance at different frequencies. (The foregoing paragraph is adapted from "Handbook of Sound Reproduction," by E. M. Villehur, Chapter 18, Aubto, April 1954).

Moreover, the points that have to be considered by the hi-fi buyer are enumerated in as many as nineteen "Facts Affecting the Choice of a Speaker," by J. H. Newitt in his book, *High Fidelity Techniques*.

Time now for your reporter of the hi-fi scene to leave these areas of speculation as to the nature of the hi-fi market and its customers' finest hours. Let us now deal with the buying (and building) decision of our subject reader, and its consequences. We give you reader Joseph Schwartz who has been paying his substantial hi-fi (and eamera) bills over the past several years with his (presumably) substantial earnings as manager of the contracts di-



vision. Institutional Products Corporation, a New York distributor of laboratory and hospital equipment. He talked the following facts into an Electro-Voice 950 mike, onto a five-inch reel of tape moving at 33_4 ips in a Federal model 47-A tape recorder. The reel was mailed to us; we played it back on an identical machine, had it transcribed, typed, and fitted among these dewy paragraphs. (Incidentally, the above portable unit is adjunctive to the portable Aupex 600 tape recorder with the 620 amplifier-speaker unit; all fresh-bought.)

A NEW SPEAKER SYSTEM: WHY AND HOW IT WAS INSTALLED

Tape-Recorded by J. Schwartz

The Build-Up

There are three reasons why I decided to install a new speaker system. I'll list them in the order of their importance to me:

I. Some snide remarks by some of my friends whose opinion I value most highly, to the effect that my highs were all right, but I seemed to be lacking in middles, while the lows left much

to be desired. 2. I listened to the G. A. Briggs-Wharfdale demonstration at Carnegie Hall last December. It left me impressed with the fact that recorded music could really be reproduced in a fantastically realistic manner.

3. My attendance at the recent audio show in New York (with the usual set of ear-muffs in my left pocket).

I was then and there faced with the problem of what type of speaker system. After a complete survey of my living room and my present equipment I had, of necessity, to eliminate consideration of a corner system, such as a Klipsch or a Briggs sand-loaded Wharfdale unit. There was then the choice between a conventional bass-reflex type of enclosure and an infinite baffle.

I had happened to spend considerable time in the Bozak booth at the fair and after reading their literature I found that they were the outstanding exponents here of the infinite baffle type of enclosure, and that they had designed their speaker units to work most satisfactorily in that type of enclosure.

AUDIO • MARCH, 1956




Fig. 10. Delta drill press drives steel drill into Chemstone baffle to locate holes for bolts used to secure it to framing of enclosure.

I was most impressed by their 3-way, B-310 system. But unfortunately, being a cliff dweller and having a living room that measures only some 13 by 14 feet, my first compromise was to decide on the B-305, a 3-way system in a smaller housing, using a mid-range, two 12-inch woofers and two sets of tweeter arrays. I had been using an Altee-Lansing 802B tweeter with the two-by-four H808 horn in my hi-fi system. As that unit represented an investment of over one hundred and fifty dollars, and as I had had no criticism from my expert hi-fi buddies on the quality of my highs, I decided to include it in the new system, using just the two Bozak woofers, their midrange, and crossover. The completed installation is seen, as located and used, in Fig. 1.

Of course I knew I would be faced with the necessity of balancing the efficiency of the Altee tweeter with the other units, but this presented no problems as I inserted a T-pad in the tweeter circuit to cut down on its efficiency (Fig. 2). Subsequently some of my more knowing musical friends came up with special recordings. We had quite a session while these experts balanced the whole system and I must say that the resulting listening quality exceeded my expectations.

The Building

My next problem was the actual construction of the enclosure, which I built according to the manufacturer's specifications, but modified, as shown in the isometric drawings, *Fig.* 3. And here I decided to make use of various materials, some of which—to the best of my knowledge—had not been used in the fabrication of speaker enclosures, or are not widely used. All of the books describing construction of speaker enclosures stress the fact that they have to be heavily braced and reinforced, then glued, and fastened with screws.

It is true that you can get $\frac{34}{4}$ -inch plywood at practically every lumber yard. However, in the building trades there is a fir plywood that is $1\frac{1}{16}$ inches thick. And this is the material I decided to use for the speaker enclosme (Fig. 4). I solved the problem of panel resonance by using a product known as Chemstone, a trade name for an artificial stone made by Johns-Manville of a combination of cement and asbestos (Fig. 5). Its most common use is for table and counter tops in chemical laboratories. It comes in various thicknesses but I learned that $\frac{34}{4}$ -inch of this dense, solid, monolithic material would answer the purpose as a baffle.

To further isolate any vibration that might be transmitted

to the cabinet housing I decided to use vinyl foam. This is a very new product, used in 1956 autos to form shock and impact-absorbing panels around instrument boards and for sunvisors. It is an extremely interesting material in that it is composed of many tiny cells, like balloons. There is no interconnection between these cells such as you have in sponge foam rubber. I used this homogeneous substance as gasket material, and drew the Chemstone panel up against it with stove bolts, spaced about eight inches apart. (Fig. 6). The combination of Chemstone panel and the vinyl foam sponge gasket seems to accomplish the results I was after; namely, no transmission of vibration from the panel to the body of the cabinet. (Kindly explain sometime about the bolts, which contact both panel and cabinet. Eb.)

The Processing

The only finished wood surface is the top, which has been made of a piece of mahogany-faced %-inch plywood. The grille cloth completely wraps around and conceals all other wood surfaces (front and sides), which are all wild-grain fir plywood. (Fig. 7). The entire enclosure is mounted on four 2-inch ball-bearing casters set back a proper distance so that they are not visible from a seated position in most parts of the room. Experience has taught me that all equipment should be mounted on casters for easy cleaning and any possible servicing that may be required. The two moldings at top and bottom of the finished cabinet, are what is technically known in the building trades as chair-rail. They are obtainable from any dealer who handles the products of United States Plywood Corporation. Wire brads are used to attach this molding to the cabinet. Normally this would be glued, but one has to look ahead and if at some time the speaker units have to be taken out, the grille cloth will have to be detached. Therefore the moldings have to be so attached that they can be removed easily, without damage to the fabric.

The Means and Tools

I found these tools very useful and labor-saving: Number one, a brace with a screwdriver bit, as shown in use in Fig. 8. Then a screw-mate tip to fit the chuck of a $\frac{1}{4}$ -inch electric hand drill, as in Fig. 9. The tip comes in various sizes. This galget drills a body-size hole for the body of the screw and it countersinks the wood for the screw head, all in one operation.

The strength of a glued joint depends on the clamping pressure used during the setting period. The holes should be drilled first, then both the plywood and the corner cleats covered with glue (I used Elmers Glue-All). The two units should then be serewed together and drawn up very tightly with good quality cabinet makers screw clamps; (these are seen in Fig. 4 mentioned earlier). Then draw the screws up to their final tightened position. Leave the clamps on for a long enough time for the glue to set, although this is not quite necessary because the screws will hold the two pieces together quite securely.

Ordinarily a serew will not draw up the pieces tightly enough, although it will hold them together very nicely once the elamps have been applied for the final pressure. The sign of a good glued joint is when the glue cozes out on the edges. Wipe off all excess glue immediately, before it has a chance to harden. Assemble all corner cleats and parts completely, as shown in the isometric drawing, (Fig. 3 above) before attempting to assemble the complete cabinet. The large holes in the Chemstone panel were cut by a firm specializing in working this material, or else the local Johns-Mauville dealer will arrange to have it done. The mounting holes for the speaker can be drilled with an ordinary steel drill, at slow speed. (Fig. 10). Do not apply too much pressure and drill very slowly, in spurts, to avoid excessive heating up and running the temper of the drill.

The Finish

Books have been written on how to finish furniture. And there are so many schools of thought that I can contribute nothing except to give those who wish it the method I used to finish the top of the cabinet. It is first sanded lightly. As a bleached mahogany finish was desired, I used a product known as Masking Color, bleached mahogany #4003 as manufactured by the International Paint Company. The excess was wiped off about twenty minutes after application.

(Continued on page 66)

Transformer Design for "Zero" **Impedance** Amplifiers

N. R. GROSSNER*

A rigorous discussion of a practical method that can reduce weight and volume of an output transformer for zero-impedance output stages without increasing distortion.

RANSFORMERS have been irksome to the designer of high-efficiency program amplifiers. He knows that higher efficiency yields a smaller power transformer. But the output transformer, as used in class AB and B operation, ordinarily presents him with rather severe problems, especially when high power, low distortion, and wide bandwidth are desired simultaneously.

Progress toward minimizing problems associated with the output transformer seems to take three major directions:

1. Eliminate the output transformer entirely. Apparently this procedure sub-

entirely. Apparently this procedure sub-stitutes new problems for old. 2. Use special circuitry to overcome the 'flimitations'' of the output trans-former. MacIntosh' and Peterson,² using high-quality transformers of special design have achieved notable success.

3. Devise circuitry which overcomes transformer "limitations," using small and comparatively inexpensive output transformers. This article is concerned with a development in this category.

The "Zero-Impedance Transformer"

This writer's experience indicates that a compartively small output transformer specifically designed for the "zero" impedance output stage3, 4 provides performance characteristics at least comparable with the "large" transformer designed for the conventional high-quality feedback amplifier.

The advantages this type of transformer affords when fed by a zeroimpedance stage are as follows:

1. Small size. Typical weight reduction is approximately 40 per cent (See TABLE I). It appears feasible to design a high-quality output transformer only $1\frac{1}{2}$ to $2\frac{1}{2}$ times the size of a 60-cycle

menter, Oct. 1951. ^a J. Miller, "Combining positive and negative feedback," Electronics, March, 1950.

Wilkins, Pat. Pending: "Con-Α. trolled Positive Feedback."

AUDIO . MARCH, 1956 power transformer of the same power rating. The smallest size is obtained by using a B supply with perfect regu-lation and fixed bias.

2. Wider bandwidth.

3. Lower inter-primary leakage reactance-reduces "switching" transients.

4. Lower effective primary capaci-tance. High transformer input capacitance limits the amount of low-distortion high-frequency power from those class AB, and B, amplifiers that utilize large transformers with bifilar windings.

5. The foregoing advantages contrib-nte to the feasibility of an economical high-performance wide-band Class B₁ amplifier employing a regulated B supply.

$$I_I = I_x + I_g \tag{2}$$

$$= (I_C + I_z) - jI_M \tag{3}$$

Primary EMF

$$E_p = \frac{I_M}{X_L} \tag{4}$$

The voltage drop across $(R_G + R_I)$ is

$$I_{I}(R_{G} + R_{I}) = [(I_{C} + I_{z}) - jI_{M}](R_{G} + R_{I}) \quad (5)$$

= [(I_{C} + I_{z})(R_{G} + R_{I})] - jI_{M}(R_{G} + R_{I}) \quad (6)

Since I_M is the quadrature magnetizing current containing the distortion har-

TABLE I

TYPICAL WEIGHT REDUCTION DATA

AUDIO	5	TANDAR	>	ZERC	IMPEDA	NCE		WEIGHT
POWER	LAMINA- TION	STACK	W. (LBS)	LAMINA-	STACK	Wx (LBS)	Ws/Wg	REDUCTION
15	EI112	1 1/4	3.28	EI12	7/8	2.12	1.55	35%
35	EI125	1 3/4	5.69	EI125	1	3.31	1.72	42%
70	EI13	1 3/4	8.66	EI125	11/2	5.4	1.6	38%

The limitations are:

1. This type of transformer appears to be limited to use in the "zero" impedance output stage.

2. The continued need for the type of elaborate winding schedule often used in high-quality large transformers.

3. The continued employment of the

in the traditionally large transformer, 4. While the cost is substantially less than that of the large transformer, its cost is higher than the small P.A.-type transformer which it may superficially resemble because of its smaller size.

Distortion

Low distortion has a decisive effect on the size of the output transformer. The equations pertaining to distortion, based on the equivalent low-frequency circuit (Fig. 1), follow: Exciting current

$$I_x = I_0 - jI_{\rm M} \tag{1}$$

where $I_{c} = \text{in-phase core loss current}$ and $I_M =$

quadrature magnetizing current

total primary current

monics, it is clear that the distortion producing voltage drop $I_M(R_G + R_I)$ subtracted from the input voltage E_G produces a component of the voltage E_p , having a distortion term across the primary reactance X_L . If we assume I_M is all harmonics, then the maximum fractional distortion D_T appearing across the effective primary reactance is

$$D_{T} = \frac{I_{M}(R_{G} + R_{I})}{E_{G} - I_{I}(R_{G} + R_{I})}$$
(7)
$$= \frac{I_{M}(R_{G} + R_{I})}{E_{p}} = \frac{E_{p}}{X_{L}} \frac{(R_{G} + R_{I})}{E_{p}},$$
(8)

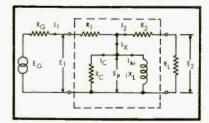


Fig. 1, Low-frequency equivalent circuit.

^{*} David Bogen Corp., Transformer Divi-sion, 39 Ninth Ave., N. Y. 14, N. Y. 'MacIntosh & Gow, ''Description and analysis of a new 50-watt amplifier cir-cuit.'' AUDIO ENGINEERING, Dec. 1949. "A. P. Peterson, ''A new push-pull am-plifier circuit.'' General Kadio Experi-menter Oct. 1931

or⁵
$$D_T = (R_G + R_1) / X_L,$$
 (9)

and the distortion factor due to the transformer alone is

$$D_s = R_I / X_L \tag{10}$$

The $EMF_{+}F_{p}$, across the primary shunt reactance (with the distortion component), in turn causes the load current I_{z} to flow through the secondary d.e. resistance and load resistance.

Since we expect to handle the distortion parameters in some detail, it is now desirable to establish the exact transfer ratio between input and output. If we solve each loop of the network (Fig. 1) using Kirchoff's Law we can write the exact equation:

$$\frac{E_{1}}{E_{p}} = 1 + \frac{R_{1}}{R_{C}} + \frac{R_{1}}{R} - j \frac{R_{1}}{X_{L}}$$
(11)

where $R = R_2 + R_L$, and

$$\frac{E_p}{E_s} = 1 + \frac{R_z}{R_L} \tag{12}$$

Multiplying these two equations and separating the real and quadrature terms.

$$\frac{E_{i_{1}}}{E_{z}} = \left(1 + \frac{R_{z}}{R_{L}}\right) \left(1 + \frac{R_{I}}{R_{C}} + \frac{R_{I}}{R} - j\frac{R_{I}}{X_{L}}\right) (13)$$

$$E_{I}/E_{z} = (1 + R_{z}/R_{L})(1 + R_{I}/R_{C} + R_{I}/R)$$

$$\left(1 - j\frac{R_{I}}{X_{L}}\frac{1}{1 + \frac{R_{I}}{R_{C}} + \frac{R_{I}}{R}}\right) (14)$$

so that the transformer distortion factor (again assuming that the magnetizing current I_M is all harmonies) is the j term in Eq. (14),

$$D_s = \frac{R_I}{X_L} \left(\frac{1}{J + R_I/R_C + R_I/R} \right) \quad (15)$$

or $D_s \simeq R_I/X_L \quad (16)$

What is especially significant is that if $R_G \ll R_I$ or better still if $R_G = 0$, then the total circuit distortion is determined by the transformer alone.

Size of the Conventional Transformer

Before attempting to reduce the size of the conventional output transformer let us see why it is larger than a power transformer of the same rating and at the same time derive an expression for its size in terms of copper losses and distortion.

Assuming $R_I = R_g$, which is the usual case in a transformer designed along traditional lines, its loss factor $1/Q_s$ will be

$$1/Q_{s} = R_{l}/X_{L} + R_{l}/X_{L} = 2R_{l}/X_{L}.$$
 (18)

X_L is established after a number of considerations :

(a) The lowest frequency the amplifier is to pass in accordance with relative low-frequency response in

$$db = 20 \log \frac{1}{1 - jR_p/X_L}, \quad (19)$$

where

$$-1/R_p = [1/(R_G + R_I)] + 1/R_j \quad (20)$$

(b) The maximum permissible distortion. This is a function, at high power levels, of the flux density B_M in the primary winding. Although the maximum distortion factor is

$$D_T = (R_G + R_J) / X_L,$$
(9)

the inductance, being a non-linear function depends on what the effective core permeability μ_e (see Fig. 2), is for a given B_M , which is, in turn, a function of the maximum voltage across the primary, in accordance with

$$E_P = 1.44 NAB_{W} f 10^{-8}$$
 (22)

where N = primary turns,

A = effective core area,

and f =

Then to be certain that at low-frequency high power levels we do not exceed D_T , we must select a reasonable value for B_M to prevent X_L from falling below the minimum established by Eq. (9).

(c) In addition to the foregoing, the load line at high power also must be considered. At power levels near maximum, the effective load on the output tubes becomes reactive, the load line becomes "elliptical," and R_G increases due to phase shift in the feedback loop. The impedance Z of X_L in parallel with R_L reduces the effective plate load impedance to a value lower than the optimum (established at mid-frequency) required for maximum power transfer. The lower impedance increases⁶ the voltage drop across R_{α} (power wasted), thereby decreasing the available low-distortion power at the lowest operating frequency. It is the last two considerations which

^o R. Lee, "Electronic Transformers and Circuits." Wiley: 2d ed. 1955 pp. 158, 167.

vs. Mu.

then traditionally have the most bearing on the size of X_L . Therefore X_L is established by Eq. (9) and the following relationship

$$X_L = d_s R_L, \qquad (23)$$

where d_s is usually an integer in the range of 3 to 6 (empirically determined) in order to keep the "ellipse as narrow as practicable" in the high-quality conventional output transformer.

The weight Ws of the transformer (which we will also refer to as the "standard") after combining Eqs. (18) and (23) may be expressed? by

$$W_8 \propto Q_8^{3/2} \propto (d_8 R_L/2R_1)^{1/2} - (21)$$

Size Reduction Methods

Equation (24) suggests several ways of reducing the transformer size.

(a) Increase the copper losses by K; that is, to $2R_1K/R_L$. This however would produce more distortion than the conventional transformer in a zero-impedance circuit.

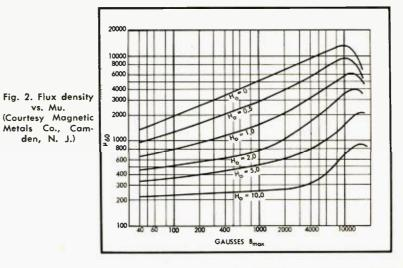
(b) Reduce the primary reactance by K; that is, make new reactance X_L/K . This would also produce more distortion from the small transformer than the large one used in a zero-impedance stage.

(c) Make the distortion of the small transformer the same as the large one in the zero-impedance stage, Λ special procedure for accomplishing this will be described.

A Special Design Procedure

Equation (15) tells us we would obtain zero distortion if R_i could be reduced to zero. Although this is not phys-

⁷ M.J.T. Staff, "Magnetic Circuits and Transformers." Wiley: 1943, p. 228, wherein it is demonstrated that $Q \propto K_a$, where K_a is a factor by which the linear dimension of the transformer is changed. Q is therefore proportional to volume^{2/8} (and weight^{2/8}).



AUDIO • MARCH, 1956

⁵ The writer is indebted to D. Wildfeuer of Arma Corporation for this simple formulation of maximum distortion.

ically possible, we can make R, very low by decreasing it from its customary value $R_1 = R_2$, and increasing R_2 . This is tantamount to putting most of the copper losses into the secondary. In transformer vernacular-run the secondary "hot" and the primary "cold," The transformer designer can now proceed as follows:

Keep the new transformer copper efficiency the same as that of the standard. but make new transformer primary d.c. resistance

$$R_A = R_1 / K_2 \tag{25}$$

(29)

(30)

where K is the factor representing the degree to which we expect to reduce the size of the standard, and new transformer secondary resistance R_{R}

$$R_B = R_1 (2 - 1/K).$$
 (26)

so that $R_A + R_B = R_1 + R_2$ (27)

New transformer primary Q_{\perp} is the same as large

$$Q_A = Q_I = X_A / R_A$$
 (28)

where
$$X_A = X_L/K$$

Transformer secondary

$$Q_B = X_A / R_B,$$

$$Q_B = (R_A Q_1) / [R_1 (2 - 1/K)].$$
 (31)

Now total new-transformer dissipation 1/4 is

$$1/Q_X = (1/Q_1) + K(2 - 1/K)/Q_1$$
 (32)

$$= \frac{2K}{Q_{I}}.$$
 (33)

 $1/Q_X = 2KR_1/(d_sR_L)$ (34)

And multiplying (34) by (24),

$$Q_s/Q_x = K. \tag{35}$$

The weight ratio of large and small transformer is then

$$W_{s}/W_{x} = K^{3/2}$$
 (36)

Examine the consequences of this procedure. The total distortion with our standard transformer is

$$D_T = (R_G + R_I) / X_L \tag{9}$$

and of our modified transformer is

$$D_{o} = \frac{R_{I}/K}{X_{L}/K} = R_{I}/X_{L}$$
 (37)

And comparing the distortion factors D_T and D_o by dividing (9) by (37) we have

$$D_T/D_o = I + (R_G/R_I)$$
 (38)

The intrinsic distortion of the standard transformer is the same as that of the smaller transformer. But when the standard is used with a substantial source resistance, it yields more distortion than our new smaller transformer in a zero-impedance output stage.

Here we have a technique that looks very promising. However, having ignored a number of important parameters, we should try to see what prac-

AUDIO

MARCH, 1956

tical limits must be assigned to K by studying each neglected parameter:

- 1. Flux density and non-linear nature of X_{Lj} 2. Power supply regulation at low
- frequencies; 3. Core loss;
- 4. Temperature rise of the transformer; 5. Bandwidth; and

6. The Class B_1 high-frequency re-spouse and regulation.

1. Flux Density and Distortion

(a) When X_L is reduced by a factor of K, the flux density is generally increased (see Eq. 22), so it is essential to insure that ye in the equation

$$L = 3.19 N^{2} A y_{e} 10^{-8} / l \tag{39}$$

where l = length of magnetic path does not fall below the value needed to maintain $L_o = L_s/K$.

(b) It is also necessary now to reconsider the previous formulation for distortion which was based on the supposition that all of the magnetizing current was harmonie. Because, as Partridge⁸ has shown, the percentage of third and fifth harmonies in the magnetizing current is a function of the operating flux density. Table II summarizes such data.

TABLE II

Typical Silicon-steel Magnetizing Current Harmonic Components with Zero-Impedance Source[®]

B M Causs	Percentage of 3rd Harmonic	Percentage of 5th Harmonic
100	4	1
500	7	1.5
1,000	9	2.0
3,000	15	2.5
5,000	20	3.0
10,000	30	5.0

On the basis of this data we shall define \mathbb{K}_d as the factor by which the distortion increases when operating at Bo (due to size reduction) rather than B_M (the flux density of the standard transformer). Then

$$D_o = \left(\frac{R_1/K}{X_L/K}\right) K_d = K_d R_1/X_L \qquad (40)$$

and

$$\frac{D_T}{D_o} = \frac{(R_G + R_I) X_L}{(R_I / X_L) K_d} = \left(1 + \frac{R_G}{R_I}\right) \frac{1}{K_d} \quad (41)$$

If, for example $B_M = 5000$ gauss and $B_0 = 10,000$ gauss then $K_d = 0.3/0.2 =$ 1.5 (neglecting fifth harmonics). Equation (41) is therefore a more accurate version of Eq. (38).

For help in designing the new transformer, Table III lists likely values of K_d and the corresponding values of RG/R1 and DTDo.

*N. Partridge, "Harmonic Distortion in a. f. transformers," Wireless Engr. Sept.-Nov., 1942. *R. Lee, op. cit, p. 163.

TABLE III **RELATIVE DISTORTION**

R _G /R ₁	Ka
0.5	2
0.5	1.5
1	2
1	1.5
2	2
2	1.5
	0.5 0.5 1 1 2

Values of 1.5 and 2 for Kd are deliberately chosen to represent the probable maximum distortion increase if the flux density doubles due to a choice of $K \simeq 2$. Table III indicates that the small transformer produces the same or less distortion than the large, provided K (and thereby K_d) is not made too large.

(c) Since there is usually some degree of output tube unbalance, polarizing d.c. in the primary has two important effects:

(1) the effective μ_e is decreased, and is now obtained from the family of curves in Fig. 2 after estimating the ampere-turns per inch, H:

$$H = NI/l \qquad (42)$$

where N = primary turns I = polarizing d.c. current l =

length of magnetic path, inches

(2) the magnetizing current now contains even harmonics as well as odd. It is therefore desirable when reducing the size of the standard transformer that II be kept the same (or smaller). This can be easily accomplished in practice.

2. Power Supply Regulation

Power supply regulation is quite important to the high-level low-frequency performance.

(a) In Fig. 3 neglect R_c (to be studied later), and R_2 (since $R_2 \ll R_L$). First assume perfect power supply regulation so that the output tubes must furnish the following VA:

$$VA = \frac{E_p^2}{Z} \tag{43}$$

$$VA = \frac{E_{p}^{2}}{R_{L}} - j \frac{E_{p}^{2}}{R_{L}} \frac{1}{d} \qquad (44)$$

$$VA = P_o - jP_o/d \qquad (45)$$

$$VA = P_o(1 - j/d) \tag{46}$$

where $P_o = real$ watts audio

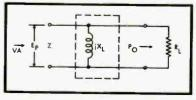


Fig. 3. Low-frequency impedance.

Equation (45) tells us that at high power levels P_o/d reactive VARS will be supplied to the magnetic core. Since the VA furnished by the output comes ultimately from the plate supply, it is apparent that distortion is higher at high power levels when using an unregulated power supply.

We can now attempt to establish suitable criteria for $d_0 = X_L/(KR_L)$.

The VA ratio between small and large transformers is

$$\frac{VA_s}{VA_s} = \frac{1 - jK/d_s}{1 - j/d_s} = \frac{\sqrt{1 + (K/d_s)^2}}{\sqrt{1 + (1/d_s)^2}} \quad (47)$$

If we assume certain values of d, we can tabulate (Table IV) the ∇A increase

TABLE IV

d.	do	$M = VAx/VA_{B}$	10 log M, db
5	2.5	1.055	0.232
3	1.5	1,11	0.45
2	1.0	1.27	1.04
1	0.5	1.59	2.02

demanded of the power supply at highlevel low frequencies.

If, for example $d_s = 3$ at lowest useful frequency and is reduced by K = 2(a weight saving of 65 per cent) only 11 per cent more VA is demanded from the power supply at that frequency. Under these conditions the measured distortion in the zero impedance circuit at the lowest frequency is found to be unusually low, and easily comparable to the distortion figure for the large transformer in a conventional feedback amplifier.

(b) When $R_G = 0$, but the power supply is not perfectly regulated, experience indicates that a quite sizeable but less dramatic size-reduction is feasible. Examination of Eq. (41) has suggested to the writer a more modest value of K in this case. Experience has shown that with a choice of K = 1.4, a weight saving of about 40 per cent is obtainable with a distortion figure equal to or lower than that of the large transformer in an unregulated conventional feedback amplifier.

3. Core Loss

Analysis of the effect of increasing core loss (decreasing $R_{\rm C}$) when K=2indicates a negligibly small change in high-level low-frequency performance, so core loss may safely be ignored except perhaps when $K \gg 2$. This would be the case where we succeeded in reducing the output transformer to the size of a 60-cps power transformer of the same power rating.

4. Temperature Rise

Since our (low-distortion) conventional output transformer is much larger than its equivalent power transformer of the same rating, it runs "cool," that is its temperature rise is in the approximate range of $10^{\circ}-20^{\circ}$ C.

If we use an approximate equation for temperature rise¹⁰

$$\theta_c = cP_s / w^{2/3} \tag{48}$$

where
$$\theta_o = \text{temperature rise}, ^{\circ}\text{C}.$$

c = a constant

 $P_1 =$ losses

w = weight

The relative temperature rise of the new transformer will be

$$\frac{\theta_x}{\theta_s} = \left(\frac{W_x}{W_s}\right)^{-2/3} = \left(\frac{1}{K^{3/2}}\right)^{-2/3} = K$$
(49)

So that our new transformer rise for K=2 will be in the range of 20° to 40° C. A temperature rise of 40° to 55° C is permitted for military and commercial transformers, respectively, with Class A (105° C final temperature) insulation. On a thermal basis, therefore, the conventional transformer may be reduced in weight by at least 65 per cent.

5. Bandwidth

where

If we neglect the various winding capacitances and shunt core loss R_{C} , the following bandwidth equation¹¹ is informative (see Fig. 4)

 $B_T = \frac{f_h}{f_i} = \frac{R_s}{R_p} \frac{L_p}{L_s}$

 $(X_s = R_s)$

 $(R_p = X_L)$

 $R_8 = R_Q + R_1 + R_2 + R_L$

 $X_s =$ leakage reactance

The relative high-frequency response is

¹⁰ R. Lee, op cit. p. 60. This equation, while intended for large transformers,

while intended for large transformers, serves our purpose here. "MIT Staff, "Magnetic Circuits and Transformers." Wiley: 1943, p. 484. Also see F. Terman, "Radio Engineers' Handbook." McGraw-Hill: 1943, p. 388, Fig. 26.

 $1/(R_{g}+R_{L})$

 $1/R_{p} = 1/(R_{q} + R_{1}) +$

 $f_h = 3db down high-frequency$

 $f_1 = 3db$ down low-frequency

 $L_s = total$ leakage inductance,

 $L_p = \text{primary shunt inductance}$

$$20 \log \frac{1}{1 + jX_s/R_s}$$
(52)

$$L_{s} = 3.2N^{2} \frac{M}{b} \left(d + \frac{a}{3} \right) \ 10^{-s} \tag{53}$$

where $M = \operatorname{coil}$ mean length turn

b = winding length

and

- d = insulation between windings
- a = total copper depth of windings

Substituting the equations for L_p and L_s , into (50) we get

$$B_T = \frac{f_h}{f_l} = C_h \mu_e \frac{R_s}{R_p} \tag{54}$$

where C_h is a complex constant describing the geometry of the core. If $R_G \ll R_I$ we can write

$$B_{s} = C_{h} \mu_{e} \frac{R_{1} + R_{2} + R_{L}}{R_{1}}$$
(55)

By substituting R_A and R_B in (55), we get for the bandwidth of the small transformer

$$B_{x} = C_{h, u_{\theta}} \frac{R_{I}/K + R_{I} \left(2 - \frac{1}{K}\right) + R_{L}}{R_{I}/K} \quad (56)$$

$$B_x = C_h \mu_e \frac{K(2R_I + R_L)}{R_I} \tag{57}$$

Dividing (57) by (54)

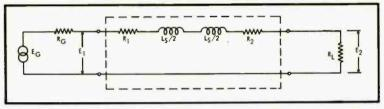


Fig. 4. High-frequency equivalent circuit.

(51)

(20)

(50)
$$B_x/B_T = K \frac{R_p}{R_1} \frac{(R_s - R_G)}{R_s}$$
(58)

$$B_x/B_T \simeq K \left(1 + \frac{R_G}{R_1}\right) \left(1 - \frac{R_G}{R_s}\right)$$
(59)

In words, our new transformer in a zeroimpedance output stage has at least \mathcal{K} times the bandwidth as the large.

6. Class B: High-Frequency Performance

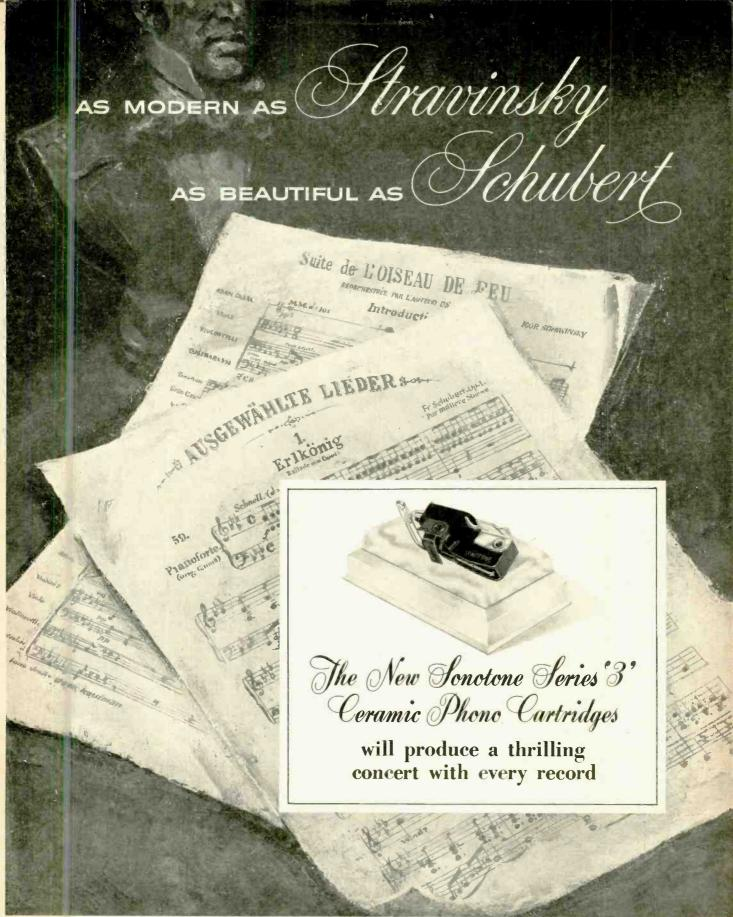
The "K-modified" transformer has important beneficial results in a class B_1 amplifier with zero source resistance and a well regulated plate supply.

(a) The interprimary (half-primary to half-primary) leakage reactance is lower. If K = 2, the dreaded "notch" due to switching transients¹² is moved up an octave, approximately.

(Continued on page 68)

¹² A. P. Sah, "Quasi-transients in Class B audio-frequency amplifiers." Proc. IRE, Nov. 1936.

AUDIO • MARCH, 1956



ELECTRONIC APPLICATIONS DIVISION SONOTONE CORPORATION

FM Limiter

Q. What is the purpose of a limiter in an FM receiver? George Klima, Valley Stream, N. Y.

A. The purpose of a limiter is to remove all amplitude modulation from the signal which is to be fed to following stages. Basically, the limiter circuit is that of an overloaded amplifier. Signal voltage fed to the limiter may vary in voltage because of noise pulses, distortion in previous stages, and other reasons. The limiter plate current reaches its maximum on each cycle of the signal long before the peak voltage of the signal is reached. Consequently, any further increase-such as may be caused by static, ignition, or what not-does not affect the amplitude of the output signal. The frequency-modulated signal is fed out to the succeeding stages without any ampli-tude modulation. If the signal strength is lower than a certain value, called the limiter threshold, the limiter functions as a square-law amplifier and the limiting action is lost. In some circuits, two limiters are

A. Before answering this question directly, it is well to consider some of the factors which cause the level of the music you hear to differ from station to station and selection to selection: 1) There is a difference in signal strength of the stations, depending upon the moisture content of the earth. the distance between transmitter and receiver and other conditions; some stations are always stronger than others. The AVC/AGC in the tuner or resome ceiver does not entirely overcome these differences. 2) The policies of the stations may differ somewhat as to the level they wish to use when reproducing music; some believe that the music should be lower than the speech level so that commercial annoncements will tend to gain the attention of the listeners. 3) Different pieces of music and, indeed, different performances of the same piece of music vary in dynamic range; some may be uniformly loud, others uniformly soft. 4) Differing levels are used when recording discs and tapes, even for the same dynamic range to be produced. It is difficult for the broadcast engineer to know

AUDIOCLINIC ? ?

JOSEPH GIOVANELLI

used to obtain a further limiting action and consequent improvement in performance.

Shorter Long-Plays

Q. Why are some twelve-inch microgroove records made to play for only sixteen min-utes or even less? Frank Geisler, N. Σ . A. The limitations of the dynamic range of a record are primarily caused by the thickuess of the groove walls. This is especially true at bass frequencies. This is caused by the fact that when the volume is very high, the distance traversed by the cutting stylus is such that it tends to break through the groove wall and partially modulate the adjacent groove causing a phenomenon known as echo. It can be clearly seen, then, that if the groove walls are very thin, it becomes necessary to compress the dynamic range to a serious extent. By increasing the thickness of the walls the dynamic range is kept intact but, since such grooves take up more space, there must be fewer of them, resulting in shorter playing time. Another reason for doing this is that as the recording stylus nears the center of the record, high-frequency attenuation takes place, despite slope-control equalizers. To maintain frequency response as well as dynamic range uniformly over the entire disc, the stylus is not permitted to approach the center as closely as is the case with standard records. This also causes the playback stylus to describe a relatively small arc, so that it traces more exactly the path of the recording stylus, minimizing tracking error and its consequent distortion.

Audio AVC

Q. When listening to records or FM, I have noticed an annoying variation in volume level. Would it be commercially feasible to incorporate in new amplifiers a circuit similar to AVC/AGC that would boost or reduce the gain so that at a given setting of the volume control, regardless of the original recording level, all music would come out of the loudspeaker at the same intensity level? J. Klein, B'klyn exactly where the peaks are to come and so, quite often, he must set his equipment in such a way as to allow for the maximum possible loudness; if such a level is not reached, even very loud passages may be reproduced more softly than the listener would like to hear them. 5) Sometimes the variations are in the *apparent* loudness of the records rather than in actual sound level. Microphone placement as well as the type of material being listened to can cause tremendous differences in apparent loudness.

We do not feel that a circuit could be designed which would overcome all of these problems; although uniform volume were being produced, the car would still hear differences in apparent loudness. However, such evenness of volume would be esthetically undesirable since music, speech, and other program material would be rendered hopelessly monotonous by the loss of all dynamic contrasts.

Phase Inverter

Fig. 1.

Q. Please describe the principles of operation of a split-load phase inverter. Carl Pollack, Natick, R. I.

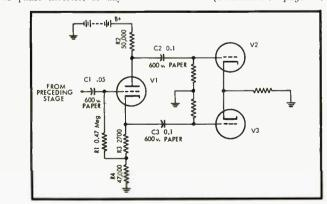
A. This type of phase inverter, or any

other, is generally used to feed push-pull stages from a "single ended" source. To do this, the circuit must be such that when one of the push-pull grids is being made positive with respect to its static bias, the other is being made negative, with the re-verse being true on the other half of the cycle. The split-load phase inverter is shown in Fig. 1 and is what its name implies. In a conventional triode circuit, the full load is placed in the plate; in a cathode follower, it is in the cathode circuit. In this arrangement, however, half of the load is in the plate circuit, the other half in the cathode circuit. In operation, when the grid of the phase inverter, V_D is made negative with respect to its static bias, the flow of plate current decreases, causing a decreased volt-age drop across $R_{..}$ This causes the plate to become more positive which, in turn, causes the grid of V_{t} , to which it is connected, to become more positive also. This decrease of plate current also causes decreased current to flow in the cathode load. $R_{i}-R_{i}$, which causes the cathode to become more negative. This, in turn causes the grid of F_{s} , to which it is connected, to be grint of F_{s} to which it is connected, to be driven negative. Notice that the cathode load is made up of two resistors in series, R_s and R_b , with the bottom of the grid resistor, R_b , connected to their junction. Thus it can be seen that the voltage drop Thus it can be seen that the voltage drop across R_i will provide the necessary grid bias for V_i . When the grid of the phase inverter, V_{ij} is made positive with respect to its static bias, those circuit elements which were made positive before are now made negative instead and those which were made negative before are now made positive.

Two Speakers in one Cabinet

Q. What is the difference in performance between having one speaker in a given size enclosure and having two speakers in the same size enclosure?

Dean M. Tonelli, Chicago. 111. A. In the first instance, let us assume one speaker in the enclosure. Let us further assume that a program level of 10 watts is being fed to this speaker, causing the voice coil to move x inches during any one cycle. Then, a second speaker is introduced into the circuit, and we shall assume it to be identical with the first with respect to size, impedance, frequency response, and manufacturer. It is necessary that this second speaker be phased properly with respect to the first. Assuming the same power level of 10 watts, 5 watts will now be delivered to each speaker. The loudness level as heard by a listener will be the same. However, the cones will now travel x/2 inches per excursion. Here, then, is the basic difference. Although the acoustic power produced by the two speakers in the (Continued on page 69)



AUDIO • MARCH, 1956

ORGANIZING THE CONTROLSthe key to high fidelity



Every control on a well designed, honestly considered high fidelity instrument has a specific useful function, related to each of the other controls.

Operation of the Prelude, Harman-Kardon's new 10 watt printed circuit amplifier, illustrates this point well. With the *function selector*, choose the type of program material you plan to listen to (tuner, phono, tape or T.V.). Select the correct record equalization settings for the particular record to be played, using the separate low frequency turnover and high frequency roll-off controls. To minimize turntable rumble operate the rumble filter slide switch. With the loudness contour selector in the uncompensated position, turn the loudness control to a reasonably high level. This permits you to make the remaining adjustments while listening at your own maximum efficiency.

Adjust the separate bass and treble tone controls to correct for the characteristics of your loudspeaker and for the acoustic characteristics of the room. Choose settings which, in your total system, create the proper sense of aural balance. Now reduce the loudness setting to a level, lower than the normal listening level in your room. Note that the full bodied, lifelike quality you experienced at high listening level has disappeared. This is typical of human hearing since it loses sensitivity to very low and very high pitched notes as the sound level is reduced. With all other controls unchanged, switch quickly through the four positions of the loudness contour control until you find the one which most nearly duplicates the full bodied sound you enjoyed at high level.

Turn the loudness control up to the level at which you wish to listen. The controls are now properly organized and your system should perform at its very best!

ADDITIONAL FEATURES: Turnover Selector Switch includes position which provides correct preamplifier equalization for tape playback head (requires no extra tape preamplifier) — Tape Output. unaffected by tone controls. available to drive tape recording head — Safety Interlock Power Cord disconnects power when cage is removed — Printed circuit throughout, employs dip soldered copper-clad laminated phenolic plastic board, easily available for service — Output level: 10 watts at 3% IM. Peak Power: 15 watts — Frequency Response ± 1 db 20-20,000 c.p.s. Hum: Min. Volume Hum: 80 db below 10 watts. Aux and Tuner Hum: 60 db below 10 watts. Phono Hum: 50 db below 10 watts — Rumble Filter: 6 db per octave cut helow 50 cycles — Turnover Control: Tape, RIAA AES, LP — Tube Complement: 2-12AX7, 2-6V6GT, 1-5Y3GT — Dimensions: 12%" wide x 4%" high x 6%" deep — Finish: Control Panel: Brushed Copper; Cage and Knobs: Matte Black.

Slightly higher in the

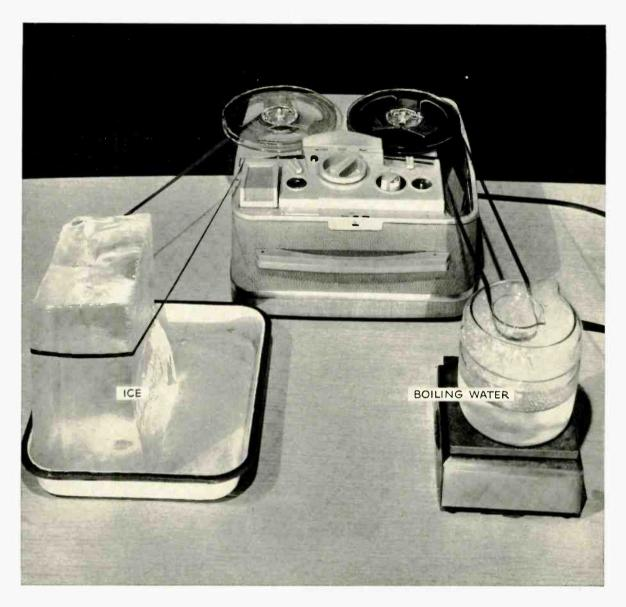
WRITE FOR FREE COLORFULLY ILLUSTRATED CATALOG PC-3



INCORPORATED

520 Main St. Westbury, L. I., N. Y.

Only recording tapes made



This tape torture test demonstrates the superiority of magnetic recording tapes made with new Du Pont "Mylar"

Magnetic recording tapes made with Du Pont "Mylar" last longer, need no special care in storing —the tape torture test pictured above shows why. In this laboratory demonstration, tape made with "Mylar" is run from the recorder into boiling water and around a cake of ice. Even extreme conditions such as these cause no change in strength, flexibility, and dimensional stability of "Mylar".

Tapes made with "Mylar" contain no plasticizer ... won't dry out or become brittle with age. That's why these new tapes are ideal for home use, industrial, religious, legal and professional recording.

with new Du Pont MYLAR[®] offer you all these advantages



Du Pont "Mylar" polyester film is the toughest of all plastic films . . . has a tensile strength of 20,000 pounds per square inch. Under normal operating conditions, magnetic recording tapes made with "Mylar" are unbreakable.

NO CHANGE IN DIMENSION DUE TO WEATHER

Radical differences in temperature and humidity have no effect on tapes made with "Mylar". In radio and TV broadcasting, timing of programs is unaffected when recorded in one part of the country and played back in another.

MORE STORAGE PROBLEMS

Because tapes made with "Mylar" are unaffected by extremes of temperature or humidity, no special care is needed in storage. When completely immersed in water for a week, "Mylar" absorbs less than 1/2 of 1% of its weight in moisture.

The high strength of "Mylar" plus the fact that this remarkable film contains no plasticizer to dry out or become brittle with age, makes possible tapes that last longer. Material recorded today can be reproduced faithfully many years from now.

LONGER LIFE

ECONOMY, TOO

The amazing strength of "Mylar" also permits extra-long playing time, extra economy. With"Mylar", tapes only two-thirds as thick as most ordinary tape can be used, giving essentially a reel and a half of tape on one reel.



All leading tape manufacturers now have tapes made with "Mylar" in their line. Most leading dealers are featuring your favorite brand made with "Mylar". So-take advantage of all the important extras found in tapes made with "Mylar". Next time you see your dealer, ask him for a reel or two of your favorite brand of tape ... made with "Mylar".

*Du Pont manufactures the base material "Mylar"-not finished magnetic recording tape. "Mylar" is Du Pont's registered trademark for its brand of polyester film.







Preamplifiers and Control Units

EDGAR M. VILLCHUR*

Sound–Chapter 6

A discussion of the reasons for preamplifiers, their requirements and how they fulfill them, and the circuit configurations that provide boost and cut of either treble or bass frequencies.

HE SIMPLEST ELECTRICAL phonograph system is one in which a very high output pickup is connected directly to the grid of a power amplifier tube. Crystal pickups with outputs of 3 or 4 volts, for example, are sometimes used to drive the grid of a 50L6 output tube (the 50L6 is designed to operate with relatively small input voltages) without intermediary voltage amplifiers.

Normally, however, the output of the pickup, whatever the type, is fed to a voltage amplifier. When this voltage amplifier is an extra stage, not used for other inputs such as tuner signals, it is called a preamplifier. Magnetic pickups require preamplifiers hecause of their low output voltage. Magnetic pickup voltages in the range between one and fifty millivolts are amplified to values of the order of one volt.

Special Tasks of the Preamplifier

The first job of the preamplifier, as described above, is to amplify the pickup voltage, without distortion. Unlike voltage amplifier stages in the amplifier proper, the preamplifier works with very small signals. Any stray noise or hum induced in the pickup, the pickup lead,

* Woodstock, N. Y.

I FI I **ECMEL** FREQUENCY IN CYCLES PER SECOND

the circuit components, or the tubes themselves may compete with the signal itself in magnitude, at least to the extent of providing an annoying noise background.

We have seen that FM broadcast standards for signal-to-noise ratio require that the noise be at least 60 db down from the signal, that is, that it be no more than one-millionth of the power of the signal. When the signal itself is of the order of a small fraction of a microwatt the power of stray hum and noise in the circuit must be kept low indeed in order not to intrude.

One special quality of good preamplifiers, therefore, is that they have very low noise and hum. Power amplifiers with signal-to-noise ratios of 80 db (100 million to one) or better are not too unusual, but we must lower our standards for phonograph preamplifiers, especially when using very low output pickups.

The next job of the preamplifier is to introduce the correct frequency discrimination to compensate for the bass attenuation and treble boost in the recorded signal-to equalize the output of the magnetic pickup. Since all records have not been made with the same frequency characteristics, most high fidelity

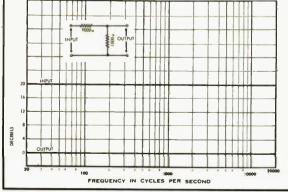
> Fig. 6-1. Resistive voltage divider. The input is attenuated by a factor of ten (a 10 to 1 voltage ratio is 20 db), but there is no frequency discrimination.

preamplifiers have facilities for switching from one type of equalization to another, shifting the bass turnover and treble pre-emphasis frequencies, and in some cases the rate of boost or slope.

These switching facilities may be fairly simple-a single knob with four or five positions-or fairly complicated, with separate switching of bass and treble transition frequencies. Considering the fact that factors beyond the control of the phonograph operator, such as microphone position, recording studio acoustics, and so on, may have a greater effect on the over-all sound than the differences in recording characteristics between two companies, it scems sensible to favor the simpler arrangement. The general tone controls may be used to 'touch up" the sound to its most natural form, in any case.

The frequency response of a preamplifier is described by the curve of its equalization. The excellence of preamplifiers in this respect is indicated by the accuracy with which they adhere to the correct equalization curve. It is obvious that describing the frequency response of a preamplifier in terms of frequency extremes-20 to 20,000 cps, for example-would tell us nothing useful about the performance characteristics of the unit. What we want to know is whether the frequency response of the preamplifier is within, let us say, one db of the proper equalization at all points of the curve.

When the desired frequency response curve of a particular audio component happens to be flat (as in the case of a velocity pickup, power amplifier, or loudspeaker), it is unfortunate that the meaning of the phrase "frequency response" sometimes departs suddenly, and a meaningless recitation of frequency limits takes its place. But it is no less true here, than in the case of the equalized circuit, that a meaningful description of frequency response must tell us how accurately the output conforms to



"BUILD - IT - YOURSELF" AND ENJOY

IN KIT FORM

Heathkit FM TUNER KIT

1h.,

Features brand new circuit and physical design. Matches WA-P2 Preamplifier. Modern tube line-up provides bet-ter than 10 uv. sensitivity for 20 db of quieting. Built-in

ter than 10 uv. sensitivity for 20 db of quieting. Built-in power supply. Incorporates automatic gain control—highly stabilized oscillator—illuminated tuning dial—pre-aligned IF and ratio transformers and front end tuning unit. Uses 6180 J7A Cascode RF stage. 6U8 oscillator—mixer, two 6C186 IF amplifiers, 6AL5 ratio detector, 6C4 audio amplifier, and 6X4 rectifier.

Heathkit 25-Watt HIGH FIDELITY AMPLIFIER KIT

Features a new-design Peerless output transformer and KT66 output tubes. Frequency, response within ± 1 db from 5 cps to 160 Kc at 1 watt. Harmonic distortion only 1% at 25 watts, 20-20,000 cps. 1M distortion only 1% at 20 watts, 4, 8 or 16 ohms output. Hum and noise, 99 db below rated output. Uses 2-12AU7's, 2-KT66's and 5R46Y. Attractive physical appearance harmonizes with WA-P2 Preamplifier. Kit combinations:

Attractive physical appearance and the consists of main amplifier and power supply, all on one chassis. Shop: Wt. 31 Lbs. Express \$5975

W-5 COMBINATION AMPLIFIER KIT: Consists of W-5M am-plifier kit plus Heathkit Model WA-122 Preamplifier kit. Shpg. \$7950 wt. 38 Lbs. Express only.

Heathkit HIGH FIDELITY PREAMPLIFIER KIT

Designed specifically for use with the Williamson Type Amplifiers, the WA-P2 features 5 separate switch-selected input channels. cach with its own input control-full record equalization with turnover and rolloff controls-separate bass and treble tone controls-and many other desirable features. Frequency MODEL WA-P2 response is within ± 1 db from 25 to 30,000 cps. Beautiful satin-gold finish. Power requirements from the Heathkit Williamson Type Amplifier. Shop. Wt. 7 Lbs.

Heathkit Williamson Type HIGH FIDELITY AMPLIFIER KIT

This amplifier employs the famous Acrosound TO-300 "Ultra Linear" output transformer, and has a frequency response within ± 1 db from 6 cps to 150 Kc at 1 watt. Harmonic distortion only 1% at 21 watts. IM distortion at 20 watts only 1.3%. Power output 20 watts. 4, 8, or 16 ohns output. Hum and noise, 88 db below 20 watts. Uses 2-6SN7's. 2-5881's and 5V4G. Kit combinations:

W-3M AMPLIFIER KIT: Consists of main amplifier and power sup-ply for separate chassis con-struction. Shpg. Wt. 29 lbs. \$4975 Express only.

W-3 COMBINATION AMPLIFIER KIT: Consists of W-3M am-plifier kit *plus* Heathkit Model WA-P2 Preamplifier kit. Shpg. \$6950 W1. 37 lbs. Express only.

G Heathkit Williamson Type HIGH FIDELITY AMPLIFIER KIT

This is the lowest price Williamson type amplifier ever offered in kit form, and yet it retains all the usual Williamson features. Employs Chicago output transformer. Frequency response, within ± 1 db from 10 eps to 100 Ke at 1 watt. Harmonic distortion only 1.5% at 20 watts. IM distortion at rated output 2.7%, Power output 20 watts, 4, 8, or 16 ohms output. Hum and noise, 95 db below 20 waits, uses 2.6SN7's, 2-5881's, and 5V4G. An exceptional dollar value by any standard. Kit combinations:

W-4AM AMPLIFIER KIT: Consists of main amplifier and power sup-ply for single chassis construc-tion. Shpg. Wt. 28 lbs. Express \$3975 only.

W-4A COMBINATION AMPLIFIER KIT: Consists of W-4AM am-plifier kit plus Heathkit Model WA-P2 Preamplifier kit, Shgs. \$5950 Wt. 35 lbs. Express only.

Heathkit 20-Watt HIGH FIDELITY AMPLIFIER KIT

This model represents the least expensive route to high fidelity performance. Frequency response is ± 1 db from 20-20,000 cps. Features full 20 wait output using push-pull 6L6's and has separate bass and treble tone controls. Preamplifier and separate bass and treble tone controls provided. Employs miniature tube types for low hum and noise. Excellent for home or PA applications.

New Seathkits are easy to build... Heathkit construction manuals are full of big. clear pictorial diagrams that show the pladement of each lead and part in the circuit. In addition, the step-by-step procedure describes each phase of the construction proy carefully, and supplies all the information you need to assemble the hit property. Includes information on resistor color-codes, tips on soldering, and information on the tools you need. Even a beginner can build high quality Heathkits and enjoy their wonderful performance.

AUDIO • MARCH, 1956



9.0~

-11

HEATH COMPANY

A Subsidiary of Daystrom Inc.

BENTON HARBOR 25.

MICHIGAN

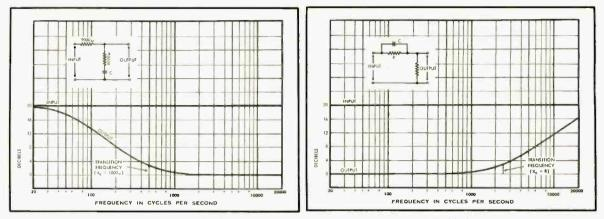


Fig. 6-2 (left). Resistor-capacitor voltage divider, and resulting bass boost. Fig. 6-3 (right). Treble boost circuit.

the ideal (in this case flat) at every point of the eurve.

In summary, then, the preamplifier must amplify the magnetic pickup output voltage to a value comparable to the output of the tuner or of a crystal pickup-roughly half a volt to a voltwithout the introduction of significant distortion or noise, and it must accurately equalize the output of the pickup to the reciprocal of the frequency characteristic of the particular record. High quality preamplifiers may be expected to keep harmonic distortion at a small fraction of one per cent, to keep the noise at least 60 db below the signal, and to provide an equalization curve accurate within half a db or so of the theoretical curve, over the entire audio spectrum.

The preamplifier should also provide the proper resistance "termination" for the pickup, as discussed in a previous chapter.

Frequency Discriminating Circuits

Frequency discriminating circuits equalizers for preamplifiers, or variable tone controls—may be of the feedback or direct type, but in either case the basic circuit element is the *voltage divider*.

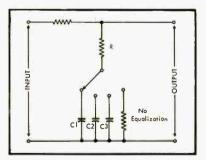


Fig. 6-4. Circuit for bass boost equalization with provision for changing transition frequency. The capacitors have different values, such that $X_e = R$ at the desired turnover frequency. A resistive voltage divider is illustrated in Fig. 6-1. If the series resistor is 9,000 ohms, and the shunt resistor is 1,000 ohms, as shown, the output voltage of the network will be just one-tenth of the input voltage, or 20 db down. Since resistors do not change their value with frequency, the same attenuation will occur at all frequencies. The frequency response of this resistive circuit is plotted in the graph of Fig. 6-1; it can be seen that the "curve" for output voltage has not changed from the curve for input voltage, except that it is reduced in amplitude by a factor of ten.

Now consider the circuit of Fig. 6-2, in which the lower arm of the divider has had a capacitor added in series. At very high frequencies the *reactance* of the capacitor (analogous to a.e. resistance) is negligible—the capacitor acts as though it were shorted out. The attenuation of the circuit at these frequencies will therefore be substantially the same as in Fig. 6-1—by the full factor of ten, or twenty db.

As the frequency is lowered the reactance of the capacitor will increase. It will begin to affect appreciably the impedance of the lower arm of the voltage divider, and the ratio of the two arms: thus it will also affect the amount of attenuation.

At some lower frequency the reactance of the capacitor will be equal to 1,000 ohms, the value of the resistor in the lower arm. This is taken to be the point at which the frequency discriminating characteristics of the circuit take hold (although it can be seen that the change is gradual), and is called the *transition frequency*. In the case of the circuit under discussion it is the frequency at which hass boost is considered to begin, and corresponds to the bass turnover frequency of the recording characteristic.

As the frequency is lowered further the total impedance of the voltage divider's lower arm increases more rapidly. The attenuation of the circuit is decreased progressively until finally, at very low frequencies, the voltage divider lets through practically all of the input voltage, as illustrated in the graph of Fiq, 6-2.

We call such a circuit a "bass boost" network, but obviously we have really boosted nothing. What we have actually done is to attenuate a whole band of frequencies, and then to selectively let a part of the attenuated frequency spectrum back in.

The same circuit configuration as that of $Fig \ 6-2$ may also be used for treble attenuation, by choosing the circuit values so as to shift the entire curve to the right (upwards in frequency). A treble boost or bass attenuating network, on the other hand, must work in an inverse manner. Application of the same sort of analysis to the circuit of $Fig. \ 6-3$ as was used above will show the reader why the circuit of $Fig. \ 6-3$ can be used for treble boost or bass attenuation.

The task of providing switching facilities for choosing different turnover frequencies now appears quite simple. All we have to do is to change the value of capacitor for each switch position, as is done in the circuit of Fig. 6-4.

(Continued on page 49)

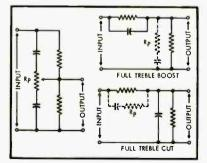


Fig. 6–5. Continuously variable treble tone control. Equivalent circuits for maximum boost and cut are shown, with signicant elements at that point shown in heavy line.

AUDIO • MARCH, 1956



304A TUNER

1

THE FINEST AM-FM RECEIVER AVAILABLE —540 — 1720 kilocycles AM range • 88-108 megacycle FM range • exceptional stability • outstanding sensitivity • output matched to 440B • mahogany or blond ... \$186.00



4408 PREAMPLIFIER

OUTSTANDING CONTROL, FLEXIBILITY AND QUALITY five inputs for phono, mic., tape, and tuner • two outputs; main amplifier, recorder • 25 crossover selections for maximum record quality • tape playback monitoring circuit • quality engineered circuit(r) • mahogany or blond...\$149.00



340A AMPLIFIER

ENGINEER'S CHDICE AMONG PREMIUM AMPLIFIERS A1 professional circuit for long lived stability \bullet no circuit balancing required \bullet 35 watts, less than 0.5% harmonic distortion $\bullet\pm V_2$ db 5 to 100,000 cycles \bullet 66.5 db gain \bullet variable output linpedance ... \$159.00



\$26A SPEAKER SYSTEM

PROFESSIONAL COMPONENTS CABINETED FOR THE HOME 35 to 22,000 cycle range • 15" woofer • high frequency driver and sectoral horn • 800 cycle dividing network with balancing facilities • proved components used in thousands of motion picture theatres • mahogany or blond...\$324.00

AUDIO • MARCH, 1956



ONLY WITH ALTEC are you assured the engineering integrity and quality that is the mark of professional sound equipment. These highest standards of engineering, manufacture and quality control are reflected in every piece of Altec equipment whether for the home or the audio profession.

The system pictured—like every Altec system—is made of components proved in studio and theatrical use, and with an Altec system you are assured that the components are designed to work together for maximum performance. See your Altec dealer soon for a demonstration of this or other Altec high fidelity systems, priced from \$324 to \$1180.

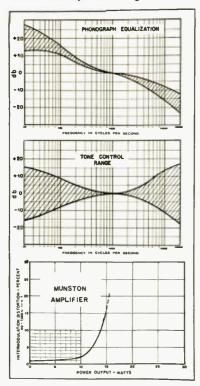
ALTEC FIDELITY IS HIGHEST FIDELITY

Dept. 3-A 9356 Santa Monica Blvd., Beverly Hills, Calif. 161 Sixth Avenue, New York 13, N. Y.



Equipment Report

12-Watt Munston Amplifier-Preamplifier-Miratwin MST-2D Magnetic Pickup Cartridge-Hermon Hosmer Scott 311 FM Tuner



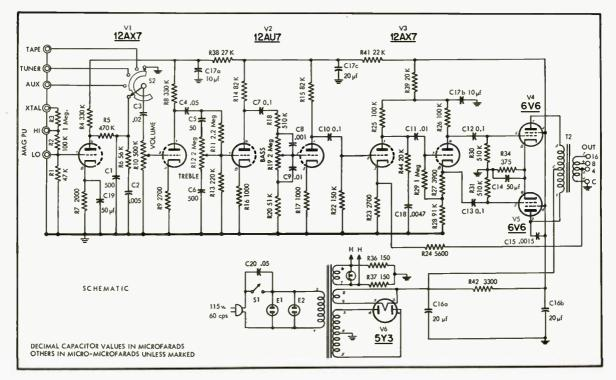
EWCOMERS to the hi-fi fold who have begun to collect records since the introduction of the long-playing microgroove type in 1948 have increasingly less need for a variety of phonograph equalization curves in their equipment than the old timer who has been collecting records for many years. It has long been the prediction of this observer that when there was sufficient standardization of recording characteristics there would appear an amplifier which was designed to accommodate the basic curve—such as the RIAA has become, practically-with such other variaby "touching up" with the bass and treble tone controls. With the introduction of the 12-watt Munston Amplifier, this depart-ment modestly admits, "We told you so." In all seriousness, however, the design philosophy of this amplifier offers several features which make it possible for the music lover to fulfill his desires for a suitable amplifier at a relatively low cost


While there is no denying the need for a wide variety of recording characteristic curves in an amplifier to be used by the veteran record collector who has all kinds of records perhaps dating back to the twenties, it is equally certain that a collection of LP records can be played with a reasonably close match of characteristics provided the amplifier has a properly adjusted phono curve built into it, and suitable flexibility of the tone controls. AUDIO

has long maintained that exact certainty of has long maintained that exact certainty of the equalization to published curves was not the panacea that it would appear to be-there are too many other variables. Carried to extremes, the "hypercritical" listener might insist on slavish duplication of all possible curves. He would then set the controls to correspond to the curve allegedly employed by the recording company in making the original tape and sit back and "isten, even though the music didn't sound "right." If we may assume that the lis-tener's system were perfect, this might be a possible solution. But there is always the possibility that the monitoring speaker in the mixing booth could be deficient in bass, for example, and the engineer would therefore boost the bass in the recording so it sounded right in his monitoring speaker, which would make it overbassy in a proper system. Or perhaps the microphone position was not ideal, and compensations were introduced to make it sound like the producer wanted it. In any case, the listener doesn't have to listen to it with the specified curve-if it is not exactly to his liking, he should make changes in his settings until it is

The Munston amplifier has only one phonograph position on its selector switch a position which gives a medium aunount of bass boost and a fixed rolloff of approximately 9 db at 10,000 cps. On the TREBLE control, four designations are indicated pcints where the control should be set for four specific curves. Similarly, the phono position introduces a fixed amount of bass boost, and marked points indicate where the nASS control should be set to give a curve corresponding to the markings. With this type of equalization, the listener is encouraged to "cheat" the controls slightly in the vicinity of the indicated point if he feels that the reproduction is not perfect—

Fig. 1. (left). Performance curves for the 12-watt Munston Amplifier. Fig. 2 (below). Over-all schematic of the Munston.





SIDE VIEW OF TURNTABLE SHOWING MOTOR

* Wow and Flutter under .2 RMS

* Silent, fully shielded 4-pole motor

variable for perfect pitch

* Center Drive-No Belts-No Pulleys

* Mounted on Lord vibration mounts

* 4 speeds from 162/3 to 83 rpm - continuously



Now you can enjoy real high fidelity record player performance at a price anyone can afford. The Newest and Brightest "Star" in the high fidelity firmament is-The Metzner STARLIGHT Turntable Designed and constructed to combine all the fine features of turntables costing much more

Check these important advantages:

- * Rumble better than 40 db. below average level
 - * Built-in illuminated stroboscope
 - * Exact speed stability
 - * Precision machined 12" Aluminum Turntable
 - with non-slip cork pad # Built-in hub for 45 rpm records
 - * Satin finished Aluminum mounting plate

THE STARLIGHT TONE ARM features: Wrist action head takes all standard cartridges * Ball bearing swivel * Adjustable counter-balanced stylus pressure * Die cast aluminum construction ★ 12" long.

DEALERSHIPS AVAILABLE x635" overell) Metzner ENGINEERING CORPORATION 1041 North Sycamore Avenue • Hollywood 38, California

AUDIO • MARCH, 1956

DEALERSHIPS AVAILABLE

Tur

STARLIGHT TURNTARLE

(Mounting plate dimensions 12" x 13½")

COMPLETE UNIT wrntable, Tone Arm an Unfinished Birch Base

\$79.50 Ale" overall)

41



Fig. 3. Satin black case and brushed brass escutcheon present "decorator-type" appearance to the Munston Amplifier.

assuaging his conscience, if he must, with the excuse that "The knobs are probably not set right anyhow."

The response curves obtainable from the unit in the phonograph position are shown in the upper section of Fig. 1 over the range of indicated curves-further equalization may be obtained by going beyond the indicated points, both above and below the shaded portion. The tone-control action -in reference to any of the three highlevel inputs-is shown in the center section, and the IM distortion is shown in the lower section. Figure 2 shows the schematic of the amplifier, and Fig. 3 portrays the external appearance of the unit, which measures 1134 in. wide by 934 in. deep by 4 in. high.

Performance

Sensitivity of the amplifier is relatively high, with an input of 2.4 my giving the standard 1-watt output on phonograph, and an input of 25 my giving the same output on the high-level inputs, both with the volume control at maximum. Hum and noise was measured at 66 db below 1 watt at normal settings of the volume control and with the tone controls flat. Strangely enough-but a plus feature rather than ninus—the hum and noise measured the same whether at phono or high-level set-tings of the selector switch, both inputs being shorted.

Three phono input jacks are providedaccommodating both low- and high-level magnetic cartridges and crystals or other amplitude-responsive pickups. Three high-level jacks accommodate tuner, tape, and auxiliary inputs, as indicated on the selector switch. 4-, 8-, and 16-ohm outputs are pro-vided, and the amplifier is stable with practically any type of output load. Power consumption is 62 watts at the 1-watt output.

For the music lover who is looking for a maximum of simplicity and sufficient ease of operation that the distaff side of the family can soon learn to feel comfortable with the "system," the new Munston seems to be a practical answer, for it does give good listening quality and it is easy to operate. Added to this is a neat brushed brass escutcheon fronting a satin black case which provides adequate ventilation and furnishes the is for the beauty that does.

M-21

MIRATWIN MST-2 MAGNETIC PICKUP CARTRIDGE

The uniformly high quality of magnetic pickups already on the market might well seem to act as a deterrent to any manufacturer who might contemplate introducing another, but the new Miratwin was introduced nevertheless, and is likely to entrench itself firmly amongst the others because of some of its features.

The Miratwin-built by the manufac-turers of the Miracord XA-100 record changer and the Miraphon XM-110A manual record player-comes in two types, depending on the styli supplied. The MST-2A is equipped with two sapphires, and the MST-2D is equipped with a sapphire stylus for standard grooves and a diamond for microgrooves. Both models are otherwise identical, and consist of two electrically and magnetically separate units permanently mounted back to back, as in Fig. 4, and carried in a mounting that switches electrical outputs as the pickup assembly is rotated so that the leads from the pickup housing do not twist back and forth with rotation of the pickup. A separate connecting lug on the mounting permits grounding the frame through the usual third pin on the pickup housing.

The stylus assembly of each of the pickup units may be removed easily using only one's fingernails, and when replaced is seated accurately because of a locating tab. Thus the styli can be changed easily by the user without the need for returning the



Fig. 4. The new Miratwin magnetic pickup cartridge.

pickup to the dealer or factory. The stylus shoe has sufficient vertical compliance to

shoe has sufficient vertical compliance to prevent damage in case the pickup is dropped on the record. As should be expected from a high-qual-ity pickup, response is flat within ± 2 db from 20 to 18,000 cps on LP Vinylite records, and from 20 to 22,500 cps on shellae 78's, using the correct stylus for each, the usual increase in the high end on shellae pressings is, of course, due to de-creased compliance of the record material over the softer Vinylite.

Using a Cook Series 10 test record with a stylus velocity of 9 cm/sec at 1000 cps, the output of the LP side was measured at 49 millivolts, which matches the advertised claim for 55 my at a 10-cm/sec stylus velocity; similarly, measured output for the same record using the standard stylus was 41 my-both values being relatively high. With the microgroove stylus, a peak of about 1.1 db was noted at 17,000 cps, and the highest recorded on the Cook disc. In-ductive hum pickup was almost unmeasura-ble—being of the same order of magnitude as that usually found with moving-coil types with impedances of the order of 2 ohms or so. No condition could be found where hum picked up from the phonograph motor could be heard in the loudspeaker with amplifier controls set for normal pro-gram output. Yet the impedance of the Miratwin is approximately 1450 ohms on the LP side, 910 on the standard. This is composed of inductances of 385 and 248 millihenries for LP and 78, respectively, and resistances of 1400 and 875 ohms for the two sides. Stylus compliance is stated to 4.2×10^{-6} cm/dyne, which is about nor-mal for a high-quality magnetic pickup, and effective mass is listed at approxi-mately 3 mg, which is also about normal. Mounting is simplified by the construction of the cartridge, which is held in the "chassis" by the shaft of the turnover knob. The entire pickup assembly can be knob and shaft out, allowing the unit to be lifted out and giving access to the holes for the mounting screws, which are furnished. Slotted holes in the holder procide some latitude in mounting.


The Miratwin tracks without distortion up to stylus velocities of 20 cm/sec (the highest levels of tones available on discs for testing) and shows no audible distortion of records with stylus velocities as high as 28 cm/sec. Needle chatter is desirably low, and there is no apparent magnetic pull exerted against a ferrous turntable to increase stylus force when only one record is between stylus and platter.

is between stylns and platter. The cartridge has a total weight of 18 grams, and a load resistance of 50,000 ohms is recommended, resulting in a practical limit of 200 $\mu\mu$ f for the connecting leads—which means about eight feet of the usual low-expacitance microphone cable (25 µµf/ft). The recommended stylus force for changers is 8 grams, reducing to 6 grams for manual turntables with highquality arms.

The instruction booklet supplied with each Miratwin cartridge includes a seriallynumbered machine-run response curve showing output at eight frequencies resulting from actual measurements, thus showing the user what he has a right to expect from his pickup.

With the relatively high output and very low hum pick-up, the Miratwin cartridge is especially well suited for any installation where a strong a.c. field has been causing trouble, but on the count of listening quality alone it must be considered one of the better-quality magnetic pickups.

it's the 'guts' in the **Pilot** chassis that make the critical difference



Over 35 years

leadership in Electronics

PILOTONE AMPLIFIERS

Of major importance in the performance of a high fidelity amplifier are its component parts: the condensers, resistors, transformers - especially the transformers - and above all, the output transformer.

All transformers look alike in the schematic but that's where the similarity ends. This is one case where 'a boy can't be expected to do a man's job'. No puny output transformer—however imposing the outer shell—can serve a good high fidelity amplifier without introducing distortion. It takes plenty of 'iron'—not to mention special winding methods—for an output transformer to handle the power output cleanly.

Inspect the Pilotone amplifiers—all 5 of them —and compare them critically with the others in the field—regardless of make, power rating or price. Notice how much heavier the output transformers in the Pilotone amplifiers actually are. Even the power transformers – how much cooler they 'run' in operation. Observe also that the Pilotone amplifiers employ known brandname condensers and resistors generously rated to provide wide margins of safety against failure and breakdown.

After all, tubes are tubes and sockets are sockets, but it's the 'guts' in and on the chassis that make the critical difference in performance. If you look for these things when you choose your amplifier, we know that—like many others—you too will select one of these Pilotone amplifiers for your own home music system.



See your dealer for a Pilot Hi-Fi Demonstration — For complete literature on Pilotone Amplifiers, Pilotuners and other high fidelity units, write to: Dept. GC-1



RADIO CORPORATION 37-06 36th STREET, LONG ISLAND CITY 1, N. Y.

SCOTT 311 FM TUNER

Practically any good FM tuner on the market for home-music-system use now boasts of a sensitivity that would have been impossible five years ago, so that it is no longer enough that we say that ''suchand-such a tuner has a sensitivity of less than five microvolts'' to make it a good buy. Sensitivity it must have, of course, but that is almost taken for granted. More important is the quality of reproduction, the freedom from drift, and the reliability of performance.

Hermon Hosmer Scott has always had a reputation for making fine products, and even though the 311 FM tuner is low priced —in comparison with other Scott tuners—it turns in a performance and quality report that is enviable. Sensitivity is claimed to be 3 μ v for 20 db of quieting; automatic gain control applied to the r.f. and first i.f. stages maintains uniform output over a wide range of input signal intensity; wide band design ensures drift-free reception.

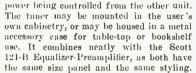
stages manning unitation output over a wide range of input signal intensity; wideband design ensures drift-free reception. Following the publication of two papers from M.I.T. a few years ago, several manufacturers have reduced the findings of the laboratory to practical and manufacturable designs. To improve the tuning characteristics of FM receivers and to reduce the necessity for micrometer adjustment of the tuning for optimum sound quality, a wideband ratio detector circuit—the subject of one of the M.I.T. papers—is employed in the 311. The detector circuit has a bandwildth of some 2 megacycles, following an i.f. amplifier with a 150-ke pass band. Thus the i.f. amplifier is the governing factor with respect to selectivity, and minor variations from the absolute center of the discriminator pass band do not cause a degradation of quality. With this type of circuit, the selectivity can be considerably greater than with conventional eircuits, if properly engineered, and there is no recurring signal from stations which are



Fig. 5. Hermon Hosmer Scott's new 311 FM Tuner is compact, mounts in an opening 4 1/16 by 121/s inches, and is 81/2 inches deep.

"detected" on the returning slope of the discriminator curve. This results in a true "one-spot" tuning which is not particularly critical. With a sensitive tuning meter, the set becomes as simple to tune as the garden-variety AM radio.

The Scott 311 tuner, shown pictorially in Fig. 5 and schematically in Fig. 6, is of simple, if rather modern, styling. The panel is gold finished, the tuning dial is of transparent plastic with white lettering, and is illuminated internally, and the dial index pointers are of red plastic. The large outer knob is directly coupled to the tuning capacitor shaft for fast rotation, while the smaller knob is a vernier for fine tuning. The tuning neter is very sensitive, and because of its low damping the optimum tuning is located readily. The gold-finish knob at the lower left corner of the panel controls a.c. power and volume—if the output were to be fed to a control amplifier, this control could be used only for level setting, with a.c.



As will be noted from the schematic, the tuning meter is located in the plate circuit of the first tube-which is a cascode r.f. stage-and the a.v.e. voltage is fed to this tube from the limiter circuit. While most tuners employing the ratio detector do not also employ limiters, this is usually an economy measure, for when limiters are used-there are two in the 311-the ratio detector performs admirably. Because of the wide-band detector, there is no need for automatic frequency control, and with temperature-compensated circuitry there is a minimum of drift anyhow. Under test, the tuner was set to a New York station at the beginning of a week and properly tuned when the set was fully warmed up. Thereafter it was turned on and off daily for seven days with no further adjustment, and the station remained perfectly in tune with excellent tone quality.

A practical test of sensitivity is shown ly satisfactory reception at our Long Island location from WNHC in New Haven —a distance of approximately 55 miles and at an angle of 120 deg. from the main axis of a TACO six-element FM Yagi antenna. This seems to indicate a completely satisfactory sensitivity and stability, for the station was received consistently several evenings in a row.

As is usual with modern tuners, the 311 is self powered, using a 6X4 rectifier and adequate resistance-capacitance filtering. The tuner circuit uses a 6BQ7A as a cascode r.f. stage, a 6U8 as oscillator-converter, three 6AU6's as i.f. amplifiers and limiters, two crystal diodes in the ratio detector circuit, and a 12AU7 as audio amplifier. Considerable "flat" feedback is applied over the audio stages to provide a low-impedance output, permitting the use of a relatively long connecting cable, if necessary, without high-frequency attenuation.

From a practical standpoint in day-today use, the 311 tuner appears to have performance which belies the simple appearance of the chassis and panel, and is quite likely to surprise anyone who studies its characteristics closely.



```
AUDIO • MARCH, 1956
```

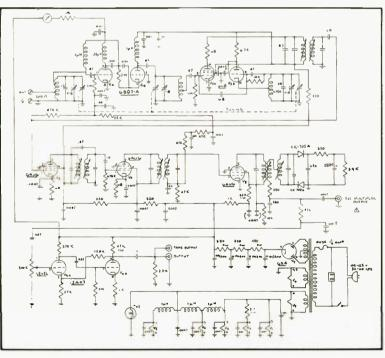



Fig. 6. Schematic of the Scott 311 FM Tuner.

FIRST ANNOUNCEMENT-NEW SONOTONE SPEAKER SYSTEM

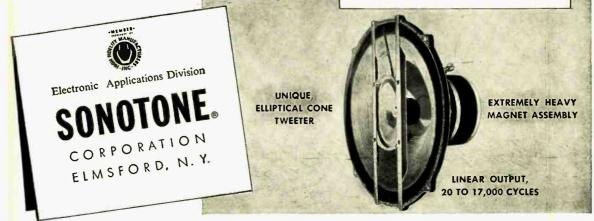


THE SONOTONE LINEAR STANDARD SYSTEM uses the superlative new Sonotone CA-15 fifteen-inch coaxial speaker, mounted in an enclosure of latest design engineered to enhance the speaker's unique smoothness and accuracy. Cabinetry is in the tradition of fine furniture, meticulously detailed and finished.

It gives you not only "presence" –but "absence"!

Any truly good speaker system gives you "presence"—the feeling that the music is being created right in the same room. But this new Sonotone system gives you *absence*, too. Gone is all awareness of "loudspeaker sound". *There is nothing between you and the music*.

The Sonotone Linear Standard Loudspeaker System utilizes the most advanced type of speaker damping-true *acoustical* damping. This, together with the highly flux-damped voice coil, gives astonishing "transient-true" response. You hear each instrument as scparately as in the concert hall. Technically, this system is so "linear" it can be used as a laboratory standard!



SONOTONE CA-15 COAXIAL SPEAKER has a huge 5-lb. Alnico V magnet, with 15,000 gauss flux density. Unusual velour suspension of the ridged, curvilinear cone drops resonance to 30 cycles, keeps extreme "lows" full, rich and natural. The six-inch non-metallic cone tweeter is elliptical, providing wide lateral dispersion of "highs" without tinniness or piercing effect. 25 watt output, 40 watt peak. Woofer and tweeter also available individually.

Prices and specifications are subject to change without notice.



"This is lean Shepherd—we have records"

O IT LOOKS LIKE JAZZ is at long last really becoming respectable. In fact, so much so that many of the nation's radio stations are now putting jazz into the same classification as "serious" or "classical'' forms of music. The transition hasn't heen completed yet but the signs are strong that things are happening. True, there is still a great deal of confusion as to the nature of jazz and how to program it, but the day is not far off when most radio stations will make extensive use of jazz library. In a way, this has an ironical twist since radio through the years has done very little to aid the cause of jazz and has in many instances done just the opposite. By allowing the song pluggers and publishers early in the game to take over much of the programming of music shows other than those what were strictly classical, the air became little more than an extension of the juke box in the local bar. This merely added to the confusion about jazz since many intelligent people began to believe that the products of Tin Pan Alley and the local disc jockey were jazz and they wanted no part of it. Because of this mixup jazz was-and still is, to a large extent-lumped in many minds with fan clubs, Joni James, and rock and roll. And speaking as one who has had some experience in the field, listeners were not the only ones suffering under that delusion. It also existed—and

still does in many ways-in the radio station itself, stemming from the disc jockey right down to the record librarian. But the old order is slowly changing and more and more jazz is being placed in its right-ful slot. Even the most hidebound of radio program directors are sneaking an occasional glance at the record review colunns in such admittedly respectable jour-nals as The Saturday Review, Harpers, and The New Yorker, and are beginning to wonder whether they ought to take a couple of those new LP's home from the library and give them a closer listen. Perhaps they might even allow a few of them to get on the air sandwiched between the Crew Chief's and the inevitable Joni. For example, WQXR—long famed as the good music station of New York—has added a weekly show devoted to jazz. True, the show is only forty-five minutes long and is stuffy and pedantic, but clearly their heart is in the right place. Another chink in the wall oc-eurred when NBC contracted to put many jazz remotes into the programming of the weekend show "Monitor," and as a result most of good reviews the show has received specifically mentioned the outstanding music they were airing. This has not gone unnoticed in the trade. A few days ago, I talked to a record company owner who was frantically trying

to line up some jazz artists for his label.

ABOUT MR. SHEPHERD

"This is Jean Shepherd-we have rec-ords..." Seven nights a week on WOR (New York) we hear those words, some-times at 12:30 a.m. and sometimes at 1:00 a.m. when his program starts. And we hear them again at startion breaks all night long until the cold gray dawn hour of 5:30, when the more enterprising souls are getting started on their daily grind and others of us are just getting home. "Tweren't always thus. We first heard Jean on Saturady afternoous 'way has Summer, and all through the Fall except when some anarene sporting event known "This is Jean Shenherd-we have rec

when some amateur sporting event known as football pushed him out of his accustomed time slot—which was from 3:00 to 6:00. But we heard enough.

to 6:00. But we heard enough. Enough, that is, to realize that here was a man who talked about Jazz without sounding as though he were something apart from us common people who have not been touched by the magic wand of the licorice stick—those of us who be-lieve that it is possible to enjoy jazz with-out having to "understand" it—wilhout having to see the social significance of each note, each suble phrasing. You know the kind of people we mean—the same kind that can enjoy Tschaikowsky or Bach or Kodaly or maybe even Copland without a Mus. D. a Mus. D. Anyhow,

Anyhow, we finally decided that Jean was the right man to write about jazz for AUDIO readers, just as we thought that

Edward Tatnall Cauby was the right man to write about the classics when we heard him on the radio back in '47. And here is what Jean has to say about himself: "I was spawned in Chicago at about the time Louis Armstrong joined King Oliver to make jazz history there. Bix Beider-becke was playing club dates with Muggsy Spaning a concret day. I have confluence

Spanier as a cornet due. I have oscillated sympathetically to jazz ever since. "Prior to World War II, while attend-ing Indiana University, I jobbed around my native heath accompanied by a some-what eroded hass fiddle which provided a means of attaining social success as well as tuition. After a three-year stint in the as official a three year stimi in the Signal Corps where I was kept in the lowly rank of corporal by jealous com-manding officers, I was discharged by a grateful country and was free again to plague entertainment-loving radio listeners.

Since that time Shepherd has become a Since that time Shepherd has become a well known, if not yet well-beloved, radio raconteur of Jazz, flue wines, sports cars, ash blondes, and pinochle. His "shows" bave emanted from Chicazo, WLW Cin-cinnati. KYW Philadelphia, and the Mutual Network. He has written for many technical as well as literary Journals. A long-time audio buff, he is also a rabid amateur radio addict currently holding the call K2ORS. We're glad to have him aboard. He had made a pile in the pop market but in traveling around the country, and espe-cially on some late night turnpike drives, he had come to the conclusion that the wise record company was one which could get into the jazz field while the getting was still good.

The only trouble is that he knows nothing about jazz and will no doubt get burned several times before he either drops the idea or hires someone competent to judge talent for him and who knows jazz itself. A company about to go into the scrious music field would never dream of entrusting its catalog to the same personnel who worked in the hit-picking department who worked in the httpicking department on the pop side. Yet many of them do just that with their jazz catalog and then wonder why the sides they cut are ignored by jazz buffs. One thing they do, though, is to make the job of reviewing much rougher through sheer quantity of output. The days are gone when four or five singles a month was the normal output in the jazz catalog of the average label. And by sin-gles, I mean 78's. Today they arrive in coveys by every mail and under all sorts of incredible labels. Many of these labels exist only for that single LP and are never heard from again, while others are usually found in the bird-call lists but are now taking the plunge into esoteric jazz. It grows wonderfuller and wonderfuller.

But like I said it makes for a slow track in the reviewing department. About all the reviewer can hope for is not to slight a really worthy disc because he didn't have the time to give it a proper chance on the turntable. Most LP's carry from 30 to 50 minutes of material these days and if a person has fifteen or twenty discs to review in a week it is easy to muff a good thing from time to time. Not long ago I had Billy Taylor, the highly literate jazz pianist, on a show of mine and we got on to the sub-ject of record reviews. He said that almost every disc made today contains some ma-terial that could best be described as "fill," put on the record just to fill out the allotted LP time. By that he meant that an artist will intersperse with his best material a few items of lesser interest. He went on to say that he realizes many reviewers make a practice of listening to just a couple of cuts on any given disc when they are under the press of time to review a lot of stuff and that he lives in deathly fear that they will happen to hear only the so-called "fill" material when they are about to pass judgment on his recorded work. The quick answer to that one, of course, would be to never record secondary material, but such an answer would overlook good production techniques. A practiced and discerning recording artist today looks upon an LP as an actual of forty-minute performance and he expects to be listened to in that manner. So he sustains interest by varying his material skill-fully so that he does not tire the listener by keeping him at an emotional peak. In the old days, a band would come into the studio and record four or five of their best things which could then be released at the discretion of the company, but al-ways singly. This worked in favor of the artist in many ways since his material usually had a fresh sound only because the dises came through so widely spaced. A good case in point is the recent release by Columbia of a large collection of Benny Goodman masters under the title "BG-25," in reference to Goodman's 25th Anniver-sary on records. Most of the individual items had been released earlier as singles and had enjoyed tremendous commercial success, but when lumped together they have a sameness of sound and conception that is, at least to me, rather monotonous.

AUDIO • MARCH, 1956

from this ONE SOURCE ...the alchemy of realism

Now ... from unsegmented cabinetry, enclosing a completely integrated high fidelity phonograph-tuner combination comes music of surpassing magnificence ... a fidelity and presence heretofore believed beyond the capabilities of any save separate components, separately housed.

This startling advance in audio engineering offers the wonder of high fidelity to those who regard the reproduction of music as more than a plaything . . . more than a means of *doing* something.

This new AMI is for *hearing*... and feeling! It is for the professional musician ... for the musical cognoscenti ... for those able to hear, and appreciate every subtlety ... every nuance ... all the psychological enchancement possible to record.

component fidelity . . . PLUS!

Only components of superior quality can meet the exacting requirements of the high fidelity hobbyist or reproduce sound that will appeal to the aural acuity of the cultivated music lover. Just such components: precision changer, high output amplifier, three-way exponential horn system, cross over network.

> AMI Fine Furniture Cabinetry is available in your choice of Light and Dark Mahogany Vinishes with accents of Gleaning Brass



Member, Institute of High-Fidelity Manufacturers

DESIGNERS, ENGINEERS and MANUFACTURERS of ELECTRO-MECHANICAL MUSICAL INSTRUMENTS SINCE 1909

AUDIO • MARCH, 1956

impossible?

Mark III.

The "impossible" becomes a *living* reality....

variable reluctance cartridge and AM-FM tuner comprise the AMI. The listener enjoys the very best of component fidelity, matched and balanced under precise engineering control, plus the convenience and beauty of an instrument that graces the home.

AMI cabinetry, itself a component and an integral part of the superb AMI sound system, is a distinguished product of modern craftsmanship—esthetically and acoustically.

Ease and simplicity of operation have not been overlooked. Controls not only offer a scope of flexibility to please those who want the closest possible approximation of the original performance, but also permit experiment in altering normal response curves. Adjustments bring out the very best from all your records, old or new, and adapt the AMI to suit varying acoustical environments. Your own TV set or tape recorder takes on thrilling new dimensions of sound when played through the AMI system.

Not inexpensive ... but it would be extravagance to pay less. Your dealer (name on request) will be pleased to arrange for you to audition this new AML.



Announcing England's

First Public High Fidelity Show



Washington Hotel / Curzon Street, London, W.1. Friday, Saturday, and Sunday April 13th, 14th and 15th 11 A.M. to 9 P.M.

Approximately 40 exhibitors - representing England's leading manufacturers of fine audio equipment will conduct continuous demonstrations during show hours.

American high fidelity enthusiasts and representatives of American manufacturers - planning to be abroad at that time - are invited to attend.

For further details, write to The Secretary

LONDON AUDIO FAIR 1956

17 Stratton Street, London, W.1.

Nostalgia and its effect on critical values will be the subject of one of these columns in the near future. In fact, there is so much to be said on the subject of nostalgia and what it does to usually logical and level-headed critics that I am almost afraid to tackle the problem in a magazine rather than in a set of morocco-bound volumes. It closes many an ear to the world around it.

Speaking of the world around us, couple of unusually good discs can be heard reflecting a few contemporary sounds. And while just getting my feet wet, so to speak, in the columns of an otherwise august magazine, here are a few that come to mind this month :

The Jo Jones Special Vanguard VRS-8503

Some of the best Basie Rhythm sounds to be Some of the best Basis Rhythm sounds to be recorded in years. Jones, of course, is one of the really great drammers and was never better than on this fine LP. Basie himself appears on several curs and once again demon-strates how rare a thing a good ensemble piano really is. He drives a group as though be had a bullwhip in his left hand and a .45 in the other. in the other.

Tangents in Jazz-Jimmy Guiffre Capitol T-634

Capitol T-634 A very unusual and highly commendable offering showing the latest work of a yoing and ralented West Coast performer in the person of Guiffre. It is interesting to compare this material, all Guiffre originals, with his earlier work with the Herman bands. On this disc, according to the copious liner notes. Guiffre attempts to dispense with the usual usages of the rhythm section and instead use it as "punctuation" for the work and lines of the sololists. Don't presume that this technique does away with the beat: on the contrary it seems to be as strong as ever. By the way, Guiffre writes with rare humor and grace. This recording has been nuch listened to by This recording has been much listened to by contemporaries of Guiffre and already his influence can be heard in other groups. I recom-mend this disc without qualification both as to content and for technical excellence

Thelonious Monk plays the Music of Duke **Riverside RLP 12-201** Ellington

Monk is one of the most controversial of present day musicians. He was one of the pioneers of the contemporary forms of music back in the early 1940's along with Gillespie and Parker, but his personal characteristics prevented his fame from spreading much beyond a small circle. Admittedly very in-fluential among pianists of the present day, he has never been recorded too well. On this disc he autoers with two excellent confrares the has never been recorded too went. On this disc he appears with two excellent conferences in the persons of Kenny Clark (drums) and the admirable Oscar Pettiford (bass). He plays with a sort of acid poetic humor that always swings and is highly individual. If certain of his stylistic manners remind you for the play the remember who come of others, it is well to remember who came first. As we said, he has been very influential among younger artists. This is a most enjoyable recording and one worth owning. Technically good, too.

Rudy Braff Special Vanguard VRS-8504

Rudy Braff Special Vanguara VkS-5504 Braff is a sort of throwback in today's world of highly trained technicians. He is a trumpet player of much drive and a kind of rough plaintiveness at times reminiscent of the best work of Bunny Berrigan, and who is famed among musicians for his ina-bility to read music. On this disc he has the assistance of some exceptionally good men, particularly Vic Dickenson and Jo Jones. This recording is a good example of correct casting in that the musicians were carefully selected to give complete consistency.

selected to give complete consistency. This month we haven't tried to review everything currently available but have instead picked a few of the outstanding discs of more than usual interest. However, in future columns I intend to cover as much new material as space will permit, elimi-nating only those recordings that seem not acceptable to a serious jazz fan.

PREAMPLIFIERS

(from page 38)

Tone Controls

The fixed equalizers which have been so far discussed are designed to compensate for known frequency curves built into the record. There are also many conditions affecting frequency response which are not known beforehand by the circuit designer. These include room aconstics (discussed in more detail in a later chapter), deficiencies in associated equipment which may unduly boost or attenuate portions of the frequency spectrum, changes in over-all volume which change our bass hearing sensitivity, and variations in program material caused by differences in microphoning, studio or hall aconstics, and so forth.

We cannot hope to compensate accurately for all such conditions, but flexible tone controls, intelligently designed to approximately correct for conditions typically encountered, can help a lot. These tone controls work on the same principle as the frequency discriminat-

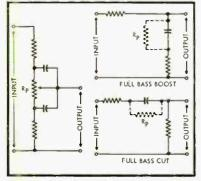


Fig. 6-6. Continuously variable bass tone control. Equivalent circuits for maximum boost and cut are shown, with significant elements at that point shown in heavy line.

ing voltage dividers discussed previously, with the difference that the rate of boost and cut, or the transition frequencies, or both, are controllable.

Figure 6-5 illustrates a treble tone centrol, and the equivalent circuits for maximum treble-boost (slider at the top of the potentiometer) and maximum treble-cut positions (slider at the bottom of the potentiometer). Figure 6-6 illustrates a bass tone control, also with equivalent circuits for ataximum bass boost and maximum bass cut.

The effectiveness of a tone control is determined by the extent to which it affords accurate compensation for varying conditions. It has been the writer's experience that this object is best served by tone controls with either varying transition frequencies, or with transition frequencies which are some distance from the audio spectrum mid-point, say (Continued on page 67)



"In a field which includes dozens of medium-powered amplifiers, there is always room for one more, particularly when its specifications and performance come up to the standards exhibited by the Brociner Mark 10. On the whole, the amplifier is designed along good engineering principles and does not rely on 'gimmicks' for its performance!"

Mark 10 Integrated Amplifier and Control Center

"ASTONISHED ME."



-B. H. Haggin, "The Nation"

A complete, truly high fidelity amplifier

at a moderate price. Features flexibility with simplicity of control. Accurate record compensation, adjustable for all recording curves. For all high quality phonograph pickups. Bass and treble controls. Rumble filter, Loudness-compensated volume control. Tape output jack. 20 db, feedback, 10 watts at less than 1% distortion. Attractive maroon and gold finish. Compact: $4\frac{1}{2}$ " x 11" x 8". \$75.00 net.

Mark 30C Audio Control Center

distortion has been reduced almost to the vanishing point ... Strictly a top-quality control unit worthy of the very finest associated equipment, and well suited to the needs of the high fidelity perfectionist," -HIGH FIDELITY Magazine



Feedback type preamplifier with extreme flexibility of control and input-output facilities. functionally designed for ease and simplicity of operation. Separate Turnover and Rolloff controls. Exact compensation for all recording curves, rigidly controlled in production. Feedback-type bass and treble controls. Rumble filter and loudness compensation front-panel controlled. Facilities for two phono inputs. Adjustable pickup load. Tape output jack. I.M. distortion virtually unmeasurable. Extremely low hum and noise level. Highly styled, legible front panel: maroon and gold cabinet. For use as remote control unit-self adjusting feature for cabinet installation. Size: $3V_2^{\prime\prime} \ge 1034^{\prime\prime\prime} \le 6^{\prime\prime}$. \$88.50



Mark 30A Power Amplifier

30 watts of low-distortion power in a compact, attractively styled, easy-to-install package. Long life assured by novel chassis design providing perfect venilation of components, I.M. distortion below 1% at 30 watts; 14% at 20 watts; 1/10% at 10 watts: 43 db. multiple-loop negative feedback, Wide-band phase compensation assures absolutely stable operation with all types of speakers. Perfect freedom from transient oscillation and fast recovery time result in audibly cleaner performance. Genuine, licensed Ultra-Linear Circuit. Size 3½" x 12" x 9". \$98.25

Available at better high-fidelity distributors (Prices slightly higher west of Rockies). Literature on request.

344 E. 32nd St. ELECTRONICS CORPORATION New York 16, N. Y



EDWARD TATNALL CANBY

WALTZ TIME

Bonbons. (Waltzes, Vienna Polkas, Marches, Galops by Johann Jr. and Josef Strouss.) Vienna State Oper Orch., Paulik. Vanguard VRS 459

The waltz pie can be ext into a fascinating variety of slices via LP! This is a good title, for it surgests just what the record is, though perhaps not its full interest as an excellent performance of a raft of unfamiliar Strauss in the good old Strauss idiom. Only a handful of these will be already in your mind's ear—but most will soon memorize themselves, and to beek with fame and popu-larity! Wonderful stuf, played to perfection in Vienness at the in Vienne.

in Viennese style in Vienna. The recording is in the hi-fi manner, closeup in a good resonance, with a hard edge, somewhat exaggerated triangles and the like, plenty of big, thumpy bass. Not too unsuit-able for this sort of music, which should get away from the "concert hall" type of sound anyhow. (Note : See also VRS 457, similar.)

A Portrait of the Waltz. Philharmonia Orch., Markevitch. Angel 35

This is no background disc. Rather, it re-This is no one ground disc, it and in the particular of straight imaginative lis-tening and is worth it too. The title, soher-minded, again is a good one. The idea is to offer a program of music embodying the wid-est range of penetration of the waitz idea itself—from the almost tearful scriousness of light the reliability of the set Itself—from the almost tearthi scriousness of Liszt, to the rollicking tridles of Mozart's "Sleigh Ride;" from Stravinsky's rancously pleasant little waitz from his Second Suite to the sweetness of Berlioz and the "Valse Triste" of Sibelius, and a big noisy piece by Busoni.

Busoni. The playing is intense, rather fast, not too often relaxed, wonderfully accurate, the con-trasts from piece to piece skillfully planned and dramatically carried out. Sound is big, distant, in the now familiar Angel (EMI) manner, remarkably unlike the hi-fi Van-guard style of microphoning above. Surfaces gorgeous, quality the same.

Strauss Paraphrases, (Waltzes arranged for piano). Edith Farnadi, piano, Westminster WN 18064

Plano paraphrases of the waltz have always

been popular-even into the jazz and cafe era. Many a big pianistic virtuoso has fixed himself up with scintillating showers of waltz-time, to show of his own prowess in a pleasing manner

These are mainly of the ultra-flowery kind that go back to the influence of old Liszt, and they represent a technical challenge of the most appalling difficulty. They don't come over very well here. As played by Farnadi, the

780 Greenwich St., New York 14, N. Y.

BE YOUR OWN RECORD CRITIC

Choice of LP records for three best reviews sent in each month.

Simple as that! Just write your own review on the record selected by Mr. Canby for the "Problem of the Month," send it in, and perhaps yours will be one of the fortunate three chosen by the judges. If your review is first, you may select any three records reviewed in this issue; if yours is second, you may select two; the third choice may select any one record. Your selections will be shipped to you postpaid at no cost to you.

Each month, Mr. Canby will name one record as the "Problem of the Month." Listen to it, study it both as to music and as to recording quality. Then write a brief review on a postcard-no other a brief review on a postcard—and other entries will be considered—and send it to AUDIO, Dcpt. RR, P. O. Box 629, Mineola, N. Y. so that it arrives on or before April 2, 1956. Winners will be announced in the May issue, and the review chosen as first will be published, along with Mr. Canby's own review, in the same issue.

For this month's problem, Mr. Canby has selected:

Stravinsky: The Firebird (complete ballet) L'Orchestre de la Suisse Romande, Ansermet. London LL-1272

Buy it, borrow it, or just listen to it somewhere-then tell us what you think about it.

RULES

- Decisions of the judges are final and no cor-respontence will be entered into regarding entries or choices of the judges. Reviews of the selected record must be sub-milted on a government postcard. No others will be considered. Only one entry will be considered from each contestant. 1...
- 9

- Since one can's with be considered from table ontestant. The problem of the property of Radio Magazines, inc., and the one chosen as first will be published. From the list of records reviewed by Mr. Canby in the issue in which the "problem record" is announced, the writer of the re-ords of his choice: the writer of the referen-ords of his choice: the writer of the referen-ords of his choice: the writer of the referen-his choice; the writer of the review chosen as third will be given one record of his choice.
- as third will be given one record of his close. Entries will be judged on the basis of both musical and technical accuracy. Neatness and form will not count, but the reviews must, in the opinion of the judges, be sufficiently legible to be read easily.

trills and ornaments and flourishes all but drown out the basic wallz music itself. I can think of two reasons. One, perhaps, is

I can think of two reasons. One, perhaps, is a constical: the recording is on the dry side where, it seems to me, it should have been as big and golden and liquid as the engineers could make it. These are old-fashioned tran-scriptions (arrangements), period pieces of another day, and they need an appropriate acoustical setting. The dryness brings out the detail work too prominently, showing up the musical seams in a hursh light. Secondly, (or firstly if you will). Fernadi the time is a large of the trouble. She plays all the notes and easily, but the music is drowned in them. Too much prece-cupation with the dossy ornament-admit-tedly tongh to play—and not nearly enough with the walrzes themselves. This stuff can be played effectively, even roday. But I don't feel that this disc does the job.

FOR THE CURIOUS BROWSER

Gilbert & Sullivan: Princess Ida. D'Oyly Carte Opera Co., New Symphony Orch., London XLL 1200/1201 (2) Godfrey.

Another D'Oyly Carte-London G & S! What more need be said? A lot, come to think of it. "Princess Ida" is

A lot, come to think of it. For the solution of the solution o in it. Why does this so often happen? There's no accounting for the opera stage.

But LP, as we all know, makes up for these oddiries and caprices of popularity and there's now no excuse whatsoever for you to avoid the very best Gilbert & Sullivan of all. Come and get it. Indeed—and this is also the usual thing in

Indeed—and this is his of the usual thing in such cases—this strikes me as a particularly intense and able performance by the famous D'Oyly Cartes, as though it were a relief to do this less-common opera. for a big change, instead of endless Mikados and Pirates and Pinafores, ad inf. The company seems to rise manipulate to the manifest superjoiting of unanimously to the manifest superiorities of this music in many a spot and the results are

this music in many a spot and the results are splendid, no less. The recording is splendid, too, big, fat, round, realistic, undistorted, with marveleous presence. Listen to the beginning of Act 11, for example, with the chorus of females at the female actidency of learning commanded by the redoubtable heroine. Princess ida her-oif the holes can blueb with schore io.

by the reductable herois. I theses to a result in the set of the s

Steel Band Clash. (Music for steel band from Antigua, recorded on location). Cook 1040

Sequel to Cook's earlier "Brute Force" disc, that one named after one of the oil drum

Perfection!



with PUSHBUTTON CONTROL and the "MAGIC WAND" SPINDLE

2 Precision Instruments in ONE: (1) PUSHBUTTON AUTOMATIC RECORD CHANGER (2) PUSHBUTTON MANUAL RECORD PLAYER

Perfection




MIRAPHON XM-110A

Manual Record Player TRANSCRIPTION-QUALITY PERFORMANCE For those who want professional quality at low cost!

he new

...and now

Cartridge



A NEW ADVANCE IN CARTRIDGE DESIGN AND PERFORMANCE THAT BRINGS OUT THE BEST IN ANY HI-FI SYSTEM!

Never a cartridge more sensitive than the New MIRATWIN ... never a cartridge easier to use! The craftsmanship that painstakingly produced the world-renowned Miracord XA-100 and Miraphon XM-110A has developed the cartridge that faithfully and minutely imparts all the rich, full tones of today's recordings!

The MIRATWIN is a variable reluctance magnetic cartridge, for both LP and standard recordings, of extremely high quality, manufactured under precise quality control conditions. It consists of two completely independent and non-reacting movements, mounted back to back in a turnover mount. Since both styli, 1 mil. for LP, 3 mil. for 78 rpm, have no mechanical connection, the stylus in use is unaffected by the other. The result is a small, compact unit, which together with a stylus force of only 5 to 8 grams, guarantees a minimum of record wear!

THESE OUTSTANDING MIRATWIN FEATURES GUARANTEE COMPLETE MUSICAL SATISFACTION:

★ RESPONSE: Under average home conditions, the MIRATWIN delivers an amazing response of within 2 db from 30 to over 18,500 cycles at 33^{1/3} rpm, and within 4 db to 22,500 cycles at 78 rpm. Equally outstanding is the freedom from resonant peaks throughout the entire range — a character-istic maintained even when the Cartridge works into unusually high load capacitances. These features, combined with superb internat damping. produce unsurpassed transient response!

- ★ OUTPUT: The Cartridge output at 1.000 cycles per second is 55mv for $33^{1/3}$ rpm and 45mv for 78 rpm at a recorded velocity of 10 cm/sec. The MIRATWIN yields a great improvement in signal-to-noise ratio. TOISTORTION: One of the lowest ever achieved in
- wide-range cartridges!
- ★ HUM: High output actually produces a 6 to 10db improvement in hum ratio of associated amplifiers!

- ★ MAGNETIC PULL: Will not attract even the smallest iron filings! The difference in needle pressure with magnetic or non-magnetic turntables is virtually unmeasurable.
- TRACKING: Perfect tracking of very high amplitude peaks at all speeds. The position of the stylus is such that tracking angle remains optimum when the MIRATWIN replaces other cartridges. Slotted holes permit stylus adjustment.
- ★ NEEDLE CHATTER: Completely negligible ... probably the lowest ever achieved! Also, the freedom from peaks and the smooth response, along with the extremely wide range, results in an unprecedented low scratch level, even from old recordings.
- ★ MOUNTING: Unusually simple. ... the Cartridge is removable from the mount without tools, making mounting screws instantly accessible.

- **★** STURDINESS: Design and construction gives high immunity aganist damage and shock.
- THE EASIEST STYLUS REPLACEMENT + PLUS YOU'VE EVER SEEN .. Good reasons why an independent testing laboratory stated that the New MIRATWIN "EXCEEDS ITS OWN SPECIFICATIONS"!

MIRATWIN Turnover Cartridge with MST-2D Sapphire Stylus for Standard and Diamond Stylus for Microgroove \$45.00 MST-2A --- MIRATWIN Turnover Cartridge with 2 \$22.50 Sapphire Styli

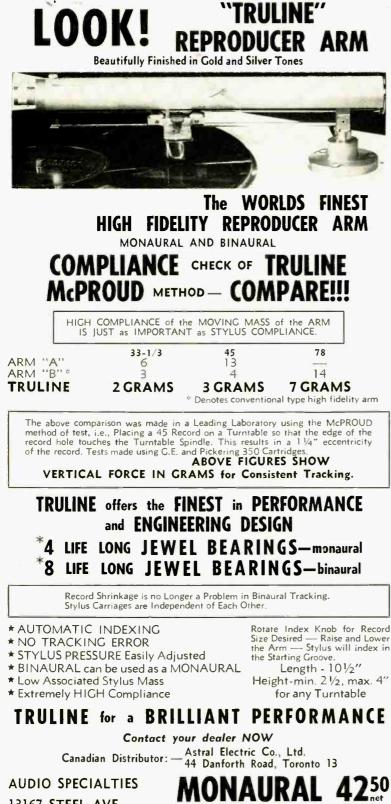
The New MIRATWIN Cartridge is now available at high fidelity dealers everywhere. Once you've heard it in use, we know you'll agree there's never been a cartridge like the MIRATWIN!



AUDIOGERSH CORPORATION EXCLUSIVE DISTRIBUTORS IN THE U. S, FOR ELAC RECORD PLAYERS

23 Park Place, New York 7, N.Y. WOrth 4-8585

In Canada: ATLAS RADIO CORP., Lid., TORONTO, CANADA



AUDIO SPECIALTIES 13167 STEEL AVE. DETROIT 27, MICH.

The finest small-chorus recording I've heard, and the instrumental interludes are as good, in their way. The singing is up to the usual warm, modest but highly professional Trapp standards.

Monteverdi and Marenzio: Madrigals on texts from "Il Pastor Fido". The Golden Westminster WLE 105 (1) Age Singers.

bands, which also plays here. A fine hi-fl rec-ord and there's reasonable variety, too, even for outside ears. Cook's "15 kc crickets," under somebody's West Indies porch, are nearer 8000 cps, 1'd say, but they do add an evotic touch of realism. Not as much singing in this as in the previous disc much singing

in this as in the previous disc. Note that the record is pressed by the new

powdered vinyl Microfusion process. It sounds it-super hi-fl and with superb surfaces. Folk Songs with the Trapp Family Singers.

Here is the familiar Trapp format-groups

Here is the familiar Trapp format—groups of Austrian songs, instrumental yolds, spliced with a sonata or suite or two for recorders and harpsichord; this is the latest in a con-siderable series of records. It's memorable, though, first because it may be the Trapps' last disc. (according to hearsay, they are dis-banding) and secondly because of its extra-ordinarily fine recording.

The small choir of voices is so ultra-real-istic that you can virtually pick out each per-

son and place him or her in the imaginative ensemble. Old friends will quickly spot an un-

familiar voice or two in the current group, and can almost name the others, one by one.

Decca DL 9793

Dr. Franz Wasner, conductor.

Here are parallel madrigal settings of the same texts by two famous composers of the turn of the 16th century in Italy, Marenzio in the earlier style, Monteverdi already, in his highly original way, tending towards in-strumental music and operatic drama. A most interesting comparison, with good notes to point in the listening. point up the listening.

point up the listening. The Golden Age group is British, conducted by its first soprano whose voice is one of those incredibly high boy-soprano instruments that one finds only in British hidy singers. In-deed, this group sings at a higher pitch level than I would have imagined possible in this day of big, operatic vocal production. An extraordinary sound, almost vibrato-free. Only complaint: as is often the case in British singing, the Italian diction is something less than crisp. than crisp.

Tuskegee Institute Choir. Spirituals. Conducted by W. L. Dawson.

Westminster WM 18080

Reviewing this disc is a matter of descrip-tion; this choir is one of the best there is of its type, and the only question is—do you like this music?

The spirituals, in this form, are made into fancy choral arrangements with humming. solo voices, etc., effects not far from those of the well known Fred Waring ensembles. The the weir known Fred waring ensembles. The performance is highly perfected, polished, bal-anced, the voices are superb as might be ex-pected and the singing—given such fancy stuff—is quite spontaneously emphatic. So, if you like arranged spirituals, this is for you, but definitive hut definitely.

If you prefer "authentic" negro folk music, in the simpler and less artful ways, then look elsewhere. This is hardly rough-hewn primitivism. Lead Belly probably wouldn't even recognize the tunes.

Old Possum's Book of Practical Cats. (Six poems by T. S. Eliot). Musical setting by Alan Rawshorne; Robert Donat, speaker, Philharmonia Orch., Rawshorne.

Angel 30002

This is the kind of title that makes one sit up, especially if one is a cat-lover. (Or maybe a cat-hater.) As one of the former. I sat up. I'd love to own me a real practical cat. Well!... There's a lot more than a passel of cats here. First, a great, big, hi-fi overture, that'll titllate your monster speaker very

BINAURAL 4950

ndeely, cats or no cats. Nicely dry, expressive modern stuff, pleasant and appropriately un-important for all its noise, with a faintly 1920's sound—but more of this in a moment. Then, after a panse, starts loem No. 1, about naming cats, three names for each one form the starts do noise and are its of

about naming cats, three names for each one of 'en, Rhymed stuff, this, and against it if say that advisedly) there is more music for the big orchestra. The two interfere a bit— bonat has to read pretty hold to be heard. No

It plays like a six-sided symphony while bonat reads of cats and cats and cats. And, The end, it suddenly has occurred to ne that this piece, with all its non-fading, non-brekground, accompanying music, has only one other counterpart in the field. That, unexperiedly, is a piece all of thirty old years (d, right out of the Twentles, It, too, had sing song rhymes read *against*, rather than crcr a sunzzy, with musical score. (That was lefore radio backgrounds.) In that piece, too, the speaker finds the going a bit tough against the constant musical competition, and In it, too, the listener rather wishes, after awhile, too, the listener rather wishes, after awhile, that he could hear each getion apart. Verses without all that musical distraction—or nansic without the droning voice to gum it up? The name? "Facade," by William Walton, with text by Edith Sitwell, and you'll find six different joily LP versions of it in the catalogue. Four of them, note well, are with-ent works.

cut words.

cut words. By all means, if you like cats, try this prac-tical little disc for size (10") on your cat-like instincts. And, if you are enterprising, get the companion London recording of "Parende," too, with the rancous-twenties verse spoken by Edith Sitwell herself and Peter Pears, (London LL 1133.) It's really a better work, the of no cuts. cats or no cats.

Songs I Taught my Mother. Charlotte Rae; John Strauss and his Baroque Bearcats. Vanguard VRS 9004

Maybe somebody's sides will split over these Maybe somebody's sides will split over these dittles. Mine are still in one piece. The allu-sion, in case your music appreciation is behind time, is to "Songs my Mother Taught Me", a singular song, if I remember rightly (i.e., net [lurnl), by Dvorak, out of his Gypsy Songs, and a lovely item, too, which you would recognize in an instant If I hummed it to you,

Anyway, Miss Rne's "silly, sinful, & satirie" songs may be splittingly funny but they're splittingly munusical to my car, as well. She's not even the kind of imp or pixie (as the notes suggest) that I'd like to bring home to meet

mother. Try for yourself, if you like party enter-tainment records. I could be wrong--very wroug.

The Theory of Classical Greek Music. Fritz A. Kuttner, J. Murray Barbour; Robert Conant, harpsichord.


Musurgia Records (1A)

Don't be misled by that "harpsichord" list-ing into expecting music on this record. There is none, excepting for a Couple of very ancient Greek hymus, played in their original scales. They sound dreadfully out of time to our ears. The rest of the record is entirely scales and intervals—"example 29" intoned tv a low-fl voice, followed by deliberately spaced harpsichord notes of various degrees of out-of-tunedness. This goes on for almost a hour.

cf out-of-tunedness. This goes on for almost a hour. What is it? A highly concentrated musico-logical study, for the first time with actual illustrations, of the tonal theories of the Greek writers. It is doubtless a very im-jortant work and I know that music librarles all over the country will want the record and its successors. its successors.

I am well aware that the old Greeks wrought mathematical miracles in their exact determinations of scales, tones, sound-vibra-tions. Modern theory of all sorts is really





G-E "GOLDEN TREASURE" CARTRIDGE with new Clip-In-Tip Diamond Stylus brings you front row fidelity—at home

EVERY NOTE of music from the sonorous bass viol to the tinkle of the triangle is reproduced with stunning clarity by the "Golden Treasure" Cartridge, Long-lasting G-E diamond styli* reduce wear on record grooves to make records last longer. sound better, General Electric is the choice of audio experts, professional broadcasters, home music lovers everywhere.

Only General Electric has the exclusive Clip-In-Tip design that makes stylus re-



rotation of the Clip-In-Tip stylus. . .

placement so easy. With Clip-In-Tip, anyone can replace a G-E stylus instantly. Now it's easy to use good styli all the time-and protect your records, too.

When buying a new cartridge, or replacing a worn-out stylus-be sure you msist on the genuine G-E. See your hi-fi dealer for a demonstration. General Electric Co., Special Products, TV Dept., Section R4436, Electronics Park, Syracuse. New York.

*G-E supplies available at lower cost.



:T'S EASY! Raise the tone arm to permit free IT'S QUICK! W'orn stylus slides out-new stylus clips in. That's all you have to do!



Listening quality is everything!

Impartial Lab reports on the new Audak Hi-Q7 magnetic cartridge:

A leading recording studio:

"Because readings showed an amazing total lack of distortion, check tests were repeated 3 times."

Consumer sheet: "Good frequency and transient response. Practically no high frequency distortion. Low intermodulation distortion." Ideal as these reports



are, they belong in the Lab. Listening quality is everything - and the new Audax Hi-Q7 has it to a degree not equalled by any other pickup. But — HEAR it yourself . . . there is no other way!



NEW COMPASS-PIVOTED ARM

Universally acknowledged as the most efficient arm-barring none. No restraint, No frontal oscillations. No springs. No fatigue. Highest tracing efficiency. Equipped for stylus-pressure adjustment . . . (New adapter makes this superb Audax arm usable with practically all cartridges.)



STYLUS-BALANCE

" . . . this really works . . ." Canby

With the scales and gauges available heretofore, it has been impossible to check stylus-pressure closer than 2 or 3 gramsthat is 50% off-correct. This means de-formation of groove-walls, echoes, ghosts and other distortion. Stroboscope-like, STYLUS-BALANCE accurately indicates correctness or incorrectness of stylus-pressure. Precision-calibrated like a pharma-cist's balance. Works with any arm or cartridge. Gold Finish. **Net \$4.80** (add 25¢ if shipped from N. Y.)

FREE copy of \$1.00, 22-page, 1956 reference guide, "ELEC-TRONIC PHONO FACTS" — by pioneer Maximilian Weil — at your dealer, or write us.

AUDAK COMPANY 500 Fifth Ave., dept. A, New York 36 Fine audio-electronic apparatus over 30 years based on their work. I know, too, that the problems of scale pitch that were solved variously by these gentry are for the most part eternal problems of music itself, that still must be coped with in spite of our con-venient (and out-of-tune) tempered scale. But, als, with the best will in the world I find this material not only audibly unendura-ble beyond a band one two, but also just blab

I find this material not only audibly unendura-ble, beyond a band or two, but also just plain boring. And I can tell you why, very reason-ably. Perhaps my reason has a bit to do with the difference—so often pointed out—between musicians and musicologists. The trouble with all of these subtly different sound illustrations is that they aren't music. And so my musical ear simply can't get hold of them in any ear simply can't get hold of them in any intelligible way. Now I have a pretty good ear, by repute. I

based on their work. I know, too, that the

am acutely aware of right and wrong pitch in all music, and especially in choral and string music that is often free of tempered pitch, and in older music that cannot even be performed with tempered pitch. I've sung it, have conducted it. But these non-musical pitch sounds, here, just leave my ear con-fused. Either they all sound alike (all subtly out of tune and unpleasant) or all unlike but equally unpleasant) equally unpleasant.

equally unpleasant. The reason is this. Music is dynamic. It is sound in motion, through time. Musical pitch means next to nothing unless it moves—is a part of a moving sound-pattern. Stop the sound, isolate single tones and forget the context—and they are no longer music nor do they make much sense. Pitch to my ear, to be musical, must move—always. And here are dozens and dozens of earch thebes and are dozens and dozens of exact pitches and pitch relationships, virtually every one musi-cally lifeless, completely static. The simplest comparison I can think of

is that of a tape recorder. The mind and the eye can analyze a stopped tape recording for its sound constituency. But the ear cannot. The very instant the tape stops it loses every vestige of sound-sense. That's what I mean by dynamic.

New York Foundling Hospital Benefit Concert. Solos, Mozart Choral Society, Boys' Choir. Impresario A-5137

This isn't for sale but if you want to help foundlings you may have one for a \$5 dona-tion. Speaking of pitch... this one features a more or less amateur concert (maybe all-amateur, for all I know) in which the sense of dynamic pitch—see above—is so ex-crucialingly twisted and warped that you'll howl with horror or laugh with gies! Really a quilte amusing concert; everybody is so sincere and works so hard—and so out of tune. It's just that amateur events like this don't often get on LP records and the sensa-tion is, to say the least, odd. Add this to your Mme. Jenkins records (remember her?) and do the foundlings a good turn. Address: N. Y. Foundling Hosp., 175 E. 68th St. New York 21, N. Y., Rt. kev. Msgr. J. Reilly. This isn't for sale but if you want to help

J. Reilly.

Arlene Francis presents Music Appreciation for the Home. Camden CAL 256

Good homebody Arlene Francis (she's seen Good homebody Arlene Francis (she's seen in almost every home) here gives two lengthy and mellifluous lectures upon-guess what-the Unfinished Symphony and the Nutcracker Suite, those old standbys of Great Music for the Beginner. There are a few-not very many -musical Illustrations here and there, pre-summbly (by the sound) from Camden re-isance. issues.

issues. Oddly enough, Miss Francis' talks are quite well done up and interesting in their back-ground subject material, though there isn't much room left for the music. (That might prove too heavy for long listening.) I don't know whether she wrote them herself, but I can only say that her dulcetly sweet-toned golden TV manner will make almost anybody guite sure that she has a good ghoster. It just sounds that way—overwhelmingly.

SCOUTS' ROUNDUP-ITEMS TO CHECK Mozart: Cosi fan Tutte. Schwarzkopf, Merriman, Panerai, Simoneau, et al. Philhar-

monia Orch., Chorus, von Karajan. Angel 3522C (3)

I tried some of this, then turned it over to Scout #2 without comment. We agree. "The whole job is done lovingly and beautifully, and who's more beautiful than Schwarz-kopf—but they're doing the wrong opera." She and Nan Merrhuan "sound like the female duets from 'Rosenkavalier'." Exactly.

Though Austrian, this is an Italian opera all over. These serious, modern-day Austrians simply do not get the hrittle, gay, tongue-wagsing spirit of it. Not really very good.

Mozart: Die Entfuehrung aus dem Serial (Abduction from the Seraglio), K. 384. Soloists, RIAS Symphony and Chorus, Fricsay. Decca DX 133 (2)

This rip-roaring mock-Turkish opera farce In the running mock-furning opera furce of Mozart's gets a "sweet" production, nu-sically, here. "quite delicious"—which is not exactly my idea of its robustious qualities. But Scout #2 goes on to say that the spoken dialogue seems to be curtailed and he misses it strongly—too much music, without proper breaks and contrasts

This is a very valid point. Mozart (as other opera composers who mix music and dialogue) calculated his pace and timing rather more carefully than some people imagine who think the dialogue is corny and dispensable. It isn't, really, even when you can't understand it. Necessary contrast.

Necessary contrast. The older London recording (XLLA-3) which I found absolutely delightful, has three records to this job's two. I suspect a part of the difference is in the removed dialogue, though I can't check at the moment. And by the way-this dialogue is awfully funny, in a Katzenjammer kids sort of style. I'd gladly pay the difference for it.

Tchaikowsky: Symphony #6 ("Pathé-tique"). Philh. Symphony of London, Rodzinski. Westminster WN 18048

I tried this first, then sent it on to Scout #1 to see what would happen. He feels that Rodzinski (ex-N. Y. Philliarmonic) has long been one of the finest interpreters of the work; this version is generally like his older recording made in New York, now on Entré though the first theme is slowed down, the finale louder.

He thinks the third movement, in both, is Ite thinks the third movement, in both, is the finest concept of that music on records, and I agree with him. I found the scherzo-style music extraordinarily interesting here. But the beginning of the work drags along in the strangest way, oddly bottled up in it-self; there is a curious inability to get going, to "let go," which is doubly curious in the light of the emotional shambles that we so often here in them emergence The recorded sound bothers me. It is "hi-fi"

of course, but in a rather special manner; the strings are very remote, the brass painthe strings are very remote, the brass pain-fully near at hand, a very poor musical bal-ance which we hope was not purposeful, for hier f. It's decidedly possible that the odd musical effect of the opening parks—for strings—is entirely the fault of the engineer-ing department; for it is when the brass finally appears, triumphant, that this record-ing really gets going.

Janaček: Concertino; Mladi. Phila. Woodwind Quintet, Rud. Firkusny, pf., Leon Lester, bass clar. Columbia ML 4995

I tossed this one to Scout #1 because he is gone on Janáček, who was a Czech composer who lived a long life and did much intense writing, quite modern in his old age, up to

writing, quite modern in his old age, up to his death in 1928. "Incredibly fresh, daring". ... white-hot Intensity ... luxurious, folkish modalities ... stunningly recorded". I seem to have hit the mark! He loves it. I think you'll find Janáček a mild and "folkish" modern, quite easy to take; I wasn't that enthusiastic last time I heard him. but then, I have a lot of music on my mind. Scout #1 suggests a look-see-listen to Westminster's more "biting" Concertino, with the Baryilli group, while you're at it. Concertino, vou're at it.

NEW LITERATURE

• Electro-Voice, Inc., Buchanan Mich., is publishing a new "Guide to High-Fidelity Loudspeaker Systems." It gives details about integrated 2. 3-, and 4-way speaker systems, and acoustically-designed furniure-styled enclosures to suit the individual budget and esthetic taste. Also included is information about Electro-Voice do-it-yourself hi-fl enclosure kits. Of particular importance to music lovers is a speaker system for fullest enjoyment of in-fl music reproduction. Your request for a copy must include twenty-five cents (3.25) to cover handling and postage. Specify that you want Catalog No. 117. M-1

• Terminal Radio Corp., 85 Cortlandt St., New York 7, N. Y., offers a storehouse of worthwhile information for the music lover, hobbyist and professional audio englneer in its "1956 High Fidelity Guide," 132-page catalog of audio equipment. The booklet illustrates and describes Terminal's complete selection of hi-fn phono equipment, tuners, amplifiers, speakers, cabinets and tape recorders. Also included are microphones and public-address equipment. Consumer net prices are given for all items. A free copy will be mailed on written request. M-2

• Cabinart, 99 N. 11th St., Broklyn 11, N. Y., in what is possibly the most comlished, lists and illustrates the company's entire 1956 line of equipment cabinets, cabinet kits, speaker enclosures and enclosure kits, multi-unit speaker systems, and furniture hardware and accessories for the sound enthusiast. New products for 1956 include thirteen cabinet and speaker-enclosure kits, all in birch- or mhite-pine veneered plywood. Ten of these are matching and modular, and are decabinet offers will-storage-cabinet series. Cabinart offers will-storage-cabinet series, are shown throughout the 31-page 2-color catalog. Copy will be mailed free mrequest. M-3

• University Londspeakers, Inc., 80 S. Kensico Ave., White Plains, N. Y., now has available an informative and interesting brochure describing the new do-it-yourself kits for high-fidelity speaker enclosures embracing University's exclusive Decor-Coustic design. The booklet illustrates the features of University's new "Kwikis," easy-to-put-together kits of cornerlesscorner enclosures which incorporate the best features of horn loading, phase inversion, and direct radiation. Also included is the utility model, in unfinished fir, of the "Classic" deluxe 3-way speaker system. A coby of the brochure may be obtained without clarge by directing your request to Dept. LAS at the address shown above. M-4

M-4 • Tube Division, Radio Corporation of America, Harrison, N. J., has just brought out a completely-revised edition of its "Introchangeability Directory of Industrial-Type Electron Tubes." This 16-page booklet lists 2000 type designations of 26 different manufacturers arranged in alphaberged in the listings are power tubes, rectifiers, phototubes, camera tubes, and receiving-type tubes for industry and ecotifiers, phototubes, camera tubes, and receiving-type tubes for industry and at twenty cents (\$0.20) per copy and may be obtained from RCA tube distributors or by writing to Commercial Engineering Department in care of the address shown above. M-5

above. M-5 • Minnesota Mining and Manufacturing Go., 900 Fauquier St., St. Paul 6, Minn. has just published Bulletin No. 31 of the popumagnetic tape. And the series covering the effect of coating thickness on the frequency rephonse of magnetic tape. The three-page paper. Illustrated by four charts, is intended for broadcast engineers, electronics specialists, and amateur technicians intersited in magnetic recording. In the technical discussion, the effects of bias and audio recording currents on high- and lowfrequency response on tapes with coatings of various depths are outlined, with particular reference to specific "Scotch" brand tapes. The method of determining optimum conditions is given, and effects of variance from these conditions are shown. The bulletin is available on request from the company. M-6

AUDIO • MARCH, 1956

IS IS IS

ASSOCIATE

LP312 12" LOUOSPEAKER NET: \$49.50

World Famous Quality

SPEAKERS . TWEETERS . COMPONENTS

When you select a loudspeaker, your ear is the final judge. After you have read the manufacturer's claims and specifications, you listen. ... Then you choose the speaker which gives you the greatest musical satisfaction.

That is why, in a short time, Lorenz Wide-Range Speakers have won unqualified approval. No other speakers seem to please so many people, both critic and layman alike. It is a new listening experience, proudly evolved out of 75 years of traditional Lorenz craftsmanship and research.

Visit your high fidelity dealer soon. You'll hear why, when choosing a loudspeaker, most people who listen to Lorenz, buy Lorenz!

Built for Quality - Amazingly low in price - Write for Catalog



NEW PRODUCTS

• Dyna High-Power Output Transformer. Guaranteed to have a frequency response of 6 to 60,000 cps within ± 1 db, the Model A-430 its the first in a series of Dyna high-fidelity output transformers which patents are pending. The A-430 matches Type 6550 or 66A7/EL-34 tubes in circuit configurations furnishing from 50 to 100 watts. It is recommended for use in building Williamson-type amplifiers with 50watt output using either of these tube




types. Undistorted power-handling capacity is 50 watts from 20 to 20,000 cps, and 100 watts from 30 to 15,000 cps. The transformer has excellent square-wave transmission at all audio frequencies, and its phase characteristics permit substantial feedback without inducing amplifier instability. Complete data on the Dynaco A-430 and circuitry for converting Williamson-type amplifiers to high power are available on request from Dyna Company, 5142 Master St., Philadelphia 31, Penn. **M9**

• Miratwin Magnetic Turnover Cartridge. Consisting of two completely independent and non-reacting movements mounted back-to-back in a turnover mount, the new Miratwin cartridge is the latest component in the extensive line of hi-f. gear distributed in the U.S. by Audiogersh Corporation, 23 Park Place, New York 7, N.Y. Frequency response of the Miratwin is from 30 to 18,500 cps within ± 2 db. Recommended stylus pressure is 6 to 8 grams. Exceptionally high output of approximately 50 mv at a stylus velocity of



10 cm/sec. at 1000 cps results in remarkably high signal-to-holse ratio. External magnetic pull has been eliminated to such a degree that the difference in siylus pressure with ferrous and non-ferrous turntables is virtually unmeasureable. Styli may be replaced instantly without the use of tools. Hum factor is inconsequential. Available with either dual-sapphire or diamond and sapphire styli, the Miratwin cartridge is designed for mounting in any standard tone arm. Catalog sheet will be mailed upon request. **26-10** • Tiny Speaker-Microphone. "Mini-Mike" is a low-cost miniature dynamic speakermicrophone which can be mounted in the housing of dictating machines, portable



transceivers, and other electronic devices requiring transmitting-receiving units. It weights only 1/3 ounces and is housed in a case made of steel and plastic. Dimensions are $1 \times 1 \times \frac{\pi}{4}$ ins. Available as an accessory is a miniature transformer for matching the Mini-Mike to grid circuits. Sensitivity of the microphone with transformer is 52 db below 1 volt/dyne/sq. cm. As a speaker the unit will deliver 120 db with power input of 10 mw. Nominal impedance is 10 ohns. Further information will be furnished on request by Telex, Inc. Telex Park, St. Paul 1, Minn. **M-11**

• Capps Hot-Stylus Unit. Quality of disc masters for microgroove records is greatly improved over that obtained with coldstylus cutting when cutting is done with a stylus heated by the new Capps hotstylus adapter unit, models of which are available for all standard disc recorders and cutting lathes. The unit consists of a small lightweight stylus terminal block



which fastens to the cutting head of the recorder, and a control panel. The terminal block features a unique quick-disconnect feature for ease in changing styli. The control panel includes stylus-heat control, pilot lamp, on-off switch, and a meter for precise heater-current indication. The unit operates from a standard 117-volt 60-cycle a.c. line. Capps and Company, Inc. 20 Addison Place, Valley Stream, N. Y. M-12

• Eye-Saving Slide Rule. Design engineers and college students will welcome this new slide rule recently introduced by Pickett & Eckel, Inc., 109 S. Fremont Ave., Alhambra, Calif. Scales are tinted in green-yellow to coincide with the optimum sight point of the spectrum, thus cutting

in the THE IS the superior and the

eyestrain, blurring, and errors in reading calibrations. Non-corrosive, non-rusting metal frame construction eliminates warping, swelling, and binding. The rule is available in 6- and 10-in. Trig, Log-Log and standard models, or in models made to special order. Free catalog on request. $\underline{x}=13$ • Knight Tuner-Amplifier. Aptly named the Uni-Fi, this new low-cost combination features unified design to achieve excellent hi-f performance in compact form. It has a full set of controls and combines an FM-AM tuner, a magnetic preamp and a 10-watt power amplifier on a single chassis. Frequency response of the amplifier is 20 to 20,000 cps within ± 0.5 db. FM tuner sensitivity is 8 microvolts for 30 db quieting. In addition to an input for



a record player, an auxiliary input is provided for use with a TV receiver or a tape recorder. Included among the controls are separate bass and treble adjustments, loudness control, and a three-position record compensator. The Uni-Fi is housed in an attractive cork-grained metal cabinet with brushed brass panel. Complete technical specifications will be supplied by Allied Radio Corporation, 100 N. Western Ave., Chicago 80, 111. M-14

• Racon Pneumatic-Damped 15-Inch Speaker. A new principle in cone suspension which employs pneumatic damping to afford long excursion and unusually low resonant frequency, is incorporated in the new "Hi-C" speaker recently introduced by Racon Electric Co., Inc., 1261 Broadway, New York I, N. Y. The unique suspension, for which patent has been applied, results in practically a "free-edge" come having great flexibility without encountering mechanical restraints. A special cellular plastic malerial is used between the cone edge and the supporting



basket. This material is composed of millions of microscopic cells which are randomly interconnected so that the degree of damping due to stiffening of air within the cells depends upon the amplitude of cone motion. At large amplitudes, such as at resonance and at low frequencies, the damping mechanism is self-contained and is not affected by enclosure characteristics, the Hi-C may be substituted for an existing speaker in one's present cabinet with corresponding improvement in addo performance. The Hi-C line is available at upresent in three 15-in models, a woofer, a dual cone, and the trlaxial Model 15-HTX which is illustrated. **M**-15

AUDIO • MARCH, 1956





Built-in metered operational adjustment. Output transformer with low leakage reactance and high flux-handling capability. New type-6CA7 output tubes are more efficient and distortion-free. Variable damping from separate 4.8 and 16 ohm outputs. Oil input-filter capacitor, long-life telephone-quality electrolytic condensers, termingl-hoged construction. \$1,2000 \$18900 terminal-board construction



Self-powered. 7 Inputs. Input selector, loudness compensation, volume, bass, cutoff filter, treble, turnover, rolloff, and power an-off controls. Low and high-impedance outputs. 3 switched AC power outlets. Response ±1 db, 20-40,000 cps. 1%, maximum intermadulation distortion at 15 volts output. 4 microvolus equivalent maximum open-circuit naise at first phono grid. \$16200



Widely admired for its natural sound, the Hi-Q7 features extremely high lateral and vertical compliance, 20-15,000 cps frequency response, an ingenious turnaver arrangement with two individually replaceable styli in a single head, and superb overall listening quality. It comes with one near-infinite compliance "Chromatic" diamond micrograve stylus and one micro or standard-groove sapphire stylus. \$4770 Hi-Q7 Cartridge 19.20

Compass-pivoted tone arm - HF-12 (up to 12" disc) HF-16 (up to 16" disc)



Reproduces the range from 500 cycles to beyond the limit of audibility with unprecedented smoothness. Eliminates all caloration and distortion at the reproduced sound to a degree not possible with conventional electro-dynamic "tweeters" of either the cane or the compression type. The ultimate in foithful sound reproduction when used \$180.00 ultimate in faithful sound reproduct with a woofer of comparable quality. \$18400



\$18995 Complete with tubes Everything worthwhile in high-fidelity equipment is IN STOCK at Harvey's -- our demonstration facilities are second to none! Orders shipped same day received. TIME PAYMENT PLAN AVAILABLE . TRADE-INS ACCEPTED Prices are net, F.O.B. N.Y.C. - subject to change without notice.



AMPEX 350 **Tape Recorder**

One of the finest professional tape recorders in the world. New 30° slant on top plate and revised controls assure increased ease and convenience of operation. Available either with 15 and 7 1/2 ips tape speeds or with 71/2 and 3¾ ips. Frequency response to

15,000 cycles even at 7 1/2 ips. Over 60 db signal-to-noise ratio at both 15 and 7 1/2 ips. Flutter and wow under 0.2% at 15 ips and under 0.25% at 71/2 ips. Also available in stereophonic models at increased cost. \$131500 Model 350-C console recorder (illustrated). 1293.00 Model 350-P portable recorder.

Model 350-R rack-type recorder (less rack) 1205.00

HARVEY carries a complete line of pre-recorded tapes, blank recording tape, tape accessories, blank recording discs, and recording styli.





Built to professional standards, the new MICRO turntable unit features a unique and ingenious floating drive system which provides complete acoustical and mechanical decoupling between motor, base and turntable for flowlessly smooth and silent performance. The exclusive MICRO shift makes possible instant selection of any of 3 speeds while the turntable is operating, without damage to the drive mechanism. \$5950 Complete

MICRO 12, with 13" x 14" heavy-gouge steel base and MICROMATIC Shift. 74.50 MICRO 12H, some with hysteresis synchronous motor 119.50



A wide-range, unidirectional microphone with a single maving element and featuring unusually high front-to-back discrimination. Frequency response is uniform from 50 to 13,000 cycles. The output impedance is 50 ohms with internal provision for easily adjusting to 150 or 250 ohms. Output is -57 db (Ref. 0 db = 1 mw/10 dynes/cm2).

The Model 666 is ideal for TV, radio, recording and other applications calling for high quality, and can be used with boom, floor and table stands, and other microphane maunts. Weighs only 11 ozs.

\$14700 Model 366 — Boom Shock-Mount Model 420 — Toble Stand 24.00




• Fairchild Power Amplifier. Although it is designed to deliver 75 watts continuously, the new Model 255 amplifier is conservatively rated at 65 watts with intermodulation less than 0.5 per cent. Extremely compact, the unit measures only 12^{12} , x.7 ins. Its weight, however, is 32 los, even with the use of grain-oriented laminations in the massive output transformer. The 275 will not oscillate nor will it change over-all gain at any setting of the damping control, which is adjustable from 0.1 to 10. Taps are provided on the primary of the power transformer to permit full power output at any line voltage from 105 to 125. Also included are readily accessible adjustments for dynamic balance of the 6550 output tubes, bias adjustment, d.c. plate-enricent balance, and master gain control. Input signal required for full rated output is 0.8 volt rms. Out-



put impedances are 4, 8, and 16 ohms Styled by Raymond Loewy Associates, the 275 matches other Fairenbild high-fidelity equipment. Fairenbild Recording Equipment Company, 151th St. at 7th Ave., Whitestone, N. Y. \mathbf{M} -16

• Stentorian Extended-Range 12-Inch Speaker, Utilizing a cambric cone as in other Stentorian speakers, the design of




the new Model HP-1214 also incorporates six stabilizing discs of long-stephe fibre which are impregnated into the front of the cone to improve mid-register response, particularly in the 1000-3000 eps range. Lass resonance is 20 eps and ocer-all frequency response is 25 to 14,000 eps. Power rating is 15 watts. Complete information will be supplied on request by Beam Instruments Corp., 350 Fifth Ave., New York 1, N. Y. **M-17**

• Tandberg Two-Speed Tape Recorder. Up to four hours of program material can be needed on a standard 7-in 1200-ft, reel of tape with the new Tandberg Model 2 tape recorder recently introduced into the U. 8. by Reeves Equipment Company, 10 E. 52nd 8t, New York City, N. Y. Operating at speeds of 1% and 3% ips, the unit has frequency response curves within ±2 db from 60 to 1000 cps and from 60 to 7500 cps for the low and high speed, respectively. Wow is below 9.2 per cent. Noise level is down 50 db, Start, stop, forward, and rewind are selected by the proper positioning lock guards against accidental crasure. Speed selection is afforded by a lever which may be adjusted while the recorder is operating when desired. The Tandberg 2 may also be used as a publicaddress system using its own built-in speaker, or an external speaker by means



of an output jack. The Model 2-P is identical with the standard Model 2 except that it contains relays for electrically-operated remote control which is afforded by a plug-in foot pedal. Complete specifications are available on request. **M-18**



DYNAKIT

Mark II

50 WATT POWER AMPLIFIER KIT



BEST IN EVERY WAY

✓ FINEST QUALITY

New circuit designed by David Hafler using the Dynaco A-430 output transformer, sets new performance standards both on the test bench and in listening.

J BEST SOUNDING

Smooth translucent highs and clean unmuddled bass characterize the Dynakit's sound. Listening superiority is due to highly stable circuit with outstanding transient response and distortion reduced to vanishing point.

V HIGHEST POWER

50 watts at less than 1% IM for listening ease. 100 watts peak. Frequency response \pm .5 db 6 cps to 60 kc. Full power available 20 cps to 20 kc within 1 db of 50 watts without exceeding 1% harmonic distortion over this range.

✓ EASIEST TO ASSEMBLE

Uses pre-assembled printed circuit board and simple physical arrangement. Only 9" x 9" x 6-5/8" high without sacrifice of performance, and can be assembled in 3 hours.

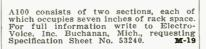
🗸 GREATEST VALUE

\$69.75 complete with all top quality components, included pre-wired printed circuit board, pre-punched chassis, protective cover, and detailed assembly instructions.

Complete specifications and circuitry on this new amplifier kit are available. See your Audio jobber or Electronic Parts Dealer, or write direct.

DYNA COMPANY Dept. A 5142 Master St., Phila. 31, Pa. CIRCLE 59A

• Electro-Voice 100-Watt Professional Amplifier. Intended primarily for high-fidelity wired-music and public-address systems, the new Electro-Voice Model A100 rack-mounting power amplifier offers advanced features and performance char-acteristics at a low cost which makes pos-sible new economy in commercial installa-tions. Frequency response is 20 to 50,000 cps within ±0.5 db and total harmonic distortion is under 0.5 per cent at rated output. Damping factor is adjustable from 0.1 to 10 to permit perfect coupling be-tween the amplifier and the speaker sys-tem. Maximum power available is inde-pendent of the damping factor, remaining constant at all settings of the control. Additional controls include gain, balance, and power on-off. Complement of eight tubes includes four 6550's. Input of 1.25 voit rms is required for full output. Out-put impedances include 4, 8, and 16 ohms unbalanced, 70 voits balanced, with 600 ohms balanced available in chassis. The 16 6 6 is Alaton



• Pilot High-Fidelity Console Emsemble. The new Pilot Model PT-1040 is on AM-FM radio-phonograph which combines several of Pilot's hi-fi components in a



smartly-styled contemporary Console cabinet. Included are the Model AF-825 FM-AM tuner, a new basic Williamson-type 14-watt amplifier, and an exclusive Pilot 3-way 4-speaker system which comprises a woofer, a mid-range speaker in a separate vented enclosure, and two tweeters. The record changer is the Garrard Model RC-80 equipped with a General Electric cartridge with diamond and sapphire styli. Frequency range of the FT-1040 is 50 to 16,000 cps. Controls include a 5-position equalizer, a 6-position function selector, and separate adjustments for treble and bass. Two built-in antennas are incorporated—a ferrite loop stick for AM and a folded dipole for FM. Dimensions are 28% "h x35¼" w x16%"d. Concealed casters permit easy moving. Pilot Radio Corporation, 37-06 36th St., Long Island City 1, N, Y.







to add a



Record Changer

to your HIGH FIDELITY SYSTEM

Write for details - today

DC-1 ROCKBAR CORPORATION 215 Eost 37th St., New York 16, N.Y.	
Pleose send me complete informa- tion about the **two new pre-wired and pre-mounted Colloro RC-54 units designed for reody use.	
Nome	
Address	
City Zone Stote	
CIRCLE 598	1

AUDIO • MARCH, 1956



FM-AM HI-FI TUNER

Here is quality FM (response ± 0.5 db.

20 to 20,000 cps) and improved AM.

both most perfectly realized for finest

reception in a unit only 4" high-at a

very reasonable price. Outstanding fea-

tures: Sensitivity, FM-3 microvolts for 20 db of quieting; AM-5 microvolts

for 1.5 volts output; separate RF stage

on FM and AM; discriminator with

dual limiters; cathode follower with 2 outputs; AFC; flywheel tuning, FM

NEW! HI-FI SOUND FOR TV!

Now, moke your TV i sound "come alive". Just plug the new RAULAND TVS5 Juner into the unit above and enclusive with RAULAND. See it— hear it soon.

1520 Golden Crest

di-pole antenna, etc.

0

AUUU ETC. Edward Tatnall Canby

THAT NEW SPEED

This time it looks as if 16% rpm were going to stick.

No use trotting out all the old laments about how we already have too many speeds and another one is unthinkable. We've been through that before. If 16 rpm has inherent commercial advantages, it'll be sold and that is that.

Columbia was as clever in this as it was in bringing out LP. "16" has been in the in bringing out LP. - 10 has been in the wind for a number of years, but until now it hasn't, so to speak, found anything to ride on. Though some optimists put out four-speed changers awhile back, the 16 records that finally then appeared were something less that a squark, a new type of talking book. Interesting but hardly earth-shaking, and the quality really wasn't very good on them, with standard micro-groove, on the batch I once tried (with an

grove, on the batch I once tried (with an adapter of the ''microverter'' type, put on a 33 table). The clever aspect of the present super small grove 16 is the hiway gambit. Who'd a'thunk it! Somebody with a pretty sharp mind and it might inst pressibly have been a 'thunk it! Somebody with a pretty sharp mind, and it might just possibly have been Goldmark of CBS, who has his fingers in such things. Whoever it was, the idea was a honey, I guess. That is, it was something that would work out practically. 16 rpm in the home? That, my friends, is the biggest question. I don't give two mills if all the cars in the U.S.

if all the cars in the U.S. come with hiway hifi built-in, for 1957. Most cars already have radios and the hifi and record businesses have survived nicely, even though (natch) car radios are "hifi" too, nowadays. Perhaps 16 rpm will succeed in autos, perhaps not. I don't care.

But how about the home? Will we have another speed there?

I fear that we may, because of some fairly irresistible pressures. I haven't even heard the 16's yet, but I know a bit about them, and I opine roughly as follows. Small records that play fabulously long. Much lowered cost per minute of music.

Quality that is remarkably good-remarkably, that is, in view of the size and speed. Not really hifi in the most dignified sense; at best a sort of jiggered up hifi, a reason-ably flat output achieved by a rather large amount of backstage tinkering with special equalizations and what not. Nevertheless quality that could easily come up to the sort of pioneer "thif?" that was so success-ful in Columbia's well known 360 table phonograph. That, too, was rigged and jiggered, not in the records but in the reproduction; but it did represent a legiti-"thome phonograph" sound, and Mr. & Mrs. Public recognized this quickly enough.

There you have the hasic facts. The most important, I'm sure, is the potentially low-ered cost of music on 16. That's the factor

that always upsets ye olde apple carte. I don't at this point know the present prices, nor the potential mass-production prices in the hypothetical future—a very different matter. (Most new gadgets, like the ball point pen, start expensive, then work downwards as production grows.) But my suspicions are that if this 16-rpm record really caught on-in some form or another, in some field or another the price would drop out the bottom of the record market, and no quibblings about hifi either. Who quibbles, really, about that in the mass market? The function of hifi in the mass market is to give the admen something to talk about and the buyers something to dream about.

Nobody, neither the one nor the other, ever gets to the fi itself. But what field, what form? Well, there are already some new four-speed changers announced. Somebody thinks that the big, bulky, clumsy home changer is going to play these dainty little miniatures. Maybe at first—but I don't see that lasting per-manently, the 45 notwithstanding. It would seem to me that the miniature component revolution, now long overdue in the record playing field, might really and at last be playing field, might really and at last be set off by 16—for the record was the last necessarily ''big'' object left in the player mechanism. The turntable and its big rec-ord have determined the system's size. Remember, we've been using miniature cartridges in absurdly big shells for years, the shells still left over from the pre-war period. We've been using big arms too, not only long but generally bulky. also

too, not only long but generally bulky, also too, not only long but generally outky, also pre-war style. The tiny 45 arm, in the origi-nal player, didn't eatch. But that, of course, was with the ''large'' micro-grooves. With 16-rpm grooves, far smaller, the big arm is going to be left in a pretty unstable spot. Just take a look at the hiway hifi arm, counterbalanced (like the Pick-

ering arm) so it won't joggle. Ingenious! (Who was it used to argue with me that the LP record was no good for dancing --the needle would skip; only the big 78 groove would do! Fiddlesticks! Given the right arm, the LP system is far less liable to external jarrings than the older type of heavyweight 78 arrangement. Elementary, my friends, and the new 16-rpm proves it. You could even dance in an express train with it—if you could stand up on the curves.)

Miniaturization of the record, the turntable and the arm assembly will complete the very practical revolution that has been in suspense ever since the small groove and the small cartridge came in together. It could be a vital part of the 16 rpm future.

But—biggest question of all—what will be on the new little records? That is the crux of the matter, in a way, for until the shrewd promoters figure out how to "angle" the 16, how to fill it up for best effect, they will get nowhere. Anything-

AUDIO • MARCH, 1956

Designed for those who appreciate the finest in Hi-Fi reproduction-the very best for less. Features: Full 20 watts

output; response, ± 0.5 db, 20 to 40,000 cps; 6 response curves (compensation for all record types); 5 inputs for complete hi-fi versatility; separate bass, treble controls; contour and volume controls; variable damping control; rumble filter, plus many other deluxe features. In compact cabinet, 4* high.

20-WATT HI-FI AMPLIFIER

HANDSOME "SPACE-SAVER" DESIGN RAULAND matching "Space-Sover" units are decorator-styled in smart char-coal black with marbleized gold finish, control penels in soft bushed brass. No cabinets required—fit beautifully any-where. (Extension shafts available for behind-ponel mount.)



Hear these RAULAND HI-FI units at your dealer's, or write for full details

RAULAND-BORG CORPORATION 3515 W. Addison St., Dept. C. Chicago 18, III.



I have at this point only one fundamental thought. The new discs are too long. Think that one over carefully before you jump on the 16 bandwagon.

Three Beethoven symphonies for a quarter! Well, maybe not that cheap, but who wants three Beethoven symphonies on one record? Three or four records, low-priced, and you've run right through Beethoven. And suppose you want the second movement of Symphony #5, somewhere in the submicroscopic middle of those silky, invisible supermicrogrooves. No hands here! Not of the sort you can see and feel easily.

Suppose it's Mozart. Nothing less than a gigantic potpourri of this and that and the other item would do, to fill up these giant timed discs. Whole programs at a gulp, and not chosen by you, to your taste, either.

Jazz? A whole jukebox full on one record, and you can't push one of those nice red plastic buttons and get the piece you want, either. Background? Ah, there's the real use for a lot of 16 rpns. Music for Everything, from cooking eggs to winding up the cat and putting out the alarn. Music all day from a handful of tiny discs. So, to be serious, I think that the content,

So, to be serious, I think that the content, again, is the big problem on 16. Maybe you can run a very marrow band, shortplay, around the outside of the disc, but in the past this has never failed to make trouble. Logically or no, people always feed gyped when the space on the record isn't filled out. You can always spread the grooves, and that remedy, no doubt, will be widespread on 16, thereby undoing systematically a good part of the work that was done in cramming in so many grooves in such a small space. But with so much—so very much—space to cover, in terms of time, even this remedy, groove-spreading, isn't going to help much.

What happens if records are too cheap? What happens if you can get too much music for your money, on too little space? More than you want and, worse, a lot that maybe you don't want at all? That's to be seen, if and when 16-rpm invades the home.

IDEAS IN THE MAIL BAG

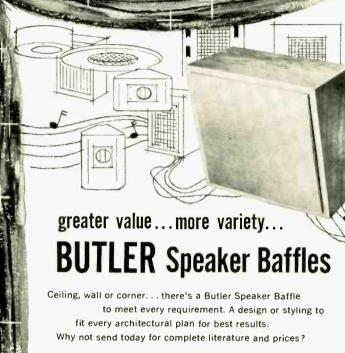
Week in and week out, I set aside a trickle of letters into a special file marked IDEAS. These are letters I've found particularly interesting or informative, or letters which have set off some chain reaction in me that is likely to spill over into print sooner or later. Generally I tend to answer these and then put them out of mind, or glance at them later just to remind myself of the subject matter. My hard-working subconscious gets around eventually to the points at issue and heaves the stuff back at me again when the time is ripe. But sometimes it's good to quote verbatim from a few of these epistles, as I've done in the past. This month I'm pulling out a few on which to comment at some length, with thanks to their respective authors.

Japan


An old friend, five years in Tokyo as an AP correspondent, is an ardent hi-fier of long standing and has recently written me a bill of particulars on the subject, dateline Tokyo. Just to emphasize his points, the other day, he flew in himself (for a promotion, I think) and said the whole thing all over again in person. Told me I'd hetter quick put something in my column



CIRCLE 61B



B. B. BUTLER MFG. CO., INC. 3151 Randolph Street, Bellwood, Illinois CIRCLE 62



about Japaness hi-fi and suggested maybe I'd like to call it "WATCH JAPAN." Well, I'll pass on the basic information that Japan is moving in on hi-fi with the usual enterprise of that country's business and the usual extremely low production costs combined with remarkably high qual-Costs combined with remarkably high qual-ity and plenty of designing ingenuity— and this gent expects there'll be some heavy invasion of the U. S. by Japanese hi-fi products before very long. The Japanese, as you must know, are very skillful at *adaptation*. Let's not call it *imitation*. That word implies a slavish, non-intelligent heaving in a chese people a

non-intelligent horning-in on other people's ideas and products. It also implies a neces-sary inferiority in the imitation, for imita-tions are by definition unimaginative. The original product is the one which results from intelligent brain work. The imitation is bound to suffer.

But adaptation—yes. That implies an in-telligent, calculated borrowing of basic ideas, concepts, even models, for a similar but not always identical product in terms of local industrial potentials. It may be as good as the original and often is an im-provement. We've seen what the Japanese can do with such precision products as cameras and field glasses which they adapted mostly from German originals. (I have a marvelous binocular, sent over by this same correspondent some years ago.) Now it's going to be hi-fi, and though we may not like the borrowing of idea, we're going to have to compete with it and admire it. Or tangle ourselves in a dismal welter of lawsuits and Congressional bills of exclusion.

"As you have probably seen ..., hi-fi has come to Japan," writes my friend, "and it is pretty good, too. A smart business man would start getting import rights. They are making some fine stuff now,"

For instance, the Japanese have already launched a small speaker in the U.S. which is said to have outstanding characteristics. If I am right, it sells, ready-mounted in a special reflex enclosure, for around \$22 here, which is unbelievably cheap in view of the U.S. competition it runs into. The speaker is said to compare very well with such standbys of the present market as the British Wharfedale itself, with cloth surround, and the American Permofius.

But here's the joker. I gather that this

But here's the joker. I gather that this sort of speaker solls in Tokyo for the equivalent of a \$5 bill, more or less, and this to the general public. Take that. "Japanese amplifiers are good but no bargain in the states," says my friend, "(pickups are not bad either, but still no "pickups are not bad either, but still no better than GE. Speakers are coming along, too, with some intriguing things like leather-suspended 20" woofers. . . . Heavy turntables are excellent with cast bronze platters and big G.I.-type motor and low rumble." The fellow is enthusiastic about this development, especially the bronze table which is heavy and a good flywheel.

"But the best buys are arms. They make some real honeys here. The various Gray models are imitated down to the last screw-head and so is the Pickering. . . . There are some good ones of a sort of combination Clarkstan-Livingston design that are also excellent. But the best one I've seen yet is a scaled-down 12-inch adaptation Gray 108B.''

Remember, I'm merely quoting ideas, a sample of what maybe a lot of . S. hi-fi manufacturers are likely to be in for in the days to come. (This fellow brought one of these arms over to me and so maybe I'll have more to say about it later on a personal try basis.) I suspect Gray knows all about this arm already and I can only suggest that there are two separate problems which are major ones in all such cases.

(1) Does the Japanese product really compare favorably to our own-are they up to us, or even ahead of us? Are we keeping our designing and ideas up to theirs?

(2) What can we do about the drastic production-cost difference, that favors the Japanese product even when import costs are added?

As to the first of these points, I suggest that righteous indignation on the part of our manufacturers will not get them very far, however justified. Keep in mind, as I say, that the Japanese genius is for inspired adaptation. Call it ruthless, lawless, unprincipled, if you will, but recognize its intelligence and skill. It would be folly to do otherwise. Legal measures no doubt can and will be taken in some cases, and with every reason. But just don't under-rate the Japanese ability. As to the second, the unfavorable eco-

As to the second, the unfavorable economic ratio that gives the Japanese a whopping basic advantage, I can similarly limit myself to the same sort of suggestion. Don't let the low Japanese production costs blind us to good work on their part --if and when. Good work is good work, at any price.

The ideal situation, of course, would be a government protection that would put Japanese goods on our markets at competitive prices, design for design. But who's to determine what is fairly competitive and what is sheer exclusion of foreign trade? And who's to say what effect this might have on our diplomatic situation in that ultra-ultra-touchy Eastern area?

that ultra-ultra-touchy Eastern area? Truly, it's one world with a vengeance, these days. Not even a pickup arm can be imported without rocking the international boat.

I'll add a few more items on the present picture in Japan. "Japanese AM radio continues first rate—flat to 10,000 eps which makes listening very easy... Japanese studio engineers, using Altecs and Telefunkens, can show our radio people a thing or two. The Japanese AM broadcast of Gieseking and Szigeti here was the finest radio sound I've heard, FM or no. I use a germanium diode tuner (the J. W. Miller circuit) and it is terrific. Cost \$12."

"The whole country is music-mad-all kinds of nusic, right up to mambo. University kids sell their blood literally (its for transfusions) to buy concert tickets when big-time foreign artists come here. The US could do well to send more people like the Symphony of the Air here. It would help balance the necessary but unpleasant defense installations.

"I'm still making up hi-fi sets ... some 22 by now. For the upper stratum 1 use Japanese turntables and arms, a much superior setup.... I've more or less stabilized on the (XXXX) amplifier, the (XXXX) for folks who want changers, and (XXXX) cartridges...'' (I am censoring the brand names since this is no export competition department). But I would like to note that this gent now has a habit of making up special speaker eabincts that take advantage of the incredible price bargains open to Americans. Twelveply Phillipine mahogany is his standard building material!

Building material: His own over-size Klipsch "short horn" (in consultation with Klipsch himself, I gather, and so with permission) is framed in gorgeous wood with genuine six-coat Japanese lacquer, hand-applied over many werks. Cost about as much as a good coat of wax in the U. S. The local cabinetmakers do a fantastic job of carefully solid workmanship on these boxes, following my friend's designs though often they don't know what they're building. Tolerances, needless to say, may be made far more exacting than for mass-production woodwork, yet the cost is just plain negligible.

work, yet the cost is just plain negligible. And that brings up a final and rather important point. I've had a number of letters recently, both from Japan and from Europe, asking for specifications on various of the special speaker enclosures now available—RJ, Karlson, Klipsch, etc.—so that the writers could have special models built by local cabinet makers. Some had already gone ahead—and built up quite sizeable businesses among Americans and others interested.

Now most of these operations are at cost, non-profit, and strictly hobby stuff, on a relatively small scale. Nevertheless, I have in every case answered these letters seriously, suggesting that these people were, knowingly or not, infringing on somebody else's rights, unless they had express permission. Copying a patented design.

My Japanese friend, for example, has been putting together some very nice RJ cabinets. Twelve-ply Philippine Mahogany, with bracing and screw-work of a sort quite impossible in any commercial U. S. model. He even worked out a corner triangle RJ, being an ingenious laddie himself, and this one is a lacquered job, at that. How did he do it? Simply, and quite honestly, by taking the measurements from a commercial RJ cabinet, and you may be sure plenty of other people have done the same, in all parts of the world and at home.

Licensing of such an operation is not really practical. The return would be too slight even if there were enough "business." There aren"t published plans available either for most of these special enclosures for a similar reason; not worth the small business. As I understand it, my friend, who is an honest man, did apply to the U. S. promoters and offered payment, but got only a negative reply for his efforts.

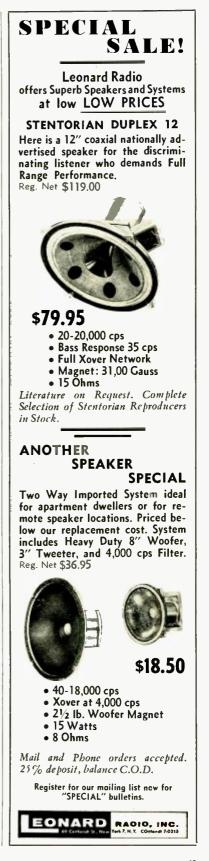
And yet, just the same, I feel strongly that as a matter of ethics none of us should build a patented device, speaker enclosure or what-have-you, without at least doing our best to extend the courtesy of recognition to the people who did the work in the first place and who own the idea.

I've suggested to my friend—and this will put him fairly on his honor—that much better than a payment of petty cash would be a token of appreciation to the inventor, out of politeness. A gift. My suggestion was simple in his case—an RJ cabinet. If he takes my advice, he'll ship to R or to J, oue of these days, the most huxurious RJ cabinet either inventor could dream of, 12-ply mahogany and lacquered to a fare-thec-well.

I'm sure any inventor would feel happily recompensed by such an offering—worth far more in the U. S. than it will cost in Japan. And I suggest that all those who are at present "borrowing" patented designs, including the group that wrote me from Germany (special model inexpensively turned out by a local German eabinetmaker, for peanuts), consult their best consciences as to what sort of a gift might best express their appreciation of an inventor's work well done—for them. It's only fair.

* * * * *

Speaking of "borrowing" (I'll get this in under the Japan heading, while I'm talking) there have been numerous deliberate commercial steals of equipment recently in our very own sweet country, and not for fun either. RJ was the victim awhile back, with models "borrowed" straight down



AUDIO • MARCH, 1956



"Atlantic (John M. Conly) "The AR-1W woofer gives the cleanest

bass response I ever have heard."

AUDIO (Edward Tatnall Canby)

"... the highs impressed me immediately as very lovely, smooth, unprepossessing, musical (for music) and unusually natural. No super-hi-fi screech and scratch... As to the lows... I was no end impressed, from the first time I ran my finger over a pickup stylus and got that hearty, wall-shaking thump that betokens real bottom bass to the time when I had played records and tapes on the speaker for some months on end."

THE Nation (B. H. Haggin)

"... achieves the seemingly impossible; a real and clearly defined bass in a cabinet only 14 by 113% by 25 inches in size."

RADIO -ELECTROSICS (J. M. Krech)

"... reproduced the full range of bass, even the pedal tones of the organ, cleanly and spectacularly... shook the concrete reenforced floors of the Hotel New Yorker..."

The Saturday Review (R. S. Lanier)

"... goes down into the low, low bass with exemplary smoothness and low distortion. It is startling to hear the fundamentals of low organ notes come out, pure and undefiled, from a box that is two feet long and about a foor high."

High Jidelity (Roy Allison)

"... a woofer that works exceptionally well because of its small size, not in spite of it... I have heard clean extended bass like this only from enclosures that were at least six or seven times its size."

THE AUDIO LEAGUE REPORT (Oct., '55) Pleasantville, N. Y.

"Speaker systems that will develop much less than 30% distortion at 30 cycles are few and far between. Our standard reference speaker system, * the best we've ever seen, has about 5% distortion at 30 cycles." * The Ak-IW

The AR-1 speaker system, in mahogany or birch, is \$185. Suggested driving power, at least 30 watts. Literature on request from Dept. A.

ACOUSTIC RESEARCH, INC.

23 Mt. Auburn St., Cambridge 38, Mass. Circle 64A the line, since suppressed, or modified beyond the immediate reach of the law. But the crassest example I know of recently made use of this column to promote a "steal." The speaker cabinet in question was advertised as the "CR-15 compressed air acoustical suspenion speaker system" in one ad and "Villehur-type" was added in another, though it was in no way authorized or licensed by the inventor, Mr. Villchur, who sent me the ads himself. But the "borrowers" went further than this, which was at least straightforward if unethical. ... Read Canby's review of the system in the latest issue of AUDIO and drive out to Pomona to hear it, was the blithe sugges-

That was not quite straightforward. For, you see, I wrote my article about the Villchur AR-1, acoustical suspension speaker system, the original. I have not heard the CR-15 and do not intend to hear it, or any other unauthorized version of the basic invention.

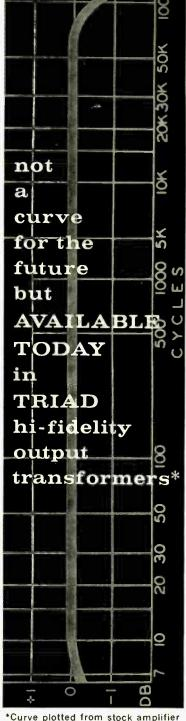
ABOUT MUSIC

(from page 8)

theory-Messiah was composed in twenty-four days.

Ignorance, poor performances, and lack of faith in Handel's dramatic abilities have conspired against these scores for many years. Handel's biographers skip over huge areas of his most important creative periods (all the standard books mention only *en passant* such a powerful opera, for example, as *Sosarme*); when an unusual score is performed it is generally assigned not to the top singers of the day (as it was done in Handel's time), but to artists who have little sympathy and less talent for Handelian style; and finally, one too often forgets that an original musical mind can overcome and even put to its service the most stilted and conventional artistic formulas.

The LP era has seen steps taken to fill the gap, but with generally disappointing results. The few adequate performances in the catalogue are still of the "until a bet-ter version comes along" variety. 1956, however, promises to be a good year for Handelians. In January, Sir Thomas Beecham signed a contract with Angel Records. To inaugurate his new affiliation, he will direct the first complete recording of the oratorio Solomon with soloists, chorus and the Royal Philharmonic Orchestra. Two major Handel works were released Lyre label: Semele (OL 50098/100) and Sosarme (OL 50091/3). Technically, these new recordings are head and shoulders above comparable works already in the catalogue—and that includes the L'Oiseau-Lyre catalogue as well. The French clothescloset acoustics that mars older O-L releases is replaced here with the delightful resonance and clarity one associates with the best London products. The soloists are mostly competent and at times superlative, e.g., Alfred Deller's "instrumental" approach to his part, and Jennifer Vyvyan's easeful handling of both the lyric and coloratura aspects of her role in Semele. Conductor Anthony Lewis does not whip up too much excitement but the New Symphony Orchestra (in Semele) and the Saint Cecilia Orchestra (in Sosarme) play well in spite of him. Also, the Italian pronunciation by this all-British cast is a bit on the self-conscious side; there is no Mediter-ranean fire here. Nevertheless this is a significant release and a vote of thanks is due London Records for its superior contribution to Handelian art.



*Curve plotted from stock amplifier using TRIAD HSM-189 output transformer, as listed in General Catalog.



AUDIO • MARCH, 1956

PATENTS

(from page 2)

of your claims. If you do, you are entitled to appeal to the Board of Appeals, composed of nine Examiners-In-Chief plus the Commissioner and his Assistants. If this fails and you are still of the same mind, you can go before the Court of Customs and Patent Appeals or take other legal action.

It is pretty obvious that the examiners who do the day-to-day work of examining applications and either allowing or rejecting claims are the backbone of the Patent Office and the most important individual to most inventors. It is usually on his sole responsibility that your invention does or doesn't result in a patent and that your allowed claims give you or don't give you the protection you want and ought to have. While he can be wrongand knows it-and will read your attorney's arguments with an open mind and no personal axe to grind, his is usually the final word, since few cases are appealed. And since few companies or individuals would spend a great deal of time and money inventing if they did not feel that they could get protection, the examiner's actions have a very direct and profound inducate on the entire advance of technology. This is as much true for the largest companies as for the most insignificant individual inventor, for the examiner is as impartial and careful with one as with the other.

Obviously, an examiner gains a tremendous education in doing his job. Not only does he examine applications for patents on the newest developments, but he must also spend a good deal of time reading the literature and referring to other patents to be sure he does not allow a claim which should have been rejected. Of all the engineers and scientists in the country, a patent examiner is probably one of the most knowledgeable. Though the Patent Office doesn't like it said because this is a way of losing valuable examiners, many of them have stepped into advanced positions in industry, a move made possible by their encyclopedic knowledge of their subjects gained on the job. And the job especially appeals to men who don't like "routine" or tasks which keep their noses to the same grindstone day after day. An examiner finds a new problem with every application he picks up, one on which he must use his powers of analysis and reasoning; there is nothing automatic or routine about looking into another man's mind and making a fair, learned, and complete answer to his arguments.

An examiner requires, of course, a great deal more skill than any new employee can be expected to have. While there is no training school or course in the Office for the people who are employed as examiners, training tasks are assigned to new people which over a period of years train them to do the very responsible work independently. As a matter of fact, recent surveys have shown that the average examiner does not reach his full value until after eight years of experience in the Office. A new man or woman turns out only about 31 per cent as much work as an experienced examiner in terms of applications finally disposed of.

AUDIO • MARCH, 1956



No longer is it necessary to consult a swami to discover which pickup is best. The latest re-evaluation of phonograph cartridges by The Audio League again reveals ESL in first place. America's anthoritative high fidelity testing organization continues to acclaim the ESL Professional and Concert series cartridges as "by far the finest phonograph reproducing instruments."*

The details of these tests are available from ESL without cost. Hear the sensational new ESL electrodynamic cartridge at your audio dealer's, and treat yourself to the world's most advanced pickup.

FOR LISTENING AT ITS BEST Electro-Sonic Laboratories, Inc. 35-54 Thirty-sixth Street + Long Island City 6, N.Y.

Soloist Series from \$14.95 • Concert Series \$35.95 • Professional Series arm and cartridge \$106.50

"Authorized quotation No. 16. Please consult Vol. 1, Nos. 6-7 & 10 (March-April & Nov. 1955) of The Audio League Report, Pleasantville, N. Y., for the complete technical and subjective report.

And now the 3rd audio anthology
Reprints of articles which appeared in AUDIO from July 1952 to June 1955. 124 pages of arti- cles of greatest interest to the serious hobbyist.
The AUDIO ANTHOLOGY and 2nd AUDIO ANTHOLOGY are no longer in print.
CUT OUT — MAIL TODAY! ————————————————————————————————————
Centlemen : Enclosed is check money order for \$ Please send me copies of the 3rd audio anthology (paper cover) @ \$2.50 each copies of the 3rd audio anthology (board cover) @ \$3.50 each
Name (please print)



AT HOME WITH AUDIO (from page 26)

Twenty-four hours later I applied a thin coat of pure white shellac which was diluted 50 per cent with denatured alcohol. The surface was then sanded again, very lightly, with a #0000 paper, and a second coat of shellac applied, Twenty-four hours after that, one coat of Super Valspar varnish was applied, allowing 48 hours before sanding this coat down. A second coat of varnish was then applied, and another 48 hours later the surface was rubbed down with a combination of crude oil and powdered pumice. This, plus plenty of elbow grease, took the high glossy sheen off the varnish and gave the cabinet a smooth, satin finish. Two coats of wax were then rubbed in and the job was done. The same finishing formula was used on the strips of molding.

. . . This is where the tape ran out. Ends above the reader's communication, continues below our rounding-out commentary.

The Compatible Speakers

This version of the Bozak B-305 three-way system now consists of two B-199A woofers and the B-209 midrange unit. As the entire Bozak system is power rated at 30 watts, response of 35 to 16,000 cps with 6 db-per-octave crossovers at 800 and 2,500 cps, the substitution of the Altec - Lansing tweeter II-808/802-B driver, with the same low crossover point and the same power rating, is happily and for all practical purposes, workably identical with the Bozak system and its own array of tweeters, as catalogued. (Fig. 11). Wherefore, a group of music lovers and a technician or two were called in to help balance the system. To do so, they went off instruments pretty much and landed the hi-fi craft by ear-beam, to the strains of some fresh, brand-new recordings.

Particularly useful was the Fritz Reiner-Chicago Symphony version, on RCA-Victor's LM-1807, of the dynamics-filled Ein Heldenleben, in which Richard Strauss's towering, fruity tuttis (all the T's crossed, all the I's dotted) and solo tootlings have been given the full-range recording technique they deserve (something like 30 to 18,000 cps, according to the text on the record sleeve). Passages were played over and over again as heads were bent forward, ears pointed at their keenest to judge the sound fairly, particularly the highs which unmistakably needed pegging downwards. To what degree, was determined in fairly short order. In the best judgment of the group the most satisfactory listening level, for that room, was established at point 30 on the dial of the 15-ohm Clarostat CIT-pad, along an arc calibrated from 0 to 100. This, we are told, proved to be attenua-

AUDIO • MARCH, 1956

Name

articles in Radio Electronics, brought up to

date and with many additions. Price \$7.50 (Foreign, \$8.00).

Customary discounts to dealers and distributors

P. O. Box 629, Mineola, N. Y.

Please send me copies of Dorf's ELECTRONIC MUSICAL INSTRU-

MENTS. I enclose check i money order i for \$7.50 each

RADIO MAGAZINES, INC., Book Division

(Foreign, \$8.00).

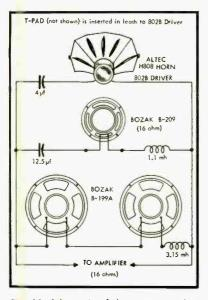


Fig. 11. Schematic of three-way speaker system shows wire-up and values of components. It is also plan of physical placement of speakers within and atop of infinite baffle.

tion enough for this unison of speaker components to sing out both decorously and fulsomely, as mood willed and ear could accommodate-without disturbing the neighbors.

Hi-Fi Disciples Are Made

The impact of hi-fi might be nowhere so dramatic in effect, to begin with, as in listening to the faithfully rendered repercussions of percussion instruments. The fledgling hi-fier's interest is pegged at the percussion level. It is such a new experience. He is real gone on concentrations of such instruments: their boom and bang, the zing and the ping. He is the sonic harrier, so to speak, who learns to track down the same sounds. familiar but dispersed, modified and secondary, along entirely new musical terrains. Anyway, play the music - any kind-and it will be appreciated and loved for as many different reasons, and at as many levels of comprehension

PREAMPLIFIERS

(from page 49)

500 cps for the bass and 3,000 cps for the treble. In any case the way not to judge the "effectiveness" of a tone control circuit is to twist the knobs all the way in each direction and to see how unnaturally screechy and boomy the sound can be made. Tone controls which really work where they are needed, without unduly affecting the mid-range,

as there are people. In these early stages of hi-fi-ness, the system components are (justifiably) bought by fame-of-name mostly, letting their fitness in a given home environment be what it may. Later, having lived at home with audio and feeling more at home with hi-fi the gentler, profounder and perhaps more enduringly satisfying joys of symphony and quartet, concerto and sonata, oratorio and opera-flower slowly to genuine appreciation. And with that gladsome attainment may come the need for reappraisal of the hi-fi baggage of our first voyagings to the moon. As in the speaker situation described above, change in equipment, if then advisable and affordable, equips us for the greater adventures. Your dollars, spent more purposefully, then get you equipment engineered, designed and made to serve you well, with close to professional standards of precision, in terms of your own place. At this point it behooves us to report that the subject hi-fier of this month's chapter of at home with Audio is that pleased with his new speaker system of best fit for him that he has declared a budget of a few hundred dollars to buy more recordings of the classics including the moderns. Seems to us to be a giant step, this, with more than seven-times-seven league boots - from novice to devout, music-loving, seasoned hi-fi enthusiast.

It isn't exactly a wild talent, this one of discovering and loving music through a sort of home-study course in soundappreciation, after having played the game of hi-fi sound aces wild, so to speak. What you then get of greatest value is a sizable piece of peace of mind, all conditions being equal. For you have reached the point of pleasantest returns : through knob and switch and jack you are able to commune at will with the works of the masters written down in the universal language of musical notation. The hi-fi controls are a means to your happy hi-fi endings which, of course (because we have plastic and impressionable minds, and hi-fi innovations get through to them) are forever beyond reach.

Or, as our headpiece would have it, there's no hi-finality, exclamation point.

usually have a less dramatic but far more musical effect, even in their extreme positions.

Loudness Control

We have seen, in discussing the Fletcher-Munson effect, that as the overall volume of sound is decreased our bass hearing sensitivity is reduced significantly. In listening at volume levels lower than that of the original music, then, the original tonal balance will be

Hi... Mr. Hi Fi This is It . . .

The BRADFORD Perfect BAFFLE*



Radically new idea in loudspeaker en-closures. Not a bass reflex or folded horn.

Crosures. Not a bass review of rouced norn. The primary purpose of a loudspeaker enclos-ure is to prevent destructive sound cancellation that takes place at low frequencies, when the front and rear waves, emanating from both sides of the speaker cone, merge.

of the speaker cone, meage. It is obvious that no rear waves can escape through a totally enclosed cabinet, and it would be the perfect baffle, except for one reason. The air pressure within the cabinet acts as a cushion upon, and therefore restricts, cone movement. This causes loss of life and color.

The BRADFORD Perfect BAFFLE is totally enclosed, yet it relieves cone pressure by an ingenious device that operates in unison with cone movement.

Since this action conforms to an ultimate scientific principle, the BRADFORD Perfect BAFFLE is the only enclosure that can give you the ulmost in sound reproduction.

And that, specifically, is

ALL THE BASS, full, rich, clean bass, clearly distinguishing each contributing instrument, down to the lowest speaker frequency. NO BOOM. Absolutely no boom. Boom, or "one note" bass, is not high fidelity.

NO FALSE PEAKS. Does not "augment" bass by false peaks that are really distortions.

ANY SPEAKER. Accommodates any speaker . . . any size, weight, shape or make.

NO TUNING. No port tuning or speaker match-

ANY POSITION. Operates in any room position. NO RESONANCES. No false cabinet or air reso-

COMPACT. Four sizes for 8", 10", 12" & 15" speakers. Baffles only 2" larger than speaker size. Prices: finished, \$39:50, \$39:50, \$59:50, \$59:50, \$69:50, respectively. Unfinished birch, \$34:50, \$39:50, \$49.50, \$59.50.

REAL HARDWOODS. In all popular finishes . . . mahogany, blond, ebouy, walnut. INCOMPARABLE CONSTRUCTION. Hand made, hand finished . . by master craftsmen. All walls %" thick


GUARANTEED. Unconditionally guaranteed to out-perform any other enclosure now available regardless of size, weight or price.

If you want the very best speaker en-closure and will not be misled as to real performance by deceptive size or price, see your audio dealer at once. A demon-stration will convince you, Or write for literature

Prices slightly higher west of Rockies. *Patent pending.



AUDIO • MARCH, 1956



changed, and we should be able to introduce compensatory bass boost. Some people like to do this themselves, with the bass control; others like to have it done automatically, by a bass boost cireuit tied to the volume control. In the latter case the volume control becomes a "loudness" control.

Control Units

Control units performing the functions of preamplification and control of bass, treble, volume, and record equalization are available commercially as separate units, and also in combination with the tuner, the power amplifier, or even the record player. There is really no inherent advantage of one scheme over another, except for operating convenience, if the design is properly excented. Placing the control elements near power transformers or phonograph motors increases the hum problem, but this does not imply that the more difficult solution will be any less satisfactory.

HOW LOUD IS SILENCE

(from page 19)

results obtained by laboratory experimentation in the field of auditory thresholds, and the ultimate limitation by Brownian motion.

Conclusion

The most favorable circumstances encountered in acoustical research laboratories up to the present time have not been sufficient to justify an assumption that the acuity of the human ear will attain the region of Brownian movement of the air. It must be borne in mind that Curves (C) and (G) presented for thresholds in minimum audible fields are those of trained observers, sensitively alert to the faintest sounds. Conceivably, some human being possessed of phenomenal hearing may be able to approach these hearing limits. But as this approach is made, it is well to remember that biological disturbances such as the pulsing of the blood in the skin of the auditory eanal, or the coursing of air through the respiratory organs will contribute to the masking of external noise. Furthermore, presence of the Brownian motion of the ear itself would, in the final analysis, mask any motion of the air. Under these circumstances, it would appear that man will never be aware of the turbulence of the air about him, if the motivating force is the Brownian motion.

BIBLIOGRAPHY

Stevens and Davis, *Hearing*, p. 110. Wiley, 1938.



 Completely Self-Contained
 Direct Reading For Rapid, Accurate Measurements

To insure peak performance from all audio systems; for correct adjustment and maintenance of AM and FM receivers and transmitters; checking linearity of film and disc recordings and reproductions; checking phonograph pickups and recording styli; adjusting bios in tape recordings, etc.

The generator section produces the mixed low and high frequency signal required for intermodulation testing. A direct-reading meter measures the input to the anolyzer section and indicates the percentage of intermodulation.

MEASUREMENTS CORPORATION BOONTON Rew JERSEY




AUDIO • MARCH, 1956

Your answer to a low-cost, well designed speaker!

NEW! Isophon ELECTROSTATIC TWEETERS

- Better performance in higher frequencies (7000-20000 cycles)
- ★ Extremely low cost
- ★ Compact, space-saving
- Easy Installation for single output and push-pull amplification
- ★ Remarkable brilliancy of sound



I E. 57th Street, New York 22, N. Y.

AUDIO

MARCH, 1956

TRANSFORMER DESIGN

(from page 30)

(b) Keeping interprimary inductance very low by using a biflar winding technique usually increases the effective primary capacitance. Higher capacitance in turn reduces the available power at low distortion.

The performance is then quite analogous to that at low frequencies where

$$VA = P_a - jP_a/d \tag{45}$$

Analysis indicates, in a similar way, that at high frequencies volt-amperes VA_h must be furnished (at high power levels) in accordance with

$$VA_h = P_o + jP_o/d_h \tag{60}$$

(61)

where
$$d_h = X_C / R_L$$
.

and $X_0 = effective$ primary capacitive reactance

We can now recall that capacitance, being basically a measure of length, has a proportionality

 $C: V^{1/3}: W^{1/3},$ (62)

where V is volume and W the weight. If K = 2, then W is reduced by $2^{3/2} = 2.83$ and the capacitance of the smaller transformer is reduced by a factor $2^{1/2} = 1.41$, almost a half octave.

(c) The combination of greater bandwidth, lower interprimary leakage and lower capacitance can now contribute substantially to the design of an economical high performance B_1 amplifier.

Limits of K

For over a decade it has been known that a low generator impedance obtained with negative feedback would improve the performance of a mediocre output transformer. But, unfortunately, feedback amplifiers using such transformers perform poorly at *high* power levels.

The writer has used small values of K(in the range of 1.4–1.6) and maintained adequate high-level primary inductance for low distortion in conjunction with grain-oriented laminations, and employed winding techniques common to the traditional output transformer.

Tests on stable zero-source-resistance (attained by controlled positive feedback) amplifiers with output transformers designed in accordance with the procedures outlined in this article confirm the advantages stated herein.

AUDIO CLINIC

(from page 32)

second instance is equal to that produced by the single speaker in the first instance, the more limited cone travel permits the voice coil of each speaker to operate in a more linear portion of its magnetic circuit, reducing the harmonic and sub-harmonic distortion in each speaker. Frequency response will be the same with one or two speakers.



Beethoven (

it is one thing to hear a few bars of a sonata—it whet's the appetite of the connoisseur and gives him a foretaste of future enjoyment. But to hear half of a complete symphony is more than disappointing.




IF YOU ARE MOVING

Please notify our Circulation Department at least 5 weeks in advance. The Post Office does not forward magazines sent to wrong destinations unless you pay additional postage, and we can NOT duplicate copies sent to you once. To save yourself, us, and the Post Office a headache, won't you please cooperate? When notifying us, please give your old address and your new address.

> Circulation Department RADIO MAGAZINES, INC. P. O. Box 629, Mineola, N. Y.

Industry People ...

PHILADELPHIA SOUNDORAMA. Russ Tinkham, sales manager for Anipex Corporation, Avery Fisher, president of Fisher Radio Corporation, and Karl Kramer, technical executive for Jensen Manufacturing Company, headed up contingents



View of the technical staff and equipment in the control box at the Philadelphia Academy of Music.

representing their respective companies at an impressive demonstration of high-fidelity recording in Philadelphia's Academy of Music on the night of February 13. The Philadelphia Orchestra, conducted by Eugene Ormandy was recorded both normally and stereophonically on Ampex tape recorders, then played back immediately through eight Fisher 50-watt amplifiers each of which was feeding a Jensen Imperial speaker system.

Approbation of the capacity audience was ecstatic. The demonstration-concert was produced by **M. Bobert Engres**, president of Washington's good-music station WGMS, and general technical supervision was in the hands of **Thomas Tate**, widelyknown symphonic broadcast engineer. Other audio authorities who attended in official capacities were **Beobert Faulson** and **Melvin Sprinkle** of Ampex, and **George Maerkle, James Parks** and **Frank Malley** who represented Fisher. Present as a technical consultant was **William Chambers**, the well-known Philadelphia lawyer who has built a national reputation for himself as an authority on both of his hobbies high fidelity and photography. Although present at the Academy during the set-up period in the afternoon, when speakers were placed and levels adjusted, he had to miss the concert itself in order to preside at a meeting of the Philadelphia camera club of which he is president.

PEOPLE AND STUFF. Lee Goodman, vice-president of Precision Radiation Instruments, Inc., parent company to The Radio Craftsmen, Inc., selected the Los



Rates: 10° per word per insertien for noncommercial advertisements; 25° per word for commercial advertisements. Rates are net, and ne discents will be allowed. Copy must be accompanied by remittance in foil, and must reach the New York office by the first of the month preceding the date of issue.

THE AUDIO EXCHANGE has the largest selection of new and fully guaranteed used equipment. Catalog of used equipment on request. Audio Exchange, Dept. AE, 159-19 Hillside Ave., Janaica 32, N. Y. OL 8-0445, AUDIO EXCHANGE EXCHANGES AUDIO

25-50% DISCOUNT. Fuctory-fresh guaranteed LP records, 69¢ and up; send 20¢ for cutalogue. SOUTHWEST RECORD SALES. Dept. A, 1108 Winbern, Houston, Texas.

6-ELEMENT BROAD-BAND FM ANTEN-NAS, All seamless aluminum. \$10.95 ppd. Wholesale Supply Co., Lunenburg 10, Mass.

HIGH-FIDELITY SPEAKERS REPAIRED Amprite Speaker Service, 70 Vesey St., New York 7, N. Y. BA 7-2580

VARITYPING Composition, DSJ, IBM, paste-up, ruled forms, advertising layout and technical matter in English and foreign languages. Catherine Rein, 874 Broadway at 18th St., New York, GRamercy 7-5720.

WANTED: FAIRCHILD TAPE MACHINE PIC-SYNC MODEL No. 125 ONLY. Reeves Sound Studios, Inc., 304 East 44th St., New York 17, N. Y. Olkegon 9-3550

AMPEX 400-A TAPE RECORDER, halftrack portable, \$695; Electro-Voice 635 Dynamic Microphone and Stand, \$35. Both guaranteed in Like-new condition, priced f.o.b, V. R. Hein, 418 Gregory, Rockford, Illinois.

LOWTHER PM-2 driver, \$115; Hegeman enclosure, \$75; both perfect condition. Other speakers, enclosures. Write Hovland, 151 Hartford Tupk, Hamden, Conn.

MUST SELL—PILOT AF-860 tuner, Gray 108-C arm, Bozak 207A, Fairchild 65-watt amplifier, all brand new, best offer. Box CM-1, AUDIO.

FINEST IN HII-FI. Authorized distributors. Any diamond stylus, \$12.50, year guarantee. We ship prepaid in U. S. A. Write today on your requirements. AUDIO UNLIMITED, Inc., 169 W. 57th St., New York 19, N. Y. Opposite Carnegie Hall.

WANTED : D-Spec disc recording head-the old field-coit cutter with long rubber damping line, R. K. Morrison, 933 Colusa Ave., Berkeley, Calif.

WANTED: BACK COPIES OF "RADIO" MAGAZINE, R. Scott, Powerhouse Road, North Hills, Manhasset, N. Y.

REL PRECEDENT Tuner, \$260. f.o.b. Mt. Hermon. Virgil Foster, 17 Pine Ave., Mt. Hermon, California.

COLLECTORS ! 71 Edison disc records, early pops, light classics. \$1 each, \$60 for all. Send 10¢ for list. Box CM-2, AUDIO.

FOR SALE: 3 Western Electric 555 drivers, \$30 each; 2 Simplex 35-mm notion picture projector heads, rear shutter, double bearing intermittents, excellent condition, \$175 pair, John G. Bitel, 282 Ringwood Drive, Wantage, L.I., N. Y. SUnset 1-8979.



PROFESSIONAL DIRECTORY





AUDIO • MARCH, 1956

Angeles High Fidelity Show as a prop-tious occasion for previewing the new Craftsmen Model CT-2 AM-FM tuner and the companion Model CT-3 amplifier . . . Cap Kierulf has been appointed president and general manager of Kierulf Elec-tronics, Inc., and Kierulff Sound Corpora-tion, Los Angeles. The entire electronics industry tenders its best wishes to a great guy in his new job.

J. Philip Worth has joined Gray Re-search & Development Co., Inc., as plant manager...Joseph F. Hards, president of the Magnetic Recording Industry Associa-tion, aunounces the appointment of Mark Mooney, Jr., to the post of executive secre-tary...Sanford L. Cahn has been named to the same position with the Institute of High Fidelity Manufacturers...Arnold K. Weber, who has been associated with HCA and its predecessor companies since 1918, has been appointed director of man-ufacturing ...The entire and/o industry shares the sorrow of Carduner Sales Cor-poration over the passing of Eddie Klee-man, associate and cherished friend for more than twenty years.

B. L. MacPherson has been chosen as Western divisional sales manager for Reeves Soundcraft Corp. Increased use of Soundcraft magnetic products by the motion picture industry has prompted the firm to open a new West Coast office at 338 N. LaBrea, Los Angeles, according to Frank B. Regers, Jr., executive vice-president . . . Election of Walter W. Slocum as vice-president in charge of operations of Daystrom, Inc., announced by Thomas Regorgenes, president . . . Ohn P. Jacks, formerly catalog sales manager of Voice and Vision, Inc., Chicago, has joined the sales staff of Magnetic Recorders Company, Hollywood . Vice Admiral Marpany, Hollywood . Use Admiral Marpany, Lolywood . Use Management and Vision, Inc.

A director of National Co., Inc. Avery Fisher of Fisher Radio Corp. has beeu unanimously elected Chairman of the Board of Directors of the Institute of High Fidelity Manufacturers for the 1956 term. A charter member of IHFM, Mr. Fisher has been active in all Institute mat-ters. Among the many problems which will be solved by the Institute during the com-ing year are those of show sponsorship and the dissemination of high-fidelity in-formation to the general public... Harold **F.** Cook has just been appointed to the newly created post of director of advertis-ing and market research of Tung-Sol Elec-tric, Inc., and managers of three new sec-trions have been named as his assistants. They are: Robert M. Andrews, manager of advertising and sales promotion for elec-tronic products; Edward G. Hazelting, Mangan, manager of market research.



VITAL ENGINEERING **PRINCIPLE SOLVED!**

Tracking error completely eliminated

FLAWLESS REPRODUCTION attained. Stylus moves in straight line from edge to center as in original recording.

INSPIRED DESIGN: Increases record life . . fits smallest cabinet . . . plays all size records . . . no scratching possible . . . all popular cartridges fit.

NEVER BEFORE in the history of Hi-Fi development has the introduction of a single component created such wide in-terest, laboratory and editorial endorsement.

Get ORTHO-SONIC V/4 with its 10 incom-parable features. ONLY \$44.50

At Better Hi-Fi Dealers Everywhere

WRITE FOR ILLUSTRATED LITERATURE **ORTHO-SONIC INSTRUMENTS**, Inc.



SEE US AT THE I.R.E. SHOW IN BOOTH 839

COMPARE ON A SQUARE



the superior transient GENERATOR response of Jim Lansing Signature extended range speakers


A combination of tight electrical and rigid mechanical coupling account for the exceptional transient response of Jim Lansing Signature units.

Tight electrical coupling results from high flux density and close voice coll tolerances. Rigid mechanical coupling is achieved by use of a 4" voice coll with a 4" dural dust dome attached directly to it. Thus, cone area between coll and suspension is kept relatively small; compliance between coll and dome is eliminated.

Structurally, when a 4" voice coll and dome are used with a curvilinear cone, a shallow piston assembly is made pos-sible. This shallow form factor permits a better distribution of highs than would a deep cone.

Remember, only Jim Lansing Signature Speakers are made with \$" voice coils. James B. Lansing Sound, Inc. manufacturers of precision transducers 2439 Fletcher Drive,

Los Angeles 39, California



7	•
	2

ADVERTISING INDEX

~ •

Allied Radio Corporation Altec Lansing Corporation A M I Incorporated American Ellte, Inc. Arnhold Ceramics, Inc. Audak Co. Audiogersh Corporation Audio Speclalties	72 39 47 71 69 54 51 52
Bard Record Company, Inc. Bell Telephone Laboratories Bradford & Company British Industries Corporation Brociner Electronics Corporation Butler, B. B. Mfg. Co., Inc.	71 16 67 3 49 62
Cinema Engineering Co. Classified Ads, Collaro Record Changers	71 70 59
Discus Corporation du Pont de Nemours, E. T., & Co. (Inc.), Film Dept. 34. Dyna Company	72 35 59
Electro-Sonic Laboratories, Inc Electro-Voice, Inc Cover 4, 12, Electro-Voice Sound Systems Ercona Corporation	65 13 71 70
Fenton Company	69
General Electric Company Gray Research and Development Co., Inc.	53
Harman-Kardon, Inc. Harvey Radio Co., Inc. Heath Co. High-Fidelity House Hollywood Electronics Hughes Research and Development Labor-	33 57 37 71 71
Hycor Co., Inc.	6 2
Karlson Associates, Inc Kierulff Sound Corporation Kingdom Products, Ltd	70 71 55
L <mark>ansing, Jame</mark> s B., Sound, Inc. Leonard Radlo, Inc. Lorenz	72 63 55
Measurements Corporation Metzner Engineering Corporation Minnesota Minling and Mfg. Co Mullard Overseas Ltd Munston Mfg. Inc	68 41 5 9 66
North American Philips Co., Inc.	8
Ortho-Sonic Instruments, Inc.	71
Pickering & Company, Inc Pilot Radio Corp. Presto Recording Corporation Professional Directory	15 43 7 71
Racon Electric Co., Inc	r 2
Rauland-Borg Corporation Rek-O-Kut Company Cove Reeves Equipment Corp. Rockbar Corporation Robbins Industries Corp.	60 61 48 71
Santa Monica Sound	10 45 58
Triad Transformer Corp Tung Sol Electric, Inc	64
United Catalog Publishers, Inc	68 72

NEW!!! VOLPAR PROFESSIONAL ARM



Extra low total mass-smaller stylus work load---tracks with less than one gram vertical stylus force exclusive micrometer style counterbalance-all nylon bearing surfaces to reduce friction and resonances—easy stylus in-spection by simply lifting arm off base —adjustable height—standard cart-ridge mountings — satin aluminum finish—available in sizes listed below, less cartridge.

Pivot to	Overall	Maxi- mum	2nd Harmonic
Needle	Length	Tracking	Distortion
		Error*	Index**
10 Inch	14 Inch	2.7°	.5° per inch
12 "	17 "	2.1*	.4
14 "	źi "	1.8*	.3* " "

Any Length \$14.95 **Direct from Manufacturer** * Based on 12 Inch record ** The percentage of 2nd harmonic distor-tion, which is a function of arm design, is directly proportional to the distortion index.

Write today

VOLPAR 4404 West 22nd Street

Panama City, Florida CIRCLE 72C





AUTOMATIC RECORD CHANGER

*

AVAILABLE AT ALL LEADING DISTRIBUTORS CIRCLE 72D

AUDIO • MARCH, 1956



Subject: Induction Motors

The motor is probably the most important part of the turntable. Yet, it is amazing how little information is generally furnished about its performance. Examine most specifications, and the only reference you may find is "4-pole induction".

It is true that "4-pole induction" is not to be ignored. It is, at least, evidence of the use of a type superior to the 2-pole variety. But, there is more to a motor's performance than type — especially in this application.

The motor provides the necessary motion to the record. But, it is also a common source of vibration, and a notorious cause of rumble, wow and flutter. Unless the motor is built to provide a smooth, steady flow of power it is virtually useless for high quality turntables.

That is why Rek-O-Kut devotes so much attention to the motors used in the Rondine and Rondine Jr. turntables. To begin with, every motor delivered to Rek-O-Kut is subjected to a rigid inspection. The motors are first placed on 'run-in' racks, where they are permitted to run for at least 12 hours. This serves as an effective check against over-heating, seizing and general break down failure. If operating properly, this warm up brings the motor to maximum efficiency -- ready for speed measurements and other tests.

Bearing tolerances are carefully measured. Motors that do not come up to Rek-O-Kut standards are disassembled and rebuilt. Rotors are then tested for dynamic balance and corrective measures applied where necessary.

The next important step is to determine each motor's rpm speed. This figure is then used to calculate the exact diameter for each step on the pulley so that the pulley-idler ratios will give the correct rpm for each record speed.

The grinding of the speed-steps on the pulley is one of the most fascinating procedures in the entire process. In order to assure absolute concentricity of pulley-to-motor shaft, the lam-

Reprints of this and other ads in this series may be obtained by writing to Dept. PC itex material of which the pulley is made is first drilled and press-fitted over the motor shaft. The motor is then connected and run so that the shaft and pulley material revolve as one piece. With the motor thus acting as its own lathe, and the shaft as its own center, the lamitex is ground down to the predetermined diameters. In this way, the pulley is absolutely centered and balanced on the shaft.

UNC TURNTABLES

After re-checking, the motor is installed in a Rondine or Rondine Jr. turntable. Shock mounting and acoustical filtering are employed to isolate the motor from the chassis. The turntable is then turned on, and after the warm-up period (about 15 minutes) stroboscopically checked for speed. After speed corrections are made, no further adjustments are necessary except, possibly, after long periods of use.

The induction motor is only a small part of the story. Rek-O-Kut quality control extends into every detail of turntable production. At other times we shall discuss the hysteresis motor – the idler and other parts, which influence performance. All to help you visualize and understand that quality is a full time job.

These are the REK-O-KUT

3-Speed

Kondine

Rondine	Delu	xe with	hysteresis	motor	 \$129.95
Rondine	with	4-pole	induction	motor	 79.95

2-Speed

Rondine Jr. Model L-34 (331/3 and 45 rpm)	49.95
Rondine Jr. Model L-37 (331/3 and 78 rpm)	49.95
(4-pole Induction Motors)	



by writing to Dept. PC-1 REK-O-KUT COMPANY • 38-01 Queens Bivd., L.I.C. 1, N.Y. Makers of Fine Recording and Playback Equipment Engineered for the Studio • Designed for the Home

















Combines **Best Features** of ALL Pickups!

Electro Voice

NEW IMPROVED 80 SERIES ULTRA-LINEAR CERAMIC CARTRIDGE

THIS TRUE HIGH-FIDELITY cartridge embodies the most advanced concept in pickups. Combines all the benefits of ceramic and magnetic cartridges (with none of the disadvantages) in one pickup that fits any arm or plug-in head! Enjoys absolute freedom from unwanted case resonance because of unique, die-cast housing. Not affected by moisture or humidity.

TWO BASIC SERIES. Standard Model 80 Series replaces most ceramic or crystal cartridges. Model 80M Series provides replacement for all magnetic pickups with no adjustments or circuit modifications required.

Here's Why You Should Use This **Completely New Ceramic Cartridge**

SUPERLATIVE RESPONSE! 20 to 20,000 cps. LOWEST INTERMODULATION DISTORTION! Less

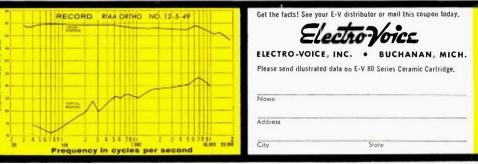
HIGH OUTPUT! 80 Series, 500 millivolts. 80M Series, 25

NO HUM! Absolutely non-inductive. Not sensitive to

E-V 80 Series Turnover Pickup Provides Extra Benefits. Two independent generating cartridges in one! Full power for stylus in use . . . no distortion or resonance from unused stylus.

TYPÉ	STAND- ARD E-V MODEL	MAG- NETIC REPLACE- MENT	S TYLUS	NET	RECORD
Single Play	81 S	81SM	0.3M Sapphire	\$9.60	16 RPM Extra Fine Groove
Single Play	81 D	81 D M	0.3M Diamond	23.10	16 RPM Extra Fine Groove
Single Play	82S	82SM	3M Sapphire	9.60	78 RPM
Single Play	82D	82DM	3M Diamond	23.10	78 R P M
Single Play	84S	84SM	1M Sapphire	9 60	45.33,16 Talking Book
Single Play	84D	84D M	1M Diamond	23.10	*45.33.16 Talking Book
Turnover	85TD	85TD M	0.3M Diamond 1M Diamond	48.00	16 RPM Extra Fine Groove *45.33,16 Talking Book
Turnover	86T D	86T D M	1M Diamond 3M Diamond	48.00	*45,33,16 Talking Book 78 RPM
Turnöver	86 T	86T M	1M Diamond 3M Sapphire	34.50	*45.33.16 Talking Book 78 RPM
groov denot	e stylus; es 0.3 m	the num	eral "2" denotes e groove tip, "D"	78 rpm denotes	imber indicates micro- tip; the numeral ``1`' one or more diamond 78 rpm Microgroove.

LABORATORY PROOF OF EXCEPTIONAL PERFORMANCE



than 3% at 18 cm sec. millivolts at 5.5 cm sec. motor and transformer fields.

www.americaniadiohistorv.com

HIGH COMPLIANCE! 3 x 10-6 cm/dyne-several times the average hi-fi pickup compliance.

NO PREAMP REQUIRED! Standard 80 Series works in any amplifier input not having magnetic cartridge equalization. 80M Series works into any magnetic cartridge input.

NO MODIFICATION NEEDED.