

...the original magazine about high fidelity!





NEW CIRCUITRY, NEW FEATURES, NEW IDEA IN STEREO

"Modern" is not the word. Perhaps "ahead-of-its-time" is a bit more descriptive of the new Altec 708A "Astro." How else would you describe an all-in-one stereo center full of features and facilities never before available in a single package?

For example, consider its circuitry. Transistors are combined with new frame grid tubes to gain the best qualities of each. As another example, consider its unique stereo headphone facilities. The output receptacle is in the rear; you may leave the headphones plugged in permanently, out of sight when not in use. The headphone switch, however, is located conveniently on the front panel.

Or, consider the unique tape recording monitor that functions much like monitors in professional recording studios. Namely, it permits you to monitor any source material two ways during recording: the instant signal enters the record head or directly from tape, the moment it is recorded. And these features are only a sampling. Truly, the "Astro" is "ahead-of-its-time" even down to the smallest details such as the exclusive friction-lock controls that obsolete awkward dual knobs found on conventional stereo equipment.

COOLNESS OF TRANSISTORS - PRECISION OF FRAME GRID TUBES

For cool operation, Altec makes judicious use of transistors. For highest sensitivity and quietest performance imaginable, new ultra-precise frame grid tubes are used. This proper combination of transistors and tubes in the "Astro" has produced results that are just this side of miraculous.

The "Astro" is sensitive, stable and completely consistent in its performance (topnotch!) and utterly free of drift. Indeed, it is the first truly practical stereo center because transistors in the power stage make it run cool for hours on end. Unlike ordinary "hot boxes," the "Astro" secures peak operating efficiency and maximum life from resistors, capacitors, and other subcomponents in its circuitry. And, because it runs cool, the "Astro" is the first practical unit for built-in installations.



50 watts from an area the size of a postcard!

That's the magic of transistors: the four shown at left make up the power stage of the "Astro."

In all, 12 transistors and 17 tubes are used in this entirely new stereo center that is rated several years ahead of its time.

WHAT MAJOR COMPONENTS ARE INCLUDED IN THE NEW "ASTRO"?

Five integrated stereo components are packaged in a compact 6" x 15" x 13½" cabinet: FM, FM multiplex, AM, dual-channel preamplifiers, dual-channel power amplifiers. The wide band FM tuner features 1.5 microvolt sensitivity (equivalent to 0.75 microvolts with matched 72 ohm antenna) to assure highest gain, lowest noise. A built-in FM stereo multiplex receiver provides 30 db stereo separation between channels over the entire audio range. To take all guesswork out of tuning, a monitor light goes on automatically when stereo signal is received. The AM tuner provides high sensitivity and excellent image and IF rejection.

The preamplifier section features a complete complement of controls and includes facilities for everything from record and tape player to the stereo headphones. Powerful dual-channel amplifiers deliver 25 watts each down to 20 cycles (IHFM standard) with ± 1 db, 20-20,000 cps frequency response,

YOU MUST SEE & HEAR THE "ASTRO"

Feel it, too, for that all-important coolness. At your Altec Distributor's now. Or, for information, write Dept. A3

© 1962 ALTEC LANSING CORP.



A Subsidiary of Ling-Temco-Vought, Inc.

ALTEC LANSING CORPORATION

1515 S. Manchester Ave., Anaheim, California 161 Sixth Avenue, New York 13, New York

AUIII

HENRY A. SCHOBER Business Manager

SANFORD L. CAHN Advertising Director

EDGAR E. NEWMAN Circulation Director

Representatives Bill Pattis & Associates, 4761 West Touby Ave., Lincolnwood 46, Ill.

James C. Galloway, 6535 Wilshire Blvd. Los Angeles 48, Calif. MARCH, 1962

Vol. 46, No. 3

Successor to RADIO, Est. 1917

C. G. McProud · Publisher

DAVID SASLAW . Editor

JANET M. DURGIN Production Manager

Contributing Editors EDWARD TATNALL CANBY JOSEPH GIOVANELLI HAROLD LAWRENCE CHARLES A. ROBERTSON CHESTER SANTON HERMAN BURSTEIN

AUDIO Articles

A High Quality Stereophonic Mixer The Frequency-Response Specification 24 Mannie Horowitz Electronic Organ Tone Generators-In Two

19 Robert Gerbracht

30 D. Wolkov Parts-Part II

AUDIO Reviews

Light Listening

8 Chester Santon

Record Revue 46 Edward Tatnall Canby Jazz and All That 54 Charles A. Robertson

AUDIO Profiles

Fisher Stereo Control Amplifier Kit 40 KX-200 Fisher FM-Stereo Tuner Kit 40 KM-60

Heath Oscilloscope 43 Model 10-21 Omega Transistorized Stereo Amplifier 44

Model 1600

H. H. Scott Speaker System 44

AUDIO in General

Audioclinic

Joseph Giovanelli

Letters Audio ETC 12

Edward Tainall Canby

Editor's Review 16

Tape Guide 34 Audio Teasers 38

Herman Burstein

New Products 60

Norman H. Crowburst

This Month's Cover 65

About Music 66

Harold Lawrence

Industry Notes 71 Advertising Index 72



AUDIO (title registered U. S. Pat. Off.) is published monthly by Radio Magazines, Inc., Henry A. Schober, President; C. G. McProud, Secretary, Executive and Editorial Offices, 204 Front St., Mineola, N. Y. Subscription rates—U. S., Possessions, Canada, and Mexico, \$4.00 for one year, \$7.00 for two years; all other countries \$5.00 per year. Single copies 50¢. Printed in U.S.A. at 10 McGovern Ave., Lancaster, Pa. All rights reserved. Entire connents copyrighted 1962 by Radio Magazines, Inc. Second Class postage paid at Lancaster, Pa.

RADIO MAGAZINES, INC., P. O. Box 629, MINEOLA, N. Y. Postmaster: Send Form 3579 to AUDIO, P. O. Box 629, Mineola, N. Y.



DO YOU LIVE NEAR ONE OF THESE STEREO-FM CITIES?



Ariz., Phoenix: KEPI, KNIX
Calif., Fresno: KCIB, KXQR
Los Angeles: KFMU, KMLA
Oceanside: KUDE
Sacramento: KSFM
Santa Barbara: KMUZ
San Diego: KGB, KLRO, KPRI
San Francisco: KPEN, KBAY
San Jose: KSJO
Visalia: KONG
Woodland: KATT
Conn., Newton: WGHF
Dela., Wilmington: WJBR
Fla., Miami Beach: WAEZ, WVCG
Orlando: WHOO
Sarasota: WYAK
Ga., Columbus: WRBL
III., Chicago: WEFM, WFMT, WKFM
Rock Island: WHBF
Ind., Evansville: WIKY
Indianapolis: WFMS, WISH
Iowa, Des Moines: KDMI
Kans., Lawrence: KANU
Wichita: KCMB
Md., Towson: WAQE
Mass., Boston (Waltham): WCRB
Lynn: WUPY
Mich., Detroit: WOTM, WGPR
East Lansing: WSWM
Grand Rapids: WJEF, WOOD
Minn., Minneapolis: WAYL, KWFM
Mo., Kansas City: KCMO
St. Louis: KCFM, KSHE, KWIX
Nebr., Omaha: KOAL
Nev., Las Vegas: KORK
N.J., Dover: WDHA
Long Branch: WRLB
N.Y., Garden City: WLIR
New York: WQXR, WTFM
Schenectady: WGFM
Syracuse: WSYR
Westbury: WGFM
N.C., Burlington: WBBB
Ohio, Akron: WDBN
Cleveland: WNOB
Columbus: WBNS
Middletown: WJAC
Norristown: WJAC
Norristown: WJFF
Ore, Eugene: KFMY
Portland: KPFM
Portland: KPFM
Sc., Spartanburg: WSPA
Texas, Dalias: KIXL, KSFM
Houston: KODA, KFMK, KGHM
Wichita Falis: KNTO
Va., Richmond: WFMV
Wash., Seattle: KISW, KLSN
Wisc., Milwaukee: WFMY



If so, see your Sherwood dealer right away! The FM stations listed above are now-or soon will be-broadcasting in Stereo. To enjoy fully this thrilling new experience, you need the incomparable Sherwood S-8000 FM-Stereo Receiver and a pair of Sherwood SR3 "Ravinia" Loudspeakers. See and hear these superb stereo starters at your Sherwood dealer. Sherwood Electronic Laboratories, Inc., 4300 N. California Ave., Chicago 18, Illinois. For details, write Dept. A-3.

only for those who want the ultimate



The new B&O 200 convertible microphone comprises two ribbon elements in a rotating housing for controllable separation with ideal point-pickup for multiplex compatibility. Its performance surpasses even the famed B&O 50 and 53. Standard 200 \(\Omega\) impedance, phase switch, T-M-O switch; accessory matching transformer.

Write for detailed specifications

DYNACO, INC.

3912 Powelton Ave. • Phila. 4, Pa. CABLE ADDRESS: DYNACO, PHILA.



Internal Circuit Grounding

Q. I would welcome information on the following question. In reading articles in Audio and other magazines, there appears to be two schools of thought in regard to grounding of amplifiers. Both schools agree that the internal circuit ground should be made to the chassis at one point only, usually at the input jack. One school uses regular hookup wire to run separate wires from each component to the single ground from each component to the single ground point. The other school uses a single, heavy ground bus, grounded at one point and run through the amplifier with the ground points tied on to it. It appears that the order of the grounding points on this bus is critical. My question is in two parts:

1. Is either method superior to the other? 2. In the ground bus method what order of grounding to the bus would be best for a first try? Arthur L. Stanhope, Haddonfield, New Jersey.

A. First of all, when constructing amp-A. First of all, when constructing amplifiers, unless they are of the integrated type, containing the preamplifier together with the amplifier, I am not fussy about grounding. I often make chassis grounds at whatever point seems convenient to the particular circuit, and use neither method you mentioned.

When it comes to a circuit which has the gain possessed by a preamplifier and which must handle low-level signals, more care in grounding must be observed. Both the bus system and the hookup wire approach are good schemes. I don't think there is much to say for one method over the other. I prefer the use of the hookup wire rather than the bus since the bus makes for difficulties in laying out the parts in some instances. Notice that my preference is not based upon the relative hum-rejecting abilities of the two schemes. With extremely high-gain circuits, such as those required for some low-output tape heads, I believe that the hookup wire system possesses somewhat superior performance possesses somewhat superior performance capabilities. This system is so wired that the ground for each stage is returned to the main ground point. This eliminates the possibility of any hum loops being developed along the ground bus.

As for the order of ground placement when using the bus approach, there is a very simple explanation for this. You know that the end pearest the input handling

that the end nearest the input handling the smallest signal is grounded to the chassis. This point is located near the first stage of the equipment. All grounds from the first stage are made to one point. Then comes the grounds for the second stage, the third stage grounds, and so on. I like

* 3420 Newkirk Ave., Brooklyn 3, N. Y.

to bring my filament grounds directly to the main ground—to the chassis—so that they won't cause hum voltage to be introduced won't cause hum voltage to be introduced along the length of the bus bar. It would be a good idea to return the B filter capacitor leads to this same, main ground point. The centertap of the power transformer is returned here also. These are some of the most important considerations in grounding circuit elements within an amplifier. By observing these precautions, you can produce virtually hum-free peryou can produce virtually hum-free performance from your preamplifiers, provid-ing that care is taken in filtering of B and filament supplies, and that hum is not picked in the input devices such as tape playback heads or phono cartridges.

When using the hookup-wire system you

do not need to run a wire from each individual component to the main chassis ground. It is sufficient to run the grounds from each stage to a tie point and take this stage ground tie point to the main ground via hookup wire.

A.C. and D.C. Balance Circuits


Q. Many amplifiers have pot controls for d.c. balance of the output tubes. Many of the newer amplifiers are appearing with a.c. balance controls as well. What is the

advantage or purpose of an a.c. balance control? How is it adjusted? Arthur L. Stanhope, Haddonfield, New Jersey.

A. Let's look at the push-pull output stage to see why we need the a.c. balance control. We want the d.c. adjusted in the push-pull amplifier so that equal current flows through each half of the output transformer. This will prevent saturation of the iron in the transformer. When the iron core of a transformer is saturated, the inductance of the transformer decreases. When the circuit is unbalanced, the d.c. magnetization of one balf of the primary of the output transformer is not counteracted by the same force in the other half of the transformer. Even if, under these or the transformer. Even if, under these conditions, no saturation has resulted, the transformer will not be able to handle the amount of audio which could otherwise be handled when the d.c. is correctly balanced. This previously-mentioned fall in inductance is likely to occur during low-frequency passages because these passages contain the greatest amount of audio power.

Therefore, these bass tones will not be reproduced cleanly.

It would also be nice if each half of the output stage of the amplifier would recieve the same amount of signal from the driver. This would give maximum power output and minimum distortion because the push-pull action of the stage is correctly func-tioning. Not only is it a matter of the performance of the stage as a whole, but



"Which cartridge do you recommend for the Type A?"

"Can I use the professional models?"

THE ANSWER IS: Use the cartridge of your choice ... any manufacturer, any model!

The arm on the Type A will bring out the best in any cartridge ...tracking (and tripping) at the lightest pressure specified by the cartridge manufacturer. This includes the professional models, which were developed originally for separately-sold tone arms because of their high compliance.

Now, Garrard integrates precisely such an arm into the Type A Automatic Turntable. This is a dynamically-balanced, counterweighted arm, designed and built with the same precision, the same balance, the same free-

dom from friction, the same playback characteristics and low resonance expected in tone arms separately sold, regardless of price.

The Type A arm, operating in conjunction

with a weighted, full-size, non-magnetic turntable; a laboratory-balanced, double-shielded motor; and (when you want it) the gentlest automatic record-handling mechanism ever designed; rewards you with the full measure of the magnificent reproduction achieved by any of the latest, finest, stereo cartridges.

Extravagant concept, yes...but the price of the Garrard Type A

Automatic Turntable is exceedingly modest, only \$79.50.

For illustrated literature, write Dept. GC-12, Garrard Sales Corporation, Port Washington, N.Y.

GARRARD'S LABORATORY TYPE A
AUTOMATIC TURNTABLE

www.amorioanradiohietery.com

the Weathers Moderne Trio ... a complete, three channel stereo speaker system which gives full stereophonic reproduction in every part of any size room. It consists of two full range speakers and a unique Hideaway non-directional speaker that is completely concealed from view. You can place it anywhere - and still be sure of superb performance. The Moderne Trio is the smallest and most efficient stereo speaker system yet devised. It fits any size room and blends with any decor. It produces to perfection all stereophonic recordings and adds greater depth to monaural discs.



Moderne Stereo **Speaker**

A superlative instrument with the finest performance per cubic inch of any speaker yet devised.



Professional Pickup System

the finest performance per unit of cost in stereo cartridges.

One without the other is excellent . . . BUT . . . Combine the speakers and the Professional Pickup System and the results are far beyond all you've ever hoped for . . .

we guarantee it!

Weathers Industries

66 E. GLOUCESTER PIKE BARRINGTON, N. J.

also it is a matter of the performance of the transformer. If one half of the trans-former is driven harder than the other half, former is driven harder than the other half, it is obvious that magnetizing forces will not cancel out, and the transformer will be more quickly saturated than it would otherwise be. In order to determine whether the grids of the output tubes are receiving equal signal, you can measure between grid and ground of each tube. If they are not receiving equal signal, what can you do about it in most amplifier circuits? The answer is, of course, nothing at all. Only in those amplifiers containing an acceptable. in those amplifiers containing an a.c. balance control can this condition be corrected.
The a.c. balance control makes it possible to adjust the input so that each grid does get the same amount of signal.

The a.c. signal conditions discussed here are not applicable to the output stages

of amplifiers only. They hold true for any

push-pull stage.

Of course excellent performance may be obtained without the a.c. balance control. The use of this type of balance circuit merely imparts the final touch to the equipment—the frosting on the cake as it were.

The Yagi Antenna

What is a Yagi antenna? Nario Brenes, Brooklyn, New York.

A. A yagi antenna is one of a group of antennas known as parasitic arrays. The yagi consists of a dipole, a reflector, and several directors mounted on a boom. To several directors mounted on a boom. To make this arrangement more clearly understandable, consider a heavy rod. At one end of this rod is mounted another rod, this one being much shorter than this first rod, or boom. It is mounted at right angles to the direction of the boom. Near the rod is mounted a dipole—either folded or straight. The physical length of the dipole is slightly less than that of the first rod. The first rod is known as a reflector; the dipole is known as the driven element. Spaced along the remainder of the length of the boom the remainder of the length of the boom are mounted one or more additional rods, or elements as they are called. These will each be shorter than the dipole, and are known as directors.

Somewhere near the center of gravity of this array, a clamp is attached which enables the array, or beam, to be mounted to a mast. Sometimes, rather than being mounted directly on the mast, it is mounted on a rotator. Wires are run from such a rotator to some convenient point near the equipment with which the yagi is associated. The wires are connected to a control box which operates the rotator, and which is provided with some means whereby the direction the yagi points to can be determined. Rotating the antenna and knowing the direction in which it is pointed are very important facets of the total picture

of the yagi, as will shortly be seen.

The end of the boom furthest away from the driven element is the end which points

to the desired direction.
What is the purpose of this? It strengthens the signals received. In other words, let us assume that you are interested in receiving a weak FM station. Your dipole did not work well enough to give you really good limiting. The yagi antenna will probably give you sufficiently greater signal strength to enable the listener to receive the station with no background page. ceive the station with no background noise. The yagi accomplishes this by means of a focusing action of the elements, focusing maximum signal on the dipole portion of

However, this is done with some sacrifice. You somehow never do get something for nothing. Your original dipole would receive signals from two directions in a cardioid (Continued on page 38)

SOUNDTALK

... from the world's most experienced manufacturer of recording tapes



Let's face it ...

4-track stereo does challenge tape quality!

SCOTCH® BRAND RECORDING TAPES MEET THE CHALLENGE WITH OXIDE "POWER," HIGH DIMENSIONAL UNIFORMITY!

New 4-track stereo, with dramatic improvements in sound reproduction and tape economy, puts tape quality to the test—makes the exceptional quality of "Scotch" Brand Recording Tapes more important than ever. For example . . .

Narrow, quarter-width tracks mean that oxides must work harder, and the high-potency oxides in "Scotch" Recording Tapes do just that—permit thinner, more flexible coatings that make intimate head-to-tape contact a certainty.

With 4-track equipment, tiny variations in tape thickness (unnoticed in previous recording systems) may be magnified into level variations, distortion, other sound failures. "SCOTCH" Recording Tapes meet this demand with microscopic precision of both coating and backing thickness

—assure identical full-frequency response with wide dynamic range inch after inch, reel after reel. Width, too, is held to a close tolerance to assure proper track alignment. And exclusive Silicone lubrication provides lifetime protection against wear for delicate 4-track heads. To make the most of 4-track stereo (two- and full-track recording, too), insist on the tape that's the

performance standard of the recording industry..."Scotch" Brand.

SCOTCH Magnetic Tape

Free: Send for Sound Talk Bulletin No. 19— "Handling and storage of Magnetic Tape." For your copy, write Magnetic Products Division, Dept. MCT-32, 3M Company, St. Paul 6, Minnesota.

"SCOTCH" AND THE PLAID DESIGN ARE REGISTERED TRABEMARKS OF MINNESDTA MINING A MANUFACTIRING CO., ST. PAUL 6. MINN, EXPORT, 39 PARK AVE., NEW YORK, CANADA: LONDOM, ORTAND. © 1962, 3M CO.

Magnetic Products Division



Mated to Perfection! THORENS

NEW STEREO TURNTABLE WITH INTEGRATED ARM



THORENS TD-135, COMPLETE WITH INTEGRATED ARM

For the first time, Thorens — in the new TD-135 — offers a component-quality arm and turntable mated with a precision that insures you perfect tracking, perfect sound . . . always . . . with a minimum of installation effort on your part.

There's no compromise whatever with quality such as you usually find in integrated turntable and arm units. THORENS TD-135 is Swiss-precision crafted throughout... true component high fidelity all the way. You get: A precision turntable featuring 4 speeds, all adjustable, with an 8-pound non-magnetic table... plus a completely new, advanced tone arm that's so good we also sell it separately (see below) for use with any turntable of your choice. Exceeds NAB spees for wow, rumble and flutter. Has same belt-plus-idler drive as famous TD-124. Shuts off automatically at end of record. Many, many more features than we can detail. \$110 net



THORENS BTD-12S, 12" PROFESSIONAL TONE ARM

Identical arm included with TD-135, but sold as separate unit. Less than 0.5°/inch tracking error. Built-in cueing device. All adjustments: vertical height; calibrated gram-force; stylus positioning slide; balancing counter-weight. Unique vertical pivot keeps stylus vertical for any height adjustment. Resonance well below audible frequencies. Interchangeable 4-pin cartridge shells. Mounted on board for THORENS TD-124, TD-121 turntables. \$50.00 net

See and hear the THORENS TD-135 and ALL the members of the "TD" family of fine turntables at your franchised dealer's today; there's one for every budget! For additional information, write us direct.

THOREN'S DIVISION

ELPA MARKETING INDUSTRIES, Inc.

New Hyde Park, N. Y.



LETTERS

Higher Harmonics

SIR:

In the January "Letters" column Mr. Richard Simonton stated that he has yet to examine an electronic organ with harmonics higher than 7500 cps. Mr. Simonton, at least three organs (Allen, Artisan, and the new Rodgers) have fundamentals up to 8372 cps and some of the mixture stops may have even a higher fundamental. Obviously, the second harmonic of these fundamentals is in the region of 16,000 cps, which is not difficult to achieve since these notes are not pure sine waves. Some of the reeds and strings may actually have harmonics as high as 20,000 cps.

ALLEN A. HEIBECK 2504 Alvord Lane Redoudo Beach, Calif.

Electronic Organs

CTR .

There are some misleading statements in Mr. Wolkov's article in the February issue. First of all, organs which sell for \$39 are not really electronic organs—they are reed mechanisms with motor-driven blowers which at best may use electronic amplifiers. The most inexpensive electronic organ I know of sells for \$300-400. Secondly, Table 1 does not clearly indicate that a pipe of the length shown will produce only the top frequency in the column. For other notes, frequency and pipe length are inversely proportional. However the table is misleading in that the pipe lengths shown generally refer to pitch registers over an entire manual. For example, a 16-foot register would include notes beginning at 32.7 cps (produced by a 32-foot pipe), plus 5 additional octaves.

Thirdly, the author's conception of scale mathematics seems inaccurate. The frequency of each note is the same as that of the previous note multiplied by the 12th root of 2. This ratio produces the correct, tempered scale. Fourths and fifths are "mistuned" to achieve the relationship mentioned, not to result in altering it. Briefly stated, the scale is based on a frequency ratio of 2, the octave. The ear hears pitch increments and decrements logarithmically. Thus, to divide a ratio of 2 into 12 parts which will be exactly equal as perceived by the human brain, the factor becomes the 12th root of 2. The reason a tuner hears beats between fourths and fifths is that in this tempered scale the numbers arrived at are irrational, bearing no whole-number relationship.

RICHARD H. DORF, President The Schober Organ Corp. 43 West 61st St. New York, N. Y.

He Wants Meat

SIR

I have looked at the instruction manuals of kits built by friends and find that they are complete as to step-by-step assembly but do not give any information on the "whys." I do not intend to become an engineer but would like to know a great deal more about how my set operates.

The question remains, "How can manufacturers be convinced that many people in my category want more meat to chew on?"

DON HASLWANTER 1205 Tyler St. Glendale 5, Calif.

(Simple-write to them! ED.)

What and Why

SIR:

Anyone who is adept with his hands can do a creditable job in building kits—if he follows the instructions. But after a few kits he wants to know what and why as well as how. I feel that a better understanding of what and why will increase his understanding and enjoyment of music just as a person who understands the basic functions of an automobile makes a better driver.

R. C. McINTOSH 84-23 Manton Ave. Jamaica 35, N. Y.



ONLY THE '1 Q2' PROFESSIONAL Monophonic Tape Recorder ROBERTS

gives you . . . Fulltrack or Halftrack * Hi/Lo Impedance input switching * 8/600 Ohm Balanced Output * Self Contained Speaker * Frequency Response: 40 to 15,000 cps at 7½ ips, ± 2db; 40 to 9500 cps at 3¾ ips, ± 3db.
* Signal to Noise Ratio: 50 db below recorded "0" level. * Tape Speeds: 7½" or 3¾" per second. * Wow and Flutter: Less than 0.18% RMS. * Heads: Inline record/playback head in shielded housing; full track or ½ track available. * Motor and Drive: Precision balanced hysteresis-synchronous motor, to speed stabilized flywheel/capstan tape drive. * Amplifier: Professional terminal board wiring used; cast front panel; 6 watts undistorted output. * Equalization: Amplifier record and playback equalization based on broadcast (NAB) standards. * Inputs and Outputs: Jacks provided for low level, high impedance microphone input; high level input; auxiliary speaker or line output; input/output jacks for connecting directly to either or both channels. * Index Counter: Accurate, three digit type. * V. U. Meter: Illuminated, calibrated —10 to +3db. * Operating Position: Vertical or horizontal. * Reel Size: 7" maximum (up to 2400" of tape). * Dimensions and Weight: 15¾" × 14½" × 9½" overall 28 lbs. * Interlocking Controls: Prevent accidental erasure of recorded tapes; instantaneous start and split second acceleration. * Pause Lever: Permits instant stops during recording, simplifies editing and facilitates setting volume level before recording. * Power Requirements: 95 to 120 volts, 60 cycles, 50 W. ★ Self Contained Speaker ★ Frequency Response: 40 to 15,000 cps at 7½ ips, ± 2db; 40 to 9500 cps at 3¾ ips, ± 3db.

101/2" Reel Adaptor Now Available - \$49.50

\$34950



ROBERTS ELECTRONICS, INC.

5920 BOWCROFT AVENUE, LOS ANGELES 16, CALIFORNIA

MFRS. OF ROBERTS SONIC-THESIA, MEDICAL EQUIPMENT, STEREO HEAD PHONES, NEGATIVE ION GENERATORS, AUDIO EQUIPMENT AND MAGNETIC RECORDING TAPE

ROBERTS ELECTRONICS, INC., Dept. A-3-C 5920 Bowcroft Ave., Los Angeles 16, Calif. Please send me:

- ☐ Roberts Stereo Tape Instruction Manual containing stereo and monaural applications. I enclose 25¢ (cash, stamps) for postage and handling.
- ☐ The name of my nearest dealer.

Name_ Address ___

_State City.



The symbol (2) indicates the United Stereo Tapes 4-track 71/2 ips tape number.

Stereo 35/MM Volume 2 Command RS 831 SD

Ordinarily, records that sound good on equipment of modest frequency range, sound even better when transferred to wide-range equipment whose response is flat enough to satisfy the discriminating listener. Last November, I made a point of the fact that Command's first stereo 35/MM release had impressive sound when played on equipment that rolls off sharply in the high end. The peak in the record's mid range, barely noticeable on a system of limited response, was all too evident on the set up I use every day for review of records and tapes.

During the months that followed the release of "Stereo 35/MM," Volume 1, my reviewing equipment underwent only one significant change: a thoroughly up-to-date stereo cartridge that has improved the sound of virtually every record I own. When Volume 2 of this series came along, I immediately checked it with the new pickup—only to discover that the rise in the record's mid-frequency response is still there and is still objectionable with the new pickup. Rolling off the upper end doesn't help. The record fails to respond to moderate change of tone controls the way other discs do these days. I didn't get rid of the exaggeration in Command's recording curve until I set the preamp's cutoff filter at 7000 cps. Such a recording curve hardly does justice to the sound of the diverting arrangements acquired for the amp's cutoff litter at 7000 cps. Such a recording curve hardly does justice to the sound of the diverting arrangements acquired for the orchestra led by Enoch Light, Phil Bodner's piccolo and Doc Severensen's trumpet roam piccolo and Doc Severensen's trumpet roam the upper regions of the scale; a French horn warms the orchestral tonal palette and a tuba underlines the efforts of the lower strings but the highs don't get the break they should. The stereo separation delivers its punch from each channel hut I still come away with the conviction that this is not a complete record. What is missing is the flat response above 7000 cps that other labels are furnishing in their releases. Command deserves a great deal of credit for the sound it is turning out in its classical line but this particular series leaves me cold. leaves me cold.

Keith Textor: Sounds Sensational! RCA Victor LSA 2425

Novelty seekers get the best break in sound in the recordings that compromise this month's RCA Victor pop release. The extra demands placed upon the label's technical resources in the Stereo Action series seem to call forth better work from the personnel in the pressing department. Keith Textor's grab bag of sounds involving chorus and percussion is displayed on good surfaces and the response is invigorating. An assortment of RCA microphones has been used at most of the vantage points with the chorus and brass instruments assigned to Telefunkens. The selection on this record des-Telefunkens. The selection on this record des-tined to get the most demonstration is found

* 12 Forest Ave., Hastings-on-Hudson,

on Band 1 of Side 2. The tune is the traditional favorite, When Johnny Comes Marching Home. Before the arrangers get him off the battlefield, they unleash some cannon fire that is the most realistic I've heard on stereo discs since the days of Vanguard's 21-gun volley in "The Queen's Birthday Salute" and the Mercury recordings for artillery and orchestra. The only other dubbed-in sound playing a role in the arrangements comes from a small train with a decidedly roguish personality. It circles about while the chorus sings Dawn By the Station. The most effective sounds produced in the studio include the percussion battery that sparks the old Chevalier it Mimi and the tap dancing of Tad Vosburgh picked up on a special platform during the picked up on a special platform during the performance of Tea For Two. The brief duel between dancer and drums is a particularly clever example of stereo miking. Balancing the busier moments of the program are relaxed treatments of Irving Berlin's For the Very First Time and Ben Bernie's old theme song, It's a Lonesome Old Town.

Ray Ellis: How To Succeed in Business RCA Victor LPS 2493

Robert Mersey: Kean Columbia CS 8532

Once a record firm acquires the right to release the original cast recording of a Broad-way show, other decisions remain to be conway snow, other decisions remain to be con-sidered. There's one sure way to learn what a record label really thinks of a musical it has under its wing. If a production shows promise while still in rehearsal, plans are then set in motion to record the score in a variety of in-strumental formats. If a show has mixed prospects during rehearsal, instrumental ver-sions may be held in abeyance until the public has had a chance to render its over-the-foot-

lights judgment.

Neither RCA or Columbia has wasted a moment in bringing out orchestral treatments of these two scores. Both shows were obviously considered strong enough to make headway in the market without the benefit of high pame established orchestras. Ray Ellis of big-name established orchestras. Ray Ellis has appeared in several Victor albums but Robert Mersey is making his record debut in the Kean score. Ellis elects a swinging appeared to the control of th the Kean score. Ellis elects a swinging approach in all the bright tunes from Frank Loesser's "How to Succeed." A wordless chorus backs up the bent of Love From a Heart of Gold, Happy to Keep His Dinner Warm, and Been a Long Day. A few phrases are sung in I Believe in You; the title alone is voiced in Rosemary. A Secretary Is Not a Toy is one of the smartest tunes in the original east album but competitive seems to humper to humper. nal cast album but something seems to happen

nal cast album but something seems to happen to it in the conversion. As an orchestral novelty, it sounds for all the world like the Whistler and His Dog.

The music from the Robert Wright-George Forrest musical gets a sophisticated treatment in the Robert Mersey arrangements. Most listeners will find his approach in Kean's music a refreshing one. The scoring is fully as colorful as the instrumental show albums put out by Percy Faith and Andre Kostelanetz. Mersey is a native New Yorker who began his professional career as an arranger for the Woody Herman band. He later spent three years arranging and conducting in England. Upon his return to the States, Mersey wrote and arranged music for some of the prestige drama shows on television—while they lasted. If he

maintains the workmanship exhibited in his first album, Mersey will soon be a leading name in the specialized field of tastefullyproduced orchestral show music.

Kwamina (Original Broadway Cast) Capitol SW 1645

This musical dealing with the birth of nationalism in present-day Africa ran for only 32 performances in New York, Capitol Records 32 performances in New York. Capitol Records decided, however, to assemble the cast for a recording of the score on the day after the show closed. This move, certainly an unusual one in the record business, was prompted by Capitol's conviction that "Kwamina" did not fall on Broadway because of its music, a point borne out by the press reviews when the show opened. The company felt that the score deserved a wider audience than it was able to garner in the theatre. Richard Adler furnished the music and lyrics that propelled Capitol to its decision. The show's plight, in all probability, stemmed from a plot so advanced in its thinking that even today's audience was not quite prepared to accept it. The Adler score attempted to include two types of Adler score attempted to include two types of African music: atonal incantations of strong rhythmic pattern but no melody and the Bantu music of South Africa with ample mel-

Bantu music of South Africa with ample melody in its five-tone scale.

From what I have read about the play, I expected a score somewhat along the lines of Kutt Weill's famous "Lost in the Stars" which also had an African locale, "Kwamina" comes closest to that classic in atmospheric pieces such as The Cocoa Bean Song as delivered by the entire company and A Man Can Have No Choice sung by the owner of one of the best voices in the cast—Brock Peters. The Calypso, originally brought to the West Indies by African slaves, is suggested in the rhythms and double talk of The Sun Is Beginning to Croic Unfortunately, a jarring the rhythms and double talk of The Sun Is Beginning to Crow. Unfortunately, a jarring note is struck just as the scores shows some sign of establishing an identity of its own. In the role of the white lady doctor, Sally Ann Howes, who once played the role of Eliza Doolittle, copies the inflections used by Julie Andrews throughout the second half of Lerner and Loewe's "My Fair Lady." This is a minor rought in casting and direction but it may have point in casting and direction but it may have been one of several factors that led to the show's demise.

Leo Diamond: Foreign Film Themes Reprise O RSL 1706 King of Kings and Other Film Thomas London O LPM 70050

Imported cars have not been the only European products gaining wide circulation in this pean products gaining wide circulation in this country in recent years. Back in the Thirties, European movies were available only in the large urban centers—if you knew someone who could direct you to the right neighborhoods. With luck you might even see an occasional "musical"—the life of Beethoven, perhaps, with a sound track as sour as the visage of the composer. Since World War 2, the burgeoning European movie industry has been sending an increasing number of films to this country. The more recent ones have adopted the Hollywood custom of stressing one or two themes in the background score, thereby making possible the tape album now issued by Lee Diamond. We can't complain of a scarcity of Hollywood movie music on records or tapes Hollywood movie music on records or tapes but comprehensive collections of foreign themes have been a comparative rarity. The only hitch here lies in the fact that you have to take Diamond's harmonica acrobatics along with the more reasonable sound of two pianos, harpsichord, celesta and strings. Diamond has probably earned the gratitude of some listeners in one respect—he doesn't use a zither in the Third Man Theme. The best known music from "La Strada" and "Never on Sunday" is given a bolero tempo. Among the dozen tunes are such well-entrenched favorites as Anna, Carnival from "Black Orpheus" and themes from "La Bolce Vita." "Rocca and his Brothers," "La Ronde," and "400 Blows."

In the London tape, Frank Chacksfield is asked to abandon his blithe carefree style of former years and don the heavy musical robes of the super-spectacle costume films. He can hardly be blamed if the themes from "King of Kings," "The Robe," "Ben-Hur," and "Quo take Diamond's harmonica acrobatics along

The Fisher KX-200 80-Watt Stereo Control-Amplifier StrataKit, \$169.50.*



It has four things that others haven't.

StrataKit Construction. Assembly by totally error-proof stages (strata). Each stage corresponds to a separate fold-out page in the Instruction Manual. Each stage is built from a separate transparent packet of parts. Major components come already mounted on the extra-heavy-gauge steel chassis. Wires are pre-cut for every stage—which means every page. Result: Absolutely equal success by the experienced kit builder or the completely unskilled novice!

Built-In d'Arsonval Meter. For laboratory-accurate adjustment of bias and balance. Assures peak performance from the start; permits 'touching up' for continued peak performance throughout the years, regardless of tube aging. No other single-chassis control-amplifier kit has this vital feature.

Walnut or Mahogany cabinet, \$24.95. Metal cabinet, \$15.95. Prices slightly higher in the Far West-

Third-Speaker Output with Volume Control.

Blends the two stereo channel outputs to feed a third loudspeaker system—at any desired volume level. Ideal for center-channel stereo fill-in or for a mono extension speaker in another room of the home. A Fisher exclusive among control-amplifier kits.

4. The Fisher Name. No comment necessary.

USE THIS COUPON FOR FURTHER INFORMATION Fisher Radio Corporation 21-29 44th Drive, Long Island City, N.Y. A-3-11	FISHER
Please send me without charge the complete Fisher StrataKit catalogue.	8
NAME.	
ADDRESS	
CITYZONESTATE	



STOW THE GROSSIPHIE

America is taking to our new Luxor Stereo tape recorder like Swedes take to Smorgasbord. Among the big factors in the success of this complete stereo sound system is its great crosstalk rejection ability. This means that the port and starboard speakers in your stereo system pull their share of stereo from the tape and nothing more. Made with traditional Swedish care, the Luxor Magnefon has less crosstalk than a pair of glaciers. It does however HAVE all of the finest characteristics that a "dedicated" audiophile could ask for. Any audio dealer in town will fill you in on the frequency responses at all three speeds, (it's truly Hi Fi at 334), and even the cubic dimensions. While you are investigating all this we are sure he will try to sell you one at \$279. If he does—Buy it! In the West he will ask for a few more dollars—Still worth it!



1961 AMELUX ELECTRONICS CORP



Amelux ELECTRONICS CORPORATION
60 East 42 Street, New York 17, N. Y.

	ise write for i thure	illustrated descriptive
		ronics Corporation 1 • New York 17, N.Y.
	Please send	your free brochure to
NA	AE	
ADE	RESS	
CITY		STATE

Vadis" sound pretty much alike. They have to. If they didn't, the producers and the public would feel they were being short changed. The sound on this reel, for all its "heroic" spread, is disappointing. I have a two year old fourtrack Chacksfield tape on this label ("Evening in Paris"/M 70005) that sounds better in side-by-side comparison.

The Many Voices of Miriam Makeba Kapp KS 3274

Remember the days when sound-on-sound recording usually involved a loss in listening quality? I was reminded anew of the progress made in multi-track work while listening to the amazingly clean sound that producer Bob Bollard and recording engineer Bob Simpson have provided in the second album by the new singing star from Africa, Miriam Makeba. In songs about warriors and witch doctors, Miss Makeba produced seven voicings—dubbed one at a time—yet the sound loses none of the clarity found in the rest of this recording that is far from average in technical prowess. The first intimation that this is to be a remarkable record comes in the very first selection, a hunting song and boot dance that sends the stamping feet of dancers across the stage to the accompaniment of large African drums, bells and smoothly agile stick rhythms. In the West Indian ballad Love Tastes Like Strawberries, the silvery sigh of Ernie Calabria's 12-string guitar, heard on the left, and the low boom of percussion on the right provide a startling contrast as backdrop for the voice. In more sophisticated material—the Carnival theme from the movie "Black Orpheus" and "Night Must Fall"—we find Miss Makeba equally at home in music from other continents. Her crystalline voice is heard to best advantage in a little lullaby about a canary. In its moving simplicity, this one song is enough to confirm the belief of many observers that Mirian Makeba is one of the truly great folk singers of our day.

Mantovani: Music of Victor Herbert and Sigmund Romberg

London PS 165

Mantovani recordings have been a vital segment of the London catalog during all the years of the LP record but a surprising number of them are available only in mono versions. At first glance, this release—and a companion disc called "Music of Irving Berlin and Rudolf Friml" (London PS 166)—struck me as another example of duplication until I discovered that not one of these composers had undergone stereo treatment in Mantovani albums. If the orchestra's arrangements have changed since mono days, it would take a battery of experts to establish the point. Woodwinds are now sharing some of the prominence once reserved for the strings. Of course, Mantovani's string section still has plenty of prominence if you hear it under the conditions of preemphasis used on four-track tapes. The recording curve in these discs, fortunately, for the music involved, is quite close to the RIAA specification.

Vienna—City of My Dreams Columbia WL 156

The technique of dubbing the sounds of a city into a recording of its music is hardly a new one yet the Austrian crew involved in this project has turned in a fresh-sounding portrait of Vienna. Most of us have encountered recordings of this type in which the sound effects were burdened with a distortion content greater than that of the studiorecorded orchestra. Here the problem is licked in a very simple way. The extraneous sounds are kept at true background level while the orchestral arrangements are used for maximum effect in pinpointing the lighter side of the Viennese musical scene. Among the sources of local color are the city's cabarets, bars, and wine gardens. Even the leading amusement park has been pressed into service for some of the background atmosphere. The local orchestra under the direction of Karl Grell has the relaxed freedom of authentic Viennese music making.

(Continued on page 67)



PROTECT YOUR RECORD COLLECTION WITH AUTO-POISE ...first self-powered automatic tonearm

Record scratch is a thing of the past with REK-O-KUT Auto-Poise—the first selfpowered automatic tonearm.

For the first time, the flawless performance of the single-play turntable and independent tonearm is combined with convenient pushbutton operation. □ Auto-Poise, the first automatic self-powered independent tonearm, pays for itself by protecting your record collection and high-compliance cartridge.

□ You get ■ unequalled record protection ■ fully automatic operation ■ unexcelled single-play turntable and independent tonearm performance - Ask for a demonstration of Auto-Poise at your high fidelity dealer. Write for free literature today.

AUTO-POISE AUTOMATIC TONEARM, Model AP-320—\$74.95 net. □ AUTO-POISE CONVERTER, MODEL APK, converts existing Rek-O-Kut Tonearms to automatic tonearms-\$49.95. □ REK-O-KUT STEREO TONEARM, Model S-320, with exclusive Omni-Balance and Micropoise, for perfect balance and tracking with high-compliance cartridges-\$34.50 net.



REK-O-KUT

Co., Inc., Dept. A3A, 38-19 108th St., Corona 68, N.Y. Export: Morhan Exporting Corp., 458 Broadway, N.Y.C. Canada: Atlas Radia, 50 Wingold Ave., Toronto 19.

AUDIU ETC.

Edward Tatnall Canby

LAYMAN'S FM STEREO (MULTIPLEX)

I haven't said a word about FM-stereo for almost nine months. Not since last spring, when the new system was first apspring, when the new system was first approved. (I won't count a passing reference to FM-stereo's "phase-2" characteristics, a few issues back.) Good enough reason. It takes awhile for this kind of pudding to cook. And the proof's in the eating, remember. The listening.

member. The listening.

It wasn't until almost the end of last year that, very late one night, Miss Sarah Vaughan suddenly belted out a number from one of my stereo loudspeakers, while her accompaniment dribbled forth out of the other. Stereo! Well, maybe it wasn't stereo but there sure was plenty of separation. I tried my belance control from one tion. I tried my balance control, from one channel all the way over to the other; yes, definitely, this was it. The real ping-pong McCoy. There was Miss V., full-bodied, slightly larger than life and much closer, spang in one speaker. On the other channel she was no more than a faint, off-mike, reverberated echo.

My musical ears were not impressed. But my mind said, by golly, it works. This is no fake. If La Vaughan can do it, so can Beethoven and Mozart. I mean, maybe, Leonard Bernstein and Leopold Stokowski. If you've got separation, you've got everything. (Well, almost everything.)

A Slight Delay . . .

Yes, I'm aware that thousands of ardent audiofans sat up most of one night, back there last June, intent upon hearing the first ten seconds of genuine stereo-on-the-air. (I'm aware that the editorial staff of air. (I'm aware that the editorial stair of our magazine was numbered among the wakeful hopefuls, too.) Not me—though I did ride on the very first train on the new Sixth Avenue subway in N.Y.C., back in the thirties. (Just to show you I can get in a "first" when I feel like it.) I was too with the homeful train this time. I was too much the benevolent cynic, this time. I went to bed early, and figured I'd look into FM stereo in a couple of months or so, maybe by late August. I was much too optimistic, of course. Shouldn't have given it a thought until after Christmas.

Now keep carefully in mind that I am speaking here of layman's stereo (multiplex), as per title. Needless to say, during those six months or so the inner audio world was positively seething with FM-stereo activity, breaking its collective neck in a hundred ways over the frightening task of living up to advance publicity, getting real, audible, workable FM stereo out where it belongs, in the living room. This was a "phase 2" with a vengeance, as almost any participant will admit. I think. Now keep carefully in mind that I am almost any participant will admit, I think, and the problems were genuine all along the way. As a semi-insider, I heard rumors

and talk all the time, from every side—not merely in the building of home stereo tuners but from the transmitter people, who were having their minor disasters, and even from the program departments, who found to their horror that a large proportion of articles are disasters. tion of available stereo disc material wouldn't work on FM-stereo broadcast complex and unforeseen technical allergies, so to speak, phase cancellations, and the like. A frantic time was had even here, auditioning huge quantities of records in the search for something that the System would tolerate; and that, of course, was merely one minor area of problems. There were plenty more, most of which belong in the technical sections of this magazine and which I can do no more than acknowledge as existing. Even such minor annoy-

edge as existing. Even such minor annoyances as that nasty audio beat tone that shows up with some tape recorders. Bias, tangling with the multiplex.

No blame for the delay in multiplex, then. Far from it. Better an honest delay than a too-hasty launching of imperfect equipment, half-baked. There will always be serious problems in this sort of development that simply cannot be foreseen ahead ment that simply cannot be foreseen ahead

of time.

What was the layman's likely first move, towards stereo on the air? Well, I figured first I'd like to try a conversion. After all, but these for some years now we've all had those nicely labeled MULTIPLEX plugs on our tuners, just waiting for a plug-in converter. In any new area, the conversion unit is naturally the first item to be made available. Serves a highly useful, if a temporary purpose. As soon as FM stereo is generally built into most FM tuners of the requisite quality, the conversions will have served their interim purpose and they'll quietly leave the market. So—I'd better begin with a converter.
Well, I never got to one. You see, I had

well, I herer got to one. You see, I had a fine mono tuner sitting in my living room just then, and I figured, why not try the multiplex conversion for this tuner, the conversion for which was being heralded, if I remember rightly, back in midsummer. (I was leery of "all-purpose" converters, to fit any mono tuner, and had already heard of some disquicting mismatches inevitable some disquieting mismatches, inevitable under the circumstances. Better stick to the same brand, I thought, a specific conver-sion for a particular model. I note that today one can acquire an all-purpose converter, the probable bugs having been mainly worked out and anticipated, out of experience. But this was last August.)

So—an exchange of cordial letters and phone calls with the maker of this fine mono tuner. Then a wait. Further exchange of cordial letters and phone calls.

of cordial letters and phone calls. A slight further delay. As I say, I was understanding, and expected just this. Eventually, I got a nice letter saying the conversion unit would probably be available in mid-

November. That was fine with me; so I tactfully waited until mid-December (I do understand these things...) and then tried again. I got back an excellent suggestion from the company: under the circumstances, wouldn't it be more sensible, now, stances, wouldn't it be more sensible, now, for me to turn in my mono tuner and pick up the new model with the multiplex already built-in? An excellent thought, I decided. For in the meanwhile I had discovered that the conversion unit was not quite of the plug-in sort; there was a certain amount of finger work to be done in the process, like replacing the volume control and power switch. I found, unaccountably, that I had chilly feet at this mild prospect. So I said—yes. Excellent idea.

ably, that I had chilly feet at this mild prospect. So I said—yes. Excellent idea. Give me the works—and thus I by-passed the conversion period altogether.

If you will turn to page 46 of the February issue, you'll find our "Equipment Profile" write-up of this very conversion unit, "at long last." Citation MA. The editors sweated out the wait too, and don't tors sweated out the wait, too, and don't think they didn't expect it, just as I did. A conscientious audio designer is more than likely thus to get out of step with his publicity people, who always get there first

with the mostest.

So, as of now, I am still looking forward with utter equanimity to a continued slight delay in receiving the Citation IIIX multiplex tuner, in exchange for the Citation III mono tuner that I still am hanging onto, with the greatest of pleasure. I must say, at this point, that the Citation III has given me, over-all, unusually fine mono FM performance. The longer I wait for Citation IIIX stereo, the more confident I am that the eventual product will be tops. Pil leave Citation there, for the time being, and return to my story about Miss Vaughan.


Pilot's Separation

Miss Vaughan, you see, came to me courtesy of another company, Pilot. (It was another company. Since then, I discover to my astonishment, Pilot has been bought by a corporation that also owns Harman-Kardon, maker of the Citation line.) Pilot was really on the ball this last year. That company somehow got its FM bugs and its designing problems out of the way in relatively short order and, in no way in relatively short often and, in he time at all (just a few months) came out with workable, buyable, practical stereo equipment. I don't mind saying that it was at the editors' suggestion that I inquired at Pilot to see whether they might have some stereo ready to hear. They did, and I received a Pilot 602M, a moderately priced combination unit, combining stereo amplifier and phono preamp, and so forth, with a multiplex tuner all in a single package.

This was, actually, just what I wanted, in a different category. If you are going to get an idea of practical broadcast stereo for the layman, you must tackle various line of inquiry (a) conversions (b) top-quality equipment and, even more important, (c) modestly priced, intermediate equipment of the sort that really will make or break the multiplex market for compo-

Since we've already printed an extensive Equipment Report on this model (Audio, January 1962, page 44), I'll concentrate on the actual experience I have had with this very honestly designed piece of equipment. It has already taught me much, both pro and con, about the larger picture in present-time stereo reception, both at my city location, in the heart of Manhattan,

M MULTIPLE:



4-TRACK STEREO TAPE DECK RP100
Completely assembled, wired and tested. \$399.95

Semi-kit includes a completely assembled and Semi-kit includes a completely assemble tested transport, electronics in kit form. \$299.95

Luggage-type Carrying Case-\$29.95 Standard 19-inch Rack Mount-\$9.95

A top quality stereo tape recorder permits you to build a stereo tape library of your favorite music at low cost. As your musical interests change, you may record the new music that interests you at no additional cost.

interests you at no additional cost.

Perfected 4-track stereo/mono recording, 4 & 2 track playback. True high fidelity transistor electronics, individual for record & playback, plus separate record & playback heads permitting off-the-tape monitor. 2 recording level meters, mixing, mic & level controls, switched sound-on-sound recording. Electrodynamically braked supply & take-up reel motors; hysteresis synchronous capstan motor. Individual solenoids for pinch-roller & tape lifters. All-electric, interlocked push-button transport control & interlocked safety "record" pushbutton. Precision tape guidance & sweep loading — no pressure pads. No slurring or tape bounce problems. Digital turns counter. Vertical or horizontal mounting. Modular plug-in construction. An original, exclusive EICO product designed & manufactured in U.S.A. (patents pending).



FM-AM STEREO TUNER ST96 Kit \$89.95 Wired \$129.95 Includes Metal Cover and FET



70-WATT INTEGRATED STEREO AMPLIFIER ST70 Kit \$94.95 Includes Metal Cover Wired \$149.95 Kit \$94.95 Includes Metal Cover Wired \$149.95 40-WATT INTEGRATED STEREO AMPLIFIER ST40 Kit \$79.95 Includes Metal Cover Wired \$129.95

ST96: FM and AM stereo tuners on one compact chassis. Easy-to-assemble: prewired, pre-aligned RF and IF stages for AM and FM. Exclusive precision prewired EYETRONIC® tuning on both AM and FM.

FM TUNER: Switched AFC (Automatic Frequency Control). Sensitivity: 1.5uv for 20db quieting. Frequency Response: 20-15,000 cps ±1db. Multiplex-ready: Regular and MX out-

AM TUNER: Switched "wide" and "narrow" AM TUNER: Switched "wide" and "narrow" bandpass. High Q filter eliminates 10 kc whistle. Sensitivity: 3uv for 1.0V output at 20db S/N ratio. Frequency Response: 20-9,000 cps ("wide"), 20-4,500 cps ("narrow").

BOTH AMPLIFIERS: Complete stereo centers plus two excellent power amplifiers. Accept, control, and amplify signals from any stereo or mono source.

ST70: Cathode-coupled phase inverter circuitry ST70: Cathode-coupled phase inverter circuitry preceded by a direct-coupled voltage amplifier. Harmonic Distortion: less than 1% from 25-20,000 cps within 1 db of 70 watts. Frequency Response: ±½db 10-50,000 cps. ST40: Highly stable Williamson-type power amplifiers. Harmonic Distortion: less than 1% from 40-20,000 cps within 1 db of 40 watts. Frequency Response: ±½ db 12-25,000 cps.



(Patent Pending)

NEW FM MULTIPLEX AUTODAPTOR MX99 Kit \$39.95 Wired \$64.95 Cover optional \$2.75
An original EICO
contribution to the art of
FM Multiplex reception.

Designed for all EICO FM equipment (HFT90, HFT92, ST96) and any other component quality, wide-band FM tuners having multiplex outputs, the new MX99 incorporates the best features of both matrixing and sampling techniques. It is free of phase-distorting filters and provides the required, or better-than-required, the provides the required. provides the required, or better-than-required, suppression of all spurious signals including SCA (67kc) background music carrier, reinserted 38kc sub-carrier, 19kc pilot carrier and all harmonics thereof. This is very important for high quality tape recording, where spurious signals can beat against the tape recorder blas oscillator and result in audible spurious tones in a recording. This adaptor will synchronize with any usable output from the FM tuner and will demodulate without significant distortion tuner outputs as high as 7 volts peak-to-peak (2.5 volts RMS).

The MX99 is self-powered, provides entirely automatic stereo/mono operation and includes low impedance cathode follower outputs to permit long lines. An indicator lamp turns on when the station selected is broadcasting multiplex stereo. A separation of 35db between channels is typical across the entire audio spectrum. An over-all gain of unity is provided from input to output on both stereo and mono.

EICO, 3300 N. Blvd., L.I.C. 1, ☐ Send free 32-page catalog & ☐ Send new 36-page Guideb which I enclose 25¢ for pos	& dealer's name
Name	
Address	
CityZone	State

Over 2 MILLION EICO instruments in use. Most EICO Dealers offer budget terms. Add 5% in West.

© 1962 Electronic Instrument Co., Inc. 3300 N. Blvd., L.I.C. 1, N.Y.



Listen to the EICO Hour, WABC-FM, N.Y. 95.5 MC, Mon.-Fri., 7:15-8 P.M.

Export Dept., Roburn Agencies Inc., 431 Greenwich St., New York 13

Preserve the Genius of the Musters with the



Natural Sound "Fandberg



MODEL 6 3 SPEED 4 TRACK STEREO RECORD/PLAYBACK TAPE DECK

The remarkable features of this superb unit speak for themselves—records 4 track; plays back 2 and 4 track stereo and mono; records/plays back FM Multiplex Stereocast with magnificent clarity, even at 3 ¾ ips. Permits soundon-sound, track adding, direct monitor from source or tape; has push button controls, three separate Tandberg en-gineered precision laminated heads, hysteresis synchronous motor; installs into HI-FI system. Price \$498. Remote control "F" model also available.



199.50

MODEL 65 3 SPEED 4 TRACK STEREO PLAYBACK TAPE DECK

Another Tandberg triumph - for pure playback of 2 and 4 track stereo and mono tapes with finest frequency response. Extremely versatile; facilities for adding crase and record heads. Price \$199.50.

Tandberg remains unchallenged for clear, crisp, natural sound!

Tandberg of AMERICA. INC. 8 THIRD AVENUE, PELHAM, NEW YORK and in the country, a hundred miles away, with fringe-area reception at its most deadly. I can sum up the 602M major qualities in just two observations.

First, it has the essential quality for stereo reception, the absolute necessity-of-necessities. SEPARATION. La Vaughan sold me not only on Pilot but on stereo broadcasting, all in the space of a few moments! I owe Pilot a real debt of thanks for bringing me then, after so many months of doubt, the first absolutely concrete evidence that stereo broadcasting does, truly, honestly, without the slightest doubt, produce real stereo.

Moreover, Pilot resolved another heavy layman's doubt that had bothered me (and bothers others, I am sure). Even with a minimum signal—and a vast roar of background noise—the separation was excellent. ground noise—the separation was excellent. I had wondered, perhaps innocently, whether separation in any way depended upon signal strength. (I now know that separation can be traded, in the designing, for certain other desired features—if you want them.) Well, it doesn't. Ask Pilot.

Jet Roar

Secondly, that much-discussed 17-db loss in effective sensitivity as between stereo reception and mono reception of the same signal is a stark reality. The Pilot 602M in its role as a moderate-cost but carefully designed over-all performer is not particularly sensitive. Sensitivity is only one of many desirables, remember, and not always needed, either.

In my country home I found that this tuner behaved moderately and nicely on FM mono, receiving dozens of distant stations with complete limiting and perfect silence, picking up the weak ones with varying degrees of steady hiss and/or swish-swish (interference from planes), exactly as might be expected. My ultimate sensitivity test we over weak size of the state of the same test of the sensitivity test, my own weak signal from New York's WNYC 100 miles away, was marginally audible on the Pilot sometimes quite clear, at other times fading to nothing. That's nothing new, you may be sure! It happens with most tuners.

However, on multiplex, as expected, the thin margin of useable reception I had on hand at this critically distant range was drastically reduced. The hiss became a giant roar, like a nearby jet plane, an immense increase in a heavy bass "rumble." Net result was that though I could pick up New York stereo at 100 miles via Pilot, I could not eliminate the background noise to the point where the reception was practical. (I could hear the stereo separationdefinitely and reassuringly. Remember

that

WTFM, our New York all-weather 24hour stereo station, was always audible but was not quite strong enough to limit the stereo noise background. WQXR's Boston Symphony "live" broadcast (via tape) was considerably weaker, come Saturday night. I could just about make out the music, and confirm that the stereo sound still was there. Five minutes of the jet roar was all I could take of that. And nobody else around the East seemed to provide any stereo for me on the occasions when I tried stereo hunting, right across the band. Not a thing. It's amazing, I'm sorry to say, how little stereo there is on the air, even now. Again-this is only to be expected. Let's be realistic. 24 hours a day is an awful lot of time to fill when the hours, days, weeks, months insist on mounting up releutlessly without a break. Still—don't count your stereo chickens too fast. There aren't very many of them, yet.

Let's be realistic, too, about Pilot's 602M and a good many other stereo tuners that fit in the same moderate and popular intermediate category. I said the Pilot was "honest." I mean just that. If I am right, Pilot could have reduced some of this huge roar on weak stereo signals by compromising the stereo itself. (Anybody can do it, of course, by throwing in a low-end filter, to reduce the roar to a hiss; but that also cuts out the bass in the music.) I'm not enough of a technician to know at this point what is involved in the adjustable design parameters here, but I am confident that Pilot's insistence on real, 100 per cent stereo separation even at the possible expense of some extra noise as compared with standard (mono) FM, is both an honest approach and a highly valuable one. After all, we are buying stereo and we want the most of it there is. More sensitivity-without stereo compromise-would help, though.

Let's not underestimate this need for extra sensitivity in multiplex stereo reception. It is a drastic need, for all weakish reception and in all fringe areas. On the other hand, in most urban or near-urban areas-which means just about anywhere within 30 or 40 miles of a strong stationthe sensitivity factor is not so important. There is plenty of reserve and more, in any reputable component tuner-though I wouldn't say as much for some of the weaksister FM receivers of the table-model sort


I've had occasion to run into.

(My Connecticut neighbor has an FM mono table model, with built-in aerial, around 200 yards from my house. I can tune some 60 FM stations (mono) via any normal, medium-sensitive FM tuner plus my rotating house-top antenna. Neighbor M. can get exactly one local station, rather faintly. Fortunately, its a "good music" station and his wife loves it. The thing just plays, all day long, in the kitchen, sitting catty-corner to get the best reception. Turn it halfway around and there's no FM at

Moral: Beware of fringe reception if you buy stereo; get the most sensitive tuner you can possibly pay for. But if you are in a normal location with good, strong signals, receivable on an ordinary folded dipole inside the house (or if you have a better antenna outdoors or in the attic that gives the equivalent), you can buy a Pilot or similar tuner with expectation of complete background silence on FM broadcasts and via the Pilot I can guarantee, firsthand, that you will hear stereo.

I note that the same basic Pilot circuit is available in other forms, including the conversion unit, which if I am right should "work" with virtually any mono tuner.

I note also that current issues of Audio are so full of stereo multiplex tuner ads that I am left gaping with astonishment, and hope that you-all out there understand two things. First, that I am unable to try 'em all, not even in a year, let alone day after tomorrow. And, second, that I chose Pilot for preliminary trial last fall because the Pilot company did get into practical production (as opposed to advertising) very quickly and, last autumn, was clearly one of the few companies out in front in the big race. Things have changed -now there are rivals on every hand, as you may see by looking about you on these pages. I trust that my early experience with Pilot will serve usefully for you layman readers, whatever brand of tuner you try out for yourself, as of now.



Highest Output For Best Quality Professional Quality Basic Amplifier With Amazingly Low Distortion

100 - Watt Basic Amplifier

Model HF-90M

- 1. Silicon diode with high regulating capability is used in rectifier circuit to produce a powerful output of 80 watts without distortion. This unit is so compact that it may be conveniently installed or moved around.
- One of the most distinguished features of the HF-90M is superb lowfrequency characteristics which are rarely found in other amplifiers. The distortion-free output (distortion reduced to 1%) is 75W at 30 cps and 50W at 20 cps.
- 3. This amplifier uses a large output transformer with a core of 5\%" × 4\%" × 13/4", the same in size with that of a power source transformer. Such a large output transformer usually has rather poor high-frequency characteristics and it is difficult to apply negative feedback. In order to overcome such defects, this amplifier has specially designed tertiary coil so that a great deal of stabilized negative feedback may be applied.

The HF-90M is the best professional type basic amplifier featuring exceedingly powerful output, superb tone quality, highly stabilized performance and com-

* Model HF-90MH provided with a terminal for high impedance output (200 ohm) and an output terminal for monitoring is scheduled to be placed on the market together with Model HF-90M.



Specifications:
Elactron tubes: 3 tubes, 2 silicon diodes, Selenium rectifier
Circuit system: 6CA7PP Fixed bias
Gain: 0.99, 80W at 1Kc
S N ratio: Mare than 75db
Output terminal: 4, 8, 16 ohm
Maximum output: 100W
Distortionless output: 80W (Lees than 1% distortion at 1Kc)
Frequency characteristics: 20 c/s-30Kc ± Idb
Residual noisa: Less than 1.5W (at the lowest level)
Voltage: 100, 117V (changeable)
Power consumption: 200W
Dimensions: 14.7/16"(W)×8-1/16"(D)×7-1/16"(H)
Weight: 33.07 lbs



Superb Hi-Fi Sound from Newly Designed Circuit 40-WATT FM/AM/AM STEREO TUNER AMPLIFIER



SM-B201

Standard Type Specially Emphasizing Stability 28-WATT FM/AM/AM STEREO TUNER AMPLIFIER



SM-B200A

Disc Reproduction Noise Is Eliminated 24-WATT FM/AM/AM STEREO TUNER AMPLIFIER


Distributors:

Canada: Importhouse of Canada Scarboro, Ontario

Singapore & Malaya: Hwee Seng & Co. Beach Road, Singapore

PIONEER ELECTRONIC CORPORATION

5, Olowacho 6-chome, Bunkyo ku, Tokyo, Japan



EDITOR'S REVIEW

PERFORMANCE, Si!

N THE PAST FEW YEARS high-fidelity components have achieved quality levels which are truly remarkable—for instance, we noticed in the process of putting together our Test Equipment Roundup in the January issue that the residual distortion of some laboratory-type test instruments actually is as great as the total distortion of several available components. Tube components, that is!

Now, however, there is much talk about the inevitable and imminent transistorization of components. According to the conversations we have heard the changeover is supposed to occur within the next three or four years. Well, perhaps these predictions are correct but we can't help wondering, in view of the unusually high quality of existing tube equipment, why it is necessary to abandon known excellence for the "wee electronic wonders?" Even more to the point, will transistorized equipment perform better than, or as well as, existing components in the equivalent category? It seems to us that unless the latter question is answered affirmatively, transistorization will be a step backwards.

We do not deny the important virtues of solid-state devices; smaller size, less weight, and reduced heat. But these qualities must necessarily take a back seat to performance in high-quality components.

Don't misunderstand, we are neither saying that transistorized components are necessarily worse than tube components nor that conversion to transistors is undesirable; what we are saying is that the decision to convert should be based primarily on performance. And reliability. And serviceability.

STANDARDS

Recently we visited a local audio emporium to purchase a resistor or something, and overheard a conversation which disturbed us somewhat. In effect we heard a salesman saying that the IHFM (Institute of High Fidelity Manufacturers) rating system for amplifiers (music power) was not as valid as the rms rating. Whether or not he is right about amplifier ratings (we have commented upon this in the past), and whether or not he was trying sincerely to help a customer,

we are inclined to believe that the over-all effect is harmful,

First of all, the basis for an industry-wide standard is that it be accepted and used by the entire industry. Because such standards exist, the consumer can be confident that a 20-watt amplifier will not change in power from store to store. The manufacturer can be confident too.

Now, what if the standard is inadequate in that it does not truly standardize the qualities it purports to make standard? It seems to us that the proper procedure would be to fight hard to change the standard—not tear down the system of standards! Indeed, it is vitally important for the consumer to insist on the use of these standards—they are one of the best yard-sticks available to him.

As an interesting footnote, recently the Magnetic Recording Industry Association set up an eleven-man Standards Committee in order to assure consistent high standards in the tape industry. Another step in the right direction.

MEMORABILIA

Fifteen years ago, come May, Audio (then called Audio Engineering) started a course of events which has inexorably led to the magazine (and industry) as we know it today. In the course of these fifteen years, many exciting events have occurred and Audio readers have participated in them. In our May issue we will devote a considerable amount of space and effort to retelling those eventful years. In order to make this as meaningful and interesting as possible, we invite each of you to participate—to send us photographs or other documents which would shed light on the growth of the high-fidelity field. (We promise to use them gently and return them quickly.) Naturally the most useful photographs would show some of the early equipment as well as the important events.

In addition, we invite you to gaze into your crystal ball and predict what you think the next fifteen years holds in store for the high-fidelity field. Do not feel restricted, make your predictions as technical or non-technical as you wish or are capable of. We will tabulate all the predictions and report the results in May. Fifteen years from May it will make interesting reading for any of us still around.

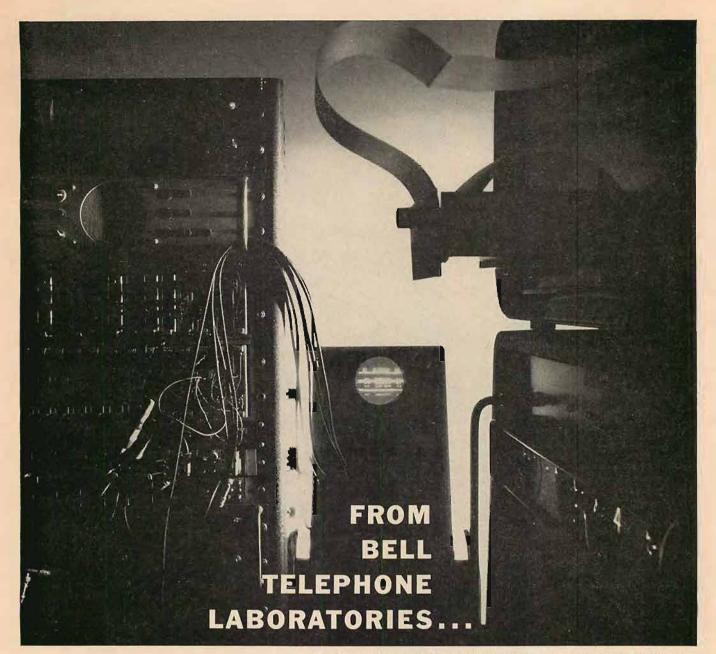
COMPARES...



PICKERING & COMPANY INC. offers the stereo fluxvalve pickup in the following models: the Calibration Standard 381, the Collector's Series 380, the Pro-Standard Mark II and the Stereo 90. Priced from \$16.50 to \$60.00, available at audio specialists everywhere.

"FOR THOSE WHO CAN HEAR THE DIFFERENCE"

Pickering and Company-Plainview, Long Island, New York



The fundamental capabilities of pulse transmission are under study at Bell Laboratories. At a transmission rate of 200 million bits per second, for example, PCM could simultaneously transmit 3000 telephone conversations on a single circuit.

AN INTRIGUING DEVELOPMENT IN TELEPHONE TRANSMISSION

Bell Laboratories engineers have applied a method of transmitting telephone conversations which uses a series of ON-OFF pulses rather than the continuous electrical signals generally used since the time of Alexander Graham Bell's first famous message.

The method is called Pulse Code Modulation. With PCM the telephone caller's voice is sampled every 1/8000th second. Each sample is then encoded into a series of ON or OFF pulses, and these pulse groups are sent over the regular telephone line. Spaced periodically along the line are repeaters which clean up and amplify the pulses. At the receiving end the pulse groups are decoded and the caller's voice is reconstructed.

Since the pulses are of very short duration, it is possible to interlace many different voice messages and send them all over one line. For example, in a PCM system now operating between Newark and Passaic, N. J., a single pair of wires carries as many as 24 one-way voice signals.

Other systems for carrying more than one voice signal over a single telephone line have been developed and are in widespread use. PCM, however, provides special advantages, for example, in cable circuits connecting telephone offices in a congested metropolitan area.

PCM in its present practical form for cable circuits has been made feasible by Bell Laboratories' invention and development of the transistor, the key element necessary for a small economical system.

Currently, PCM systems carrying much larger bundles of communication channels are under study at Bell Laboratories. The goal as always is the improvement of Bell System communication services.



BELL TELEPHONE LABORATORIES

World center of communications research and development

A High-Quality Stereophonic Mixer

ROBERT GERBRACHT*

The avid tape recordist can improve his recordings by use of a mixer. Here is one that will mix four stereo channels (two each high and low level) or eight mono.

sometimes desirable to employ several input signals simultaneously. Such instances occur most often during recording—adding spoken commentary to recorded music, sound-on-sound techniques, and other special effects. When more than one input source is employed it is necessary to supply means of switching from one to another, controlling the amplitude of the signals, fading them in and out, and mixing them as desired. It is the purpose of the mixer to perform these operations smoothly and without noticeable discontinuities in the output.

Mixers come in all sizes and forms depending upon their projected use. They may be divided into classes defined by the inputs: high or low impedance, constant or variable impedance, high or low amplitude. Further diversification arises according to whether or not amplification is provided during the mixing process. By and large equalization is applied before the mixing stages, but even this function may be performed simultaneously with the mixing.

The dividing line between high and low impedances for the purposes of this article will be taken as some few kilohms. Obviously the dividing line is somewhat vague—in practice, however, things are much improved, for there is a gap in the range of impedances of commercial

* 315 S. Chester Ave., Pasadena, Calif.

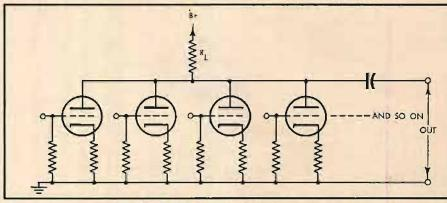


Fig. 2. The "common-plate" mixer.

devices between about 600 ohms to perhaps 10,000 ohms. A similar situation exists in the case of signal levels—the dividing line may be taken as perhaps 50 mv, although 20 mv would be a large "low-level" signal, and perhaps .1 volt is closer to usual "high-level" signals. It is up to the mixer to accommodate the wide latitude of impedances and output levels and to function properly throughout as broad a range as possible.

Design Considerations

The most common signal sources are: high-level high-impedance (tuner, preamplifier output, ceramic cartridges, and so on); low-level high-impedance (magnetic cartridges, some microphones); and low-level low-impedance (other microphones). High-level low-impedance sources are rarely found outside of the

usual 600-ohm studio line. For convenience and simplicity we will consider only high-impedance sources. Now the signals to be mixed must be of the same order of magnitude; hence low-input signals must be amplified to the level of the high-level inputs before mixing. Since preamplification is necessary at any rate, the output then being high impedance, the choice of a high input impedance mixer in no way limits the versatility of the device. It is only necessary to provide a suitable means for amplifying the low-level signals by a factor of perhaps 40-60 db, taking pains that the input impedance of the preamplifier matches that of the signal

Magnetic cartridges require equalization and should be terminated in a fixed impedance (usually 47,000 ohms). Withour further discussion it is assumed that the signal from such a cartridge will be amplified and equalized in the usual fashion and presented to the mixer as the (high level) output from some preamplifier. Microphones require no equalization-preamps suitable for high impedance microphones are included in the mixer described in this article. Although low-impedance microphones are often superior to their higher impedance counterparts, the microphone may be terminated in a snitable transformer and the output changed to high impedance with little trouble and moderate expense. Alternately, the output may be sent through a transistor circuit in the




Fig. 1. The completed mixer.

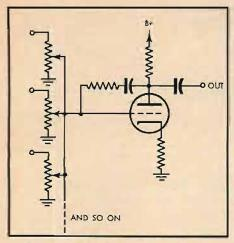


Fig. 3. The "anode-follower" mixer.

contact the signal must be on the order of at least 100 mv, i.e. a high-level signal. Hence all low-level signals must be amplified before the attenuator. This is no drawback, however, since amplification of low-level signals is necessary before mixing anyway.

Probably the most popular and common type of multi-input mixer-amplifier is the common-plate circuit shown in Fig. 2. This circuit has the advantage of complete isolation between inputsno amount of change in the levels of any input has any effect on that of any other, an important requirement for any mixer. On the other hand, one tube section is required for each input. An alternate design, Fig. 3, utilizes plate-

are eliminated for simplicity. Then $\mu e_1 + i_1 r_p = \mu e_2 + i_2 r_p = \dots = -i_T R_L$ where $i_T = i_1 + i_2 + i_3 + \dots + i_n$. Hence $\mu (e_1 + e_2 + \dots + e_n) + \dots$ $r_p(i_1+i_2+\ldots+i_n) \equiv -i_T n R_L$ so that $\mu (e_1 + e_2 + ... + e_n) =$ But $e_o = i_T R_L$ so that $e_o = \frac{-i_T (r_p + nR_L)}{nR_L}$.

pectively (tubes assumed identical).

Here eo is the signal output while ei is

the jth input signal. Cathode resistors

 $-\frac{\mu R_L}{r_p + nR_L}(e_1 + e_2 + \ldots + e_n)$ Eq. (1)

From this it is seen that all signals are mixed evenly and also that any given input is amplified by a factor

 $A = -\mu R_L/(r_p + nR_L) \quad Eq. \quad (2)$

This compares with the usual expression for a triode amplifier gain A = $-\mu R_L/(r_p+R_L)$ so that the gain is altered by the factor $(r_p+R_L)/(r_p+R_L)$ nRL). For triodes this often approximates 1/n indicating that amplification is markedly lessened in the mixer. Moreover, due to the shunting of the load resistor by the plate resistance of the various tubes it is evident that the output voltage for some given amount of distortion is reduced in the ratio r_p / $[r_p + (n-1)R_L]$ from that of the single amplifying stage. But as the output from the mixer need be only a few volts this limitation is not serious.

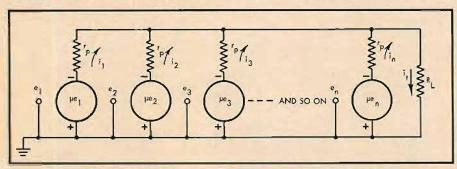


Fig. 4. The equivalent circuit of the common-plate mixer for n inputs.

grounded-base configuration which has the properties of low-input impedance and high-output impedance. From here it may proceed to the high-input impedance preamplifiers. Finally, the output of the mixer may be sent to a cathode follower, thus removing any need for constant output impedance. These considerations simplify the design of the mixing stage considerably.

For a mixer to be a mixer it must have at least two signals to mix-each signal may be high level or low level. This dictates at least four inputs. The demands of stereo double this number. Unless the degree of attenuation must be precisely known, simple potentiometer type attenuators may be used instead of costly step-type controls. However to override the noise from the moving grid feedback in an "anode-follower"1.2 arrangement to achieve isolation and mixing. However complete isolation is not gained, for grounding one input may alter the output of another signal by some 2-3 db. The common-plate circuit is employed in the mixer described in this article.

Theory of Operation

Figure 4 shows the equivalent circuit of the common-plate configuration for n inputs. RL is the common-plate load while rp and u are the tubes' plate resistance and amplification factor, res-

¹ Charles P. Boegli, "The Anode Follower," Audio; Dec. 1960, p. 19.
² Donald L. Shirer, "Feedback Techniques in Low-Level Amplifiers," Audio; May 1961, p. 19.

Circuit Details

Figure 5 shows a block diagram of the mixer. Low-level signals are amplified 43.5 db in a cascode preamplifier. The two low-level inputs and the two highlevel inputs are then mixed in relative amounts depending on the settings of the level controls. Over-all gain for the two channels is adjusted by a ganged volume control. A simple switch changes the dual 4-input mixer into a single 8input mixer with a variable resistor serving as a separation control. At this point information is taken from each channel and delivered to an amplifier stage and then to a VU meter which

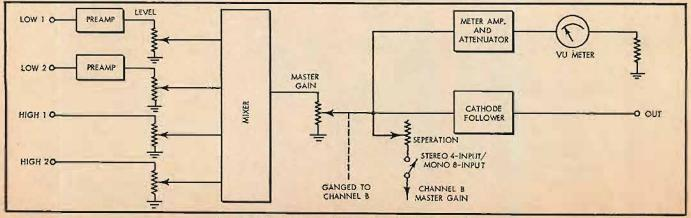


Fig. 5. Block diagram of the mixer (channel A only).

serves as a visual monitor. A cathode follower completes the circuit.

Figure 6 presents the schematic diagram of the mixer. Only one channel is indicated, the other being identical. The low-level preamp is an almost standard cascode amplifier followed by a voltage amplifier and d.e.-coupled cathode follower. The function of the 120,000-ohm cascode plate resistor has been described by Shirer2. A gain of 150 is delivered by the two tubes. The cascode tubes V, and V, are 12AY7's, a premium low-noise, low-microphonic tube especially designed for low-level amplification, while the cascode circuit is used for its lownoise characteristics. One per cent deposited film precision resistors are used throughout the preamps to ensure low noise. Well filtered d.c. is applied to the filaments of all preamp tubes operating at low-signal levels. Regulated B+ is used throughout to provide exceptional stability and low-hum levels. Large amounts of feedback are applied in the preamps, including the unbypassed cathode resistors, cathode to cathode feedback from V_{2b} to V_{1a} , and, indeed, the basic design of the cascode circuit itself. The output from the preamplifier is flat within 1 db from below 5 cps to 175,000 cps. The cathode resistor of the cathode follower output from the preamplifier is a 100,000-ohm pot and serves as the level control. A spst switch grounds the output when no signal is present.

The high-level inputs go directly to similar 100,000-ohm pots and on-off switches, and then directly to the mixer tubes

The mixer circuits are identical for high-and low-level signals with the exception of the grid resistors and coupling capacitors of the low-level stages. Two 12AX7's are common-plate coupled. For

these tubes $\mu = 100$, $r_p = 80,000$ ohms, so according to Eq. (2)

$$A = \frac{100 \times 27}{80 + 4 \times 27} = 14.4$$

Unbypassed cathode resistors supply 5.2 db of inverse feedback and the resultant gain is 8.

The mixer output is coupled through the .5 μf capacitor to the 100,000-ohm master gain control and the grid of the eathode follower. The latter has a gain of .9 which serves to make the over-all gain for low-level signals exactly 1000, and 7 for the high-level pickups. Two partially isolated outputs are supplied so that, for example, an audio amplifier and tape recorder may receive the signal with output being available at one output jack even if the other is grounded, which sometimes is done in equipment when the input is not being used. The output impedance is approximately 10,300 ohms

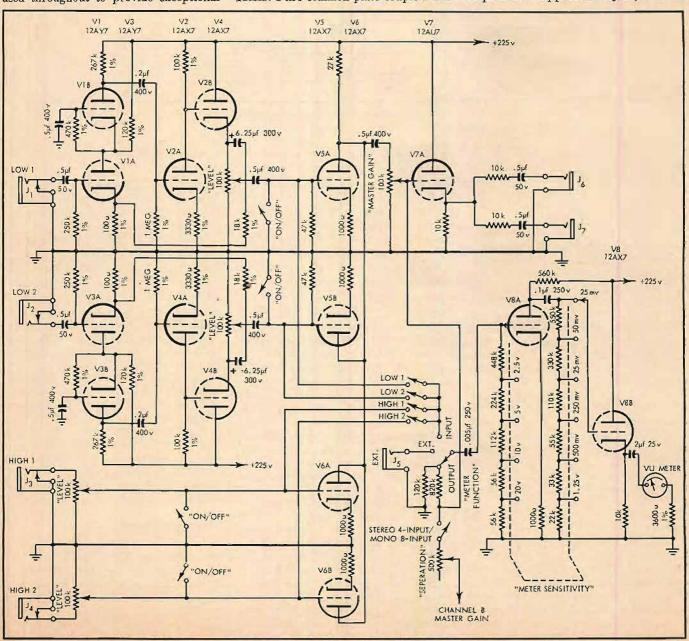


Fig. 6. Schematic of the mixer (only one channel shown, the other is identical).

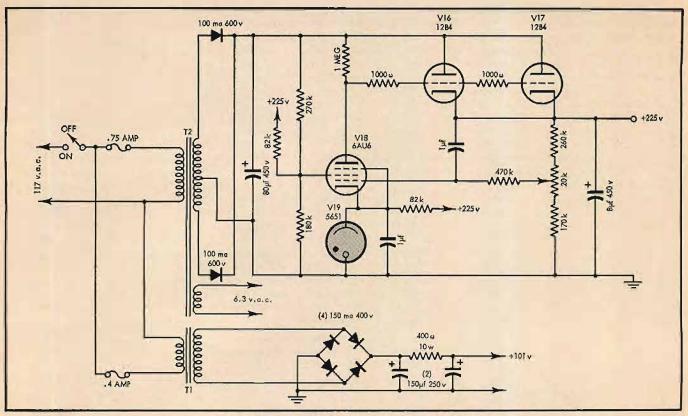


Fig. 7. Schematic of a power supply for the mixer.

which permits the use of an output cable with a shunt capacitance of up to 750 pf before the highest audio frequencies are noticeably attenuated. This corresponds to an output cable length of approximately 30 feet.

When the mixer is employed in the S-input configuration the over-all gain is reduced by a factor of 2 if the separation control is completely shorted. When this control is fully open the signal injected into the alternate channel is about 15 db below that of the original channel.

Input to the meter circuit is from three points. Switches on the front panel send the signal on any or all of the mixer grids through the meter, or the total output of the mixer may be monitored. In the latter position a voltage divider consisting of the 120,000 and 820,000ohm resistors takes account of the gain of the mixer stage and eliminates the necessity of changing the meter sensitivity switch. A third position is supplied for any external signal, such as that from an audio preamplifier. The meter circuit consists of a voltage amplifier, a step-type attenuator, cathode follower, and the VU meter itself. Tube Vsa has a gain of 60 with sufficient bandpass to cover all audio frequencies. The signal is then coupled through the cathode follower to the meter. The amplifier and attenuator permit the meter to register on scale to a wide range of input levels and effectively eliminates the loading effect of the VU meter on the line. The switch positions are labeled by the input signal voltages necessary to give "0" VU deflection on the meter. The resistors of the attenuators were hand picked from a box of standard 10 per cent resistors to ensure their proper values. For example, the 550,000-ohm resistor is actually a 560,000-ohm resistor with somewhat low resistance.

The power supply for such a device must be carefully designed. Hum cannot be tolerated with such low-level signals. Direct current on the filaments is essential to low-hum operation-regulation of the filament supply is helpful, but not absolutely necessary. On the other hand, regulation of plate voltages is necessary for long-term over-all operational stability. It goes without saying that hum on the B+ line must be insignificant. The mixer requires a + 225 volt regulated supply at about 65 ma, and filament voltages. In the actual construction of the mixer a slightly modified commercial power supply was used with regulated outputs of + 225, +150, and -170 volts. The negative supply at 150 ma was used to supply regulated filament voltages with a series string arrangement to all tubes except those in the meter circuits. (If such an arrangement is used care must be taken to ensure that the 12AY7's are stacked toward the ground side of the lineotherwise the filament-to-cathode voltage ratings may be exceeded.) The 12AX7's will tolerate 200 volts between filament and cathode and thus may safely be placed at the upper side of the filament supply.

A considerably simplified power supply circuit is shown in Fig. 7. Here an isolation transformer, T1, supplies 117 volts of a.c. at an easy 150 ma. This is rectified in a typical full-wave bridge and filtered. This supply sends wellfiltered d.c. to the eight preamp tubes operating at low-signal levels. The other tubes and the various pilot lamps are powered from the usual 6.3 volt winding of transformer T2. Plate voltage is also obtained from this transformer. After rectification and preliminary filtering the output passes through a standard series voltage regulator. The series regulation tubes V_{16} and V_{17} are each rated at 35 ma. The error signal is applied to the grid of V18, a high gain amplifier, through the sliding arm of the 20,000ohm pot which permits accurate adjustment to +225 volts. A premium 5651 gas VR tube provides a stable reference voltage and completes the tube complement of the supply.

Construction Details

Two views of the mixer are shown in Figs. 8 and 9. The construction of the mixer employs a few techniques worthy of mention. Careful attention was given to shielding of the low-level stages—the power supply is isolated by shields across the width of the chassis, top and bottom, and shielded cables are used wherever long signal leads are required.

Such leads are found only at the inputs, however, because pots and switches have been positioned near the tubes they serve, thus elimating the usual (and interminable) number of long leads to the front of the chassis and back. Brackets holding the pots have been used, with extension shafts bridging the gap from the pot to the front panel.

For low noise operation precision carbon-film resistors were used exclusively in the preamp stages, with 1 watt resistors throughout the remainder of the construction. Phone plugs are used instead of the usual phono plugs. This permits a more positive connection and also allows the inputs to be shorted when no plugs are in the sockets. It is important that high quality components be used, especially for the potentiometers, otherwise the sliding contact may inject appreciable noise into the line. Shielded tube sockets are also provided for minimum hum, and a bottom plate completes the electrostatic shielding.

In this particular construction extensive use was made of ceramic terminal strips which unfortunately are not readily available commerically. However, any of the customary wiring techniques using terminal boards, printed circuits, or good point-to-point wiring may be satisfactory. The ordinary phenolic terminal strips may also be employed with good results at some sacrifice in space economy. While the chassis width is determined by standard rack panel widths, the depth behind the front panel is arbitrary to a certain extent. The meter circuit may be placed on a front subpanel as in this construction (Fig. 8), or positioned on the main chassis of a deeper model. Aside from these particular hints standard wiring practice should be followed for satisfactory results. While not a complex project, the mixer is rather involved, and should be approached with caution by those with limited experience. On the other hand, those familiar with building projects can reasonably expect to achieve a pleasing result with no more than the usual trauma.

The mixer is built on a 17-in. chassis for standard 19-in. rack mounting, although an alternate panel was constructed and the completed instrument placed in a wooden case for aesthetic purposes. A familiar problem to the home constructor is that of capping a successful project with a front panel worthy of the electronics behind. In this case the bare chassis front and subpanel are covered by an aluminum panel, with proper cutouts, which is sprayed flat black. The front panel itself is of Plexiglas. Control designations were etched on the rear of the Plexiglas, and edge lighting is employed with lamps located at the edge of the Plexiglas. The VU meters are also illuminated. Brass plates are employed on either side as a convenient way of anchoring the eight toggle switches. Decals were used to complete these, and the brass pieces then covered with lacquer. A polished brass bar divides the panel horizontally, with brass knobs purchased form a well-known component manufacturer completing the front panel design. The finished chassis is slid in from the rear and bolted to the cabinet bottom. The result is shown in Fig. 1.

Operation and Performance

The rated output of the mixer is taken to be 1 volt. This is sufficient for nearly all purposes—if not, the mixer will deliver outputs up to six volts without appreciable distortion. The sensitivity for




Fig. 8. Top view of the completed mixer.




Fig. 9. Bottom view of the completed mixer.

rated output using the low-level inputs is then 1 mv—for the high-level inputs the sensitivity is 150 mv. The signal-to-noise ratio for the low-level inputs is 54 db, corresponding to an effective noise input of 2 μ v. Hum is well below this thermal and tube noise. At the high-level inputs the signal-to-noise ratio is 85 db. These figures all correspond to the stereo, 4-input configuration. When the mixer is used as a single-channel 8-input mixer the output is reduced by a factor

of two. Thus the sensitivity of the mixer changes to 2 mv or 300 mv, and the signal-to-noise ratio improves by the corresponding 6 db.

The frequency response of the mixer is shown in Fig. 10. It is evident that the output is essentially flat up to and beond 100,000 cps. and to below 5 cps.
This result is independent of the input,
for the low-level stages have flat response well beyond these limits.

At this point it may be proper to consider the matter of distortion. Figures on distortion-harmonic and intermodulation—are difficult to come by. With such low power applications distortion in a properly designed amplifier will not exceed a few tenths of a per cent, even at the extreme ends of the audio spectrum. Graphs of harmonic distortion vs. frequency are rather uninterestingthey generally consist of a horizontal straight line. Even the ordinate of this line is indeterminate if high quality equipment is not available, capable of measuring distortion levels on the order of .1-.2 per cent. This is the situation in this case. The only remarks on distortion consist in the fact that the distortion is certainly less than .3 per cent throughout the audio range and at outputs of up to six volts.

Crosstalk is an important characteristic of a mixer, for good isolation must be achieved between various inputs and between the two channels. At 1000 eps. feedtbrough is down 45 db between inputs of each channel, while between the two stereo channels the crosstalk is 55 db down. At 10,000 eps. the above figures change to 35 db and 45 db respectively. This is sufficiently low to be ignored.

The mixer described above is a flexible, unit offering complete control simultaneously over a large number of inputs. The mixer may be used for many purposes, of course, but its primary utility arises during tape recording. For the avid recordist some type of mixer is practically mandatory and this unit should fulfill the wishes of the most exacting.

PARTS LIST—Mixer
The parts indicated below are for one channel only. For stereo the number must
(Continued on page 53)

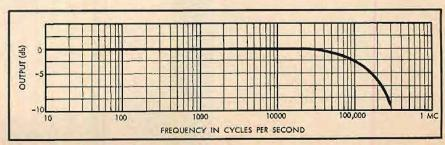


Fig. 10. Over-all frequency response with a low-level input: $e_{in} = 5$ mv, $e_{out} = 5$ volts (0 db).

The Frequency-Response Specification

MANNIE HOROWITZ

Frequency response is one of the most commonly quoted statistics of a high-quality amplifier. Here's how it is obtained and measured.

T IS MOST LIKELY that the first characteristic recognized by the audiofan in relation to an audio amplifier is frequency response—which can be defined as the relative gain of the unit over a range of frequencies. The significance of this yardstick has not waned with time, but other amplifier characteristics have assumed a place of equal importance.

The importance of a flat frequency characteristic requires little discussion. It is quite obvious that for accurate sound reproduction, all frequencies should be given "equal opportunity." Any frequency presented to the input of an amplifier should be amplified the same amount as any other frequency simultaneously presented at the same input. There are several important exceptions to this ideal.

First, it must be realized that the output from an equalized phonograph or tapehead preamplifier is not uniform: records and tapes are recorded to adhere to a specific curve wherein some frequencies are favored. During playback, the amplifier must compensate for these frequencies in order to provide an overall flat response from the source (phonograph record or prerecorded tape), the transducer, and the amplifier. We will discuss the measurements of frequency response from the tuner input of the preamplifier through the power output section. The characteristic must be reasonably flat when only these sections are considered.

A second consideration is the frequency range desired from the amplifier in question. While many units will have a flat response to several octaves on either side of the audio spectrum (assumed here to be 20 eps to 20,000 eps), some amplifiers are designed for limited bandwidth in the interest of increased stability and reduced noise. The latter factor is especially true in transistorized units, where bandwidth limitations are required to keep noise measurements comparable with actual audible noise reproduction.

Frequency response is usually measured in db although it can also be meas-

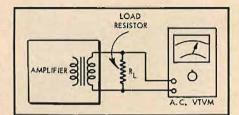


Fig. 1. Output measuring circuit.



Fig. 2. Standard meter face.

ured in terms of voltage or power. In the latter cases, the numbers would become astronomical. A brief review of db is thus in order here.

The Decibel

The decibel is defined by the simple equation:

$$db = 10 \log_{10} P_0 / P_i$$
 Eq. (1)

where $P_o = \text{output}$ power from an amplifier and P_i is the input power. Putting this equation into another form, with the logorithmic base being 10, yields:

$$db = 10 \log P_0 - 10 \log P_4$$
 Eq. (2)

During the frequency-response check, the voltages fed to the amplifier (V_i) must be maintained at an equal level for all frequencies. It is assumed that the input impedance (R_i) of the amplifier is not frequency sensitive. The latter condition can be assured by feeding the signal from a low-impedance source. The input power, P_i is thus constant at all frequencies because it is equal to V_i^2/R_i , two constants. The term 10 log P_i in Eq. (2) can be replaced by a constant. We will call this constant K.

In these tests, all measurements revolve about the 10 log Po term. In the actual test procedure, the K term is adjusted for a specific power reading at the output of an amplifier, for some frequency in the middle of the audio range. The central frequency is usually

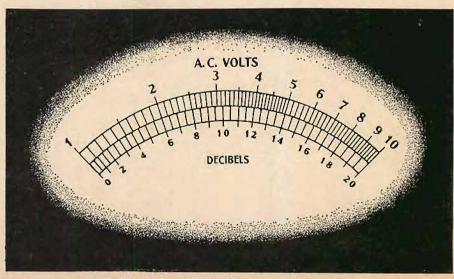


Fig. 3. Logarithmically expanded scale.


FOR A LIMITED TIME ONLY!

SAVE \$150

ON THESE TWO VALUABLE REFERENCE BOOKS

BUY BOTH FOR ONLY \$4.95 postpair

The 5th AUDIO ANTHOLOGY reg. \$3.50
The 4th AUDIO ANTHOLOGY reg. \$2.95
Both \$6.45 reg.



Here's what the 5th AUDIO ANTHOLOGY contains --

- THE BIGGEST AND BEST VOLUME EVER!
- •MORE THAN 50 ARTICLES COVERING STEREO RECORDING AND REPRODUCTION; STEREO MULTIPLEX; MEASUREMENTS; STEREO HIGH FIDELITY TECHNOLOGY; CONSTRUCTION AND THEORY; etc.
- 144 PAGES WITH COMPLETE ARTICLES BY WORLD FAMOUS AUTHORITIES IN THE AUDIO AND STEREO HIGH FIDELITY FIELD.
- ATTRACTIVELY PRINTED AND BOUND FOR EVERLASTING USE, AN IMPORTANT STEREO HIGH FIDELITY REFERENCE BOOK.

If you've missed the 4th AUDIO ANTHOLOGY . . . here is a wonderful opportunity to buy it at more than 50% off the regular price when you buy the 5th.

This offer good only while the supply of the 4th lasts, and may be withdrawn without notice.

Use handy order form below. We pay postage anywhere in the U.S. add 50¢ for Foreign orders.

RADIO MAGAZINES INC., Dept. 452 P.O. Box 629	
Mineola, New York	
☐ Enclosed is my remittance for \$4.95. Send me both, the 4th and 5th AUDIO ANTHOLOGY Postpaid	ì.
☐ Enclosed is my remittance for \$3.50. Send me only the 5th AUDIO ANTHOLOGY Postpaid.	
NAME	-
ADDRESS	
CITY ZONE STATE	

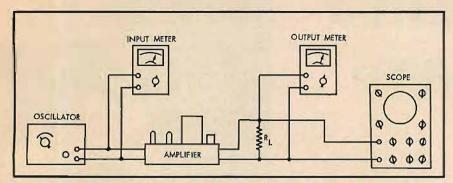


Fig. 4. Circuit used to measure frequency response.

1000 cps or 400 cps. Ten times the log of the output power at all other frequencies is compared with this reading at 1000 or 400 cps. In the following discussion, 1000 cps is used as the reference frequency.

The equation for gain at 1000 cps is: $db \ (1000 \ cps) = 10 \ log \ P_o \ (1000 \ cps) - K$ $Eq. \ (3)$

For example, let us find the difference in gain (in db) at 100 and 1000 cps. First, write the counterpart of Eq. (3) for 100 cps:

$$db \ (100 \ cps) = 10 \ log \ P_o \ (100 \ cps) - K \ Eq. \ (4)$$

The db variation at 100 cps from the reading at 1000 cps is found by subtracting Eq. (3) from Eq. (4), if the gain at 100 cps is greater than the gain at 1000 cps or subtracting Eq. (4) from Eq. (3) if the gain at 1000 cps is greater than the gain at 100 cps.

$$db (1000 \ cps) = 10 \ log \ P_o (1000 \ cps) - K$$
- $[db (100 \ cps) = 10 \ log \ P_o (100 \ cps)$
- $K]$

The input term drops out in the final equation. The resulting equation involves only the deviation of the log of the output power at 100 cps from the log of the output power at 1000 cps.

Another way of expressing the difference in gain at 1000 cps and 100 cps is

$$\Delta db = 10 \log \frac{P_o (1000 cps)}{P_o (100 cps)}$$
 Eq. (6)

The measuring circuit at the output of an amplifier takes the form shown in Fig. 1. The output power is developed across a load resistor, R_L , and measured on a wide-frequency-range a.c. voltmeter. The power across the resistor is, of course, V_o^2/R_L , where V_o is the output reading on the a.c. meter.

A straightforward procedure consists of measuring the output voltages at 100 and 1000 cps calculating the power at each frequency from V_0^2/R_L , and substituting these into Eq. (6) to determine the db difference at the two frequencies.

Converting the equation to read directly in voltage would be much simpler, saving two calculations.

Consider the output power at 1000 cps to be equal to P_o (1000 cps) = V_o^2 (1000 cps)/ R_L and the output power at 100 cps to be equal to P_o (100 cps) = V_o^2 (100 cps)/ R_L . Substituting these into Eq. (6) yields:

$$\Delta db = 10 \log \frac{V_o^2 (1000 \text{ cps})/R}{V_o^2 (1000 \text{ cps})/R}$$

$$= 10 \log \left(\frac{V_o (1000 \text{ cps})}{V_o (1000 \text{ cps})}\right)^2$$

$$= 20 \log \left(\frac{V_o (1000 \text{ cps})}{V_o (1000 \text{ cps})}\right) Eq. (7)$$

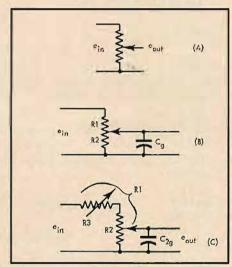


Fig. 5. Ideal level control, (A); more accurate representation of a level control in a circuit, (B); realistic circuit of level control in conjunction with conventional stereo balance control, (C).

Equation (7) can be used, assuming that R_L at 1000 cps is equal to R_L at 100 cps. This is generally true if the load resistor used in the test is non-inductive. This formula does not hold true if a speaker load is used, for the load varies with frequency. All tests on amplifiers are made assuming a constant load at the output for all frequencies.

In Eq. (7), db is expressed as a ratio of two voltages. If one voltage is known, Δ db can be calculated for any other voltage from the equation. These db values, representing different relative voltages, can be printed on the meter face, and read directly as in Fig. 2.

Reading db variation on this scale is obvious. Set the output for 0 db at 1000 cps on a convenient range. Read the deviation from this 0 db at any other frequency directly on the scale. If the voltage is on the next higher range, add 10 db to the original reading while, if you must switch to the next lower range, subtract 10 db. Every time you switch from the original reference range, you either add or subtract 10 db per range, depending on whether the output is higher or lower than the original.

If you use other than the 0 db as the reference voltage, all other readings must be referred to this new reference as if it were 0 db. Thus, if -2 db were the reference reading at 1000 cps, a -4 db reading at 100 cps indicates a loss in gain of 2 db and a +2 db reading at 10,000 cps indicates an increase of 4 db.

Several factors may be observed when comparing the voltage and db scales. Doubling the voltage is the same as a 6 db increase while cutting the voltage in half is a 6 db decrease. A voltage factor of 10 is a change of 20 db. Doubling the doubled voltage indicates a second 6 db increase or a total of 12 db more than the original. Doubling the original voltage three times $(2 \times 2 \times 2)$ indicates in 18 db increase over the original reading (6 db+6 db+6 db). Similarly, 26 db (20 db + 6 db) indicates a voltage multiplication of 20: a multiplication by 10 is 20 db and a multiplication by 2 is 6 db, and $2 \times 10 = 20$ or 6 db + 20 db = 26 db. While numbers are multiplied, the db factors are added.

Another type of a.c. meter, extremely popular in the audio field, uses a sup-

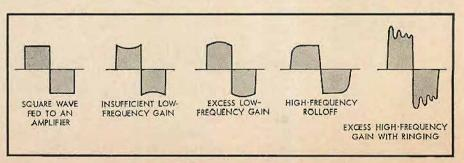


Fig. 6. Testing with a square wave.

VIN EMPIRE'S 1ST ANNUAL ROUND-E-WORLD MUSIC FESTIVAL (FOR 2)

A 'Round-the-World musical trip, lasting 21 days, awaits the lucky winner (and his guest) of Empire's 1st Annual Music Contest. Imagine...you'll be attending such greats as the Athens, Dubrovnik, Bregenz, Salzburg, Bayreuth, and Edinburgh Festivals. You'll be taken on personalized tours through many world-famous cultural centers, like Rome, Paris, and Munich; plus special field trips, such as a tour of the MGM factory in Hamburg, etc. And best of all, this is at no cost to you! Transportation, rooms, meals, tickets and tours are pre-paid by Empire...
your host on this incomparable trip. Your Hi-Fi dealer has complete itinerary.



OFFICIAL RULES

1. On an official entry form, or plain stationery, list all the outstanding features (code letters) of the New Empire Troubador in their order of importance. Only one entry per person. Be sure to include your address.

one entry per person. Be sure to include your address.

2. Judges will be determined by Empire Scientific Corp. The entry form listing the outstanding features in their order of importance exactly as on the judges list will be the winner. In the event of a tie, an opinion question on "record playback systems" will be sent to all contestants involved in the tie. The judges, as determined by Empire Scientific Corp. will judge the answers to the opinion question on the basis of originality and apiness of thought. The participant submitting the best answer in the opinion of the judges will be the winner. The decision of the judges will be final.

3. The prize must be accepted as sched-

will be the winner. The decision of the judges will be final.

3. The prize must be accepted as scheduled in advertisements. Any tax or tiability pertaining to the award will be the sole responsibility of the winner. No substitution of the prize will be ailowed. Empire Scientific Corp. reserves the right at all times to change the festivals and cities named wilhout notice.

4. Entry envelopes must be postmarked no later than midnight June 15, 1952. All entries become the property of Empire Scientific Corp., and none will be returned. Mail entries to Empire Scientific Corp., Box 615, Garden City, Long Island, N Y 5. The contest is open to all residents of the United States and Canada. The contest is prohibited to employees of the Empire Scientific Corp., its selling agents, affiliated companies, its advertising agents, affiliated companies, its advertising agents, affiliated to Federal, State, and local regulations.

6. Winner will be notified by mail not later

lations.

6. Winner will be notified by mail not later than 15 days after final drawing.

7. Winner and guest of his choice will be flown by jet plane across the Atlantic. All connecting intercity transportation will be arranged by Empire Scientific Corp. All hotel accommodations, meals (2 per day), fares, sightseeing, admissions to festivals, and transportation from terminals to airports will be paid for by Empire. The above is only valid if prize is accepted as scheduled.

HINT: Your local dealer has entry blanks...and Empire Troubadors... ask him for a live demonstration ask nim for a live demonstration—he'll be happy to oblige. Pay close attention to the "silent" Empire 208
3-speed turntable; Empire 980 dynamically balanced playback arm, featuring the sensational Dyna-Lift—Empire 108 first truly compatible mono-stereo cartridge; and hand-some walnut base Complete \$200. some walnut base. Complete: \$200.



ew empire troubador ...world's most perfect record playback system

Have you ever dreamt of attending an international programme tour through such cultural centers as Paris, Rome, Edinburgh, Dubrovnik, Bregenz, Bayreuth, Salzburg, and Athens-witnessing in person their presentations of opera, ballet, drama, symphony concerts, chamber music, recitals, and even art exhibitions? Each year thousands of people from all parts of the world attend one or perhaps two of the great music festivals. . . . Now two people will have the opportunity to attend most of the leading festivals-the winners of the Empire' Round-the-World Music Festival. It's easy - here's all you do: Listed in alphabetical order are

OUTSTANDING FEATURES OF THE EMPIRE TROUBADOR

(world's most perfect record playback system)

A. All 3 Speeds - 331/3, 45, 78 RPM, with fine speed adjustment.

B. Dynamically Balanced Playback Arm
—with built in calibrated gram scale accurate to 0.1 grams. Dial exact stylus
force required.

C. Lowest Runible - No Wow and Flutter - Rumble better than -64 DB; Wow and flutter less than .05%.

D. Maximum Compliance – Playback arm pivots use vertical and lateral ball-bear-ing suspensions.

E. No Acoustic Feedback – Rigidized arm structure eliminates resonance – no turntable isolation required.

F. Rugged - virtually impossible to damage the retractable stylus mechanism or turntable system.

turntable system.

G. Sensational Dyna-Lift – Automatically lifts the arm from the record at the end of the music.

H. Simplicity – only 2 moving parts; flexible belt couples turntable directly to heavy-duty, constant speed hysteresis motor –no intermediate idlers.

I. Tracks at Less than 1 Gram - with no measurable distortion.

J. Truly Compatible Mono-Stereo Cart-ridge – frequency response 15-30,000 cycles per second; channel separation better than 25 DB.

ten outstanding features of the new Empire Troubador, world's most perfect record playback system. The collective thinking of the leading high fidelity music editors and critics listed these features in what they felt is the respective order

of importance. Your task-MATCH THEIR LIST.
That's it!...no long, drawn-out essays...no jingles... no box-tops. Just rearrange the outstanding Empire features in the order of importance that you feel will match the master list. You may win Empire's Round-the-World Music Festival.

VISIT YOUR DEALER — ASK FOR A COPY OF THE COMPLETE EMPIRE FESTIVAL ITINERARY — HEAR THE INCOMPARABLE EMPIRE TROUBADOR — YOU'RE ONLY ALLOWED ONE ENTRY.

į	Official Em	pire 'Round-the-World Music Festival Entry Blank.
į.	mail to:	empire scientific corp.
	MATCH THE JUDGES' LIST	P.O. BOX 615, DEPT. AM GARDEN CITY, L. I., N. Y.
i	1	1. Fill in name and address
1	3	List the features (by code letter only) in their correct respective order.
i	4	NAME
1	6	ADDRESS
İ	8	CITYZONESTATE
1	9	DEALER'S NAME
i	10	Note: All contest entries subject to Official Rules

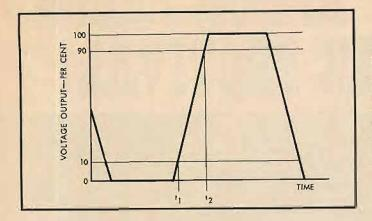


Fig. 7. Square wave with measurable rise time. Rise time is $t_0 - t_1$ and is defined as the time required for the output to rise from 10 per cent to 90 per cent of its final value.

pressed zero movement, as shown in Fig. 3. The scale does not start with zero and is essentially logarithmic in character. If this type of meter is used, each time the range is switched, it represents a change of 20 db rather than 10 db.

The Measuring Circuit

As indicated, the first step in measuring the relative gain or frequency response is to maintain a constant input voltage at all frequencies. As shown in Fig. 4, a meter is connected at the input to the amplifier to monitor the voltage fed from the signal generator. The output from the generator should be readjusted or checked each time the frequency is changed to maintain the input to the amplifier (as read on the input meter) constant at all frequencies.

Feed the signal from the oscillator to an unequalized input on the amplifier. This is usually marked TUNER or AUXIL-IARY. Adjust all controls on the amplifier to get an optimum flat position. If a preamplier is involved, the tone controls, loudness or contour controls, and the scratch and rumble filters are all set so that there is no compensation introduced. Turn all level controls to their maximum output position.

A level control can be considered as the resistive voltage divider shown in (A) of Fig. 5. A more exact representation of the level control as it is commonly used in the grid circuit of a vacuum tube is given in (B) of Fig. 5. Ca represents the total capacity between the grid and cathode of the tube and is the sum of the grid-to-cathode capacity and (K +1) multiplied by the grid-to-plate capacity (Miller effect). (K is the gain of the tube).

It can be shown from Fig. 5 that the high-frequency response is a function of the control setting. Assume the control to be set at a point so that the upper portion has a resistance R1 and the lower portion has a resistance R2. The admittance of the lower portion is:

$$Y_2 = \frac{1}{X_2} = \frac{1}{R_2} + j \bar{\omega} C = \frac{1 + j \bar{\omega} C R_2}{R_2}$$

so that the reactance becomes

$$X_2 = \frac{R_g}{1 + j\omega C R_z} \qquad Eq. (8)$$

The impedance of the upper portion is R1. Treating this circuit as a voltage divider,

$$\frac{e_{out}}{e_{in}} = \frac{R_2/1 + j\omega C R_2}{R_2/1 + j\omega C R_2 + R_1} \quad Eq. (9)$$

Divide the neumerator and denominator in Eq. (9) by $j\omega CR_2$ to yield

$$\frac{e_{out}}{e_{in}} = \frac{R_2}{R_1 + R_2 + j\omega C R_1 R_2} \quad Eq. (10)$$

Multiplying this equation by $R_1 + R_2$

$$\frac{R_1 + R_2}{R_1 + R_2}$$

results in

$$\begin{split} \frac{e_{out}}{e_{in}} &= \frac{R_2/R_1 + R_2}{R_1 + R_2/R_1 + R_2 + \frac{j\omega C R_1 R_2}{R_1 + R_2}} \\ &= \frac{R_2/R_1 + R_2}{1 + \frac{j\omega C R_1 R_2}{R_1 + R_2}} \end{split}$$

The frequency at which the response is 3 db from the center value is reached when the denominator takes the form 1+j, or

$$\frac{j\omega CR_1R_2}{R_1+R_2} = j$$
and $\omega = \frac{R_1+R_2}{R_1R_2 \cdot C}$ Eq. (11)

The frequency response is thus a direct function of the relative values of resistors R, and R2.

This situation is even more serious in stereo amplifiers. A potentiometer is usually placed in series with ein, used for balance between the two channels. The frequency response must roll off at the upper end of the band when this configuration exists, for R, behaves as if it were part of R1. In testing this type of amplifier, it is proper to set the level controls at maximum and the balance control for equal output from both channels. The response cannot be as flat at the upper end of the band as was the case with monophonic units. Because the rolloff is slow, and usually

starts at about 10,000 cps, the effect will probably not be audible.

Continuing with the mechanical features of the test procedure, choose a convenient output impedance on the power amplifier and place the load resistor across it. The 16-ohm output terminals are usually used. Connect a 16-ohm, 25-watt, non-inductive resistor across these terminals. The power developed across this resistor is measured in terms of voltage on a wide range a.c. voltmeter placed across this resistor. (The readings may be converted to power if desired, using the V2/R formula, where R = 16 in the example cited.) Place a scope across the load resistor. This last step does not result in actual data, but is required to monitor the waveshape. An essentially sinusoidal output is required if the meter readings are to be significant.

The actual readings can now be made. Set the signal generator for a specific reading on the db meter at 1000 eps. Switch to all other significant frequencies (from 10 eps to 40,000 cps or more) and read the deviation from the original dh setting.

It must be remembered that the measurement is for frequency response-not power response. The output must be so adjusted that the signal will not distort at any frequency under test. A 1-watt level is usually satisfactory. When the signal begins to distort, the reading is no longer valid. Start the test again at some lower output and repeat the measurements. Only then can you be certain that you are reading frequency response rather than power response.

The frequency response should be a smooth curve over the complete range. Any peaks are usually an indication of a tendency towards instability. Peaks (of about 2 db or more) within the audible range of 20 cps to 20,000 cps add undesired effects to the reproduced sound. The much disputed "presence peak" at about 2000 cps is said to add to the realism-but the purist will certainly disagree.

A square-wave test can provide a rough indication of the frequency response. Figure 6 illustrates how an amplifier may affect a square wave. Tilt and other variations of the waveshape are possible and may be observed, but these have more significance in describing the phase shift rather than the frequency response.

The rise time of a square wave is a fairly accurate check on the upper limit of an amplifier's frequency response. A high-frequency square wave is illustrated in Fig. 7. This may be considered as the form assumed after having passed through an amplifier. It is actually a plot of output voltage against time.

The theoretical square wave has a zero

(Continued on page 67)



Electronic Organ Tone Generators

D. WOLKOV*

Electro-mechanical tone generators use either the recorded sound of pipe organs or the addition of modified sine waves to produce musical tones.

In Two Parts-Part 2

There are three different types of electromechanical tone generators in today's organs. Such tone generators, although they differ in design concept and tonal quality, are alike in that they never require tuning. The new Electro-Voice "D" Series utilizes the recorded sound from air pipe organs to generate a capacitance in a manner similar to a condenser microphone. In the second type, exemplified by the Kimball, photo cells scan the analog of a recorded sound of a pipe organ. The third type, the Hammond uses tone wheels to generate modified sine waves from which complex tones are formed by electronic addition.

The Electro-Voice Series "D" organ produces its tones from twelve generators. Each generator has two stationary stators with engraved complex waveforms for each note and each voice. A synchronous motor rotates a scanner which has radial lines corresponding to the number of octaves on the stator.

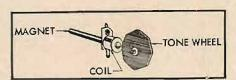


Fig. 14. Hammond tone generator.

The relative movement between the stator and the scanner produces a varying capacitance change which in turn produces a varying voltage. The complex waveforms used on the twenty-four stators reproduce the waveforms of the organ pipes from which the originals were obtained.

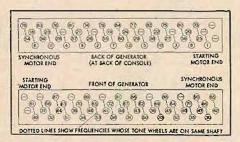
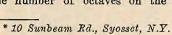


Fig. 15. Magnet locations on Hammond tone generator.



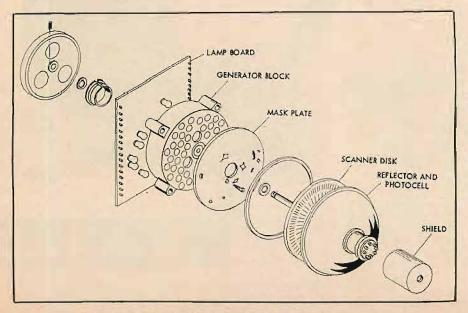
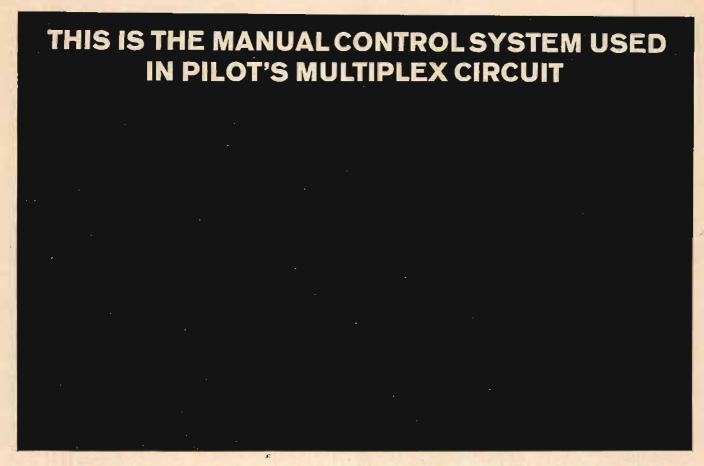


Fig. 13. Kimball photo-electric tone generator.

The Kimball Photoelectric Organ reproduces organ tones by scanning photographic patterns placed between lamp bulbs and photocells. Each of the twelve tone generators encloses a photocell within a metal shell so that the cells are normally dark. The photocell is connected to the organ preamplifier so that if a beam of light is moved across it, an oscillation will be produced. Lamp bulbs illuminate the photocell when the organ keys are pressed. When a bulb is lighted, its light reaches the photocell through successive identical slits which are moved across it. This produces a tone at a pitch determined by the number of slits crossing a lamp bulb is a given time (see Fig. 13). Seven pitches, each an octave apart, are produced in each tone generator. By arranging the slits in circular rows, with different numbers of slits in the various rows, different pitches are produced.

In contrast to the systems just deseribed, single-frequency sine waves are produced in the Hammond tone-generator assembly. The Hammond generator contains 91 "tone wheels" driven at predetermined speeds by a motor-and-gear arrangement. Each tone wheel is a steel disc similar to a gear with high and low spots on its edge (see Fig. 14). As the wheel rotates, these teeth pass near an associated permanent magnet. The resulting variations in the magnetic field induce a voltage in a coil wound on the magnet. The twelve lowest tone-generator wheels are specially cut to be rich in odd harmonics and are used only in the pedal combinations. Each pair of tone wheels is mounted on a shaft and between them is a Bakelite gear held between two coil springs forming a mechanical vibration filter. As the gear is not rigidly attached to the shaft, any pair of wheels which might be stopped will not interfere with the operation of the others. On top of the Hammond tone generator assembly are small transformers and capacitors forming tuned



No, we haven't forgotten anything. We designed it that way. There are no "user-operated" controls. This is only one of the many features that makes PILOT's unique signal sampling Multiplex circuit used in all PILOT Multiplexers, Stereo Receivers and Stereo Tuners—simpler, more effective and more trouble-free than any circuit presently being manufactured for stereo demodulation.

TO BE SPECIFIC:

- 1. The circuit is simplicity itself—there are no controls to manipulate, no special adjustments to make. You can connect PILOT's fully automatic 200 Multiplexer to the FM tuner of your stereo system in less than a minute without any tools, and you never have to touch the Multiplexer again. (The PILOT 100 Multiplexer can be connected just as easily, and in most cases it, too, need never be touched again.) And, in PILOT's Stereo Tuners and Receivers, where the Multiplex circuit is built into the unit, no extra controls of any kind are needed for Multiplex Stereo reception.
- 2. Maximum separation (30 db or better) is provided by PILOT'S Multiplex circuit. The left (L) and right (R) channel signals are extracted directly from the incoming composite signal by means of unique signal sampling and "memory" circuits. Sampling of the composite signal (a combination of

L+R and L-R signals) takes place at a rate of 38,000 times a second, and the "memory" circuits maintain a constant output signal level between sampling instants.

Other stereo demodulating methods, such as frequency separation and time division, require filtering and matrixing and cannot maintain perfect channel separation across the entire audio spectrum.

- 3. No frequency separation filters or matrices are used. For this reason Pilot's Multiplex circuitry gives you perfect separation across the entire audio spectrum.
- 4. An ultra-stable synchronized oscillator assures locking and accurate phasing and maintains high-level performance despite varying input signal levels.
- 5. Virtually any high-fidelity FM tuner can be used with PILOT Multiplexers for stereo reception.
- 6. Equipped with the only fully-automatic stereo indicator. The FM Stereo indicator on PILOT'S 200 Multiplexer and 654M Stereo Receiver will light and stay lit if the station you're tuned to is broadcasting in stereo.

If you'd like us to be even more specific, we'll be glad to send you a reprint of a December, 1961, AUDIO article which discusses these features in detail.

Patent Pending

MULTIPLEXERS (PILOT 100, \$49.50...PILOT 200, \$79.50) STEREO RECEIVERS (PILOT 654M, 60 watts, FM/MPX, \$329.50...PILOT 602S, 30 watts, AM/FM/MPX, \$299.50...PILOT 602M, 30 watts, FM/MPX, \$249.50) and STEREO TUNERS (PILOT 280, \$99.95...PILOT 380, \$179.50). For further information, see your PILOT dealer or write:



PILOT RADIO CORPORATION, 37-40 36TH STREET, LONG ISLAND CITY 1, NEW YORK

filters for the higher frequencies (see Fig. 15). The design of the organ is such that the fundamental and harmonics may be mixed by the performer in varying amounts. This method permits the generation of a multiplicity of complex patterns for each fundamental note.

Figure 16 is a schematic of one Kinsman tone generator, which exemplifies the class of organs based on the neontube relaxation oscillator. The triode tube, half of a 12AX7, is the master oscillator, operating as a variation of the Hartley circuit. The coil, approximately 300 mh in value, is tuned by means of a powdered-iron slug. C, is the tuning capacitor and R, is shunted across the coil to reduce its Q somewhat.

While the Kinsman oscillator is essentially of the grounded-plate variety, there is a plate load R, so that output can be taken from the plate. The values of C, and C, are such that a sawtooth pulse is produced.

The frequency-divider stages employ NE-2 neon lamps. A classic neon oscillator consists of a resistor connected to the supply voltage and to one lamp electrode while the other electrode is grounded. Across the lamp there is a capacitor. The values of the supply voltage, the resistor, and the capacitor, as well as the characteristics of the lamp,

determine the frequency of the sawtooth oscillations.

Although the classic neon relaxation oscillator can be synchronized to an externally generated signal, it cannot be done reliably. Even if all components and voltages were held constant, the lamp would fire at different times because of random firings across the two electrode faces.

It has been determined that two conditions are necessary in a relaxation frequency-divider arrangement for electronic organ.

- 1. That relaxation oscillator must have a free-running frequency somewhat lower than the desired synchroniza-
- 2. That the method of injection of sync signal must be such as not to reflect back to the source, nor to inject into the output any appreciable amount of the sync signal.

With the correct selection of sync amplitude and timing values (resistors and capacitors), the two lamps may be made to fire only once for every two cycles of the synchronizing frequency. Thus, frequency division can be accomplished. Reference 10 contains a complete analvsis of the Kinsman two-neon-tube relaxation oscillator.

Table II lists in summary form the tone generator design approach for a group of representative electronic organs. The characteristics given are not intended as a figure of merit, but to show the diversity of schemes used for tone generation. With an understanding of how organ tone generators operate, we will be ready to discuss in a subsequent article the methods used for changing the output of the tone generators into the complex wave shapes which we hear as musical sounds.

REFERENCES AND SUGGESTIONS FOR ADDITIONAL READING

- 1. R. H. Dorf, "Electronic Musical Instruments," Chapters 1 through 4. Radiofile,
- 2. Harry F. Olson, "Musical Engineer-2. Harry F. Olson, ing." McGraw-Hill, 1952.
- 3. Carl E. Seashore, "Psychology of Music." McGraw-Hill, 1938.

 4. B. Van der Pol, "The non-linear theory of electric oscillators." Proc. I.R.E., Vol. 22, 1051 (1934).

 5. F. B. Llewellyn, "Constant-frequency oscillators." Proc. I.R.E., Vol. 19, 2063
- 6. H. Pender, K. McIlwain, "Electrical Engineer's Handbook, Electric Communication & Electronics," John Wiley and Sons, Engl. Edition 1954 Fourth Edition, 1954.
 7. F. E. Terman, "Radio Engineering."
- McGraw-Hill.

(Continued on page 65)

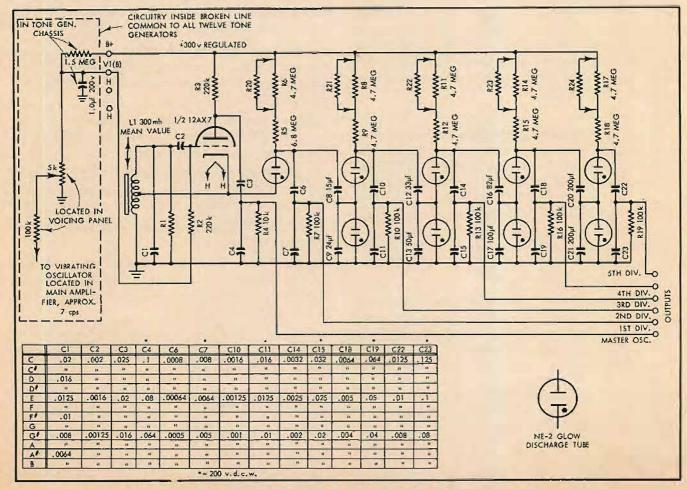



Fig. 16. Schematic of Kinsman tone generator. Each printed circuit contains two adjacent notes.



Can You Afford I5 Hours to Build The World's Best FM/Multiplex Tuner?

Fifteen hours. That's all it takes to build the world's best FM/Multiplex tuner.

Citation has the "specs" to back the claim but numbers alone can't tell the story. On its real measure, the way it sounds, Citation III is unsurpassed. And with good reason.

After years of intensive listening tests, Stew Hegeman, director of engineering of the Citation Kit Division, discovered that the performance of any instrument in the audible range is strongly influenced by its response in the non-audible range. Consistent with this basic design philosophy - the Citation III has a frequency response three octaves above and below the normal range of hearing. The result: unmeasurable distortion and the incomparable "Citation Sound."

The qualities that make Citation III the world's best FM tuner also make it the world's best FM/Multiplex tuner. The multiplex section has been engineered to provide wideband response, exceptional sensitivity and absolute oscillator stability. It mounts right on the chassis and the front panel accommodates the adapter controls.

What makes Citation III even more remarkable is that it can be built in 15 hours without reliance upon external equipment.

and perfectly ligned. With the cart-To meet the special requirements of Citation III, a new FM cartridge was developed which embodies every critical tuner element in one compact unit. It is completely assembled at the

problem of IF alignment and oscillator adjustment are eliminated. Citation III is the only kit to employ military-type construction. Rigid terminal boards are provided for mounting components. Once mounted, components are suspended tightly between turret lugs. Lead length is sharply defined. Overall stability of the instrument is thus assured. Other special aids include pack-

aging of small hardware in separate plastic envelopes and mounting of resistors and condensers on special component cards. For complete information on all Citation kits, including reprints of independent laboratory test reports, write Dept. A - 3.

Citation Kit Division, Harman-Kardon, Inc., Plainview, N. Y. The Citation III FM tuner-kit, \$149.95; wired, \$229.95. The Citation III MA multiplex adapter—factory wired only, \$79.95. The Citation III X integrated multiplex tuner - kit, \$219.95, factory wired, \$299.95. All prices slightly higher in the West.





HERMAN BURSTEIN*

(Note: To facilitate a prompt reply, please enclose a stamped, self-addressed envelope with your question.)

Silicon Rectifier

Q. I have a stereo tape recorder and plan to build another power amplifier. The circuit calls for a power transformer with 393 volts at 200 mils in the high voltage section. I have another transformer which delivers 355 volts at the required current. If I can substitute a silicon rectifier for the rectifier tube, a GZ34, can I get the required voltage?

A. You may pick up as much as 30 volts by substituting a silicon rectifier for a vacuum-tube rectifier. If you are still shy some volts, you might try putting a filament winding of the power transformer, if there is one to spare, in series bucking with the primary. (A direct plug-in replacement for the GZ34 is a 1N2389 silicon rectifier.) Furthermore, any worthwhile amplifier circuit should over the well at real target within cuit should operate well at voltages within 10 to 15 per cent of design value. Therefore, if your ultimate voltage still is somewhat less than 393, the amplifier's performance should not be seriously affected.

Hysteresis Motor

Q. What is the advantage of having a hysteresis motor in a tape machine?

A. The speed of a hysteresis motor is rather than by the line frequency rather than by the line voltage. This makes it possible to build a tape transport with a high order of speed accuracy. Professional units with hysteresis motors exhibit speed errors of 0.2 per cent or less, whereas many home machines have speed errors of 1 per cent or more. Worse, this speed error may change from one period of time to another; thus under some conditions it may be 0.5 per cent, and under other conditions it may be 1.5 per cent. Hence correct pitch will not always be preserved between re-cording and playback, even though record-ing and playback are on the same machine. When it comes to playing commercial prerecorded tapes, speed errors as little as 1 per cent or less can be offensive to ears with a good sense of pitch, although other ears may tolerate errors of 2 per cent, 3 per cent, or even more.

Not every tape machine with a hysteresis

Not every tape machine with a hysteresis motor necessarily operates within 0.2 per cent of accurate speed. The writer has tested some units with such motors where the error was about 1 per cent. A slight error in machining the diameter of the capstan, the motor shaft, or some other part can result in a speed error subsets. part can result in a speed error substantially greater than 0.5 per cent. On the

other hand, the machine with a hysteresis motor retains the advantage of speed stability, so that pitch does not change between record and blayback, or possibly be-tween the beginning and end of the reel. A tape recorder with a shaded-pole motor may change its speed between record and play-back, or from one day to another, or from one end of the reel to the other, because of changes in line voltage and/or changes in the load presented to the motor.

Magic Eye vs. VU Meter

Q. I am considering the purchase of the *** tape recorder, which has been strongly recommended for high fidelity use, but I note that it has a magic eye indicator instead of a VU meter. How much difference will this make?

A. For home use, this should make very A. For home use, this should make very little or no difference. In professional applications, a VU meter is important, for one thing, to assure that the playback signal fed to subsequent studio equipment is of proper level, so that it will neither overload or be too weak to drive this equipment. Such use is not ordinarily made of the record-level indicator at home. For recording purposes, the magic eye indicator actually has an advantage over For recording purposes, the magic eye indicator actually has an advantage over the meter. The magic eye is an electronic instrument that responds immediately to strong, brief signals (transients), whereas the meter is a mechanical device that lags behind such signals. The magic eye shows peak recording level, whereas the meter provides an indication of average level. Hence the recordist who operates a tape machine incorporating a meter must estimate the peak level on the basis of the machine incorporating a meter must estimate the peak level on the basis of the meter reading plus his experience and judgment. The home recordist, using a magic eye indicator, does not have to make such an estimate and therefore incurs less danger of overloading the

tape.
On the other hand, the VU meter is a more stable device than the magic eye, so that its indication of recording level is apt to remain more accurate over a long period of time. Also, the VU meter lends itself to fine adjustments of recording level. If you consider buying a tape machine with a meter, be sure that this is a true VU meter, having the frequency response and other standard characteristics specified by the audio industry. There are specified by the audio lindustry. There like some meters which look very much like the VU type—same scale and all—but are poor imitations with respect to perform-

nor imitations with and important that this tand maching has by the fact that this tape machine has reparate fact that this tape machine has reparate fact that this tape machine has reparate for the monitor the tape while recording guarding against excessive disfact that this tape machine has separate

americana radiohistory

tortion, which after all is the main purpose of the record-level indicator.

Wow and Flutter

Q. I would like a brief explanation of wow and flutter. How much is acceptable in a tape machine?

A. Wow is a slow variation in speed. audible as a quavering effect or one that causes a steady note, such as produced by a piano, to go "sour." Flutter is a rapid variation in speed, which imparts a grainy, buzzy, or coarse quality to a sound. In any tape machine deserving of the term high fidelity, wow and flutter should be unde-tectable to any ear except perhaps the extremely sensitive one. To judge whether there is appreciable flutter, and also wow, record and play back a steady tone of about 3000 cps, for example from a test record or, better yet, an audio oscillator; or play back a test tape designed for this purpose. In playback, if the recording is made at moderate level (somewhat below maximum recording level), the tone should sound steady, pure, and sweet rather than pulsating, grainy, or coarse.

Cable Length

Q. I plan to install my tape recorder in a closet about 20 feet from my preamplifier. Is the 20-foot distance all right? The closet doors have small magnetic catches. Will these affect the recording, the tape heads, or the tape?

A. The 20-foot distance is all right for playback only if your tape machine has a low-impedance output. Otherwise you are limited to about 2 or 3 feet of cable unless you are willing to accept substantial treble loss. Similarly, the 20-foot distance is suitable for recording only if the tape output of your preamplifier has low impedance. If in doubt, check with the manufacturer or salesman of your audio components whether they have low-impedance outputs. As for the magnetic catches on your closet doors, they will have no effect unless brought into immediate contact with the tape, heads, or other components.

Loss of One Channel

load holing at fant

Q. I have a **** tape deck. Every so often when I am recording or playing back a tape I lose one channel. This is especially true when I first use the machine after it has been idle several hours. I can usually bring back the lost channel by touching one of the terminal leads behind the recordplayback head with my finger. Any suggestions you might have as to the cause of this annoyance and its remedy would be appreciated.

A. Your difficulty may be a faulty solder connection. When the tape deck has been in operation for a while, the increase in temperature may cause enough expansion at the poor connection so that the signal gets through, When the machine cools, the connection opens up again,
Accordingly, You might Accordingly to the 10001 playback lodd to the recovery warm would bring the tape recorder to dealer,

* 280 Twin Lane E., Wantagh, N. P.

small speakers for small rooms?



These two AR-3 speakers provided Christmas music last year for Grand Central Terminal's main concourse, whose capacity is several million cubic feet. Carols and organ music were played in stereo at natural concert volume. Passers-by were often seen looking around for a live chorus or pipe organ.

Relative size does not determine the suitability of small, medium, or large speakers to small, medium, or large rooms. The only criterion by which performance may be judged is the ability of the speaker to reproduce music naturally, without coloration.

The price of AR speakers ranges from \$89 for an unfinished AR-2 to \$225 for an AR-3 in walnut, cherry, or teak. A five-year guarantee covers parts, labor, and reimbursement of any freight charges to and from the factory. Catalog and a list of AR dealers in your area are available on request.


ACOUSTIC RESEARCH, INC., 24 Thorndike Street, Cambridge 41, Massachusetts

HEATHKIT® TAKES THE WORRY OUT OF BUYING, BUILDING, FINANCING THE BEST STEREO SYSTEM FOR QUALITY SOUND

Buy with Complete Confidence of Quality Performance—Heathkit guarantee assures your success. Your Heathkit must perform to factory specifications or your money refunded!

Build with Amazing Ease and Speed—Complete instructions in everyday language show you what to do and how to do it! No experience needed, no special knowledge required!

Pay as You Enjoy the Music You Love—You can order the kits you want with no money down and up to 18 months to pay on \$25 to \$600! 5% discount on Systems!



The Heathkit HFS-46 is a low-cost Stereo Phono System that is complete in every way to bring to your home the pleasures of stereo record playing. It is perfect as a "starter" system for new-comers to the world of stereo sound and it is priced well within the reach of every budget for that "extra" system.

Included in this economical system is the Heathkit AD-10C

Included in this economical system is the Heathkit AD-10C Stereo Record Player with Sonotone 8TA4-SD ceramic stereo cartridge and diamond and sapphire styli; the Heathkit AA-201 6-watt Stereo Amplifier with its exciting new styling concept of black and ivory; and two of the new Heathkit AS-81U Miniature High Fidelity Speakers which feature a 6" woofer of special design and a 3" tweeter for unusual response (cabinet is factory assembled, ready for finishing).

Expandable at any time, you can add the Heathkit AJ-31 FM tuner and AG-11A Multiplex Adaptor for FM Stereo reception.

HFS-46...33 lbs....no money down, \$10 mo.... (with system discount) just \$94.90 You'll be amazed at the quality sound of this Heathkit Stereo System. Capable of reproducing every note of your favorite recordings, this system features the top-of-the-line Heathkit AD-60B Record Changer with the Shure M8D Stereo Cartridge equipped with a diamond stylus and the Heathkit ADA-50W Walnut record changer base.

Power is supplied by the Heathkit AA-151 28 Watt Stereo Combination amplifier . . . 14 hi-fi-rated watts for each stereo channel. This tremendous preamp/amplifier value features the patented Heath ULTRA-LINEAR. circuit for extra fidelity, separate bass and treble tone controls, four stereo inputs, speaker phasing switch, and rich modern styling in luggage-tan and charcoal gray.

Ideally matched to the amplifier are the twin speakers, the Heathkit AS-51W duo. The factory assembled cabinets are handsome in walnut veneer. Inside is an 8" woofer, a true compression-type tweeter, and a high frequency level control.

All components are simply to assemble, designed to give your family years of stereo enjoyment, and may be expanded at any time to include other program sources (examples: add the Heathkit AJ-11 AM-FM tuner and AC-11B Multiplex Adaptor or the new AJ-41 Stereo Tuner, opposite, for Stereo off the air. Wt.

HFS-47 ...90 lbs....no money down, \$21 mo.... (with system discount) **\$211.61**

ALL NEW HEATHKIT STEREO TUNER

Superior Circuitry; Beautifully Styled; AM, FM and Built-In FM Stereo Multiplex

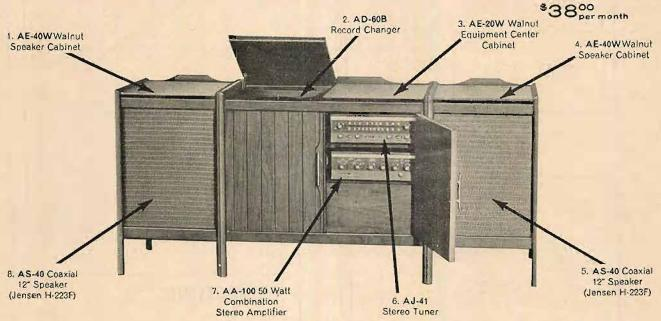
Here's the kit tuner you've asked for . . . the new Heathkit AJ-41 . . . ready for you to enjoy AM, FM or FM Stereo Multiplex! It's completely self-contained . . . the FM Multiplex Adaptor is built-in! It's convenient . . . separate tuning meters for AM and FM! It's quiet . . . new FM squelch circuit hushes between-station noise! It's automatic . . . the

Stereo Indicator light shows when FM station is broadcasting stereo! It's easy to build ... preassembled tuner, prealigned coils, circuit boards. It's a great Heathkit value ... no money down, \$11 mo. only \$119.95 in Kit form; \$189.95 assembled.



Heathkit AJ-41

Your "Dream Stereo Home Music Center"-yours with no money down, as low as



BUILD YOUR WAY TO MORE ENJOYMENT WITH HEATHKIT

You can build your "dream stereo home music center" and enjoy the superior quality of the finest in equipment with the satisfaction of having secured it at a savings of at least 50%! The above Heathkit stereo system presents the ultimate in performance of kit components... a fine record changer, the latest in stereo tuners, a powerful and versatile amplifier, superb coaxial speakers, and elegant walnut cabinetry. Check the details of each component in your Heathkit catalog; compare the system with others costing \$500 to \$1000 more! You'll agree there's extra value in Heathkit.

HFS-48 ...no money down, \$38 mo. (with system discount) \$572.14

Benton Harb	or 41, Michi	gan	沙草	HATHKIT'
Yes, send me	my free 1962 H	eathkit catalog		Free Catalog!
NAME				WALLEST COMMANDE
ADDRESS				
CITY		NESTATE		
Order direct by r			- N W.	
		press C.O.D.		
Ordering Instruction	shown. Express orde	r black. Include charges ers shipped delivery char 20% deposit is required	on all C.O.D.	Send in today for your free
prices F. O. B. Bent arders. Prices subject	t to change without	notice. Dealer and expor		
prices F. O. B. Bent arders. Prices aubjec higher.	t to change without	MODEL NO.	PRICE	100-page catalog, Over 250 kits (more than 40 are new) in this most complete cata-



Audio will pay \$5 for questions or answers used. Send questions or an-swers to: Audio Teasers, P. O. Box 629, Mineola, N. Y.

NORMAN H. CROWHURST

Answers to Last Month's Teasers

Answer B-1. This question frequently crops up. In a correctly designed filter of this type, at crossover frequency there is 90 deg. transfer delay in the low-pass section and 90 deg. transfer phase advance in the high-pass section. This means the two signals at the outputs are precisely out of phase. At frequencies adjoining crossover, the phase transfer angle of each section changes, but retains the total of 180 deg. at all frequencies (theoretically from zero to infinity)

It is usually argued that, for the high and low frequencies to produce their outputs in correct phase relationship, both units should be in phase; but this would

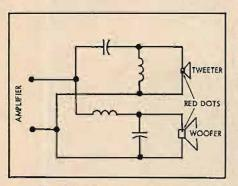


Fig. B-1. Correct connections.

result in out-of-phase operation in the important frequency regions where both units are contributing essentially equal acoustic power. To cover the crossover range of frequencies correctly, the units should be connected out of phase, according to the test, so the acoustic outputs are in phase

over this range.

The fact that the high frequencies will be phase-reversed compared to the low frequencies cannot be helped, and is an unavoidable consequence of using a two-way system with this kind of filtering. Figure B-1 shows the correctly completed connections.

Answer B-2. The key to this situation rests in the kind of sound being reproduced. The high-fidelity loudspeaker is invariably called upon to reproduce a complex of sounds all at once. Intermodulation distor-

tion can produce very jarring effects, and resonances will produce spurious coloration.

For the solo organ, on the other hand, the loudspeaker is really part of a musical instrument. The resonances may lend "body" to the tone, instead of coloring it—they are equivalent to mechanical and acoustical resonances that are present in any conventional musical instrument. And intermodulation distortion has no effect, because the conventional musical instrument. modifiation distortion has no effect, be-cause the organ only plays one tone at a time. Intermodulation products only come when at least two unrelated tones are played together. The harmonic relationship between frequencies in a single organ tone ensures no intermodulation products can arise, however much the loudspeaker may distort—so long as it does not rattle or

This Month's Questions

Question C-1. A high-fidelity enthusiast had built an amplifier from a kit. When a friend noted that the output transformer did not look husky enough to be a quality job, our enthusiast decided to try a "better" one. Getting a larger unit, with the same ratio, impedance ratings, frequency response, and so on, he installed it, hoping his quality would be demonstrably worth the effort; present it was infarior to the original transinstead it was inferior to the original transformer. For the record, the output stage used push-pull, with the tubes connected as triodes, overbiased so as to work in Class AB₁. What could be wrong with the transformer, assuming it tested out well

according to specs?

Question C-2. Comparisons were being made between two systems, one rated to have an output of 15 watts, the other 60 watts. Each was operated with the loudspeaker system recommended for it. First test used a piece of program using a jazz combo, and the 60-watt system definitely had more covers and purch then the 15-watt system. power and punch than the 15-watt system. The next test used a symphonic recording, and seemed to reverse the situation: the 60-watt system folded up long before the 15-watt system sounded too bad; a little distortion might be detected in the 15-watt system, but not the complete inability to handle evidenced by the 60-watt system. Why the difference, with different program materials?

Question C.S. The relationship between frequency response and observed (audible) performance is often brought in question. Readers write in about it. Articles are written about it. Both report apparently contradictory experiences. On the other hand, many report that an amplifier with lots of feedback and a response from sub-audible to ultrasonic frequencies (even up into the megacycle range) is much cleaner sounding than one with less pretentious performance. On the other hand, others make precisely similar comparisons and come to the opposite conclusion: extended range, beyond audible limits, "costs" in other respects; these claimants argue that the best amplifier is one designed to deliver what you hear, and not to service bats and other creatures. Which of these views is right—is one influenced by "wishful thinking"—or can they be reconciled?

Reader Answers

Following is my answer to Question 1 in the January 1962 issue:

For flat response down to 50 cps (no more than 3-db down at this point), the time constant of the circuit capacitances in conjunction with the load resistances should be about 3200 µs. The circuit capacitances are those of the ceramic pickup and of the cable to the amplifier. We shall assume cable capacitance to be 100 pf, which is quite typical. If a 5 megohm load is required for good bass, this suggests that which is quite typical. It a 5 megonm load is required for good bass, this suggests that the ceramic pickup has 540 pf capacitance, making a total of 640 pf circuit capacitance. Multiplying 640 pf times 5 megohms yields a time constant of 3200 µs.

For response down to 50 cps with a 250k

load, total circuit capacitance would have load, total circuit capacitance would have to be 20 times as great as with a 5 meg-ohm load. It would have to be 12,800 pf. The difference between 12,800 pf and 640 pf is .01260 μf. Therefore we can achieve good bass response by wiring a .012 μf capacitor in parallel with the output terminals of the nickup.

minals of the pickup.

At the same time this capacitor would cause 26 db over-all reduction in output of the pickup. The question, then, is whether the amplifier has sufficient gain in view of the signal we can expect from the pickup. Typically, a ceramic pickup can produce between 1 and 3 volts on peaks. A 26-db reduction would yield peak values between 50 and 150 my. Many amplifiers have suf-ficient sensitivity to be driven to full or

ample output by such a signal.

If the amplifier lacks such sensitivity, or if the pickup produces less than 1 volt on peaks, we could use a 500k load control or perhaps even a 1 megohm control without encountering hum. This would entail only a 20 db or 14 db reduction in signal, which for most ceramic pickups and most amplifiers should be enough to drive the amplifier to full output. For a 500k load the capacitor across the pickup should be about .006 µf; for a megohm load it should be about .0025 uf.

AUDIOCLINIC

(from page 4)

pattern in each direction. This arrangement gave the dipole the ability to hear most signals in the vicinity of the antenna. The yagi, on the other hand, is capable of receiving signals in only one direction over an angle of perhaps 30 deg., the exact angle depending upon the number of elements

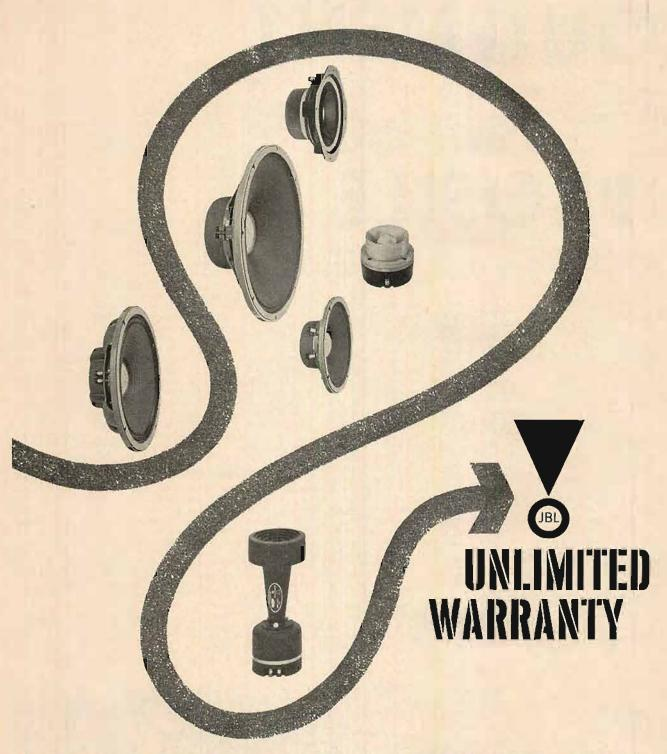
Because of this characteristic of the yagi and all other parasitic arrays, means must be provided which can change the direction to which the yagi points if coverage is to be complete. The rotator does this and lets you know from where you can

expect to hear stations with a given setting.

The actual operation of this kind of antenna depends upon the phase relation-ships of the signals on each element. The reflector is intended to reflect signals from the rear of the yagi back into the dipole while the director focuses the signals from the front of the array into the dipole. Only one reflector is usually employed; additional reflectors do not add significantly to the performance of the arrays. Doubling

the number of directors will increase the strength of a received signal by 3 db. An 8-element yagi can be expected to provide an apparent gain of between 10 and 13 db. Sometimes, rather than doubling the number of elements in a single array, two or more arrays are stacked on the same mast and connected to a common feed line. This also will increase the performance. Of course, as the performance is improved, the sharpness of the pickup pattern is also increased. An 8-element array will have a pickup pattern of 30 deg. between points at which the signal is down 3 db.

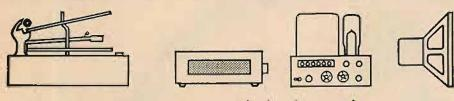
Books can and have been written on this subject. Space does not permit a fuller discussion of the working of the array and its application not only to receivers but to transmitters. I do hope, however, that this gives you some idea of the yagi, and can show you how to improve your FM reception. Do not consider using such a device to improve AM reception. would be rotating a boom hundreds of feet in length.



JBL goes all the way—with product warranty as well as product quality. It is—and always has been—JBL's policy to repair or replace without charge, at any time during the life of a product manufactured by James B. Lansing Sound, Inc., any unit whose performance is impaired by a cause beyond the control of the owner. The only limitation is the availability of parts. And, frequently, it is possible to use today's parts to bring a discontinued model up to better-than-new performance. This is another reason why it's a smart idea for the music enthusiast to invest in the very best loudspeakers available. Like any fine musical instrument, they don't wear out, are almost always worth restoring to top-notch playing condition. Write for your free copy of the new JBL catalog and ask us to enclose a copy of the JBL warranty card.

IBL PRECISION TRANSDUCERS ARE MANUFACTURED BY JAMES B LANSING SOUND, INC., AND ARE MARKETED BY JBL INTERNATIONAL, LOS ANGELES 39, CALIFORNIA

EQUIPMENT



PROFILE

FISHER STRATAKITS MODELS KX-200 and KM-60

These units are two of the newest entries in the kit field, and they are well worthy of the Fisher name, both in performance and in ease of construction. The KX-200 is a dual 35-watt stereo amplifier-preamplifier and the KM-60 is an FM-stereo tuner with self-contained multiplex circuitry. Both have excellent specifications, and the performance equals or exceeds the specifications.

Each section of the KX-200 consists of an ECCS3/12AX7 as the preamp stage with feedback equalization for both phono and tape, followed by the selector switch, a high-cut filter, a tone-control amplifier using another ECCS3, the loudness-volume control, another ECCS3 as amplifier and direct-coupled phase splitter, and a pair of 7591's as the output stage. The output ubbes are operated with fixed bias, and both bias and balance are adjustable, with a switchable meter being used to indicate the correct settings. Controls include a tape/phono switch to change equalization in the low-level inputs which are marked MAG 1 and MAG 2, tape monitor switch, loudness contour switch, dimension control which ranges from mono, wherein both channels are coupled together, to stereo where they are completely separate, balance control, and the usual selector, mode, separate bass and treble tone controls, and the volume control. In addition, there is a center speaker switch which has five positions—off, low, medium, high, and maximum. This switch introduces more

or less resistance into the center speaker circuit which is fed from the common tap of the left channel and the 16-ohm tap of the right channel, with the 4-ohm tap of both channels being grounded to the chassis. The meter switch and the bias and balance controls for the output stage are located on the top of the chassis.

There are five inputs for each channel—MAG 1, MAG 2, TUNER, AUX 1, and AUX 2—along with a tape monitor input and a recorder output, with the latter being ahead of both volume and tone controls, which is the logical place for the recorder feed. Heaters of all tubes except the output stages are fed with d.c., and silicon rectifiers are used for both heater/bias and plate power supplies.

plate power supplies.

IM distortion measured 1 per cent at 36 watts, and harmonic distortion was under 0.5 per cent at the same output. Channel separation measured 52 db at 1000 eps, 28 at 10,000. A phono or tapehead input of 3.4 mv produced full output, with 320 mv being required at the high-level inputs. With the volume control set to give rated output at an input of 6 mv at the phono input, hum and noise measured 69 db down, and with the volume control turned to minimum, the bum and noise measured 96 db down. The tone control range was measured as +10 and -15 at 50 eps, and +15 and -16 at 10,000, while the high filter produced a cut of 12 db at 10,000 eps.

The Mag inputs may be used either for phono or tape, and a panel switch provides a change in equalization from RIAA to NAB, the former being exceptionally

accurate. Up to about 6000 cps, the NAB curve is exact for 7½ ips, with a droop of 2 db at 10,000 cps and 3 at 15,000—easily compensated for by the treble tone controls.


The KM-60 Tuner Kit

Immediately following the construction of the amplifier, we turned to the tuner. This unit, which is very similar to the factory-built 50-B tuner, consists of a cascode r.f. stage, employing an ECC88/6DJ8, a mixer and oscillator using the two sections of an ECC-55/6AQ8, with two 6AU6 i.f. amplifier stages and two 6AU6 limiters, feeding a wide-band ratio detector. A meter in the grid circuit of the second limiter serves as a tuning indicator for normal use, while chassis-mounted switch permits connecting the meter to the ratio detector circuit for use in initial alignment. A panel switch feeds the deemphasized mono signal to the two grids of an ECC83/12AX7 as anode followers feeding the output lacks.

switch permits connecting the meter to the ratio detector circuit for use in initial alignment. A panel switch feeds the deemphasized mono signal to the two grids of an ECC83/12AX7 as anode followers feeding the output jacks.

The multiplex unit comprises a 12AT7 signal and pilot amplifier, with the latter's output synchronizing a 12AX7 multivibrator at 38 ke to provide the subcarrier to two diode bridge circuits. Their outputs are fed to the two grids of a 12AT7 where separation compensation is added, along with the de-emphasis for the two stereo outputs, which are then fed to the output 12AX7 anode followers. The presence of the 19-kc pilot signal furnishes a bias of some 6 volts to the grid of an EM84A, which closes the pattern and indicates that the program is stereo, whereupon the user switches to stereo. Another position of the stereo-mono (and power) switch introduces a capacitor between the two multiplex outputs to reduce noise. Both the front end and the multiplex sections are factory built and aligned, so the final alignment of the unit is quite simple and can be accomplished without any instruments in less then ten minutes. After using the recommended alignment, we tried it with a sweep oscillator and 'scope, with no apparent change at all.

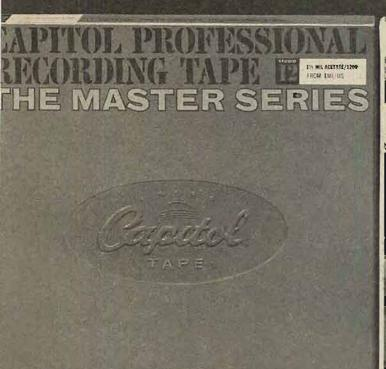
As to sensitivity—the KM-60 has all that is necessary, 1.8 microvolts by IHFM measurment standards. We found that with only about three inches of wire connected to the antenna terminals we could get every one of the important stations in the New York area, with limiting on most of them. It is a fine performer throughout—listening quality excellent, stereo performance excellent, hum and noise satisfactorily low. One feature we like par-





Chassis view of the two completed Fisher Stratakits—Fig. 1 (left) is the KX-200 amplifier-preamp, and Fig. 2 (right) is the KM-60 tuner.

vhile you've been recording...so have we!





land, Sinatra, Lee, Cole, Kingston Trio, top shows, classics, etc., etc., etc., etc., all on Capitol 4-Track Stereo Tape Albums!

Judy at Carnegie Hall - Judy Garland Only the Lonely-Frank Sinatra □ Come Dance With Me! - Frank Sinatra □ Latin ALA Lee! -Peggy Lee □ Love is the Thing - Nat King Cole - The Touch of Your Lips - Nat King Cole

Make Way! -Kingston Trio D Here We Go Again! - Kingston Trio D Music for Lovers Only - Jackie Gleason □ Sounds of the Great Bands - Glen Gray D Fred Waring and the Pennsylvanians in Hi Fi D Satin Brass-George Shearing □ Berlin by Lombardo □ Your Guy Lombardo Medley: Volume 3 □ The Shearing Touch I Music for My Love - Paul Weston Dream Dancing-Ray Anthony Billy May's Big Fat Brass D Ports of Paradise -Alfred Newman & Ken Darby D Stan

Kenton's West Side Story Oklahoma! Carousel, Can-Can - The King and I D The Music Man D Fiorello! The Sound of Wagner -Erich Leinsdorf Americana - Carmen Dragon

Hallelujah! - Alfred Newman Concerto Under the Stars - Leonard Pennario D Charge! -Felix Slatkin D Tchaikovsky: Overture "1812"- Herbert von Karajan Soviet Army Chorus and Band D Poulenc: Gloria In G Major Concerto For Organ D String & Timpani. CAPITOL PROFESSIONAL RECORDING TAPE - The Master Series. By any and all criteria, there is no finer tape available. Precision-produced in nine types to meet every professional need. Ask for it at your favorite hi-fi specialty store.



MEASURE OF EMOTION

The emotion created within you by a work of art is a profoundly personal experience. Equally personal is your reaction to a work of music. And, therefore, beyond question, your own ear, is the only true measure of how closely the deep emotion you experience during a live performance is recaptured by the speakers in your high fidelity system. Quite apart from engineering, the design of the Wharfedale W60 Achromatic Speaker System, and all other systems in the series, reflects extensive musical training and great respect for musical values. Wharfedale's exclusive sand-filled baffle, coupled with special speakers built to perform perfectly in concert with the enclosure, produces full, true bass and rich, non-strident high notes. You hear music free of all spurious resonances or coloration. Discover the uniquely natural sound of a Wharfedale speaker system by listening to a best-loved recording at your high fidelity dealer.



THE WHARFEDALE W60 achromatic speaker system true wood \$116.50, unfinished \$101.50



A reprint suitable for framing available on request. Address Dept. WC 12 British Industries Corp., Port Washington, N. Y.



Fig. 3. Panel view of the KM-60 FM-stereo tuner mounted in the accessory walnut cabinet.

ticularly is the stereo indicator which lights up whenever one turns to a stereo station.

Construction

Construction of both units is simple and quite fast—13 hours for the amplifier and just under 8 for the tuner, and both worked right off the bat. In both kits, the instructions are broken down into stages, each apparently designed to take about balf an hour. The parts for each stage are packaged in separate polyethylene bags, each with the contents listed on a card enclosed in the bag. Wire lengths are given, and the lengths of resistor and capacitor leads down to the nearest ½ in. The introductory treatise in the instructions covers soldering thoroughly and should covers soldering thoroughly and should make an expert of practically anybody. In the amplifier kit especially, the over-all tone of the instructions is light and

amusing. Phrases that brought out smiles were encountered regularly, such as, "... if you have any parts left over you goofed! Go back and check," After stage 4 of the amplifier, the builder is cautioned "to take a break" so as to avoid carelessness caused by getting tired. There are special instructions on how to handle shielded cable, silican diddes, and mistakes. silicon diodes, and mistakes.

Much of the drudgery is avoided by the

factory mounting of sockets, transformers, tie points, and similar parts, not to mention the tuner front end and the MX units. In the amplifier, all controls and switches

In the amplifier, all controls and switches are properly mounted on the front plate so as to eliminate the possibility of selecting the wrong part—which could happen easily to an inexperienced builder. On the whole, we found these kits to be beautifully packaged and "instructed," and easy to build, and the performance is impeccable. So now, you, too, can build a Fisher.

HEATHKIT MODEL 10-21 OSCILLOSCOPE

While it is true that most measurements on audio equipment can be made with various types of meters used in conjunction with different signal sources, there are still other observations which can be made only with some sort of device which will permit a study of the actual waveform-and that means an oscilloscope.

In the oscilloscope, the "writing" element is actually a beam of electrons which has-to all intents and purposes-no inertia whatever. For example, on the face of a 21-in. picture tube, the beam moves about 20 in. for each scan, and there are 15,750 scans per second, so the beam is actually moving across the screen at around 18,200 miles per hour. On many laboratory-model 'scopes, the beam can travel some 200 times that fast. In contrast, the beam of a typical 3-in. 'scope traveling over the limits of the 2-in. reticule at 10,000 cps needs to travel only about 2300 miles per hour.

Needless to say, the requirements of the audiofan do not warrant the expense of 'scopes capable of handling 100 mc, and it is true that some of the finest lab 'scopes cost as much or more than a small automobile. However, within the limits of its frequency range, any 'scope is equally ac-eurate in its presentation of waveform data. The Heathkit 10-21 'scope is a small, compact, and lightweight instrument priced well within the budget of any carnest ex-



Fig. 4. New Heathkit 10-21 oscilloscope.

perimenter, and capable of handling frequencies up to 200,000 cps. It measures 9½-in. high, 6½-in. wide, and 10-in. deep, and weighs only 12 pounds-quite a contrast to an elderly 5-in, model we have which weighs 53 lbs. The IO-21 builds in around 7 hours, and is a fine performer after its completion.

Since the requirements of audio and most general radio servicing are not as severe as those for microwave work, for example, it is possible to reduce the cost appreciably by resorting to a simplified design without eliminating any needed function. In the IO-21, there is no focus control on the panel—focus and astigmatism are adjusted by internal controls which need no touching up throughout the entire range of the instrument. There is no intensity control—intensity is set by the original design. There is no synchronizing control—sync is fed to the multivibrator time-base generator from the vertical amplifier automatically. The two deflection amplifiers are identical, consisting of a cathode follower, gain control, and a driver direct coupled to the push-pull output stage.

Performance

The horizontal sweep is calibrated on the front panel in four ranges from 20 cps to 100,000 cps, and will actually sync from 10 to 230 cps on the lowest range, 90 to 2500 on the second, 1600 to 27,000 on the third, and from about 16,000 to 125,000 cps on the top range. The horizontal expansion is great enough that with a six-cycle pattern on the screen, the pattern can be spread out to permit a full-screen sine-wave of any one single cycle of the six. In the vertical direction, the pattern can be moved up or down enough to view the top or bottom of a 5-volt input signal when the gain control

is adjusted for a full-screen pattern for an input of 0.5 volts. This is the sort of pattern mobility that is usually encountered on only the most flexible 'scopes.

Specifications call for an input sensitivity of 0.25 volts/inch, but the actual measured value was 0.18 volts/inch, which is considerably above the claimed figure. One other desirable feature is the blanking which climinates the unwanted return traces which so often become objectionable at high sweep frequencies.

The 3-in, cathode ray tube is protected by a heavy Plexiglas screen and a green reticule graduated in ¼-in, squares over an entire pattern of a 2-in, square. Terminals are available on the back for direct connection to the deflection plates for observations above the frequency range of the internal amplifiers and at high signal voltages. A switch selects either the terminals or the internal amplifier.

This is the first 'scope we have observed in some time which had all the features required for audio work without undue complication. Previous low-priced 'scopes generally had limitations in over-all performance which forced the user to compromise. The Heath IO-21 does not seem to have any limitations for which compromises must be made in any work that the audio engineer, serviceman, or experimenter needs to do.

Fig. 6. H. H. Scott speaker system, Model S-3.

H. H. SCOTT SPEAKER SYSTEM, MODEL S-3

The first time we observed this speaker system several months ago we were impressed by a very significant fact, the design of the "package" (enclosure) was extremely sensitive and handsome. This is significant to us because a speaker system of this type is intended to be a piece of furniture as well as a music reproducer. Anyhow, subsequently we discovered that the visual designer of this unit (and, as we understand it, all H. H. Scott equipment) is no less than the Vice President of the company. We are not sure whether this means that H. H. Scott thinks visual design important enough to rate a vice presidency or that the vice president is an unusually versatile person, but we are glad

either way.

The S-3 is a three-way speaker system which utilizes "air loading" to improve low-frequency response. In addition, the crossover network is used to help "flatten" the mid-range response. In reality, the crossover network is used in the S-3 in a manner similar to the way a tone control is used to compensate for room acoustics. Looking at it another way, we can consider the enclosure for the speakers as a "room" with individual acoustics, and the crossover network as a frequency-discriminating device used to boost or cut those frequencies which require it. Since the "room" is constant once the design is fixed, it is only necessary to measure its acoustics, calculate or empirically determine the correction, and "build it in" the crossover network. A clever idea.

network. A clever idea.

The only question that remains to be answered is how well have the H. H. Scott engineers succeeded?

Very well! On the other hand, it would have been very surprising if they hadn't done an excellent engineering job; excellent engineering is really their stock in trade.

More specifically, the H. H. Scott Model S-3 speaker system reproduces music with as little coloration as any bookshelf speaker system we have heard. Both extremes of the audible frequency spectrum are solid while the mid-range has just that touch of brightness that we personally enjoy. C-28

OMEGA TRANSISTORIZED STEREO AMPLIFIER, MODEL 1600

At the last New York High Fidelity Show (September 1961) we were introduced to a new piece of high-fidelity equipment, a fully transistorized 30-watt (IHFM) stereo amplifier. At that time we noted that it used military-type construction underneath its beautiful exterior. Apparently everybody thought it exciting because we had to wait in line several months before our turn came. You can rest assured that the unit was listened to, "opened up," and under test within minutes

after we received it.

The circuit of the output stage is significant and patented. Each output stage consists of four power transistors in a basic symmetrical bridge. The power transistors, constituting the four active arms of the bridge, are driven in pairs; transistors 1 and 4 conduct while transistors 2 and 3 do not, and vice-versa. Associated with each of the power transistors is a driver transistor. Power transistors 2 and 4 are driven by emitter-follower PNP units in phase opposition. Their input signal is derived from a conventional transistor phase-splitter circuit. Power transistors 1

and 3 are driven by NPN units connected as common emitter amplifiers. The input signal to these units is derived from loads in the collector circuit of the PNP drivers. A signal representative of the output wave form across the load is obtained through a novel one-transistor differential amplifier which provides feedback for injection into a low-level stage. Altogether a rather clever circuit.

The Omega 1600 provides balance controls for volume, bass, and treble. After these controls are set to compensate for room acoustics, master ganged controls are used. We found this a rather useful feature, especially since the commonly-used controls

sported larger knobs.

The Omega 1600 is the first transistor amplifier we have tested which delivered 30 watts IHFM (25 watts rms) per channel. The frequency response was within 0.5 db from 30 cps to 40,000 cps and ±1.5 db from 10 cps to 55,000 cps. For some unaccountable reason harmonic distortion did not meet specifications (less than 1 per cent) at the extreme low and high frequencies although IM distortion was within specifications. In all other areas the 1600 performed extremely well. In all, a rather satisfying early production sample.




Fig. 5. Omega's Model 1600 transistorized amplifier-preamp.



automatic record player ...made to protect the original fidelity of your recordings

CERTIFIED QUALITY

Each record player is laboratory tested and is sold with a written test report coded to the serial number of that particular record player, certifying that performance is within specification limits.

The selected Diamond Stylus pickup of the 4-speed Electro-Acoustic 7000 Series stereophonic record player, with its high compliance and extremely low stylus pressure combine to extend record life and maintain the original fidelity of your fine recordings.

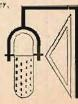
The dynamically-balanced 4-pole, 4-coil motor and turntable, micro-honed motor spindle, precisely machined bearings, and the custom-fitted turntable drive...limit rumble to -40db, wow to less than 0.15% RMS and flutter to 0.06% RMS (better than NARTB standards). Turntable speed is certified to be within ±1% of absolute.

The Electro-Acoustic 7000 series handles your records more carefully than human hands. It is designed to capture the full beauty of every recording for hundreds of playings. \$69.50 Audiophile Net.

Write today for free illustrated literature and the name of your nearest dealer.

ELECTRO-ACOUSTIC PRODUCTS COMPANY

2135 South Bueter Road, Fort Wayne, Indiana





VOICES

The Incomparable Bjoerling. Arias from Italian Opera. Assorted orchestras, con-

RCA Victor LSC 2570 stereo

This memorial to the Scandinavian tenor who died in 1960 is a collection out of his later recordings (in stereo), after a 25-year career in which the superb vocal technique searcely altered, nor did the voice grow old. Bjoerling was a mild, almost placid tenor com-pared to the fiery-voiced Caruso or the brassy Lauritz Melchior in his big days. But Bjoerl-ing did have what is now virtually non-existent, a real, old-fashioned perfection of vocal production, absolutely never forced and, thus, production, absolutely never forced and, thus, never forcing the voice itself into everwork. Paradoxically, his finest milieu was in the Italian opera area, where the impact of a perfect technique and high musicianship easily outbalanced the mildness of temperament that could show up to his detriment in the healthy Company, raise. the heftier Germanic roles.

Eileen Farrell in Verdi Arias. Columbia Symphony, Rudolph.

Columbia MS 6254 stereo

The great Elleen, she of the big voice that can sing anything (including popular music), is at her very best in Italian opera even if she does live in Staten Island, New York, and even though her solid American accent does show through a bit here and there. For one thing, she conveys a real sense of personal involvement in Verdi and Puccini, where in other music—including Beethoven—one feels a bit too strongly the implication, "See, I can sing this too".

She can, be assured. But she does it all a bit too easily, with that immense voice of hers. Not so in these Italian works. She's well worth a heavy try in this recording and in others in her present series of the sort—put her up against Tibaldi, if you really want an interesting comparison, Tibaldi being the reigning Italian queen of Italian opera, Farrell can hold her own.

Victoria De Los Angeles and Dietrich Fischer-Dieskau in Duets. Gerald Moore, pf.

Angel 35963 stereo

Angel 35403 stereo

It is musically correct that three, not two, smiling faces should appear on the cover of this record—Gerald Moore, at the plano, is surely as big an artist as either of the others and the three together make marvelous music, whatever the style or content.

The styles vary pretty widely. We begin with Henry Purcell, in English (practically faultless), then go on to a Haydn setting (in German) of a Scots air, All Through the Night and a brace of Beethoven's similar arrangements of Irish tunes (in English) with an interlude by the "London" Bach, Johann Christian, sung in Italian, Side Two moves from Schubert through Dvorak, Tchaikowsky, from Schubert through Dvorak, Tchaikowsky,

* 780 Greenwich St., New York 14, N. Y.

Saint-Saëns and Fauré-a pretty kettle of musical fish and any other than this superbly musical team would manage to make hash of Good musicianship pays; here we have three of its top practitioners.

Rita Streich sings Lieder by Hugo Wolf. Erik Werba, piano.

Deutsche Gramm. 138 641 stereo

Deutsche Gramm. 138 641 stereo

A really lovely record, with ony a few qualifications. Streich has a lovely and communicative voice for the German Lied, one that emotes, that dicts, that weeps and laughs, with that peculiarly direct honesty and purity of intent that is the most wonderful part of this German song-music. Her only mild fault is one that is ultra-common in the case of Hugo Wolf—she can't quite keep up with the Wolfian harmonies when they begin to jump around.

Wolf was a fiendishly ingenious composer. Much of the time, his expression is as simple, as well as profound, as anything by Schubert. But every so often—let's say in every third or fourth song—he goes into complex tonal modulations, jumping astonishingly from chord to chord, key to key. Paradoxically in this day of atonality, not many performing artists have the ears to follow his lightning-like complexities, Streich can't, when the harmonic going gets tough. She's like a bobsled that just barely makes the fast curves. Nothing obvious; but every so often one feels a groping for pitch that is mildly unsettling. That's all.

Erik Werba, at the piano, has no trouble, of course. His own fine ear is aided by the piano keys themselves—which are always in tune, after all.

Leroy Robertson: Oratorio from the Book of Mormon. Soloists, University of Utah Chorus, Utah Symphony, Abravanel. Vanguard VSD 2099 stereo

On the face of it, this immense oratorio out of Utah might seem the sort of music for outsiders to avoid. I was rather surprised, then, to find that even though it is a thoroughly derivative work it does have a certain sturdy modernity to it and a good deal of rather solid musical construction as well,

rather solid musical construction as well, within the grandly solemn oratorio tradition to which it belongs—stemming back to countless "Messiahs" and even a Bach B Minor Mass or two. I found I really didn't mind it a bit, though all my intellectual senses kept saying I should.

Indeed, the fervently musical performance by these dedicated Utah people suggests a good comparison, architecturally and styllstically: the music somehow reminds one of the famous Mormon Temple itself, out in Salt Lake City. That sturdy shrine is nominally a monument to early American architectural naiveté but, even so, it manages to convey an astonishing quality of strength, dedicated workmanship and community togetherness. Impressive even if you've just flown in from Notre Dame or Chartres the day before. So it is with this oratorlo. Interesting. teresting.

Moussargsky: Songs and Dances of Death; The Nursery, etc. Netania Davrath, sopr., Erik Werba, pf.

Vanguard VRS 1068 (mono)

Netania Devrath has a lovely voice and an infallible musical ear; she sings almost every-thing, from opera to Israeli folk song. She sings Moussorgkey here, some of the finest dramatic songs of the late 19th century, and I admire half of them, find the other half in-adequate. After all, not every singer can sing

adequate. After all, not every singer can sing every song, of whatever sort.

Devrath's voice is light, rather white in tone. In the delightful "Nursery Suite," a set of songs in which a child speaks of his own life in child-terms, she is superb, taking the child's part with animation and musical finesse. But in the stark, terrifying "Songs and Dances of Death," Devrath is out of her element. The drama is missing, If you want to hear these songs in all their chill fear-someness (and their human appeal) try to dig up Jennie Tourel's old Columbia recording, on an early LP. Next to that, this one is almost insipid—though musically accurate and heautiful in the singing tone. beautiful in the singing tone.

Liszt: "Dante" Symphony. Budapest Philharmonic, Budapest Radio Choir, Lehel. Westminster WST 14152 stereo

The revived Westminister label is issuing an interesting series of recordings out of Budapest, where the musical tradition re-Budapest, where the musical tradition remains so very strong that to this day, and on all sides of the political front, Hungarian-rained musicians are the most brilliant and solid we can find anywhere. Liszt wasn't exactly a Hungarian composer, but in his day he did produce what passed for Hungarian music (even if it did turn out mostly to stem from gypsy cafe material). That's enough for present-day Hungarians, who perform him as a national hero.

The trouble with Liszt right now is that

as a national hero.

The trouble with Liszt right now is that though he is just out of a 150th anniversary (his birth, in 1811) his music is at the very climax of "datedness"—even as it begins to be appreciated for its truly classic qualities of structure and design. You'll find this long, meandering, thundering "symphony," complete with Inferno, Purgatory and Magnificat, by turns inspiring and an infernal bore. Can't criticize it—for this is the way things were criticize it-for this is the way things were, back in the 1850's. The longer, the better! This is plenty long, especially the soft, mysterious parts and the silences, pregnant mostly with surface noise. Not Liszt's fault; ours for listening at home.

INSTRUMENTS

Brahms: Symphony #2. Pittsburgh Symphony, Steinberg.

Command Classics CC 11002SD stereo

Haven't enjoyed this old symphony so much since . . . well, since I played the 1940 Mengelberg Telefunken recording recently released. (See above). And the stereo micro-phoning on this new label is out of this world, a marvelous example of what I might

HEAR! HEAR!

...the Stereophonic Curtain of Sound* recording technique!

Recognized for years by discriminating listeners for true stereophonic reproduction and the highest standard in high fidelity!



new releases!

STRINGS FOR A SPACE AGE,

Bobby Christian & His Orch.

SPACE SUITE: The Call • Count-Down • Flight Into
Orbit & Empyrean • The Call • Re-Entry •
Finale • Midnight Sun • Out Of This World •
Blue Star • Autumn In New York • Out Of
Nowhere • How High The Moon
AFLP 1959 • AFSD 5959



A DATE WITH EDDIE CANTOR,

Songs, Stories and Anecdotes from his Carnegie Hall One Man Show

Makin' Whoopie • If You Knew Susie • Ida • Ma, He's Making Eyes At Me • There's No Business Like Show Business • Dinah • Is It True What They Say About Dixie? • Margie • Josephine Please Don't Lean On The Bell • and others AFLP 702



SOUND EFFECTS, Volume 3

Teletype Machines • Facsimile
Wirephoto Machines • Cuckoo Clocks •
Grandfather Clock • Clock Ticking
(time-bomb effect) • Arny Pistol Range
• Heavy Artillery • 'Vulcan' Aircraft
Machine Gun • M48 Medium Tank •
Close Order Drill • Police Car
Passing Thru Traffic • Pedestrians
In City Street • Thunder And Rain •
Rain On Pavement • N. Y. Subway •
Model T Ford Starting, Idling, Passing •
Electronic Effects • many others
DFM 3011 • DFS 7011



BRASIL, BOSSA NOVA, SAMBAS, MARCHAS

O Apito No Samba • Mulata Assanhada • Poema Do Adeus • Covarde • Arrasta A Sandalia • Marcha: Mundo De Zinco • Eu Chorarei Amanha • Lata D'Agua • Nao Me Diga Adeus • Chora Tua Tristeza • Implorar • O Amor E A Rosa • Recordar • Marcha: Madeira De Lei • E Com Esse Que Eu Vou AFLP 1954 • AFSD 5954



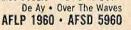
REG. APP. FOR

Mono (AFLP, DFM)-\$4.98 / Stereo (AFSD, DFS)-\$5.95 AVAILABLE AT YOUR RECORD SHOP, OR WRITE TO:

AUDIO FIDELITY RECORDS

Dept. A3, 770 Eleventh Avenue, New York 19, N. Y.

NICKEL MUSIC, The Sound of the Nickelodeons at Paul Eakins' Gay Nineties Village King Cotton • Dixie • Patriotic Medley • Georgia Camp Meeting • Hands Across The Sea • The Jolly Coppersmith • The Irish Washerwoman • Battle Hynn Of The Republic • My Wild Irish Rose • March Medley • Carry Me Back To Old Virginny • Yankee Doodle • Ta Ra Ra Boom



Sty Nineties St

MEXICO WITH LOVE,

Jo Basile, Accordion & Orch.

La Bamba • Jarabe Tapatio •
Malaguena • Chiapanecas • La Raspa •
Ay Jalisco No Te Rajas • El Rancho
Grande • La Cucaracha • Cieilto
Lindo • Guadalajara • La Golondrina
• Las Mañanitas

AFLP 1946 · AFSD 5946

CARNAVAL DO BRASIL, MARCHAS, FREVOS, SAMBAS

Tumba Le Le • Levanta Mangueira • Pra Seu Governo, Recordar • Na Base Do Amor • Se Eu Errei, Me Da Um Dinheiro Ai • Indio Quer Apito • A Lua E Dos Namorados, Evocacao • Vassourinha, Madalena Vai Casar • Cacareco E O Maior, Piada De Salao • Maria Escandalosa • Paie, Quem Me Ve Sorrir • Nao Me Diga Adeus • General Da Banda, Qual E O Po • Vai Ver Que E • and others AFLP 1953 • AFSD 5953



STEREO STEREO STEREO STEREO AND THE CARNAVAL TO AND THE CARNAVAL T

NEW! FREE! D

Complete catalog—fully illustrated with complete selection listings for each record—mono and stereo. Complete stereo tape listing.



call Progressive American stereo, imagina-tively used not for "literal" concert hall re-production but to achieve a maximum musi-cal impact in stereo's own terms. European buyers should try it for their own edification.

To tell the truth, I was a bit put off by the hi-power publicity which launched this label, and by the fancy double-fold albums. Last time this sort of thing came my way, the results in music were distinctly less than sensational, in inverse proportion to the promotional jazz. Not this time.

For one thing, (starting from the outside), the albums are fancy but each boasts an excellent and beautiful art cover by a wothwhile serious artist—in this case Gaber Peterdi (the notes tell me), whose buff-colored print abstraction makes an unusual cover design. The liner notes are modestly adequate, the technical data only moderately blown-up (35-mm film-recorded) and the general art-layout really in excellent taste eral art-layout really in excellent tastewhich means that it is harmonious, beautiful in its color scheme and well-proportioned in

in its color scheme and well-proportioned in the typography.

But the disc is what counts. And for me it isn't necessarily the 35-mm film-recording that gives such a lovely sound but, as I say, somebody's highly intelligent and sensitive use of the stereo mikes. I suggest that Command has done a good deal better than Capitol did with this same group, though that was in an earlier stage of the fast-moving stereo art.

stereo art.

And finally—the music. Command, by accident or careful choice (I wouldn't know).
has inherited one of the finest, most musical of the American orchestras and one of the best conductors in the business for the big classics. The first two movements of this performance are just plain lovely—for any listening ear at all. The other two go sort of fast (maybe the LP wasn't big enough) but went to there is no lock of clarity and sweet. even so, there is no lack of clarity and sweet-ness. "Natural" is the best word for the

Steinberg sound. Natural in terms of today, which means straightforward and minus Romantic-style frills, yet lyric, cleanly played and phrased, always balanced and well controlled.

If you want to hear the marvels inside a Brahms symphony, the multitude of counter-melodies, the color touches, the play of the orchestral choirs, this semi-close-up "cur-tain of sound" is "the most." I'm glad Com-mand has already sold 50,000 of this disc. You'd better try one, too.

War-Time History

Brahms: Symphony No. 2. Concertgebouw Orch., Mengelberg. (Recorded April 9, 1940).

Telefunken TH 97005

Tchaikowsky: Symphony No. 6 ("Pathétigue"). (Recorded April 1941). Concertgebouw Orch., Mengelberg.

Telefunken TH 97002

Historic recordings with a vengeance, these. How strange is musical history when it is lined up against the larger world in which it exists! I thought, somehow, that the dates above might be especially significant. I rushed to my "Rise and Fall" ("Rise and Fall of the Third Reich," by Wm. L. Shirer) and lo—the great Willem Mengelberg, one of the finest conductors of the early century, recorded this Brahms with his Dutch orchestra on the very day of the invasion of Norway by the Germans and the sudden overpowering of its small neighbor-nation, Denmark. Historic recordings with a vengeance,

invasion of Norway by the Germans and the sudden overpowering of its small neighbor-nation, Denmark.

The Norwegians fought for awhile, but the Danes never even had a chance to try. And there, only a few miles away on that day, was Brahms, serenely lively, played in the great tradition of high Romanticism in which the symphony was composed, led by a man who had taken over this orchestra before the turn of the century. Astonishing—and what a lovely, warm, plastic, genuine performance it is, too! To Mendelberg. Brahms was still young and new, Goodquality, old-style 78's. You can hear the swish-swish faintly.

It was only a month later that the larger invasion which completed the conquest of Europe overwhelmed Holland itself, in a mere five days of terror.

What do we have, then, on the second

itself, in a mere five days of terror.

What do we have, then, on the second of these dises? April 22, 1941! On that April 22, Hitler was in total charge of Europe, including Holland, and obviously including the Concertgebouw Orchestra and its famous leader. An unsavory aspect of his last years but a complex one, as this superb Mengelberg, "Pathétique" attests.

On that April 22, Greece was about to collapse and Yugoslavia's pathetic little revolution had been crushed by Hitler; the great invasion of Russia was already overdue, postponed until the late days of June. And here was Mengelberg and his orchestra—and Piotr

berg and his orchestra—and Piotr Hyich Tchaikowsky's last symphony, tragically played as it seldom has been since, in a style no longer really possible today. A superb, a priceless perform-

Is there anything Hitlerian about it? Well, the Dutch string section is pitifully weak, a handful of fiddlers, placed close to the microphones. War-time attrition. Much more significant, the technical quality of the sound is startlingly improved over that of the Dutch recording of a year earlier. Fabulous! And sinister—for this must have been the sudden influence of German technology. At such a time! Well, such is life, and Telefunken (via London) is aesthetically 100 per cent right in bringing us again these outstanding recordings, out of a there anything Hitlerian about it? these outstanding recordings, out of a troubled history.



Check this weekly schedule ... MONDAY: Vocal group (Omnidirectional), TUESDAY: Soloist (Cardioid), WEDNESDAY: Trumper... Close-up (Overload protection switch), THURSDAY: Duet (Figure 8), FRIDAY: Newscaster (Voice switch). Now, all these day-to-day studio problems can be solved with ONE NEUMANN U-67 MICROPHONE! Switch controlled directional characteristics (all patterns), low frequency response, and sensitivity, are the three separate compensation possibilities provided by the U-67 ... the only microphone with such unique versatility. Remember the thrill, the first time you tested the famous U-47? The U-67 will thrill you anew, setting new standards with its completely natural and undistorted sound even when inches away from the sound source. Incidentally . . . the one situation in our group above, for which we DO NOT recommend the U-67, is the SATURDAY concert hall assignment. The M49b with remote controlled directional patterns is better for this particular purpose. Write us about your special problem. The U-67 can probably solve it ... or we will forward details on the NEUMANN microphone most suited for your needs. Address inquiries to Dept. M.

GOTHAM AUDIO CORPORATION

2 W. 46 St., New York 36, N.Y. (212) CO 5-4111 • 1710 N. La Brea, Hollywood 28, Cal. (213) HO 5-4111



Instruments of the Orchestra. Commentary by Yehudi Menuhin. 50-page ill. booklet. Capital HBZ 21002 (2) mana

Recordings of the instruments of the orchestra, for educational use, seem to pop up regularly every year or so. This British one has the best-played and best-recorded musical examples I've ever heard, done in a very natural liveness, as at a musical recording session, and contrasted deftly with full-orchestra passages excerpted from EMI recordings. (The comparison between a solo instrument close-up and the same in its naturally distant orchestral surroundings has foo often been both both by the been both by the path of the comparison of the been both by the path of the contrast too often been badly handled, or simply ig-

Nored.)
Yehndi Menuhin is the earnest, somewhat pedantic-sounding commentator. There is no doubt of his sincerity, and the information he conveys is useful and succinct. It's just that somehow, the tone of his voice has that "educational" sound to it, much prized by music educators and generally abhorred by the public at large and by children in particular!

Not unpleasant, mind you-and you must produce some tone, if you're going to talk, after all. I've heard a great deal worse pedantry than Menuhin's, which isn't really that at all, for he is a real musician. Just a mannerism, a way of speaking.

The tape editing of the recorded excerpts to the recorded excerpts.

is poor—clumsy fade-outs, more or less at a proper stopping point but ill-managed and badly timed. I know—I do it every week myself with records, on the air, and I could do better their this. better than this.

Poulenc: Concerto for Organ and Strings. Stravinsky: Jeu de Cartes. Boston Symphony, Munch.

RCA Victor LSC 2567 stereo

A fine pair of works here, both of them associated most honorably with the Boston Symphony and its home auditorium, Symphony Hall. The Poulenc is one of his neoclassical pieces (after many a year of frittery

classical pieces (after many a year of frittery French hi-jinks), dating from 1938, not unlike the very popular two-piano concerto, with plenty of serious but catchy melody and some pleasantly hard rhythmic variety.

The Stravinsky "Card Game" is also in Bach-like in its steady, pulsing rhythmic figures, ingratiating to the ears of today as though already out of a classical period in the past—which it is, to be sure. Music now is made of sterner stuff, in the atomic age. The piece is composed in "deals," with a special bit of music to accompany the card-shuffling, and the plot involves complications provoked by the guile of the perfidious Joker. As the liner notes put it, this is a "waggish" piece—and an amusing one for almost any hi-fi listener.

Ravel: Daphnis and Chloe (Suite No. 2): Alborada del Gracioso; Le Tombeau de Couperin; Valses Nobles et Sentimentales. L'Orch. de la Suisse Romande, Ansermet. London CS 6210 sterea

There's nothing I love so much as Ravel well played—and here is a whole record of the very best of it. Ravel, the essence of a Frenchman, is a somewhat special taste, I admit—people either enjoy him moderately or (like me) find his influence as essential and powerful, every so often, as catnip is to a cat. One must delicately roll in Ravel and that's just the way I feel about his marvel-eusly lish, beautifully tender, elegant, sophisticated, super-violent music. A real man of his type, and one of the great musical personalities of his age.

Ansermet, the bearded Swiss, is in truth far nearer to the French temperament, albeit in a suitably weighty fashion, than he is to that of the Germanic peoples whose music he also plays—Beethoven, Brahms and the rest. This is just plain superb French, especially

This is just plain superb French, especially the "Tombeau de Couperin," and only the "Valses Nobles" seem to me somewhat less "Valses Nobles" seem to me somewhat less potent here than I've heard them elsewhere

at their best.



WHAT CARTRIDGE SHOULD YOU USE IN YOUR RECORD **CHANGER?**

HE selection of a cartridge for use with a record changer—mono or stereo-would appear to pose no special problem. Yet, there are certain things to be considered.

A cartridge that tracks at some featherweight fraction of a gram may introduce problems if the record changer arm is not capable of tracking at that force. To adjust it, and attempt to use it at such a low force may introduce complications. Joe Marshal, noted audio authority, discussed this in his article INSIDE THE CARTRIDGE (High Fidelity Maga-, zine, Jan. 1962)-"An attempt to reduce needle pressure with an arm not designed for low needle pressure will usually result in high distortion due to loading the needle with the mass and friction of the arm."

Induced hum is another problem to be considered and anticipated with a magnetic cartridge. The very nature of the magnetic cartridge makes it an efficient hum transducer. In the field of an unshielded AC motor, it is prone to reproduce hum in the loudspeaker system.

The record changer owner must make fairly certain that the tracking capabilities of the arm and motor shielding are suitable for use with a magnetic cartridge. He can avoid these complications, and enjoy superlative performance by selecting a ceramic stereo cartridge.

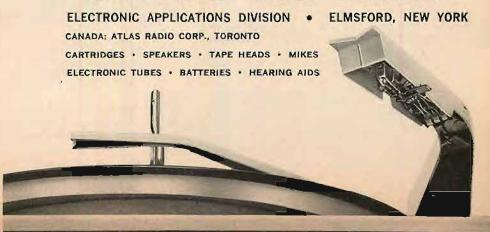
Sonotone was the first to develop the use of ceramics in piezo-electric phono pickup applications. And today, the Velocitone cartridge stands out as one of the most notable attainments in high quality record reproduction. The Velocitone tracks at 2 to 4 grams — well within the capabilities of any record changer arm. And it will perform in the magnetic field of an entirely unshielded motor without the trace of magnetically induced hum.

With magnetically induced hum and stylus force problems out of the way, here's the kind of performance you can expect from the Velocitone: usable frequency response from 20 to 20,000 cycles ($\pm \frac{1}{2}$ db from 20 to 6,000 cps; ± 1 db to 17,000 cps). Output is 11 mv. per channel with better than 25 db separation.

The Velocitone is provided with matched equalizers (no tools required) so that it operates as a constant velocity device, and can feed directly into the 'magnetic' phono input of any stereo preamp. What's more, the Velocitone's performance is unaffected by extreme temperature and humidity changes.

The Velocitone, priced at \$26.50 with two 0.7 mil turnover diamond styli, gives you, in effect, two cartridges for the price of one. With diamond/sapphire combination, the price is \$23.50. Ask your hi-fi dealer to demonstrate the Velocitone, the cartridge that is performance-matched to your record changer. Write for descriptive literature.

SONOTONE CORPORATION





FM · STEREO · MULTIPLEX All on One Chassis and in KIT FORM

That's Right — No external Multiplex Adapter required...PACO introduces the new model ST-35MX FM Stereo Multiplex tuner, featuring the finest multiplex circuitry, ALL ON ONE CHASSIS...ALL IN ONE CABINET AND IN KIT FORM (with

factory pre-aligned multiplex section),
The ST-35MX FM Stereo-multiplex
tuner is designed for the discriminating Audiophile who demands the ultimate in distortionless FM Stereo reception. Its incomparable features include ultra high sensitivity, rock-stable AFC, pin point selectivity combined with broad band

The ST-35MX has been engineered to meet the most critical standards. Highly styled in a handsome black and gold case ... it is the perfect companion to Paco's popular SA-40 Stereo preamp-amplifier or any other fine quality stereo system.

AVAILABLE THREE WAYS IN HANDSOME GOLD AND BLACK ENCLOSURE

MODEL ST-35MX (Kit) with full pre-aligned multiplex circuitry and PACO detailed assembly-operating manual,

NET PRICE \$99.95

MODEL ST-35PAMX (Semi-Kit) with both tuner and multiplex sections factorywired and completely prealigned for hairline sensitivity, Complete with PACO detailed assembly - operating manual NET PRICE \$119.95

MODEL ST-35WMX (ready to operate). Factory-Wired, aligned, calibrated and assembled complete with operating manual NET PRICE \$139.95





Model SA-40 STEREO PREAMP-AMPLIFIER KIT Kit Net Price: \$79.95 Factory Wired Net Price: \$129.95



Model ST-25 MX FM STERED TUNER KIT Kit Net Price: \$69.95 Factory Wired Net Price: \$99.95



Model MX-100 STEREO MULTIPLEX ADAPTER Kit Net Price: \$49.95 Factory Wired Net Price: \$69.95

PACO Electronics Co., Inc.

a division of **PRECISION** Apparatus Co., Inc. Subsidiaries of Pacotrolles, Inc.

Subsidiaries of Pacetronies, line.
70-31 84th Street, Glendale 27, Long Island, New York

See the full line of PACO Hi-Fi Stereo components on display at all leading distributors throughout the

Manufacturers of Fine Electronic Equipment for over 30 years.

Eighteenth Century Flute Duets. Julius Baker, Jean-Pierre Rampal.

Washington WR 442 (mono)

Catering to the Baroque-Rococo trade, the circumspect Washington label here offers a somewhat spectacular special—these two are perhaps the greatest living flute players of today, one American the other French. (Washington releases few records but chooses with care) with care.)

with care.)
Two flutes, no accompaniment. A fine sound, and much of the music is decidedly worth-while—it involves a piece by "Haydn (?)," a Telemann Sonata, an Allegro and Minuet by Beethoven, out of his earliest production at Bonn three years prior to "Opus 1," and a longish Duet by Kuhlau, a flute player who fled the Napoleonic Wars and settled happily to a life of flute production for the King of Denmark.

Denmark.

One of these pieces, or two, may be enough at a time. If you will space them out in your listening, you'll find each a fine exercise in top-form flute playing. The tiny, significant contrasts of tone and technique between the two men will keep flute players' ears extended to the contrast of
Aristid Von Wurtzler, Harpist. ASCO A112 stereo (Am. Stereophonic Corp.)

(Am. Stereophonic Corp.)

Aristid Von Wurtzler is a top harpist, a young refugee from Hungary after the 1956 revolution, a soloist with the New York Philharmonic—and his recording is a plain bore. No better can be said, though this is not uncommon as a result of the kind of musical professionalism that gets onto this record.

Why? Well, nobody can deny that M. Von Wurtzler is a fine harp player—he is. But when his Bartók, praised by Kodály himself, turns out here to be no more than a handful of those tiny, half-minute children's pieces of Bartók, that sound much better in their proper piano versions, when an instructional suite by Von W. himself (easy for students) is no more than an insipld and rather amateurish bit of harpish parlor music, when a Von Wurtzler performance of a well-known Handel Passacaglia sounds as though Handel were a late-19th century harpist on a small scale—which he was not, when the meat of this disc finally emerges (as might have been expected) as we arrive, come side 2, at the real harpy pleces, all fancy trills and runs, à la Harpo Marx—then . . . well, I'm just not a harp player myself. Nor, probably, are you.

This is strictly trade stuff, showing merely that the Budapest harp training is much like too much other harp-instruction, tending towards narrowness, cempounded. Fine for harpists.

harpists.

DOCUMENTS

Portrait of a Splendid American—A Documentary Tribute to Dr. Tom Dooley. Columbia ML 5709 (mono)

This is a first-rate documentary in the highest sense of that term—for though it ostensibly presents facets of Dooley's hectic life as a tribute to him, in actuality it affords all of us a first-hand opportunity to hear for ourselves how this somewhat controversial young man "worked," to hear the intensity of his dedication to his medical causes, to assess with our own ears—as he speaks—whether we feel one way or another about him. about him.

about him.

Dr. Dooley, you'll remember, went out to Laos and stirred himself mightly in favor of the native population. He was a kind of dynamic whirlwind Dr. Schweitzer—passionate, where the older Doctor was quietly philosophical, avid for publicity in his cause, where Schweitzer was cautious (and still is), frenetically high-tension in contrast to Schweitzer's enduring calm, And Dooley died of galloning cancer right in the middle of it of galloping cancer right in the middle of it all, thus quickly ending a career that perhaps was too spectacular for its own good.
Was it? Well, you can judge nicely for yourself, via the abundant quotes from Dr. Dooley's own speeches and broadcasts, on-the-

scene and on visits home. No question, he was a highly volatile and abundantly endowed young man with an enormously compelling personality. That personality comes through with disturbing vividness here. Congrats to KMOX, St. Louis, which produced this show originally for radio.

The Story Teller . . . a Session with Charles Laughton.

Capitol STBO 1650 (2) stereo

This is a humdinger of a set. I'm only part-way through the four long sides at the moment, but I've been caught for fair, and so will you be. The man has a stage personality and a mike personality that is just amazing! One minute, and you'll be rooted to your speaker until it's all over—from Shakespeare to Jack Kerouac, from the Bible to "Major Barbara" by Bernard Shaw, plus a liberal sprinkle of small talk and large talk, off the cuff, to tie the whole thing together.

gether.

Here, by the way, is an excellent example of an audience recording, a "live" performance on records. It goes along with many another, ranging from pure slapstick and Milt Kamen all the way to "Mark Twain Tonight." In a "live" recording of speech, you see, the audience is very much in evidence and audibly a real part of the show, with its constant laughs, applause. Your imaginative awareness of the "live" situation is thus perfectly sustained, in the living room. With music however, the situation is room. With music however, the situation is quite different. Audience noise is obtrusive, even in very small quantities, and so is the relatively stiff applause that accompanies a

formal concert.

This kind of "live" performance is a natural for records, though music rarely is.

Sviatoslav Richter at Carnegie Hall: All-Beethoven Program (Vol. 1). Columbia M2L 272 (2) mono

There's a fascination to that magic phrase, "So-and-so at Carnegie Hall," a cachet that goes with a live performance of distinction, apt to be historical. This concert was all of

apt to be historical. This concert was all of that; but I have reservations as to its value in the recorded form.

Don't forget, in your excitement over Richter, that a record is always a record. (And particularly when the planist, as is rumored here, insists on a mike that is out of sight and mind—hence the somewhat in-adequate mono sound in this series.) Keep in mind that the recorded medium has its own values, makes its own demands, protects its

or sight and mind—hence the somewhat inadequate mono sound in this series.) Keep in
mind that the recorded medium has its own
values, makes its own demands, projects its
own sorts of virtues as well as defects. It
is always necessary to apply a separate judgment to the musical values of a "live" concert and its recorded duplicate; the two are
often very different in musical impact.

On these records, Richter is exactly what
we should expect him to be, a big pianist, a
big-audience man, playing on the grandest
scale to vast, attentive, enthusiastic crowds
of admirers. We are in on a spectacle, and
we listen close-up (relatively close, though
the piano is off-mike by normal recording
standards): we are intimate witnesses here
to a show, in musical terms, that is aimed
big, spread wide, shaped on a huge scale.
Could it be otherwise, in such a situation?
Clearly not—aud even the critics on the
spot, live, had a sense that some of this
Beethoven was a bit larger than life, notably
in the early Sonata Opus 2, Number 3, which
is essentially a piece for room-size playing
and is at its best in that milleu.

We are room-sized listeners, via records.
The recorded medlum is basically for livingroom listening. True, we can "sit in" on a
spectacle such as this. True, we can be persuaded of music's sheer size by means of
tricks, via big liveness, for Instance, as recording engineers now know so well. But
when it comes to the real thing, as here, we
feel an inconsistency. Like being a couple of
feet from La Callas when she hits a high
note, or, maybe, bending over Helfetz' neck
as he sereetches off a fiddle cadenza. Much
larger than life, and a bit overdone, for the
living room.



THE DUAL-1006 CUSTOM

We consider the Dual-1006 CUSTOM to compare more than favorably with any other record player now on the market. So much so that we submitted it for testing to a completely impartial authority. A copy of this report is now available upon request. It contains the facts to be familiar with before considering any purchase of record playing equipment. For your copy write: Dept. C-3,

united (Judio

WIGO . PRODUCTS OF DISTINCTION . DUAL 12-14 W. 18th Street, New York 11, N. Y.

So it is with Richter. One senses the elec-So it is with Richter. One senses the electric atmosphere, all right, by the almost hysterical applause that bursts out instantly after each piece; but one resents the sudden intrusion—having forgotten during the playing that there was such an audience! (Columbia has reduced many of the audience's coughs to a sort of gassy hiss, which I find more annoying than the genuine, natural honk.)

In the early Beethoven, the show is too close-up, too potent, too big, for any normal living room. In the "Appassionata," however—a show-piece if ever there was one—Beethoven takes off with astonishing effect. That piece is right at home in the concert

That piece is right at home in the concert hall, and at home with Richter, too.

Yes, he's a great dramatic planist, a master of big-time performance. But the thoughtful intimacy of the chamber music approach is not his specialty. You'll need to listen to him on records with this in mind.

Spanish Songs and Dances in Motion. Jose Greco and His Dance Company, Orquesta de Conciertos de Madrid, Machado.

Columbia MS 6265 stereo

Here's another of those Spanish song-anddance recordings that feature the sounds of the dance itself as well as the accompanying music. This one is rather sophisticated, as benefits a famous touring company. Part of

benefits a famous touring company. Part of it involves a full symphony orchestra and a Spanish one at that.

But there's nothing phoney about this presentation. The more intimate dances have the requisite close-up sound of guitars, slapping of thighs, clapping of hands, rattle of eastanets and, of course, the brittle rhythms of hard heels and soles on hard wood flooring. Some passages—as is the new style in Spanish recordings—dispense entirely with music for considerable stretches, in favor of sheer rhythm. Very nice.

Virtually every piece (or dance) seems to be somehow "arranged" by the symphonic conductor, Machado, or so the record label says.

ductor, Machade, or so the record label says.

"Machado-Greco" is the way it gets printed Since Spanish dancing is supposedly still quite improvisational, traditional, and highly rhythmic-with-the-feet-and-body, I'm not clear as to how or what the "arranging" involves—but let this pass. It sounds good, arranged or no. (Can you copyright some fast foot work in terms of recorded sound???)

STEAM PLUS

2nd Pigeon and the Mockingbird. (Sounds of Steam Railroading, Vol. 4.) O. Winston

> (O. Winston Link Railway Prods. 58 E. 34th St., New York 16, N. Y.)

"2nd Pigeon," believe it or not, is the

"2nd Pigeon," believe it or not, is the name of a train, one of the last coal trains to be hauled by steam on purpose (as opposed to those that are manned by fans or commissioned by recording outfits!). And this record, continuing the O. Winston Link tradition of interesting side-effects, does feature a full-fledged and genuine mackingbird, no fake nor even a caged birdie but a singer who just happened to come along and stay awhile.

In case you didn't know, mackingbirds belong in the South but often stray Northwards—and, oddly enough, the Northern strays often turn out to be exceptionally good singers. The theory is that they have nothing to do but imitate the surrounding noises, minus the company of their own kind. Moreover, mackingbirds (as I've observed myself) clearly like people and enjoy showing off near any scene of moderate human activity.

served myself) clearly like people and cases showing off near any scene of moderate human activity.

So, you see, this mockingbird came around to inspect the Link tape recorder and stayed on a bit, to sing. After awhile, a steam train comes along. . . . It's 2nd Pigeon.

Most of the record is the now-usual second of a steam of complete train enjsodes.

quential account of complete train episodes, abundantly described in the accompanying liner notes, which you must read as you listen. Link invented the idea, far as I know.

Steam Railroading Under Thundering Skies.

Mobile Fidelity MF 8 stereo

Well, this one has added sound-effects, too. "Havoo! February, 1961! The full force of angry skies strike Hattiesburg, Mississippi. The stark reality of devastating rain and high water. . "Public relations in high gear, if you ask me, and I'll bet the guy who wrote that blurb didn't even own a hi-fi. But there is a real, honest thunderstorm here, just the same, one of those that keep coming back again and again (pre-frontal squall line, I'll insert in my capacity as an amateur meteorologist). The thunder cracks are solid enough and reasonably frequent, the rain just keeps ologist). The thunder cracks are some choligh and reasonably frequent, the rain just keeps pouring down and down, wetly. In the middle of the record I looked out my window at a perfectly dry city street and jumped per-

Against this sultry storm there is a train, natch. Old engine No. 300, 2-8-2, comes rumbling along with its train of cars. Sounds just like an old small freight to me, and my only objection is that, as we listen, this train

only objection is that, as we listen, this train also keeps coming back, over and over again. I can't figure out its schedule.

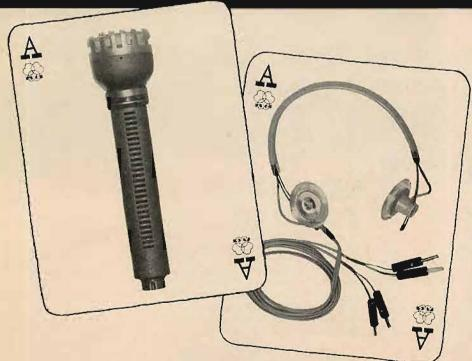
The darned thing seems to be shuttling busily over a couple of miles of dead-end line, judging from the sound. Whooo, whoooo, who-WOOO echoes the whistle through the stormy Mississippi hills, then choo-choo-choo-CHOO-CHOO, rattle-wheeze-bang, and off it goes into the distance—only to turn right around and choo-choo straight back again to us once more. After a few times, this gets to be rather zany. Has the engineer gone mad? Or maybe it's a circular track.

Just a rather unimaginative job of tape editing, I suppose—but what, after all, are you going to do with one old steam train for a whole LP side? Can't just record it once on the daily run-through, then wait 24 hours for the next time.

for the next time.

There's a different train on the other side. Steam trains being so scarce, two complete trains, all different, is doin' pretty good for a single LP.

WHEN A PAIR OF ACES MAKE A FULL HOUSE



Dynamic Directional Microphone the premier mike for semi-pro tape recording

Dynamic Headphones the premier phones for serious music-listeners

For the home music fan, this pair of aces from AKG (Vienna) guarantees a house full of audio pleasure. Full-range input to the recorder, full-range output to the earsmono or stereo. Both are well within modest budgets. Hear them at your AKG Dealer — or write today for details. Electronic Applications, Inc., Wilton, Connecticut/(203) PO 2-5537/TWX WILT 426.



MIXER

(from page 23)

be doubled except for those items marked with *.

Resistors

1/4w, 1%
2-100m
2-3330m
2-18,000m
2-100,000m
2-120,000m
2-250,000m
2-267,000m
2-470,000m
2-1 Meg
1w, 10%
5-1000m
4-10,000m
1-27,000m
2-47,000m
1-120,000m
1-560,000m
1-820,000m

1—1 Meg 1w, 10% (picked) 1—22,000 m 1—33,000 m 1—55,000 m 2—56,000 m 1—110,000 m

 $\begin{array}{l} 1-110,000\omega \\ 1-112,000\omega \\ 1-224,000\omega \\ 1-230,000\omega \\ 1-330,000\omega \\ 1-448,000\omega \\ 1-550,000\omega \end{array}$

variable 5—100,000ω, 2w, pot. *1—500,000ω, 2w, pot.

Capacitors

1—.005µf, 250v, ceramic 1—.1µf, 250v, ceramic 2—.2µf, 400v, ceramic 4—.5µf, 50v, paper 5—.5µf, 400v, paper 1—2µf, 25v, electrolytic 2—6.25µf, 300v, electrolytic

Switches

4—spst, toggle
*1—spst, rotary
4—spst, lever action
1—1p3t, lever action
1—10 position, rotary

Tubes

2—12AY7 5—12AX7 1—12AU7 (½ tube/channel)

Miscellaneous

4—shorting jacks, J1 → J4 3—open circuit jacks, J5 → J7 1—VU meter (Argonne AR-331) with 3600₀ resistor

PARTS LIST-Power Supply

Resistors

1/210, 1% 1—170,0000 1—260,000ω
½w, 10%
2—1000ω
2—82,000ω
1—180,000ω
1—270,000ω
1—470,000ω
1—1 Meg
power and variable
1—400ω, 10w
1—20,000ω, 2w, pot.

Capacitors

2—.1µf/500v, ceramic
1—8µf/450v, electrolytic
1—80µf/450v, electrolytic
2—150µf/250v, electrolytic

Transformers

1—T., 117v isolation (Triad N-51X or equivalent)
1—T., plate (Stancor PM-8419 or equivalent)

Tubes and Diodes

1—6AU6 2—12B4 1—5651 4—150 ma, 400v diode 2—100 ma, 600v diode

Miscellaneous

1—spst switch "on-off" 1—fuse, ¾ amp, fast blow 1—fuse, 0.4 amp, slow blow.



an astounding new sound . . . an incredible new cartridge

Stereo Dynetic

An extraordinary achievement in superior re-creation:

RESPONSE: 20 to 20,000 (conservatively). Singularly clean and smooth. Goes right through the top limits of audibility without a hint of "break-up" prevalent in most other stereo cartridges.

COLORATION: virtually non-existent. Imparts no false sound to the music. It is transparent, clear, hum-free (special Mu-metal shielding rejects electrically induced hum). Peak-free.

COMPLIANCE: over 20x10⁻⁶ cm/dyne! Tracks as low as 1 gram... virtually eliminates record and stylus wear. Separation over 22.5 db. at 1000 cps.

THE STYLUS: Choice of .0005" or .0007" diamond tips. Exceptionally rugged. Special plastic grip makes stylus changing easy as plugging in an electric cord.

PRICES: M33-5 (with .0005" diamond) or M33-7 (with .0007" diamond). Tracks at 1 to 3 grams . . . \$36.50 net.

Model M77 (for tracking at 4 to 7 grams) only \$27.50.



SHURE Stereo Dynetic

hi fi phono cartridge

Shure Brothers, Inc., 222 Hartrey Avenue, Evanston, Illinois



CHARLES A. ROBERTSON*

STEREO

Shorty Rogers: The Fourth Dimension In Sound Warner Bros. Stereo BS1443

To meet stereo competition from all quarters, Warner Bros. has set up a Stereo Workshop, given its engineers carte blanche in regard to engineering facilities, and is launching a series designed to titillate audiophiles and arouse the curiosity of musicians. In keeping with the avowed intention of "exploring unchartered patterns of sound," the first three albums introduce a number of new effects, some of which are novel and ingenious enough to startle the fashioners of electronic music. The initial jazz offering comes from Shorty Rogers, a seasoned veteran at trying out unusual combinations of sound, and he handles the multiple duties of arranger, conductor, flugelhorn soloist and supervisor of the final remixing without missing a trick.

the final remixing without missing a trick.

As remixing involves six channels and six recorders, the need for close cooperation between arranger and engineers in preparing the two final tape channels must be fairly evident. In fact, conferences begin well in advance of recording sessions, and each piece is carefully plotted in terms of time and space. Not only does the six-track recording permit complete flexibility of positioning in breadth, but the amount of reverberation can be individually controlled on signals from all sixteen microphones. Soloists or instrumental sections can be placed in depth at will, either during the session or by remixing later through the console.

Even confirmed opponents of artificial reverberation will be intrigued at some of the effects brought off by Workshop engineers, who seldom stoop to anything so simple as applying echo to the entire assemblage at once. Instead, the same instrument may appear to he quite remote or astonishingly close at different points in a single selection. Orchestral sections are isolated in the studio and usually recorded with a minimum of echo. A sound's final trajectory becomes firmly established only during remixing, which is alleged to take three times the number of studio hours normally required. Just how smoothly the engineers work is demonstrated when trombone and reed move forward from far back in the studio on the old Tommy Dorsey favorite Marie, terminating with the extreme presence of organlike chords from Ken Shroyer's bass trombone and Bill Hood's baritone sax.

alleged to take three times the number of studio hours normally required. Just how smoothly the engineers work is demonstrated when trombone and reed move forward from far back in the studio on the old Tommy Dorsey favorite Marie, terminating with the extreme presence of organlike chords from Ken Shroyer's bass trombone and Bill Hood's baritone sax.

Several playings are required to absorb everything Rogers and his collaborators have everything Rogers and the experience is less apt to become tiresome than when echo is added in the usual way. One or more instruments always remain fairly stationary in the middle of the stage to provide a focal point for all the action. Some experiments will prove more durable than others, but all are worth noting, especially a "swim" effect used to switch channels with a steady stroke. Serious composers of electronic music have

made great progress in inventing synthetic sounds and altering tape speeds, but their lighter minded brethren are being given facilities to take the lead in the conquest of space. Perhaps before long Warner Bros. will let a few of California's bright, young synthesists take a turn at its sixteen-position console.

At present, most seekers of steree adventure will find Rogers inventive enough, without the help of manufactured sounds, to satisfy their craving. Leading a mobile group of nine studio regulars, he comes up with fresh, swinging ideas to make his debut in super stereo an eventful one. Stereo dialogues are developed between flutists Bud Shank and Paul Horn, drawing responses from Emil Richards, vibes, and bassists Red Mitchell on Lover, and Stompin' At The Savoy. Dual melody lines are worked out on You're Just In Love, and Baubles, Bangles And Beads. Latin rhythms go into action on Kook-A-Ra-Cha Walts, with Shelly Manne shaking a tambourine, and the vibrantly exotic Taboo. Pete Jolly's piano "swings" about with splitsecond timing, and the leader's flugelhorn turns up when least expected.

The audio enthusiast who learned about high quality Polymax pressings from Riverside's Fortissimo XK series will welcome news that Warner Bros. also is adopting this superior material. So far, distribution reaches just thirteen western states, and purchasers can detect the genuine article only by looking for two patent marks next to the engraved matrix number near the printed label. Unlike the brightly hued Fortissimo XKs, all copies are colored black and the grooves play from the outside edge. Owners of good equipment should have no trouble spotting the advantages in clarity and presence when comparisons with ordinary pressings are made on their turntables.

Chemists working at Research Craft Corporation discovered Polymax, which is prepared as an additive to harden and convert pure vinyl resin into an improved medium for preserving delicate sound impressions, and Stereo Workshop pressings were shipped for review from the Los Angeles plant. Ewing Nunn's Audiophile is another label which played a part in the development of the new compound, and some collectors may have sampled early pressings without knowing it. Since the last Fortissimo XK release, the manufacturer has increased his list of claims and now states that pressings are free from internal stresses, thereby making possible warp free records and a product of less weight. An array of photographs taken by means of polarized light supports this revolutionary claim, and the stress areas in various vinyl mixes are clearly shown. Just to make the proof more binding, an early Polymax pressing containing some signs of stresses pictured along with one of the latest, in which stress appears to be completely vanquished.

along with one of the latest, in which stress appears to be completely vanquished.

Polymax is being introduced abroad, and demonstrations at the 1961 London Andio Festival resulted in an article in the British "Hi-Fl News." While awarding the new material honors after AB listening tests and praising its anti-static properties, the author

balks at the claim that a self-replenishing groove lubricant reduces the tendency of the stylus to "skate" up and down the side walls. The term "pinch effect" might be more accurate and do away with any confusion, as friction when high frequencies narrow a groove is what causes the stylus to ride up side walls. Lubrication does lessen friction and help the stylus "skate" through a narrow passage, but this term usually refers to a tone arm moving across the record surface after a broken side wall or other defect forces the stylus to jump out of the groove. Finally, the magazine's experts tried taking measurements to confirm the impressions of listening tests. Any differences proved too slight to account for the improvement, so the article is titled "The Polymax Mystery." The answer lies in the Fortissimo XK and Stereo Workshop Series, and quite a few record buyers will judge it to be the solution of their toughest problem.

Jae Gardon: Lookin' Good
Contemporary Stereo 57597
Dexter Gardon: Doin' All Right
Blue Note Stereo 5784077

Although both claim the same last name, the real bond between these two men is the part they are playing in the revitalization of jazz in and around Los Angeles, a region still less than wholly receptive to the unadulterated product. However, the vaunted climate is proving especially beneficial at the moment for rejuvenating battle-scarred veterans and raising a vigorous new crop of youngsters. Neither category quite fits Joe Gordon, whose trumpet playing won admiration in his native Boston and for the last three years in California, yet this is his debut album as leader and composer. It marks a great forward step for the former Dizzy Gillespic protege, and trumpet fanciers are advised to give first priority to the nine originals contained therein. The creative humor of the writing is best indicated by some of the titles, and a healthy future should be in store for anyone able to think up Terra Firma Irma, You're The Only Girl In The Next World For Me, and Non-Vienneze Walls Blues. Aside from bassist Jimmy Bond, the quintet introduces members of the new crop, including Jimmy Woods, an alto saxist of great promise, pianist Dick Whittington, and drummer Milt Turner.

Dexter Gordon's return after ten years of relative inactivity closely parallels the re-

Dexter Gordon's return after ten years of relative inactivity closely parallels the resurgence of Howard McGhee, another resident who is back in the limelight, but he had to visit New York to get back in a recording studio again. Greater maturity and close attention to tonal niceties are evident during the ballad You've Changed, and the tenor saxist shifts from low to upper register without a hitch. He gradually gathers steam on George Gershwin's I Was Doing All Right, and It's You Or No One, until all the old fire bursts forth on two originals. Stereo affords all the room needed to turn a beautiful phrase or go loping off in pursuit of Freddie Hubbard's trumpet, and both feats are performed with deceptive case and a warm, full-bodied sound. The Horace Parlan trio provides rhythm backing, with the leader on piano, George Tucker, bass, and drummer Al Harewood.

Riverside Jazz Stars: A Jazz Version Of Kean Riverside Stereo RLP9397

This jazz version of a Broadway musical is neatly arranged to make the nine Jazz Stars sound like fourteen ordinary players, and the trio responsible for turning the trick consists of Jimmy Heath, Ernie Wilkins and Melha Liston. Spreading the writing chores around increases the odds in favor of a more varied treatment, yet the risk of conflicting viewpoints spoiling the whole was slight in this case. The division of labor is fairly even, with both ballads and swingers being shared by all, and everyone hews to the current jazz line.

In fact, if the flambovant Kean were alive

In fact, if the flamboyant Kean were alive today, he might consider the untimely demise of the show bearing his name and forego the stage for a career in jazz. He would probably feel right at home and ready to take part in

^{* 782} The Parkway, Mamaroneck, N. Y.



Ever since the invention of the moving-coil loudspeaker in 1925, the achievement of TRUE PISTON-ACTION has been the long sought-after goal of loudspeaker designers. But due to the limitations of available materials for cone construction, even the finest speakers, to this day, have fallen short of this goal. Flexible paper, composition or cloth cones are inefficient pistons at best. Because of this unfortunate flexibility ordinary speaker cones buckle—creating "breakup" distortion. Various areas of flexible cones move with different intensities—often in opposite directions, resulting in distortion peaks and troughs. (Diag. A.)

Now, from the renowned laboratories of H. J. Leak & Co. Ltd. comes the most revolutionary invention since the moving-coil loudspeaker—the LEAK Piston-Action "Sandwich" Speaker—only in the new Leak sandwich speaker does the speaker cone give true piston-action—each point on the cone surface moving in the same direction—at the same time—giving excellence of transient response—no peaks, no troughs, no "breakup" distortion! (Diag. B.)

The Leak Piston-Action "Sandwich" Speaker is a totally new, advanced invention! Aerodynamic sandwich structure principles gives its cone 3,000 times the stiffness of a paper cone of the same mass! This results in remarkably smooth, uncolored, natural reproduction of sound . . . incomparable quality never before heard! A Leak Piston-Action "Sandwich" Speaker will be available soon for demonstration at select Audio Specialists . . . you may have a short wait before you can own one!

The British Experts Say-

This design must be regarded as a breakthrough of fundamental and far-reaching importance. If you seek unspectacular sound of natural quality, in mono or stereo combination, you will be hard put to beat the LEAK system."

—AUDIO & RECORD REVIEW (Gt. Brit.)

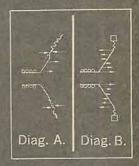
"One of the best loudspeakers one could buy.

And can be fully recommended."

—GRAMOPHONE (Gt. Brit.)

"The (LEAK) speaker undoubtedly sets a very high standard and will make many friends." —Ht-FI NEWS (Gt. Brit.)





Exclusive U.S. Representatives:

ERCONA CORPORATION — 16 West 46th Street, New York 17, N. Y.

In Canada: ELDON INDUSTRIES, SCARBOROUGH, ONTARIO

the stereo conversation between Blue Mitchell the stereo conversation between Blue Mitchell and Ernie Royal on Penny Plain, even though the trumpeted street cries sound closer to Charleston than to 19th century London. And his lost youth would be restored on hearing Clark Terry's poetic flugelhorn on To Look Upon My Love. Jimmy Henth, tenor sax, and pianist Bobby Timmons also take starring roles, and others in the cast include Julius Watkins, Ron Carter and Al Health.

Gary McFarland: How To Succeed In **Business Without Really Trying** Verve Stereo V68443

As this helpful guide to the corporate way of life seems to be entrenched for several seasons on W. 46th St., quite a few arrangers are likely to attempt jazz versions of the Frank Loesser score from time to time. If they hope to outdo Gary McFarland's success with this first venture, everyone concerned had better abandon the precepts of the book and really try. A youthful vibist from the West Coast, McFarland has branched out as composer and arranger since migrating east, writing for Gerry Mulligan, Anita O'Day, Johnny Hodges and Bob Brookmeyer. He tackles his debut album with a zest and enthusiasm befitting any junior executive, and the managerial eyes of all major labels are sure to watch his progress from now on. Most of the songs are tied to characters or situations on the stage, but McFarland removes all such shackles and treats each theme as freely and expansively as the big boss would entertain a prize customer on an evening out. The energetic title tune is uplifted further by a touch of gospel fervor, and a blues feeling adds to the nostalgia of Grand blues feeling adds to the nostalgia of Grand

McFarland trusts the book's main premise enough to delegate the authority for numerous ad-lib choruses. Much of his success results when the trying is turned over to such competent members of the sixteen-man staff as Phil Woods, Bob Brookmeyer, Oliver Nelson, Hunk Jones and Kenny Burrell. In fact, he practically loses the hero's role to Clark Terry, whose trumpet and flugelhorn work is witty and lyrical throughout. If Terry keeps on devoting so much attention to show tunes on devoting so much attention to show tunes, a sign may go up on his desk someday bearing the title "The Thinking Man's Jonah Jones." McFarland wisely places several healthy solo bids himself, at just the right moment to send his stock as vibist soaring.

Henry Mancini: Combo! RCA Victor LSP2258 Jonah Jones: Broadway Sings Again Capitol Stereo ST1641

While many factors enter into the makeup of a combo, there are really only two kinds—those that play arrangements and the others. Extremes of both types take the field on these albums, with Henry Mancini holding up the arranger-composer's end in his usual masterful fashion. In fact, it would require the combined efforts of Peter Gunn and Mr. Lucky to find another nonplaying conductor of combos in all jazz history, unless Jackie Gleason qualifies. Gleason qualifies.

But then, Mancini's duties in the studio may simply consist of giving everyone stereo cues, as quite a few startling effects are brought off at this session. Johnny Williams plays the harpsichord so that it sounds like rhythm guitar, then Bob Bain's bass guitar manages to equal Big Ben tolling the hour in reaching tonal deaths on Present Of You, while

rhythm guitar, then Beb Bain's bass guitar manages to equal Big Ben tolling the hour in reaching tonal depths on Dream Of You, while Larry Bunker alternates from marimba to vibes and imitates Bobby Timmons soloing on Mounin'. Of more substantial nature are several clarinet passages from Art Pepper, and drummer Shelly Manne duelling with Ramon River's congas on Tequila, Although Maneini drops broad stylistic hints in the direction of famous combos, the only influence frankly admitted is Raymond Scott's drawing room manner on The Powdered Wig. As on all Mancini's recordings, engineer Al Schmitt again does the honors.

Jonah Jones probably last read an arrangement when playing in the "Porgy and Bess" pit band nearly ten years ago. His brand of rugged individualism makes his quartet a one-man operation, and his success formula is melody, a variation or two, and then more melody. And once he knows the tune, the muted-trumpet variations could go on all night. Happily, one of his sets of Broadway show tunes each year seems to be part of Capitol's permanent planning. Among the hits of the past season are Make Someone Happy, Good Clean Fun, and Hey, Look Me Over. Also reprised are a few mellowed with use, including Almost Like Being In Love, and I Wish I Were In Love Again.

Al Hirt: Horn A-Plenty RCA Victor Stereo LSP2446

Apparently neither Al Hirt nor Billy May stepped on the scales before and after this exhibition bout, as there is no listing of the poundage lost by the two hefty gents. After working as sparring partner with so many girl vocalists, May seems happy to be back in the heavyweight division again, and he unwraps a dozen strenuous arrangements to give the trumpeter from New Orleans his most thornearyweight division again, and he diwiths a dozen strennous arrangements to give the trumpeter from New Orleans his most thorough workout yet. No less than twenty top Hollywood studio musicians help out at the event, responding to May's every request and shining the bright light of stereo on the main soloist. Both men prance vigorously through Rumpus, and Hollday For Trumpet. And they show great heart and stamina during the clinches on Margio, That Old Feeling, and Love Makes The World Go 'Round.

When thrown in the ring with an extrovert like May, the flamboyant Hirt acts more at home than he did at his previous match with Henri Rene's strings. If anything, he indulges in fewer stylistic excesses out of deference to a trumpet section that boasts Monnie Klein and Conrad Gozzo. By way of variety, May lets the saxes rest for several

variety, May lets the saxes rest for several rounds, substituting five French horns to good effect, especially when the full brass choir



Forget about record wear. Play records at peak performance even if they are warped. Hear the entire audible range without distortion, How? With these technically superior features available only in Audio Dynamics components: First, the ADC-1 and ADC-2 cartridges that give you:

Lowest stylus mass: a mere half-milligram eliminates high frequency distortion and helps to provide excellent channel separation.

Unusually high compliance: at least 20 x 10-4 cms/dyne, delivers clean, tight bass.

Both of these qualities result in:

Lowest tracking force: less than I gram!. renders record wear and distortion negligible.

Next, The Pritchard Tone Arm:

Very low inertia with perfect balance: gives highly stable tracking at low stylus pressure.

Only 134" rear overhang: makes installation easy in the tightest cabinet space.

The side thrust compensator: first of its kind in an American model, helps to maintain even groove wall pressure.

Single ball bearing mountings: Minimize lateral-vertical friction.

An accurately machined and treated walnut tone arm: suppresses extraneous resonances.

New type wire guide: Tone arm wire can no longer exert drag on the moving system. It moves as a unit on its own axis! Plug-in head: easily accommodates all quality cartridges.

And now the Pritchard Pickup System. By combining the ADC-1 cartridge and the Pritchard tone arm, a remarkable system is produced. This system tracks at 3/4 gram! Surely with these exclusives, it is worth your while to hear superb Audio Dynamics components at your dealers' today!

Pritchard Pickup System Model ADC-85 \$85.00 Pritchard Tone Arm Model ADC-40 39.50 Plug in Cartridge Shell Model ADC-S40 6.95 ADC-1 Stereo Cartridge 49.50 ADG-2 Stereo Cartridge

For more information on Audio Dynamics components, write:

AUDIO DYNAMICS CORPORATION

1677 Cody Avenue Ridgewood 27, New York



sounds on Swing Low, Sweet Chariot. In the joint capacity of engineer and referee, John Norman treats both contestants alike and never permits one to overpower the other.

Jo Basile: Jo Basile's Paris Audio Fidelity Stereo AFSD5955

After playing attendance on a sum total of sixteen albums for this label, Jo Basile returns from a grand tour of the international scene to the city of his first success. Massed strings furn out in welcome, swelling the ranks of the little bal musette ensemble which supported the leader during his travels. The

supported the leader during his travels. The home-coming party takes place in a spacious ballroom, and the sumptuous setting is in sharp contrast to the group's plebeian beginnings. Basile's accordion purrs contentedly among the silken strings, but he may have slipped away to a neighborhood block party to end the evening in plainer surroundings. The songs chosen are popular in either place, even a noble visitor from Britain titled Greensleeves, and include Gigi, Sons Le Ciel De Paris, and Melodie D'Amour. Three Monnet pieces comprise a special treat. Full advantage is taken of the extra personnel to increase the dimensions of the stereo stage, and the strings acquire a romantic bloom in the excellent recording.

The Limeliters: Sing Out! RCA Victor Stereo LSP2445 **Bob Grossman**

Elektra EKL215

After a series of appearances in packed clubs and noisy auditoriums, even the inside of a recording studio must seem inviting. Besides, ample proof already exists of the explosive way audiences react when The Limeliters let fig. and examples of the sharp humor of Lou Gottlieb's introductions also are plentiful. Apart from dispensing with preliminaries, the trio sings out with accustomed high spirits and compensates for the omission with hilarious asides directed at time courted booth of RCA's Music Center of the control booth of RCA's Music Center of the World in Hollywood. One member benefiting World in Hollywood. One member benefiting from quiet surroundings and excellent stereo is Glenn Yarbrough, whose tasteful solo passages proceed without interference on Everywhere I Look This Mornin', The Little Land, and A Warfaring Stranger. Alex Hassilev leads everyone back to the open road on Golden Bell, and Joy Aeross The Land.

Land.

Interviewers have quoted the Limeliters on the price of success and the strain of constantly singing together, an affliction which caused a split in The Kingston Trio. The chance to relax in the studio helps this time, but a long vacation may still seem attractive to one member or another. If a substitute is ever needed, the two survivors might do well to draft a rising new star on the label which gave the Limeliters a start.

Bob Grossman set out on a folk singing career after graduation from high school and acquired stage presence during a nine month stay at the Unicorn in his native Los Angeles. The twenty-year-old youth is now packing a guitar around the circuit traveled by all folk aspirants, and this debut album

packing a guitar around the circuit traveled by all folk aspirants, and this debut album finds him enlivening the night at the Buddhi in Oklahoma City. Dipping into an international bog of folk material, he keeps the populace alternately enthralled and enthusiastic enough to indulge in group participation. Attesting to his versatility are such diverse items as Viva La Qunice Brigada, Vajiven Uziahu, and Buked And Scorned. No stereo version is available, but Grossman will be heard from again and again.

Modesto Duran: Pachanga, Anyone? World-Pacific Stereo 1414 Mariano Mores: Mexico

Capitol Stereo ST10292

The atmosphere in Latin American music is so heavy with the pollen of cross-fertilization that hybrids of all sorts are turning up. However, these albums come from hardy stock and the incidence of foreign strains remains relatively low, especially when Mo-

AUDIO • MARCH, 1962

New society attracts more than 4000 kit builders in less than 3 months

Charter Membership Invitation extended to April 30, 1962

annuncement of the new R.A.E Society A national national national Area of the new R'A's Society has received overwhelming response. Charter Membership applications from kitbuilding enthusiasts are pouring in from every section of the Country. Long-time kit-builders, new kit-builders, and will-be kit-builders are as one in applauding the R.A.E Society idea for people interested in building radio, audio, electronic kits. The Society will help you, too, to derive more enjoyment and satisfaction from this fascinating hobby, and show you how to achieve the best performance possible from kits you build.

KIT ENTHUSIASTS CITE R.A.E SOCIETY BENEFITS

Many letters accompanying applications cite the various benefits offered by the Society as reasons for seeking membership. Most often mentioned:

1. The R.A.E Quarterly Journal received the greatest number of mentions as the only publication devoted exclusively to kits and kit-building. (No music articles, no record reviews)

2. The Advance-Test Panels excited interest with the plan to have members pretest newly-designed R.A.E kits before they are marketed and, in so doing, receive the kits absolutely free.

3. The Members' Roundtable and other departments of the Journal devoted to members' correspondence, brought favorable comment as an opportunity to exchange ideas and experiences, opinions and recommendations, to help others, and to learn from them.

One applicant summed it up: "This looks like the best \$1 investment I ever made."

R.A.E QUARTERLY JOURNAL

Milton B. Sleeper, noted figure in electronics and Chairman of the R'A'E Society, heads the editorial staff of the Society's Journal. This unique publication, elaborately illustrated and printed on fine paper, will cover new R.A.E stereo and mono kit designs, new kit-building ideas, high-quality installations from the simplest to the most complete, recording techniques, and maintenance and testing methods, with articles on improving reproduction from records, tape, multiplex FM, and TV sound. The Journal will include an "I Think" de-

partment where members will air their ideas as to what they would like or don't like in kit designs, circuits, and methods of assembly. "Notes and Comments" will contain news and criticism related to radio, audio, and electronics. Use of the "Buy, Sell, and Swap" section will be available to members without charge.

The wide spread of authoritative, reliable information in the Journal, planned for beginners as well as advanced enthusiasts, is not available from any other source.

YOU CAN'T BUY COPIES OF THE JOURNAL

www.americantadiohistory.com

Only members of the Society will receive the R.A.E Journal. The \$1 annual membership dues will entitle you to receive four issues free of charge as one of the benefits of membership. No copies can be bought anywhere.

At this writing, the first 1962 issue is being completed, and will be ready for mailing to Society members soon after this advertisement appears. Among the equipment articles are:

Simplified, Modular-Type Stereo FM Tuner Electronic Network Improves Any System New Concepts of Kit Design

A Mono Preamp You Can Convert to Stereo 36 Plans for High-Quality Installations

In addition, the first 1962 issue of the Quarterly Journal will contain important, advance information about new kits of revolutionary design by R.A.E Equipment, Inc.

ADVANCE-TEST PANELS

Many comments indicate that this is one of the most original ideas ever adopted for pre-testing new products. Kits intended for kit-builders will now represent the kit-builders' point of view, with design techniques based on kitbuilders' experiences.

Before any new R.A.E kit is finalized, ten prototypes will be first tested by an Advance-Test Panel comprised of 10 Society members. Each will receive a kit to assemble, and will report his findings to the Society. The completed kit will then become his property at no cost to him. All members may qualify for the Advance-Test Panels. A new Panel will be chosen for each new kit to be pre-tested; no member will serve twice.

CHARTER MEMBERSHIP OFFER EXTENDED TO APRIL 30, 1962

Because response has been so much greater than anticipated, the cutoff date for Charter Membership has been extended. By sending Si for your first-year dues before April 30, 1962, you can still become a Charter Member. This will entitle you to receive the quarterly issues of the Journal; to qualify for an Advance-Test Panel; to receive advance information on new R.A.E kits, and to participate in all other activities announced in the Journal.

MAIL YOUR APPLICATION NOW:

Use the coupon below or your own stationery.



R.A.E SOCIETY (sponsored by R-A-E Equipment, Inc.) Central Bank Building Great Barrington, Mass.

Yes, I want to participate in the R-A-E Society's activities. I enclose \$1 as my Charter Membership dues for one year. I understand that I will receive a Charter Membership Card, the Quarterly Journal issues for one year, and will qualify to serve on the Advance-Test Panel.

Name	
Street	Madaamiannananananananan
City 8	ZoneState

I understand that I am not required to purchase any R.A.E kits to enjoy membership privileges. I am a Beginner Experienced kit-builder Advanced

UNCONDITIONAL MONEY-BACK GUARANTEE
If I am not completely satisfied after I receive
and examine my first issue of the Quaractly
Journal, my money will be refunded promptly
on request. No extra charge outside the USA.

Now! The identical world-acknowledged

FAIRCH

components are available in EASY-TO-ASSEMBLE

The same electro-mechanical know-how that for over a quarter century has estab-lished FAIRCHILD as a leader in quality components is now available to the astute audiophile and kit builder in quality controlled ready-to-assemble kits.

FAIRCHILD 412-1K Turntable Kit

For the astute audiophile who dreams of owning only the finest the famous FAIRCHILD 412 is now available in kit form. The FAIRCHILD 412-1K is



the famous exclusive FAIRCHILD Double-Belt Drive. Comes complete with mounting board. KIT \$74.95

Assembled \$95.00

FAIRCHILD COMPANDER® Model 510K

Dynamic Realism in kit form! Through the



use of the FAIRCHILD COMPANDER you can now

your disc and tape recordings. Acclaimed by music and audio experts the COMPANDER restores many of the dynamic values that are necessarily controlled in recording or broadcast. Can also be used as a compressor for background music. KIT \$59.95

Assembled \$75.00

FAIRCHILD 440-2K Turntable Kit

This Fairchild single-belt drive, two-speed



turntable, 331/3 and 45 rpm., has performance characteristics similar to the famous FAIR-CHILD 412. This

robustly designed FAIRCHILD 440-2K kit with fast speed change, accurate speed control through use of FAIRCHILD Speed Sentinel, unusual low low rumble and practically immeasurable wow and flutter makes this a desired addition to any quality component system. Comes complete with mounting board.

KIT \$58.00 Assembled \$69.95

All these FAIRCHILD KITS are available at your audio dealer. Write for complete details.

RECORDING EQUIPMENT CORPORATION 10-40 45th Ave., Long Island City 1, N. Y. Circle 58A

desto Duran's Charanga Kings occupy the stand. The instrumentation consists simply of violins and cello, a wooden Cuban flute pitched high enough to sond like a piccolo, plus a rhythm section featuring the jawbone plus a rhythm section featuring the jawbone of an ass and the leader's conga drum. Born in Hayana, Duran got his start with Gilberto Valdes orchestra, played in Mexico with Esquivel, toured seven years with Maria Antonietta Pons, and his three-count conga beat helped the original Perez Prado group introduce the mambo. After coming to the United States, he worked with Ertha Kitt, Lena Horne, Herb Jeffries, and set the rhythmic pace for Harry Belafonte's first calypso album. With all these credits to look back on Duran ventures forth as composer of back on, Duran ventures forth as composer of back on, Duran ventures forth as composer or nine of the dozen tunes, most of which move to a pachanga beat. One exception worthy of note is Scre Feliz, a lyrical and pulsating bolero, while another brings the chachacha to Les Baxter's Quiet Village. The sound of Domingo Vernier's fabulous flute obbligatos repays the purchase price, and Olguita supplies pert vocals. Oliver Berliner's supervision agents a starting starting. assures sterling stereo reproduction.

Mariano Mores introduces five new works from "Luces de Buenos Aires," a musical show which he presented with great success in Mexico City, where this album was rein Mexico City, where this album was recorded in excellent stereo. While the performances of the large chorus and orchestra may seem a bit theatrical, the leader's arrangements are full of surprises that hreak through the shimmering surface. His touch at the piano is firm, flexible and sparkling in the best tango tradition. The fiery Argentine rhythm gives a luminous new look to the one outside visitor, The Song From Moulin Rauge. Rouge.

Joe Harnell: The Sound Of The Asphalt Jungle

Kapp Medallion MST47018 (4-track UST tape)

No doubt record producers spend as much No doubt record producers spend as much time looking for tags to hang on albums as they devote to preparing the contents. Names of popular television shows fill the hill splendidly, if a pact that is mutually agreeable can be worked out, and why a natural like "Person to Person" was neglected still remains a mystery. Joe Harnell beat out competition before to gain the rights to "Naked City," and it must have sold copies or this sequel would never see the light of day. As far as Harnell is concerned though, the set's primary purpose is to provide swinging, danceable music, and fancy titles or stereo fireworks are just so much extra frosting. Apart from the theme and a little thing of Harnell's called Midnight Madness, the tunes are all standards accustomed to both country club life and the urban scene. Harnell's arrangements deserve to be classed with those of Nelson Riddle and Gordon Jenkins, and his piano passages are smartly styled. While sections of the large orchestra are at liberty to leap about in stereo, the beat always remains within reach. Dancers can sail forth with this tape confident that it will not become time looking for tags to hang on albums as

MONO

Pink Anderson: Carolina Blues Man, Vol. Prestige/Bluesville 1038

The Carolinas nurtured a goodly number of blues singers throughout the years, but this is the first visit paid to the area by any of the contemporary lot of folk material gatherers. Pink Anderson worked most of his life as a medicine show entertainer, traveling for thirty years with Dr. Kerr to help peddle miraculous cures put out by the Indian Remedy Company. Seasons when the show was off the road, he sang rural blues and played guitar with a trio around his home in Spartanburg, until heart trouble finally put an end to outside activities a year or so ago. Now in his sixty-second year, Anderson can look at the blues with a dispassionate eye, and the ten here are sung with a detached and reflective air. Perhaps the virtues of understatement were learned in the tent shows, where the next act always promises to The Carolinas nurtured a goodly number of shows, where the next act always promises to

ELIMINATE ALL YOUR SPEAKER DISTORTION WITH AN AMAZING TRU-FI TONE



OU eliminate distortion in even the most elaborate speaker system with a TRU-FI TONE. This easilyinstalled unit (no soldering needed) stops distortion originating in your speaker system and improves tone quality by a new method of back pressure control. Satisfaction guaranteed or your money refunded. No C.O.D.'s Only \$5.95, postpaid. (Calif. residents add 24¢ sales

DAVID ARDEN ENTERPRISES

4337 FAIRMOUNT AVENUE SAN DIEGO 5, CALIFORNIA

Circle 58B

PURCHASING A HI-FI SYSTEM?

TIME PAYMENTS AVAILABLE Up to 2 years to pay!

Send Us Your List Of Components For A **Package**

> AIREX WON'T BE UNDERSOLD

Ouotation

All merchandise is brand new, factory fresh & guaranteed. Free Hi-Fi Catalog

AIREX

CORPORATION 85-AMCortlandt St., N. Y. 7, WO 4-1820

s to pay!

Jim Lansing*
Altac Lansing
Electrovoice
Jensen
Hartley*
University
Acoustic Resourch
Janszen
Wharfedale
USL Citizen Band
Gonset e Hallicrafter
Texus Crystals
Concertone e Viking
Bell e G.E.
Weathers
Harman-Kardon
Eico e Pilor e TEC
Sherwood*
ESL e Frazier
Superscape
Dual Changer
Bogan e Leok
Dynakit e Fisher
H. H. Scott
Thorens*
Conrac Conrac DeWald Sony • Raberts Challenger Wollensak Garrard • Norelco Miracord Glaser-Steers Rek-O-Kut Rek-O-Kut
Components
Tandberg'
Fairchild
Pickering • Gray
Audio Tape
Magnacord'
Rockford Cabinets
Artizan Cabinets
'Fair Traded

Circle 58C

be better than the last and performers leave selling to the doctor in charge.

According to another theory, the trait is regional and helps distinguish the local product from less temperate outpourings usually heard to the southwest. Supporting this claim is the influence of Blind Boy Fuller, who was the first registrate of the first registrate. who was the first resident of the Carolina hill country to record with any success. But Fuller had a bass voice, unlike most blues singers, and it must have shaped his style, as little restraint shows in the falsetto of Sonny Terry, another native son and early pupil. Thanks to the efforts of two adventures. turers with a tape recorder, producers Sam Charters and Ken Goldstein, blues collectors can work out their own solution while listening to Anderson sing four pieces associated with Fuller.

Claude Hopkins: Let's Jam Prestige/Swingville 2020

Although new material is conveniently sep-Although new material is conveniently separated from swing standards on this album, some finicky listeners may hold an opposite view from the liner notes as to which portion deserves to be called the newer. Actually, the three Claude Hopkins originals prepared for the first side go back further in jazz annals than do the swingers on the reverse. Basic issues are dealt with at the very start, and the quintet gets down to business as Wendell Marshall ticks off the agenda on Otheat dell Marshall ticks off the agenda on Officat Blues. With the prompting of drummer J. C. Heard to rely on, the bassist tells everyone how to time a slow drag for the proper effect. The quest for speed seldom permits today's youthful wonders to work at such a deliberate pace, and they might take a lesson in purity of tone and pertinent phrasing from veterans Joe Thomas and Buddy Tate. Ex-perience on several recent LPs has returned Thomas to top form, and his trumpet sounds fuller and better than ever. A surprise switch from tenor sax to clarinet has Tate performing like a true son of New Orleans on Late

Evening. The interlude should prove pleasant enough to stir up quite a few requests that Tate make the change more often. Each member carries his own weight on Safari, and the trip across the veldt is much like the ones Juan Tizol used to plan for Duke Ellipston. Ellington

Heading the quintet not only gives Hopkins a chance to work his balladic wiles, but his pianistic strength as an accompanist is more evident than during the days when he was leading a big band. He always makes his presence felt, whether by politely nudging the others along or swinging out at will on I Apologize, I Surrender Dear, and his own Apologize, I Surrender Dear, and his familiar I Would Do Anything For You.

Don Ellis: New Ideas

Prestige/New Jazz 8257

It was only a question of time before some hapless record company came a cropper for the same reason that an art gallery hangs a modern painting upside down. Everything seems to have gone smoothly with this latest Don Ellis release until the final stages of production, then somehow the sides were reversed. Both the liner notes and labels are correct for the first master number punched on the matrix, but someone blocked out the A and B designations and scratched new letters on the wrong sides. If every collector of curiosa starts ransacking retail outlets for a copy, Ellis may find this inside-out example

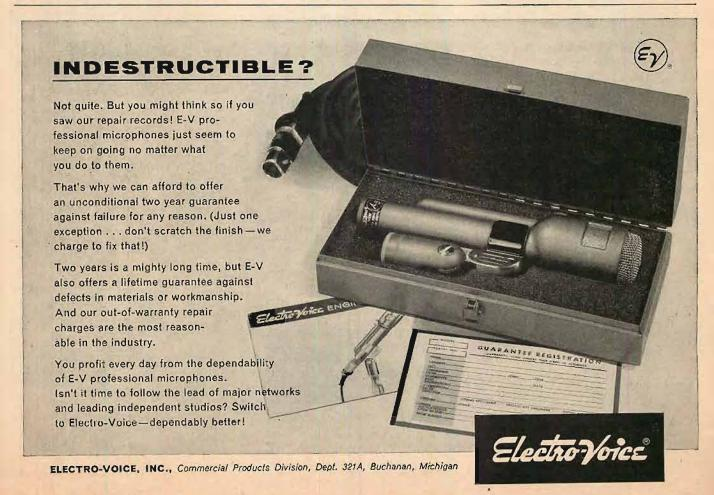
copy, Ellis may find this inside-out example selling to an audience not reached by his earlier abstract designs.

Compounding the error is the fact that the first title, Natural H, was selected to show how Ellis handles a familiar line like Sweet Georgia Brown. Apparently the quintet had Georgia Brown. Apparently the quintet had a few ideas leftover to use on Imitation, which opens the other side, as bits of the theme turn up during improvised solos. The trusting listener can hardly be blamed for jumping to the same conclusion as the expert who switched sides. If any doubts exist after this explanation, the next number is something Ellis improvised in one take at the studio. It is unmistakeably an unaccompanied trumpet solo, and the feat should also clear up any doubts about his command of the

Also attempted in one take is an expression of the emotions indicated in the title Despair To Hope, an exercise inspired during attend-To Hope, an exercise inspired during attendance at a John Cage concert. Actually, the music is much easier to take than the analysis Ellis gives on the liner, and thinking of it simply as a slow blues in which the tempos become brighter helps a lot. Ellis introduces a new partner in Al Francis, whose recorded debut on vibes reveals a fresh sounding voice, and the newest thing in fresh rhythm is represented by Jaki Byard, piano, Ron Carter, bass, and drummer Charlie Persip.


Jim Copp and Ed Brown: East of Flumdiddle Playhouse 404

While the exact location of the title's imaginary land of bright nonsense never beimaginary land of bright nonsense never becomes known, it must be somewhere along a
route already traveled by Hans Christian
Anderson, Several of the master storyteller's
tales are borrowed by Jim Copp and Ed
Brown to complete this fourth annual collection of song and fable. Fortunate owners
of earlier entries in the series are aware
that considerable audio know-how goes into
the preparation of both original and adapted
material. The two collaborators call on a
number of electronic skills to account for material. The two collaborators call on a number of electronic skills to account for ninety different voices, including all the inanimate objects met on the way. Whenever a situation calls for sound effects, some of the most realistic noises ever to come through loudspeakers are heard. Not only does the audio action keep young audiences quiet for the moment, but it opens tender cars to the imaginative use of everyday sounds. Among the characters and places visited this year are a basso profundo lady toad, an A.W.O.L. French toy soldier, a one-inch maiden, a hen with a low I.Q., and the castle of Tin Pan with its magical garden of audible fruit.



NEW PRODUCTS

• Thin Speaker System. Advanced Acoustics announces a new addition to their line of Bi-Phonic Coupler speaker systems. The new unit, called the Wafaire Bi-Phonic Coupler, uses a new method of construction which helps improve performance while at the same time reducing cost. The Bi-Phonic coupler does not use cone-type speakers, but instead the wooden panel vibrates as a single piston in an unbaffled arrangement. Dimensions of the



Wafaire are 13½ × 21¾ × 3%. The unusually shallow depth of the system permits it to be placed in a variety of locations not ordinarily compatible to speaker systems. It requires only 10 watts of clean audio power and its impedance is 8 ohms. The Wafaire is available in mahogany, oiled walnut, or lacquered walnut finish. Price is \$69.50 individually, or \$124.50 for a matched pair. Advanced Acoustics Co., Cedar Grove, N. J. C-1

• Stereo Preamp. The new Eico Model ST-84 stereo preamp features distortion levels of 0.05 per cent or less at all levels of all functions. Styled to match the Eico "New Look" line, its brushed cast-aluminum faceplate is gold anodized with brown accenting band. Input and mode selectors each have seven positions. Switches control low- and high-frequency filtering, equalization of 3% and 7½ ips tape speeds,




tape monitoring, and loudness contour. The unit is self-powered. Frequency response is ±0.3 db from 5 cps to 25,000 cps. Harmonic distortion from 20 cps to 20,000 cps is 0.06 per cent at 2 volts output. Intermodulation distortion is 0.04 per cent at 2 volts output. Tone controls provide 15 db cut and boost at 50 cps and 10,000 cps. Price is \$59.95 in kit form and \$89.95 ready to play. Elico Electronic Instrument Co., L.I.C., N. Y. C-2

• 48-Watt Amplifier, H. H. Scott has made available a 48-watt stereo amplifier kit. The new kit, Model LK-48, includes features such as separate bass and treble controls for each channel, a stereo balance control, front panel tape monitor facilities, and derived center channel output. Although rated at 24 watts per channel, the LK-48 is claimed to deliver 28



watts (IHFM) at low frequencies. For ease of construction the manual shows parts in their actual color. Parts come mounted on separate "Part-Charts," one for each page of the instruction book. All wires are pre-cut and pre-stripped. The kit arrives in a "Kit-Pak" container which opens to form a work table. All mechanical parts are riveted to the chassis at the factory. Price of the kit is \$124.95. H. H. Scott, Inc., Maynard, Mass. C-3

• Hide-away Speakers. Featuring the "reflection coupler" speaker system the Ravenswood M50W speakers are small enough to be hidden out of sight behind a couch, and handsome enough to be in view. The M50W systems in a stereo setup



will handle 35 watts of program material and dispersion with the reflectors shown is 180 deg. Impedance is 16 ohms. Each unit measures 20-in.×16-in.×6-in. Price for the M50W is \$49.95 each in utility black or \$54.95 finished in oiled walnut. Ravenswood, Annapolis, Md.

• FM-Stereo Receiver. The new Stereo Festival III by Harman-Kardon, Model TA5000X, is a versatile high fidelity music center for the home. It features separate



AM and FM tuner sections for standard broadcast reception, an integrated FMstereo adapter, two 25-watt amplifiers (music power), and complete control facilities for monophonic or stereophonic listening. The Stereo Festival III includes a d'Arsonval tuning meter, separate tone controls, blend control, stereo indicator lights, front panel headphone receptacle, and an illuminated pushbutton on/off switch. Price of the TA5000X is \$299.95. A walnut enclosure is available for \$29.95. Harman-Kardon, Inc., Plainview, Long Island, N. Y.

• Professional Turntable. Designed to solve the rumble problem highlighted by the introduction of stereo broadcasting, the Fairchild Model 750 is claimed to be the first 16-in., 3-speed, belt-driven turntable offered to the broadcast industry. Rumble is -65 db below a 1000-cps signal at 5 cm/sec. Wow and flutter are below 0.03 per cent, clearly indicating the advantages of a belt drive. On the other hand, one of the main disadvantages of the belt drive, stretching of the belt, have been




eliminated by the use a 2-speed synchronous motor. Also, speed change can be accomplished while the turntable is revolving, and is sufficiently quiet to permit operation very close to open studio microphones. Other features include a 35-lb, aluminum-filled platter and a front dressplate for mounting controls. Semi-automatic operation is available with the use of the new Fairchild "Third Hand," an automatic attenuator. The price of the turntable unit on a top plate is \$485.00, and in a cabinet (illustrated) \$550.00. Fairchild Recording Equipment Corp., Long Island City, N. Y. C-6

• FM-Stereo (Multiplex) Tuner. Featuring a front-panel switch for the multiplex section, the Lafayette LT-700 indicates stereo by means of a front-panel light. The FM



circuitry includes a low-noise front end with triode mixer followed by doubletuned dual limiters and a wide band Foster-Seeley discriminator. Separation is given as 35 db at 400 cps and harmonic distortion is less than 1 per cent from 50 cps to 15,000 cps. Over-all frequency response is within 1 db from 50 cps to 15,000 cps.



Hermon Scott faced a basic choice . . . bring out his new LK-48 amplifier kit at \$124.95 or make it to sell for \$30 less like many other amplifier kits. All his engineering department had to do was make a few compromises.

The LK-48 is rated at 48 watts. By using a smaller power supply, ordinary output transformers, and pushing the output tubes to their limits, the amplifier might still produce 48 watts at 1000 cycles where many amplifier kits are rated. But measured at 20 cycles, where Scott engineers feel power is really important, output would be down considerably. No compromise was made. The LK-48 actually produces 28 watts per channel at 20 cycles, and delivers full power throughout the audio range.

Many kits use a one color instruction book. Hermon Scott decided to continue to use full color to insure factory-built performance, even at the hands of a novice.

Important Scott engineering extras like the all-aluminum chassis, DC operated preamp heaters and unique humnull balancing could have been eliminated. Hum would have been audibly higher and distortion at levels normal to many kits, but Hermon Scott telt that the kit builder was entitled to the same performance he has come to expect from Scott factory-wired units.

Yes... Hermon Scott could have made the LK-48 to sell for \$30 less... but it would have meant compromising life-long standards. This is something he would never do. You can choose any Scott kit with complete confidence — the LK-48, the LK-72 80 watt complete stereo amplifier, the LK-150 130 watt stereo power amplifier, the LC-21 professional preamplifier, the LT-110 multiplex tuner, LT-10 FM tuner or the LM-35 multiplex adaptor. These superb kits have all the features and performance you've come to expect from the world's leader in audio engineering.

HH.H.SCOTT

H. H. SCOTT INC., 111 Powdermill Rd., Maynard, Mass. Dept. 035-03

Please rush me your new full-color brochure telling about Scott's full line of superb stereo kits.

Name	
Address	
City	State

Export: Morhan Exporting Corp., 458 Broadway, N.Y.C. Canada: Atlas Radio Corp., 50 Wingold Ave., Toronto-Prices slightly higher West of Rockles.

GRADO



"Fantastic sound, equal to the finest tape I have ever heard."

The new GRADO STEREO CAR-TRIDGES represent a major step forward in bass depth and solidity, in mid range detail and in high frequency sweetness and smoothness. The complete lack of shrillness and stridency is most refreshing.

All GRADO cartridges are extremely rugged and not magnetically attractive. They are ideal for record changers.

Gentleness to records and the diamond stylus is proven by the following fact:

ONLY GRADO GUARANTEES ITS DIAMOND STYLUS AGAINST NORMAL WEAR FOR A PERIOD OF 5 YEARS!!

Senator Stereo Cartridge	\$24.95
Classic Stereo Cartridge	\$37.50
Laboratory Stereo Cartridge	\$49.50
Laboratory Series Tone Arm	\$39.50

For further details write to:

GRADO LABORATORIES, INC.

4614 7th Avenue Brooklyn 20, New York Export-Simontrice, 25 Warren St., N.Y. C. The LT-700 is handsomely styled in cream and brushed-brass finish on the front panel and is set in a beige-finish vinyl enclosure. Price of the LT-700 is \$124.50. Lafayette Radio Electroics Corp., Syosset, L. I., N. Y.


• Automatic Level Control. Incorporating the most recent advances in solid state and computer technology, the CBS Laboratories "Audimax" automatic level control device automatically maintains maximum modulation or recording level. Audimax is offered in two models: Audimax I employs a "platform" concept which automatically readjusts the gain "platform" to



a new level when the input levels shift to a new region. This unit is intended ex-pecially for broadcasting, recording, and background music systems. Audimax II incorporates, in addition, a "gated gain amplifier" which maintains a constant gain that bridges the program lapses when the

input level drops below a preset level. This unit is intended for FM broadcasters, tele-vision, motion pictures, and public-address systems. An Audimax stereophonic adapter is also available to provide for precise stereophonic coupling of two Audimax units. CBS Laboratories, Stamford, Conn.

• 100-Watt Complete Stereo Amplifier. Exceptionally high power and flexibility which makes it equal to many separate units distinguishes the new H. H. Scott Model 296. Among the features of this unit is the patented "Dynaural Rumble Suppressor" which removes turntable or record rumble during playback without loss



of audible music. Each section delivers 50 watts IHFM from 20 cps to 20,000 cps. A variable phono level control permits precise matching to any phono cartridge or tape deck. Other features include a stereo selector switch, a front panel stereo headphone output, and a derived "center channel" level control. H. H. Scott, Inc., Maynard Mass nard. Mass.

AUDIO ETC

(from page 14)

2. THE AUTOMATIC ARM

A good many years ago, I decided that eventually the phonograph arm was going to get smaller and smaller, as pickup ele-ments grew lighter and more delicate, until it would somehow resolve itself into a purely automatic tracking device—a minichanger that would eliminate the coarse human hand altogether. Well, it's funny, but it hasn't happened.

but it hasn't happened.

For one thing (speaking superficially), the age-old half-inch mounting center for pickup cartridges, dating back to the early crystal period in the 1930's, still sticks with us today, carrying with it the necessity for a large "head" on the arm, its minimum dimensions determined by the need for interchangeability between cartridge models. There are big cartridges and small ones but all of them toe the and small ones, but all of them toe the half-inch line in this particular respect except for a few special models that have now and then broken away, such as the Pickering Uni-Poise or the Shure Studio

Thus today virtually every arm still has a very swelled head. And a big head tends to require a fairly big arm to support it, if only for looks. Not too many recent arms have sported big heads on spindly "necks," though from an aesthetic point of view the thin-tube type of arm, done rightly, can be handsome.

Three-Way Designing

The technicians will be screaming at me here that aesthetics come last and what counts isn't arm size at all nor even the head size, but those much more vital basic parameters that go along with all these ex-ternals—arm mass, tracking geometry, the assorted weights, drags and inertias, both vertical and lateral, that must be balanced against the changing mechanical parameters of stylus design within the cartridge itself. Right! I'm not dumb enough to by-

itself. Right! I'm not dumb enough to by-pass such considerations (out load). Nevertheless... the total consideration in an arm does involve three major factors, only one of which is strictly a matter of engineering performance. The pickup arm is designed for people and for the home. Aesthetic appeal may be the last factor of importance but it's there just the same, and permanently. And there is that even more important human factor, increasingly our concern these days, the evbernetics of our concern these days, the cybernetics of the design, the human engineering. Your arm must be developed, you see, as part of the human machine with which it will op-erate; it must be "coupled" to human energizing motions and to human thinking and habits. Since we haven't yet been able to redesign the human arm itself, and in particular to miniaturize it, we seem to be more or less permanently stuck with its macro-energy and its relatively coarse movements, as a source of motive power. If you ask me, that is really the basic reason why we still have the big arms and their swelled heads, though I'll admit that the geometry of the 12-in. LP record has a wee bit to do with it.

In a way, you can think of pickup arm designing (cartridge taken into consideration, of course) as a kind of constant juggling of various methods of suspension and of motion, to see which one works out best at a given time, for a given set of factors in relation to the unchangeable human being. Remember the 6-oz. RCA magnetic pickups of around 1930 I used one. When those beasts went into operation via the hand the main danger was the needle—and the danger wasn't to the stylus. You could stab yourself ½-in, deep

with no trouble at all. You could also stab the record, breaking the point or digging holes. Once on the disc, however, the arm didn't really present much of a tracking problem. It had to track, with all that weight, and no two ways about it, so long as the shellac record was in one piece.

And then there was the first "light-weight" arms, along just before the war. Point pressure was reduced to an uncanny lightness—one ounce. I evolved a standard test method for "needle" pressure in those days. Lift the arm by lifting the stylus point with the ball of a finger. If the point drew blood, the pressure was too great. If it merely pricked a bit, it was all right. If you think back over this long period,

you'll find the basic thinking for each design more or less as I have described it. As the designer works out his formulae or fol-lows his intuitions and brainstorms, adjusting the angles, the weights and the counterweights, the pivots, bearings, springs, scales and, of course, the aesthetics, he must think inevitably—first get it to work with current equipment; then get it to work with people, who are always "current;" and finally, make it pretty. This tripartite operation brings up something different each time the changing factors are lined up for a new look.

Each advance in cartridge construction means a new set of readjustments or re-designings in the arms that take the cartridge. Stereo, for example, produced the biggest disruption in arm design since the biggest disruption in arm design since the beginning of phonography. We aren't yet entirely recovered, after a good three years, from the fuss stirred up when vertical cartridge response was added to lateral. Arm after arm has appeared, or reappeared modified; type after type has been tried; old types like the once-popular viscousdamped mono arm have been largely retired, or drastically altered to meet the new needs. New sorts of arms have turned out to be hest for stores.

out to be best for stereo.

A small repercussion of a typical sort comes to mind. A year or so back I got a new arm to try out—I won't name it now, having more to say about it later en. Just lately I mounted that arm in a new set-up to take a brand new cartridge put out by the maker of the arm itself. Well, there was only about a year's time-lag between the two, but the new cartridge was so light in weight that the arm wouldn't adjust to it and proceeded to float happily in mid-air! Obviously, the company had not fore-seen its own cartridge when it designed that arm—though I suspect minor changes have since taken care of the difference. I strapped a penny on top of the shell, to bring it down to earth.

And so, with these general thoughts in mind, I turn to mention of an interesting arm I've used for these last several months arm I've used for these last several months in my main listening system, the Grado arm, plus its complementary Grado cartridge. (Bless me, I can't figure at this point which of the Grado grades this one is, but I think it's the best, out of three. No identification on it. Anyhow, it's small, strictly rectangular and a soft gold in color, with a very compliant stylus, emerging from a protective rubberish guard.)

Let me talk of the arm-but I'll have to say in passing that the Grado cartridge is one of those that just plays and plays, producing top-quality sound for me without any complications at all. If it varies from other top cartridges, it is in those micro-respects that fascinate hi-fi listeners but tend to affect musicians in that they like their music the better, or praise the recording, or the amplifier-even the performance itself. "Wow-what superb Bach!," they'll enthuse. And all the time it was just the cartridge, doing a superb job. What else

is a cartridge for.

The Grado arm takes all standard cartridges in its tricky bottom-mounted cartridge chassis, made of milky nylon plastic with four delicate fingers for the silver contacts. You place it under the end of the arm and screw it tight upwards via an overhead knob. Good system, though you can't see what you're doing very well, if you ever want to. (Use a dentist's mirror?) This arm is the most practical and in-

genious version of the increasingly popular dynamically balanced arm I have yet run into. For one thing, it is small-unusually so. It fits right into an old changer box of

mine-where the last arm I used had to have a hole cut in the side of the box to let its rear overhang out. Short, and also surprisingly simple, considering the variety of adjustments the arm provides. The arm itself is made of wood (walnut, I think), for non-resonance. The rear counterweight for non-resonance. The rear counterweight is massive and heavy, projecting only a short distance; it slides easily, with a knurled knob to hold it in place for the fore-and-aft equilibrium that is the special feature of this type of arm. After mounting, and inserting the cartridge of your choice, you first set this rear weight. The cartridge sits in mid-air, balanced. (Same central system on numerous other arms general system on numerous other arms today—Empire, SME, ESL, and so on.) Then you proceed quickly to the side-wise balance: Grado uses a very simple



A recording studio in a suitcase - that's how Norelco '400' owners describe this most advanced (and most popular) selfcontained stereo tape recorder. VERSATILITY: 4-track stereo recording and playback, as well as 4-track monophonic recording and playback, at any of its 3 speeds. FREQUENCY RESPONSE: at 71/2 ips, 50-18,000 cps; at 33/4 ips, 50-14,000 cps; at 1% ips, 60-7000 cps (yes, its response at 3% ips is actually equal to or wider than the response of most other machines at 71/2 ips)! PROFESSIONAL EXTRAS (at no extra cost): mixing, monitoring, sound-on-sound facilities and the Norelco stereo dynamic microphone. SIGNAL-TO-NOISE RATIO: 48 db or better. wow and flutter: less than .15% at 71/2 ips. cross-TALK: 55 db. HEAD GAP: .00012". AUDIO FACILITIES: completely self-contained, including dual recording and playback preamplifiers, dual power amplifiers and two Norelco wide-range, stereo-matched speakers (one in the detachable lid). For complete specifications, write to Norelco. In the meantime, see and hear the '400'. The recording studio you can carry is now available for immediate delivery.

High Fidelity Products Division

NORTH AMERICAN PHILIPS COMPANY, INC. • 230 Duffy Avenue, Hicksville, L.I., N.Y.



Today's great motion pictures depend on extensive stereo techniques and effects. To achieve them, the industry turns to the one manufacturer whose products consistently meet their most critical demands—Soundcraft. The sound you hear in MGM (Camera 65), Todd-AO, Cinemascope and other great wide

screen producions is reproduced on Soundcraft magnetic products. Enjoy the same superior performance and reliability in your own recordings. Switch to Soundcraft Recording Tapes now. Professional performance is the standard...satisfaction the guarantee!



REEVES SOUNDGRAFT CORP. Main Office: Great Pasture Road, Danbury, Connecticut

SEARCHING? If you are tracking down a technical article in a current, or even not-so-current, issue of a magazine - do it the easiest way with LECTRODEX, the original radio-electronic magazine index. In only minutes you can locate the subject you want, and it costs you only pennies per issue of LECTRODEX. For more than a decade, librarians, engineers teachers, students, researchers, hobbyists and technicians in the radio-TV-electronic fields have referred to LECTRODEX for information about articles from amplifiers to zener diodes. LECTRODEX covers more than twenty-five publications in the radio and electronics fields and is published bi-monthly as a cumulative index throughout the year with the 6th or last issue as an Annual which may be kept as a permanent record of radio-electronics and related articles published that year.

Available by subscription only: One (1) Year \$3.00 - - - Two (2) Years \$5.50

P.O. Box 629 Mineola, New York	Subscription Rates: U.S. & Possessions \$3,00 for six issues; \$5,50 for twelve issues; all other countries \$3,50 for six issues.					
Please enter my subscription for LECTRODEX. I enclose \$						
for a	issue subscription.					
Name						
Address						
City	. Zone State					

little sliding weight on a track to the right of the main arm, with a setscrew. For this adjustment you tip the whole turntable 'way over, then balance the side-pull (now a partial down-pull) of the offset head and cartridge against the sliding weight. Again, same idea as in the other arms, bu this one is undeniably convenient and easy to ad-just.

Finally, after balancing both ways, you turn a small knob over the arm pivot and

turn a small knob over the arm pivot and
the third major adjustment, stylus force, is
made via a spring inside. Also similar to
other arms of this general type.

It would be nice if someone could devise
an "absolute" scale of grams for this type
of spring stylus adjustment. But that, I fear, is impossible unless all cartridges are standardized at identical weights (and all standardized at identical weights (and an springs made to pull at a permanently standard tension, another unlikelihood). As with other arms, you must measure your own stylus force at this stage; but Grado tries to help via one of those ubiquitous penny balances. For once, Mr. Grado becomes imprecise, as I suppose he had to, pennies being pennies. It says "2 pennies equal 1 gram. Each additional penny equals 1 gram. 4 pennies equal 3 grams." Baffled by this arithmetic, I went out and dug up my old Audax stylus-force measurer, the one with the little donut weights. No pennies, thanks.

There are still other neatly designed adjustments, once and for all, on this Grado arm-I forgot an important one, a sliding motion at the cartridge mounting which allows you to center the stylus tip exactly at the optimum point for best tracking. Excellent idea, and it should be provided on all general-purpose arms.

In use (after these preliminaries), I found the Grado to be cybernetically near ideal for its type. A neat little arm rest, for instance, in the right place, with a small magnet mounted in the arm itself to hold it down. Unlike other magnetic arm rests I've tried, this one cannot bounce, a dangerous habit when the magnetic pull is sidewise and unaided by more conventional holding power. This arm drops downwards into a rectanglar socket that just fits; the magnet merely serves to hold it lightly in place. Excellent. (But the magnet kept coming loose. I re-stuck it with rubber cement.)

The other vital element in arm handling, the lowly finger lift, is also exactly "right" here—where in so many fancy arms it is overly complex, clumsy, fussily delicate and/or badly placed. The simplest is really the best, just the old-fashioned curved hook, for one fore-finger. There isn't anything better thing better.

Only one minor problem turned up, an easily repaired defect. The cartridge at first produced only one channel and for awhile I thought I was up against some more of those Canby gremlins. Couldn't get a peep out of the other half. It turned out to be a slight warping of the plastic contact fingers on the cartridge mount. Common enough in this sort of material and not hard to remedy with a bit of warmth.

I think the most impressive aspect of the Grado arm, over and beyond its compact-ness and its ease of adjustment, is simply a feeling of security that it provides in actual use. Not easy to pin down, for it is a result of many factors; but the over-all lightness of mass has to do with it. No big hunks of metal swinging dangerously around, no long projections to snag, no clumsy or over-delicate handling facilities.

If you want a short arm, if you want in particular an arm that goes easily in a small cabinet, a tight corner, a cramped work space, yet has "everything," this Grado model is surely for you.

ELECTRONIC ORGAN TONE GENERATORS

(from page 32)

8. Alan Douglas, "Frequency division circuits for musical instruments." Electronic Engineering, September, 1960.

9. R. H. Dorf, "The Conn electronic

organ." Audio, September and October, 1956.

 R. H. Dorf, "Electronic organ uses neon tone generators." Electronics, August, 1958.

MFG.	MODEL	GENERATOR	WAVE SHAPE	DIVISION	REMARKS
ALIEN	T-44 ORGANETTE T-120, RONDO, EMPIRE T-15a, b, SHERATON TC-1, TC-3, TC-4, TC-6	MODIFIED HARTLEY	SINE WAVE	INDIVIDUAL OSCILLATORS/ NOTE	KEYED PLATE OSCILLATORS
BALDWIN	MODELS 5A, 10A 30, 45 SERIES 51	MODIFIED HARTLEY	SAWTOOTH	TRIODE DIVISION	
CONN	621 SERENADE 710 ARTIST 810 CLASSIC 820 SUPER CLASSIC	MODIFIED HARTLEY	SAWTOOTH & SINE WAVE	INDIVIDUAL OSCILLATORS/ NOTE	KEYED PLATE OSCILLATORS
	430) 540)	MODIFIED HARTLEY	SAWTOOTH & SINE WAVE		CONTINUOUSLY RUNNING OS- CILLATORS, TOP OCTAVE DERIVED BY DOUBLING,
ELECTRO- VOICE	BARONESS !	MODIFIED HARTLEY	SAWTOOTH	NEON TUBE FREQUENCY DIVISION	
	"D"	PRE-RECORDED AIR ORGAN SOUNDS	COMPLEX	D14131O14	
ELECTRONIC ORGAN ARTS	ALL MODELS	MODIFIED HARTLEY	SAWTOOTH & SINE WAVE	INDIVIDUAL OSCILLATORS/ NOTE	
ESTEY	521 541 721 741	MODIFIED HARTLEY	SAWTOOTH	NEON TUBE	
GULBRANSEN	ALL	MODIFIED HARTLEY	SAWTOOTH	TRANSISTOR	
HAMMOND	SELF-CONTAINED / CHURCH HOME CONCERT	ELECTRO- MECHANICAL	SINE WAVE	INDIVIDUAL PICK-UP COIL FOR EACH NOTE	DISTINCTIVE HAMMOND TONE
	CHORD SPINET	MODIFIED HARTLEY	SINE WAVE	SEPARATE OSCILLATORS/ NOTE	SOME TONE SHARING
KIMBALL	200 1	HARTLEY	SAWTOOTH	TRANSISTOR	NO POWER
	260 264 265 280 280 270	AIR ORGAN SOUNDS RE- CORDED AS OPTICAL PATTERNS	COMPLEX	}	OSCILLATOR, EXCITER LAMPS AND PHOTO TURES FOR 12 TONE GENERATORS MUST BE CAREFULLY MATCHED.
KINSMAN	275 ALL	GROUNDED PLATE HARTLEY	HTOOTWAZ	NEON	2 MEONS USED FOR FREQUENCY STABILITY
LOWERY	ALL	HARTLEY	SAWTOOTH	TRIODE	TOP NOTE IS FIRST HARMONIC OF FUNDAMENTAL
SCHOBER	CONSOLETTE 1.	MODIFIED GROUNDED PLATE HARTLEY	SAWTOOTH	TRIODE	1. POWER TAKEN FROM OSCILLATOR 2. NO POWER TAKEN FROM OSCILLATOR
	SPINET 3.			NEON TUBE	J. VACUUM TUBE OS- CILLATOR REQUIRES REGULATED B1. TOP NOTE COMES FROM VACUUM-TUBE OS- CILLATOR,

TABLE. 2. Characteristics of typical tone generators.

THIS MONTH'S COVER

The owner of this system, Mr. Francis Colaguori, has combined his two major interests, art and music, in an unusually ingenious manner. A resident of West Long Branch, N. J., Mr. Colaguori constructed a "picture wall" with the paintings functioning as doors for the compartments in which the high-fidelity components are mounted. He used the following components in his system:

Sherwood S-4400 preamp, S-360 basic

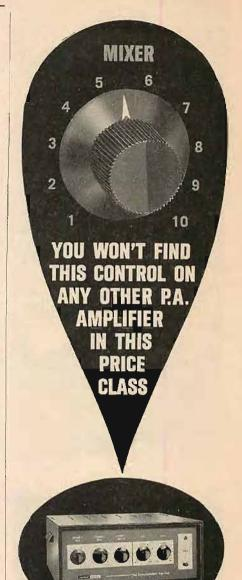
amplifier (not visible) and the S-3000 III FM-stereo tuner (with multiplex) Telefunken M97 stereo tape recorder

Weathers K803 professional turntable

and pickup system

Jensen TR10U speaker system (one on pole, the other is out of the picture

Another interesting idea revealed by the photograph is the use of egg separators on the surface behind the "wall." We understand they work beautifully as sound absorbers and diffusers.



Mixers aren't new. But one that will fade and blend two program sources with a single control is. That's one of the exclusive features on the new Harman-Kardon COMMANDER Series of public address amplifiers. Equally unique, yet typical of the exceptional value of this product group is an Anti-Feedback Filter which increases sound output by 100% under difficult acoustical conditions and Multiple Inputs for still greater installation flexibility. That's not all! The popular priced COMMANDER Series includes features usually reserved for costlier "deluxe" equipment such as: master volume control; input for magnetic cartridge; outputs for tape recorder, booster amplifiers and both 25 and 70 volt speaker lines; locking covers; DC on filaments of hi-gain stages, etc. Get all the facts now. Write Commercial Sound Division, Harman-Kardon, Plainview, L.I., N.Y.

harman	kardon
City	State
Address	
Name	
Send free detailed	catalogs: Desk 3B



For information, write Department MC 12
Circle 66A



Circia 66B

ABOUT WUSIG

HAROLD LAWRENCE

On French Opera, Not Grand

pastry cooks and dressmakers." Théophile Gautier contemptuously dismissed it as "that wretched bastard form composed of two incompatible elements, in which the actors excuse their bad acting by saying that they are singers, and sing out of tune on the plea that they are actors."

The target of these and other attacks by 19th-century composers and literary figures was the "opéra comique," a peculiarly French institution that is often neither operatic nor comic.

Technically speaking, opéra comique is opera with spoken dialogue. The form had its roots in the "vaudeville" and "pièce à ariettes" of the early eighteenth century, its modern counterpart being the satirical review. Everything not specifically banned by the Court was fair game in these short plays with music: topical events, fashions, the nouveaux riches, and celebrated personalities (Cardinal Mazarin was the butt of numerous satires, which acquired the generic title of Mazarinades). From the start, opéra comique, like the gay intermezzi inserted between the acts of serious Italian operas, was essentially a popular entertainment, quite apart from the opera of the "grand" variety, which sets mytho-logical and historical subjects to appropriately dignified music.

The French, who maintain separate though unequal facilities for their two branches of the musico-dramatic art, traditionally enveloped the Opéra in an aura of superiority. Composers for the stage regarded the Opéra as their ultimate goal. Even the most successful opéra-comique masters longed to penetrate the confines of the Opéra, where fluff and frivolity were spurned and noble music and high-toned libretti enshrined. The Opéra-Comique was to the Opéra what the Broadway musical theatre is to the Metropolitan Opera House.

Opéra comique was the rage of Paris during the years between the Restoration and the decline of the Second Empire. Iu keeping with the growth of Romanticism, it had lost much of the intimacy and satirical bite of pre-Revolutionary times, turning more and more to the typical melodramatic concoctions of the period and straying far from home for its subject material. Sir Walter Scott's novels were widely adapted by opéra-comique librettists, and, as early as 1797, Cherubini set the tragic and gruesome story of Medea to music. The orchestra increased in size from 40 players in 1790 to 70 some fifty years later. Despite this rapprochement in text and scope between the Opéra Comique and the Opera, the former generally retained in approach and execution a lightness of

style that consistently avoided pretentiousness-it was sentimental but never pathetic; its humor was down to earth, not epic; and philosophical overtones were conspicuously absent. Looking over some of the opéras comiques of the period, one is struck by the fact that there is very little real development of musical or literary ideas. Each theme (or should we say, tune) appears briefly and, with a pretty curtsy-cadence, makes way for the next; as for the personages, they are shallow, stereotyped creations. The storms and passions of Zampa, for example, with its Weber-like string writing and noisy elimaxes, are not to be taken too seriously. Nevertheless, there is much to be admired from a purely musical viewpoint. A lively, boulevardier spirit animates the melodic line of an Auber score; Boieldieu's orchestration is often a model of clarity and full of piquant effects; and one finds numerous examples of elegant vocal and instrumental writing in the works of Adam and Hérold.

Today's musical public is familiar with the opéras comiques of these composers only through a handful of overtures which are included in "pops" concert programs. The near-total disappearance from the repertoire of this large body of music contrasts dramatically with the enormous and extended popularity which many of these works enjoyed during their day. Within two years after its première, Hérold's Zampa (1831) was performed in a dozen opera houses throughout Europe and in Moscow and New York; Boieldieu's La Dame Blanche (1825) reached the 1000mark at age forty; and many others ran over a hundred performances. Berlioz, confronted with defeat and frustration in his operatic career, reacted with cold fury over the easy success of the opera-comique composers, although he was fair enough to credit some of them with originality and craftsmanship in orchestration.

In recent years, quite a number of lesser known 18th- and 19th-century operas have been revived, either in stage or concert versions. As might have been expected, the majority of these revivals have consisted of obscure works by famous composers, not always a guarantee of high musical quality; e.g., Bellini's Il Pirata. But this operatic archaeology has unearthed some fine music, such as Rossini's Turco in Italia and Paisiello's Barber of Seville.

Mid-19th-century opéra comique, however, like Swiss wine, does not export well. Do not blame it on the librettists. Eugène Scribe, who wrote nearly all of Auber's books, was one of the foremost dramatic writers of his day. What of the music? Of minor significance in the history of opera, light in content and treatment, designed to "épater les bourgeois" (to delight the average Parisian audience)—hardly an unqualified recommendation. Yet, if Fra Diavolo is representative of the opéra comique style of the mid-1800's, it would be a pity to banish such music forever. What Rossini wrote of Auber could also apply to the best works of the leading composers in this carefree genre: "He may have produced light music, but he produced it like a great musician."

LIGHT LISTENING

(from page 10)

Living Strings: South of the Border RCA Camden CAS 682

We learn in this release that a "Living Strings" orchestra can be assembled in Mexico just as easily as one in England. This low-priced series (it is listed at a national figure of \$2.98) has featured some exceptionally fine performances in the past. Chucho Zarzosa upholds the habit as he conducts, in an up-to-date Mexican studio, his own arrangements of Frenesi, Besame Mucho, Poinciana and other Hemisphere favorites. There isn't a trace of boredom in the playing of these musicians. They behave as though a sizeable break had come their way in the form of an appearance on a major American label. The quality of the sound in this release is just about on a par with so-so stereo discs selling at regular prices. Definitely recommended for "budgeted" background listening.

Norman Luboff: Sing! It's Good For You RCA Victor LSP 2475

RCA Victor LSP 2475

Is the Norman Luboff choir being groomed for sing-along releases? Luboff's previous recordings on this label stressed arrangements that highlighted the virtuosity of the choir. Now we find the chorus occupied with a roster of tunes designed to stimulate listener participation. The mood is resolutely cheerful throughout a lineup that ranges from a Latinpaced Happy Days Are Here Again to swinging versions of I Got Plenty O Nuttin' and It's a Good Day. Listeners who object to the amount of reverberation found in some of the more famous sing-along albums that have been dominating the market will find little fault with the trace of echo that is suggested in this disc.

More Yves Montand

Columbia WS 380

Yves Montand has been a Parisian music ball favorite for nearly two decades but his masculine singing style didn't become a major attraction on domestic recordings until he made his first American movic. Releases by Montand on French labels first began to catch on among collectors in this country during the Fifties when singers such as Edith Piaf, Patachou, and Jacqueline Francois were demonstrating that Chevalier was not the only French vocal star of our generation. The turning point in Montand's career was the oneman song and dance show he brought to New York in 1959, only to discover that the gravel in his voice could also be turned to American gold. In his latest Columbia release, a small combo accompanies Montand in one of his typical displays of versatility. There is more than one echo of European music halls in The Bilbao Song from Kurt Welll's forgotten show "Happy End." A novelty with an oriental theme, From Shanghai to Bangkok, brings in the tinkle of temple bells and at least one "Goodbye Again." That new woofer may carry more conviction to the distaff side of the family with this release.

FREQUENCY RESPONSE

(from page 28)

rise time—that is to say that it takes zero time for the voltage to rise from its zero level to maximum. However, when a square-wave signal is sent through an amplifier it will be found that a finite amount of time will elapse from the instant the rise starts until the peak output voltage is reached. This is due to limited bandwith. This passage of time can be defined as the rise time. Actually, the rise time is conventionally

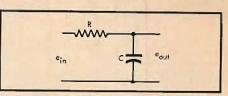


Fig. 8. Circuit with high-frequency rolloff.

defined as the time it takes the signal to rise from 10 to 90 per cent of its final value. The passage of time is shown as $t_2 - t_1$ in the drawing.

Just what the relationship is between rise time and the upper frequency limit can be determined from Fig. 8. We can see that the upper frequencies are

AUDIBLY SUPERIOR...

. . . TRANSIENT RESPONSE — Unique low inertial single metal diaphragm system results in superior transient response and crystal clear definition at highest levels. Especially obvious when recording cymbals, trumpets or piano.

... FREQUENCY RESPONSE — AT LAST, a condenser microphone WITHOUT high frequency peaks. Piano and voice are reproduced without shrillness.

... LACK OF DISTORTION — Significantly lower distortion, never exceeding 0.3% at sound pressure levels to 115dB above 0.0002 microbar. Impossible to overload condenser capsule.

. . . FRONT-TO-BACK RATIO — Highest wideband rejection over the important midrange; at least 26dB. Since directional patterns are varied acoustically rather than electrically, frequency and sensitivity characteristics are not disturbed.

UNEQUALLED PERFORMANCE

The unique feature that makes Schoeps microphones superior to all others is its patented single metal diaphragm construction. Pattern switching is achieved by altering the acoustic chambers behind the diaphragm. This system guarantees not only a smoother high frequency response but also a higher front-to-back discrimination in the cardioid pattern.

GREATEST VERSATILITY

Schoeps microphones are available in two series. The CM 60 series uses a standard 6AU6 plug-in tube. The smaller M221B series (illustrated) features a number of interchangeable condenser capsules. A full range of accessories, including a unique MS stereo adapter, makes Schoeps the most versatile microphone in the world.

Schoeps is the only condenser microphone approved for use by the entire French radio and television broadcasting system.



Actual Size



COMPARE THE SCHOEPS

You are cordially invited to try the Schoeps microphone on location or in your own studio. We are confident that you will find the Schoeps system vastly superior to any condenser microphone. Write or phone for a demonstration. Literature is available on request.

INTERNATIONAL ELECTROACOUSTICS INCORPORATED
333 SIXTH AVENUE NEW YORK 14, N.Y. 212 WA 9-8364




No. 120 THE 4th AUDIO ANTHOLOGY \$2.95 Postpoid

This is the biggest Audio Anthology ever! Contains a wealth of essential high fidelity know-how in 144 pages of complete articles by world-famous authors.



bookshelf

A convenient service to AUDIO readers. Order your books leisurely by mail-save time and travel, we pay the postage.



NEW! Greatest Reference Work on Audio & Hi Fi No. 123

"The AUDIO Cyclopedia" by Howard M. Tremaine

Up to the minute, including stereo! • 1280 pages • 3400 topics

"the best of AUDIO" No. 124 A new compendium of AUDIO knowledge.

Here is a collection of the best of AUDIO—The AUDIOclinic by Joseph Giovanelli...noted audio engineer and the *original* high fidelity answer-man—EQUIPMENT PROFILES edited by C. G. McProud...Editor of AUDIO. Here is a wealth of hi-fi

• 1600 illustrations

Here is one single volume with the most comprehensive coverage of every phase of audio. Concise, accurate explanations of all audio and hi fi subjects. More than 7 years in preparation—the most authoritative encyclopedic work with a unique quick reference system for instant answers to any question. A vital complete reference book for every audio engineer, technician, and serious audiophile. \$19.95



MAPROUD HIGH FIDELITY OMNIBOOK

Prepared and edited by C. G. McProud, publisher of Audio and noted authority and pioneer in the field of high fidelity. Contains a wealth of ideas, how to's, what to's and when to's, written so plainly that both engineer and layman can appreciate its valuable context. Covers planning, problems with decoration, cabinets and building hi-fi furniture. A perfect guide. \$2.50 Postpaid.



No. 112 TAPE RECORDERS AND TAPE RECORDING

by Harold D. Weiler

MONTHLY

SPECIAL!

SAVE

\$5.40

A complete book on home recording by the author of High Fidelity Simplified. Easy to read and learn the techniques required for professional results with home recorders. Covers room acoustics, microphone techniques, sound effects, editing and splicing, etc. Invaluable to recording enthusiasts. Paper Cover \$2.95 Postpaid.



HANDBOOK OF SOUND REPRODUCTION No. 110

by Edgar M. Villchut

Right up to date, a complete course on sound reproduction. Covers everything from the basic elements to individual chapters of each of the important com-






Save over 50% with this collection of AUDIO books. 4th Audio Anthology (\$2.95) McProud High Fidelity Omnibook (\$2.50) best of AUDIO (\$2.00) Tape Recorders & Tape Recording (\$2.95)

TOTAL VALUE OF ALL FOUR BOOKS \$10.40

Your cost ONLY \$5.00 POSTPAID

This offer expires March 31, 1962 Good only on direct order to Publisher CIRCLE OS200



AUDIO Bookshelf RADIO MAGAZINES, INC., P.O. Box 629, Mineola, New York

Please send me the books I have circled below. I am enclosing the full remittance of \$. (No C.O.D. or billing.) All U.S.A. and CANADIAN orders shipped postpaid. Add 50¢ for Foreign orders (sent at buyer's risk).

BOOKS: 110 112 115 120 124 **OS200**

_ ADDRESS_ NAME

ZONE__STATE__

americana radiohistory com

limited by some configuration(s) similar to that shown. Here, the capacitor at the output results in a rolloff. The frequency at which the gain is down 3 db is $1/2\pi RC$. This can be seen when we consider the network as a voltage divider where

$$\frac{e_{out}}{e_{in}} = \frac{\frac{1}{j\omega C}}{R + 1/j\omega C} = \frac{1}{j\omega RC + 1}$$

The output is 3 db down when the denominator is equal to 1+j, or $j\omega RC=j$.

$$\omega = \frac{1}{RC}$$
 and $f = \frac{1}{2\pi RC}$ Eq. (12)

Now assume that the leading edge of a square wave enters the network shown in Fig. 8, causing the capacitor to charge gradually. The equation for this network

$$e_i = V_C + V_R \qquad Eq. (13)$$

but
$$V_C = \frac{1}{C} \int idt$$
 and $V_R = iR$

therefore
$$e_i = \frac{1}{C} \int idt + iR$$
 Eq. (14)

A solution1 to this equation is

$$e_o = E(1 - \epsilon^{-t/RC}) \qquad Eq. (15)$$

where eo is the instantaneous voltage across the capacitor at any moment of time after the leading edge of the pulse has been applied, E is the final voltage after an infinite time, and ϵ is a constant equal to 2.72. We can now find the time it takes for the voltage to rise from 10 to 90 per cent of its final value.

For convenience, let us assume that E in Eq. (15), the final voltage across the capacitor, is 1. At the 90 per cent portion of the final voltage, eo must be equal to 0.9. Substituting these into Eq. (15),

$$0.9 = 1(1 - e^{-t/RC}) + 0.1 = + e^{-t/RC}$$

Putting this into logarithmic form gives

$$log_{\epsilon}0.1 = -t/RC$$

$$-RC log_{\epsilon}0.1 = t = 2.3RC log_{10}0.1$$

$$(for log_{\epsilon} = 2.3log_{10})$$

$$t = -2.3RC (-1.0) = 2.3RC$$

$$Eq. (16)$$

The time that it takes the voltage to reach 10 per cent of its final value, can be found by substituting 0.1 for e_0 in Eq. (15).

$$0.1 = 1(1 - e^{-t/RC}) + 0.9 = + e^{-t/RC}$$

Putting this into logarithmic form gives

$$\begin{array}{c} log_{\epsilon}0.9 = -\ t/RC \\ -\ RC\ log_{\epsilon}0.9 = t = -\ 2.3RC\ log_{10}0.9 \\ t = -\ 2.3RC\ (-\ 1 + .9542) = 0.105RC \\ Eq.\ (17) \end{array}$$

The time required for the voltage to rise from 10 to 90 per cent of full value is the difference between Eq. (16) and

Rise Time = $t_r = (2.3 - .105) RC$

$$=\frac{2.2}{\omega}=\frac{2.2}{2\pi f}\left(\text{for }\omega=\frac{1}{RC}\right)$$

The frequency where the response is down 3 db is then:

$$f = \frac{2.2}{2\pi t_s} = \frac{0.35}{t_r}$$
 Eq. (18)

Equation (18) will yield the 3-db point for frequency response at the high end. This equation will give the 3-db point from actual measurement, whereas Eq. (12) will give the point from component calculations.

Unfortunately, the rise-time measurement cannot be readily made on all oscilloscopes found in the average laboratory: it must be made on scopes in which the horizontal axis has been calibrated in time. Only on these more expensive types of equipment can this test be made accurately.

While on the topic of 'scopes and square waves, it should be noted that not all oscilloscopes are capable of properly reproducing square waves. Wide-band d.e. 'scopes best suit the task of observing all kinds of square-wave responses.

Measuring Preamplifiers

In general, the test procedure and setup for measuring a preamplifier is identical to that shown in Fig. 4 One important exception must be considered.

A 16-ohm load has been placed at the output of the power amplifier. This is an extremely low impedance. Any normal capacitance due to instruments, such as the a.c. voltmeter, oscilloscope, distortion analyzer, and so on, is negligible.

The output of a preamplifier is usually high impedance. The capacitance due to the instruments as well as the connecting leads may have a considerable effect on the frequency response. For this reason all instruments not actually involved in the test should be disconnected. The connecting leads should be made of low-impedance single-conductor shielded cable, and kept as short as practicable.

Frequency response is an extremely important characteristic of an amplifier but it should be considered in its true perspective. Just as a wide frequency response does not necessarily indicate an excellent unit, a limited bandwidth does not necessarily indicate a poor amplifier. Either extreme can be a detriment as well as a benefit. A good design involves all factors and the best compromise is achieved only after everything involved



You can assemble this new Schober Spinet Organ for \$550 - or half the cost of comparable instruments you have seen in stores. The job is simplicity itself because clear, detailed stepby-step instructions tell you exactly what to do. And you can assemble it in as little as 50 hours.

You will experience the thrill and satisfaction of watching a beautiful musical instrument take shape under your hands. The new Schober Electronic Spinet sounds just like a big concert-size organ - with two keyboards, thirteen pedals and magnificent pipe organ tone. Yet it's small enough (only 38 inches wide) to fit into the most limited living space.

You can learn to play your spinet with astounding ease. From the very first day you will transform simple tunes into deeply satisfying musical experiences. Then, for the rest of your life, you will realize one of life's rarest pleasures - the joy of creating your own music.

For free details on all Schober Organs, mail the coupon now. No salesman will call.

THE Schober Organ CORPORATION 43 West 61st Street, New York 23, N. Y.

Also available in Canada and Australia.

MAIL THIS COUPON TODAY

Dopt. AE	per Organ Corporation 7 51st Street 6 23, New York
☐ Please	send me FREE booklet and other
☐ Please	send me the Hi-Fi demonstration I l enclose \$2 which is refundable I order my first kit.
Name	
Address.	**************
City	ZoneState

¹ See Appendix.

Feather= Lite

a new High Fidelity HEADPHONE





Available in both monaural and stereo types, in a large variety of impedances, this new addition to the world renowned PERMOFLUX dynamic headphones combines all desirable features

- ★ High sensitivity and smooth flat frequency response
- * Rugged sturdy construction
- * Close coupling to ears
- * Soft comfortable earcushions (washable)
- * At popular prices

With or without boom mounted microphones. Recommended for language laboratories, audiophile, studios.

Write for further details.

PERMOFLUX CORPORATION P.O. Box 1449, Glendale, California Circle 70A

RUSH US YOUR LIST OF HI-FI COMPONENTS FOR A SPECIAL QUOTATION

WRITE FOR FREE AUDIO DISCOUNT CATALOG A-15

New low prices on amplifiers, tuners, tape recorders, speakers, etc.

ELECTRONICS CO. 120 LIBERTY ST. NEW YORK 6, N.Y.

Circle 70B

in proper audio reproduction is consid-

APPENDIX

Repeating Eq. (14):

$$iR + \frac{1}{C} \int idt = \theta$$

The complete solution involves both the steady state and the transient solution. The force-free transient solution can be found by setting e = 0, resulting in:

$$iR + \frac{1}{C} \int idt = 0$$
 Eq. (14A)

Assume $i = Ae^{pt}$

as a solution to Eq. (14A). Substituting gives:

$$iR + \frac{1}{C} \int Ae^{pt} = 0$$

$$iR + \frac{1}{Cp}Ae^{pt} = 0$$

$$iR + \frac{i}{Cp} = 0$$
 (for $i = Ae^{pi}$)

$$i\left(R + \frac{1}{Cp}\right) = 0$$

Solving for p results in

$$p = -\frac{1}{RC}$$

Substituting this into Eq. (14B) leaves as the solution for i

$$i = Ae^{-t/RC}$$
 Eq. (14C)

At the start of the impulse, all the current is across R. The current through the resistor at this instant is E/R. Writing this algebraically

$$i = Ae^{-o/RC} = A(1) = E/R$$

So that Eq. (14C) becomes

$$i = \frac{E}{R} e^{-t/RC} \qquad Eq. (14D)$$

The steady-state solution for this is i=0, the transient solution for the voltage across the capacitor is:

$$e_c = \frac{1}{C} \int \frac{E}{R} e^{-t/RC} dt$$
 (for $i = \frac{E}{R} e^{-t/RC}$)

$$e_{c} = \frac{E}{CR} \left[-RC \right] e^{-t/RC} + Ee^{-t/RC} + A$$

Eq. (14E)

When t = 0, $e_0 = 0$. At this time. Eq. (14E) becomes

$$0 = -Ee^{-\theta/RO} + A = E + A$$
or $A = E$

Substituting this into Eq. (14E) yields

$$c_c = -Ee^{-t/RC} + E$$
or $e_c = E(1 - e^{-t/RC})$

which is Eq. (15).

EMPLOYMENT

NATIONAL CONSUMER MAGA-ZINE seeks man (or woman) who knows audio from components to consoles and can write about it intelligently. Knowledge of tape and tape recorders for home use desirable. All correspondence confidential. Address Box CC-1, AUDIO, P. O. Box 629, Mineola, N. Y.

CLASSIFIED

Rates: 10s per word per insertion for noncommercial advertisements; 25s per word for commercial advertisements. Rates are net, and no discounts will be allowed. Copy must be accompanied by ramittance in full, and must reach the New York office by the first of the month preceding the date of issue.

HIGH FIDELITY SPEAKERS REPAIRED AMPRITE SPEAKER SERVICE 168 W. 23rd St., New York 11, N. Y. CH 3-4812

ENJOY PLEASANT SURPRISES? Then write us before you purchase any hi-fi. You'll be glad you did. Unusual savings. Key Electronics, 120 Liberty St., New York 6, N. Y. CLoverdale 8-4288.

LOW, LOW quotes: stereo tapes, compo-nents, recorders, HIFI, Roslyn 4, Pa.

PROFESSIONAL RECONDITIONING all audio and recording equipment. Low prices on components with service. Best trade-in deal in the country. Dick Simms, Audio Trading Post, Inc., 58 W. 48th Street, New York 36, N. Y. JUdson 2-2356. 2nd floor.

LEARN WHILE ASLEEP. Hypnotize with your recorder, phonograph, or amazing new "Electronic Educator" endless tape recorder. Astonishing details, sensational catalogue FREE. Sleep-Learning Research Association, Box 24-AD, Olympia, Washington.

SALE ITEMS. Bulk tapes—component quotes. Bayla, Box 131-0, Wantagh, N. Y.

15-INCH STEPHENS WOOFER, Model 105-LX, All discast frame, 2½-pound magnet, 2-inch V. C., 20 watts, \$35.00 or trade for University HF-206 super-tweeter, Terry McConnell, 1101 Kalamazoo Avenue, Petoskey, Mich.

MAGNECORDS FOR SALE. Several different professional models newly reconditioned. Send for list. Audio Specialties, Box 12203 San Antonio 12, Texas.

WANTED: Two Marantz electronic cross-overs. Age, condition, price in reply. Meyer, Box 586, W. Hyattsville, Maryland.

FOR SALE: Slightly used Roberts 144 DPA deck, \$435.00; Altec Lansing model 830A Laguna speaker system, mahogany, make offer; Bell T-23S deck, \$235.00; TA-230 HK stereo amplifier, AM-FM tuner, \$195.00; VM 722 tape recorder and model 168 speaker-amplifier used once, full warranty, \$275.00; two ALC-1 JFD bookshelf mahogany speakers, pair \$75.00; Stephen Leberer, 2232 South Clermont St., Denver 22, Colorado.

FOR SALE: REL 646C FM receiver, perfect condition, \$185.00. Shure Studio Dynetic 16-inch reproducer with N21D stylus, \$45.00. W. Torgeson, 6425 12th Avenue South, Minneapolis 23, Minn.

U47 NEUMANN (Telefunken) OWNERS: Tight vocal pickup with no blast or thump on "p," "th," or "h" sounds—no wind noise outdoors. \$5.95 check or money order. No C.O.D.'s. Postage paid. Peter J. Helfrich, 419 W. 4th St., Bethlehem, Pa.

SELL: Amplifier Corporation portable, dual-track tape recorder, "Magnemite" Model 610-TD. Like-new condition, factory over-hauled July 13, 1961. 7½- and 3¾-ips capstans, microphone, batteries. \$115.00 or highest offer. Captain Edward Rodgers, 2008 Comm. Sq. APO 271, New York, N. Y.

REK-O-KUT B-16-H turntable, net \$250.00, unopened, \$145.00. Bill Watson, 96-01 133rd Avenue, Ozone Park 17, N. Y.

NOW AVAILABLE: Index to record and tape reviews. Covers fourteen 1961 periodicals including Audio. \$1.50 postpatd. POLART, 20115 Goulburn St., Detroit 5, Michigan.

WANTED: Buy, Magnecord 728 recorder, Sell, Concertone 505E 1/2-track recorder, plus pair Dynaco variable-impedance microphones, Walter Robinson, 1941 California St., Meuntain View, California.



THE FINEST OF ITS KIND . . .

Get more FM stations with the world's most powerful FM Yagi Antenna systems.

To be fully informed, send 30¢ for book "Theme And Varia-tions" by L. F. B. Carini and containing FM Station Directory.



APPARATUS DEVELOPMENT CO. WETHERSFIELD 9, CONN

Circle 71C

SAVE UP TO 40% on HI-FI COMPONENTS AND PACKAGES

- 15 Day Money Back Guarantee
 EASY PAY PLAN UP TO 24 MONTHS
 TO PAY
- . WE GUARANTEE WE WILL NOT BE UNDERSOLD

write for FREE return mail quotation, wholesale catalog. Also pre-recorded tape catalog on request.



220-U East 23rd St. New York 10, N. Y.

Circle 71D

unlimited

Specializes in SAVING YOU MONEY

- FACTORY FRESH COMPONENTS
- LOWEST POSSIBLE QUOTATIONS
- FAST DELIVERY

We are FRANCHISED DEALERS for most Hi-Fi lines. Most orders SHIPPED PROMPYLY from stock. RECORDING TAPE at LOWESY PRICES. FREE 95 page SYEREO CAYALOG.

190-A Lex. Ave., Cor. 32 St., New York 16, N. Y. Visit Our Showroom

Circle 71E

CANADA
High Fidelity Equipment
Complete Lines Complete Service

HI-Fi Records — Components and Accessories

LECTRO-VOICE SOUND SYSTEMS

126 DUNDAS ST. WEST. TORONTO, CANADA

Circle 71F

MAIL ORDER HI-FI COMPONENTS RECORDERS TAPES

At wholesale prices. Shipped within 24-28 hrs. We'll airmail low quotes on packaged Hi-fi. (Free catalogue.)

CARSTON 125-N EAST 88 ST. NEW YORK 28, N. Y. *********

Circle 71G

STREET THE PROPERTY OF THE PRO

TAKE THE TIME...

to write to us and we will show you how to keep your
HI-FI COSTS LOW!
BRITISH EQUIPMENT
— Amplifers, Taners, Speakers, Motors, Pick-ups from the
United Kingdom NI-FI Matt Order Specialists carefully
packed, Insured and shipped promptly at minimum cost.
C. C. GOODWIN (SALES) LTD. (Dept. A)
7, The Broadway, Wood Green, London N.22. England

Circle 71H

Industry Notes ...

ASSIGNS ENTIRE BUILDING TO ELEC-TRONIC PRODUCTS. For the first time in the history of the show an entire build-

in the history of the show an entire building will be devoted to electronic products and their accessories. The 1962 show will be in New York June 24-28. Musical merchandise will be demonstrated at the Hotel New Yorker while the New York Trade Show building across the street will have five floors of exhibits devoted to sound reproduction equipment.

TelePrompter Purchases Weathers. As its first entry in the high-fidelity components field, TelePrompter Corp. announced the acquisition of Weathers Industries, of Barrington, N. J. TelePrompter Corp. specializes in audio-visual and electronic communications equipment and services. Irving B. Kahn, President of TelePrompter said that "Weathers fits perfectly into our plans to develop and market an expanded line of audio-visual products. We intend to maintain the high quality of weathers products and to augment the line with items now being developed in our laboratories." Gerald G. Griffin, Teleour laboratories." Gerald G. Griffin, Tele-Prompter Corp. Vive-President of Market-ing, said that they plan to offer their audio-visual equipment through distribu-tors already handling Weathers products and, in addition, will develop new outlets throughout the United States and abroad. Weathers Industries will be operated as a separate division of the TelePrompter Corp. with Mr. Paul Weathers as Director of Engineering.



Irving B. Kahn (left), President of Tele-Prompter Corp., examines products of Weathers Industries, with Paul Weathers. TelePrompter has just announced acquisition of Weathers Industries.



\$2.50 each

SAVE YOUR COPIES OF

 Each file holds a full year's copies.

· Jesse Jones Volume Files for every publication.

 Covered in durable leather like Kivar, title embossed in 16 Kt gold.

Satisfaction guaranteed

Attractive and practical for your home or office

3 for \$7.00

6 for \$13.00

ORDER NOW - send check or money order MAGAZINE FILE CO. 520 FIFTH AVENUE NEW YORK 36, N. Y.

FREE DESCRIPTIVE FOLDER

TOP ALLOWANCE FOR YOUR USED COMPONENTS 🚮 audio exchange

WHEN YOU PURCHASE The Fisher FM-100-B

FM-Multiplex Wide-Band Tuner with Exclusive Stereo Beacon

Features 0.6 microvolt sensitivity, Micro Ray Tuning Indicator, Automatic switching between mono and stereo, MPX noise filter.



TRADE 4 WAYS

TRADE Hi-fi for hi-fi
TRADE Hi-fi for amateur radio
TRADE Hi-fi for amateur radio
TRADE Hi-fi for amateur radio
TRADE Amateur radio* for amateur radio
TRADE Amateur radio* for amateur radio*
Includes HAM; SWL; Citizen's Band; Test Equipment
AUDIO EXCHANGE EXCLUSIVES:
Trade-Back Plan • New Equipment from over 100
manufacturers • Used Equipment sold on 10-day unconditional money-back guarantee ... plus 90-day service warrantly • Special GE credit plan • Custom Installation for stereo and monaural equipment. • Hi Fi service laboratory.

Get more! Pay less when you trade at

audio exchange
For Trading info., write dept. AM.
PLEASE MAIL ALL ORDERS AND INQUIRIES TO JAMAICA
153-21 Hillside Ave., Jamaica 32, N. Y. • AXIel 7-7577
WHITE PLAIRS, N. Y. BROOKLYN, N. Y. MANHASSET, N. Y.
203 Mamaroneck Ave. 1065 Flatbush Ave. 451 Plandome Rd.

Circle 71A



Circle 71B



Made in U.S.A.

LAFAYETTE LT-700 Criterion FM STEREO MULTIPLEX TUNER

NO MONEY DOWN 124.50



Ready for Stereo and no Adapter Needed . . . Laboratory Standards, its exceptional selectivity opening a new era in stereo, the new Lafayette Criterion FM Stereo Multiplex Tuner is entirely self contained with its own built-in multiplex facilities. Capable of achieving the highest

0-00

KT-250A 50-WATT INTEGRATED STEREO AMPLIFIER

KT-250A

LA-250A

74.50 in Kit Form

99.50 Completely Wired

and the same

3rd Channel Output
 Separate Bass & Treble Controls

MANAGE OF

Made in U.S.A.

Separate Bass & Trefle Controls

• 50-Watts Monophonically - 25 Watts Each Stereo Channel
Response: 15-40,000 cps ± .5 db (at normal listening level)
Pacesetting quality, performance and design. Features include: unique "Blend" control for continuously variable channel separation—from full monaural to full stereo, 4-position Selector, Mode, Loudness and Phase switches. Also provides outputs for 4, 8, and 16 ohm speakers. Hum-free operation is insured by use of DC on all pre-amp and tone control tubes. Individual bias and balance controls. Harmonic distortion, less than 0.25%. IM distortion, less than .5%. Hum and noise 77 db below full output. 14½"W x 12¾"D x 5½"H. Shpg. wt., 28 lbs.

KT-600A Criterion PROFESSIONAL STEREO CONTROL CENTER

KT-600A

LA-600A

134.50 79.50

Completely Wired

Sensitivity 2.2 mv for 1 volt out. Dual low impedance "plate follower" outputs 1500 ohms. Less than .03% IM distortion; less than .1% harmonic distortion. Hum and noise 20 db below 2 volts. 14x105/2x41/2". Shpg. wt., 16 lbs





Criterion 100-WATT BASIC STEREO AMPLIFIER

A new "Laboratory Standard" dual 50-watt amplifier guaranteed to outperform any basic stereo amplifier on the market. Advanced engineering techniques plus the finest components ensure flawless performance. Distortion levels so low they are unmeasurable. Hum and noise better than 90 db below 50-watts. Complete with metal enclosure. 91/4"H x 121/2"D. Shpg. wt., 60 lbs.

184.50 134.50 SYNCETY I I N Y TIAMAICA 22 N Y THEW YORK 12 N Y GO

ALA	X	I O NEWARK 2, N. J.	PLAINFIELD, N. J.	PARAMUS, N. J.	BOSTON 10, MASS.
	FR	YOURS FOR 1	HE ASKING	LĀFAYETTE RA P.O. Box 10 Syosset, L. I.,	N. Y.
	340 Giant	Send FREE 1962 Catalo Lafayette Stereo Compos \$ Enclosed		complete line of	
S	ize ges	Name		15, 3154n (Kasa	
City			State		

ADVERTISING INDEX

Acoustic Research, Inc. 35
Airex Radio Corporation 58
Altec Lansing Corporation Cov. II
Amelux Electronics Corporation 10
Apparatus Development Co. 71
Arden, David, Enterprises 58
Audio Bookshelf 68
Audio Dynamics Corporation 56
Audio Dynamics Corporation 56
Audio Exchange 71
Audio Fidelity Records 47
Audio Unlimited 71
 Capitol Tape
 41

 Carston
 71

 Classified
 70
 Dynaco, Inc. EICO . 13
ElectroAcoustic Products Co. 45
Electronic Applications, Inc. 52
Electro-Voice, Inc. 29, 59
Electro-Voice Sound Systems 71
Empire . 71
Ercona Corporation 55 Fairchild Recording Equipment Corp. . . 58
Fisher Radio Corporation 9 Garrard Sales Corp. 3
Goodwin, C. C. (Sales) Ltd. 71
Gotham Audio Corporation 48
Grado Laboratories, Inc. 62

 Harman-Kardon
 33, 65

 Heath Company
 36, 37

 Hì Fidelity Center
 71

 North American Philips Co., Inc. 63
 Paco Electronics Co., Inc.
 50

 Permoflux Corporation
 70

 Pickering & Company, Inc.
 17

 Pilot Radio Corporation
 31

 Pioneer Electronic Corporation
 15

 RAE Society
 57

 Reeves Soundcraft Corp.
 64

 Rek-O-Kut Co., Inc.
 11

 Roberts Electronics, Inc.
 7

 Rus-Lang Corp.
 66


 Schober Organ Corporation 69
Scott, H. H., Inc. 61
Sherwood Electronic Laboratories, Inc. 53
Sontone Corp. 49
Sonotone Corp. 71
Superscope, Inc. Cov. III United Audio 51



GOTHAM AUDIO CORPORATION, 2 W. 46 St., N. Y. 36, N. Y., Tel: CO 5-4111

Formerly Gotham Audio Sales Co. Inc.

Exclusive United States Sales and Service Representatives for: NEUMANN, "the microphone standard of the world."



of immeasurable worth to the arts and sciences. Unmeasured surely, but of great significance, are the contributions to the art-science of high fidelity made by James B. Lansing Sound, Inc.: There is the four-inch voice coil with its attendant high efficiency... the acoustical lens... the ring radiator... Now JBL brings you wide field stereo reproduction through radial refraction. This is the principle on which the magnificent JBL Ranger-Paragon and the more recent JBL Ranger-Metregon are based. Two highly efficient, full range, precision loudspeaker systems are integrated by a curved, refracting panel. You are not confined to one "best" listening spot, but can perceive all the realistic dimensions of stereophonic reproduction at its very best throughout the listening area. The JBL Ranger-Metregon comes within the reach of all true high fidelity enthusiasts. For, no less than seven different speaker systems may be installed within this exquisitely styled, meticulously finished acoustical dual enclosure. You may start with a basic system and progressively improve it. Perhaps some of the JBL loudspeakers you already own may be used. Write for a complete description of the JBL Ranger-Metregon and the name and address of the Authorized JBL Signature Audio Specialist in your community.