

measuring equipment.

A totally unique tuning system.

Deep inside the SX1980 there's a quartz crystal generating the perfect frequencies of every FM station in the United States and Canada.

As you rotate the tuning dial, a special Pioneer integrated circuit compares the station you're trying to tune to its perfect frequency. When the station is tuned exactly right (all this

multipath button for adjusting your antenna to eliminate multipath distortion. So even tall buildings won't stand between you and better sound. (FM sensitivity is an incredible 1.5 microvolts; the signal to noise ratio is an equally superb 83 decibels. Both better than most separate tuners.)

Still other innovations.

When we designed the SX 1980, we knew it would represent a remarkable

engineering achievement. But it also represents the kind of thinking and value you get in every high fidelity component we make.

That's why besides everything else, the SX1980 features a suggested price of less than \$1250.**

Which only sounds expensive until you hear what our competition is asking for other high powered receivers that lack this kind of sophistication.

The SX1980 is currently inspiring awe at your local Pioneer dealer.

But before you go listen be forewarned: it'll spoil you for anything ordinary.





takes about half a second), a "fine tuned" light comes on; the receiver then senses when you've let go of the tuning dial and automatically "locks" onto that broadcast.

Luckily, the benefit of all this is far easier to explain, than the technology: FM drift is eliminated. A fact that's easily appreciated by anybody who's ever tried to record a long concert off a less formidable receiver.

In addition, the SX 1980 features a five gang variable capacitor that helps pull distant FM stations into weak areas. And there's also a

Most wouldconsider a receiver w any one ot nese innovations remarkable

But Pioneer isn't just any company. And our 270*watt SX 1980 is somewhat better than remarkable.

Every month, somebody introduces something called "the world's most incredible hi fi receiver."

Where some high powered receivers try to get by with ordinary transformers, Pioneer has developed a 22 pound toroidal core transformer



a receiver possesses, the easier it can reproduce music without straining.

And at 270 watts per channel, even the most demanding piece of music will hardly cause the SX1980 to flex its considerable muscle.


But when we built the SX 1980, we did more than just create an incredibly powerful receiver. We created a whole new high powered technology.

Each channel, for example, has a separate DC power configuration that helps to provide richer and more accurate bass.

that's far less susceptible to minor voltage variations. So you get cleaner, clearer sound.


And instead of pushing conventional power transistors to their limits (the way some manufacturers do), we've actually invented new transistors that last longer and eliminate the need for fans that can cause electrical interference.

All told, these innovations give the SX1980 a total harmonic distortion level of less than 0.03% from 20 to 20,000 hertz. A figure that not only taxes the imagination, but also the abilities of most scientific

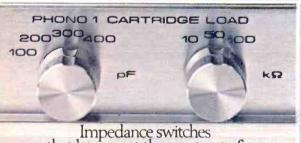




Wattage meters that let you see what you're hearing.



High powered transistors that don't need fans.



Impedance switches that let you get the most out of your cartridge.




FINE TUNE


QUARTZ LOCKED

STEREO

Quartz sampled tuning for near perfect FM reception.







DiscTraker...

-a revolutionary tonearm damper from Discwasher

Disctraker is a precision damping device that improves the performance of tonearm/ cartridge systems by adding a protective cushion between the record and the tracking stylus.

- · reduces low frequency resonance that colors the sound of even the best tonearm/cartridge systems on all records.
- reduces record-warp resonance-as witnessed by a dramatic reduction of wooferflutter.
- permits accurate tracking of even badly warped records.
- · reduces record wear and stylus damage from warps.
- reduces distortion caused by high velocity groove overload, mistracking and intermodulation.
- adaptable to most tonearms.



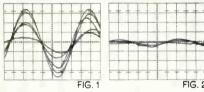


Figure 1 shows the amplitude of low frequency resonance in a typical tonearm/cartridge system using a "flat" record. Figure 2 shows the identical conditions with the Disctraker damping system on the tonearm.





June 1978

"Successor to RADIO Est. 1917"

Vol. 62, No. 6

Feature Articles

New IHF Amp Standard

24 Edward J. Foster

Phono Reproduction 1978

Roger Anderson, L.R. Happ, B.W. Jakobs, F.J. Karlov, James H. Kogen, and S.A. Mastricola

Disco Scene '78 Record Art Books Compared A New Standard in Turntable Speed Constancy Dolby Noise Reducer, Part II

- Stephen Traiman lames Wizard Wilson
 - George T. Gillies, Rogers C. Ritter, & Robert T. Rood
- 114

Equipment Profiles

Audio General 511 Preamp Ianis Audio W-1 Subwoofer Tandberg TR-2040 Receiver Technics RS-9900US Deck Acutex M320III STR Phono Cartridge

- George D. Pontis 86
- Richard C. Heyser 102 Leonard Feldman
- Howard A. Roberson 106
- Leonard Feldman 112

Record Reviews

The Column European Records

Michael Tearson/Jon Tiven 120

Jazz & Blues

124 John S. Wright 129

Folk Bag

Tom Bingham 130

Classical

Edward Tatnall Canby

Audio in General

Audioclinic Audio ETC Ioseph Giovanelli

Behind the Scenes Tape Guide Edward Tatnall Canby Bert Whyte

Dear Editor

20 Herman Burstein

Classified Advertising

22 134

Advertising Index

About the Cover: With the rapid advances in audio technology, it sometimes seems we're living in a Dali-esque fantasy land. For a glimpse at the possible future of turntable technology, see the article starting on page 78. Photo by Photographic Illustrations Ltd.

AUDIO Publishing, Editorial, Subscription and Advertising Production offices, North American Building 401 No. Broad St., Philadelphia, PA 19108. Telephone. (215) 574-9600. Postmaster. Send Form 3579 to above address



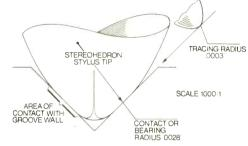
The XSV/3000 is the source of perfection in stereo sound!

Three big features...all Pickering innovations over the past 12 years...have made it happen.

1976: Stereohedron® This patented Stylus tip assures super-traceAbility™, and its larger bearing radius offers the least record wear and longest stylus life so far achievable.

1975: High Energy Rare Earth Magnet

Another Pickering innovation, enabling complete



Technical drawing of the Stereohedron shape



record protection by cleaning in front of the stylus.


For further information write to Pickering & Co., Inc.,

Dept. A, 101 Sunnyside Blvd., Plainview, N.Y. 11803

while playing irregular or warped records. Best of all, it provides



Is it live, or is it Memorex? Well, Melissa?



We put Melissa Manchester to the Memorex test: was she listening to Ella Fitzgerald singing live, or a recording on Memorex cassette tape?

It was Memorex with MRX₂ Oxide, but Melissa couldn't tell. It means a lot that Memorex can stump a singer, songwriter and musician like Melissa Manchester.

It means a lot more that Memorex can help you capture and play back your favorite music the way it really is.





Editor

Eugene Pitts III

Associate Editors:

Edward Tatnall Canby, Bert Whyte
Assistant Editor

Eugene J. Garvin Jr.

Marketing Director

Sanford L. Cahn

Design

Frank Moore

Design Assistant Debbie DePietro

Circulation Manager

Advertising Production & Editorial Assistant

Gloria Klaiman

Senior Editors: Richard C. Heyser, B. V. Pisha

Contributing Editors:

Tom Bingham, Herman Burstein, Geoffrey T. Cook, John Diliberto, Leonard Feldman, Joseph Giovanelli,

Bascom H. King, C.G. McProud, Dan Morgenstern, George Pontis, Howard A. Roberson, Jon Sank, Donald M. Spoto, Michael Tearson, George W. Tillett, Jon Tiven.

Publisher

Jay L. Butler

AUDIO (title registered U.S. Pat. Off.) is published monthly by North American Publishing Co., Irvin J. Borowsky, President; Frank Nemeyer and Jay L. Butler, Vice Presidents; Harry Feld, Treasurer, Joseph Florentine, Chief Financial Officer, Mary Claffey, Vice President/Circulation; R. Kenneth Baxter, Vice President/Manufacturing, Sandford L. Cahn, Marketing Director, Mary Anderson, Secretary/Production Director, John Nolan, Corporate Art Director, Vic Brody, Promotion Director; S.O. (Shap) Shapiro, Circulation

Subscription Rates: United States only, 1 year for \$9.00; 2 years for \$16.00; 3 years for \$22.00; outside the U.S., 1 year for \$11.00; 2 years for \$20.00; 3 years \$28.00. All rights reserved. Entire contents copyrighted 1978 by North American Publishing Co. second class postage paid at Philadelphia, PA and additional mailing office. Back issues, \$2.00 each.

World Library Congress Number: ISSN 0004-752X

Microfilm Copies: University Microfilms International, 300 North Zeeb Rd., Ann Arbor, MI 48106.

Dewey Decimel Number: 621.381 or 778.5 National Sales Office: Jay L. Butler, Publisher, 545 Madison Ave., New York, NY 10022. Telephone (212) 371-4100.

West Coast Sales Office: Jay Martin, 17000 Ventura Blvd., Encino, CA 91316. Telephone (213) 788-9900. Continental European Representative: V. B. Sanders, International Publishers Advertising Service, Raadhuisstraat 24, P.O. Box 25, Graft-De Ryp, Hölland: Telephone, 02997-1303; telegrams, Eurad-

England: The Paul Singer-Lawrence Media Group, 54 Burton Court, London SW3, SY4, England Phone, 01-730, 3592

team - Amsterdam.

EDITORIAL CONTRIBUTIONS are welcomed but should be accompanied by return postage. Submissions will be handled with reasonable care, but the publisher assumes no responsibility for return or safety of manuscripts, photographs, or artwork.

AUDIO Publishing, Editorial, Subscription and Advertising Production offices, North American Building, 401 No. Broad St., Philadelphia, PA 19108. Telephone: (215) 574-9600. Postmaster: Send Form 3579 to above address



Leader in editorial excellence

Presenting the \$200 cartridge that costs \$3000 to hear.

The Quest for Perfection. At

\$200, the Micro-Acoustics 530-mp offers the same patented* direct-coupled transducing system as our other highly-praised stereo cartridges. The same twin-pivot design, for superior transient ability. The same dual-bearing construction, for outstanding tracking ability. The same built-in microcircuit. And, like the 2002-e, the same super-light beryllium cantilever and low-mass design. Plus more.

For those very few people whose pursuit of perfection overrides everything else, the 530-mp offers two subtle refinements not found on our

other cartridges.

But the improvements these refinements provide can be realized only on a system representing, at the very least, an investment of \$3,000 in turntable/tonearm, preamp, amplifier and speakers. And even then, only by individuals with the most discriminating ears. In other words, less than 2% of component high-fidelity system owners.

An Analog Stylus. The new 53()-mp features a Micro-Point™



Graph c Recorder
Plotting of individual
530-mp frequency
response.



V-groove Lapidary Final polishing of stylus, mounted on beryllium shank.

playback stylus. It is an exact analog of our Micro-Point recording stylus, used to master over \$00,000,000 of the world's best stereo discs this year. By replicating the recording stylus geometry, the \$30-mp stylus provides optimum groove contact. The result is unsurpassed definition.


Individual Curve. Like our other cartridges, each 530-mp under goes rumerous demanding QC tests, monitored by sensitive electronic equipment. In addition, each 530-mp

must run the gauntlet of further tests, culminating in an individual frequency response curve. After checking and initialling the curve (which is then packed with the unit), the senior quality inspector serializes the cartridge and approves it for shipment.

\$3,000 Later. With all these refinements, however, the sonic difference between our top-rated 2002-e and the new 530-mp is admittedly very subtle. (In fact, for most applications, the 2002-e is all you'll probably ever need.) But if you've invested \$3,000 or more in state-of-the-art equipment, subtle differences are obviously important to you. Important enough to audition our 530-mp.

For more information and the name of your nearest dealer, please write or call: Micro-Acoustics Corporation, 8 Westchester Plaza, Elmsford, NY 10523 (914) 592-7627. In Canada, H. Roy Gray, Ltd., Markham, Ont.

Micro-Acoustics
"Because good tracking isn't enough."



SPEAKERS AT \$600 APAIR? OR THESE AT UNDER \$55.*

If your ears are ready for \$600 speakers, but your budget isn't, we have a way to satisfy both. Sennheiser headphones. Using the same acoustic design principles that have made our professional microphones industry standards, Sennheiser Open-Aire® headphones reproduce sound with a realism most loudspeakers can't begin to approach. With wide, flat response. Low distortion. Excellent transient response (even in the bass region!) And sheer intimacy with the music. All without sealing in your ears. Whether you're waiting for that pair of \$600 speakers or just curious about a pair of headphones some experts have compared with \$1000 speakers...the answer's at your audio dealer's.

*Model HD414. Deluxe Model HD424 also available at under \$87.00.

SENNHEISER

ELECTRONIC CORPORATION

10 West 37th Street, New York 10018 (212) 239-0190

Manufacturing Plant: Bissendorf/Hannover, West Germany

Enter No. 49 on Reader Service Card

Audiodinis

Joseph Giovanelli

Graphic & Parametric Equalizers

Q. Describe and define the difference between graphic and parametric equalizers. What is the advantage of each of these devices?—Martin Smith, Grants Pass, Oreg.

A. A graphic equalizer divides the audio spectrum into many separate slices, and because of the arrangement of the controls, you can see at a glance what the frequency response is. The controls are essentially a graphic representation of the frequency response produced by the equalization you have selected

With a parametric equalizer the spectrum is also divided into sections, and there are usually not as many controls for accomplishing this as are found on a graphic equalizer. Where a good, one-octave graphic equalizer will have 10 sets of controls, a parametric equalizer might only have four sets.

With the graphic equalizer, the controls boost or cut at the frequencies shown as well as some distance above and below these designated frequencies. The controls on parametric equalizers have three different capabilities. First, associated with each frequency control is another control which can shift the center frequency over some given range, perhaps one octave in either direction; this means that we can either use the controls as marked or shift their operating frequency range. This means that a few boost and cut controls can do the work of many. The philosophy behind this is that, in compensating for room acoustics, defects in recording quality, etc., it is probably necessary to only touch up about three or four points in the audio spectrum.

Another control associated with each boost and cut control is a Q control. What this does is to adjust the bandwidth covered by the selected boost and cut. The conventional graphic equalizer is arranged so that all boost and cuts cover a specific bandwidth. However, the parametric equalizer is arranged so that the bandwidth can be made either very sharp or very wide, depending upon whether the sound corrections require a narrow notch of correction or a broad, smooth slope

The one-octave graphic equalizer can be operated with excellent results with only a little practice by most users. The parametric equalizer, on the other hand, will take some getting used to, but once mastered, provides a degree of control not possible with a graphic equalizer.

Matching Output Tubes

Q. I have a vacuum-tube amplifier. The instruction manual specifies that the output tubes should be replaced with matched pairs only. Can you please tell me how I can match tubes myself?—Name withheld.

A. It is best to use a mutual conductance tube checker to match vacuum tubes. The tube checkers usually found in stores only check cathode emission, and this is only one parameter of tube operation. Mutual conductance is also important in achieving a proper match.

Some tubes are sold in what are, at least, said to be matched pairs. These are more expensive than buying two loose single tubes with the hope that they will properly match up. I have seen cases, however, where the match of a pair was not too well made.

The need for matched tube pairs is less in an amplifier which has a means for adjusting both bias and a.c. balance. The bias adjustment should be so arranged that it can be set up for each tube individually, rather than for the pair of tubes only.

Drum Miking

Q. I play drums with a few groups and I tape record all our sessions. Could you tell me what type of mikes are best for recording the drums?—Steve Johnson, Paulsboro, N.J.

A. You need mikes with a good low-frequency response. Probably, they should be omnidirectional to pick up the reverberant as well as the direct sound. You probably will want the microphone to be sturdy, which seems to call for a dynamic.

If you have a problem or question on audio, write to Mr. Joseph Giovanelli, at AUDIO, 401 North Broad Street, Philadelphia, Pa. 19108. All letters are answered. Please enclose a stamped, self-addressed envelope.

Amen new class H' 250 w. amplifier

TEST REPORTS PRAISEIT CUSTOMER CARDS COMMEND IT

"Incredible Dynamic Headroom into 4 onms". . . "Transparent, uncolored sound"..."Outstanding amp".... "Perfest reproduction of my own Direct-to-Discs"....

"An outrageous amp"..."Great—don't change it"...



GUARANTEED SPECIFICATIONS

250 WATTS RMS PER CHANNEL. 20 Hz-20 KHz, BOTH CHANNELS DRIVEN INTO 8 OHMS, 0.1% THD... FANTASTIC DYNAMIC RANGE (HEADROOM) INTO 4 OHMS...T.I.M. < 0.02%...S/N > 105dB. DAMPING FACTOR > 100... SLEW RATE >50... FREQ. RESP. + 1/4 dB 20-20 KHz.



MATCHING PREAMP-EQUALIZER



VARI-PORTIONAL SYSTEM® —
TECHNICAL DESCRIPTION: A brief explanation of the VARI-PORTIONAL® SYSTEM is that its computer-like ANALOG LOGIC CIRCUITRY senses and calculates the amount of voltage required in accordance with the amplifier's using or tailing autput power level, and it then directs the power supply the make available precisely the amount of voltage required, with no wasted energy. The 'scope photo illustrates this Patent Pending system by showing a loud rock music signal penetrating the upper voltage supply and also showing the supply VARIABLY increasing AHEAD of

VARI-PORTIONAL® CIRCUITRY-BENEFITS:

- enables 350 watts at 4 ohms, 250 watts at 8 ohms, at very low cost, reduces AC line current regularement to save 1 kilowatt every 5 hours, yet provide full power whenever needed for high level output.
- combined with ultra-fast output circultry, provides extremely law T.I.M. for clean undistorted sound, with a SLEW RATE of better than 50 volts per microsecond, for exceeding most other amplifier circuits

VARI-PORTIONAL® L.E.D.'s: When either channel's output level reaches approximately 50% of total power, the green L.E.D. will start to flosh. It is indicating that the ANALOG LOGIC CIRCUITRY is actualing the second power supply, a VARIABLE high vallage supply, and the A.L.C. is controlling that supply's vallage in ANTICIPATION of a potentially higher output level regulrement. The L.E.D. will glow proportionally brighter, showing the volidge supply increasing, as the matered power output rises above opproximately 50%. When the green L.E.D. is NOT ON, the low voltage age power supply is in continuous operation, and the amplifier is operating in its most efficient mode, drowing very little AC line current and there-fore saving energy costs (for example, you save approximately 1 kilowoff every 5 hours over a conventional Class B or AB amp, both operating at

CLIPPING INDICATORS: The red LE.D.'s, indicating clipping. are able to respond to signals much faster than meters can, and the clip ping lights will flosh dimly as clipping begins. When the clipping lights are bright, the amplifier is exceeding its rated power output. (Clipping will occur at verying power levels, from somewhat over 250 waits at 8 ohms, to over 360 watts at 4 ohms.)

3 models, Power Amp, Meter Amp, Amp-Qualizer, priced from \$599.

AUTO-CROWBAR®" INSTANTANEOUS OVERLOAD PROTECTION: This Saundcraftsmen AUTO-CROWBAR* protection circultry is unique among amplifiers. It uses no relays, no circuit breakers. AUTO-CROWBAR® clicuit will automatically and continuously attempt to reset itself every second or two, until the overloaded condition is removed.

NON-LIMITING CIRCUITRY protects speakers from limitercaused distortion that results from overdriving in amplifiers that use current-limiting circuitry.

DIRECT-COUPLED output.

SPEAKER-PROTECTING input circuitry with automatic blocking of input below 1 Hz. This prevents DC from any input source from blowing out speaker cones.

CERTIFICATE OF INSPECTION: Actual measurements of each unit are enclosed with each unit to show actual measured rms output per channel, actual measured distortion per channel, actual measured slew rate per channel, etc.

REMOTE TURN-ON TRIAC-ACTUATED delay circuit eliminotes turn-on surge at time of switch closure, enobles REMOTE AC turn-on plug-in for switching from your preamp.

INPUT LEVEL CONTROLS: The input level controls are designed to assist in system operation by providing input voltage control fram 0 to full. This capability is particularly valuable in public address sound peinforcement, and amplified musical Instrument applications where many lang cables are in use and where ground loops and other unwanted conditions might exist,

METER RANGE: When the meter range "times 1" (XT) button is depressed, the meter will indicate approximate power output in percentage (100%=250 watts, assuming an 8 ohm load at the speaker output

FREE - CIRCLE READER CARD FOR ENGINEERING BULLETIN AND TEST REPORTS Enter No. 53 on Reader Service Card

Sounderaftsmen 1721 Newport Circle, Santa Ana, California 92705

Edward Tatnall Canby



The following will diverge from the purest audio but, all in due course of time/space, will work around to that proper subject. So hang in there with me! Do you remember Aunt Minnie?

She was no joke, nor is this. A generation ago, Aunt M. was that dizzy dame who had to have the simplest facts of early hi fi explained for her infinitesimal intelligence, so that she could play music all by herself without being electrocuted or something. I fear we writers ran her right into the ground for awhile. Quite sadistic. No doubt we

all had our own Aunt Minnies, under a different name, somewhere in our own plaguy lives. Frustrating.


So now I feel frustrated and I'm bringing her back, if for a different purpose. I need her to help me defendphew! — the very basis of our civilization and, incidentally, of audio. We do live in the d-dest age. We see the most extraordinary development of technology ever-in every imaginable field including our ownfairly bursting. blasting forward. And yet at the very same time we can

see the dimming everywhere of what can only be rightfully called the method of science. Help, Aunt Minnie!

Too many of us, in various ways, in engineering, in the arts, and the philosophies alike, simply do not understand (and often do not respect) the fundamentals of that method, which is never based on mere "facts," nor on the opposite, various divinations, inspirations, hunches, vibrations, oneness with nature, and the cosmos—but rather on a very rigorous combination of these. It is a starkly demanding discipline, this scientific method, as every good engineer knows, and on earth only man has had the intelligence, the brain, body, and memory by

which it can be made to operate. But man is millions of years old and scientific method is far less than a thousand. We can lose the whole thing in a mere blip of time, and so lose our world, good and bad; since what we have is built strictly upon the method of science . . . but enough. You can't even build a phono cartridge without scientific method.

So you remember Aunt Minnie? Good. Well, right now, great-Aunt M. (this is fiction and any resemblance is simply a resemblance) has moved into



a ground-floor room, well away from our hi fi and the TV, where we can keep an eye on the old gal. Like so many old people (is this modeled on life!), she sometimes just wanders off and we have to retrieve her. Great-aunt Minnie thinks the hi fi is too loud (you remember she never could stand music louder than-well, a radio) and she can't stand TV. Too flickery for her glasses and why are people's heads so pointy? And the sound is so bad-her bone conduction won't take it. Also, she has a strange aversion to purple people, the kind you see smiling in the commercials. If you really want to know she prefers them lemon yellow.

Minnie Maneuvers

OK, here's the proposition . . . greataunt Minnie has got out again. Just quietly disappeared. Where has she gone this time? Have to get her back quick before she comes to harm. So do we sit down and await an inspiration? More likely (now you understand), we apply some quick and practical scientific method. It really is the most reliable and fastest way of getting through this sort of problem.

Not "facts" ... we have none. But we do have a lot of provisional info,

and we immediately set up two hypotheses-working assumptions. Sometimes, the old lady just goes out to the movies. Buries herself in a nice, comfortable chair in the middle of all those interesting anonymous bodies and absorbs the big, gentle sound and the vast. large-screen pictures, and not a purple people in sight. So Minnie just might be sound asleep at the movies.

But there is Hypothesis #2. Not a fact, but a tendency. Once in awhile our great-aunt just ambles around the block at full speed,

one step per sec. x 4, to visit with her oldest friend, aunt Maxie. Now Maxie isn't really an aunt, but proper scientific approach says that this is irrelevant. So maybe Minnie is with Maxie?

Science, though, says it is not yet a closed thing. There are also *n* other hypotheses, including the one that states she *may* have been run over by a horse and is now in intensive care at one of three possible hospitals. One keeps one's scientific mind open to *all* possibilities, no matter how remote.

It is lucky that Pa Bell invented his telephone. For in great-aunt Minnie's case, unlike many of much greater import, we can check things out quickly. Which hypothesis would you check

PHASE LINEAR SETS THE STANDARD FOR HIGH POWER.

Current loudspeaker design theory takes for granted the availability of a high power reserve. An idea once considered frivolous by many. Today it is considered essential for the best possible reproduction of recorded material.

To reproduce a musical peak, a loudspeaker requires up to 10 times the average power being delivered. If the amplifier lacks a sufficient power reserve, it will clip, producing distortion and audibly destroying sonic quality.

The Phase Linear Dual 500 Series Two Power Amplifier is capable of delivering 505 watts per channel from 20Hz-20kHz into 8 ohms, with no more than 0.09% Total Harmonic Distortion. That's unsurpassed power for unsurpassed realism.



CONVENTIONAL OUTPUT TRANSISTOR.

Final O

DUAL-500 OUTPUT TRANSISTOR.

The Dual 500 utilizes an advanced design in output devices to overcome the problems associated with amplifier clipping at realistic listening levels. As a result, the power handling capability is greatly

improved. In fact, the power semiconductor complement of the Dual 500 features the highest power handling


capability in the audio industry.

A massive rear mounted extruded aluminum heat sink assembly protects the 36 output devices against overheating and includes a self-contained, thermally activated forced



air cooling system. You don't have to worry about over-heating under normal operating conditions.

Instantaneous indication of output activity is easily maintained with an exclusive 32-segment LED display,



while a special 4-segment clipping indicator warns of hazardous overloads. High/Low Impedance Operation modes are automatically,

AGAIN.

or manually activated for increased amplifier efficiency when using low impedance speakers.



HEARING IS BELIEVING.

See your local Phase Linear dealer for the most powerful argument for the DUAL 500: a demonstration.

SPECIFICATIONS

OUTPUT POWER: 505 WATTS
MINIMUM RMS PER CHANNEL
20Hz-20,000Hz INTO 8 OHMS,
WITH NO MORE THAN 0.09% TOTAL
HARMONIC DISTORTION.

CONTINUOUS POWER: 1000Hz per channel, with less than 0.09% Total Harmonic Distortion:

8 ohms - 600 watts 4 ohms - 800 watts

INTERMODULATION DISTORTION: 0.09% Max (60Hz: 7kHz = 4:1)

DAMPING FACTOR: 1000:1 Min

RESIDUAL NOISE: 120uV (IHF "A")


SIGNAL TO NOISE RATIO 110dB (IHF "A")

WEIGHT: 65 lbs. (32 kgs.)

DIMENSIONS: 19" × 7" × 15" (48.3cm × 17.8cm × 38.1cm)

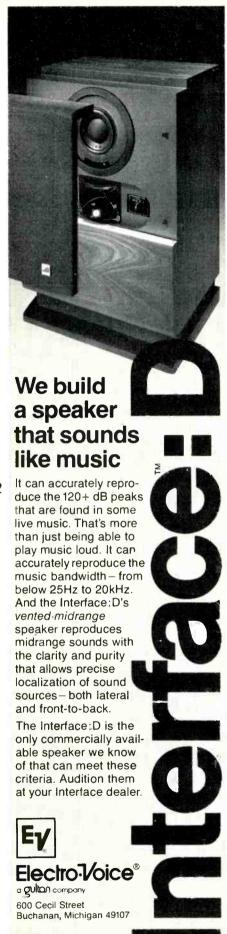
Optionally available in E.I.A. standard rack mount configuration.

Optional accessories: Solid Oak or Walnut side panels.



Phase Linear Corporation 20121-48th Avenue West Lynnwood, Washington 98036





first? Of course—aunt Maxie. (Or would you go out looking for a runaway horse?) There she is! You can come and get her any time, says Maxie brightly. End of story.

Shrewd Hunch

Except to note that what turned outto be a fact was previously NOT A FACT, only a hunch based on shrewd projections. That's science. More often than not, we can never check our hypotheses as facts. We can do no more than move forward, bit by bit. So, has our life developed.

Suppose (to get another brief story off my chest, this one true), you were that cunning British criminal back in the early 19th century who set up a most ingenious hypothesis, that if he could jump straight onto that new marvel called a train of cars on a railroad he could fly (almost) from the distant scene of the crime and conveniently vanish in London. A clever idea. all things considered as they then were. but alas it turned out to be faulty. Imagine his surprise when he was met at the London terminal by the criminal authorities, who swallowed him up on the spot.

The scientific hypothesis is always projected from available information and, even in the most precise engineering, must be understood to be incomplete, just possibly having missed out on some of the facts. There is no perfect hypothesis! That, in varying degrees, is what scientific method is all about. Our criminal gentleman, unfortunately, did not know that the very first operating British telegraph line just happened to stretch alongside the railroad of his choice. (If he had known this, he might still have altered his hypothesis to include a different railroad and thus have proved it a very fine hypothesis indeed.)

Speaking of criminals, I've been reading three books simultaneously. one on audio and two definitely not, and these three have in fact sparked these thoughts. Not Sherlock Holmes, but Doyle's "Dr. Challenger" series. another craggy character. Doyle and H. G. Wells (and Jules Verne in France) invented that superb literary art called sci-fi, or science fiction, and nowhere is its methodology better suggested than by Holmes himself. Sci fi is, you see, an ingenious playing with the very basis of scientific method and, as many people have observed, it is really almost identical in its approach, "facts," hunches, hypotheses, and all. Look at what those old boys perpetrated on the hunch basis! Submarines, moon shots, time warps (The Time Machine-one of Wells' best), and more. In sci fi the

hunch comes first, the facts are made to fit. It's fiction, after all. But for every clean shot at the future, right on target, there are plenty of ridiculous misses, just awful from our later point of view, but great fun to read.

Isn't this exactly what happens in real scientific life? We are still making ridiculous mistakes, as our descendants will know. Our methods aren't rigorous enough sometimes and then we crash. Engineering itself, audio development, is not different. We crash, too. Like the diamond stylus that fell out of my cartridge today right in the middle of a record. Not envisioned by the design projection. But we move forward by not crashing. It's a rigorous discipline and we must never lose it.

Doyle was a curious man of science. His "The Lost World," a story involving a fictional Amazonian plateau where by a freak of evolution (a hot subject in Doyle's hevday!) all sorts of monsters from the remote past still lived on, is one of the finest sci fi stories ever and astonishingly close to later information as it has subsequently developed. Take the sub-human ape men in the trees who battle it out with little brown "indians" down below, smooth skinned and of larger cranium; Richard Leakey, of the Leakey family that has been digging up proto-man in Africa complete with newly accurate datings, now hypothesizes that indeed earlier type and later man species did live simultaneously in the same territories and time. (Leakey is my second non-audio book:) A near-fact, getting nearer, but in Doyle's imagination it was merely an accurate scientific hunch. Charles Darwin, well over a century ago, theorized that man must have originated in Africa, based on sheer reasoning, minus facts. Long after that hypothesis, the Leakeys have shown that this, too, is a near-fact.

Spiritualistic Sophistry

A. Conan Doyle brings Pithecanthropus erectus, an apish man, into another of his stories but there we run into a Doylian snag. Doyle was a Spiritualist, Phase I, the Dead Brought Back. His ape man is made of ectoplasm recreated by a human medium. Conservation of energy! Doyle explains that to make this ectoplasm really drains a human medium-it takes work in the strict engineering sense. You can't make something from nothing, after all. Strictly scientific and the only unproved aspect of the hypothesis is the ectoplasm itself, in which Doyle firmly believed. Alas, he "proved" its existence the wrong way, by simply stating that it was so. Even in

"The Sansui AU-717 is a superb amplifier. We like it with no ifs, ands, or buts." (Julian Hirsch) It offers "as much circuitry sophistication" and control flexibility as any two-piece amplifying system."



Everyone says great things about the new Sansui AU-717, but the experts say it best.

The Sansui AU-717 DC integrated amplifier is "Sansui's finest It incorporates a fully direct-coupled power amplifier section whose frequency response varies less than ± 0 , -3dB from 0Hz (D.C.) to 200 kHz. The amplifier's power rating is 85 watts per channel (min, RMS) from 20 to 20,000Hz into 8-ohm loads, with less than 0.025 per cent total harmonic distortion If any amplifier is free of Transient Intermodulation Distortion (TIM) or any other slew-rate induced distortion, it is this one The slew rate ... was the fastest we have measured on any amplifier, an impressive 60 V/usec.

"The preamplifier section of the AU-717 has very

impressive specifications for frequency response, eaualization accuracy, and noise levels...The AU-717 has dual power supplies, including separate power transformers, for its two channels.



Julian D. Hirsch, Contributing Editor Stereo Review

[and] exceptionally comprehensive tape-recording and monitoring facilities Good human engineering separates this unit from some otherwise fine products

The Sansui AU-717 is a superb amplifier. We like it with

no ifs, ands, or buts." [Reprinted in part from Julian Hirsch's test report in **Stereo Review**, February, 1978.]

One clear advantage of DC design is apparent. Even at the low 20Hz extreme, the amplifier delivers a full 92 watts — the same value obtained for midfrequency



Leonard Feldman, Contributing Editor Radio-Electronics

power compared with its 85 wattratina into 8 ohms....

"The equalization characteristic of the preamplifier was one of the most precise we have ever measured, with

the deviation from

the standard RIAA playback curve never exceeding more than 0.1dB....

"Sansui claims that this unit has reduced transient intermodulation distortion – a direct result of the DC design, and, indeed, the model AU-717 delivered sound as transparent and clean as any we have heard from an integrated amplifier...

... worth serious consideration — even by those who prefer separate amplifiers and preamplifiers." [Reprinted in part from Len Feldman's test report in Radio-Electronics, January, 1978.]

Listen to the superb sound of the Sansui AU-717 at your Sansui dealer today. And be sure to ask him for a demonstration of the matching TU-717 super-tuner.

SANSUI ELECTRONICS CORP.

Sanswi

Woodside, New York 11377 • Gardena, California 90247 • SANSUI ELECTRIC CO., LTD., Tokyo, Japan SANSUI AUDIO EUROPE S.A., Antwerp, Belgium • In Canada: Electronic Distributors

• Where should you start in your search for better sound?

At the beginning. With a new Audio-Technica Dual Magnet™ stereo phono

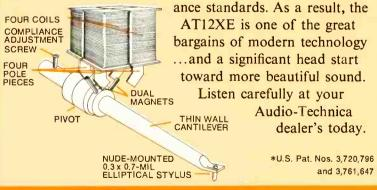
cartridge. Our AT12XE, for instance. Tracking smoothly at 1 to 1-3/4 grams, depending on your record player. Delivers smooth, peak-free response from 15 Hz to 28,000 Hz (better than most speakers available). With 24 dB of stereo separation at the important mid frequencies and even 18 dB of separation as high as 10 kHz and above. At just \$65 suggested list price, it's an outstanding

value in these days of inflated prices.

Audio-Technica cartridges have been widely-acclaimed for their great sound, and for good reason. Our unique, patented* Dual



Magnet construction provides a *separate* magnetic system for *each* stereo channel. A concept that insures excellent stereo separation, while lowering magnet mass. And the AT12XE features a tiny 0.3×0.7 -mil nude-mounted elliptical diamond stylus on a thin-wall cantilever to further reduce moving mass where it counts. Each cartridge is individually assembled and tested to meet or exceed our rigid perform-





AUDIO-TECHNICA U.S., INC., Dept. 68A, 33 Shiawassee Avenue, Fairlawn, Ohio 44313 In Canada: Superior Electronics, Inc.

Enter No. 8 on Reader Service Card

audio we sometimes do that little trick.

Dovle went off into the beyond firmly intending to return as ectoplasm. He also, I might note, went along with a much more reasonable assumption of the scientists of his time, that there was an all-pervasive substance, without form or shape or mass, which nevertheless infused the universe-ether. Now that was a true and helpful concept in scientific method, a projection, a hypothesis, that could explain things otherwise then inexplicable. In the end, it became outdated and was retired (now we have neutrinos, quarks, cosmic rays, and a batch of other useful and partly factual things to replace it)but Doyle wrote a story in which an interplanetary belt of ether passes accross the earth and knocks all living things senseless, seemingly dead. Marvelous descriptive writing, but a false premise. The ether passes on and everybody comes alive again. So much for sci fi.


Scientific Methodology

Audio? My third book, right along with Doyle and Leakey, has been a splendid manual on the specific designing of a new-generation phono cartridge that came to me from Shure, where the the papers were presented early this year at a seminar (see Audio May, 1978, pg. 32). You'd be amazed how neatly these three volumes complement each other. Shure's exposition has had me really delighted (as has a very different IVC seminar report of the same sort)-for if ever there was clear, well-organized scientific method applied to one highly specific subject, it is here, described on paper for the benefit of both engineers and the intelligent press. We follow step by step, through the background "facts," the balances, contradictions, and tradeoffs, gathered up one by one, neatly isolated for study, then put together step by step, for the solution of this one, single engineering project. (JVC, differently, covers a wide spectrum of projects.)

True, the result of the "hypothesis" is a commercial phono cartridge, the Shure V-15 Type IV, and this is Shure's special thinking, not necessarily 100 per cent acceptable to other good cartridge engineers. But if we understand that proper science and engineering ALWAYS leave room for doubt, for correction and change after argument, for adapation and improvement, thenthese papers make a remarkably fine example of the right way to think things through, in a crazy, impulsive world. Congrats! And I'll be sure to tell Minnie and Maxie all about it.

AUDIO • June 1978

The one alternative to separates: The Yamaha CA-2010 Integrated Amplifier.



The Head Amplifier. Discerning music lovers all over the world are discovering the transparent highs and extended frequency response of the moving coil phono cartridge. While other manufacturers require the addition of an expensive preamp or step-up transformer to boost the low output signal, Yamaha included a special head amplifier in the CA-2010. It's available with the flip of a switch on the front panel. And to help you get the most out of moving magnet cartridges, there's a 3-position phono impedance selector.

The Preamplifier. To assure exact, repeatable bass and treble settings, the controls are precision calibrated in ½dB steps. Dual turnover frequencies for both ranges double the versatility of these accurate tone controls. Completely independent Input and Output Selectors let you record one source while listening to another. And the power meters are easily switched to REC OUT readings in

millivolts, so you can monitor the actual output level to your tape deck for cleaner.

distortion-free recordings.

The Power Amplifier. 120 watts RMS, with no more than 0.03% THD 20Hz to 20,000Hz into eight ohms.

For tighter, cleaner bass response, the amplifier can be switched to DC operation. Class A operation is switchable on the front panel, delivering 30 watts RMS, with no more than 0.005% THD 20Hz to 20,000Hz into eight ohms.

The twin power meters are fast-rise, peak delay—they can track even the briefest of transient bursts. Plus they can respond to levels from 1mW to 316W (into eight ohms). Real Life Rated.™ The specifications of the individual components of the CA-2010 are superior to many separates. Individual specifications alone, however, can't possibly reflect actual in-system performance. That's why Yamaha measures overall performance from phono in to speaker out, rather than at designated points along the signal path. Furthermore, we measure noise and distortion together over a broad output range, rather than individually at the optimum output.

Our Real Life Rated measurement is called Noise-Distortion Clearance Range (NDCR). On the CA-2010, NDCR assures no more than 0.1% combined noise and distortion from 20Hz to 20kHz at any power output from 1/10th watt to full-rated power.

Superb tonality from a musical tradition of technical excellence. The tonal accuracy of our audio components is referenced to the same standards used to evaluate the tonal accuracy of our world-renowned musical instruments. The result is a rich, clear tonality that is unknown elsewhere. You really must hear it.

You really must hear the same resolutely accurate music reproduction available from

all four Yamaha Integrated Amplifiers and four superb tuners. All are made to a single standard of excellence—a standard rooted in a 90-year tradition of

musical perfection.


For a personal audition of the new Yamaha CA-2010, as well as the rest of our complete line of components, just visit your nearest Yamaha Audio Specialty Dealer. If he's not listed in your Yellow Pages, drop us a line.

Audio Division, P.O. Box 6600, Buena Park, CA 90622

REC OUT SELECTOR INPUT MODE **OPERATION**



-96 dB S/N



Since this column is concerned with room acoustics, their effect on sound reproduction, and possible modification of the listening room, it is understandably directed to those who have absolute control of their listening environment. (My utmost sympathies to the rest of you out there, who share your domain with someone who is not enamoured of stereo sound systems. who doesn't like the effect those large speaker enclosures have on the living room decor, and who definitely does not like loud listening levels.)

Let's assume that you have gone through a number of hi-fi systems and have progressed to the point where you now own a very sophisticated system. You're conversant with slew rates and SID and TIM and all that new-16 fangled stuff, and like all dedicated audiophiles, you zealously pursue all manner and means of updating the quality of your system. In essence, you have become a "purist," and any signal-processing device that would sully the quality of your audio signal is an anathema to you.

> Yet the moment you placed your loudspeakers in your listening room, no matter if they were the finest, most expensive units on the market, you created gross distortions of a magnitude far beyond what any processing device would impose on your audio signal. Depending on where you placed the speakers in the room, you would have varying degrees of time-delayed reflections, diffractions, and standing waves which cause ringing modes and all manner of peaks and dips, along with assorted acoustic anomalies. That lovely flat anechoic response of your speaker is now a shambles in the reallife situation of your listening room. What's that? You don't believe me?

> If you were to perform an acoustic analysis of your listening room with such instruments as the UREI Sonipulse, the Shure M615AS, or the new Crown real-time analyzer, you would be shocked to find that you had a pretty ragged curve across the frequency spectrum. You may well find that you had a rising bass characteristic

from 125 Hz down, with 63 Hz up ± 3 dB, 50 Hz perhaps up +6 dB, and 31 Hz up as much as 3 or 4 dB. All this is a major contribution to "boomy" bass response. You might be even more shocked with your high-end response, with progressive attenuation beyond 8 kHz, to the point where 12.5 kHz is down by 8 dB, and 15 kHz might be down as much as 11 or 12 dB (don't get panicky . . . a roll-off starting around 8 kHz is a natural consequence of absorption, diffusion, and progressive high-frequency attenuation with distance). Needless to say, these acoustic curves are considerably influenced by the character of the room . . . whether it has an average mix of reflective and absorptive elements, carpeting, furniture, etc. or is highly absorptive with much drapery, carpeting, and overstuffed furniture ... or is very reflective with a lot of glass area, wood paneling, vinyl or tile floor, and sparse modern furniture upholstered with leather or vinyl. However, assuming an average room, analysis will reveal standing waves which, below 2 kHz, gives rise to audible ringing modes. At higher frequencies the standing waves become so complex and "cluttered" that they have a decreasing effect on sound reproduction. You may not consciously be aware of it, but these modes usually add a reverberant quality to the listening room. Obviously you would like to flatten the acoustic curve in your listening room, and while observing some technical constraints, there are a number of ways this can be accomplished.

Acoustic Analysis

Before remedial measures can be undertaken, the room must be acoustically analyzed, and fortunately for those who do not have access to the aforementioned instruments, there is an inexpensive but excellent alternative. This is the Crown Equalization Test Record, available through Crown dealers as part of the Crown EQ-2 Synergistic Equalizer system, and the dealer is also supposed to have highquality SPL (sound pressure level) meters for rent. By buying the record. renting the meter, and buying a pad of special graph paper, ruled with a range from 20 Hz to 20 kHz, with standard ISO 1/3-octave centers in between, you're in business. The test record has 1-kHz reference levels for right and left channels. In the position in which you normally listen to your system, the SPL meter is referenced to 80 dB. The record then gives a voice announcement, followed by 10 seconds of pink noise of each of the 1/3-octave bands between 20 Hz to 20 kHz, and the graph is marked with the readings obtained from the SPL meter. Done with care, this gives quite an accurate acoustic response curve for your room. There is an extra added advantage in using this method, inasmuch as it incorporates the phono cartridge. RIAA circuitry, etc. in the overall response. There are, of course, a number of excellent pink-noise generators available from the likes of Ivie, UREL and one is built into the Shure analyzer. These must be used with calibrated mikes and do not reflect the phono data

Needless to say, the Crown people. Soundcraftsmen, Shure, etc., all make equalizers, and all the aforementioned analysis is to convince you of the need to buy one. Gadzooks! You can hear the purists screaming a mile away! None of this kind of circuitry for them. say they, mumbling about distortions and phase anomalies, etc. All right. leaving that subject for the moment, what can be done to correct the acoustic deficiencies in the room?

Damping with Fiberglas

The answer is that a new type of fiberglas comes to the rescue Fiberglas 703 is a semi-rigid material, supplied in 2 by 5-foot sheets in 1-, 2-, and 3-inch thicknesses. It is characterized by an almost 91 per cent absorption coefficient from 125 Hz to beyond 4 kHz. The 703 can successfully cope with most of the ringing modes in the room and deaden the room considerably. Of course, for the home listening room, we don't want it

The "better than" equalizer



octave equalizer, 2 channels, 11 bands/channel

Adjustable center frequencies— The Crown EQ-2 is better than a parametric because you can control boost and cut for eleven-bands per channel with adjustable center frequency for all 22 bands. It cures many more room problems.

Simple set-up — The Crown EQ-2 is better than a 1/3-octave graphic because it's simpler to set up, yet provides full-range control. The EQ-2 can also be cascaded to create a 22-band, 1/2 octave mono equalizer.

Unique tone control — The Crown EQ-2 is better than other equalizers because of its unique tone control section. Shelving-type bass and treble controls with selectable hinge points reduce phase shift problems, since low and high frequency problems can be resolved before equalizing begins. This feature also permits quick reshaping of the response

curve for different room populations without altering basic equalization.

Superb specifications— The Crown EQ-2 is "better than" because of a signal-to-noise ratio 90dB below rated output, and THD less than .01% at rated output.

Reliability – It's "better than" because it's Crown. That means reliability, ruggedness, and better value.

New RTA – It's also "better than" because Crown now manufactures a real time analyzer which, used in conjunction with EQ-2, makes the job of equalizing even easier.

To hear the EQ-2 and see the RTA-2-in action, schedule a trip to a nearby Crown dealer. If you can't locate one quickly, write us. We'll tell where they are and send you EQ-2 literature.



1718 W. Mishawaka Road, Elkhart, Indiana 46514

American innovation and technology...since 1951.

to be "anechoically" dead, so ideally, the 703 should be applied in certain measure, and then the room is reanalyzed, and the final amount determined by results. How do you apply it? Here is where "saying what goes" comes into play. The 703 is the usual unattractive yellowish color, and, of course, you have the abrading of the glass fibers to contend with, which can cause physical discomfort such as itching. The problem can be solved by using a light Monks cloth cemented to the rear of the 703 batt without any

loss of absorption. Insulation contractors will have special "spikes" . . . which have a square self-adhesive base and metal spikes of varying length; the spikes are set at intervals on the wall, and the batts of 703 are impaled on the spikes. Be warned . . . if you remove the spikes from painted or papered walls, they will usually remove some of the wall covering. Three-quarter-inch furring strips can also be used to mount the 703, with the plus here of some dead air space behind the batt, which helps absorption. The 703 batts

can be fairly easily cut to various sizes and shapes for appropriate placing on the walls

Where do you put the 703? Every room will be different, of course, but generally on a long wall in a rectangular room, with the opposite wall uncovered, unless the modes and reverberation in the room are quite pronounced. It is usually placed on the wall opposite your speakers, and if you are using a permanent quadraphonic speaker setup, then place it on the facing wall as well. The two-inch thickness is most practical to work with, and as to cost, 10 of the 4 by 5-foot batts are about \$36.00. The 703 does a good job at a reasonable price.

There is another material, much fancier than the 703, and this is called Soundfoam. It is a polyurethane material which comes in 2 by 4-foot panels with self-adhesive backing, and thicknesses up to 1 inch. It is also available in an embossed pattern and in various colors. A special version comes with a layer of lead sandwiched between the foam, which affords a barrier against sound transmission, as well as its absorptive properties. Just the thing to cut down noise between apartments, although bass frequencies will still be transmitted through the floor and the adjacent studs. The Soundfoam is roughly 75 per cent as efficient as the 703, and it costs quite a bit more, but it is an attractive looking material and that may weigh heavily with many people

Owens-Corning Fiberglas 703 can be obtained from most insulation contractors. The Soundfoam is obtainable from Soundcoat Co., 175 Pearl St., Brooklyn, NY 11201, who also make foam wedges for use in the construction of anechoic chambers.

Okay, so we have conquered a good part of the room acoustic problems, but what about the rising bass end and the treble roll-off? The answer has to be an equalizer ... there is just no other way, except elaborate polycylindrical and free-form plywood diffusers and even these are not always the answer. Equalizers are like any other piece of audio equipment you usually get what you pay for. In the graphic types there are the Crown, Klark-Technik, and Soundcraftsmen, and in the parametric type there are units from Technics, Orban, and SAE. All of them and others will correct the bass end. As for the treble, it really should be left in its naturally attenuated state, but if you insist in trying to restore some of the top end, do it quite moderately, remembering that a totally flat top will sound very hard and overbright.

face it.

Reputations are built on performance. That's why Spectro Acoustics is known for excellence in the manufacture of quality electronics. From the introduction of Self Contained Amplifier Modules (SCAMP), gyrator synthesized inductors and the extensive use of IC circuitry to the incredible all new Model 500 Series Power Amplifier, Spectro is dedicated to a line of pure audiophile equipment. Spectro Acoustics is the only hi-fi manufacturer offering a transferrable warranty on parts and labor; the only manufacturer with confidence enough in the rugged and reliable features of its products to offer such a warranty. Truly exceptional hi-fi equipment at surprisingly acceptable prices is yours for the asking. Contact your dealer today or write to Spectro for details on all or part of the following equipment.



Model 500 Power Amplifier



Model 202 Power Amplifier



Model 101 Preamplifier/Equalizer



Model 210 Graphic Equalizer



Model 217 Straight-Line Preamplifier

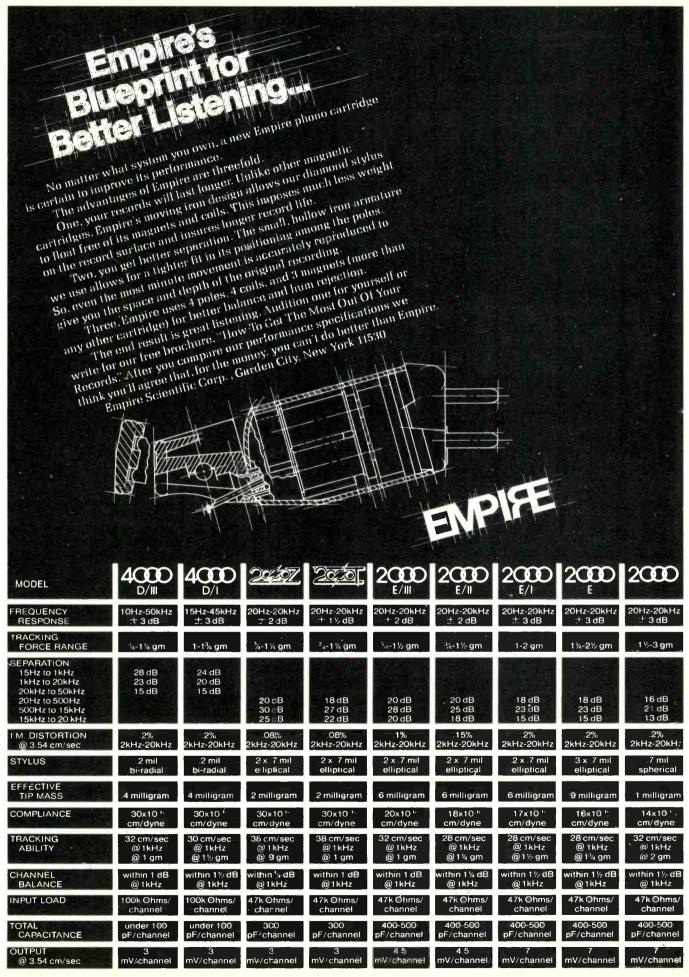
SPECTRO ACOUSTICS


Dept. KC

3200 George Washington Way, Richland, Wa. 99352 / (509) 946-9608 TC ELECTRONICS — Quebec, Canada

INTERNATIONAL: FIMC 30 Greenhill Rd., Westwood, Mass. 02090

AUDIO • June 1978





When we introduced the Sonus Blue cartridge, we were amazed at the speed with which discriminating audiophiles responded to its astounding ability to improve the quality of record reproduction. And we must admit that we've gotten some pretty good reviews in America.

But what really surprised us were the enthusiastic reviews of European audiophile publications.

Hi-Fi Choice (England): "A best buy...must be the Sonus Blue...overall balance of sound quality and laboratory performance is first rate...On listening tests, the Blue ranked number one."

Banc D'Essais—Nouveautes (France): "Listen to the Sonus cartridge... it reproduces even the most complex musical passages with superlative clarity."

Stereolab—Test (Germany): "...The Sonus showed up as very balanced and clean...compared to other outstanding cartridges, it stands up effortlessly! ... Quality level: Without question top class."

We feel more strongly than ever before that the addition of a Sonus cartridge to any fine quality stereo system will result in noticeable sonic improvements. Write for copies of these reviews, further information, plus the name of your local Sonus dealer.

Manufactured in the U.S.A. by: SONIC RESEARCH, INC.,

27 Sugar Hollow Rd., Danbury, Conn. 06810



High Definition Phono Cartridges

Enter No. 51 on Reader Service Card



Speed Measurement

Q. I have a tape recorder with an adjustable capstan motor capable of exact speed, but the problem is how to measure it.—Ed McElroy, Brookline, Mass

A. Dubbings Electronics Co., 1305 S. Strong Ave., Copiague, N.Y. 11726 used to make stroboscopic wheels for measuring tape speed. You might write to them and find out if this device is still available. Some test tapes have timing signals included in them for measuring speed accuracy, so you might inquire about these at your local audio dealer.

Also you might construct your own measuring device by very carefully measuring a given length of tape, say 750 inches, and then measuring how long it takes the machine to run through this prescribed length. According to whether your machine runs through the tape in the exact time, fast, or slow, you can figure its accuracy. For example, the 750-in. tape should take 100 seconds at 71/2 ips, but if the tape runs through in 95 seconds, then the speed is a little over 5 per cent fast; while if it runs through in 105 seconds, then it is a little over 5 per cent slow.

Performance Contradiction

Q. After much reading about tape recorder performance a basic contradiction in the available literature has become apparent. The conflict is one of "controlled bandwidth" vs. "extended response." Many recorders have flat response to 15 kHz at 3¾ ips, yet some manufacturers claim that about 12 kHz is the maximum usable response at 3¾ ips. Can you resolve this apparent contradiction?—Craig Chambers, Scott AFB,

A. Tape recorder performance involves juggling three basic factors, low distortion, extended treble response, and low noise. To maximize any one of these performance aspects requires sacrifices in one or both of the remaining aspects. Furthermore, there is the factor of time which can cause deterioration of the signal on tape with respect to both noise (specifically, print-through) and treble response.

Taking all these factors into account, some of those who have studied the situation carefully have come to the conclusion that in the current state of the art, a reasonably conservative statement is that at 3½ ips optimum performance should not seek flat treble response beyond about 13 or 14 kHz—about the limit of hearing for most adults.

One may get out to 15 kHz or higher at 3¾ ips, but this may not represent the *optimum* combination of low noise, low distortion, and wide treble response. And, it does not mean that the very highest frequencies recorded on the tape will retain their full magnitude some months from now. On the other hand, there has been constant progress in tape formulations so that we find the limits of treble response, without appreciable sacrifice in terms of noise and distortion, are steadily being expanded.

Deck Switching

Q. I would like to purchase a switching mechanism that would allow me to use either of two tape decks while leaving the monitoring function intact and permit dubbing from one tape recorder to the other. Can you advise me if such a unit is available and from whom?

—Emil Aftandilian, Marion, Ill.


A: Inquire at Russound/FMP, Inc., P.O. Box 204, Stratham, N.H. 03885.

Tape Whistle

Q. When recording off FM I have noticed a very weak high-pitched whistle which is audible at 1% and 3% ips, but not at 7½ ips. It sounds like some kind of feedback for if I lower the recording level it disappears.—Stan Schwartz, Storrs, Conn.

A. Most likely the whistle is due to overloading the tape which results in severe harmonic distortion, with the whistle being one of the harmonic products. At 7½ ips you are less likely to obtain such distortion because of less treble emphasis in recording.

If you have a problem or question on tape recording, write to Mr. Herman Burstein at AUDIO, 401 North Broad Street, Philadelphia, Pa. 19108. All letters are answered. Please enclose a stamped, self-addressed envelope.



It's hard to find a \$1,000 tape deck that doesn't use Maxell. Or a \$100 tape deck that shouldn't.

If you spent \$1000 on a tape deck, you'd be concerned with hearing every bit of sound it could produce.

That's why owners of the world's best tape decks use Maxell more than any other brand.

But if you're like most people, you don't own the best tape deck in the world and you're probably not using Maxell. And chances are, you're not hearing every bit of sound your tape deck is capable of producing.

Whatever you spent for your tape deck, it's a waste not to get the most



Maxello C90

out of it. So spend a little more and buy Maxell.

Maxell. You can think of us as expensive tape. Or the cheapest way in the world to get a better sounding system.

Maxell Co-paration of America, 60 Oxford Drive, Moonathie, N. .. 07074



Get your sound off to "an audiophile start" with the G-707 Mk II. It makes a terrific difference; costs only about \$180, and its easy. Your Grace audio specialist has all the reasons. Go to him. He'll welcome you with open arms! Grace arms.

BROUGHT TO YOU BY



.O. DOX 3040/DERREBET, CA/34703

Decrior

Urban Tuner Update

Dear Sir:

In response to your article on "FM Specifications Revisited" (Audio, April, 1978) I think the most important parameters for an FM tuner in an urban environment are front-end dynamic range and adjacent-channel selectivity. Unless these design parameters are considered seriously by the design engineer, the tuner will not be able to receive many of the signals present at its antenna terminals.

I would change the list on page 62 as follows: 1) adjacent-channel selectivity, 2) alternate-channel selectivity, 3) spurious response and image rejection, 4) IM distortion and capture ratio, 5) 50-dB quieting, 6) usable sensitivity, 7) S/N@ 65 dBf, 8) THD @ 65 dBf, 9) frequency response, 10) i.f. rejection, 11) AM suppression and capture ratio, 12) SCA rejection, 13) stereo separation, and 14) subcarrier rejection.

The above list represent my basic thoughts when I designed the MR-78 tuner for McIntosh almost 10 years ago. The validity of the above list can be still shown today when one operates an MR-78 in the city of Hartford, Conn., in which location the MR-78 will pull in clear stereo signals from New York City's three classical music stations (WQXR, WNYC, and WNCN). There are no other tuners on the market that will do this. New York City is either completely inaudible or, at best, just discernible in the splatter from the strong Hartford local signals.

Just consider that the first job of an FM tuner is to pull in stations, then all else follows.

Richard Modaferri Vestal, N.Y.

Horrendous AM

Dear Sir:

Today most AM/FM tuners above \$350.00 have an FM section whose performance is quite comparable with other tuners in the same price range. However, the AM sections of these tuners possess a horrendous array of obscene distortions. This need not be the case, as the McKay-Dymek AM-5 tuner and DA-5 antenna have demonstrated with their high fidelity performance on an AM receiver. With the

imminent FCC approval of stereo AM, manufacturers have a splendid chance to introduce high fidelity AM sections.

Through completely critical reviews of the AM sections of various tuners, Audio Magazine may help this along and, also, help the reader to purchase the best AM and best FM performance at a given price level.

Donald Kerr Turtle Creek, Pa.

Engineering Empathy

Dear Sir:

With an electronic engineering background, I subscribe to Audio Magazine because of the technical emphasis of your publication. I do not subscribe to any of the so-called "underground" magazines because, while I agree that technical measurements do not necessarily predict how a product will sound. I do feel that the measurement process should not be abandoned, it needs to be refined. More research is required to correlate perceived sound quality with technical specifications. In this regard. the series of articles by Richard C. Heyser in Audio is excellent and I applaud his efforts.

As it is with most audiophiles, I suppose, I have an insatiable appetite for the "Equipment Profiles" and would like to see more contributions from Richard C. Heyser, Bascom King, George Pontis, et al. Leonard Feldman's reviews are adequate, although I wish he would place more emphasis on the listening evaluation. I very much appreciate the inclusion of schematic diagrams in the "Equipment Profiles" as I have a personal interest in correlations between the circuit topology and the perceived sound quality.

I also enjoy the construction articles presented in *Audio* and find their number well balanced with the technical articles.

Despite the claims of "noncommercial" audio magazines I, perhaps, naively believe that a "commercial" publication such as *Audio* can present an unbiased reflection of the state of the audio art. And with this reflection, I remain a committed subscriber.

D. Gary Lerude Fairborn, O.

AUDIO • June 1978

The Dahlquist DQ-10. Time...and Time again.

Critics and audiophiles agree — the listening quality of the DQ-1Q is unexcelled. What accounts for its superb performance?

Time

Much credit for its smooth coherence must be given to the precisely matched transient characteristics of the five drivers. And, a good deal has been written about the DQ-10 and its extraordinary solution to the problems of time delay or phase distortion. It is not surprising that other high cuality speaker designers have followed suit in offering their versions of time delay correction.

...and Time Again

The rea "secret" to the unprecedented performance of the DQ-10 lies in Jon Dahlquist's patented method for reducing diffraction, a more audible and destructive form of time distortion. The separate baffle plate on which each driver

is mounted is dimensioned to minimize diffraction in the frequency band in which it operates. Thus, the effect of the sound we hear is that of a driver mounted in free space, without obstructions or surfaces to distort the original sound source.

It can be said that the DQ-10 eliminates inaccurate reproduction caused by time elements — inertial time delay, and diffraction time . delay — distortions that limit the performance of conventional speaker systems.

That's why the more critical listener will select the DQ-10. Time and time again.



Enter No. 15 on Reader Service Card 2

27 Hanse Ave., Freeport, N.Y. 11520



New IHF Amp Standard

Edward J. Foster

As I write this article, the new IHF amplifier standard, designated "Standard Methods of Measurement for Audio Amplifiers, IHF-A-202, 1978," is being distributed to the Institute's membership for ratification. As you read this story, the standard will (I hope) have been approved and will be official.

A technical standard can easily be in committee for three years—longer is not unknown—and it has a truly useful life of perhaps three to five years—less is not unknown. Not that a standard will be replaced every few years—producing one is too formidable for such luxury—but technology changes so quickly that, within a short period, new "distortions" are "discovered" and new methods and specifications begin to appear. The uniformity of measurement and specification method, the raison d'etre of a standard, fades, and the clarity of comparison is obscured.

The IHF's previous amplifier standard was promulgated in 1966; the new one will be dated 1978. In that 12-year period, the audio industry grew from adolescence to relative maturity. The engineering fraternity drifted from the 1966 standard, and many incomparable specifications appeared. The IHF's Standards Committee set up a sub-committee to develop a more modern document, and once the FTC's 1974 "power ruling" became law, it was legally impossible to follow the letter of the 1966 document.

The amplifier standards committee first met in February, 1975, called together by Len Feldman, the IHF's Technical Director and head of all the standards committees. Almost three years later, a draft was approved by the IHF Executive Board and distributed to the membership for ratification. Over most of the period, I was associated with the subcommittee work — for half the time as Chairman.

Our initial hopes that the 1966 document could be revised and edited to bring it into step with the present soon were dashed, and, after struggling for a while with the extant standard, we decided that it would be better to strike out anew. That is what we did, using the 1966 document as a guideline to help to avoid missing something.

Definitions — Total Harmonic Distortion

To assure that everyone will be "talking the same lingo," an extensive section of definitions was first drafted to serve as the bedrock on which the standard rests. I'll take this opportunity to encourage anyone using the standard to study the definitions carefully as some are surprising. For example, total harmonic distortion is now defined in terms of the square root of the sum of the squares of the individual harmonic components, not as the reading of a conventional distortion analyzer, which also includes residual noise as part of "distortion." Now this is defined separately as THD+N, i.e. total harmonic distortion plus noise.

This is an example of the subtle differences in specifications that a redefinition can make. It is not necessary that every branch of electronics subscribe to our definitions; it is necessary that common definitions be used *within* the audio industry.

Why change the definition of THD? Mainly because the old definition was a misnomer including, as it did, the contribution of noise as part of distortion. You have seen curves taken on many amplifiers that indicate a greater "distortion" at reduced power levels than at more advanced power levels. In

We're rather well-known for our expensive amplifiers and tuners.

Now we'd like to be known for our less expensive ones.

When LUX Audio products were introduced to the U.S. in late 1975, we had already played a leading role in Japan electronics for more than five decades. And our audio components had enjoyed an enthusiastic following in Asia and Europe for many years.

Thus, unlike the typical "new" brand, LUX had available a wide array of integrated and power amplifiers, preamplifiers and tuners. Eighteen models in all. Our problem was deciding which to introduce first.

We chose our top of the line power amplifier, the M-6000. Its enthusiastic reception encouraged us to follow with our other state-of-the-art products, such as the L-100 integrated amplifier and the C-1000 preamplifier.

These superb components combined performance, styling and precision in a manner new to the U.S. audiophile. They prompted one audio publication to state: "Almost overnight, the name 'LUX Audio' has earned itself a place of

Luxman T-88V AM/FM stereo tuner. Our least expensive tuner, yet includes FET front end with four-section tuning capacitor. Linear-phase ceramic filters in IF section. Features include FM interstation-noise muting, variable output level control and oscilloscope jacks for viewing multipath distortion, etc. Usable FM sensitivity; 2 microvolts (11.2 dBf) IHF and 2.8 microvolts (14.1 dBf) for 50 dB quieting. Stereo separation: 43 dB at 1,000 Hz. \$345.00

respect in the hi-fi marketplace."

That was fine. Not so fine, however, was our resulting reputation for being very expensive. Thus, many audiophiles were deprived of enjoying LUX quality and performance simply because they were unaware of our less expensive products.

We're now rectifying that. The units shown below are representative of our more moderately priced components. The differences between them and our top models are more a matter of power or flexibility than any variation in quality. You'll see that even our lowest priced units have specifications any manufacturer of fine components would be proud of.

So, if some of the engineering "indulgences" of our top units aren't really necessary to you, you can still enjoy the sonic excellence that distinguishes LUX components... because now you know about our moderate-priced components. Your LUX Audio dealer will be happy to spend as much time as you need helping you to appreciate them.



Luxman L-80V integrated stereo amplifier. 50 watts minimum continuous power per channel, with total harmonic distortion no more than 0.08 per cent, both channels driven simultaneously into 8 ohms, 20 to 20,000 Hz. Frequency response, 10-50,000 Hz, within 1 dB. Phono S/N better than 77 dB (re: 10 mV input). Bass and treble controls each have 3 turnover frequencies; high and low filters each have 2 cut-off frequencies. \$475. (Luxman L-85V, similar except 80 watts per channel, \$765.)

LUX Audio of America, Ltd.

160 Dupont Street, Plainview, New York 11803 • In Canada: White Electronics Development Corp., Ontario

It is generally agreed that higher order harmonics are more disturbing than those of lower order. The standard also provides for the possibility of a "weighted" total harmonic distorition measurement....

the past, no one could tell whether this increase in "distortion" was due to a notch at the crossover (important) or to residual noise (not important insofar as the noise level is specified separately). By eliminating noise from the THD spec, the ambiguity is removed. And now that spectrum analyzers are available that can distinguish between individual distortion components, the new definition is practical as well as correct.

The widespread use of the spectrum analyzer has made it possible to determine other useful distortion parameters. The new standard provides for the specification of individual harmonic percentages, i.e. the percentage of second harmonic distortion, etc. It is generally agreed that harmonics of higher order are more disturbing than are those of lower order. The standard also provides for the possibility of a "weighted" total harmonic distortion measurement (W THD) to take this audibility factor into account. However, we don't yet know enough about the audibility of the various harmonics to standardize a weighting algorithm. Thus, the standard allows any algorithm to be used *provided* that it be made part of the spec.

Providing for the Future

Provisions for future measurements, even if they cannot be standardized now, permeate the 1978 document, as the committee attempted to anticipate future needs and provide sections within the standard that will form the basis of future measurements. It is our hope that IHF-A-202 will be a living document that will allow easier revision. In this way, we hope to keep it current with new technology and to increase its useful life.



In this vein, a definition of transient intermodulation distortion (TIM) is included, although no one method of measurement is specified. Several quasi-standard techniques for determining TIM have been proposed. Each puts a handle on the same physical behavior (or misbehavior) but yields results that are numerically different. Which of the methods yields the most useful results? How does one interpret the figures produced? At present, these questions are not easily answered. At one point, the standard included a specific method for determining TIM. It was, I believe wisely, decided not to incarcerate it in cement. We'd merely cut off future research into this interesting subject.

Intermodulation Distortion

Still on the subject of distortion, two methods are specified for the determination of intermodulation: the old "low-frequency/high-frequency" method that the previous standard endorsed and a new "two-tone" method as well. To distinguish between them, the former is called SMPTE-IM after the Society of Motion Picture and Television Engineers which first standardized it; the second is called IHF-IM.

The SMPTE-IM method determines the degree to which a high-frequency tone is amplitude modulated by a low-fre-

quency signal. The IHF standard specifies that the two frequencies shall be 60 Hz and 7000 Hz, the most commonly used (but not universal) pair for this type of measurement. SMPTE-IM is easily measured with conventional IM analyzers. It provides a convenient means of determining intermodulation as a function of output level. Its Achilles' Heel is that it does not investigate behavior as a function of frequency, hence the desirability of an alternate intermodulation measurement that will do so.

The IHF-IM method also uses two frequencies, but they are to be swept across the audio band at a constant difference in frequency, that is f_2 - f_1 will remain the same as f_1 and f_2 both move up the spectrum. The standard specifies a difference frequency of 1 kHz and that the mean frequency shall be swept from 2500 Hz (the practical lower limit) to the upper rated band edge of the amplifier. All intermodulation products (up to the fifth order) that lie within the audio band (20 Hz to 20 kHz) will be measured and combined to determine the percentage of IHF-IM. Such a measurement establishes intermodulation as a function of frequency, and the measurement can be repeated at various power levels to yield a series of curves of IM vs. frequency with output level as a parameter.

The IHF-IM method is similar to the CCIR-IM method but takes into account more of the higher order products. The IHF-IM method can be extended into the supersonic region and yield information related to transient intermodulation distortion. Either a spectrum analyzer or swept filter can be used to measure IHF-IM.


Whichever way that the intermodulation distortion is measured, the power level to which it refers is defined in terms of the average power level of a sinusoid of equivalent peak-to-peak amplitude. Although this is not the true power level of the two-tone signal, the power scale so defined is compatible with that used in a THD vs. power measurement.

Rated and Reference Characteristics

One source of confusion that the definitions section of the new standard seeks to relieve is the difference between a rated characteristic and a reference characteristic. The easiest way to keep them straight is to associate a rated characteristic with a specification. Ratings are derived from measurements. They are the numbers that the manufacturer claims are representative of the product's performance. A rating is a single value of a characteristic such as power output, distortion, etc. The ratings may be based upon curves (which may also be shown), but they themselves are the single values that represent the "worst-case" conditions.

A reference characteristic specifies the operating conditions under which the rated characteristic is specified. For example, the input-signal level, the output-signal level, the gain setting, etc. are reference characteristics that specify the conditions under which, say, distortion is rated.

The committee had to make two exceptions to this general rule. The "rated bandwidth" means the frequency range over which the performance of an amplifier is rated in other respects, e.g. power output. And the "rated load" of a power amplifier denotes the load impedance into which the amplifier is designed to operate in order to achieve its other ratings. "Reference bandwidth" and "reference load" would have been better terminology, however, the FTC power-out-



25 FACT-FILLED CHAPTERS ARRANGED IN "EASY-TO-FIND" QUESTION AND ANSWER FORM

- · Basic Principles of Sound
- · Acoustics, Studio techniques, and Equipment
- Constant-Speed Devices, Motors, and Generators
- Microphones
- Attenuators
- · Equalizers
- Wave Filters
- · Transformers and Coils
- · Sound Mixers
- VU and Volume Indicator Meters
- · Vacuum Tubes, Transistors, and Diodes
- Audio Amplifiers
- Disc Recording
- Cutting Heads
- · Recording and Reproducing Styli
- Pickups
- · Magnetic Recording
- · Optical Film Recording
- Motion Picture Projection Equipment
- · Loudspeakers, Enclosures, Headphones, and Hearing Aids
- · Power Supplies
- Test Equipment
- Audio-Frequency Measurements
- Installation Techniques
- · General Information, Charts and Tables

CYCLOPEDIA free for 15 days. You'll find cut why it is considered the most compreher sive and authoritative book ever written on the subject. And you'll get a FREE \$3.50 borus book to keep no matter what!

The AUDIO CYCLOPEDIA is literally a onebook audio library. It has long been considered "the bible" by amateur stereo buffs as well as professional technicians. That's why you'll find it in constant use not only in home workshops and at stereo centers, but also in recording studios, broadcast booths and concert halls.

This giant reference book is over 3" thick,

and packed with 1,757 illustrated pages. It eatures 3,645 questions and answers and a 50 page "instant-finc" index for subject dentification. It is truly the big one in audio electronics and it puts all the information you'll ever need right at your fingertips, chapter by chapter.

Send for the AUDIO CYCLOPEDIA today. If you don't agree that it's the most important piece of audio equipment you own. just return it within 15 days. You won't owe a cent. And no matter what you decide, you'll get a free \$3.50 copy of The ABC's of Tape Recording to keep just for mailing the coupon.

FREE-BOOK FREE-TRIAL COUPON



Save postage & handling costs, Full payment enclosed (plus tax where applicable). 15-day return privilege still applies.

Yes, please rush me the AUDIO CYCLOPEDIA (#21455) for my free trial. I understand if not completely satisfied, I may return it within 15 days, and owe nothing. Otherwise, it's mine to keep for only \$39.95 plus postage and handling and local taxes (where applicable).

And, whatever I decide, a copy of "The ABC's of Tape Recording" (valued at \$3.50) is mine free!

Name Address City State Zip



Mail to Audel CT42A 4300 W. 62nd Street Indianapolis, Indiana 46206

A Division of Howard W. Sams & Co., Inc.

Some committee members would have preferred to rate a power amplifier in terms of its voltage and current capabilities into a given load and avoid the "power" nomenclature entirely.

put ruling uses the terminology "rated" and, to comply with the letter of the law, we decided to conform to this unfortunate choice of words.

IHF References

In the past, manufacturers have used a variety of reference points. For example, the signal-to-noise ratio (S/N) of some amplifiers is referenced to the amplifier's rated output level, that is, a S/N of 80 dB meant that the *output*-noise power is 80 decibels below the maximum output level. Other amplifiers carried a rating referenced to a specific *input* voltage level. A S/N of 80 dB in this case means that the *equivalent input-noise* voltage is 80 decibels below the input reference level, say 10 mV for a phono input. Although both signal-to-noise ratios have the same numerical value, they are not comparable, and there is no convenient means of translating one into the other.

The usefulness of signal-to-noise ratio referenced to the amplifier's rated-output capability is further jeopardized by the fact that the actual noise power a given figure indicates depends upon the power-output rating. For example, consider two power amps, one rated at 10 watts, the other at 100 watts. Assume that each has an 80-dB S/N referred to its rated output. The 10-watt amplifier is actually 10 dB quieter than the more powerful amplifier because an output-noise power that is 80 dB below 10 watts is actually 90 dB below 100 watts, the difference between 10 watts and 100 watts being 10 dB.

It would appear that amplifiers whose noise level is referenced to a common input level can have their signal-to-noise ratios compared directly provided that the input reference level for the two measurements is the same. Unfortunately, even this isn't necessarily true. The noise level of some amplifiers is measured with the volume control fully advanced, others are measured with the volume control at a different setting. The resulting figures are incomparable, and there is no way to bring them into line.

Interdependent ratings that result from referencing one specification to another and ratings based upon non-standard test conditions result in specifications that cannot be compared. The consumer is faced with having to juggle numbers and with trying to translate each figure to a common reference point. Sometimes this can be achieved; sometimes it cannot.

One of the most important aspects of IHF-A-202 is its specification of standardized reference levels and standardized control settings. The underlying philosophy of the new standard is to rate an amplifier under conditions that simulate typical use.

Standard Test Conditions

The second section of the standard specifies the test conditions under which the amplifier is to be operated. Standardized input and output reference levels have been established. So have control settings. The input reference levels are 0.5 volt for a line input (AUX, Tape, Tuner, etc.), 5 millivolts (at 1 kHz) for moving-magnet or similar type phono cartridges, and 500 microvolts (also at 1 kHz) for moving-coil-cartridge inputs. These levels are typical of normal listening conditions. In practice, and on a dynamic basis, the input-signal level may be higher or lower depending upon the instantaneous level of the music.

The output reference levels are 1 watt for a power amplifier and 0.5 volt for a preamplifier—again, roughly the average operating conditions in the home. For the majority of the tests, all tone controls, filters, etc. are defeated (if possible) or they are set to their nominally flat positions. Gain controls are set so that an input of reference level produces an output of reference level.

These reference levels assure that each amplifier is tested under identical operating conditions, regardless of its maximum available gain or its power-output capability. An exception is made for an independent power amplifier. Many do not have a gain control, and it was thought best to test them all under conditions of maximum gain. Most power amplifiers have pretty much the same gain in any event.



Section 2 also standardizes a preamplifier output-load impedance—10,000 ohms in parallel with 1000 pF. The new preamp output-load impedance represents the approximate worst-case conditions when in use and is much lower in value than that specified in the 1966 standard. A power amplifier is tested with the manufacturer's "rated" load, but an IHF reference-load impedance is specified as 8 ohms nonetheless.

For the first time, standardized input termination impedances are specified—a resistor of 1000 ohms for each line and moving-magnet phono input and 100 ohms for moving-coil phono inputs. No longer will amplifiers be rated under zero source impedance (ideal) conditions. Finally, section 2 specifies the characteristics and the accuracy of the test equipment to be used.

Section 3 — The Meat of the Standard

The third section details the tests that are to be performed on a single-channel amplifier. It also specifies how a rating is to be derived from the test results. Each subsection of 3.0 outlines the deviations from standard test conditions that are required for the test to be performed properly. By FTC dictate, the first and foremost spec for a power amplifier is the continuous average power output rating (sometimes mislabeled "RMS Power.")

Section 3.1 relates to this rating and is in compliance with the FTC ruling as currently interpreted. Enough has been written about this ruling to eliminate the need for repeating it here. The only deviation from the standard test conditions is in the setting of the gain control. For practical reasons, it is adjusted for an extra 12 dB of gain.

Two other points should be noted. For the purposes of the standard, power is defined in terms of a voltage measurement—as the square of the voltage divided by the load impedance. As long as the signal is sinusoidal, and the output and load impedance purely resistive, the figure so calculated is indeed the power in watts. When the impedances are partially or totally reactive, or when the signal being measured is not sinusoidal (for example, residual noise), the calculation from a voltage measurement (with the type of voltmeter specified in the standard) does not yield "true" power.

DM7-the new B&W Loudspeaker you're going to forget

(as soon as the music starts)

Accurate re-creation of original sound takes a significant step forward with the arrival of B&W's DM7.

DM7 is an entirely new, compact, 3-unit system and the first of a new family to emerge from our computer aided research programme. Already informed opinion has commented on the accuracy of stereo location and how the sound no longer seems to emanate from the loudspeakers.

New drive units employ completely new technology to achieve incredibly low distortion levels for a system of only 40 litres – less than 1% 3rd harmonic distortion from 40Hz to 200Hz and less than 0.5% above that frequency. The high frequency unit with its unique spheroid shape offers excellent transient response plus high power handling capability, with frequency response extending almost completely linearly to beyond audibility

The bass/mid range unit uses new, high temperature materials for both the voice coils and rear suspension to give increased power handling.

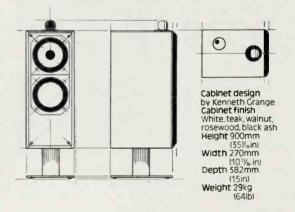


New standards in linear amplitude response are achieved by the new DM7 giving not only more accurate monitoring quality, but also greatly improved definition, transient response and stereo location. Drive units are stepped and arranged vertically in line to minimise time delay distortion, giving improved 'front to back' (depth) information, and to maintain horizontal response with almost perfect linearity over a 40° arc. But most impressive is the coherence of the difficult vertical dispersion – to such a high order that a seated position anywhere within a 10° vertical window shows a variation of little more than 1dB

Contour weighting control – another new feature of the DM7 gives frequency weightings (not usually obtainable from amplifier tone controls) to compensate for differing quality of programme source and to accommodate widely varying room acoustics.

Unique enclosure design of the DM7 allows smooth defraction with freedom from standing waves and cabinet colouration. Walls are of laminated construction to 25mm thickness which, together with internal bracing, produces an acoustical performance superior to 50mm reinforced concrete! The front baffle and grille assembly are moulded from polystyrene structural foam.

Hear the B&W DM7. You may well agree that this is the finest small speaker in the world today.



B&W Loudspeakers

Anglo-American Audio Co., Inc. P.O. Box 653 • Buffalo, N.Y. 14240 U.S.A. Since our sensation of relative loudness is approximately logarithmic, dBW-based ratings correspond more closely to how "loud" the sound is.


Nonetheless, we have defined it as such—the reason being that this is, in fact, the way measurements are made. By acknowledging this point in the definitions, we assure that everyone is talking the same language even if it is questionable theoretically. Some committee members (myself included) would have preferred to rate a power amplifier in terms of its voltage and current capabilities into a given load and to avoid the "power" nomenclature entirely. However, the consumer is so used to the concept of power that such a radical change was felt to be unwise. Besides, the FTC ruling is based upon a power measurement.

In the definitions section, provision is made for an alternate logarithmic power scale based upon the decibel; 0 dBW is defined as the equivalent of 1 watt, and, from that reference point, all other power levels can be calculated in the customary manner. A 10-watt power level is equivalent to 10 dBW, a 20-watt level to 13 dBW, a 100-watt level to 20 dBW, etc. Since our sensation of relative loudness is approximately logarithmic, dBW-based ratings correspond more closely to how "loud" the sound is.

Dynamic Headroom

The 1966 standard provided for a "music power" rating that indicated the power level that an amplifier was capable of supplying for a short period of time. Two methods of measurement were specified. One required that the amplifier's power supply be disconnected and replaced by a regulated laboratory supply. Then the continuous power capability (at rated distortion) would be measured. The second method used a modified tone burst and required that the distortion be measured "on the fly" so to speak. The burst power capability (without exceeding rated distortion) would then be measured. The lower of the two power figures would be the "music power rating."

The measurement fell into disuse for a variety of reasons. Measurement of small percentages of distortion on a dynamic basis is problematic at best, and replacing the amplifier's power supply with a laboratory supply is often not feasible. Furthermore, a few quasi-high-fidelity manufacturers took advantage of the technique to advertise a hyped "IHF" power in watts and ignored the continuous power altogether.



Nonetheless, the concept of measuring the power capability of an amplifier under pulsed conditions is a good one. Music is composed of series of transients. The average power content of a program is usually quite small, but, on occasion, large bursts of power are required. An amplifier that has the reserve capacity to provide this power will be capable of the same level of reproduction (on a given speaker) as an amplifier of greater continuous power capability but no greater reserve.

Thus, the committee felt it important to indicate the reserve capacity of an amplifier. We did not want to specify it in watts and risk the same two-power-rating confusion of the

past. The solution that we came up with is called the dynamic headroom rating. This rating expresses the number of decibels by which the short-term power capability exceeds the continuous power rating. A dynamic headroom rating of 3 dB means that the amplifier can supply twice the power on a burst basis than it can provide continuously. A dynamic headroom of 0 dB indicates that the power supply is well regulated but that, as far as music is concerned, no greater power is available for peaks than for continuous sine waves.

The signal chosen to simulate music consists of a 1-kHz sinusoid that increases in level by 20 dB for a period of 20 milliseconds. The burst is repeated twice a second. Recent research indicates that few musical peaks exceed 20 milliseconds in duration and that they occur much less frequently than twice a second. The repetition rate was chosen for convenience of measurement and represents a somewhat more stringent requirement than music demands. Rather than attempt to measure distortion on a dynamic basis, the standard calls for the determination of the burst-power capability at the clipping point of the amplifier (by means of visual observation of the signal on an oscilloscope). Today's amplifiers enter the clipping region very abruptly, and the difference in power capability as measured at some arbitrary percentage of distortion and that at clipping is negligible. A similar measurement is specified for the clipping power headroom rating. The difference between the two is that clipping power headroom is measured with a continuous sinusoidal input rather than with the burst.

The maximum voltage output of a preamplifier, or, for that matter, any set of line-output terminals, is defined as the output voltage at which the THD reaches 1 per cent. Standard loading is used, of course, but, for practical considerations, the gain is increased by 12 dB over that specified by the standard test conditions. The 1 per cent-THD point probably corresponds to the onset of clipping, and the THD under normal operating conditions will be much less. For that reason, THD is specified separately at 2.0-volt output level, i.e. with a standard input level and 12-dB additional gain. There is no reason to measure preamps with a tone burst since it is most unusual for their maximum output capability to be any greater on a dynamic basis than on a continuous basis.

The maximum input signal level indicates the point at which the *input* circuitry overloads. The new standard specifies that the rating shall be the *minimum* input overload level anywhere within the rated bandwidth. The input level at which a phono preamp overloads varies with frequency because of the equalization curve employed. The new standard takes this into account by requiring that the maximum input signal rating be given on the basis of the *equivalent* 1-kHz overload point, after adjusting the measurements for the effect of the equalization.

Sensitivity and Signal-to-Noise Ratio

The sensitivity and S/N of an amplifier rated in accordance with the new standard are likely to be quite different from those published in the past. As indicated previously, the thrust of the new standard is to eliminate interdependency between ratings by referencing to standard output levels (0.5 volts and 1 watt). The new sensitivity rating is the input voltage level required to achieve the reference output level with the gain control set at its position of maximum gain. The

THE INSIDE STORY ON HOW AKAI MAKES RECORDED HISTORY.

GX-650D Reel Capacity: Up to 101/2" reel; Tape Speed: 15, 7½ and 3¾ ips (\pm 0.5%); Wow/Flutter: Less than 0.04% RMS at 15 ips; Frequency Response: 30 Hz to 30,000 Hz $(\pm 3 \text{ dB})$ at 15 ips; Distortion: Less than 0.4% at 15 and 71/2 ips (1,000 Hz "O" VU); Signal-to-Noise Ratio: Better than 58 dB (measured via tape with peak recording level of +6 VU); Heads: (3) one GX Playback, one GX Recording and one Erase Head; Motors: (3) one AC Servo Motor for capstan drive; two Eddy Current Motors for reel drive.

GX-270D Reel Capacity: Up to 7" reel; Tape Speed: 7½ and $3\frac{3}{4}$ ips ($\pm 0.7\%$); Wow/ Flutter: Less than 0.06% RMS at 7½ ips; Frequency Response: $30 \text{ Hz to } 23,000 \text{ Hz } (\pm 3 \text{ dB})$ at 71/2 ips; Distortion: Less than 1% (1,000 Hz "O" VU); Signalto-Noise Ratio: Better than 60 dB (measured via tape with peak recording level of +6 VU); Heads: (3) one GX Forward Playback, one GX Reverse Playback, one combination GX Recording/Erase Head; Motors: (3) one AC Servo Motor for capstan drive, two Eddy Current Motors for reel drive.

4000DS Mk II Reel

Capacity: Up to 7" reel; Tape Speed: 7½ and 3¾ ips (± 2%); Wow/Flutter: Less than 0.12% WRMS at 7½ ips; Frequency Response: 30 Hz to 23,000 Hz (± 3 dB) at 7½ ips; Distortion: Less than 1% (1,000 Hz "O" VU); Signal-to-Noise Ratio: Better than 56 dB (measured via tape with peak recording level of +6 VU); Heads: (3) One 1-micron gap Playback head, one Recording head, one Erase head; Motor: 4-pole induction motor.



THE BEST-SELLING REEL-TO-REEL DECKS SINCE THE BEGINNING OF RECORDED HISTORY.

From the beginning, the name AKAI has been synonymous with some of the most significant discoveries in the audio recording field.

First, AKAI led the industry with the electronics and technology required to produce the very finest motors, the heart of a tape recorder. Another advancement was the exclusive AKAI glass and crystal ferrite (GX) head—it remains totally unsurpassed for optimum sound and wearability—guaranteed for 150,000 hours, the equivalent of playing 24 hours a day for 17½ years.

Today, AKAI continues to make one of the broadest lines of two and four channel reel-to-reel decks. And our 20+ years in the business go into

sellers. From the high performance GX-650D loaded with features, to the mid-priced GX-270D with reverse record and playback, to the hottest-selling 4000DS Mk II. For multi-track recording, the Quadra-Sync® GX-630DSS is also available.

See your AKAI dealer today, because no matter which of the 11 AKAI decks you choose, you'll be getting the best there is into your system. As well as the best value for your money; something mummy always said to look for.

AKAI

You never heard it so good.



ART COLLECTORS:

For an 18" x 24" reproduction of this Charles Bragg etching suitable for framing, send \$2 to AKAI, Dept. A, P.O. Box 6010, Compton, CA 90224, ATTN: Tut.

The Dynamic Headroom rating expresses the number of decibels by which the short-term power capability exceeds the continuous power rating.

new sensitivity figures will appear to be much lower, i.e. the amplifier will appear to be more sensitive, than in the past since heretofore "sensitivity" denoted the input voltage required to reach rated, rather than reference, output. To determine the input voltage necessary to reach full or rated output, the consumer will have to multiply the new sensitivity figure by the factor with which the amplifier's rated output exceeds the reference output. In essence, the "new" sensitivity figures reveal the maximum gain of the amplifier, unconfused by its rated-output level. For that reason, we felt that the new approach will be beneficial in the long run.

Signal-to-noise ratios will also be numerically different for they too will be referred to a standard level rather than to the rated-output level. The importance of this was explained under the section "IHF References." Suffice it to say that the IHF signal-to-noise rating will be based upon an A-weighted noise measurement rather than an unweighted measurement. And, be it noted that weighting is not a subterfuge to make the numbers "look better." It is an honest attempt at making the numbers reflect the audibility of noise so that the amplifier with the better S/N ratio will indeed sound quieter in practice. After considering many different weighting curves, the "A" was chosen as being reasonably accurate and well established in the mind of the consumer. Provision is also made for weighting in accordance with the so-called CCIR/ARM method.

Furthermore, the S/N rating called for in the new standard is based upon a terminated rather than upon a shorted input. The terminations are as specified before except that moving-magnet phono inputs will be terminated with an R-L-C circuit that simulates the source impedance of fixed-coil cartridges.

Frequency Response and Filters

There are two major changes in frequency-response rating. The new ratings will indicate the response with the gain control set in accordance with the standard test conditions, not with it set for maximum gain as was customary. Thus, the rating will reflect the response under typical conditions of use rather than under artificial ones. For many amplifiers, there may be no difference at all. However, some amplifiers do not exhibit quite so good a high-frequency response with the volume turned down as they do with it at maximum. This is reflected in the new rating.

The second change is one of clarification. The frequency response will be given as the plus and minus decibel error in gain referenced to a 1-kHz signal. Thus, an amplifier that is flat through the midband and down 3 dB at 10 Hz and 100 kHz will be specified as ± 0 dB, ± 0 dB, 10 Hz to 100 kHz rather than as $\pm 1\frac{1}{2}$ dB over that range. Many manufacturers do this now; some do not. Clarification was in order. The frequency response rating of an equalized phono preamp will be the plus and minus decibel error in equalization referenced to 1 kHz.

The cutoff frequency rating of a filter is now clearly specified as that frequency at which the gain is reduced by 3 dB. The slope rating is the asymptotic limit of the response vs. frequency curve in dB octave.

Input and Output Impedance and Damping Factor

Most high-fidelity amplifiers are not designed to operate under "matched-impedance" conditions. As long as the input

impedance of a subsequent device is much greater than the output impedance of the preceeding equipment, the two will normally be compatible in this regard. The major exception to this generalization regards phono-input circuitry—especially that designed to work with fixed-coil cartridges. The majority of these phono cartridges are designed for optimum performance into a specific load. The typical load is that presented by a 47-kilohm resistor in parallel with a specific value of capacitance, typically between 200 pF and 450 pF.

The new standard acknowledges the importance of proper phono-cartridge matching by requiring that the input impedance be measured at a variety of frequencies. If the input impedance can be accurately modeled by a parallel combination of resistance and capacitance, then the R and C values will be given as the input impedance rating.

If, as sometimes happens, the input impedance is too complex to be modeled with a parallel R-C combination, then the magnitude of the impedance at 1 kHz (in ohms) will be given as the rating. The astute consumer should look for a resistor-capacitor-type rating of phono-input impedance, for this indicates a "classic" input circuit that will provide the proper termination for a cartridge (assuming, of course, that the resistor and capacitor values are appropriate or can be made to be appropriate for the cartridge in use).

The output impedance of an amplifier will now be measured with a standardized signal-current flow through the load. The current specified approximates that in typical operation. The damping factor of a power amplifier is, of course, related to its output impedance and, by definition in the new standard, is 8 ohms divided by the output impedance.

Provision is made for two damping factor ratings. The wideband damping factor rating is the *minimum* damping factor over the rated bandwidth of the amplifier. The low-frequency damping factor is that measured at a frequency of 50 Hz—the typical resonant point of dynamic loudspeakers. (Past practice called for the damping factor to be measured at 1 kHz.)

Transient Specifications

The majority of an amplifier's ratings are based upon measurements taken under steady-state, sinusoidal-signal conditions. (The one exception that was already mentioned is the dynamic headroom rating.) In real life, a high-fidelity amplifier seldom operates that way, music being basically transient in nature. Several new measurement methods have been incorporated into the standard to determine the transient performance of an amplifier.

On occasion, an amplifier may be driven into clipping by a high-level transient. How quickly it recovers can be important in establishing the sound quality. If the amplifier recovers instantaneously after a brief overload, its misbehavior is less apparent than if it introduces a low-frequency perturbation after the overload or if it "blocks" for some period of time.

The transient-overload recovery time rating is a measure of such behavior. The test signal simulates music and is the same as that used to determine dynamic headroom, i.e. a 1-kHz signal that, for 20 milliseconds out of every ½ second, increases in level by 20 dB. For the overload test, the input level is adjusted so that the amplifier is driven 10 dB into

35

the (w)hole story

For years, SAE has been producing "state-of-the-art" separate components that offer value, quality and performance. That experience has now been applied to a line of integrated amplifiers. But what's the hole for? The answer is, ultimate performance!

Unlike others, our integrateds are identical to our separates with the same designs and component parts already proven in SAE preamps and amps. But that's not all - in each of our integrateds the preamp and amp section is entirely separated (even the power supply!). The preamp section, which is identical to our 2900 (or 3000, depending on the model) has its inputs and outputs near the front (hence the need for the hole), while the amp section (2200 or 3100) is at the rear. The only common parts are the chassis and the power switch. This unusual "U" shape design provides isolation of low and high level circuits, while retaining easy access to inputs and outputs (now only 3.5" behind the front panel).


These new units are so unique we don't consider them integrateds. Instead, we call them preamp/amps. They meet all the goals of an ideal integrated; (1) Convenience of an integrated design; (2) Excellent value due to reduced packaging costs; 3) The performance of separate components.

No matter which of SAE's preamp/amps you choosethe 2922 with parametric EQ and 100 watts* per channel, 3022 with tone controls and 100 watts* per channel or the 3031 with tone controls and 50 watts* per channel, you are assured of SAE performance, quality and value. The preamp/amps are truly integrated separates. And that's the whole story.

*Per FTC Rating @ 8 ohms

For Complete Information Write:





2922 Pre-amp/Amp

Sony quality that speaks for itself.



The TC-K7 II front-loading cassette deck is its own best spokesman.

Switch it on, and that disciplined Sony engineering will come through loud and clear.

And no wonder. Sony's been making tape recorders for 30 years. And today, we're still pushing back the frontiers. The K7 II shows how.

Its transport mechanism s a DC servo-controlled motor, with a frequency generator. It emits a signal which is relayed to electronic circuitry that locks in the tape movement exactly.

Our heads are ferrite-andferrite. And they're Sony's own formula—we don't buy them, we use our heads and make them.

You'll also find a direct-ccupled head-playback amplifier. This means we've eliminated the midclemar—the coupling capacitor—from the signal path. You get your sound direct, with minimum distortion.

Another reason the K7 II is the logical choice: our logic controlled feathertouch push-buttons actually go from fast-forward, to rewind, to play, without going through the stop position.

The K7 II also speaks for itself with Dolby Noise Reduction System.™ Large, profess onally calibrated VU meters. Three LED's for peak level indication.

There's also bias and equalization switches for standard, Ferri-Chrome and Chromium Dioxide tapes. In fact, with nine possible combinations, any tape possibility of the future can be accommodated.

So if you're intrigued by quality that speaks for itself, get down to your Sony dealer and check this new cassette deck.

Before they're all spoken for.

Sony quality that doesn't speak at all.



But it won't be silent for long. Because the moment you record on one of our blank tapes, that quality will make itself heard.

Witness our Ferri-Chrome cassette.

Everybody knows that ferric-oxide tapes are ideal for reproducing the low frecuencies. And that chromium diox.de is ideal for the high frequencies.

As usual, Sony wouldn't settle for anything but the best of both.

And as usual, Sony's engineers solved the problem. With a process that allows a coating of chromium dioxide to be applied over a coating of ferric-oxide.

Our two coats are leaving other brands of tape out in the cod. Because Ferri-Chrome boasts shockingly low distortion and startling dynamic range.

Sony is this advanced because we make more than tape. We make tape heads and tape recorders, too. (No other consumer company is that involved.) Because we know where tape winds up, we're better able to design and produce it.

Of course, in addition to Ferri-Chrome, Sony makes a complete line: Chrome Hi-Fidelity, Lcw Noise, Elcaset and Microcassette.

Sony's been making tape for 30 years.

So when it comes to answering the tough questions about the manufacture of tape, no one fills in the blanks like Sony.

convolved.)
tape
le to

1978 Sony Corporation of America. 9 West. 57th Street, New York, NY 10019

Enter No. 52 on Reader Service Card

To determine the voltage necessary to reach full or rated output, the consumer will have to multiply the new sensitivity figure by the factor with which the amplifier's rated output exceeds the reference output.

overload by the burst. The time taken by the amplifier to recover is measured and constitutes the rating.

Some manufacturers have been specifying the slew rate and rise time of their products. There are a variety of ways to make such measurements, and there is usually no assurance that the amplifier is behaving in a linear fashion as the measurement is being made. Furthermore, the data presented is interdependent with the amplifier's output rating in that a more powerful amplifier needs to slew faster than a less

The slew factor is actually a measure of the highest frequency that can be applied at the input terminals of an amplifier and be reproduced at the ouput with no greater than 1 per cent THD. That frequency, divided by 20 kHz, is defined as the slew factor. The input level is first adjusted to yield the rated output at a frequency of 1 kHz and is maintained at that level throughout the test.

An amplifier that incorporates an input low-pass filter to prevent TIM will have a very high slew factor, since the highfrequency THD may never exceed 1 per cent. The effect of such a filter would have been indicated in the frequencyresponse rating, and, properly, it should not appear in the slew factor rating as well. If the slew rate or rise time had been measured directly, the effect of such a filter would be to degrade the rating even though the filter was designed into the amplifier specifically to avoid TIM problems. Many observers correlate a low slew rate, or a slow rise time, with high TIM. But, this is not necessarily the case. It depends upon what is causing the lower slew rate or the slower rise time - a low-pass filter designed to avoid TIM or a basic limitation in high-frequency power capability. The difficulty of interpreting a slew-rate or rise-time spec was precisely what the committee intended to avoid in establishing the slew factor rating.

TABLE I - PRIMARY SPECIFICATIONS.

Power Amplifiers:

Continuous Average Power

Output*

Dynamic Headroom Frequency Response

Sensitivity A-weighted S/N

Preamplifiers:

Frequency Response

Maximum Voltage Output

Total Harmonic Distortion

Sensitivity
A-weighted S/N

Maximum Input Signal

Input Impedance

Integrated Amplifiers:

Continuous Average Power

Output*

Dynamic Headroom Frequency Response

Sensitivity

A-weighted S/N
Maximum Input Sign

Maximum Input Signal Input Impedance

*—The continuous average power output rating includes the rated bandwidth, the rated load impedance, and the total harmonic tortion.

Power amplifiers are customarily measured with a purely

resistive load, and the FTC ruling is based upon such measurements. Yet, typical loudspeakers present a partially reactive load to the amplifier. Since the current through a reactive load is not in phase with the voltage across it, the operating conditions experienced by the amplifier's output circuitry are quite different in real life from what they are on the test bench. With a real loudspeaker, the amplifier's output-protective circuitry may be triggered at a substantially lower power level than it would be with a resistive load. In such a

case, the "practical" power-output capability is less than that given by the standard ratings.

Real-Life Loads

The reactive-load rating indicates the relative power capability of the amplifier when driving a dynamic loud-speaker compared to the amp's capability when driving a resistive load. Most protective-circuitry problems crop up only in the low-frequency region about the speaker's primary resonance. The standard specifies a load that simulates the impedance of a loudspeaker in that region. This reactive load was synthesized to represent the average impedance characteristics of some 20 commercial loudspeakers. It has a resonant frequency of about 50 Hz, an impedance at resonance of approximately 24 ohms and worst-case phase angles of $\pm 39\,\mathrm{degrees}$ at 40 Hz and 63 Hz.

powerful amplifier in order to provide its full rated-output capability under dynamic conditions. After considering several possible methods of measurement, some of which appeared in intermediate drafts, the committee decided upon a new slew factor measurement which would yield the requisite information, under linear operating conditions, and be independent of the output rating of the device.

TABLE II — SECONDARY DISCLOSURES.

Clipping Headroom
Output Impedance
Wideband Damping Factor
Low-Frequency Damping Factor
CCIR/ARM Signal-to-Noise Ratio
Tone-Control Response
Filter Cutoff Frequency

Filter Slope
Crosstalk
A-weighted Crosstalk
CCIR/ARM Crosstalk
SMPTE Intermodulation Distortion
IHF Intermodulation Distortion
Transient-Overload Recovery Time

Slew Factor
Reactive Load
Capacitive Load
Separation
Difference of Frequency Response
Gain-Tracking Error
Tone-Control Tracking Error

These Two Speakers Made ADS Famous.





Have you heard the others?

On the left is a little jewel, our ADS 200: the original miniature loudspeaker and the world's first to render true high fidelity in a precision package small enough to fit in the palm of your hand. All national and international reviews acclaimed the ADS 200 for unsurpassed musicality, clarity, and acoustic efficiency.

Our ADS 910, to the right, was designed to be a classical studio monitor combining maximum versatility with options such as internal bi-amplification, crossover response contouring, and power meters: state-of-the-art refinements which in our opinion should not be reserved exclusively for tonmeisters and recording engineers. If you personally put a premium on ultimate music reproduction, the ADS 910 provides the standard for years to come in the science/art of faithful monitoring at a fair price.

Once you understand that our mini ADS 200 and professional model 910 are both built to the same criteria – absolute neutrality and the proverbial ADS clarity – then the design philosophy for our entire line of ADS loud-speakers becomes evident: except for progressive maximum loudness and depth in the lowest bass, all ADS speakers sound the same. Or rather, they don't sound at all! This is the famous "Invisible Sound" of ADS – a flawless linearity and cleanness of sound that lets the speakers disappear, leaving only the music.

Which of our eight speaker sizes is right for you? Your choice will depend on several factors: the kind of music you like, how loudly you like to play it; the size and liveness of your room; and how much you can afford to spend. One factor will not influence your choice:

you will hear no variation in the quality of sound from the smallest to the largest ADS speakers. No other line of speakers is so free of individual speaker personalities. STEREO REVIEW says of the medium size ADS 81O, for example, "... one of the very few speakers we have tested in the past ten years or so that was so accurate that we could not distinguish its sound from the original in a side-by-side comparison."

Interested in finding out more about ADS loudspeakers? Send us the coupon below for informative data sheets and complete test reports. Better yet, conduct your own critical A/B comparison at a local selected ADS

dealer. Hear the ADS 200 or the 910. Listen to the others. Then pick the model that is perfect for you.













ADS manufactures a complete line of loudspeaker systems, active and possive, for home, mobile and studio applications, priced between opproximately \$100 and \$1000.



For more information on A	AM6
□ ADS Miniature Speakers	☐ ADS Car Systems
☐ ADS Speakers for the Ho	me 🗆 ADS Studio Monitor
Send this coupon to	

ADS, Analog & Digital Systems, Inc. One Progress Way, Wilmington, MA 01887

NAME

STREET

CITY

STATE

ZIP

A reactive-load rating of 0 dB means that the amplifier is capable of supplying its advertised "power" into a typical loudspeaker. A negative reactive-load rating indicates that the level available to a typical dynamic loudspeaker is less than the advertised figure by that number of decibels.

The capacitive-load rating is given in terms of the range of values of capacitance that can be connected to the output terminals, in parallel with the rated ouput-load impedance, without evidence of instability or any change of ratings in excess of 10 per cent.

Multi-Channel Amplifiers

40

Section 4 of the standard deals with multi-channel, i.e. stereo or quadraphonic, amplifiers. Essentially, it states that a multi-channel amplifier is rated in the same manner as is a single-channel amplifier, except that all channels are to be driven simultaneously when the measurements are made.

It also specifies a separation rating as the minimum value of channel separation, i.e. left-to-right signal leakage (in dB) at any frequency between 100 Hz and 10 kHz. Crosstalk between various inputs of the same channel, e.g. between the phono and tape inputs, etc., is measured and specified in a similar manner on a single-channel basis as outlined in section 3. A weighted-crosstalk measurement is also provided. It uses band-limited pink noise as the signal source, and the same weighting curve as is used for noise measurement. Note the difference between channel separation and crosstalk between inputs of the same channel.

Also included in the multi-channel-amplifier section are measurements of the difference in the frequency response of the various channels, the gain-tracking error, i.e. unbalance in the relative gain of the various channels as the volume control is changed, and a tone-control tracking error rating that accomplishes the same purpose for these controls.

Primary and Secondary Ratings

IHF-A-202 details the method of measurement for many different ratings. All are not equally important nor do all apply to a specific type of amplifier. Some of them are preamplifier measurements. Some are power amplifier measurements. Some pertain to both. A list of the *primary* ratings, those that must be specified in order to claim an "IHF Specification," are listed in Table I for the three main categories of amplifiers. (The standard, by the way, applies equally to the amplifier section of a receiver, tuner/preamp, or self-powered loud-speaker.) All of the other ratings are part of the secondary disclosures listed in Table II. Many of these, we hope, will also be used by the industry.

Acknowledgments

The effort to produce the new standard was a long and arduous one. The task could not have been accomplished without the active efforts of the many committee members and without the support of the IHF. I'd like to take this opportunity to thank them on my own behalf for their diligence and unswerving dedication to the task. And I suspect that they would like to join me in the hope that the document that was produced will faithfully serve its purpose now and will serve to encourage future research and advancement in this industry.

IHF-A-202 is available from the Institute of High Fidelity, 489 Fifth Avenue, New York, NY 10017 for \$7.50.

In the final analysis...

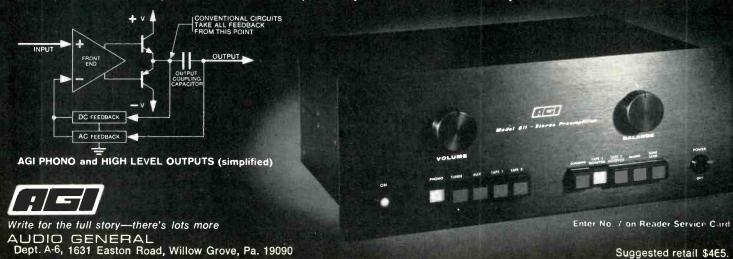
You can't take preamp compatibility for granted. The final stages can make the difference—both in versatility and in over-all sound quality.


It's specs may look great, but in your system a preamp may lose bass. The reason—an output coupling capacitor that is too small for its load. Mylar capacitors, which are used by some manufacturers because of their excellent electrical characteristics, unfortunately are very limited in size. Connect them to some power amplifiers, and you'll wonder where the bass went. The alternative is electrolytics. Their high capacitance maintains the low end, but their complex changing impedance characteristics degrade fidelity.

AGI's elegantly simple solution uses an electrolytic coupler, but puts it within a separate AC feedback loop, thereby reducing any capacitor distortion thousands of times. In addition, normal external circuit loading can't affect the performance. That's because our AC feedback loop maintains flat and accurate response at the true output of the amplifier, not at a point one step removed.

And to make sure we have the current to cleanly drive any load, our outputs are low impedance push-pull followers. There's even enough power to drive multiple tape recorders and amplifiers simultaneously. AGI's power gain stage and dual feedback system, used in both our phono and high level amplifiers, are your assurance of perfect compatibility with whatever equipment you choose.

Make the final analysis. You won't want to settle for less.





When what's built-in is not enough.

Still hearing some "SSSSSSS," even though you're using good tape and the noise reduction system in your deck? Don't blame the tape. Chances are, that noise reduction system doesn't have what it takes to give you totally noise-free recordings.

The answer: a dbx II tape noise reduction unit. All of our models give you 30 dB of noise reduction at all frequencies, plus 10 dB extra recording level headroom. Without altering the sound of your music, either. The best that Dolby* B can offer is 7-10 dB of noise reduction. Besides, Dolby and other typical systems operate only at high frequencies, allowing low frequency noises to remain. And as experts know, they require level matching. dbx II doesn't require any level matching whatsoever, because its true mirror image compression/expansion operates

This all means that the live performances, FM broadcasts and record albums you tape will have their full dynamic range preserved, with no audible tape noise added. So, if you're unhappy with the noise reduction system in your tape deck, consider a dbx II. We make 3 models: the 122, for two-channel tape noise reduction; the 124 for four-channel tape noise reduction, or simultaneous off-tape monitoring of the noise-reduced signal; and the 128 combination tape noise reduction system/dynamic range expander, which lets you make tape copies of your recordings that sound better than the original.

The dbx difference is the difference between some tape noise and <u>no</u> audible tape noise at all. Hear it at your dbx dealer soon.



Enter No. 14 on Reader Service Card

dbx, Incorporated 71 Chapel Street Newton, MA 02195 617/964-3210





Phonograph Reproduction-1978

Roger Anderson, L.R. Happ, B.W. Jakobs, F.J. Karlov, James H. Kogen, and S.A. Mastricola.*

In the first part of this article, we discussed several important factors which must be considered in the phonograph playback process. We divided those factors into two categories, namely, those which relate to reproducing the modulation of the groove under ideal conditions, and, secondly, those which create practical problems in playback. Specifications which describe the performance of a cartridge under ideal conditions include frequency response, separation, trackability, and distortion. Principal practical problems are extremely high modulation levels, record warp, structure-borne noise, cartridge-tonearm resonance, static electricity, and the accumulation of contaminants on the record and stylus. It was shown that all of these practical problems can have serious and decidedly negative effects on sound quality

The objective in designing a phonograph cartridge should be twofold. First and foremost, we must maximize the ability to play under ideal condi-

* Anderson, Assistant Chief Engineer; Happ, Project Engineer; Jakobs, Director of Development and Application Engineering; Karlov, Manager of Electromechanical Development; Kogen, Vice President of Development and Design Engineering, and Mastricola, Senior Development Engineer.

tions. This requires that the cartridge have a flat frequency response that extends over the entire audible range. Trackability must be sufficient to handle all the program material found on records. Distortion should be below detectable levels, and crosstalk should not impair stereo balance. In addition to those performance factors, output level must be high enough to prevent signal-to-noise problems. Hum and r.f. pickup must be within acceptable limits. Finally, and of critical importance, the cartridge should play at tracking forces low enough to prevent rapid wear of both the stylus tip and the record surface. From our experience, tracking force should be below 11/2 grams.

Since ideal conditions almost never exist, the second objective must be to reduce or eliminate the effects of non-ideal playing conditions. One obvious method is to provide a variety of accessory devices which may be used in conjunction with, or as appendages to, the cartridge-tonearm system. Many such devices are available that are meant to reduce the effects of mechanical noise, cartridge-tonearm resonance, static electricity, and record contamination. Such "add-ons" are almost never ideal design solutions since they lack the optimization de-

rived from a total system design approach. The better solution is to provide a phonograph cartridge system that can operate without deterioration of its performance in the presence of non-ideal conditions. To design such a cartridge means a major expansion of objectives as compared to earlier designs.

The Shure V15 Type IV is the result of this new concept in phonograph cartridge design. Important improvements have been incorporated to better reproduce the modulation in the groove. In addition, features were added to resolve problems created by cartridgetonearm resonance and static electricity, and also reduce the effects of dust accumulation. The difficulty of providing an integrated solution involving the resolution of several problems simultaneously has been considerable. In the remainder of this article, we will discuss some of the theoretical background which led to various of the design features and then describe the methods of solution.

Tracking Considerations

"Trackability" is the ability of the stylus to maintain contact with the record groove . . . across the frequency spectrum found on records. In addition to record modulation, many other

If you thought ReVox made just the world's finest tape recorders guess again and again. REVOX We also make the world's finest turiers and amplifiers, including this incomparable matched pair of state-of-the-art components. The B750 Digital Frequency Synthesizer FM Stereo/Tuner and B750 Integrated Control Amplifier are to separate components what the E77 is to tape recorders; they are simply the best there is.

Willi Studer would tast cure laim by visit any other way. We urge you to test our claim by visiting your ReVox dealer to compare our B760 and B750 against any other tuner and amplifier regardless of price. If you can find anything that sounds demonstrably superior to this incomparable pair, Herr Studer would like to hear from you.

But first, you'll have to audition these exciting new Revox components for yourself, so write to us for complete information and the name of your nearest demonstrating dealer.



Enter No. 55 on Reader Service Card



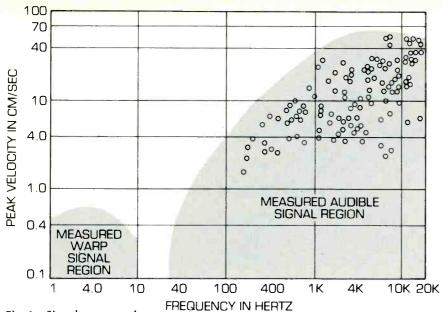


Fig. 1 - Signals on records.

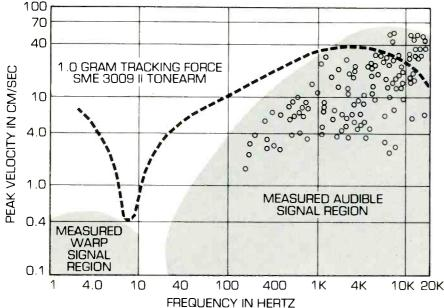
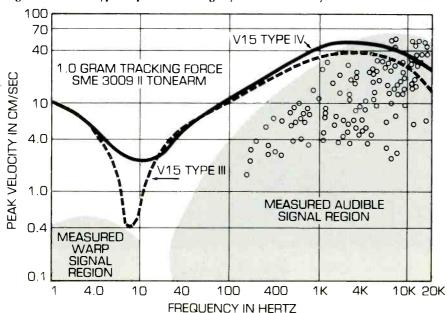


Fig. 2 — The V15 Type III phono cartridge system trackability.

Fig. 3—The V15 Type IV phono cartridge system trackability.



signals are present on records in the form of unwanted disturbances. Our study of record warp characteristics shows that the distribution of these disturbance signals extends into the subaudible region (Fig. 1). By including warp signals, we can refer not only to the trackability demands of the pickup, but also to that of the tonearm and cartridge "system."

An example of the use of this procedure is shown in Fig. 2 for the V15 Type III in an SME arm at one gram tracking force. At frequencies where the trackability curve passes beneath the top limit of the signal distribution, the potential for mistracking exists. On records which contain these high peak signals, the V15 Type III, which possesses one of the highest high-frequency trackability of any present-day phono cartridge, should be played at its maximum recommended tracking force (1.25 grams) to track all signal levels. The remainder of the curve shows a trackability margin, illustrated by the clearance between the cartridge trackability curve and the shaded signal regions. Having a large trackability margin over only part of the frequency spectrum does not mean that the tracking requirement has been satisified. Ideally, a reasonable trackability margin should extend across the entire frequency spectrum

The dip in the trackability curve of Fig. 2 is due to a resonance between the tonearm equivalent mass and cartridge compliance. The graph shows a significantly reduced tracking margin in the warp signal region (below 10 Hz). The curve in Fig. 2 suggests two regions where such trackability improvements would be desirable. The first is in the mid- and high-frequency regions, and the second is in the cartridge-tonearm resonance region where only a limited margin exists.

The goal for the V15 Type IV was to achieve improvements in both of these regions without compromising other specifications. The objective was to avoid giving up any low-frequency trackability for a gain at high-frequencies or an increase in the warp-signal rejection. A "brute force" approach often used is simply to overdamp the stylus and increase the rated stylus force. This approach was considered unacceptable. It was also considered unacceptable to trade off a flat frequency response for the sake of improved high-frequency tracking. It is only through this no-compromise approach that a real improvement in trackability can be achieved, not just a rearrangement within the present constraints. Significant improvement in

For the Professional that is part of us all



Audiofile Pro Rack

It's strong! It's versatile! Precision manufactured to exacting Professional specifications allows you to rack or shelve your standard 19" equipment - total flexibility.

Audiofile's design is as technologically advanced as the equipment it houses and as flexible as its owner wants it to be. We've put it on casters so it can be easily moved and we produce it in 4, 5 or 6 foot heights so all your equipment can have a home.

The Pro Rack is beautiful, and when you look carefully it's the practical design and professionally executed production that make it beautiful.

For a full-line brochure and information about how you can own a Pro Rack, write us at:

Audiofile Housing Systems, Hammond Industries Inc, Dept. AO678

155 Michael Drive, Syosset, New York 11791

Telephone (516) 364-1900, West Coast (846) 846-0500, Canada (416) 677-0545

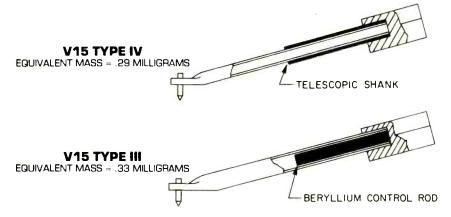


Fig. 4 — Phono stylus comparisons.

tracking ability was achieved as illustrated in Fig. 3 and Table I.

Table 1: Mid- and high-frequency trackability at 1-gram tracking force.

requency	reak velocity	
	cm/sec.	
kHz	V15 Type	V15 Type
	111	IV
0.4	26	29
1	38	42
2		47
10	26	37

The greatest improvements were achieved in the high-frequency audio range and in the sub-audible warpsignal region. In the low audio frequencies, below approximately 100 Hz, the performance of the V15 Type IV is similar to the V15 Type III and, as the figure indicates, is more than adequate for commercial records. The dramatic

improvement in the lower frequency region indicates a new, significant margin of protection against warp signals. The significance of this will be explained later.

We will now consider the means whereby improvements in the 20 Hz to 20 kHz range were achieved.

New Shank and Magnet Assembly

In a moving-magnet phono cartridge, the shank and magnet assembly is the heart of the transducer, and the design must evolve through a careful optimization process. It is necessary to have objective criteria which include low equivalent mass, a stylus resonance frequency above the audible range, low resonance Q, resistance to bending and fracture, and the proper geometry with respect to the stationary elements of the transducer to insure accurate signal transduction. Since many of these items lead to con-

flicting requirements, no one of these features can be maximized independently without affecting the others, or a less-than-optimum design would result. The engineer must evaluate each of these technical design factors and optimize them.

In the design of the V15 Type IV shank, a study was made that mapped out various aspects of the performance criteria. Through new computer techniques, many different shanks could be compared with respect to equivalent mass, impedance, flatness of response, stiffness, and physical geometry. Based on these results, many prototypes were constructed, measured, and subjected to extensive listening tests. The final design is called the "telescopic" shank and is shown in Fig. 4.

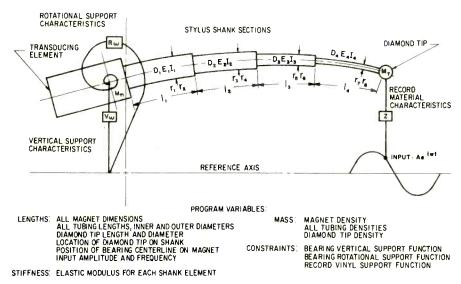
The telescopic shank employs a precision outer reinforcing tube in intimate contact with the shank. To achieve this critically tight assembly, new processes and highly specialized tooling were developed. The magnet is of a high-energy material that is reduced in both size and mass. By comparison, the V15 Type III uses a slightly larger diameter shank and an internal solid beryllium rod reinforcement. The net effect of these changes over the V15 Type III was to reduce the overall mass and equivalent mass of the stylus shank assembly, while maintaining similar overall geometry and bending strength. In terms of the performance criteria, the contribution of the new shank represents an improvement in high-frequency trackability, while maintaining a flat frequency response.

New Computer Model for Shank Evaluation

Although a new shank design is relatively easy to illustrate, the development of the shank was not an easy process. The description of one aspect of the project, a new computer model, which was used in the development of the V15 Type IV, will give some insight into the extensive engineering efforts behind such a development. The computer model is not an electricalmechanical analog as discussed in past literature. The model is a mathematical derivation of the dynamic system shown in Fig. 5.

The model allows for mass and stiffness distributions that vary over the length of the shank; in fact, up to four separate sections can be pieced together to form a composite system. The supports, shown in the diagram as springs, represent record and bearing impedances which are each complex parameters determined from theory and empirical data. When given a


Fig. 5 — Phono stylus model used in computer simulation.




47

Maxell? TDK? Scotch? BASF? Memorex? Ampex? Sony?

Suddenly there's a new name that eliminates the confusion (and ad-fusion):



Supertape Gold.



"I'm Peter Nero. I kid you not. Supertape Gold is everything they say it is even though the guy who wrote the ad is a personal friend."

Could a Radio Shack own-make cassette tape be the greatest new formula in ferric-oxide 5-step-calendering audio tape? And isn't it neat that Supertape Gold requires no special bias settings? Well, we've built the tape, we've compared it in our labs with the summa cum hi-fi brands named above. And now it's your turn to see if your ears and your tape head confirm our findings. Fortunately, the price for your experiment is trifling. If we're right, and Supertape Gold is indeed a breakthrough, then we both win. You get cleaner sound. And Radio Shack gets to be your cassette tape company — all 6,444 of our American and Canadian stores and dealers. 'Tis a consummation devoutly to be wished!

SUPERTAPE GOLD. Sold Only at:

Radio Shaek

A Division of Tandy Corporation, Fort Worth, Texas 76102

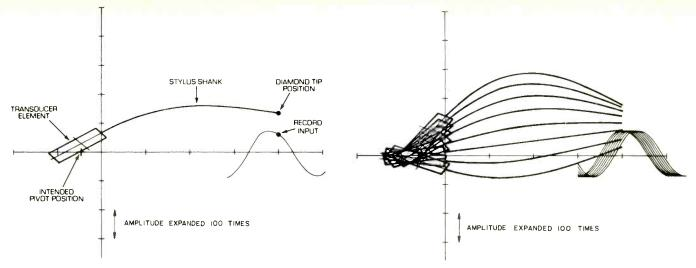


Fig. 6 — Phono stylus simulation — example 1.

Fig. 7 — Phono stylus simulation — example 2.

sinusoidal input, the model can describe the stress or strain characteristics at any point within the system. Figure 6 illustrates the type of information the program can produce. The figure shows the centerline of a simple tubular shank at an instant of time during vibration at its resonance frequency. In this example, shank and bearing motion is uncontrolled due to the system's relatively high mass and inadequate damping in the bearing supports. The center of rotation of the transducing element has vibrated away from its intended pivot position on the reference axis. Figure 7 illustrates positions of the same stylus system at sequential instants of time. Note that in both Figs. 6 and 7 the vertical amplitude is shown magnified 100 times. The series represents 1/4 of a full cycle at the stylus resonance frequency. Observe the mistracking from the input sine wave, shank flexing, and again, magnet motion away from the pivot point.

The computer analysis shows that tracking requirements necessitate a shank configuration which minimizes flexing. The materials employed, the shape of the shank as well as its length, width, and wall thickness all must be considered. In addition, some means must be provided to prevent movement of the pivot point.

During the development of the V15 Type IV, over 50 theoretical assemblies were simulated on the computer, and many were selected and built as experimental prototypes. Of these, a two-element, telescopic stylus shank structure was chosen which best suited and matched the bearing and vibration absorber assembly.

Bearing and Damping System

Development of the stylus shank is closely related to the bearing and damping system. All elements must be

carefully integrated to achieve an optimum design. In addition to the constraints imposed by the stylus shank material, it is the bearing or properties of elastomers in general that must be optimized to maximize trackability over the entire signal spectrum. For example, if the stiffness of the bearing is reduced, improvements in trackability at low frequencies are generally achieved, but these are offset by reductions in high-frequency trackability. Therefore, if significant gains are to be made, it is necessary to examine the nature of the bearing materials and their contribution to trackability

An investigation of bearing material was undertaken to study the relationship of stiffness and damping of various elastomers over the sub-audible and audible frequency spectrum. Using what is referred to as a mechanical impedance transducer, it is possible to discriminate between the forces within the material which are primarily "springlike" and those that most resemble a "dashpot" in character. A small cube of each material can be measured under stress/strain conditions that would be expected in the phono cartridge application. By measuring each test material over a wide range of frequencies, it is possible to generate the overall impedance characteristics of the material. By further processing this information, the dynamic stiffness and dynamic resistance characteristics of the materials can be determined. Thus, it is possible to measure the degree of both stiffness and damping as a function of frequency.

Ideal material qualities can also be defined. For example, the material should be stiff in the sub-audible region, compliant in the low- and midfrequency region, and then stiff again in the very high-frequency region—not an easy requirement to satisfy! How-

ever, it was found that by a special compounding process, these characteristics can be blended together to produce qualities that more closely approach the ideal.

The overall material impedance characteristic, a combination of both material qualities, provides a parameter that relates to system trackability. Looking at this function, the V15 Type III and V15 Type IV bearing material characteristics can be compared in the sub-audible to mid-frequency range (Fig. 8). This graph shows the V15 Type IV bearing to have higher impedance in the very low audible (below 100 Hz) and sub-audible frequencies, yet less impedance in the mid frequencies. This is a desirable characteristic since it maintains proper compliance for optimum cartridgetonearm resonance frequency and provides for improved mid-frequency trackability. High-frequency trackability is optimized with the dynamic vibration absorber.

The Dynamic Vibration Absorber

One of the compromises in designing the moving system of any phono cartridge has always been the conflicting requirements in achieving high trackability simultaneously in the low-, mid-, and high-frequency regions. As just stated, the demands upon the elastomer bearing are different for each part of the total spectrum. While the knowledge gained in measuring and blending the properties of elastomers allowed the engineer to more closely specify the optimum stylus system, it also showed that a single elastomer member, such as the conventional stylus bearing, could not ideally supply all the requirements over the entire frequency spectrum.

During the development phases of the Shure M24H Cartridge, designed for CD-4 quadraphonic as well as con-

MEET ONKYO'S SECOND GENERATION QUARTZ-LOCKED RECEIVER.

IC's, higher output and refined design for overall performance value.

When the experts agree you've got one of the best tuning systems in the business, you think before you change. We thought...and made the Onkyo Quartz-Locked tuning system integrated circuitry. Coolrunning, high performance, computer quality integrated circuitry, adding to the already phenomenal reliability and long life.

Then we thought, as long as we were improving, we'd add more power and dress everything up a bit more. We did that too.

Now you have TX-4500MKII, the second generation AM/FM Stereo receiver with two phono inputs and three tape inputs plus tape-to-tape dubbing. And the Quartz-Locked tuning system which independent labs have called almost impossible to mistune.

To match the internal improvements, we've changed the layout of the TX-4500MKII, slanting both meters...Tuning and Signal Strength ...for easier reading. LED-indicated

functions are more prominent and in full view at all times, protected by crystal-clear solid plate glass.

But most important of all, you still have the only Quartz-Locked tuning system available... Onkyo's. Assuring you of pinpoint frequency control without drift or distortion, based on the system's quartz crystal stabilized detector/corrector. Differential direct coupled amplifier circuitry delivers high power and exceptionally low distortion well beyond the range of audibility.

All of this unique performance and utmost audio quality costs no more than first generation equipment, and it's available now. See your audio dealer for a test listen.

While you're at it, look into Onkyo's TX-2500MKII Servo-Locked receiver, a lower priced unit with almost equal tuning stability and performance, and featuring IC reliability and life. We've added power and additional features to the TX-2500MKII, so no

matter which Onkyo receiver you choose, it's the best in its class.

Try either or both and get set for a new standard of audio performance. That's what keeps us ahead of state-of-the-art.

TX-4500MKII — 60 watts per channel, minimum RMS at 8 ohms, both channels driven, 20 Hz to 20 kHz with no more than 0.1% THD. 65 watts per channel minimum RMS at 8 ohms, both channels driven, 1 kHz, with no more than 0.1% THD. THD 0.08% at 1 watt output. IM distortion 0.3% at rated power; 0.1% at 1 watt output. Frequency response 15-30,000 Hz (± 1 dB).

TX-2500 MKII — 40 watts per channel, minimum RMS at 8 ohms, both channels driven, 20 Hz to 20 kHz with no more than 0.1% THD. THD 0.08% at 1 watt output. IM distortion 0.3% at rated power; 0.1% at 1 watt output. Frequency response 20-30,000 Hz (±1 dB).



ARTISTRY IN SOUND ONKYO®

Eastern Office: 42-07 20th Ave., Long Island City, NY 11105 (212) 728-4639 Midwest Office: 935 Sivert Drive, Wood Dale, ILL, 60191 (312) 595-2970 West Coast Distribution Center: Damark Industries, Inc. 20600 Nordhoff Street, Chatsworth, CA 91311 (213) 998-6501 Canada: Sole Distributor, Tri-Tel Associates, Ltd., Willowdale, Ontario Canada M2H 2S5

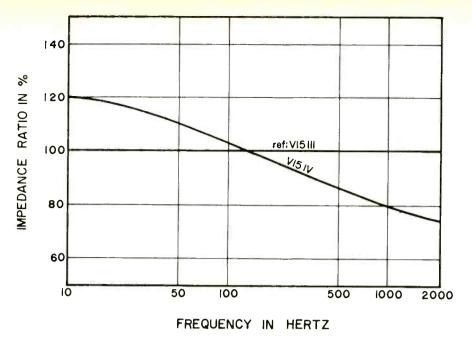


Fig. 8—Dynamic impedance comparison of the V15 Type III and Type IV bearing materials.

ventional stereo playback, there were additional requirements on the bearing to provide frequency response, trackability, and channel separation control through the carrier frequencies. It was at that time that Shure first applied the principle of the dynamic vibration absorber in a cartridge.

Figure 9 shows the initial embodiment of this approach in the development. A mass is attached to the end of the transducer magnet through a block of elastomer material, which has both the properties of compliance and damping. Above some preselected frequency, where additional damping is most beneficial, the mass element is such that its inertia prevents significant motion. The elastomer is vigorously exercised and its damping properties utilized. This effectively provides the additional damping only at the high frequencies where needed and not at low and mid frequencies where it is not desired.

Further exploration of the dynamic vibration absorber principle showed that a simpler, yet more functional, ar-

rangement was possible. Figure 10 shows a structure which eliminates the lumped mass and takes advantage of the mass inherent in the elastomer itself. This distributed parameter structure allowed enhanced control of the initially conflicting compliance and damping requirements over the frequency spectrum. Its incorporation into the M24H design resulted in the desired carrier signal retrieval without record destruction while also allowing the M24H to perform as an excellent stereo cartridge.

The construction of the stylus and bearing system is shown in Fig. 11. The bearing and vibration absorber assemblies are designed to complement each other. The high-frequency mechanical resonance can be well controlled by the vibration absorber. With the bearing relieved of this function, it was possible to use a bearing material that improves tracking in the low- and midfrequency regions. In the past, both of the functions were performed by a single part, but now each function can be independently optimized. One

function of the support wire is to locate the fore and aft position of the pivot by preventing longitudinal stylus motion.

Frequency Response, Separation, and Loading

We feel very strongly that a flat response is ideal for a phonograph cartridge. Flat response in a linear system means that the output of the system is an exact reproduction of the input. This is a highly desirable objective in phonograph reproduction, for it assures the cartridge will be a neutral link in the audio chain. The curve shown (Fig. 12) is the typical response of the V15 Type IV. Also shown are the tolerance limits. Each cartridge is individually tested to ensure that this specification is met.

The proper loading to achieve this response is 47 kilohms, 250 pF. This is a change from previous Shure stereo cartridges in that the recommended capacitance has been reduced. This value of capacitance is typical of that available in present-day preamp inputs plus tonearm wiring. Use of the exact capacitance value is not critical since a range from 150 pF to 350 pF will keep the typical response within the published specifications. Therefore, in the vast majority of applications, response within the limits shown can be obtained without any adjustment.

All cartridges meet a specification of 25 dB minimum (30 dB typical) channel separation at 1 kHz and 15 dB minimum (20 dB typical) at 10 kHz.

Distortion

Distortion arises from many possible sources. We have discussed mistracking, the most serious cause of distortion and have described how it can be minimized through high trackability.

Figure 13 shows three types of distortion for the V15 Type II, III, and IV. Note that in all comparisons an improvement was achieved by each successive cartridge.

Two significant sources of distortion are the result of imperfect tracing and the mismatch of tracking angles.

Fig. 9 — Lumped-parameter stylus construction.

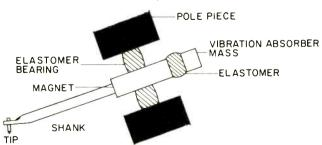
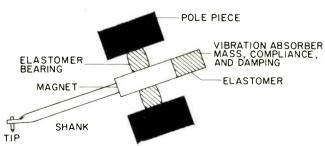


Fig. 10 — Distributed-parameter stylus construction.



Based on extensive research into the nature of human hearing, AKG developed the K-240—the first headphone to permit the lis-

tener to hear sound nearly indistinguishable from a live concert or recorded sound through loudspeakers. That is, with the stereo image in front of him, and with natural, unexaggerated stereo separation and depth perception.

The K-140, a bio-acoustically engineered high fidelity headphone, was created for total sound-comfort correlation with superb bass, transparent music repro-

the AKG duction and uncomplicated ease of use.
The K-40, an economical version of the K-140, is designed to comfortate adapt to the individual econfiguration and define the open resonant space required for optimum performance. The K-40, an economical version of the K-140, is designed to comfortably adapt to the individual ear configuration and define the open resonant space required for optimum performance.

If you haven't found headphones that give you exactly what you want, audition one of the AKG "Naturalists." You'll discover beautiful sound in your price range.



Professional Quality. in microphones, headphones,

PHILIPS AUDIO VIDEO SYSTEMS CORP 91 McKee Drive, Mahwah, N J 07430 - (201) 529-3800



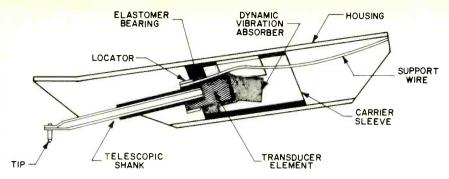


Fig. 11 - V15 Type IV stylus assembly.

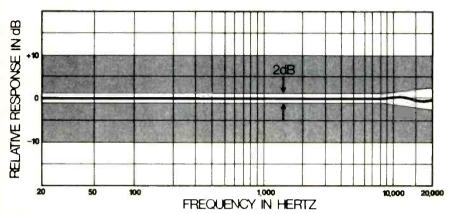


Fig. 12 — The V15 Type IV typical frequency response envelope.

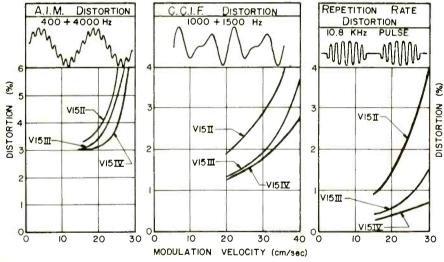
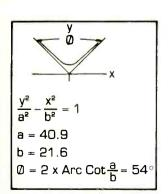
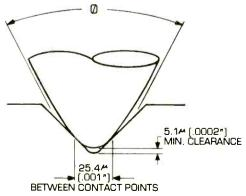


Fig. 13 — Comparative distortion data with the Shure TTR 103 test record and the stylus force at 0.75 grams.

Fig. 14 — Hyperelliptical stylus tip frontal profile.





Tracing Distortion

This type of distortion relates to the size and geometrical configuration of the tip. Here we will only summarize some significant conclusions. Four criteria were considered: tracing distortion, tip life, record wear, and noise generation. Distortion decreases as the tracing radius of the tip is reduced. The limit to size reduction is reached when the record wear and noise increase significantly. Record wear is also related to tracking force and, very significantly, to trackability. Thus, there are several interlocking considerations. Our tests indicate that the minimum practical tracing distortion at this time is that which results from the use of a playing radius of 0.0002 inch (5 microns). In order to employ such a playing radius, tracking capability must be very high and tracking force must be lower than 1.5 grams. The maximum tracking force for the V15 Type IV is specified at 1.25 grams, well below the desired maximum of 1.5 grams. At this time we have no measured evidence that the use of a longcontact-area stylus can allow this criterion (i.e. playing at over 1.5 grams) to be exceeded without affecting record life.

The requirements of a tip for the V15 Type IV were considered in the examination of tips of many geometries. A variety of requirements for performance, including low distortion, noise, and wear, resulted in the design of the hyperelliptical tip (Fig. 14).

The Hyperelliptical Tip

There is nothing that is harder and more wear-resistant than natural diamond. These hyperelliptical tips are made from gem-quality, natural diamonds, i.e., they must be of high purity and be free of inclusions or crystalline defects. This ensures that they will survive the high stresses applied during the many manufacturing operations necessary to achieve the critical contour and side radii and will also provide a relatively low wear rate during playback.

The basic frontal contour is a hyperbola described by $y^2/40.9^2 - x^2/21.6^2 = 1$ (Fig. 14). It is generated by a manufacturing process involving intersecting cones. The frontal contour is approximately equal to 38μ (0.0015 inch) radius in the groove contact region. The curvature has been carefully optimized and allows a certain degree of freedom for angular tolerances without degradation of performance.

A minimum clearance of 5.1μ (0.0002 inch) from the bottom of the groove is required. The tip must never

Why you should consider the new Garrard GT35 if you're thinking Dual or B.I.C.

We'll say it straight out. The new Garrard GT35 is the best all-around turntable anywhere near its price. Let's do some direct comparing.

Start with the motor. The Dual 1245 features a fine 8 pole, synchronous

motor and the B.I.C. 981, a 24 pole, synchronous unit.

The new Garrard GT35 incorporates a servo-controlled, DC mo-

tor. Servo control provides absolutely steady speed. The motor, (and thus the rotation of the platter), is immune to fluctuations in household voltage or frequency. Len Feldman, writing in Radio Electronics, reviewed it as a "significant breakthrough" superior to the "synchronous motor however many poles it might have." The GT35 is the only, belt-driven, single/multiple play turntable in the world with a servo-controlled, DC motor.

Chalk one up for the new Garrard GT35.

Now for the tonearm. Remember that the delicate stylus, as it traces the groove, bears the full weight of the tonearm. The heavier the tonearm, the greater the wear on the record and stylus. Light is right. The effective mass of the GT35

tonearm (measured with a Shure M95ED cartridge, tracking at 1½ grams) is a mere 20.4 grams. That's lighter than the tonearm of the Dual 1245 at 27.5 grams or the B.I.C. 981 at 25.6 grams. In fact, the new Garrard GT35 has the lightest tonearm of any sin-gle/multiple play turntable.

Chalk up one more for the new Garrard GT35.

The Dual, B.I.C. and Garrard all protect your records as only fully automatic turntables can. And all provide the convenience of multiple play. But only the new GT35 boasts the patented Delglide* system. Unlike the Dual and B.I.C. automatic mechanisms, Delglide is driven by its own belt and is lo-

Tonearm control is by simple rotary action. It's no wonder that Radio

action. It's no wonder that *Radio Electronics* said, "... the pick-up arm is handled more cently than could

We make this claim: Delglide is the smoothest and quietest automatic system ever incorporated in a turntable—of

any kind.

That's still another one for the new GT35.

There's more. The Dual 1245 and the B.I.C. 981 are warranteed for 2 years. The new Garrard GT35

carries an unprecedented 3 year warranty. That's our way of underscoring its exceptional reliability. Finally. The price advertised

by the manufacturer. Including the base and dust cover, the Dual 1245 is \$240 and the B.I.C. 981, \$237. The price of the new Garrard GT35: just \$219.95.

The GT35: a "breakthrough" motor, the lightest tonearm, the smoothest and quietest automatic system and a 3 year warranty.

Consider the GT35. If you're thinking Dual, or B.I.C. Or Technics. Or Pioneer. Or Sony. Or...

Garrard

The turntable specialist.

For a free brochure, write:

Garrard, Division of Plessey Consumer Products, Dept. C 100 Commercial Street, Plainview, N.Y. 11803



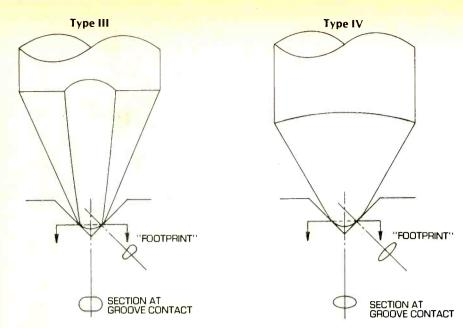


Fig. 15—Comparison between the V15 Type III biradial tip and the V15 Type IV hyperelliptical tip.

"ride" in the bottom of the groove since this will result in objectionable noise. The elongated contact area permits a narrower, but longer "footprint" in the groove wall, thereby reducing distortion (Fig. 15). The tracing radius is smaller for lower tracing distortion (Fig. 15), and it has an elliptical cross section that assures uniformity along the contact length.

The tracing radius is also smaller throughout, not just at the theoretical point of contact. By virtue of a patented manufacturing technique, the contact radius remains uniform along the entire contact length, an improvement over spherical, biradial, and some of the conventional long-contact varieties. The desired geometry is a natural outcome of the manufacturing process. Notice that, even though the tracing radius is smaller, the contact area is not; it is just shaped differently. Therefore, we have the advantage of more accurate tracing without decreasing the contact area. This is an important point in that the contact area is related to the amount of indentation and stresses within the groove wall, which probably influence record wear.

Measurements

The design just described satisfies several functional and practical manufacturing requirements. However, the tip must be tested in the cartridge itself to determine whether it performs dynamically. Extensive testing is done to check the design and performance under dynamic conditions. This type of testing includes distortion measurements, noise and wear measurements,

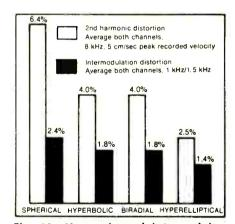


Fig. 16—Harmonic and intermodulation distortion for various tip shapes.

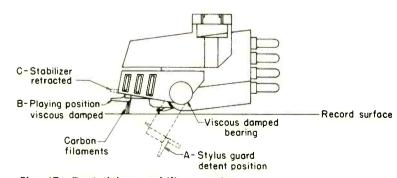


Fig. 17 - Destaticizer stabilizer positions.

and visual observations of tips and records in conjunction with controlled tests.

- A) Distortion Measurements: The dimensions of the hyperelliptical tip theoretically indicate that it will trace the signal more accurately than its predecessors. Tests performed which verified this are as follows (Fig. 16):
- 1) Second harmonic distortion was measured using the V15 Type IV cartridge with the CBS STR-100 test record on bands 3A and 3B with a 8-kHz signal @ 5 cm/sec. peak velocity at a tracking force of 1.25 grams. Average values of both channels for several cartridges are as follows: a) spherical (0.6 mil), 6.4 per cent; b) biradial (0.3 x 0.7 mil), 4.0 per cent; c) hyperbolic, 4.0 per cent, and hyperelliptical, 2.5 per cent.

2) IM distortion was measured with the V15 Type IV cartridge on the TTR103 test record, band 6, with a 1 & 1.5 kHz signal @ 25 cm/sec. peak velocity at a tracking force of 1.25 grams. Average values of both channels for several cartridges are as follows: a) spherical (0.6 mil), 2.4 per cent; b) biradial (0.3 x 0.7 mil), 1.8 per cent; c) hyperbolic, 1.8 per cent, and hyperelliptical, 1.4 per cent.

These data show two different types of distortion measurements under two different sets of conditions. The numbers change, but the trend is clearly the same. The hyperelliptical tip yielded lowest distortion values in each case. Since the tests were conducted under different conditions, there is a strong indication that the results are not unique to one case but are valid for a wide variety of situations in which a valid difference would result.

In all of the preceding measurements, great care was taken to assure that the test conditions remained the same for all styli. Tracking force and skating force were set for each stylus. A new record was used for every stylus. The measurements were repeated to demonstrate that the results were repeatable and consistent. All of these precautions must be taken to obtain meaningful data that is repeatable. Even with these precautions, we still occasionally find individual styli that do not fit the pattern. We must remember that distortion measurements are measuring more than just the distortion caused by the tip. Therefore, it is necessary to test many units in order to arrive at valid conclusions.

B) Noise Measurement: Tests were conducted to determine the effect of the hyperelliptical tip on surface noise. The cartridge was a V15 Type IV on a 33½ rpm record with a radius of 3 inches, tracking unmodulated (silent)

To get a superb performance, you need a precision machine.

To command a great performance, a cassette shell and cassette tape must be engineered to the most rigorous standards. Which explains why we get so finicky about details. Consider:

Precision Molded Cassette Shells—are made by continuously monitored injection molding that virtually assures a mirror-image parallel match. That's insurance against signal overlap or channel loss in record or playback from A to B sides. Further insurance: high impact styrene that resists temperature extremes and sudden stress.

SA-CO STOK

Five-Screw Assembly for practically guaranteed warp-free mating of the cassette halves. Then nothing—no dust or tape snags—can come between the tape and a perfect performance.

An Ingenious Bubble
Surface Liner Sheet—
commands the tape to
follow a consistent running
angle with gentle,
fingertip-embossed
cushions. Costly lubricants
forestall drag, shedding,
friction, edgewear, and
annoying squeal. Checks
channel loss and dropouts.

Perfectly Circular Hubs and Double Clamp
System—insures there is no deviation from circularity that could result in tape tension variation producing wow and flutter and dropouts. The clamp weds the tape to the hub with a curvature impeccably matched to the hub's perimeter.

Tapered, Flanged
Rollers—direct the tape
from the hubs and program
it against any up and down
movement on its path towards the heads. Stainlesssteel pins minimize friction
and avert wow and flutter,
channel loss.

Head Cleaning Leader Tape—knocks off foreign matter that might interfere with superior tape performance, and prepares the heads for...

Resilient Pressure Pad and Holding System spring-mounted felt helps maintain tape contact at dead center on the head gap. Elegant interlocking

pins moor the spring to the

shell, and resist lateral

Our famous SA and AD Tape Performance—two of the finest tapes money can procure are securely housed inside our cassette shells. SA (Super Avilyn) is the tape most deck manufacturers use as their reference for the High (CrO₂) bias position. And the new Normal bias AD, the tape with a hot high end, is perfect for any type of music, in any deck. And that extra lift is perfect for noise reduction tracking.

TDK Cassettes—despite all we put into them, we don't ask you to put out a lot for them. Visit your TDK dealer and discover how inexpensive it is to fight dropouts, level variation, channel

dropouts, level variation, channel loss, jamming, and other problems that interfere with musical enjoyment. Our full lifetime warranty* is your assurance that our machine is the

slipping.

machine for your machine. TDK Electronics Corp., Garden City, N.Y. 11530. Canada: Superior Electronics Ind., Ltd.





The machine for your machine

grooves with a tracking force of 1 gram using a high-pass filter from 500 Hz with the frequency response on each stylus equalized to be like all other styli within 1 dB. The results for average wide-band noise output on initial play on both channels for several cartridges relative to the 1-kHz level @ 5 cm/sec. peak velocity were a) biradial (0.3 x 0.7 mil), -46 ½ dB, and b) hyperelliptical, -47½ dB. The above difference is not significant and shows that the hyperelliptical generated about the same acceptably low surface noise as the conventional biradial tip.

C) Wear: Comparative tests were conducted to evaluate tip and record wear. In one test V15 Type IV styli with biradial, hyperbolic, and hyperelliptical tips were played continuously on the Shure TTR110 record at 1.25-grams tracking force. All cartridges were mounted in the same model record changer. The tips and records were cleaned regularly. Based on photographs of the tips, no significant difference in the rate of tip wear was observed in these tests.

Record wear tests were conducted as well. Second harmonic distortion was measured after 100 plays. The results showed no significant difference among biradial, hyperbolic, and hyperelliptical tips.

Although extensive testing has been performed on noise generation, record wear, and tip wear, we have found little in the way of significant differences among tips of different shapes. We have confirmed that playing at higher tracking force accelerates wear and recommend a force of no more than 1.5 grams. We have also confirmed, once again, by measurement that mistracking is disastrous in terms of noise and record wear.

Tracking Angle Distortion

Of the two types of tracking angle distortion, that which applies to the cartridge relates to the vertical tracking angle (VTA). Much has been written on that subject but, unfortunately, no standard exists either in the way records are cut or in their method of measurement. Unofficially, a 15° VTA is called for in the U.S. and 20° in Europe. Without a standard measuring means, however, we cannot determine whether these angles are being employed in records or not.

Although a universal standard VTA for the cutting of records does not exist, we do specify the geometrical vertical tracking angle of the cartridge. This is to be distinguished from the effective VTA of the cartridge during playback. The latter must best be de-

termined by a suitable test record. Since a standard, universally accepted test record does not yet exist, the only vertical tracking angle specification that can be stated with reasonable certainty is the geometrical vertical tracking angle. This angle may be derived from layout drawings and from measurements of actual piece parts in the assembly. The available test record means include a second harmonic distortion method-test record CBS STR-160. intermodulation distortion method - test record RCA 12-5-78, and intermodulation distortion methodtest record DIN 45 542. Extensive measurements using each of these test records indicate significant differences among these techniques. Specifically, the RCA and DIN test records can yield measured vertical tracking angles as much as 5° higher than those obtained using either the geometrical method or the CBS STR-160 test record. In addition, a variation of approximately 3° is obtained from two different test bands on the DIN 45 542 test record. The geometrical vertical tracking angle of the V15 Type IV was designed not to exceed 23° to insure that it will meet the DIN specification of $20^{\circ} \pm 5^{\circ}$.

Dealing With Non-Ideal Conditions

Our discussion has dealt with factors relating to playback under ideal conditions. We have also described how to improve trackability to handle extremely high-level modulation. As stated earlier, conditions are almost never ideal. We will now describe means of dealing with the major phenomena that create a non-ideal playing situation.

Cartridge-Tonearm Resonance, Warps, and Structure-borne Noise: An ideal method to control the cartridge-tonearm resonance should incorporate the following considerations: 1) the arm should be free to follow very low-frequency input-warps, spiral groove, banding, etc.; 2) the response of the system should include all program material and reject undesired outputs; 3) any damping system employed should suppress the resonance so that undesired low-frequency inputs are not magnified, and 4) the damping means should not affect the stylus centering when banding or groove pitch changes are encountered.

The Shure V15 Type IV provides a unique and practical solution to the problem of damping low-frequency cartridge-tonearm resonance. This has been accomplished in conjunction with several other features and without sacrificing any operating characteristics.

The system uses a structure called

the Dynamic Stabilizer. The stabilizer, shown in Fig. 17, displays two unique features. The first is a graphite-filament structure located on the bottom-front edge of the stabilizer, and the second is the viscous-damped bearing system which replaces the standard stylus-guard pivots.

Position "A" shows the stabilizer detented downward and functioning as a stylus guard. Position "B" is the normal playing position. The graphite filaments contact and "ride" the record surface, and the viscous damping of the bearings controls the vertical resonance. Note that the stabilizer filaments are placed as close to the stylus as possible: this is a critical factor in insuring that motions from warps are applied to both the stylus and stabilizer simultaneously. The net result of this action is that the tonearm closely follows the irregularities of the record and minimizes warp effects on the stylus.

The V15 Type IV has a stylus tracking force range of ¾ to 1¼ grams and the Dynamic Stabilizer exerts a ½ gram force on the record surface. Thus, the total arm force is set between 1¼ and 1¾ grams. In position C, the stabilizer is retracted, and the fibers do not touch the record surface. Record play in this case is in the conventional manner, and the tracking force is set for the stylus range of ¾ to 1¼ grams.

The choice of small diameter graphite fibers was made for several reasons. In addition to excellent functional properties, such as a damping contact, the fibers are electrically conductive, picking up static electricity on the record surface and discharging it to ground. Because static electricity on the record can attract the arm and pickup, the fibers serve to stabilize the tracking force during record play. (The static discharge takes place—though less effectively—even when the stabilizer is in position C.)

The graphite fibers also function quite efficiently as a record-cleaning brush. Each strand is only 7.6 microns in diameter, enabling it to sweep the record grooves free of loose dust and prevent the grinding of dust into the groove walls.

Still another feature of the stabilizer is its function as a shock absorber. When the arm is accidentally dropped, a conventional stylus assembly receives the full shock upon contact. Permanent damage may result and the stylus may even become inoperative. In addition, the springiness of the stylus may cause it to bounce across the record and damage the grooves. In normal operation—i.e. position B—



fact: the IV does more... much more!

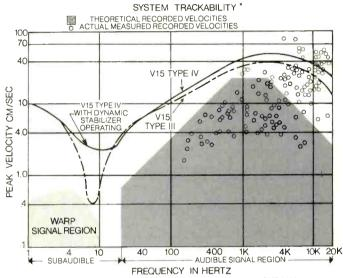


The creation of the new V15 Type IV is a tour de force in innovative engineering. The challenge was to design a cartridge that would transcend all existing cartridges in musical transparency, technical excellence, and uniformity. The unprecedented research and design disciplines that were brought to bear on this challenge over a period of several years have resulted in an altogether new pickup system that exceeds previous performance levels by a significant degree—not merely in one parameter, but in totality.

In fact, this pickup system has prevailed simultaneously over several extremely difficult music re-creation problems which, until now, have defied practical solutions. Most of all, this is an eminently musical cartridge which is a delight to the critical ear, regardless of program material or the rigorous demands of today's most technically advanced recordings.

THE V15 TYPE IV OFFERS:

 Demonstrably improved trackability across the entire audible spectrum—especially in the critical mid- and high-frequency areas.



- *Cartridge-tone arm system trackability as mounted in SME 3009 tone arm at 1 gram tracking force.
- Dynamically stabilized tracking overcomes record-warp caused problems, such as fluctuating tracking force, varying tracking angle and wow.
- Electrostatic neutralization of the record surface minimizes three separate problems: static discharge; electrostatic attraction of the cartridge to the record; and attraction of dust to the record.
- An effective dust and lint removal system.
- A Hyperelliptical stylus tip configuration dramatically reduces both harmonic and intermodulation distortion.
- Ultra-flat response—individually tested to within ± 1 dB.
- Lowered effective mass of moving system results in reduced dynamic mechanical impedance for superb performance at ultra-light tracking forces.

For more information on this remarkable new cartridge, write for the V15 Type IV Product Brochure (ask for AL569), and read for yourself how far Shure research and development has advanced the state of the art.



Shure Brothers Inc., 222 Hartrey Ave., Evanston, IL 60204 In Canada: A. C. Simmonds & Sons Limited Manufacturers of high fidelity components, microphones, sound systems and related circuitry.

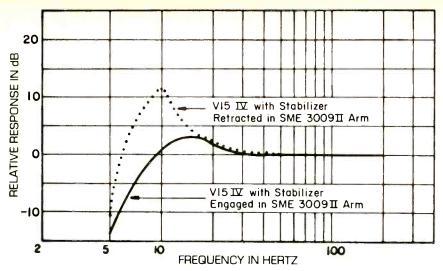


Fig. 18—Low-frequency vertical response of the V15 Type IV STR 120 @ 16½ rpm through integrator.

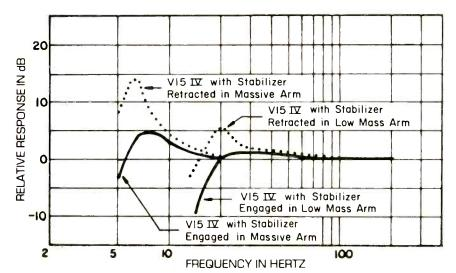
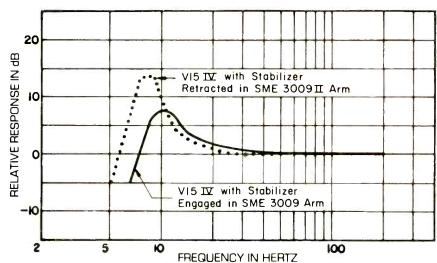


Fig. 19—Low-frequency vertical response of the V15 Type IV STR 120 @ 16% rpm through integrator.

Fig. 20 — Low-frequency lateral response of the V15 Type IV STR 120 @ $16\frac{3}{3}$ rpm through integrator.



the viscous-damped stabilizer cushions the impact of the drop and prevents bouncing.

Thus, the V15 Type IV provides solutions to a number of phono equipment problems. The Dynamic Stabilizer not only effectively solves the problem of low-frequency stability, but also offers virtual freedom from static electricity, record surface dust, and impact damage.

Stabilizer Control of Cartridge-Tonearm Resonance: A convenient way to measure the effectiveness of the stabilizer is to run the low-frequency response curve. An STR-120 record played back at half speed will produce a sweep from 5 to 250 Hz, nicely covering the cartridge-tonearm resonance frequencies. The record is cut with a constant amplitude characteristic, and this is shown in Fig. 18 as the flat zero axis. The measurement is made through an integrator which causes the output of the cartridge to correspond to the amplitude of the relative motion between stylus and cartridge body. The dotted curve shows the response of a V15 Type IV in an SME arm Series II with the stabilizer retracted. Note that the arm resonance causes an 11-dB increase in output at 10 Hz. When the stabilizer is engaged, the peak is effectively damped to less than 3 dB. At still lower frequencies, the response falls off rapidly, corresponding to frequencies at which the cartridge-tonearm assembly moves as a whole.

In Fig. 19, the effects of mounting the V15 Type IV in both a very light and a very heavy arm are shown. The equivalent mass of the light arm without cartridge is about two grams, which is about the practical minimum. Here, the stabilizer removes the 6-dB peak which represents the best that can be accomplished with a cartridge with a mass of five grams. The heavy curve is run in an undesirably massive arm, and even here there is a reduction of approximately 8 dB below the 14 dB that would otherwise be present.

An informal way of demonstrating the effectiveness of the stabilizer is to drop the cartridge on a record from a ½ inch height. The pickup will practically attach itself to the record at the point of first touchdown, instead of showing the bouncing, skating behavior observed with non-stabilized cartridges.

Since the stabilizer works principally in the vertical mode, it is not unexpected that the lateral resonance shows smaller changes, which are shown in Fig. 20. Even here, the effect of increased stiffness and damping may be seen as the response peak is shifted to a higher frequency with con-

Upgrade Your Hi Fi. Fuji-Fi.



The specifications of your cassette deck may look outstanding. But its actual performance — the quality of your music reproduction - can only be as good as the tape you use. To ensure optimum performance, all of the time, you need Fuji cassettes.

Consistency. Cassette tape performance can vary with each cassette tape. Consistent performance, however, can only be guaranteed by a company which produces all the elements that go into their tape. A company like Fuji. We make our own base film and our own binder material. We produce our own oxide and do our own coating. Stringent quality control, including factory testing of each cassette, further assures you of total reliability and highest fidelity, always.

Versatility. The new Fuji FX-I 120 μ s normal-bias formulation is ideal for use with home, portable and car decks; because Fuji FX-I is completely compatible with every normal-bias machine.

Bias Acceptability. To ensure perfect compatibility between your machine's factory-set bias and your tape, you need a tape with a wide range of bias acceptability. Like the new Fuji FX-II 70µs Beridox cassette. Its bias latitude is much greater than most other high-bigs formulations.

Wow and Flutter. The friction created by conventional cassette housings may adversely affect the wow and flutter performance of your cassette machine. So Fuji designed a new housing for the FX-I and FX-II tapes. With unique tellon coated waffled slip sheets, convex guide rollers (for more accurate tracking) and improved pressure pad, the new Fuji housing substantially reduces friction.

So to get the best possible performance from your cassette machine, to make your music sound clean, clear and crisp, visit your Fuji dealer today. Tell him you want to upgrade your hi-fi. Tell him you're ready to Fuji-Fi.

MAGNETIC TAPE DIVISION/FUJI PHOTO FILM U.S.A., INC.

Empire State Building/New York, N.Y. 10001

Enter No. 81 on Reader Service Card

The Pulsating Hemisphere



A pulsating sphere represents one ideal of loudspeaker design. Such a speaker could be made any size desired and would still have completely omnidirectional output at all frequencies. For use close to a room wall, a pulsating hemisphere would be equivalent.

But in practice it has always been necessary to compromise between dispersion and output capability. Making a normal tweeter smaller increases its high-frequency dispersion, but reduces the amount of acoustic power it can radiate. With all traditional horn, cone, and piston-type tweeters (including domes) it is not possible to achieve really satisfactory performance in both respects simultaneously. Flat-panel radiators are especially poor in highfrequency dispersion. And those of cylindrical shape, while having excellent horizontal dispersion, do not do well vertically.

There is now an elegant way to avoid this "either/or" dilemma. The Convex Diaphragm tweeter (used in all Allison loudspeaker systems) has as much cone area as a piston 11/16 inches in diameter, and can radiate as much acoustic power. But it does not operate as a piston. Generally convex in shape, the side of the cone curves inwardly to the voice-coil diameter, and the outside edge is fastened securely to the mounting plate. Because there is no compliant suspension the entire cone surface is forced to flex (changing its radius of curvature) as the voice coil moves axially. Every point on the cone moves diagonally, with an in-phase component of motion perpendicular to the voice-coil direction as well as a component parallel with it.

The tweeter thus simulates the motion of a pulsating hemisphere to a remarkable degree.

Complete technical specifications for all Allison loudspeaker systems, and a statement of Full Warranty for Five Years, are available in our new catalog (free on request).

ALLISON ACOUSTICS

7 Tech Circle, Natick, Massachusetts 01760

siderably less peaking. However, as mentioned earlier, the need for reduction of the lateral resonance is minimal compared to the need for vertical control, since a record would not have lateral warps and the structure-borne noise is principally vertical.

A critical factor in the design and application of the dynamic stabilizer is that of minimizing noise generation. Several features were incorporated in the design to guarantee that noise would be insignificant. A specification of at least 6 dB below typical values of groove echo puts the noise well below the noise level of commercial discs.

Control of Static Electricity

As mentioned in Part I, variable attraction of the cartridge to the record can seriously effect sound quality. Because static electricity is such a persistent and erratic problem, it was felt that the V15 Type IV should incorporate an effective means of nullifying its influence. The Dynamic Stabilizer incorporates a bundle of graphite fibers bonded to a metal carrier, which, in turn, is pivoted on the stylus grip. Thus, the fibers wipe the charges from the grooves which are about to be played. Care has been exercised to maintain a conductive path through the fibers, carrier, bearings, and stylus grip to cartridge ground. The surface of the record, therefore, is effectively grounded through the stabilizer during playback.

Even in the "up" position and not contacting the record, the fibers perform a destaticizing function, reducing the threshold voltage (see Part I) to about half the level it would otherwise attain. In playing position, the Dynamic Stabilizer reduces even a strong charge to negligible proportions in the course of playing a record. Since the carbon filaments are offset toward the center of the record, charges are removed before the stylus reaches the portion of the groove to be played.

A record initially charged on both sides and played on one side will experience a reappearance of the charge on the record's underside when it is removed from the turntable. This is due to the electrostatic field concentrated under the record while on the turntable and not available to the Dynamic Stabilizer.

In addition to destaticizing the playing surface, the graphite fibers are effective in sweeping dust particles from the grooves before the stylus reaches them. The absence of static charges makes the sweeping job much more effective than non-conductive bristles and their resulting charges would produce.




Fig. 21—The Shure V15 Type IV Stereo Dynetic phonograph cartridge.

Thus, we feel that our investigation has resulted in a phonograph cartridge system (Fig. 21) which effectively deals with the problems caused by static electricity. Eliminating discharges and electrostatic attraction—making dust and particle removal much more effective—and stabilizing the arm against spurious excitation have resulted in a significant improvement in record reproduction.

Summary and Comments on the Future

We have considered two aspects of phonograph reproduction, playback of the modulation in the groove under ideal conditions and the effects of practical, non-ideal conditions. Playback under ideal conditions presents some very challenging requirements including tracking over a broad dynamic range, reproduction of the complete audible spectrum, and maintenance of adequate separation for good stereo reproduction. These requirements must be fulfilled with a minimum of distortion, while at the same time providing a maximum of record and tip life

As stringent as the requirements of playing back the modulation are, consideration must also be given to the practical conditions that exist in the normal, non-laboratory situation. We have described a phonograph cartridge system which offers a means of controlling the most significant practical problems, namely: 1) undamped low-frequency resonance excited by record warp and structure-borne noise, 2) the effects of electrostatic charges, and 3) dust and dirt on the record surface.

Extensive testing has shown that control of these conditions provides a significant improvement in phonograph reproduction.

AUDIO • June 1978

WHY YOU SHOULD INVEST IN THE NEW FISHER LINEAR MOTOR TURNTABLE INSTEAD OF THE OLD KIND.

Direct drive used to be the "state of the art" in turntable technology. Not any more. Now there's the Fisher MT6225 linear motor turntable. 120 poles vs. 12 in the old kind.

Conventional direct drive motors use a rotor divided into a number of "poles" (like sections of a pie). The magnetic field coils rotate the platter by alternately pushing and pulling on these poles. Typically, 12 push/ pull cycles produce one revolution of the motor. Unfortunately, 12 poles produce a certain amount of flutter, vibration, and "cogging"

In the Fisher MT6225 we solved these problems by replacing the conventional armature with a ferrite band around the platter containing not the old 12, but 120 poles. So instead of 12 strong pulls per revolution, the platter receives 120 gentle tugs. The payoff in smoothness is obvious.

Phasing out flutter But we weren't through. We added a unique drive system with three separate field coils driven 120° out of phase, so their drive impulses overlap to produce constant, linear motion.

Your last turntable?

As revolutionary as the linear motor system is, it's also extremely simple and reliable. With only one moving part (the p_atter) and solid state electronic control, there simply isn't much to go wrong. So the MT6225 will perform as great on its 10,000th record as on the

You can own this Fisher eng neering masterpiece for only about \$200*, complete with superbly balanced tonearm, base, and dust cover. Or get linear drive with a slightly different tonearm for just \$180* in our MT6224.

Either way, it's an investment you'll always be happy with even after you've played your 10,000th record.


Other Fisher turntables start at \$130*. Fisher components are available at selected audio dealers or the audio department of your favorite department store. For your nearest dealer, call tollfree 1-800-528-6050, ext. 871 from anywhere in the U.S. (In Arizona, call toll-free 1-955-9710, ext. 871)

"Manufacturer's suggested retail value. Actual selling price is determined solely by the individual Fisher dealer



The first name in high fidelity.





he disco boom that erupted across the U.S. in the middle of 1975 not only shows no signs of abating as far as new clubs in new areas are concerned, but now has been crossing over from the mobile operation into the home.

As a result, more companies—both traditional hi-li and audiophile firms, sound reinforcement veterans, and the newer breed of custom disco sound manufacturers—are designing a wider lange of products designed to fit all budgets and all "environmental" situations that might arise.

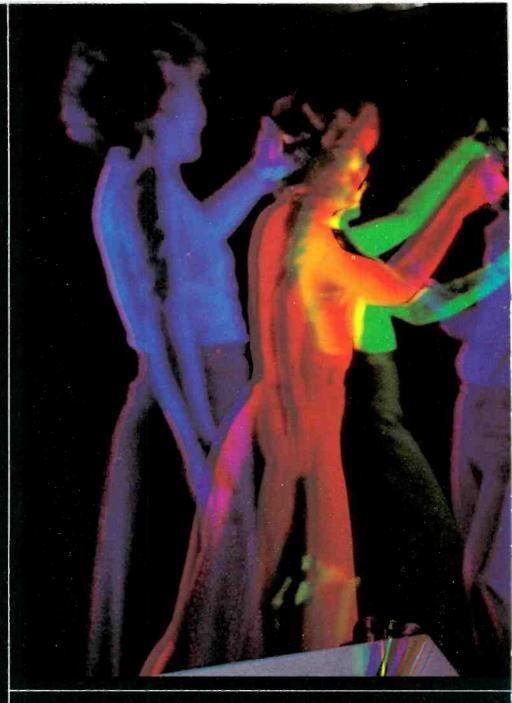
On the retail scene, a growing number of chains are acking "disco corners" to demonstrate the expanding array of equipment being offered, and those that got n on the ground floor—like Hanvey Sound in New York—are rapidly establishing themselves as a full-service location for both the professional disco operator and the growing number of consumer "discophiles."

The discophile has a wide range of product brands from which to choose, for as club respondents to Billboard magazine's second industry-wide brand-usage survey this year indicated, with the exceptions of Technics for turntables, Shure for microphones, and Stanton for cartridges, no equipment category is dominated by any one company.

What the buyer has to be wary of are the equipment specs. The industry is littered with a number of casualties from both the traditional audio field—those who tried to pass off consumer units for the heavy-use disco operation—and the new custom manufacturer, who came in for the "fast buck" and wound up empty, along with a number of gull ble customers.

Disco components are designed for hard punishment—power amps and speakers built for high decibel output; turntables with fast start-up, good isolation, and minimal feedback; low-mass cartridges able to take back cueing; versatile mixer/preamps geared to handle a variety of phone and tape inputs, plus fading, cueing, and monitor functions, and equalizers that are becoming vital in both the program and room areas.


As the Billboard disco equipment usage survey indicates, the emergence of the sound specialist has led to the growth of custom suppliers and packagers, who now are competing in the marketplace with more traditional audio firms in offening custom-built mixers and preamps, as well as bastardized speaker systems with efficient crossover networks using the best high-power-capacity components available from all sources.



The result is that designers and packagers—and the emerging discophile—more often than not are "mixing and matching" in their components based on the needs of their particular operation or home situation, rather than simply choosing the most "popular" brand. This key factor should be

kept in mind when checking the survey results below.

In addition to Technics for turntables, Shure for microphones, and Stanton for cartridges, other category leaders include Meteor Light & Sound, mixers; JBL, speakers (including components); BGW, power amplifiers; Bo-



Stephen Traiman

AUDIO • June 1978

zak, preamps; Soundcraftsman, equalizers; TEAC, tape decks, and Koss, Feadphones.

Survey respondents by percentage, for each type of equipment are:

Turntables—Technics, 62%; Russco, 8%; QRK transcription), 7%; Ploneer, 5%, and others, 18%, including BSR, Garrard, Gates, VE, Kenwood, Marantz, Sparta, and Thorens. (Thorens had a much larger initial snare of the market with its TD-124 unit, which it then discontinued despite protests from its L.S. distributor. Technics, in contrast, continues to expand its "disco" line with obvious results.)

Power amps—3GW, 17%; Crown, 15%; McIntosh and Phase Linear, each 11%; Cerwin-Vega and Dynaco, each 8%; SAE, 1%; Pezvey, 3%, and others, 23%, including Altea, Bose, Erath, Harman Kardon, Heathkit, Pioneer, Sansu, and Yamaha. (This is the "closest" category as many firms are effering high-power units—150 wasts rms/channel and up—with overload a routity.)

Mixers—Meteor, 20%; ∃czall, 15%; Cerwin-Vega, 13%; CLI, 12%; Showco and Sony, 6% each and others, 29%, including Disco Scene, Erath, Peavey, Russco, Sparta, TIAC, and Yamaha. (Another close grouping, where crossover professional units are competing with the newer custom-tailored models for disco operations.)

Speakers—JBL, E3%; Altec 17%; Cerwin-Vega, 16%; Bose, 7% GLI, 4%, and others, 24%, including BeleC. Venturi, Electro-Vc ce, Erath, Kipsch, Peavey, and Yamaha. (JBL in particular, and Altec as well, get as many mentions for providing key compenents such as drivers and tweeter arrays to many custom manufacturers.)

Preamps—Boza=, 13%; Crown, 12%; GLI 9%; Mc ntosh, 8%; Zerwin-Vega, 6%. Dynaco and SAE. ezch 5%; Marantz, Shure and Phase Linear, each 4%, and others, 26%, including Altec, Erath, JVC, Harman Kardon, Peavey, Pioneer, Realistic Soundcraftsman, and URE. (Some overlap here with mixers, as a growing number of units are combination mixer/preamps.)

Equalizers—Soundcraftsman, 27%; SAE, 15%; Tapco, 11%; Spectro Acoustics, 6%; Cerwin-Vega and JVC, each 5%, and others, 31%, including Bose, BSF/ADC, Crown, Dynaco, MXR, Pioneer, Realistic, and Shure (Probably the fastest excanding component category, as the equalizer has rapidly become one of the more important tenvironmental" factors in the club, mobile operation, and the home)

Tape decks—TEAC, 39% Sony 17%; Akai, 14%; Pioneer 7%; Panasenic, 6%, and others, 17%, including Dokorder. Revox and Nahamizhi. (Al-

3009 Series I

à

cannot produce resonances tha can be heard or measured."

where the choice of pick-up is arm mass or insufficient damping not limited by excessive tone-.s Series III of resonances. "The SME tone-arm

pick-up arm which enables high as well as low compliance 'Our technical test of the Series doubt that SME has succeeded /// tone-arm shows without any developing and producing cartridges to do their best."

arm pe5Hz, and the damping of resonance is so good tnat a stiff (low compliance) cartridge with a soft (high olaced above the critical area so low that the resonance the The effective mass of compliance) pick-up requency below

The above comments were made

by Knud Søndergaard conclud-

detailed technical review

precision pick-

Series III

of the Ø

ing

December

Write to Dept 1448, SME Limited, Steyning, Sussex, BN4 3GY, England Exclusive distributors for the U.S: Shure Brothers Incorporated, 222 Hartrey Avenue, Evanston, Illinois 60204 and in Canada: A. C. Simmonds and Sons Ltd, 975 Dillingham Road, Pickering, Ontario, L1W 3B2

so a growing category, as more clubs and discophiles are using the alternate tape source along with their twin turntables.)

Phono cartridges - Stanton, 51%; Shure, 33%, and others, 16%, including AKG, Audio-Technica, Empire, and Pickering. (Another good example of how a traditional hi-fi company, Stanton, tailored a product to the market the 681EEE cartridge—and wound up with a significant share.)

Microphones - Shure, 61%; AKG, 12%; Electro-Voice, 7%; Sony, 4%, and others, 16%, including Beyer Dynamic, Sennheiser, and Unisphere. (A

further example of how a veteran audio firm, Shure Bros., came up with a series of mikes geared to disco applications, among other versatile uses, and seized lion's a share of the mar-

Headphones — Koss, 35%; Sennheiser, 19%; Pioneer, 15%; Realistic, 7%; AKG, 5%,

and others, 19%, including Audio-Technica, Beyer, Le-Bo, Panasonic, Spectrum, and Stanton.

The one key area not covered in the survey, and of particular interest to the discophile, is the mobile console that is perhaps the fastest growing category of equipment. As some areas have become overpopulated with clubs, the expansion of the mobile disco disc jockey has been nothing short of remarkable. It is virtually impossible to find any area of the country that doesn't have one or more enterprising entrepreneurs ready at a moment's notice to bring his portable equipment array to an event or location, be it large or small.


This same equipment is also finding favor with the expanding cult of discophiles, as it is generally packaged more attractively and economically, incorporating all the key components necessary for generally acceptable sound enhancement.

Among portable suppliers are Meteor Light & Sound, Audio Transport Systems, and Musical Instrument Corp. of America here, and a growing number of import lines that include Citronic, Futuristic Aids Ltd. (FAL), and Soundout Labs, all from Britain.

Meteor Light & Sound brought its disco know-how across the Atlantic from England, and this growing sub-

sidiary of Hammond Industries was one of the first to offer a portable disco console, either equipped with its own components or "equippable" with any other company's. It features a fold-away design into a transportable 18- by 52- by 21-inch container, and becomes a full-height, floor-mounted control console when set up. The unit can be purchased with any of Meteor's Clubman mixer/preamps, new power amplifiers, Beyer microphones (Hammond is the U.S. distributor), turntables, and headphones of choice

Audio Transport Systems is another one of the new breed of custom equip-



ment firms that has tailored a line to the disco market. The portable system, previewed at Disco I and shown at both the Consumer Electronic Shows, along with the Audio Engineering Society displays, offers twin Russco or Technics turntables, along with the ATS DC-202 preamp/mixer and any one of its three speaker systems.

One of the new entries in the portable area on a more economical level is the line of mixing consoles debuted at Billboard's 1977 Disco III show and seminars in New York by the LaTec International division of Musical Instrument Corp. of America. Ranging from \$349.00 to \$849.00, the three models offer a variety of features up to their top-of-the-line auto-fade system that allows "hands free" operation of the microphone without touching sound levels.

Soundout Laboratories of England was one of three British firms debuting their portable lines in the U.S. at Billboard's Disco III. The series of mono and stereo consoles is topped by the Stereo VII with a reinforced Fiberglas cabinet design, offered with or without two built-in, 200-watt power amps. The U.S. distributor is Lights Fantastic.

Another English firm lining up a U.S. distributor is Futuristic Aids Ltd. (FAL). which has Capitol Stage Lighting handling its line of portable consoles

65

The Magnificent E's by Wharfedale. Unusually Efficient. Exceptionally Clean.

For years, Wharfedale speakers have been noted for their exceptionally clean and faithful music reproduction. Recently, however, American music lovers have also demanded high speaker efficiency. So we at Wharfedale created a new loudspeaker series—computer optimized, with new driving elements and extremely sophisticated crossovers—that simultaneously achieves unusually high efficiency and extremely flat, widerange response.

How well we met our design goals is attested by expert evaluation.

"In the E-70, the Wharfedale engineers have achieved their goal of very

flat, wide-range, low-distortion performance in a speaker having unusually high efficiency. Our live-room measurement gave a slightly higher efficiency reading than Wharfedale's already exceptional anechoic rating, and the 98-dB SPL we measured... represents the highest speaker efficiency we have measured to date.... The overall frequency response ... is exceptionally flat...."*

"The Model E-50 (is) exceptionally clean and easy-to-listen-to.... The woofer's response, from 50 to 300Hz, was exceptionally flat.... The high efficiency... was dramatically illustrated by the Model E-50's ability to deliver a

95-dB SPL at 1 meter when driven by 1 watt of random noise in the octave centered at 1000Hz.... It can produce prodigious levels of very clean sound....."**

Write to us for the name of your nearest Wharfedale dealer and ask for full product and technical literature on the E-70's and E-50's. Then listen to the dynamic new sound of Wharfedale.

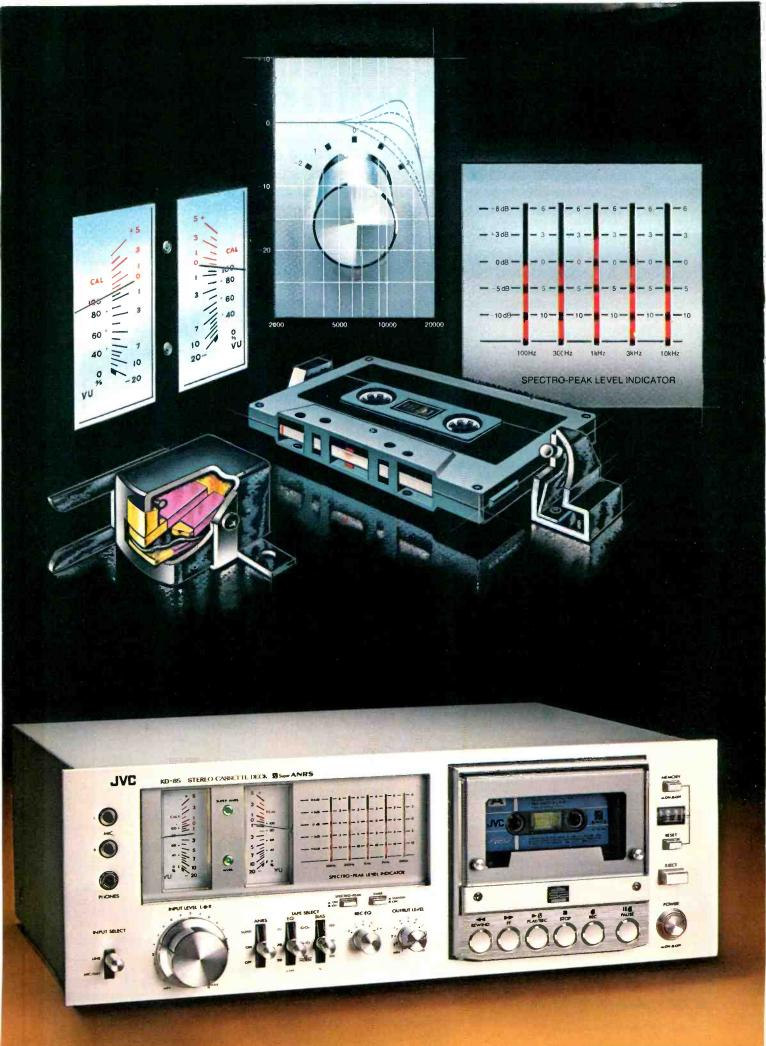
Excerpted from Julian Hirsch's (Hirsch-Houck Labs.) test reports on the E-70 in Stereo Review. May '78* and on the E-50 in Popular Electronics. April '78* ©

Ziff-Davis Publishing Comatched walnut veneer



RANK HIFI Inc., 20 Bushes Lane, Elmwood Park, New Jersey 07407 (201) 791-7888





THE JVC CASSETTE DECK.

It gives you more of what other decks wish they could.

Some day there'll be totally automatic, absolutely foolproof, distortion-free cassette deck recording. And when it happens, JVC will develop the technology to achieve it. But until then we've come mighty close to it. Our new collection of quality cassette decks embodies exclusive and advanced features that thoroughly reinforce our reputation for innovative thinking.

EXCLUSIVE SPECTRO PEAK INDICATOR SYSTEM

The new KD-85 and KD-65, for example, offer more positive recording control than ever before. The reason is the newly developed and exclusive JVC Spectro Peak Indicator system. With almost recording studio vigilance, 25 instant-responding LED indicators offer you fail-safe protection against distortion produced by tape over-saturation. For the first time, you can constantly visually monitor the levels of five low-to-high frequency ranges. Then, on playback, the Spectro Peak Indicator display lets you actually see how successfully you reproduced the music.

EXPANDED DYNAMIC RANGE AND BETTER NOISE REDUCTION

If you've ever had difficulty recording without distortion the sudden high peaks of a piercing jazz trumpet or the head-snapping clash of cymbals, you'll appreciate the value of our Super ANRS. Developed exclusively by JVC, it applies compression in recording and expansion in playback to improve dynamic range at high frequencies. But it doesn't stop there. Super ANRS is a highly effective noise reduction system that reduces tape hiss by boosting the signal-to-noise ratio as much as 10dB over 5,000Hz.

NEW HEAD DESIGN

Most other makes of cassette decks opt for either permalloy or ferrite tape heads. JVC gives you the best of each with our own Sen-Alloy head. It combines the sensitive performance of permalloy with the extreme longevity of ferrite.

GET THE MOST OUT OF ANY TAPE

JVC also gives you freedom of choice in the tape you use. Because whichever type you select, you'll extract the most performance from it with our matchless recording equalizer circuit.* This unique JVC feature lets you fine tune different combinations to get optimum high level response from any tape on the market.

These innovations alone set JVC cassette decks apart from all others. Then, when you consider our other refinements like the precision ground capstan, independent drive mechanism,* or our gear/oil damped cassette door, plus top-performance specifications, you can understand why JVC gives you more of what other decks wish they could.

JVC America Company, Div. of US JVC Corp., 58-75 Queens Midtown Expressway, Maspeth, N.Y. 11378. Canada: JVC Electronics of Canada, Ltd., Ont.



Enter No. 24 on Reader Service Card

KD-85 (featured at left), Below. KD-65, KD-55 & KD-25 (top row); KD-10, KD-1770II & KD-1636II (bottom row). Not shown: KD-2, KD-2020, KD-3030 & KD-S201



*Not all features in all models

Record Jacket Art Books Compared

1. Technical Data

Title	Album Cover Album	Phonographics
Publisher	Dragon's World/ A&W Visual Library	Collier Books (Paperback)
Editors	Roger Dean/ Storm Thorgerson (Hipgnosis)	Brad Benedict/ Linda Barton
Designer	Uncredited	Rod Dyer
Text	Dominy Hamilton, et al.	Charles Perry/ Peter Plagens
Dimensions	12"X12"X ⁷ / ₁₆ "	9"X12"X ¹ / ₃₂ "
Pages	160	142
Illustrations	681 covers	133 covers
List Price	\$10.95	\$9.95


James Wizard Wilson

Phonographics and Album Cover Album are examples of the "New Wave" of picture books pioneered by The English Sunrise. These books go beyond earlier soft-cover color picture collections, especially Album Cover Album which almost establishes a whole new category. In addition to its hundreds of captioned illustrations and a nice amount of useful text in appropriate places, it adds a very cinematic approach to its image editing and a pleasant attention to graphic detail. Its

Graphics by Wizard Studios Computers by 2005 A.D. best description is "book as toy." The following tests and comparisons reveal the similarities and differences between two books which are ostensibly concerned with the same subject.


Editorial Comparisons

These books form a rather remarkable dichotomy. *Phonographics* is very heavily oriented toward album art of the California airbrush-surrealist style, while the *Album Cover Album* leans toward the photo-mannerist school of album art as practiced by Hipgnosis. These biases are responsible for the books' being referred to in the art biz as "the Dave Willardson book," after *Phonographics'* cover artist and most prolific contributor, and "the Hipgnosis book," for the same reason.



The photographs also show the greatest similarity between the books; virtually identical picture grids within otherwise dissimilar page formats. It is interesting to note that even with poor image quality and the tiny (2-in. square) size of jackets on 16-panel grid pages, they still look good. This is a tribute to the power of good album graphics.

It's a bird! It's a plane! No, it's the Nakamichi 600 II.



The new 600 II Cassette Console does not leap over tall buildings in a single bound. It has no flashing lights. It doesn't have a built-in computer, and it won't make coffee for you in the morning.

But the 600 II does one thing better than any other cassette deck in its class: make recordings that are indistinguishable from the original.

Beneath its functionally elegant, sloped panel lies some of the most sophisticated engineering in the world. Thanks to Nakamichi's latest achievement in magnetic technology, the incredible SuperHead, the 600 II sets new standards for two-head cassette deck performance, with a guaranteed minimum frequency response of 35-20,000 Hz \pm 3dB.

These days, you can buy a three-head cassette deck for about half the price of the 600 II. But anything less than Nakamichi, regardless of the number of heads, motors, etc., would mean a compromise in sound quality.



Write for more information: 220 Westbury Avenue, Carle Place, New York 11514.



Products of unusual creativity and competence...

3. Entertainment Value

Since these are both "picture books," text other than captions is not of vital importance. We did award Bonus Points for extra entertainment, mostly based on introductions and other text.

Album Cover Album was awarded 10 points for its wellresearched Art History 101-style intro by Dominy Hamilton
its tour guide-style notes at the beginning of individual sections and the informative material in the back of the book
which details 'The Role of the Art Director," "Designing a
Record Cover," and "The Printing of Record Covers."

Phonographics was given five Bonus Points for its breezy, mostly well-informed introduction by Rolling Stone Editor Charles Perry, with Artist Author Peter Plagens. Once the reader overcomes the near unreadable typographic design, he will find a pleasant, irreverent look at the subject, more fun than the pseudo-ecclesiastical tone of Album Cover Album's introduction

ENTERTAINMENT VALUE RATINGS (EVR) ENTERTAINMENT VALUE IS (EV) J EV=ZX/Y+BP NUMBER OF ILLUSTRATIONS IS {Z} NUMBER OF PAGES IS (Y) LIST PRICE IN DOLLARS IS {X} BONUS POINT TOTAL IS (BP) RUN EVR: PHONOGRAPHICS (Z133)+(X9.95)/(Y142)+(BPS) (EV) IS 14.319 RUN EVR: ALBUM COVER ALBUM {Z681}+{X10.95}/{Y160}+{8P10} (EV) IS 56.605 DRAW CONCLUSION AND STOP ALBUM COVER ALBUM IS 395% MORE ENTERTAINING FOR THE MONEY THAN PHONOGRAPHICS. EIDIKON

As a result of this polarity, there is very little overlap of content between the books. This sort of picky examination of books tends to exaggerate the importance of details, so occasionally the lack of overlap appeared almost suspicious. For instance, Hipgnosis' lovely cheesecake cover for The Pretty Things' Silk Torpedo occupies two pages in Phonographics, while not even appearing in their own, so to speak, book.

The books are also different in their aspirations. Album Cover Album sets out to cover the whole history of the medium, with roughly half the book devoted to covers from the past 10 years. Phonographics is only concerned with the past 10 years' crop of jackets, and within that category it's mostly (and unabashedly) concerned with the product of the American West Coast. An analog as college courses would have Album Cover Album entitled "A Survey of Record Jacket Art" while Phonographics would be billed "California-style Album Graphics, 1967-77."

As to quality of selection, both books have their quirks. Album Cover Album's is that many inclusions were made seemingly because they fit into a particular category, with no evident concern for their normal standards of selection. This must be considered a quibble, though, in light of the number of jackets in the book and its history-text approach to the subject.

Phonographics is not so easily excused for its quibble: The inclusion of much early unpublished (read unsold) albumstyle art by various heavy contributors to the book. With the possible exception of an early piece by the brilliant Mick Haggerty, the stuff is a waste of valuable color pages. Even the Haggerty is useful chiefly to indicate degree of improvement.

Graphics and Design

First of all, Album Cover Album's record jacket-shaped and sized format is so appropriate to its subject matter that Phonographics use of the more common 3x4 proportion seems like a matter of expediency rather than taste. It would probably never occur to a Phonographics purchaser to keep it next to his audio system with the records, but that's where the Album Cover Album nearly always ends up. Its heavier cover gives it the same rigidity as an album, so it leans nicely against a speaker enclosure. Thus, it tends to get used more because it's out in the open, rather than enshelved with the other books.

The cover graphics of both books strongly reflect their respective editorial styles and orientations. *Phonographics* shows its California origins and West Coast outlook with its splashy title rendition sloshing in deft mustard abandon across a bloated airbrush caricature of a paintbrush, which assumes the role of tonearm to a record disc beneath. However, the wasp-like tip of the brush isn't playing the record, it's depositing a thin trail of the amber title ooze onto the grooves. The image projected by this illustration probably does for serious audiophiles what Neon Park's *Weasels Ripped My Flesh* cover does for people with toothbrush-intorazor nightmares. Yeeow!

There are no specific credits furnished for *Album Cover Album's* cover, but one can safely assume that the typography and lettering are by Roger Dean, artist-publisher, one of the book's editors. The photo-collage illustration is surely by Hipgnosis. It has been souped-up and worked nearly to the point of death. In order to achieve the ultra-violent blue of the sky and the fingernail red of the T-Bird hood in the foreground, the red, blue, and yellow dots which compose the image are so cranked up that in areas where there are dots of all the colors, such as in the green grass, the color saturation shifts greens into muddy browns. The resulting blasted-heath effect detracts from the otherwise "classy" packaging of the book.

Interior Design

Although the test volumes have different dimensions, comparison measurement reveals that their picture grids are virtually identical in size (8½ in. square). This similarity of grids and how the page designs are affected is graphically displayed in the "Formats & Frequency" box. As may be seen, the Album Cover Album grid is surrounded by wide margins, while Phonographic's grid is stuffed into a narrower page with almost vestigial ¼-in. top and side margins. This layout tightness does add a sort of dynamism to the viewing process. Forced into this proximity, illustrations tend to either fight to the death or take on whole new personalities. Many jackets appear to be wrap-arounds, whether they began that way or not

Album Cover Album's more open page design is further enhanced by the light, neutral-color tones surrounding its picture areas. This little detail, while probably not costly, really improves viewing. It totally conceals the paper beneath,





There are probably beautiful musical passages on many of your records that you've never heard. And you never will unless your caruidge is sensitive enough to clearly revea. all the subtle harmonics within the audio spectrum.

Today's sope inticated direct to disc technology has raised the quality of disc technology has raised the quality of disc technology has raised the state of the art. You need a cartridge that does just can to these fine recordings: an ADC cartridge. With an ADC cartridge, you will find the state of the art has been brought almost to the state of perfection.

Long known by andiophiles for incredibly pure sound reproduction. ADC zeruidges have also proven their amezingly low record wear. This year, they have ever surpassed the his less.

First, the estiment remarkable new ZLM with the unique ALIPTIC stylus. It combines the better stereoreproduction of the

elliptical stylus shape with the onger, lower wearing, vertical pearing radius of the Shipata shape. As a result, sound reproduction is completely transparent and clean, individual instrument placement is more easily identifiable. And requency response is ruler flat ±1dB to 20kHz and ±1½dB to 26kHz. It tracks at ½ to 1¼grams.

Then there's the new XLM MK III with the same reduced mass, tapered cantilever but with a rule elliptical shaped rule eliptical shaped rule has 50% lower mass than our previously lowest mass XLM MK III to tracks at \$\frac{1}{2}\$ grams.

The CLM 36 MK III with the nnovative Diasa disprical nude tip also has excellent freque vey response, wide separation and an incredibly clean secund. It also tracks at 31–11/2 states.

Tacks at $^31-1\frac{1}{2}$ gams.

The CLM 3.4 MK. II offers elliptical shape and Tacks as low as

Enter No. Ton Reade. Service Card.

1 gram with flat response out to 20kHz±2dB.

The QLM 32
MK III is a 2-4
gram elliptical
with great sound.
It's one of the best
budget ellipticals around.

And ideal for automatic changers, the OLM 30 MK III is a 3–5 gram conical stylus that's compatible with a wide range of styre equipment

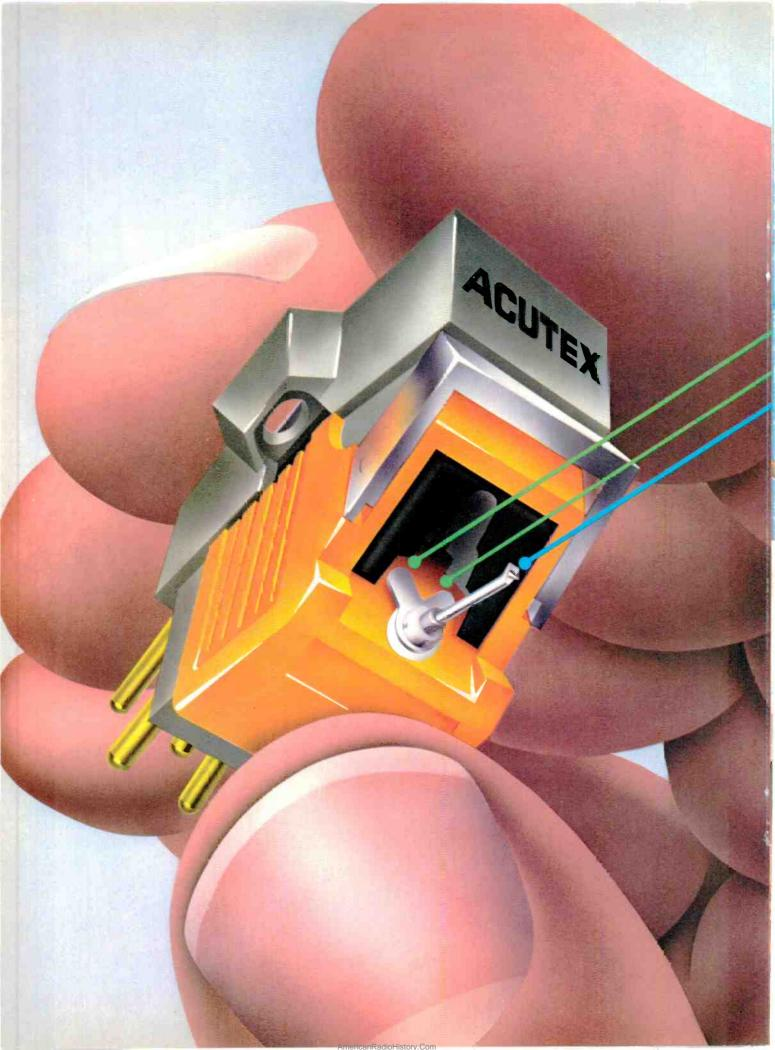
of stereo equipment.
The ADC cartridges.
Think about it. You
probably don't even
know what you're

missing A D C

LSR Company
Audio Dynamics Corporation
Pickett Disuict Road

New Milford, Conn. Q6776

ZLM



CREATING THE WORLD'S BEST STEREO SEPARATION WAS AS EASY AS X,Y,Z.

If you were asked to describe the performance of your stereo system, you'd rattle off the typical statistics.

Watts per channel. Woofer size. And of course, frequency response.

> But chances are, vou'd be hard pressed to say how much your cartridge separates the left channel from the right. Yet, of all stereo specifications, none is a better judge of how well your system reproduces music than stereo separation. Because the greater its separation, the more three dimensional your music sounds.

Unfortunately, while other components have improved dramatically every year, cartridges have remained basically the same for twenty. Until now.

AN ACUTEX CARTRIDGE DOESN'T GET ITS SIGNALS CROSSED.

To understand how unique an ACUTEX cartridge is, you have to know something about the common cartridge.

There are two major principles used to convert a record's grooves into electricity. Moving Iron and Moving Magnet.

With the first, the stylus arm, or "cantilever," is made of iron and wiggles near a coil and magnet inside the cartridge. In the second, a tiny magnet attached to the cantilever wiggles near those coils.

Both have drawbacks. A moving iron is a much weaker generator of electricity than a moving magnet. But a moving magnet is much heavier. Its increased weight can wear out your records faster, and might destroy certain high frequency passages at first playing.

Even worse, stereo separation is only fair in either case. Because one iron or one magnet is the source for two channels. But five years ago, some inventor had a brainstorm.

Instead of a single magnet attached to the cantilever, he used two. One for the left (X) and one for the right (Y).

Instantly, the cartridge's output rose and stereo separation improved.

It was good, but not good enough. Since it was heavier. And when (X) wiggled it also caused (Y) to wiggle slightly; causing some left channel signals in the right channel.

There was no barrier to stop that cross talk, and stereo separation suffered. ACUTEX created the barrier. With

basic geometry.

OUR BOTTOM-OF-THE-LINE BEATS THEIR TOP OF THE LINE.

First, we increased output even fur-



ther by making the cantilever itself magnetic (Z). Thus we had three moving magnets at 90-degree angles to each other; each in a separate plane in relation to the coils.

So when a record played, (Z) canceled out any spurious signals created in the left channel by the right.

And vice versa.

Finally, because we placed one powerful magnet inside the cartridge inducing the magnetism into our three lightweight armatures—the weight was sharply reduced.

The result was stereo separation so great that our \$35 model rivals many of our competitors' \$135 models

And the two best ACUTEX cartridges surpass the separation specs all record companies use when cutting an album!

DIAMONDS, GOLD, AND PRECIOUS RECORDS.

Not only will ACUTEX deliver outstanding separation of your music, you'll hear more music to begin with.

Because ACUTEX's three armatures decrease record surface noise at the same moment they increase record signals. Soft notes especially sound clearer, with minimal snap, crackle, and pop.

Each ACUTEX cartridge was designed with a diamond stylus best suited for its purpose.

Our 315 model has a solid (nude) elliptical diamond with a frequency response through 31,000 Hertz. And the 320 provides a ruler-flat

response up to 45,000 Hertz, using a recently developed STR (Symmetrical Tri-Radial) diamond.

On all ACUTEX models, the terminal pins are gold-plated. This allows for maximum electrical contact to your other

stereo components.

Since we applied the principle of induced magnetism, ACUTEX has a very low Effective Tip Mass. Which means our cartridges are extremely gentle on groove walls, so you can play your oldest and most precious albums without permanent damage.

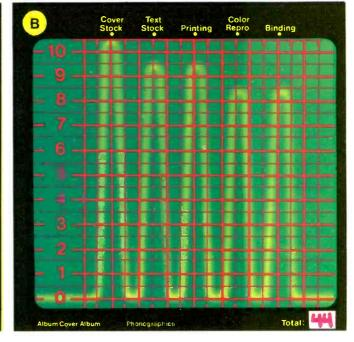
But frankly, all our words and pictures

won't convince you half as much as your ears. One listen, and you'll be convinced that until now, stereo sound this good was truly unheard of.

ACUTEX will be coming soon to selected hi-fi stores in your area.



Enter No. 3 on Reader Service Card



Ratings and totals on this test imply that *Phonographics*, although not as highly detailed as *Album Cover Album*, is actually of slightly higher quality, with greater durability. Fourweek bookbag stress testing verified this thesis; at the ter-

mination of testing *Phonographics* was still intact and presentable while the *Album Cover Album* was frayed, and its binding had begun to disintegrate.

which is actually cheaper than *Phonographics'* really expensive stock.

The inks used to print the interior of Album Cover Album are cleverly formulated to add to its glamour. The red, blue, and yellow inks are matte-drying, while the black ink dries glossy. As black is only used in illustrations or type, and every page is covered by matte color tones, pictures stand out from their backgrounds like decals. Yum-yum!

Quality Factors

The quality of materials and workmanship in a book determines its durability and also affects its appearance. Reproduction and printing quality determine the fidelity of its images and the legibility of its text. In rating quality factors, the books were scored on a 1-to-10 scale for each of five factors. The total points give a comparison score which is reasonably accurate.

The *Phonographics* liquid-laminated 12-point cover, while as good or better than other trade paperbacks, is overshadowed by the splendor of *Album Cover Album's* jacket. It's twice as thick and clad in a super-glossy, film-laminate coating. The effect is rather like a resilient piece of Formica countertopping, or the hood of a Corvette.

Phonographics' text stock, a beautiful matte-finish coated paper, edges out Album Cover Album's lesser stock. To be honest, the difference hardly matters, since almost no virgin paper surface shows in the Album Cover Album anyway. The book's ubiquitous color tints and other production tricks give an impression of high quality which the more workmanlike Phonographics lacks, but printing quality in both books is actually of mediocre level.

Color reproduction in both books ranges from excellent to awful, seemingly dependent upon size of illustration and the method used to color-separate the color images. Most pic-

tures in the books are taken from color transparencies of the original jackets, rather than from the jackets themselves. Although cheaper to produce because of convenience and automation, this type of separation tends toward a muddiness of imagery without extra dot etching, which costs more. I found no evidence of dot-etching in the smaller images of either book.

Album Cover Album has a sewn-and-glued hybrid binding that seems a little flimsy for a book of its size. Phonographics' binding is sturdier, but the copy I bought was marred by excessive adhesive on the inside of the cover.

The full-page bleed images in *Album Cover Album* are far superior to those of any other picture formats in either book. My explanation for the phenomenon is that images on bleed pages are taken from the original production negatives of the jackets on those pages. Murkiness and lint infest the nine- and sixteen-panel pages in *Album Cover Album* and the four-panel pages in *Phonographics*. It would appear that image quality was considered unimportant in the smaller illustrations of both books.

Conclusion

It is indeed unfortunate for *Phonographics* that it was released at the same time as the *Album Cover Album* because it's sure to suffer most in competition for the buyer's dollars. It would have done much better a year earlier, since it's basically a nice book when considered on its own merits. *Album Cover Album*, with its larger size, lavish detailing and wealth of imagery is sure to be a hit, even at its \$10.95 list price. More books like this one could kill off television.

Graphic artists, pop cognoscinti, and interested audiophiles should consider buying both volumes, as they work together nicely as a set, with *Phonographics* perceived as an amplified appendage to *Album Cover Album*.

76

Only one direct-drive semi-automatic has a concrete advantage.



If you want the precision speed control of direct drive and the convenience of a turntable that shuts itself off, you can choose from many brands.

But only the Kenwood KD-3070 has a solid advantage that can really make a difference.

Because the turntable base is made with dense resin concrete, it virtually eliminates acoustic feedback.

That means that no matter how loud you play your music, the vibration in the air won't couple vibrations to the tonearm and cause howl.

In fact, while we don't recommend it, you can actually place this turntable on top of a speaker and crank up your volume without causing feedback.

The same thought that goes into creating our resin concrete base goes into the design of our tonearm and turntable controls as well.




Dense resin concrete in base virtually eliminates vibration

And if that's not enough to convince you, consider this: You can buy the KD-3070 for less than \$175.00.*

That's a concrete advantage, too.

*Nationally advertised value. Actual prices are established by Kenwood dealers. Cartridge optional.





de last decade has seen rapid advancement in turntable technology. Some of the models commercially available have featured precision belt-drive systems, direct-drive motors with various types of closed-loop feedback schemes and a variety of other innovations.

An important goal in engineering turntables to high standards is to reduce the wow and flutter levels to some point well below the limit of human detection.

Rotating turntables, however, also have interesting uses outside the field of sound reproduction, and one finds that for certain scientific applications, the rotational speed constancy of the

turntable must be between 10,000 and 10,000,000 times better than the finest commercially available turntables.

There has been interest in developing such rotational apparatus in our physics laboratory at the Univ. of Virginia for a host of applications over most of this century, and recently we have succeeded in driving turntables at speed constancies never before achieved [1].

Our specific purposes in developing such instrumentation are three-fold: 1) We wish to do a laboratory experiment in which we can unambiguously test the theories which predict that the force of gravity gets weaker as time goes on [2]; 2) another experiment (currently underway) is one in which a study of the motion of rotating cylinders would tell us whether or not matter is being created in the universe [3], and, 3) it appears that we can test the earth's rotational speed fluctuation and wobble, measure latitude fluctuations, and study other geophysical phenomena by observing the forces acting on small masses placed on an almost totally constant-speed turntable.

Description of the System

The turntable we are currently using for these experiments is shown in Fig. 1. It is a 95-lb. brass disc that has been mounted on an air bearing with no mechanical contact between the bearing surfaces. Instead, the rotor of the bearing floats on a cushion of air approximately 0.0001-inch thick. The turntable (moment of inertia 500 lb. in.27 is mounted on a 500-lb. granite block which rests on damped pneumatic springs which sit on an 8000-lb. granite block. This, in turn, sits on four damping isolators, each consisting of eight steel plates separated by ribbed neoprene pads.

new drive for the table consists of a special motor with certain similarities to, but many differences from, commercial direct-drive motors. It consists of 50 coils facing inwaid (see Fig. 2) from the stator which "write" semipermanent poles in a 10-mil steel strip around a 12-inch diameter aluminum rotor. The coils are in

series with alternate ones reversed. As the rotor advances 1/25 of a turn, the drive signal has completed one electrical cycle and the motor operates synchronously. The main difference between this unit and an ordinary synchronous motor is that the partial "rewriting" of the poles each 1/25 turn ends up in an average pole position and strength being set up on the rotor. This greatly reduces the effects of pole asymmetry in position and strength and largely confines short-term fluctuations to the synchronous frequency which is much easier to filter out in the feedback system.

the drive signal has been generated from a function generator for wave-shape testing, but the precision source is a sine wave derived from a local oscillator phase locked to an atomic clock. This low-level signal is fed through a 200-watt commercial powersupply amplifier (Kepco Model BOP36- 5[M]) to drive the 15-ohm coil load. Figure 3 depicts the drive system schematically.

Other Drive Schemes

We have studied many different drive systems over the last three years, some more exotic than others, and a number of them are interesting and potentially useful. Two schemes on which we did only preliminary work are: 1) two permanent magnets were mounted on the bearing rotor, bracketing one such magnet on an arm from the stepping motor drive, and were aligned for repulsion, so that a "soft" magnetic coupling between the motor and table absorbed the sharp jumps at every step of the motor and 2) an eddycurrent drive we developed consisted of permanent magnets on an arm from the drive motor being rotated near a conducting disc on the table. This last provides the requisite "soft" drive but puts considerable demands on the feedback system. Both of these drives were ultimately replaced by a mechanically coupled stepping motor drive which will be discussed later.


Consideration of Speed Constancy

For audio purposes wow and flutter are of prime concern with absolute speed accuracy secondary, as few human beings can detect 1 per cent variations occurring over a period of several minutes. For broadcast purposes the duration of a selection may be important in which case absolute speed accuracy is needed. In our research, all of these factors are important, particularly the latter, and our methods of measurement may seem unconventional with respect to present industry standards.



AUDIO • June 1978

Fig. 1 - The turntable, air bearing, and optical lever are shown here. They are mounted on two stages of vibration isolation hardware, each stage being composed of a massive stone block supported by appropriate spring-like couplers. Some of the electronic components of the drive and speed sensor are shown in the background.



amplifier

vibration analyzer

80

In non-technical form the standard terms are defined [4]: "'Wow' usually refers to cyclic deviations (in the motion of the medium) occurring at a relatively low rate, e.g. a once-perrevolution speed variation of a turntable," and ""flutter' usually refers to cyclic deviations occuring at a relatively high rate, e.g., 10 Hz." Commercial turntables quote figures for both of these as low as 0.03 per cent and occasionally lower. The long-term accuracy of direct-drive turntables is usually governed by the accuracy of the drive oscillator, much as our own system. Typical quartz oscillators are good to about one part per million, i.e. to 3 sec. per month, which is also the accuracy of good quartz wristwatches.

For audio purposes such accuracy is sufficient but when one is studying a force like gravity which may change by as little as one part in 100 billion per year, speed drift must be much lower. Wow and flutter are somewhat less important since such effects average out in a long (one to two month) measurement provided they are small enough in magnitude, less than 0.000001, so that they do not generate effects in the signal through non-linearity.

Performance Measurements

One basic measurement of the turntable was in the undriven mode, determination of the Q or quality factor of the table. This was found from the slope of the exponential decay of the periods in coastdown tests and has the value of about 3000 at 331/3 rpm. (This number varies by about 10 per cent over a wide range of speeds.) This means that the decay time of the turntable is about 860 sec., i.e. the table speed falls to 37 per cent of its initial value in this period of time. It will coast visibly for more than an hour

The method of measurement used to obtain the coast-down results and others described below was to measure the periods of rotation. A block diagram of the method is shown in Fig. 4. An optical system called a "Jones Lever" uses a light source and split silicon photo-diode with appropriate lenses and slits which generate a pulse upon the passage of a mirror mounted on the table. A fast counter times pulse intervals. In principle, the timing resolution can be made as low as 0.00000001 seconds with this method. but with our simplified version the rotational periods were timed to about 0.000002 second. For a speed of 15 rpm this limits the measurement of fluctuations in the rotational periods to no better than 5 parts in 10 million

Careful measurements of individual periods have only been made on the

amplifier is in the foreground.

How to identify the world's finest tonearm.

True four-point gimbal centers and pivots tonearm mass where vertical and horizontal axes intersect. The four needle-point pivots are tempered and honed to produce microscopically smooth surfaces. Each pivot is matched to a ball-bearing race only 0.157 inches in diameter.

Unique counterpalance contains two mechanical anti-resonance filters which are apecially tuned to absorb parasitic resonances originating in the tone am/cartridge system and phassis

rigidity and lowest effective mass.

Straight-line tubular

shape provides maximum torsional

Tracking force is applied with a tempered, flat-wound spiral spring, centered around the vertical pivot. Stylus force remains perpendicular to the record even if the turntable is not level.

*The tonearm shown is part of our higher-priced turntables. But many of its precision features are found in our lowest-priced models: four-point gimbal, straight-line design; and controls for balance tracking force and anti-skating.

height are both adjustable, providing complete control of stylus setdown.

Cueing descent speed and

Vertical tonearm control sets and locks tonearm height at any point over an 8 mm range. Tonearm thus parallels record with any cartridge for precise vertical tracking without added mass of spacers.

Enter No. 17 on Reader Service Card

United Audio, 120 So. Columbus Ave., Mt. Vernon, NY 10553



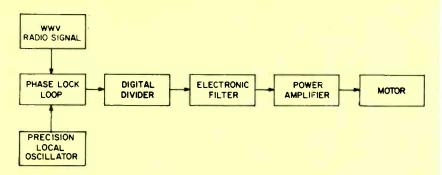


Fig. 3—The local oscillator output is phase locked to the WWV reference signal. After digital division and reshaping of the waveform, the resultant signal is amplified and used to drive the motor coils.

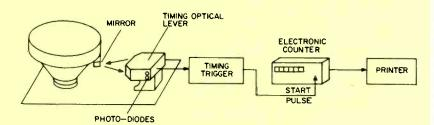


Fig. 4—The optical lever sends a light beam towards the table and receives a reflected light pulse from it once per revolution. The timing trigger provides a uniform pulse for starting and stopping the counter. The counter output, the rotation period length, is then printed on paper tape for later analysis.

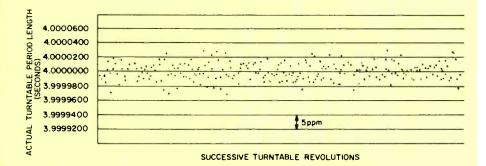


Fig. 5—Typical data depicting the small fluctuations in the driven turntable period are shown here. Each plotted point represents a single measured turntable rotational period.

old, unfedback, stepping-motor drive. Figure 5 shows a typical set of measurements of individual periods at 15 rpm for about 200 periods. The standard deviation of these is about \pm 5 parts per million and none exceeded \pm 8 parts per million. Thus the wow is less than \pm 8 parts per million or 0.0008 per cent.


Long-term variations were measured by averaging over times corresponding to 10, 100, or 1000 periods, thus bypassing the timing limitation mentioned above. This was done automatically by setting the 8-digit electronic counter to time and average these decade multiples of periods. In good runs the variations were a few parts in 10 billion over 1000 revolutions. That is, the average speed variations over 1000 periods were about 0.000000003 per cent at 15 rpm.

When reaching into regions of precision such as this, the reference clock for timing and for the drive must be much better than the usual temperature-controlled quartz oscillator. We used a local quartz oscillator phaselocked to a radio signal from WWV. Due to atmospheric variations the received WWV signal varies over short time periods, but this is averaged over long-term measurements: Thus our stability over short periods, e.g. an hour, was set by the local oscillator, this one having frequency fluctuations which were typically 0.0000000001; longer periods would have a precision traceable ultimately to the atomic clock at the National Bureau of Standards in Washington.

The measurement of flutter at levels of interest to us is a more difficult problem. As yet, we have no numerical results though we estimate that flutter with the old drive was comparable to the wow and will be better with our new drive.

A system for measuring flutter is now in the early test stages. It consists of the following: Laser light is diverged to a 3-inch diameter beam and passed through two 12,000-line transmissiontype encoder plates, one stationary, and the other rotating with the table. The transmitted, fluctuating light is then converged onto a silicon photodiode and the resulting electrical signal is amplified and analyzed. Although noise and alignment have prevented us, thus far, from using this system near the limits of its capability, we can, obviously, expect ultimately that Fourier analysis of the signal will lead to a very sensitive measurement of all flutter components up to about 10,000 Hz before aliasing sets a limit.

Our vibration isolating system is



The limited edition NR-1415. An important statement in pure power, styling and luxury of features.

It's an AM/FM stereo receiver with character.

View the features and controls that abound on the distinctive front panel. Features that let you be creative or simply listen to one of the world's finest receivers.

Looking inside, the tuner section has three dual-gate MOS-FETs to provide high gain, better selectivity (65dB normal/85dB narrow) and improved sensitivity (1.7 μ V normal/2.0 μ V narrow) when combined with a five-gang capacitor, the largest available.

Nikko engineers employ high gain and high performance ICs in the AM section and a phase-lock-loop FM multiplex circuit to minimize noise levels and offer

quieter performance.

For added smooth operation, four phase linear ceramic filters in the IF stage provide better separation and less distortion, effectively separating weak stations from strong stations.

Power Amp Section To balance the quality engineering of the NR-1415 and for wide bandwidth performance, a direct-coupled OCL pure complementary power amplifier is at the heart of the power section. It's the best signal amplification system ever devised.

And when combined with dual power transistors in parallel, the result is power and distortion figures which best Nikko's own heavyweight pro amp, the Alpha I.

In case you're wondering, the NR-1415 effortlessly supplies 175

watts per channel, continuous power output, into 8 ohms, both channels driven, 15 to 20 kHz, with no more than 0.045% THD.

Dual power supplies (an independent positive side and inde-



Protection Circuit

pendent negative side), are one reason for increased dynamic range. The power sections, and heavy-duty heat sinks, are easily removable, typical of Nikko's dedication to reliability and serviceability.

Other examples of Nikko's technology leadership are a very

sensible—almost wireless—connector system as well as a double protection circuit to maintain the NR-1415 at peak efficiency. In case you missed noting all the front panel controls, there's

mic mixing and choice of normal and narrow FM bandwidth.

Nikko engineers thought of everything and left our nothing.

Nikko engineers thought of everything and left out nothing. Yet, it's original and affordable.

That's why the NR-1415 is Nikko's ultimate receiver.

Nikko Audio

For those who take their stereo seriously

Nikko Electric Corp. of America 16270 Raymer St., Van Nuys, Calif. 91406 (213) 988-0105 In Canada: Superior Electronics, Inc. © Nikko Audio 1978

Enter No. 32 on Reader Service Card

There's only one way to decide which of these fine speaker systems you'd prefer. Compare them with the Ditton 44.

This array of speaker systems should give you an interesting experience in evaluation and selection. Except for their price range (about \$300), they have little in common. That is, with respect to size, shape, speaker complement and—to some extent—engineering approach.

Of course, all speakers should pursue the same goal: to be accurate, precise and faithful to the program material. And for a goodly number of music lovers, each of these speakers has come acceptably close to that goal. Which makes each of them a worthy challenger to the Ditton 44.

One fact about the Ditton 44 we can give you right now. It combines both high efficiency and unusually high power-handling capacity. As little as five watts brings it to realistic listening levels. As much as fifty watts are easily handled. And you'll find the listening level uncomfortably high long before the Ditton 44 is in danger of being overdriven.

The specialists we've selected to be Celestion dealers have critically-designed listening rooms that allow all components to be evaluated accurately and fairly. This, of course, is especially important when it comes to speakers.

84

These conditions make it very likely that you will be highly satisfied when you listen to the speaker of your choice in your own listening environment. Even more so, we believe, if it should be the Ditton 44.

The Ditton 44 by Celestion

An hermetically sealed three-way system employing a 1" dome super tweeter functioning from the 5 kHz crossover point to well beyond audibility, a 6" cone midrange that functions down to 500 Hz and a 12" bass transducer that is operational down to 30 Hz. Overall frequency response is 30 Hz to 40 kHz. Available in walnut or teak finish. 30" h x 14½" w x 10" d.

Celestion Loudspeakers for the perfectionist

Celestion Industries, Inc. Kuniholm Drive, Holliston, MA 01746 In Canada: ROCELCO Inc., Downsview M3J2J7

ning and se that ancy alnut

very effective in that the residual vibration levels are below our ability to measure them. With a Mechanalysis Model 350 Analyzer and its #544 probe, we find an average vibration level of about 10 micro-inches peak-to-peak on the floor, but internal instrumental noise completely overides any vibration on our table at a level of about ½ micro-inch rms.

Future Work

If vibration ultimately is still a problem, we will install a feedback system to correct this. It consists of three plates separated by two sets of stacked piezo-electric crystals. The upper "sensing" set senses remaining vibrations and puts out a signal which is amplified and fed back out of phase to the lower "motor" set which cancels out the vibrationally induced motion. In one such system at The International Bureau of Weights and Measures, Sevres, France, the vibrations are reduced by a further factor of 100.

Clearly, such measures as the above are not needed for everyone's stereo turntable, but for those of you interested in having a setup like this in your den, the price tag is roughly \$30,000

Finally, such a turntable needs a suitable cartridge and tonearm. In a future article we hope to report on the laser-optical pickup system we have conceived. Finely-focused laser light is guided to and servoed onto the record grove; then position-sensing detectors produce the two components of the stereophonic signals. A microprocessor sorts out the signal from record imperfections (the noise) by spectral analysis and provides appropriate control for the light beam as well as processing the signal. Such a system will be most useful if it can function with current records, and it seems likely that it can. The overwhelming advantage of such an arm is the delicacy with which it treats your records. The "stylus force" is only 0.0000000000000000000000000001 gram. A

1. G.T Gillies, Development of a Constant Speed Drive, Masters Thesis, University of Virginia, 1976.
2. R.C. Ritter and J.W. Beams, "A Laboratory Measurement of the Constancy of G," in On the Cosmological Variation of the Gravitational Constant, ed. P.A.M. Dirac and Leopold Halpern, (in press).

3 R.C. Ritter, G.T. Gillies, R.T. Rood, and J.W. Beams, "A Proposed Dynamic Measurement of Matter Creation," *Nature 271*, 228(1978).

4. Reference Data for Radio Engineers, International Telephone and Telegraph Co., (H. Sams and Co., Indianapolis, 1968), section 28, page 21.

AUDIO • June 1978

We just raised the standard of the industry.



new Koss PRO/4 Triple A.

We did it again. We took the incredible sound and precision craftsmanship of the Koss PRO/4AA that has long made it the standard of the industry and made it even better. Because the PRO/4 Triple A's extra large voice coil and oversized Triple A diaphragm reproduce a dynamic, full bandwidth Sound of Koss that carries you back to the live performance like nothing you've ever heard before. You remember it all: the expectant hush of the crowd . . . until suddenly . . . the night explodes with the glittering splendor of the all engulfing

performance. You're drawn to the full blown fundamentals and harmonics of each instrument. To the spine-tingling clarity of the lead singer's magical voice. To the rhythmic kick of the drum and the throbbing of the bass.

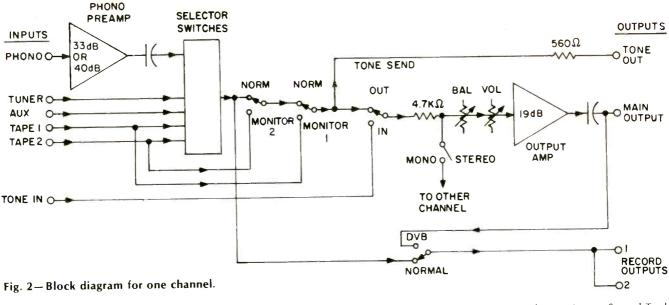
You see it and hear it all again, yet you're relaxed at home in your own private realm of listening pleasure. The PRO/4 Triple A's extra light construction and unique Pneumalite® suspension dual headband make wearing them as much of a pleasure as listening to them. And all the while, the Triple A's special, humanengineered, direct-contoured Pneumalite® earcushions create a gentle yet perfect seal for flat, low bass response to below audibility.

It's a whole new experience in stereophone listening. A new performance standard for those who set their standards high. Write c/o Virginia Lamm for our free full-color stereophone catalog. Or better yet, take your favorite records or tapes to your Audio Dealer and listen to them like you've never heard them before live on the new Koss PRO/4 Triple A.

%KOSS stereophones hearing is believing

KOSS CORPORATION, 4129 N. Port Washington Ave., Milwaukee, Wisconsin 53212 Koss International/London, Dublin, Paris, Frankfurt • Amsterdam • Koss Limited/Ontario • Koss K.K./Tokyo

Enter No. 26 on Reader Service Card




This IC is a new generation device which includes FETs in the input and output stages, offers unusually high speed, and good output drive capability. Figure 2 is an overall block diagram for the preamp.

Measurements

The 511 is a good performer on the test bench. No distortion measurements are plotted since the distortion was below

the residual of the instruments when using a Sound-Tech 1700A and a Crown IMA. Let it suffice to say that at 2 volts out of the phono preamp or 8 volts out of the main outputs, the IM distortion was below 0.002 per cent when loaded with 10 kilohms, and the THD was below 0.002 per cent at any frequency from 20 Hz to 20 kHz with same load. (It is expected that the distortion would be lower with higher impedance loads.)



88

INTRODUCING THE TEAC C-1.

We took a data recorder made for computers and built a cassette deck made for connoisseurs.



If you're critical about what you listen to, you should see the new TEAC C-1.

The C-l has a transport directly derived from recorders built by our Instrumentation Division for the world's major computer manufacturers.

Its motors are rated for thousands of hours of continuous use. Servo controls have a reliability factor of 10% and function switches are built to withstand repeated use in excess of 100,000 times.

WHY THE TRANSPORT IS SO IMPORTANT

For the C-l to deliver the kind of virtuoso performance we promise, it has to meter—not pull—tape with the utmost reliability. And that's a matter of mechanics, not electronics.

The sad fact is, many tape recorders are built by electronics companies with a short history of transport design. And transport mechanics is where most tape recorders break down.

Transport design—using materials that move and interact—is no simple science. It's an art that takes a long time to learn.

The art of mechanical design is one we've been practicing for

more than 25 years. And it reaches a high point with the C-1.

THE TRANSPORT

The C-l transport is a 3-motor/3-head dual capstan system. The closed loop dual capstans are linked with twin belts to produce a wow and flutter spec of just 0.04%. The capstan motor is phase-locked loop, so it's free from voltage and frequency fluctuations.

C-l pinch rollers are self-adjusting to get optimum tape pressure onto the capstans. Transport controls are LSI logic-operated and positive. Separate right and left input controls are cross-geared with friction coupling for one-hand control of channels.

A pitch control lets you vary tape speed up to $\pm 4\%$ (because tapes you get from others may not be as accurately recorded as those you give).

THE ELECTRONICS

There isn't a cassette deck made that can beat this combination of specs: overall frequency response with $Cr0_2-20\text{-}20kHz$, other—20-18kHz; Wow and Flutter—0.04% NAB, weighted; and Signal-to-Noise ratio—70dB with Dolby at 5kHz and up to -90dB with optional dbx interface module (Rx-8).

Another unique feature to the C-1, are plug-in bias EQ/cards that let you optimize the electronics to a specific brand of tape. Additional cards are available for various brands of tape. For distortion-free recording, peak program meters respond to signals with an attack time of 10 milliseconds in all audio frequencies and give you an accurate display of peak level up to +5dB.

Other C-1 features include an input selector switch for Mic/Mic-with-attenuation (20dB pad)/Line; a timer control for automatic record/playback start; a memory function for Auto-Stop/Repeat; and a folding stand for vertical or angled use. Naturally, the C-1 can also be rack mounted.

HOW MUCH

The TEAC C-1* has a suggested list price of \$1300, a lot of money by some standards. But when you consider its computer/instrumentation heritage—and what that means in terms of how long and how well it will run—it could be the most inexpensive tape recorder you can buy.

TEAC®

First. Because they last.

©TEAC 1978

*Also available in brushed aluminum.

TEAC Corporation of America • 7733 Telegraph Road • Montebello, CA. 90640 • In Canada TEAC is distributed by White Electronic Development Corporation (1966) Ltd.

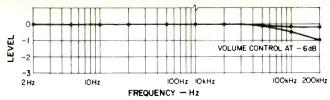


Fig. 3—High level output frequency response.

Frequency response of the output amplifier can be drawn with a ruler from 2 Hz to 20 kHz, and at the worst case setting of the volume control (-6 dB) was only down 1 dB at 200 kHz (See Fig. 3). Figure 4 shows the phono equalization error from 20 Hz to 20 kHz. Specifications on this unit could read ± 0.1 dB which is very good.

Figure 5 is an oscilloscope photo showing the preamp response to a pre-equalized square wave. The top and middle traces are the response to a 1 kHz input (scales 1 and 0.1 V/division), and the bottom trace is the input and, therefore, ideal response. Audio General's literature on the 511 shows much more impressive performance on a similar test. Their measurements indicate a small signal rise time of 10 nS and a delay time of 3.5 nS. Audio measured 85 nS rise time and 30 nS delay time. (To put these times in perspective, just remember that light travels in space about 1 foot in one nS. See the insert on page 92 for a pictorial explanation of rise time and delay time). The difference between the measurements made by AGI and those made by Audio might be due to the difference in the input and output points used for the two tests. AGI disconnects the ribbon cable from the main PC board and goes in with a 50-ohm terminated source. They then monitor the output before the output decoupling network, L1 and R1. Audio uses the phono jacks on the rear panel for input and output—which is the way the preamp is normally employed. David Spiegel, President of AGI, maintains the test does show the inherent speed of the amplifier, and that as a result of that speed, the stage will not misbehave when faced with moderate amounts or r.f. interference. The preamp is, in fact, quite immune to r.f. interference. Conventional input filters can be just as or more effective in suppressing such interference, though it should be pointed out that input filters present a complex load to the phono cartridge and in some cases could cause a frequency response problem.

Table 1 shows output amp noise and volume control tracking error as a function of volume control attenuation. As




Fig. 4 — Phono equalization error.

usual, the readings are band limited to either 20 Hz to 20 kHz or 400 Hz to 20 kHz. The full range measurements will always be higher, which is most often due to hum and 1/f noise (a crude measure of semiconductor quality and reliability). However, the ear's sensitivity to low-level, low-frequency noise is so far down that fairly large quantities of noise below 400 Hz may be inaudible. Hence, the 400 Hz to 20 kHz noise column gives the best indication of the quantity of audible "hiss." Tracking error is acceptable over most of the control's range, but could be a minor irritation in systems that use efficient speakers, a sensitive power amplifier, and a highoutput cartridge.

Phono preamp noise measurements are shown in Table 2. The first two columns are the conventional measurements made with a shorted input. The third column shows the increase in noise due to a 100 mH termination instead of the short. This measurement gives a better indication of the noise performance of the preamp when used with a real cartridge. Ideally, the reading should be the same; in the case of this preamp, the noise is still low enough to be useable with any cartridge save a moving-coil type. Signal-to-noise ratio is about -89 dB when referred to 10 millivolts

The remaining bookkeeping is compacted into Table 3. The consistency of the R and L channels gives a clue to the accuracy of the gain determining components. Notice that the gain of the phono preamp in the unit tested is about 33 dB. This is 7 dB below the more standard 40 dB at 1 kHz. By ordering the 40 dB model, a more usual signal level will be available at the tape output jacks, but the input overload levels will be reduced by the same amounts, i.e. 2.24 times lower. Naturally, the output level of the cartridge will be the determining factor.

Listening Tests

This review is being published later than originally planned because of some very interesting circumstances. The preamp's designer, Mr. David Spiegel of Audio General, came to this reviewer's home with a special double-blind switching





Record Ecology in DiscKit Form —you'll save more than money

DiscKit is a milled walnut tray and dust cover that saves you 15% with the Discwasher products in the kit. (\$46 versus \$54 separately)

DiscKit includes:1)
The Discwasher System Record Cleaner with D3 Fluid, 2) the Zerostat anti-static pistol and test light, and 3) the SC-1 Stylus Cleaner.

But you'll save more than money. You'll save your rec-

ords from imbedded microdust, your cartridge stylus from abrasion and your ears from a lot of static.

Record Ecology from Disc-

washer—a substantial bargain.

(Walnut tray and dust cover are available separately as

the Discorganizer, \$12.50.)

All from Discwasher, Inc., 1407 N. Providence Rd., Columbia, Missouri 65201.




Fig. 5 — Response of phono stage to preequalized 1-kHz square wave. Top and middle traces are at Tape Out with 12pF load at 1 V and 0.1 V scales per division, respectively, while the bottom trace is the test signal. (Note: Center trace shifted left for clarity; time scale for all traces 0.2 mS/div.)

box that enabled listening test subjects to make A/B listening comparisons with the AGI and other preamps.

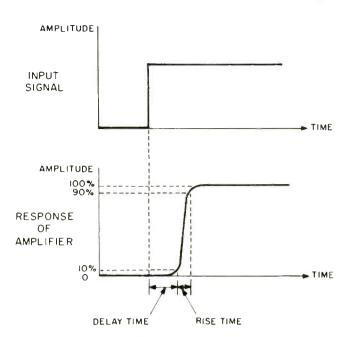
In addition to the usual A and B buttons, this box has three unmarked selections. The box internally programs each of these three other buttons to either A or B; its selection does not change during the test run. Since the programming is done electronically and randomly, no one knows which buttons are A and which B. The goal of the listener is to identify the mystery buttons by matching them to the certain A and B buttons. When the subject listener has reached his conclusion, a command to the box will cause it to display the answers and prepare another random selection for the following test run.

Table 1 – Volume control tracking error and output amp noise.

Attentuation	Trk. Error	Noise	
		20-20k	400-20k
0 db	0 db	$24\mu V$	23 μV
-5	8. +	31	31
-10	+ .6	29	29
-15	+ .4	27	26
-20	3	24	24
-25	+ .1	23	22
-30	+ .6	22	21
-35	+ .4	21	21
-40	+ .7	21	20
-45	+ .7	21	20
-50	+1.0	20	20
-55	+2.5	20	20

(Editor's Note: Audio General tells us that units made after August, 1977, have better tracking due to computer optimization of the volume controls, so that error is typically less than 1 dB from 0- to 60-dB attenuation.)

Mr. Spiegel began the testing by carefully matching the balance, volume, and frequency response of the AGI to several quite different preamplifiers. Various listeners undertook the task of identifying the AGI. At their disposal were numerous disc recordings, several outstanding phono cartridges, a pair of high-quality speakers, and the best headphones. The startling results of this double-blind test were that none of the listening panel, including this reviewer,



Pictorial explanation of delay time and rise time.

could distinguish between the AGI and any one of the several other units during the course of a single listening session lasting several hours!

However, at a later date, another subject, also a member of the editorial staff of this magazine, was consistently able through several tests to identify the AGI using an A/B/C switching system randomly and secretly connected to make the AGI one choice and a previously used preamp the second choice. This same subject also consistently identified the AGI's high-level stage, adjusted for a gain of 1, when compared to two pieces of "wire." This subject's short-term listening evaluation and subjective comments agree very closely with results and comments made by this reviewer after weeks of extended listening prior to the first A/B test mentioned

Table 2 - Noise, Phono Preamp

	20-20k	400-20 k	400-20 k
Term.	Shorte	d Input	100 mH
Left:	454 nV	252 nV	366 nV
Right:	477	264	374

Table 3-1 kHz Gains.

Table 3 - 1 km2 Gams.			
Phono Preamp:	Left 43.97X	32.86 dB	
Phono Preamp:	Right 44.22X	32.91 dB	
High Level:	Left 8.90X	18.99 dB	
High Level:	Right 8.92X	19.01 dB	

Table 4 — Phono preamp overload levels

Frequency	Input Level	Output Level
20 Hz	14.7mV	6.6V
50	22	7.0
100	110	7.1
1kHz	160	7.5
5	408	7.2
10	780	7.14
20	1.45V	7.1
Output Amp Over	load Levels (1 kHz)	
Unloaded	9.9V	
10 kilohm	9.6	
600 ohm	6.7	

Would you stake a four-figure buying decision on the equipment reviews of any audio publication you've seen?

It seems to us that everybody is reviewing audio equipment these days. There are several dozen commercial hi-fi magazines on the newsstands (only two or three of which, in our jaded opinion, have anything at all to say) and maybe six or eight highly vocal but mostly amateurish "underground" reviews sold by subscription only. The result is a whole series of credibility

The first of these is the gap between (a) telling the whole truth and (b) not lying. Publications that carry advertising have to be content with (b) in their test reports, since (a) would put them out of business by

alienating key advertisers.

Another credibility gap is in scientific and mathematical background information. The vast majority of equipment reviewers don't have enough of it, alas. Audio as a technology has entered a new era of sophistication, leaving most audio journalists well below the level of technical understanding on which the best designers operate.

'Golden-ear" listening evaluations constitute one more credibility gap. It can be verified beyond reasonable doubt that virtually all "subjective" reviews are based on reference records played with an incorrectly aligned cartridge and tone arm, or else reference tapes played on a not quite stateof-the-art tape recorder. Such listening tests are worse than invalid; they're misleading.

The Audio Critic is the first publication to address this credibility crisis in its entirety. For openers, we accept no advertising, not even from retail stores. Next, we maintain a superbly equipped testing laboratory right under our own roof. At the same time, we seek the advice of, and have a continuing dialogue with, some of the top theorists and technologists in the world, instead of surrounding ourselves with pop-tech cultists and audio-store

cowboys.

In its sound room, The Audio Critic pursues the highest achievable standards of signal quality for reference purposes. (Visiting professionals are invariably astounded.) And it translates its findings into tough, no-nonsense, thoroughly detailed equipment reports that correlate the audible and measurable aspects of performance to a degree no one else even attempts.



In this issue:

The speaker survey continues with glad tidings in the medium-priced sector and mostly unhappy discoveries in high-end esoterica.

We have our first look at headphones, including some rather impressive electrostatics.

Our power amplifier survey comes to its epilogue, but not before a new superstar is born

We evaluate a whole new generation of preamps and find exciting evidence of progress.

We hail a quantum jump in cartridge performance and have good news in arms and turntables as well.

Plus the expected and unexpected extras

As a result, The Audio Critic has been hailed by both audio professionals and consumerists as a uniquely original and reliable source of general information as well as of specific buying advice. For example:

 The Audio Critic was the first and only publication of the stereo era to point out the disastrously wrong cartridge/arm geometry in virtually all existing phono systems and to publish specific corrective alignment procedures.

• The Audio Critic is the only publication that has ever unequivocally condemned certain immensely costly audio components with a cult following and explained clearly, with laboratory documentation, why they are incorrectly designed.

• The Audio Critic has also been the first to point out the superiority of a number of newly available components at a relatively low price, with unhedged comparisons against costlier

but less good equipment.

• The Audio Critic is the only publication to specialize in broad comparative surveys of specific component categories. (For example, the continuing preamp survey in the first. second and fifth issues covered more than 40 different models.)

• Furthermore, The Audio Critic published its first five issues within a span of approximately 141/2 months, an all-time record in frequency among audio reviews without manufacturers' advertising.

This frequency will undoubtedly increase; however, The Audio Critic at this stage of its development is making no official promise as to its publishing schedule. The long-term average interval between issues is expected to be two to three months. Since the information we publish is unavailable from any other source, there's just no way of obtaining it faster than we're able to produce it.

The subscription cost of six consecutive issues (indexed as one volume) is \$28, by first-class mail only. (No Canadian dollars, please!) For overseas airmail, add \$5. No single copies are sold for any reason whatsoever, but the unused portion of canceled subscriptions is refundable on request.

You'll probably want to begin your subscription with Number 6, to be mailed in late June or early July. This is a special reference issue that will acquaint you with all previous findings of The Audio Critic in updated form and also bring you first-time reviews of new equipment plus other new material. Or you may want to shoot the works and start with Volume 1, Number 1, in order to own a complete set and be able to read all the original articles and surveys. (In that case you'd be better off subscribing to the first twelve consecutive issues for \$56, otherwise your six-issue subscription would be up for renewal almost at once.) If you wish, however, we'll start your six-issue series with any issue you specify. The latest issue already in print is Number 5.

Send for your first six issues today! Use this convenient coupon or, if you prefer, copy the part that applies to you on any sheet of paper.

The Audio Critic	
Box 392 Bronxville, New York	10708.
Enclosed please find	
\$28 for 6 issues starting with the m reference issue described above.	idyear
\$56 for the first 12 issues starting with 1, Number 1.	h Volume
\$28 for 6 consecutive issues starting Volume 1, Number	g with
☐ \$5 supplement per 6 issues for oversea	as airmail.
\$10 supplement per 12 issues for or airmail.	verseas
NAME	
ADDRESS	
CITY	
STATE ZIP	

(Editor's Note: It seems apparent too that such differences as exist after matching of gain, balance, response, etc. are quite small, may be masked by anxiety or stress, and may be so subtle as to elude even a trained listener. My own conclusion regarding the Model 511A, reached earlier during a short listening test before sending the unit to the reviewer, was that it was clearly a unit of the first rank, differed only in tiny ways from two other state-of-the-art units available at this period, and presented an alternative which was more than simply acceptable. The question of the AGI's sonic accuracy thus

seems to hinge to some degree on the method used to attempt to characterize it, a situation which does not lend itself to easy resolution. Most proponents of long-term listening tests stress that subtle differences can take a long time to appreciate fully and that rapid and frequent changes between units confuse the listener, obscuring minute differences. On the other hand, some evidence shows that the less time between the comparison of two acoustic events, the more accurate the ear is in resolving differences. Advocates of controlled double-blind testing, in which a random selection is unkown to anyone, futher contend that this method avoids any human tendency to reinforce prior judgments, which can lead to consistency at the risk of inaccuracy. This is a subject presently open to much controversy, and we do not present the final word on it here. The results of these tests do, however, emphasize the complexity of the problem and the need for further research on the psychoacoustic process.)

Conclusion

The AGI 511A is one of the best built audio products available today, and it offers by far the best quality of workmanship in its price range. The engineering that went into this preamp's circuit design was also of high caliber, as evidenced by the good measurements and lack of clicks, pops, and other spurious problems. It is for these reasons that this preamp should be the unit of choice where long life, reliability, and smoothness of operation are demanded at a realistic price.

George D. Pontis

Enter No. 90 on Reader Service Card

Janis Audio Model W-1 Subwoofer

MANUFACTURER'S SPECIFICATIONS

Enclosure Type: Slot-loaded sub-

woofer.

Woofer: 15 in. diameter. Impedance: 8 ohms, nominal.

Frequency Response: 30 to 100 Hz \pm 1

aB

94

Dimensions: 22 in. (56 cm) x 22 in. (56

cm) x 17½ in. (45 cm). Weight: 90 lbs. (40.8 kg).

Accessory Supplied: External elec-

tronic crossover.

Price: \$650.00.



The Janis Audio Associates Model W-1 is a sub-woofer intended to extend the low-frequency capability of any existing loudspeaker system.

Designed as a floor-standing loudspeaker, the W-1 has a rectangular shape, measuring 450 mm high (17½ in.) and 560 mm on a side (22 in). Finished in natural wood, this hassock-sized enclosure houses a 381 mm (15 in) woofer which radiates sound from a slot on its periphery. The Janis W-1 is intended to cover the frequency range from below 30 Hz to 100 Hz, with the existing loudspeaker system relieved of its normal duty by being asked to only cover the frequency


range from 100 Hz upward. Weighing 41 kg (90 lb.), this system is not one that is readily moved to accommodate foot traffic or cleaning.

Electrical connection is made to binding posts mounted in a recessed cavity on the bottom of the enclosure. Included in this cavity is a fuse for protection against electrical damage due to amplifier overdrive.

The use of the Janis woofer requires that the audio system be biamplified. This means that when such a system is acquired to improve bass response of an existing sound system, additional power amplifiers must be connected for each Janis

AUDIO • June 1978

DIFFERENT STROKES...



*Patent Pending

In Canada: Cerwin-Vega Canada Ltd., 19 Malley Road, Scarborough, Ontario, 416/752-7530



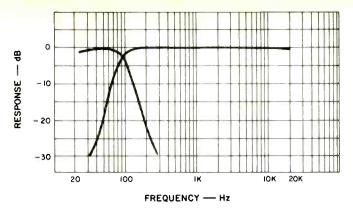


Fig. 1 - Measured electronic crossover characteristics.

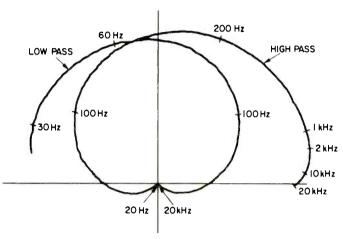
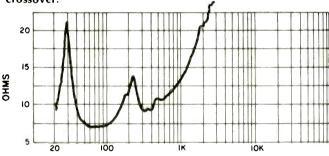
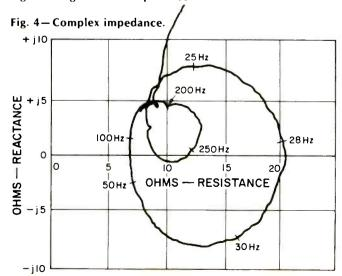


Fig. 2 — Linear amplitude complex transfer function of low-pass and high-pass sections of the electronic crossover.



FREQUENCY - Hz

Fig. 3 - Magnitude of impedance.



woofer used. Fortunately, since only the frequencies below 100 Hz are affected, a single subwoofer will usually suffice. even for stereo material. A separate electronic crossover network is provided with the Janis system to give the necessary separation of signals for the subwoofer and existing speaker system. The electronic crossover is powered from house current and access to an electric outlet is required. Although there is a switch on this crossover which has "on" and "off" indications, it is not a power switch but provides a bypass mode for converting system operation to a conventional mode. When plugged in, the crossover draws a constant power of less than one watt. RCA phono jacks are provided on this crossover network to connect its output to the existing preamplifier output, and to connect its output to the power amplifiers. The voltage gain of this crossover is unity, so that no other system gain settings need to be altered

A number of system configurations are discussed in the detailed instructions supplied with the system, and a magnetic tape is also supplied to provide test signals to assist in hookup.

Technical Measurements

The Janis woofer is supplied with an electronic crossover network which must be placed between the existing preamplifier and power amplifier. This divides the frequency spectrum into two parts. Frequencies below 100 Hz are supplied to the amplifier which will drive the Janis woofer, and frequencies above 100 Hz are supplied to the amplifier which drives the existing stereo loudspeakers. The electronic crossover supplies not only individual low-frequency outputs, should you plan to use two woofers, one for left-channel low bass and the other for right-channel low bass, but in addition a single, summed, low-pass output is provided for those cases where one woofer is used for stereo material.

The measured magnitude of the frequency response for the low-pass and high-pass sections of one of the stereo channels is shown in Fig. 1. This was measured in precisely the same manner as we use in our loudspeaker sound pressure response, except that the crossover electrical signals, rather than microphone output, were used. It can be seen that the two channels are extremely well balanced and actually crossover very close to the design frequency of 100 Hz. Perhaps a more interesting plot is the polar response on a linear voltage scale, shown in Fig. 2. The vector sum of these two channels is a nearly perfect constant amplitude with a phase angle rotation of nearly 180 degrees throughout the spectrum. Since this is a linear amplitude scale, small deviations from the ideal response are exaggerated in this presentation relative to a dB amplitude presentation.

The electrical crossover is provided with a switch to convert a stereo system from its biamped condition with Janis woofer to a conventional full-range, two-channel configuration without the subwoofer. In operation, this switch is unobtrusive and provides no discernible clicks or amplifier surges. I found this feature to be quite helpful in system setup for balance and phasing. Another important consideration is that if the crossover power plug is energized while the rest of the audio system is fully powered, there is no output surge due to turn-on.

The measured electrical impedance of the Janis woofer is shown in Figs. 3 and 4. Even though all frequencies above about 200 Hz are effectively removed by the electronic crossover, these measurements extend to 3 kHz to check for amplifier loading difficulty. The first low-frequency peak in impedance occurs at 30 Hz, with subsidiary peaks above 150 Hz. These subsidiary peaks indicate the presence of internal resonances, but they lie above the crossover range and are no indication of serious difficulty. The lowest value of impedance is approximately 7 ohms resistive and occurs at 70 Hz.

For about \$15 you can buy the only total record care system or something

You have a choice. You can buy a fancy handled record cleaner. Or, for about the same money, you can have the only total record care system there is.

That is, our new Sound Guard record cleaner and our famous Sound Guard®record preservative. Both in one package.

With it, you do more than clean everything off your favorite records from dust particles to oily fingerprints.

You actually protect your record's life with a microscopically thin, dust-resistant patented lubricant.

If you want the most for your \$15* (and the best for your records), vou have to have the only total record care system there is.

Like all Sound Guard products, the Sound Guard Total Record Care System is



sold in audio and record outlets. *Suggested retail price.



Sound Guard Record Cleaner – Sound Guard Total Record Care System

Sound Guard is Ball Corporation's registered trademark. Copyright © Ball Corporation, 1978. Muncie, IN 47302



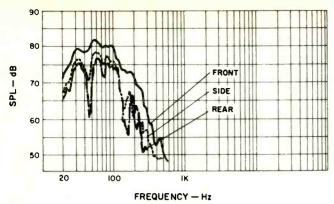


Fig. 5-One meter anechoic response with voltage drive equivalent to one watt into 8 ohms.

The measured sound pressure level curve supplied with this unit showed a textbook flatness above a low frequency cutoff of around 24 Hz. The response which I measured anechoically at one meter is shown in Fig. 5. The Janis, although visually symmetric on all four sides, actually radiates sound from a small narrow slot behind the wooden grillework on one side only. This information was not supplied in the owner's instruction manual originally packed with the unit received by Audio. The only way to tell which of the four sides has the slot is to tap the grille; the side with the opening will make a different sound than the sealed sides. Janis now supplies a more complete manual which mentions this important fact. I cannot help but wonder how many early Janis owners were unhappy with the sound they got by unknowingly placing the slot away from the listening area or, worse yet, flat against the wall. At any rate, the oversight has now been corrected by Janis.

In Fig. 5 the response at one meter is shown for a position directly in front of the slot, in line with one side, and directly to the rear of the slot. The electronic crossover network is included in this measurement. The on-axis response is quite uniform from around 27 Hz to 110 Hz. The acoustic output is quite low and the Janis will require from seven to 12 dB more amplifier drive than most conventional direct radiator systems with which it might be used.

Figure 6 shows the measured response when the Janis is driven without benefit of the electronic crossover. Admittedly, the Janis is not intended to be used without electronic crossover, but this measurement indicates that the user should never attempt to augment the bass response of an existing system by the simple expedient of adding the subwoofer without cutting off the bass to existing speakers or reducing high frequency drive to the Janis. It will never work out.

Because of the unusual characteristics of this subwoofer, conventional polar response, impulse, and distortion measurements are not applicable. Harmonic distortion for two low bass tone, E_1 (41.2 Hz) and C_1 (32.7 Hz) are shown in Fig. 7. The percentage of distortion agrees with the measurements supplied for this unit by Janis at the 85 dB SPL level. The harmonic distortion remains acceptably low throughout the usable power range of this system, although I would have expected to see much lower values below one average watt drive for a woofer of this quality.

The acoustic output was observed on a spectrum analyzer when a combination of two tones of various frequencies were applied to the Janis. No critical "buzzing" frequencies could be found or crossmodulation terms higher than the individual harmonic distortion values for burst powers less than about 50 watts average.

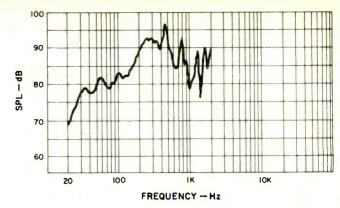


Fig. 6-One meter response measured in front position without electronic crossover network.

Listening Test

The Janis, being a subwoofer, must be auditioned in combination with other high quality systems, and, in order to be accurate in its assessment, was auditioned after the separate listening tests were performed on the other speakers. This was done so that proper subjective assessment could be made on the individual merits of each of the other speaker systems without the subwoofer.

In order to provide high-quality drive to all systems, a Marantz Model 510M was used as the stereo power amplifier for the wide range speakers. A single Janis W-1 woofer was used for all tests and a Marantz Model 500 power amplifier provided its drive. This power amplifier received its signal from the electronic crossover network through a Hewlett-Packard Model 463A precision amplifier. While this is not exactly your average preamplifier, it allowed for a controlled gain adjustment for matching the Janis to the other systems.

The speaker systems used with the Janis were B&W DM-6, Tannoy Berkeley, and B&O M-70 Phase Link. The position of the Janis, relative to each of the three systems differed slightly for best performance, and some readjustment of location of the three systems, compared to their use without the subwoofer, proved necessary. All systems benefited from the use of the Janis. The system helped the most is the Tannoy, while the system least improved was the B&O Phase Link.

My subjective impressions made before measurement, for the various combinations is as follows.

TANNOY There was a tremendous difference in perceived realism when the subwoofer was added. In my opinion, inverting the polarity of drive to the Janis provided a more realistic bass response than in the position recommended for this unit. There is a 100- to 200-Hz bump in response that is present with the subwoofer but not removed when the subwoofer polarity is inverted. Percussive bass has a distinct hangover which I found disconcerting, but deep bass organ pedal and other substained material are quite reasonably accurate. I found it difficult to achieve a balanced output between the two systems which would provide an optimum characteristic for all program material. That is, if I balanced the gain for what I felt was the most realistic pipe organ (I don't mean false window rattling, I mean accurate pedal balance), then the balance for other program material was slightly off.

B&W DM-6 The DM-6 is a good system in its own right. The best subwoofer location for acoustic balance with the DM-6 was flat against the center wall directly between the flanking DM-6s. I sensed that room noise realism, the shuffling, coughing, rustling between selections of material recorded live before an audience, was more realistic when the subwoofer was added. Pedal notes were clean without an

Now you can have something in common with FM stations. This Technics turntable.



Introducing Technics SL-1000MKII. The advanced player system with the professional direct-drive system of the Technics SP-10MK I.

It's expensive. Because the combination of materials, craftsmanship and technology is rare. And, until now, unavailable. Like the obsidian lava base. One of the nighest density materials known to man. And one of the best solutions known to feedback.

Or the world's first nitrogen-hardened titanium tonearm. The same rigid titanium nitride developed for aerospace. It's less than 85% the weight of aluminum. With far better vibration character stics.

Another impressive achievement in tonearm design is the ultra-sensitive suspension. Five ruby ball bearings in four anti-shock pivots. With one-fifth the friction of conventional ball bearings. And with Technics unique variable damping you can customtune the tonearm to virtually any cartridge.

The hear of the SL-1000MKII is the quartz-locked direct-drive system of the SP-10MKII. The system used by many of America's leading classical FM stations.

Because of its unsurpassed accuracy, unrivaled torque and incredibly fast stoa/start action. And you can turn on this performance from your listening position. With Technics "black box" remote control.

Technics SL-1000MKII. A unique combination of technology for the audiophile who demands the ultimate in turntable performance. Compare specifications and you'll see why there's no comparison for Technics SL-1000MKII.

MOTOR: Brushless DC motor, quartz phase locked servo circuit. TORQUE: 5.2 lbs. in. STARTING TIME: 0.25 sec. (25° rotation), to 33½ rpm. BRAKING TIME: 0.3 sec. (30° rotation), from 33½ rpm. LOAD FLUCTUATION: 0% up to 4.3 lbs. in. SPEED DRIFT: ± 0.002%. WOW AND FLUTTER: 0.025% WRMS (JIS C5521). RUMBLE: -73 dB (DIN B). TONEARM TYPE: Variable dynamic damping universal. FRICTION: 5 mg. (lateral and vertical). EFFECTIVE MASS: 22 gm. with 6.5 gm. cartridge and 1.25 gm. tracking force.

Technics. A rare combination of audiotechnology. A new standard of audio excellence.

Technics Professional Series
by Pamasonic



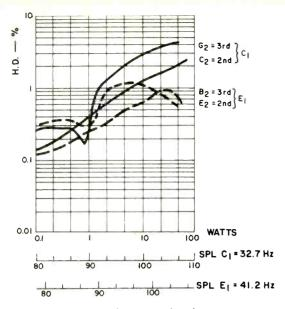


Fig. 7 — Harmonic distortion for the tones C_1 (37.2 Hz) and E_1 (41.2 Hz).

overpowering sense of gut-thumping bass. As in the case of the Tannoy, I preferred the reversed-phase drive to the sub-woofer. Percussive bass still had a sensation of acoustic hangover with the DM-6, but not as dominant as with the Tannoy. I originally found this baffling because the hangover sounds as though it is due to the part of the spectrum carried by the Janis. However, when I turned off the DM-6s to listen to the Janis by itself, I realized that the 100- to 200-Hz bump, which appeared with the Tannoy/Janis combination, was not present with the DM-6/Janis. This bump contributed a major part of the acoustic hangover.

B&O M-70 Phase Link The B&O does not have a super low bass of its own, but the Janis did not help these speakers as much as it did the others. The reason seems to be a dominant bass bump in the B&O which has enough energy above 100 Hz that it is excited by the high-pass signal from the electronic crossover. When I attempted to balance the subwoofer level for the most accurate sound, this mid-bass peak was reinforced by the subwoofer response in such a manner as to prevent full use of the spectrum below 100 Hz. Reversing the polarity to the subwoofer and moving it to different physical locations did not particularly improve matters. I could find combinations that flapped the shirt buttons on organ pedal notes, but piano chords did not sound right. In my opinion, the Janis made only a small improvement in the sound from the B&O Phase Link.

On an overall basis, I found that the subwoofer principally improved the spectral balance of lower pitched tones. It did not, in my opinion, either improve or degrade either the depth or lateralization of the stereo illusion. That sense of ambiance, which was enriched on percussive bass by stronger fundamental energy, was offset to some degree by the acoustic hangover on such material.

It is my opinion that for the speakers I checked, the Janis is definitely something I would recommend to augment the Tannoy. In view of the cost of this subwoofer, I would think it a toss-up whether the DM-6 warrants the additional investment. And I do not feel that the B&O Phase Link is sufficiently improved to justify the cost of a subwoofer. In other words, based on this admittedly limited experience, a subwoofer, no matter how good, is not an automatic panacea producing an overall improvement in accuracy of reproduction, but in judicious combination with another system, they can make large differences in the perceived realism of the low end of the spectrum.

Enter No. 91 on Reader Service Card

MODEL 105 COMPUTER MATCHED.




To get the best possible stereo image, you need the best possible match between the loudspeakers.

At KEF we produce matched sets of high, mid and low frequency units, using our unique computerised test facilities. Moreover, our total system approach to the design of the enclosures and the electronic dividing networks, means that we can deliver Model 105 in pairs that are nearer to the ideal 'match' than any previous loudspeaker. KEF pioneered the use of computer digital analysis in loudspeaker design, and you, the listener, can now hear the results: the most lifelike musical quality and the most astonishing stereo perspective.

Write for the full technical story and the name of your nearest dealer, who will be glad to give a demonstration.

KEF Electronics Ltd., US Distributors Intratec, PO Box 17414, Dulles International Airport, Washington DC 20041.

> KEF NI The Speaker Engineers



AUDIO • June 1978

Their weight makes them portable. Their performance makes them professional.



Introducing Technics new professional portable cassette cecks. Our top-of-the-line RS-686DS speaks for itself. Its 6 lbs., 13 oz. say it's portable. ts 3 heads say it's professional. And all the other features say it will give you recordings of professional caliber.

Features like a unique ant-rolling mechan smifar unprecedented portable transport stability. A frequency generator servo motor that immediately counteracts any variation in rotational speed. Separate bias and equalization. Even Dolby.*

The RS-686DS also gives you control you won't find on many non-portables. Like a tape/source monitor switch. Low out filter. Mike a tenuator. And a three-mirute tape end alert eye.

A less expensive alternative is the RS-646DS. The portable deck with performance specifications usually found only in higher priced cassette decks

The RS-686DS and RS-646DS. Professional specifications. Plus the flexibility of recording sound wherever it may take you.

TRACK SYSTEM: 4-rack 2-channel record/ playback. MOTOR: FG servc-controlled DC mo-or (RS-68EDS). DC electronic speed control motor (RS-64EDS). FREG. RESP. (± 3 dB): RS-686ES: C O2 tape, 50-16,000 Hz; Normal Tape, 50-14,000 Hz. RS-646DS: CrO₂ and Normal Tape, 50-14,000 Hz. WOW AND FLUTTER (WRMS): 0.07% (686). 3.10% (646). 3/N RATIO (Dc by): 66 dE (686). 65 dB (646). DIMENSIONS: 3"Hx9½"Wx7%"D (686).


44"Hx1414"Wx11"D (646).

Technics RS 636DS and Technics RS-646DS. A rare combination of audio technology. A new standard of audio excellence

*Dolbviis a trade mark of Dolby Laboratories, Inc.

Professional Series

Erter No. 53 on Reader Service Card



MANUFACTURER'S SPECIFICATIONS

FM Tuner Section

Usable Sensitivity: 10.8 dBf (1.9 μ V), Mono.

50-dB Quieting: Mono, 16.2 dBf (3.5 μ V); Stereo, 37.3 dBf (40 μ V). SIN: Mono, 76 dB; Stereo, 74 dB. Stereo Threshold: $28.8 \text{ dBf} (15 \mu\text{V})$. Muting Threshold: 20.8 dBf (6 μ V). Frequency Response: 30 Hz to 15 kHz,

+1, -2 dB

102

Distortion @ 50-dB Quieting: Mono, 0.6 per cent; Stereo, 0.9 per cent.

THD @ 65 dBf; Mono, 0.4 per cent;

Stereo, 0.5 per cent. Capture Ratio: 1.5 dB Adjacent Channel Selectivity: 10 dB Alternate Channel Selectivity: 80 dB.

I.f. Rejection: 100 dB AM Suppression: 65 dB. Image Rejection: 100 dB Spurious Rejection: 100 dB.

Stereo Separation: 100 Hz to 10 kHz.

40 dB

38-kHz Suppression: 55 dB

Power Amplifier Section

Power Output: 40 watts average continuous per channel, 8 ohm loads, 20

Hz to 20 kHz

Rated THD: 0.09 per cent. Rated IMD: 0.09 per cent. Damping Factor: 50 at 8 ohms. S/N @ Min. Volume: 86 dB, un-

weighted.

Preamplifier Control Section

Input Sensitivity: Phono, 2.8 mV; Tape,

Phono Overload: 90 mV.

S/N: Phono, unweighted, 66 dB re:

rated input; Tape, 82 dB.

Frequency Response: 8 Hz to 50 kHz,

-1.5 dB

Bass & Treble Control Range: ±15 dB

@ 50 Hz and 10 kHz

Low- & High-Filter Cutoffs: -3 dB @

70 Hz & 8 kHz, at 12 dB/octave.

General Specifications

A.c. Power Requirements: 120/220/240 V, 50/60 Hz, 270 W (at full power). **Dimensions:** 20 $\frac{1}{8}$ in (51 cm) W \times 5 $\frac{5}{8}$

in. (14.3 cm) H × 12 % in. (30 cm) D.


Weight: 21 lbs. (9.53 kg).

Price: \$565.00

Every time we have occasion to unpack a Tandberg receiver (or any other of their products, for that matter), we are impressed by the ultra-clean design of the front panel, its logically arranged controls, and the distinct feeling of elegance that it exudes. The TR-2040 is no exception and is configured much like the earlier (and lower powered) TR-2025. The softly illuminated blue dial area is linearly calibrated every 0.5 MHz, and there is a channel-number scale as well (though few American users know that FM channels are assigned sequential numbers). To the right of the scale are signal-strength and center-of-channel tuning meters, also illuminated for easy visibility. The light-colored section of the panel, below the dial area, contains the major controls which include a rectangle-shaped power On/Off push button; rotary master volume, balance, bass, treble and tuning controls; two tape monitor switches; a phono selector switch; the FM pushbutton, and five more rectangular buttons labeled P1 through P5 for selecting preset stations. Tuning in these favorite stations is accomplished by means of tiny rotary controls just below each of the five preselect buttons. When these buttons are used, the signal-strength meter becomes an approximate-frequency indicator while the center-of-channel meter continues to aid in precision tuning. At the very bottom of the panel and to the left of the preset potentiometers are a phone jack, muting pushbutton, stereo-mono switch, low- and high-filter switches, speaker selector buttons (up to two pairs of speakers can be connected to the TR-2040), and a loudness button.

Connections on the rear panel of the unit caused us a few problems. While conventional screw terminals are provided for the external FM antenna connection (either 300-ohm or 75ohm coaxial), all other connections require special multi-pin plugs-DIN type for the phono input and tape out/tape in connections and polarized plugs for speaker connections. We quickly discovered the latter plugs in a separate envelope but were a bit distressed at the microscopic hole through which one is supposed to thread the "hot" speaker leads. If, as we have all been preaching, one should use heavy-gauge speaker wires with good equipment, a user is likely to have problems trying to squeeze all the strands of an 18-gauge wire into this tiny hole provided in the accessory plugs. We also found adapter cables for the phono and tape sockets and had no trouble hooking up the phono inputs. The adapter for the tape DIN connector, however, had its pins so far recessed in-

AUDIO • June 1978





to the shell of the connector that there was no way we could make contact to the female counterpart on the rear panel, since the shell of the adapter plug was stopped by the rear surface of the chassis itself. While we were able to come up with properly fitting DIN connectors from our stock of cables, we would like to see Tandberg pay just a bit more attention to what can be a terribly aggravating problem.

Happily, that is the complete extent of our criticism of the layout and engineering of this beautifully crafted set. As always, removal of the cabinet sections is easy, and complete access for servicing is gained once the cabinet sections are set aside. Most of the circuitry is p.c. board mounted, and all shielded cabling coming from controls and the like terminates in positive fitting plugs which pop onto clearly labeled terminals at various points on the p.c. board surface. Power heat sinks are vertically mounted towards the center rear of the chassis and seemed adequate for the power levels of which the TR-2040 is capable. Power transformer and other power supply parts are about as far away from low-level signal circuits as they could be, and the layout is in all ways typical of Tandberg quality. No schematic was provided with the unit, so we cannot comment regarding actual circuitry

used except to note that varactor tuning is employed in order to provide those preset station settings. The "tuning" controls are nothing more than potentiometers of high precision which pick off the proper voltage to apply to the capacitor-like varactor diodes.

FM Tuner Section Measurements

We should emphasize what a reading of the manufacturer's published specifications already highlights. Tandberg has gone all out to comply with every last tuner specification called for in the new IEEE/IHF Tuner Measurement Standards. Furthermore, that company's penchant for conservatism in ratings holds true for this receiver. The 50-dB quieting point was attained with a signal input of only 14.74 dBf (3.0 μ V across 300 ohms) in mono and 36.1 dBf (35 μ V) for stereo. Best signal to noise in mono was 74 dB; 71 dB in stereo (both a bit short of claims, but certainly high enough to qualify as among the best). At 1 kHz, THD in mono measured 0.26 per cent, well below the 0.4 per cent claimed, while in stereo the THD for a 1-kHz signal was just as good, 0.26 per cent against 0.5 per cent claimed. Quieting and distortion characteristics in mono and stereo are plotted in the graphs

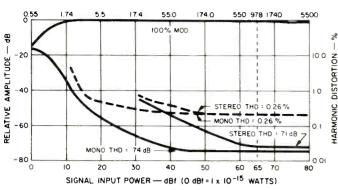


Fig. 1 - Mono and stereo quieting and distortion characteristics in the FM section.

of Fig. 1. Figure 2, a plot of frequency versus distortion in FM, discloses that at all but the 10-kHz test point, THD is almost as low in stereo as it is in mono. At the low-frequency end of the spectrum, it actually proved to be somewhat lower. The sudden rise in THD at 10 kHz in stereo is really more a function of stereo "beats" showing up than of true harmonic distortion.

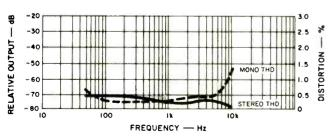
Separation measured 47 dB at 1 kHz, 40 dB at 100 Hz, and 32 dB at 10 kHz. A complete plot of frequency response (including the 75 microsecond de-emphasis roll-off) and separation is shown in the spectrum analyzer 'scope photo of Fig. 3. Accurate design of the 19-kHz notch filter (note the slight rise at 15 kHz) accounts for the excellent response all the way out to 15 kHz which was down only 0.5 dB as against 2.0 dB allowed in the specs. Other FM section measurements made included a capture ratio reading of 1.3 dB, alternate channel selectivity of 83 dB, and AM suppression of 65 dB, better than or exactly as claimed. We measured 100 dB for image, i.f., and spurious rejection as claimed, but since that is the limit of our test equipment, one or more of these figures may actually be higher. Muting threshold was set a bit higher than claimed, at 10 μ V (25.2 dBf), while stereo threshold measured 17 μ V (29.8 dBf). Center-of-channel indications on the tuning meter corresponded exactly with lowest distortion tuning points as observed on our distortion analyzer, a good indication of the care that had been exercised by the factory during final alignment of the receiver.

Power Amplifier Section Measurements

At mid frequencies, the TR-2040 delivered 50 watts per channel into 8-ohm loads with both channels driven to its rated THD of 0.09 per cent. At that same output, IMD measured 0.07 per cent. Strangely, however, the IMD increased slightly at lower power output levels, though not enough to

Fig. 2 - Distortion vs. frequency.

104



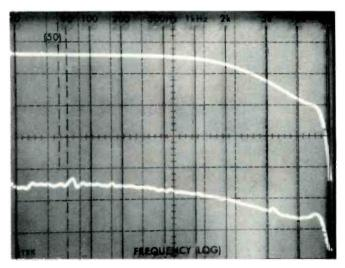


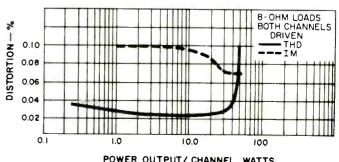
Fig. 3—FM frequency response and stereo separation, including 75 μ S de-emphasis. (Vertical scale is 10 dB per division.)

be audible under any musical listening conditions. Results of IM and THD measurements versus power output are shown in Fig. 4. Distortion at actual rated output (40 watts per channel) was a very low 0.029 per cent for 1 kHz, increasing to 0.04 per cent at 20 Hz and 0.05 per cent at 20 kHz, as shown in the graph of Fig. 5. Damping factor measured 50 at mid frequencies, as claimed. Full power for rated THD was obtained over the frequency limits of from 17 Hz to 33 kHz. If one were to rate the unit on the basis of FTC rules from 20 Hz to 20 kHz, it would qualify for a 41.4 watt rating as opposed to the 40 watts per channel claimed.

Preamplifier and Control Section Measurements

The tone controls of the TR-2040 offer perhaps more range than will be needed for most applications, greater than ± 15 dB at 50 Hz and 10 kHz, as illustrated in the spectrum analyzer scope photo of Fig. 6. We suggest, therefore, that users of this receiver not arbitrarily crank these controls up to maximum boost positions (something that a great many neophytes still tend to do), since doing so might well overload the amplifier, even at nominal listening levels. When set to their flat positions (by eye, as there are no detents on the tone controls), overall response from the tape inputs to speaker outputs was flat, within 1 dB from 8 Hz to 50 kHz. The 3-dB down points occured at 6 Hz and 80 kHz. Since there is no AUX input pair on this receiver, all high-level measurements were made using the tape playback input, which required depressing the appropriate tape monitor button on the front panel. Via those inputs, high-level sensitivity was 190 millivolts for rated output. Signal to noise via the high level

Fig. 4 - Distortion vs. power output.



POWER OUTPUT/ CHANNEL, WATTS

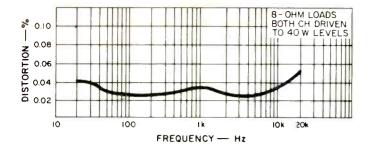


Fig. 5 – Distortion vs. frequency with 8-ohm loads, both channels driven to 40-W levels.


inputs measured 93 dB (unweighted), referred to rated input sensitivity and rated output. Loudness control action is depicted in the graphs of Fig. 7.

Phono input sensitivity measured 3.2 millivolts for rated output, and signals levels of up to 100 millivolts were handled by the phono preamplifier section (at 1 kHz) with no evidence of overload distortion. Signal-to-noise ratio in phono mode measured 72.5 dB, again referred to actual input sensitivity levels. The RIAA playback curve was plotted using an inverse RIAA characteristic as results are shown in the spectrum analyzer scope photo of Fig. 8. Note, that in this presentation, the vertical scale has been magnified to 2 dB per division. Nevertheless, the dip in response above 1 kHz amounts to a bit more than 1.5 dB at the high-frequency extreme—a little high for a set of this overall quality. We found that a slight rotation of the treble control to the "1 o'clock" position corrected this discrepancy almost perfectly out to 15 kHz.

Listening and Use Tests

The Tandberg TR-2040 is one of those special receivers which can neither be judged by power output nor price alone. Evaluated on a pure watts/per dollar basis, the cost seems fairly reasonable. Listened to without regard to price or power, one comes away convinced that this Scandinavian company knows something about high-fidelity sound reproduction and human engineering that many other firms seem to have missed somewhere along the line. One is not as conscious of the equipment as one is of the music, which is totally devoid of what one might call electronic coloration. Surprisingly high sound levels are achieved with no evidence of overload or amplifier clipping—further proof that the continuous power rating of an amplifier tells little about how

Fig. 6—Bass and treble control range. (Vertical scale is 10 dB per division.)



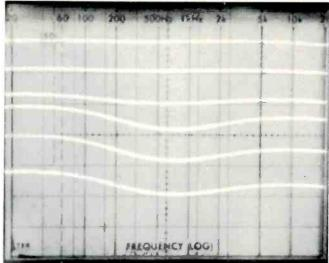


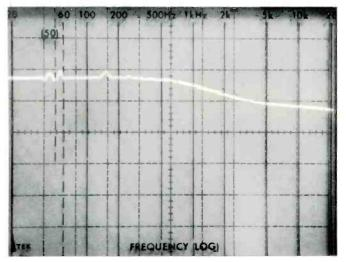
Fig. 7 — Loudness control action in 10-dB increments of master volume control.

"loudly" it will reproduce musical signals. We might have preferred just a bit more gain in the phono section (to match FM levels without having to readjust the volume setting when switching from one program source to the other) but there was ample reserve on the master volume control to take care of this minor matter. A higher output cartridge would probably take care of this problem too (ours had an output of 2.0 mV for 3.54 cm/sec. velocity), but we would not recommend an overly hot cartridge for this unit because its overload reserve, though adequate, is not huge.

Hum and noise perceived during listening tests were both so low as to be totally unobtrusive, even during quietest recording passages on the direct-to-disc records we now use for auditioning all phono circuits of products we test. Transients in music are reproduced effortlessly by this receiver, while bass is tight and well defined. We seemed better able to single out specific musical instruments in orchestral works than we are typically able to do with most receivers in this power class. All in all, the Scandinavian alternative of which Tandberg speaks in some of its advertising is truly an alternative worth very serious consideration. Leonard Feldman

Enter No. 92 on Reader Service Card

Fig. 8—Equalized RIAA phono response. (Vertical scale is 2 dB per division.)



Technics Model RS-9900US Cassette Deck

MANUFACTURER'S SPECIFICATIONS Frequency Response: 25 Hz to 18 kHz,

and 25 Hz to 20 kHz with CrO₂ tape.

Harmonic Distortion: 1.4 per cent for 333 Hz at 160 nWb/m.

S/N Ratio: 57 dB wo/Dolby, 67 dB w/Dolby.

Input Sensitivity: Mike, 0.25 mV; Line, 60 mV, and *AUX*, 60 mV.

Output Level: Line and AUX, 0.42 V, and Headphones, 900 mV.

Wow & Flutter: 0.04 per cent W rms. FF & RWD Times: 70 sec. for C-60.

Dimensions: Transport, 7% in. (19.4 cm) H x 19 in. (48.3 cm) W x 14% in. (37.5 cm) D; amplifier, 6% in. (17.5 cm) H x 19 in. (48.3 cm) D. x 14% in. (37.5 cm) D. Weight: Transport, 33 lbs. (15 kg);

amplifier, 19 % lbs. (9 kg).

Price: \$1500.00



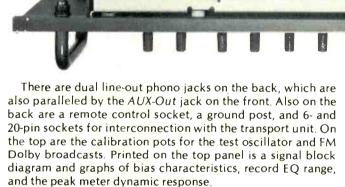
The multi-feature, two-unit Technics RS-9900US cassette deck includes such attractions as a closed-loop, double-capstan, three-motor drive, and continuously variable bias and EQ, adjustable from the front panel. The amplifier and transport units can be operated on a table or bench side-by-side, stacked with the amplifier on top, or rack mounted in the same configuration. The panel heights are not standard, but the slot spacing does match standard racks with a total height requirement of 14 inches. The lever switches on the top left of the amplifier are as follows: Tape/Source monitor, 0 dB/30 dB mike attenuator, FeCr/Normal/CrO₂, tape select, 400-Hz/Off/8-kHz test oscillator, Out/In/FM Dolby NR, and





Out/In multiplex filter. The oscillator is particularly useful for level setting, adjusting bias and EQ, and aligning the record head to the playback head. There is a CrO2 status light showing whenever that bias and EQ has been selected, and there is automatic switching to CrO2 for cassettes with the coding holes. The Power Sentry status light is illuminated several seconds after power turn-on, indicating that the system is ready for use. Just below, a removable clear plastic shield covers the record and play calibration pots, primarily for use with the Dolby NR. Each of the pots has a gentle detent at the center of its rotation, corresponding to the normal settings for tapes that match the preset bias and EQ, a nice, helpful touch. In the same recess is a push-button switch which selects either preset or variable bias and EQ. If Variable is selected, a status indicator goes on, and the single bias (both channels) and the two EQ pots are enabled. Bias can be adjusted over a range from -50 to +100 per cent relative to that for normal low-noise tape. The EQ controls provide a response change of ± 5 dB at 10 kHz with gentle detents at the center of rotation. The readily available and flexible bias and EQ adjustments must be considered one of the most helpful features of this deck ... unmatched by any other cassette unit. Headphone level has its own control, and it is not affected by the setting of the output level control. There are two AUX stereo phone jacks, in and out. This input can be mixed with the line input which has dual phono jacks on the back. Insertion of the mike phone plugs disconnect the AUX inputs. Two sets of dual, concentric pots control Mike/AUX level and Line-in level. The handy marker rings include detents when indexes line up, further increasing their usefulness. The output level attenuator-like control has 2-dB steps from +8 to -26 dB, plus settings of -29, -34, -42, and $-\infty$. The well-illuminated meters are peak reading and cover a wide range from -40 to +5 dB, with the Dolby level reference mark at $-5 \, dB$.

106



The large, illuminated cassette well in the transport unit contains a large mirror which facilitates observation of tape motion. *Eject* opens the air-damped, clear plastic door and lifts the cassette up, but does not propel it out. There is a

manual eject button inside for use when the power is off. There is a removable head cover which provides access to the record-head azimuth adjustment and for maintenance tasks. A timer switch provides the options of starting in Play or Record when power is turned on by an external timer. The memory switch can be set for Rew, Off, or Play. The Play position will result in the deck going into play as soon as it has rewound to "000." These two switches, and all those on the amplifier, are spring loaded, having excellent snap-like action from one position to the other. The pitch control functions on Play only and allows an adjustment of tape speed of ± 5 per cent. A tape time meter shows time remaining with separate

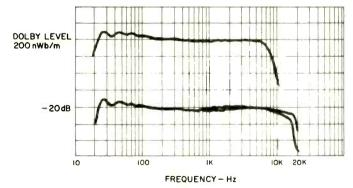


Fig. 1—The record and playback response with Maxell UDXL I tape with preset bias and equalization, with and without Dolby.

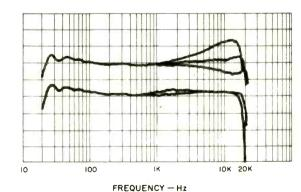



Fig. 2—Response of the Maxell UDXL I tape with variable bias and EQ at -20 dB (re: Dolby level of 200 nWb/m). The top traces are medium bias with low, medium, and high EQ. The bottom trace is medium EQ with slight increase in bias, with and without Dolby.

AUDIO • June 1978



scales for different length cassettes. The tape-motion logic control buttons are of the light-touch variety with status lights for each function, except *Stop. Record* acts as a preset in that once pushed, recording can be started by using just *Play*. The preset is defeated by using *Stop*.

The top-side and bottom covers were removed from both the amplifier and the transport. The tops of the circuit cards had very clear marking for parts, test points, and calibration and adjustment pots. The bottoms of the circuit cards evidenced excellent soldering and many helpful identifications. The construction used should aid in long-term reliability. Of particular interest was the direct-drive capstan motor

with belt drive to the second flywheeled capstan. The capstan motor shaft rotates at just five revolutions per second and is of relatively large diameter.

Measured Performance

The playback responses for 120- and 70-microsecond equalizations were within 2 dB with the exception of -2.4 dB at 10 kHz for normal-tape EQ and slightly greater response above 4 kHz for the CrO₂ EQ. Using the pink-noise and third octave RTA combination, a total of 40 tape formulations were tried with the deck. About half of these matched the preset bias and EQ, although several performed better using

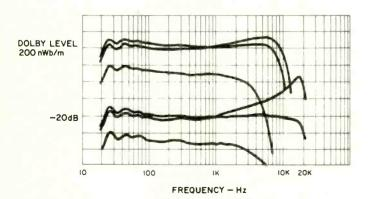


Fig. 3— Maxell UDXL I tape with variable bias settings. The EQ was at the Mid setting while the bias was changed to the Minimum, Mid, and Maximum settings.

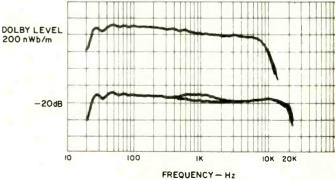


Fig. 4—Frequency response for the Scotch Master II CrO_2 tape with preset bias and EQ, with and without Dolby.

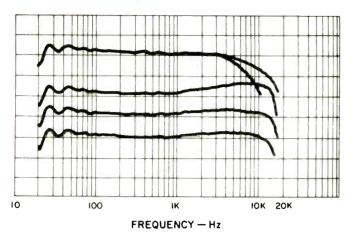
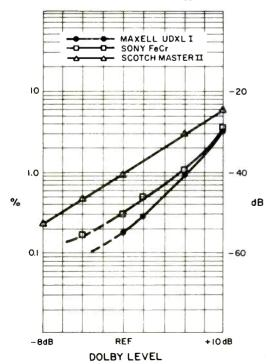


Fig. 5 — BASF frequency response with both the preset and variable bias and EQ adjustments. The top trace is with preset bias and EQ (Normal setting) showing the record head adjustment to align with the playback head. The three lower traces show the response with variable bias and EQ settings.

the variable settings. Good performance for 18 of the tapes required use of the variable bias and EQ. Only one of the 40 tapes, a bargain-priced tape, could not be made to have a good response. For each of these checks, the azimuth of the record head was adjusted, using the RTA display. The built-in oscillator was switched to 8 kHz, and the record head was aligned using the indications at -25 dB on the meters. The average error of alignment was 13 degrees at 8 kHz, which would be about 1.5 degrees at 1 kHz. This result is quite good, but it did require careful attention to small changes in meter indication. The record/playback phase jitter was 40 degrees at 8 kHz, very good for a cassette recorder. At 8 kHz (8201 Hz actual), the oscillator had almost 8 per cent distortion, but

Fig. 6—Third harmonic distortion level (HDL₃) vs. level at 333 Hz with the Maxell UDXL I, the Sony FeCr, and the Scotch Master II cassettes.



this was not considered to be a limitation for its intended purpose.

The Dolby level calibration was very close, with the 200 nWb/m test tape giving an indication almost exactly on the Dolby reference mark at -5 dB. The play calibration pots were touched up to make all future levels reference to the test tape used. The level of the built-in oscillator was on the nose at 400 Hz (411 Hz actual), and distortion was about 2 per cent. A number of Record/Playback responses were run using Maxell UDXL I tape. (Figs. 1, 2, & 3). The first set with Normal preset bias and EO were quite flat at 20 dB below D.L. (Dolby level, 200 nWb/m). The responses extended from 21 Hz to 18.5 kHz, to 16 kHz with Dolby NR. At D.L., the -3-dB point was at 7.8 kHz, quite good for this level. Another set was run with UDXL I adjustments made in bias and EQ, gaining improvements in the high-end response. The Maxell tape was also used to show the range of effects from adjusting bias. As expected, the changes were dramatic, going from a ± 12 -dB peak at 17 kHz for minimum bias to a 7-dB or greater loss at all frequencies with maximum bias. At D.L., Scotch Master II (CrO₂ EQ) with preset bias and EQ (Fig. 4) showed headroom out to 8.7 kHz, better than with the Maxell tape. At 20 dB lower, the response was from 22 Hz to 20.5 kHz, to 18 kHz with Dolby. The response with Dolby also showed a small rise in level in the mid-frequencies, as also evidenced with the UDXL I. BASF Performance (Fig. 5) was one of the tapes that had not performed that well with preset bias and EQ. Plots were made with that condition and with the record head purposely not aligned to show the need and possibility of corrections. Head alignment gained about 6 dB at 10 kHz, and bias and EQ gained another 5 dB or so and extended the response significantly. During the course of these and other tests, it was noticed that the level of residual bias in the output (when in record, of course) was very, very low. That shows excellent design and adjustment of the bias traps.

The relative distortion level of the third harmonic, HDL₃, was measured at 333 Hz (Fig. 6) over a range of record levels from 8 dB below to 10 dB above D.L., 200 nWb/m on playback (Fig. 7). Technics specifies 1.4 per cent distortion at 160 nWb/m for 333 Hz, puzzling for the choice of reference level and the fact that the actual distortion is 0.65 per cent or less at that level, much better than their spec. Maxell UDXL I was the best performer of the three tapes tried, with HDL3 down almost to 0.1 per cent at the reference level. Below D.L., HDL₃ was mixed in among noise and miscellaneous harmonics generated in the electronics. This is certainly excellent low-distortion performance, but some reduction in the low-level distortion in the electronics would make this excellent machine even better. Distortion level was almost as low with Sony FeCr as with the Maxell, but notably higher with Scotch Master II. Checks with other CrO₂-type tapes showed the Scotch tape to be one of the best. The results in this case appear to be further evidence that CRO₂-type tapes will usually have higher distortion. The conclusion of this reviewer is that the relatively lower distortion figures for such tapes reported elsewhere is the result of using regular harmonic distortion meters, rather than spectrum analyzers. Because of the lower noise which is gained with the 70microsecond EQ, the meter would give a lower "distortion" rating to the CrO2-type tape. Using the same three tapes, measurements were made of HDL₃ vs. frequency at D.L. Distortion figures were too low at 10 dB below D.L. to obtain anything but partial data at the frequency extremes. Particularly noteworthy are the low distortion levels at the lowest frequencies.

Signal-to-noise ratios are referred to the "maximum recording level" in the 9900 specs, and the assumption was made that Technics was using $HDL_3=3$ per cent as that point.

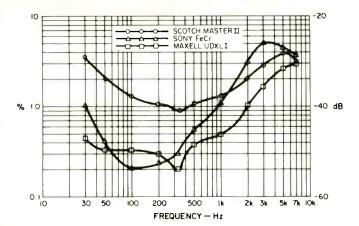
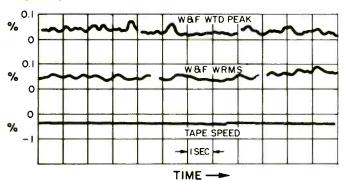


Fig. 7 — HDL₃ vs. frequency at Dolby level (200 nWb/m) with the Maxell UDXL I, the Sony FeCr, and the Scotch Master II tapes.

Referred to D.L., the ratios for three tapes were about 46 to 52 dBA and about 55 to 59 dBA with Dolby. For $HDL_3 = 3$ per cent which was several dB above D.L., the ratios were 55.7 to 59.9 dBA and 64.6 to 67.4 dBA with Dolby. Sony FeCr had the best ratios, and Scotch Master II was slightly better than Maxell UDXL I. Separation from B to A was 40 dB, and crosstalk from B to B of opposite play direction was 80 dB down. Erase of a 1000-Hz tone at D.L. was to at least 78 dB down, excellent performance. After a little diddling, the conclusion was reached that Technics' reference for sensitivities was -8 dB on the meter. This level is shown with a red line on the meter faces, and the instruction book states that this is the overload point for VU meters. This indication, equivalent to about 140 nWb/m, is close to where some cassette recorder meters show zero, but the rationale for classifying this as an overload point is not clear. For this -8-dB indication, mike sensitivity was exactly as specified, 0.25 mV. Line and AUX sensitivities were 71 mV, a bit higher than the specified 60 mV. For the same -8-dB indication whether in source or tape monitor, the Line/AUX outputs were 0.43 V (0.42 V. spec) with the output level pot at zero reference. With a D.L. indication, the output was 0.6 V. Setting the pot to +8 increased the level to 1.5 V

The Mike/AUX and Line.in pots tracked within a dB from \pm 5 down to \pm 40 dB, with even less error above \pm 15 dB. The mike amplifier was linear over a 59-dB range with a \pm 5 maximum-level reference. With the attenuator, an accurate 30 dB, the range was increased to about 75 dB. Line and AUX input impedances were about 100 kilohms, and their common output Z was about 3.3 kilohms. The output level control had accurate steps of attenuation of the output signal, and the

Fig. 8—The wow and flutter and tape speeds at the beginning, middle, and end of a C-90 cassette.



two sections had excellent tracking. There is no effect on the meter indication with changes in the setting of this pot. The drive to 8-ohm phones was the specified 0.9 V with 0 dB on the meter and the headphones level pot at maximum. Meter scale markings were very accurate over the entire range from -40 to +5 dB, and both meters tracked very closely. The frequency response was down 3 dB at 23 Hz and 22,940 Hz per meter indication. The dynamic response to test tone bursts was very fast, indicating about -1.5 dB with a 10-mS isolated burst and about -5 dB with a 1.5-mS burst. These responses are faster than those shown in the Technics figure and those in the British program meter standard. Decay time was much slower, of course, and appeared to be satisfactory.

The Record/Playback wow and flutter (Fig. 8) varied from a little less than 0.02 per cent to an infrequent 0.07 per cent W rms. The average value was about 0.035 per cent, just under the specified 0.04 per cent, W rms. On a weighted-peak basis, the figures varied from 0.03 to 0.085 per cent, with an average of about 0.06 per cent, just plain outstanding performance. One indication of the superior drive characteristics of the 9900 was that low wow and flutter readings were obtained from a number of cassettes that had been mediocre performers in this regard in other machines. Tape speed with the deck in the Record mode was about 1 per cent fast, and Playback of the standard tape showed its in-detent speed to be about 0.7 per cent fast. The Record/Playback speed change resulting was about 0.3 per cent slow, as shown in the tape speed plot. Speed was consistent throughout the cassette, and there was about 0.1 per cent speed change for a 10-volt change in line power. The playback speed control had a range from -4.8 per cent to +6.8 per cent relative to its detent position (a semitone is a 5.9 per cent change). When examining the internal construction earlier, the speed adjust pot had been noted, and the record speed was easily reset to that desired. The average wind time for a C-60 cassette was 63 seconds. The tension-controlled wind was very smooth and quiet, particularly with some of the cassettes.

Listening and Use Tests

Cassette insertion was very easy, but some care was needed early on to ensure that it was seated all the way as there were a couple cases of getting half-way into Play without the cassette being fully into position. Maintenance tasks were more easily performed than on most front-loading machines, but head cleaning did require a little fussing. The switches and controls continued to make favorable impressions throughout the testing. The snap-like positioning of the lever switches and the smoothness of the pots provided mounting evidence of the deck's quality construction. The marker rings could be easily set or rotated as desired, and the pots could be easily turned into or out of detent without shifting the marker ring. Bringing an input pot up to level could be done quickly without needing to look at the ring, quite helpful when you have to watch something else. The output level could be changed the desired amount and easily returned exactly to the original setting. The logic-controlled, tape-motion switching performed flawlessly, regardless of all attempts to cause some sort of failure. Changing wind direction was immediate, and the delay from wind to Play was very short. There was automatic take-up of any loose loops in the cassette, as inserted. The operation of the timer, memory, pitch control, and tape timer was without any sort of failure in a number of various tests and for several different recording purposes.

The record calibration pots were used occasionally when a change in tape formulation required the adjustment for the difference in record sensitivity. There were many occasions to switch back and forth between preset and variable bias



and EQ, adjusting the pots to match the new tape. For performing tasks such as these, the Technics RS-9900US is superb and not matched by any other cassette system. The inclusion of detents with many of the pots is not only a definite sophistication, but also a practical aid in usage. The instruction book is not lengthy, but it is very well written and illustrated. There are helpful pertinent notes included throughout the text to answer questions that might arise. It is written more for the serious audiophile than for the professional, but the information included would be needed by most owners. A

schematic is provided which is detailed for the amplifier, but shows just major blocks for the transport.

For many of the tapes used with the machine, the playback sounded just like the original. With some where the lowest frequencies were slightly higher in level, as shown in the 1/3octave checks, there was a subtle shift to the bass region. The balance of some tapes sounded slightly better with Dolby NR, perhaps because of the midrange boost observed in the plots. The peak-reading meters were a joy to use, and the decay time appeared right. There were no record clicks detected, but stop clicks could be heard and caused an indication of about -40 dB on the meters. Using the built-in 8-kHz tone alignment of the record head could be done quite rapidly, but earlier tests had shown that greater care produced better alignment. When the cost of the Technics RS-9900US cassette deck is considered, the acquisition might very well be thought of as an investment. With the performance and features of this unit, to say nothing of the 10-year warranty on the record and playback heads, there are many possible returns for its owner. Howard A. Roberson

Enter No. 93 on Reader Service Card

WILL THE REAL REFERENCE LEVEL PLEASE STAND UP?

Evaluating tape recorders continually emphasizes the problem of selecting, using, and reporting reference levels. It might seem that "0 VU" says it all, but not so. I suspect that most of Audio's readers know that "VU" on a meter face is no guarantee that it meets ANSI Standard C16.5-1954. The standard is quite specific on the required frequency response and the dynamic response to a 0.3 second tone burst. The true VU meter also has an exact level reference, 0 VU for 1 mW in "R" ohms. Because of the relatively low resistance of the meter, isolating resistors are usually needed to keep from loading down the line which is being monitored. For a 600- ohm line, the result is that the meter indication of 0 VU will occur with +4 VU in the line. Take particular note here that the indication on the meter is tied to a line level, and that is what the meter was originally designed to measure.

The NAB 1965 standard for reel-to-reel tape recorders indicates an equivalency between a properly calibrated VU meter and distortion in the recorded signal. The recommended practice is to adjust the meter for a 0 VU indication 8 dB below the level where HDL₃ (the level of the third harmonic) is 3 per cent at 400 Hz. The NAB 1973 standard for cassettes is expressed differently, giving the reference in tape flux level: 200 nWb/m (nanoWebers per meter) at 400 Hz. The standard states that "this is about 3 to 4 dB below the level for a third harmonic distortion level of 3 per cent." Note that the standards themselves accept higher distortion levels in the cassette format for the same meter indication. The standards cannot be accepted in toto as gospel because tape technology has improved greatly, changing the relationships presented in the documents.

Perhaps the 200-nWb/m figure is familiar to you as the flux level for the Dolby reference level for cassette tapes. In the future, *Audio* will give preference to this reference level for both open-reel and cassette recorders. The choice is made for simple, practical reasons. Cassette recorders have absolutely no consistency in calibration of meters, and the significance of a "0 VU" level was usually lost in the modifying comments that had to be attached with half the tests. The alignment tapes used have a reference level of 250 nWb/m, almost 2 dB higher than 200 nWb/m. Once again, explanations were needed to explain where this level would actually appear on a particular meter. The Dolby level reference mark on a cassette

recorder's meter consistently shows when the flux level of the tape being played is 200 nWb/m, or how much more or less.

Because the Record/Playback performance of the tape recorder is ultimately determined by flux levels, the evaluation of its performance should be tied to this essential property. Swept Record/Play responses must be run at the same, known flux levels for accurate assessment of the results and to facilitate comparing one machine to another. Running the same test, but relying on each meter zero as the reference, could result in differences in flux level of several dB. The results might be considerably different, but have little to do with the differences in real performance. These same criteria apply to any tests of distortion, whether as a function of frequency or with changes in record level. The measurement of relative distortion has to be made on the playback signal of course, and the reference level used in the future will be 200 nWb/m at 1000 Hz.

The check of signal-to-noise ratio benefits from using the same 200 nWb/m reference level for one figure, but it is most common to report this ratio relative to $HDL_3=3$ per cent. If we measure the output signal, increasing the record level until $HDL_3=3$ per cent, and continue recording without a signal, the true S/N ratio can be measured. The approach used by many is to make S/N measurements at a lower level, perhaps meter zero. Then, the record level is increased until the 3 per cent point is reached, and the dB increase in record level is added to the S/N figure obtained earlier. The failure with this method is that there is always some compression at the level causing 3 per cent HDL_3 . The real S/N ratio resulting, as measured directly on the playback signal, is perhaps one or two dB less than reported, or perhaps specified.

Another practice, or error, is to measure the 3 per cent HDL₃ point at some frequency other than 1 kHz, such as 400 Hz, which has a lower distortion. Thus, a higher level is measured on the output without any of the weighting normally used for noise measurements. Then, with the signal removed, the record noise is measured with the weighting. This will get higher numbers, but our practice will continue to be using 1 kHz, which is the reference frequency for both ANSI/IEC "A" weighting and CCIR Rec. 468.

Readers may have noticed that some manufacturers specify S/N ratios for Dolby NR as "above 5 kHz." That's another way to get better numbers, but the entire spectrum will be measured with "A" weighting and also with CCIR in the future, which does put more emphasis than "A" weighting on the highest frequencies.



It isn't often that a brand-new line of phono cartridges is introduced in this country, especially one which includes four models all based upon a newly patented, improved induced-magnet configuration. The rest of the Acutex International line of pickups includes a Model 315IIIE (which is similar to the 320III but with a bi-radial, nude diamond stylus instead of the "STR" nude diamond found on the 320 which responds to CD-4 frequencies) with a suggested retail price of \$135.00 and lower priced Models 312 and 310 which carry suggested retail prices of \$85.00 and \$65.00 respectively.

All of the aforementioned models feature a new tri-pole induced-magnet design. According to material contained in the patent concerning this new family of cartridges, previous forms of induced-magnet or moving-magnet cartridges have been limited in magnetic efficiency, crosstalk, and distortion characteristics because it has been extremely difficult to locate pole pieces sufficiently close to the armature of the system and thereby reduce the length of the magnetic circuit. Furthermore, the patent description claims that because the conventional armature is supported by a damper member, the fulcrum upon which the armature moves is indefinite in location, making it impossible to concentrate the mass of the vibration system at a single point.

In the M320III STR and other cartridges in this series, a tripole armature is attached to the base of the cantilever and is composed of three basic armatures facing in three different directions. One of them fixes the cantilever and increases

rigidity, avoiding the possibility of "split vibration" in the vibrating assembly, while the other two armatures pick up the stereo signals and transmit them to the four induction coils.

Physically, the new cartridges are relatively easy to mount in most headshells, with gold-plated terminals provided on the model we tested. We did note that the diameter of these terminals is a bit on the small side, so that in order to obtain good contact between them and the slip-on terminals of the headshell we used (our tests were conducted using the new Empire Model 698 turntable and arm system), we had to pinch the slip-on connectors a bit before applying them to the cartridge terminals. (Editor's Note: While we do not consider this to be a problem of major importance, it would make things a good deal more convenient for folks who change cartridges often, like cartridge testers, if all the manufacturers would standardize on terminal size, location, grounding, color coding, etc. This would ultimately make possible a standard one-piece connector between cartridge and tonearm. E.P.) The entire stylus assembly is removed easily from the cartridge body by gently pulling it downward. A pivoting stylus guard protects the diamond tip during this procedure and also when the cartridge is not in use.

Laboratory Measurements

Our particular sample was a bit "hotter" than specified, delivering 4.3 millivolts at 1 kHz for a recorded velocity of five centimeters per second. Frequency response was just

AmericanRadioHistory.Com

about ruler-flat from 20 Hz to 20 kHz, as illustrated in the graph of Fig. 1. It should be noted that this particular cartridge model has response out to 45,000 Hz and therefore exhibits the usual slight peak in response caused by stylus assembly resonance at a frequency well beyond the usual 20,000-Hz upper limit of our tests. Even more impressive was the separation characteristic which is also shown in Fig. 1. Acutex's claims with respect to improved separation are no idle boast, since we measured a very impressive 33 dB at 1 kHz and an even more remarkable 29 dB (as claimed) at 10 kHz. We used a CBS STR-130 test record for these as well as the frequency response measurements, preferring it over the older STR-100 even though it is necessary to feed the output of the cartridge into a calibrated equalizer-preamp. In our lab we use an All-Test Devices Laboratory Reference preamplifier for that purpose, having found that its RIAA playback characteristic is about the most accurate we have tested

Tracking force range is perhaps a bit high by today's standards for a cartridge in this price and performance category, even taking into account the fact that the "STR" shape (designed for tracing CD-4 records) engages more groove wall length and therefore imposes less actual pressure per square area than might at first be supposed. We found that this particular cartridge performed best when tracking force was set to 1.5 grams. Under those operating conditions with antiskating properly adjusted, we were able to obtain trackability figures of 37 cm/sec. at high frequencies, 40 cm/sec. at mid frequencies, and 30 cm/second at low frequencies. Reducing the tracking force to 1 gram also reduced high frequency trackability to 30 cm/second, as might be expected. We used Shure's TTR-103 test record for these tests.

Not content to accept the stylus description by its unrevealing initials (STR), we delved into the derivation of those letters and discovered (from the people at Acutex) that they stand for "symmetrical tri-radial"—the tip shape of the extended nude diamond tip used in this cartridge. Another description of the stylus tip states that it is an allyptical (not elliptical) shape.

Figure 2 is a 'scope photo of the square-wave reproduction capability of the cartridge and was photographed by applying the output signal directly from the cartridge while it was playing the square-wave test bands of the CBS STR-112 test record.

Use and Listening Tests

Before listening to a variety of musical discs as played with the M320III STR cartridge, we decided to put it through its paces using Shure's newly released Era IV Obstacle Course Record (TTR-115). The first side of this disc consists of musical passages played by individual instruments (orchestral bells, flute, and harp) at incrementally increasing levels. Five levels are provided for each instrument and for the solo selections the M320111 STR was able to successfully track all five (quite an accomplishment, incidentally). Side two of the record combines two instruments at increasing levels and is the more difficult to track. In this instance, the cartridge tracked all but the fifth band of the harp and flute combination, and all five of the flute and bell combination tracks. This test record also contains a test for arm-cartridge low-frequency resonance, and for the case of this cartridge mounted in the Empire arm, resonance was measured at 8 Hz, but was not severe enough to cause mistracking or groove hopping. All of these tests were conducted at the previously determined tracking force of 1.5 grams.

Subjectively, the cartridge sounded extremely smooth in response with not the slightest evidence of shrillness or peaked response at the high end, confirming our bench measurements. Interestingly, this cartridge is less susceptible to changes in performance as load resistance is varied than

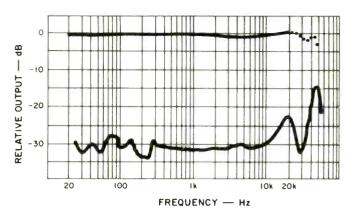


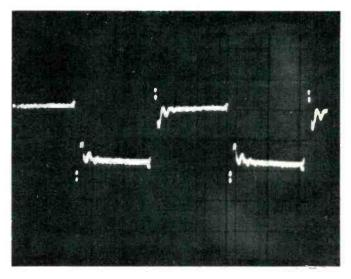
Fig. 1—The frequency response (upper curve) and crosstalk characteristics of the Acutex M320III cartridge. Points above 20 kHz were plotted using the JVC TRS-1003 CD-4 test record.

are most. This probably accounts for the broad values of loading resistance given in the published specifications. Between 100 and 150 pF of capacitance (including tonearm wiring) gave the best overall sonic balance to our ears, but variations in this regard also seemed to be less critical than with many other cartridges we have tested. Transient response had already been considered excellent using the orchestral bells test of the TTR-115, but was further confirmed when we played a variety of direct-to-disc records, notably the Sonic Arts Piano Fireworks album (SA-LSI) and Umbrella UMB-DD4 (Big Band Jazz), both distributed by Audio-Technica. A disc entitled Warren Smith and Masami Nakagawa, consisting of flute and percussion selections (RCA/RVC RVL-8502), gave further proof of the cartridge's ability to track complex lowand high-frequency waveforms having sharp transients with little or no evidence of intermodulation distortion. In short, the M320III deserves to join the ranks of those high-end cartridges that set the standard for the rest of the industry.

Leonard Feldman

Enter No. 94 on Reader Service Card

Fig. 2—Square-wave reproduction (1000 Hz) using the CBS STR-112 test record.



Build a Dolby



Noise Reducer

Part II -**Kit Building Instructions**

This is the second portion of a threepart series on building a Dolby B-type noise reducer and deals with construction of a stereo pair of channels used for alternate encoding and decoding. The next portion of the series will deal with building an additional pair of channels for simultaneous encoding and decoding as for three-head tape machines. While the project was found to be both fun and worthwhile by the editor who built the kit, we do not feel it should be attempted as a first project by the novice. Though no test gear is required, a good set of tools, including a low-wattage, fine-tip soldering iron and a small pair of cutters is essential. Most helpful will be prior experience with kits and familiarity with the resistor and capacitor color codes. A kit of parts is available from Integrex, Inc., whose advertisement appears near the end of this article. - Editor.

Kit Assembly Instructions

In this portion of the article, instructions are given for building two Dolby processing channels for alternate stereo encoding or decoding. Ignore the component locations marked in black, i.e. all component numbers above 200. These are for the version intended for three-head tape decks and provides simultaneous encoding for the Record head and decoding of the output of the Playback head. Instruction for this section will be given next month

Main PC Board

A number of PC board pins are supplied with the kit; fit them by inserting them from the foil-track side of the main board, tap down lightly with a small hammer or push in with the flat of a screwdriver so that the shoulder spline is firmly seated into the board. Solder them into place, making certain that ALL 23 are soldered. The pin positions are as follows:

-Two for the transformer input marked "Vin."

-Four for right and left meter-drive outputs marked "Meters ± L and ± R."

-One for the calibration oscillator marked "Cal. Osc. Out."

-Eleven for the inputs/outputs and common marked "A" through "K."

-Three for the tuner leads marked "Tuner R," "L," and "Screen."

-Two at the right-hand end positions of resistors R13, 113 marked "PR" and "PL."

Close-tolerance components are packed separately. Mount and solder the close-tolerance components first, pushing all components close to the board before soldering. The closetolerance components to be mounted are: R7, 107 (1%); R34 (2%); R35 (2%); C10, 110 (1%); C11, 111 (1%), C14, 114 (1%); C15, 115 (5%), and C4, 104 (5%).

There are five jumper links to be inserted on the main PC board. Use wire cut off from resistors for these at the positions marked "JL."

Fit the remaining resistors and capacitors EXCEPT R13, 113. Make certain that the electrolytic capacitors are inserted the correct way—the grooved end goes to the plus marking on the

Fit the small surface-mount trim pots RV6, 106, RV7, and 107. Fit coils L1, 101. DO NOT ADJUST L2, 102.

Fit the transistors, diodes, and ICs. Note the metal insert on the IC regulator and the round indentation on the ICs. The banded end of the diode goes to the plus mark on the board. The two transistors have a flattened "D" shape; the larger flat face, with the sharp corners of the "D" goes toward the two large, gray-bodied capacitors, C4, 104. See the outline drawing to check the locations of the collector, base, and emitter. Note the view is from beneath.

Before fitting the push-button switches, it is advisable to check that they function correctly as they are difficult to remove once soldered. Check mechanical interdependence of AUX. FM, and FM Dolby. Check with battery and bulb or ohmmeter for electrical operation; the switch positions are ganged in sets of three. Take care to push the switches fully into the board and insure that they fit squarely, using the front panel as an alignment guide; any skew will result in misalignment with the front panel. Solder.

Insert the "Cal. Tone" switch, taking care that the brass spring is up. Align it using the front panel as a template so that it is in line with the main bank of switches. Solder.

Solder the ends of R13, 113 away from the pin position. Leave the other end, the one toward the pin, standing loose, away from the board, and unsoldered.

Sub PC Board

Components are fitted on the FOIL side of the smaller PC board.

Insert the large, up-right trim pots RV3, 103, RV4, 104, and RV5, 105 into the board and solder the back leg. Attach the plastic adjustment inserts into RV3, RV4, and RV5. Adjust all of the trim pots so that they align with the "Cal." holes in the front panel and are square with the front of the sub PC board. Solder and trim remaining legs. The sub PC board should be spaced about 0.09 inch away from the top of the main switch bank to ensure that the "Cal." trim pot centers line up with the front panel holes. Wooden kitchen matches are a convenient spacer for this; the metal shoulders of the adjustment screwdriver are about this distance, but the driver should not be used while soldering the sub board in position.

114

. 7

115

PARTS LIST — INTEGREX NOISE REDUCER

Two-channel alternate encode/decode

COILS

L1,

L2,

101

102

RESISTORS		CAPACITORS	
R 1, 101	470K	C 1, 101	10μ
R 2, 102	150K	C 2, 102	10μ
R 3, 103	3.9K	C 3, 103	0.33μ
R 4, 104	4.7K	C 4, 104	10 nF 5% Gray body
R 5, 105	4.7K	C 5, 105	3900 pF Styrene 5%
R 6, 106	2.2K	C 6, 106	3000 pF Styrene, Installed 5%
R 7, 107	3.3K 1%	C 7, 107	2200 pF Styrene 5%
R 8, 108	47K	C 8, 108	10μ
R 9, 109	180	C 9, 109	10μ
R10, 110	270K	C10. 110	5600 pF Styrene 1%
R11, 111	560K	C11, 111	4700 pF Styrene 1%
R12, 112	270K	C12, 112	10μ
R13, 113	330K	C13, 113	10μ
R14, 114	330K	C14, 114	27 nF 1% Styrene
R15, 115	150K	C15, 115	47 nF Mylar
R16, 116	150K	C16, 116	10μ
R17, 117	560	C17, 117	0.1 μ
R18	3.9M	C18, 118	0.33μ
R19	3.9M	C19, 119	0.33μ
R20	1.2M	C20, 120	10μ
R21	18K	C20, 120	10μ
R22	680K	C22	1000μ 25V
R23	680K	C23	0.1μ
R24	680K	C24	1 nF Styrene
R25	680K	C25	1 nF Styrene
R26	330K	C26	150 pF
R27	1M	C27	0.047μ
R28	3.9M	C28	0.047μ 0.047μ
R29	10K	C29	220μ 10V
R30	10K	C30	0.1μ
R31	100K	C31	47 nF Square, red plate
K31	TOOK	C31	ceramic
R32, 132	220		Ceraniic
R32, 132 R33, 133	220	C32	47 nF Square, red plate
KJJ, 1JJ	220	C32	ceramic
R34	180K 2%		Ceramic
R35	15K 2%	C22 122	1 nF Disc
R36	82	C33, 133	1 nF Disc
K JU	02	C34, 134	THE DISC

SF	MAL	CON	DUC	TORS	

TR1, 101 ZTX109C IC1, 101 LM1011A

IC2 LM3900 IC Reg. 1415,131

SEMICONDUCTORS

POTENTIOMETERS

RV1 50K Log/Reverse Log Dual Control Pot RV2 50k Log/Log Dual Control Pot RV3, 103 50K Log Cal. Pot—Large, Upright

RV4, 104 50K Log Cal. Pot—Large, Upright RV5, 105 5K Log Cal. Pot—Large, Upright

RV6, 106 47K Linear Trim Pot—Small, Surface-Mount RV7, 107 1K Linear Trim Pot—Small, Surface-Mount RV8 5k Log/Log Dual Control Pot

MISCELLANEOUS

SW1, 2, 4, 5, 6
SW3
4-pole on-off cal.-tone switch
SW7
Main power switch, DPST

Large PC Board Small PC Board Phono socket as

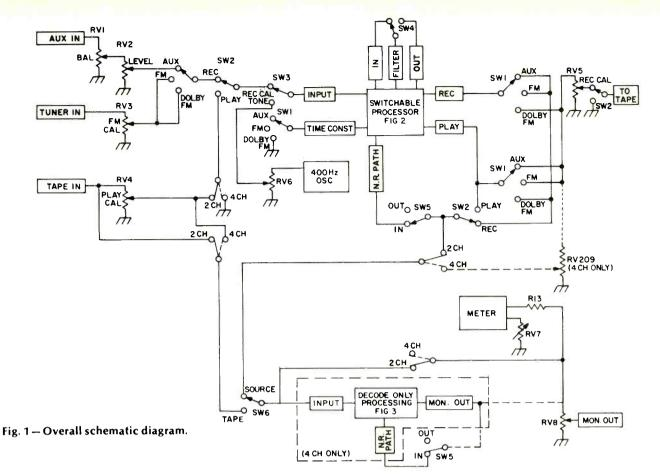
Phono socket assembly 23 PC Board Pins (minimum)

D1, 2, 3, 4 D5, 105 D6, 106 4001, 4002, 4003 1N914, 1N4148, 1S44 1N914, 1N4148, 1S44 Chassis; wood case; front panel with angle mounting brackets; knobs; shield for power supply area; line cord; strain relief; transformer; fuse and holder motor self adhering form strip to a chief.

30568 Installed, DO NOT ADJUST

30569

holder; meter; self-adhesive foam strip to cushion meter; bulb; 4-lug terminal strip; long sheet-metal screws with stand-offs for power switch; short sheet-metal screws for angle brackets to hold front panel; pan-head screws for main PC board; cadmium-plated screws with nuts for front panel and phono socket board; flat-head screws with nuts for transformer, fuse holder, and meter bracket; long flat-head screw with large washer to secure wood case to chassis; screened wire for connection of main and sub boards; meter and terminal strip connection wire; card for beneath main PC board; plastic inserts for trim pots RV103, 104, and 105 with adjustment screwdriver. Note: Extra hardware, e.g. screws, nuts, PC board pins, will be included.



Position the sub board on the pins of the main bank of switches, check alignment using the front panel as a template and sighting through the "Cal." holes, and solder into position.

116

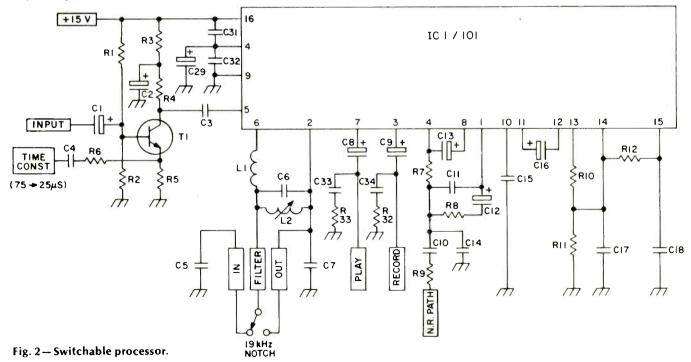
Join the areas of the sub board marked "Tuner L and R" to the corresponding points on the main board using the screened twin-lead cable supplied. Ground the **shield only** at the pin marked "screen." The other end floats; do not attach it to the sub board.

Returning to the main board, RV1, RV2, and RV8 can be fitted, using the front panel as a template to align the control pot spindles with the push but-

tons. Solder the pots with the front panel in position.

Check both boards for solder shorts and/or dry joints.

Crop all leads to avoid touching chassis.



Insert a thin piece of card between the main board and the chassis, and fix the board in position using the panhead screws.

Phono Socket Board

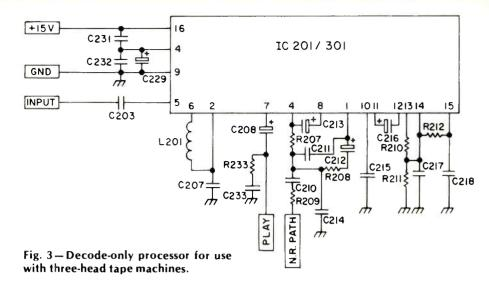
Place the self-adhesive label on the phono socket board.

Fit the phono socket board onto the back panel from the inside using the cadmium-plated screws and nuts.

Cut a 5½-inch piece of the solid bare wire.

Thread it through the holes of all the **OUTER RINGS** and to pin "I" on the main PC board, which is marked "Gnd."

Connections between the **CENTERS** of the phono jacks are as follows. Looking at the phono socket board from the PC board side, connections between the centers and the pins on the board are, from left, **UPPER** level, A, D, E, G, and K. Similarly, the connections for the lower-level centers are, from left, B, C, F, H, and J.



Off-Board Assembly

Note the exploded diagram of this area of the kit. Fit in position, using the flat-head screws from the bottom of the chassis:

- -Transformer; black leads are the primary leads.
- Fuse holder, noting positioning peg.
- —Main power switch, using long sheetmetal screws and stand-offs between meter/switch bracket and switch.
- —Meter/switch bracket and terminal strip with the terminal attached via hole behind meter opening. It is convenient to hold the nut in position through the meter opening while tightening the screw.

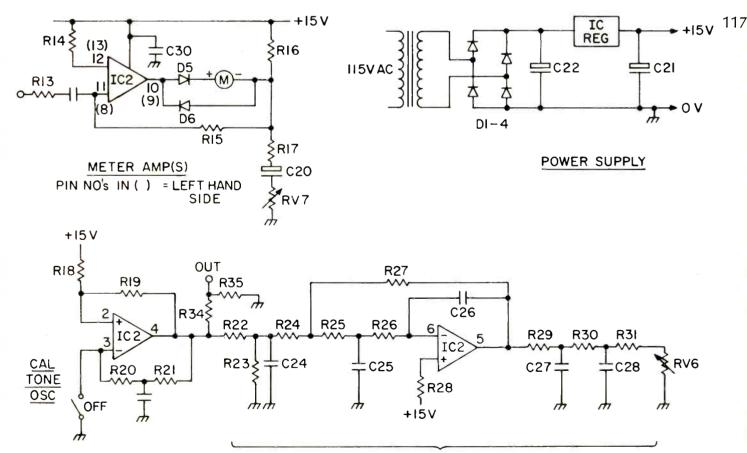


Fig. 4—Schematics of meter amplifier, power supply, and calibration tone oscillator and filter.

CAL TONE FILTER

Fig. 5 - Identification of leads of ZTX-109C. NOTE: THIS IS THE VIEW FROM UNDERNEATH.

Tape the meter to the front of the bracket using the self-adhesive foam between the meter and the bracket. The foam goes at both top and bottom. Normally the meter will be held in place by the front panel.

Feed the white secondary leads from the transformer forward to the meter/switch bracket and then to the left toward the main PC board. Fix the transformer screen in position, being careful not to nick the secondary leads. Cut the white leads just long enough to be attached to lugs No. 1 and 4 on the terminal strip. Strip and crimp the white leads to lugs nos. 1 and 4 but DO NOT solder. Strip both ends of the remaining two white wires and crimp one end of each to terminals nos. 1 and 4. DO NOT SOLDER. Do not use lug no. 2, as it is grounded.

Connect and solder the loose ends of the white wire to the Vin points near

the upper right-hand corner of the PC board (when viewed from the front).

Cut R36 leads to the proper length and crimp them to lugs nos. 1 and 3:

Tack solder the leads of the grain-ofwheat bulb to lugs nos. 3 and 4. Position the bulb behind the meter.

Solder the three leads at lug no. 1. Solder the two leads at lug no. 3. Solder the three leads to lug no. 4.

Connect and solder the meter terminals to the four meter-drive pins $(\pm M.R.$ and $\pm M.L.$) near the Vin pins. Note that the terminals on the meters are polarized and are reversed in polarity from side to side.

Remove the transformer screen.

Clip about an inch from the end of one conductor of the a.c. line cord. Strip both ends of this short piece and solder between the front end of the fuse holder and the front-left terminal of the power switch.

Feed the a.c. power cord through the hole in the back panel, strip and solder the shortened end to the back lug of the fuse holder, and strip and solder the longer end to the back-left terminal of the power switch.

Strip and solder the black primary leads of the transformer to the other two lugs of the power switch.

Put the strain relief around the line cord outside the chassis, pull the line cord so that it will be snug between the back of the chassis and internal connections, and insert the strain relief into the back of the chassis using a pair of pliers.

Install fuse into fuse holder.

Install transformer screen, using flathead screws and nuts; screws insert from bottom of chassis. Be careful not to damage transformer secondary wiring.

Place self-adhesive Dolby label on back panel and red warning label on top of transformer screen.

Meter Calibration

The amplifier section of IC2, based on pins 2, 3, and 4, is wired as an unstable multivibrator switching between the 15-volt supply rail and 0 volts with a mark-space ratio of approximately 1 to 1 and a frequency of about 400 Hz. The real voltage swing is slightly less due to saturation voltages but is highly repeatable from one sample to another.

Fig. 6 — Wiring of terminal strip.

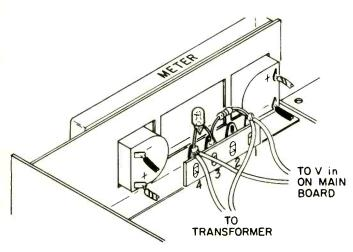
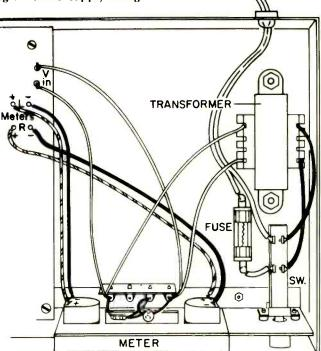


Fig. 7 — Power supply wiring.



118

The calibration procedure is as follows:

Connect the "cal. osc. out" pin located in the back-middle portion of the main PC board to the end of R13 floating away from the board.

- Switch on the power.
- -Push the "cal. tone" button in.
- —Adjust RV7 for 0 dB on the righthand meter.
- -Switch the power off.
- Disconnect R113 and solder it to the pin PR, cut lead.
- -Connect R113 to the "cal. osc. out" pin.
- -Repeat steps above for the left channel using RV107.
- -Disconnect R113 and solder it to the pin PL, cut lead.

The meters are now calibrated for Dolby level, and they should be calibrated before the simultaneous encode/decode part of the kit is constructed.

Oscillator Calibration

The square-wave output at pin 4 is low pass filtered by the active filter formed by the amplifier in IC 2 based on pins 1, 5, and 6 to produce a sine wave of less than 1 per cent distortion at 400 Hz. This signal is attenuated by RV 6 and 106 and injected into the circuit when the "cal. tone" button is pressed in.

To set the calibration oscillator ouput level, switch the unit on and push the "cal. tone" button in. DO NOT push Dolby FM or noise reduction while calibrating. Now adjust RV6 and 106 for 0 dB on the right-hand and left-hand meters respectively.

To be continued



RESISTOR COLOR CODE

	13t T ZIIU		
	SIGNIFICANT		
COLOR	FIGURES	MULTIPLIER	TOLERANCE
Black	0	1	_
Brown		<mark>10</mark>	±1%
Red	2	100	±2%
Orange	3	1000	$\pm 3\%$
Yellow	4	10000	±4%
Green	5	100000	_
Blue	6	1000000	
Violet	7	10000000	and the same of th
Gray	8	100000000	
White	9	_	
Gold	_	0.1	±5%
Silver	-	0.01	±10%
No Color	_	_	± 20 %

CAPACITOR	CODES (CAPACITANCE C	GIVEN IN PF)

CODES (CAP.	ACTIANCE GIVEN IN	PF)	
DIGIT	MULTIPLIER	TOLERA	NCE
		10 PF OR	OVER
		LESS	10 PF
0	1	$\pm 2.0 \text{ pf}$	$\pm 20\%$
1	10	$\pm 0.1 pf$	±1%
2	<mark>100</mark>		±2%
3	<mark>10</mark> 00	± 0.25 pf	±2.5%
4	10000		
5		± 0.5 pf	±5%
6			
7			
8	0.01	± 0.25 pf	
9	0.1	$\pm 1.0 pf$	±10%
	DIGIT 0 1 2 3 4 5 6 7 8	DIGIT MULTIPLIER 0 1 1 10 2 100 3 1000 4 10000 5 6 7 8 0.01	$\begin{array}{cccccccccccccccccccccccccccccccccccc$

Take a close look at a better record cleaner. Audio-Technica AT6002



This is an A-T scanning electron microscope photo of the dirt that must be removed if your records are to sound clean. It's dirt that is falling on your records even as you listen.



Our unique carbon fiber brush sweeps each groove literally hundreds of times as the record plays, just before the stylus touches the groove. The carbon fiber brush helps conduct static charges away, making groove cleaning easier. And the incredibly small 6 micron diameter reaches deep into the groove for the smallest particles.



Immediately behind the brush, our velvet pad captures and holds dust particles as you play. And moisture released from an inner reservoir helps to dissolve stubborn deposits to prevent static build-up.



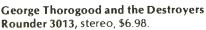
This 4-way attack on dirt (brush, pad, liquid, and conductive path to ground) is uniquely effective. For proof, clean a record with any other system. Then "play" it with the AT6002. You'll find dirt removed by the AT6002 that was left behind by other cleaners. Try it today. Just \$9.95 at all Audio-Technica dealers.



AUDIO-TECHNICA U.S., INC. Dept. §BA 33 Shiawassee Ave. Falrlawn, Ohio 44313 In Canada: Superior Electronics, Inc. Jon Tiven



120



In an age where contrivance seems the rule, the simplistic blues of George Thorogood has received mucho attention, if only for its blatant disregard of current trends. This Beantown guitarist has a three-piece outfit that is neither New Wave, jazz-influenced, nor a triumph of modern technology-if anything, it harkens back to late-sixties West-Coast outfits such as Canned Heat and Creedence Clearwater Revival. He's been kicking up a storm radio-wise with an album that sounds like it was recorded in about the same time it takes to play it; minimal overdubs, a paucity of studio gimmickry, and everything to make it an audiophile's nightmare ... except for the fact that it's good.

George isn't a great guitar player, but he's got a mean approach that can make up for his lack of technique—his singing is heavy on the personality and

light on chops but no matter. Tracks like his version of Bo Diddley's Ride On Josephine and Earl Hooker's You Got To Lose will remain turntable standards as long as the originals do. The album as a whole is hard to take, for several reasons: The style itself is loaded with more impact if digested in smaller portions, and not every track on the album is as moving as the two mentioned. But what's important is that Thorogood, without drifting too far from the traditional stance of the blues purist, has managed to put out an album that is motivating to the listener who likes to drink his blues straight and commercially successful in a larger sense. People like Muddy Waters, who get help from not only their peers (Little Walter) but also from modern blues popstars (Johnny Winter), have to go some to put out a record like this one. I only hope that when George and his Destroyers find themselves in the recording studio with

a producer (this album has none) making tracks for a mass-market record company (Rounder is more of a specialized label), they will be able to continue what they've already started. This debut is a strong one, a surprise from right field as it were, and it would be disappointing to see them swallowed up by the music industry machine.

1. T.

Sound: C+

Performance: A -

Level Headed: Sweet Capitol SKAO 11744, stereo, \$7.98. Infinity: Journey

Columbia JC 34912, stereo, \$7.98.

Here we have two vastly different groups midway through a career and suddenly taking drastic steps, both having ingested a massive dose of Queen (perhaps the group in the vanguard of international rock music) and turning their heads sharply in that

direction. In the case of Sweet, it's a tragic loss of a fine hard-rock band changing into a mediocre harmony-pop group, and in the case of Journey we have a directionless crew of instrumentalists turned into a rock entity for the first time in their three-year career.

A brief history of Sweet, née The Sweet: They've been a successful chart-making band overseas for the past five or six years actually had one hit in America at least that long ago and then vanished into thin air without an American record deal. Suddenly they re-emerged on Capitol Records two years ago with a string of three or four hits which were about the most exciting combination of blistering heavy metal and blatant pop cliché-ing to hit the top 40 since the Dave Clark Five; it appeared that they were almost unstoppable. That was, until they left their producers' stable and put out a duff album last year and now we're presented with Level Headed, the only positive thing it has going for it being the cover. The record lacks guts, songs, and instrumental arrangements—it has plenty of vocals, which sound severely less impressive than in the past when masked by the wall of rhythm guitars. Surely Brian Connolly doesn't think himself one of the last great tenorsby comparison, Roger Daltrey could drop his good looks and still give him a run for his money. I'm hopeful they will wise up soon, but this is the lowest they've sunk, ever further down than Reflections or Coco.

Journey, on the other hand, has learned to rid themselves of their previous boring incarnations and have emerged anew as a wholly different animal. They may not be the greatest thing since sliced Graham Parker, but with the help of Queen's producer Roy Thomas Baker and a new lead singer they could almost pass for Queen with facial hair. Oh, they may be Americans and have a lot of that still left in them. but in time it will pass. At least they've rid themselves of horrendous neo-Mahavishnu excursions, lyrics which would make any English teacher's armpit hair stand on end, and a hopeless musical mishmash of non-ideas. They aren't home free, but they do have potential.

Sweet

Sound: B	Performance: D
Journey	
Sound: A —	Performance: B

One World: John Martyn Island ILPS 9492, stereo, \$7.98

A mystical atmosphere pervades One World, the first new John Martyn

AUDIO • June 1978

NEW 2ch/4ch DOLBY® KIT



Enjoy your tapes and Dolby* FM broadcasts more with this versatile, low cost noise reduction kit. Latest design ICs, self powered, independent (just plug in tuner and recorder), complete with solid mahogany cabinet. No instruments required. 2 channel encode or decode \$99.50 plus \$3 shipping. 4 channel internal adapter \$35 also enables simultaneous decode/ encode. Order both for \$125 and we pay shipping. Pa, residents add 6% sales tax. *Trademark of Dolby Laboratories, Inc.

INTEGREX, INC. P.O. BOX 747, HAVERTOWN, PA. 19083

Enter No. 22 on Reader Service Card



Enter No. 41 on Reader Service Card



album in several years. With his old friend Chris Blackwell producing, John has turned in one of his finest albums.

There is a pair of absolutely timeless love songs at the opening of the album, Couldn't Love You More and the sly Certain Surprise. Big Muff, written with legendary reggae and dub music producer Lee Perry, obviously owes a lot to Martyn's time in Jamaica with Perry, playing on sessions. It has a totally distinctive flavor. The title song One World is a lovely, sad thing.

A key element to the album's musical success is Steve Winwood who appears on six of the eight tracks, adding a bit of Traffic feel on bass, Moog, and keyboards.

The album is a seductive recording that draws you in effortlessly. It has lovely sound. One number *Small Hours* is almost environmental in nature. Because of its extremely low volume, the small amount of surface noise is unusually amplified, an annoying matter.

John Martyn is a special talent possessed of a personal vision. His music is fiery even when soft. It packs an emotional punch. On **One World** John Martyn is in peak form. *M.T.*

Sound: C

122

Performance: A

Pink Flag: Wire Harvest ST-11757, stereo, \$7.98

Of all the New Wave groups that this watcher of the scene has come across, Wire seems to be one of the more successful punkers. They are definitely more hard-edged than most and certainly unique—their "get in/get out" approach leaves the listener no time to get bored on the 21 tunes contained on their debut album—but it leaves a few questions about the band.

First off, can they maintain interest on a composition that lasts longer than two minutes (the average track length here)? Are there any instrumentalists of vision in this band, or is this strictly a means to express their group compositions? Lyrically speaking, they aren't exactly the most innovative creatures, but I must say that their sound is somewhere along the lines of a Television or a Voidoids, slightly more Americanized than your average Sex Pistols or Yachts. Their songs are pretty interesting but not really complete, the album is more or less the equivalent of an artist's notebook of ideas that are later worked into full pieces.

This is not to say that the album is not enjoyable—it is. It has some songs which stand up quite well when not listened to as part of an album . . . but

if one listens to Pink Flag in its entirety one is likely to be more overwhelmed by the sheer volume of ideas rather than the quality of the record. I like Wire, and I sincerely hope that their next record shows them able to create finished pieces which are as interesting as the snippets contained here, but I'd take refined gems rather than the crude stones.

J.T.

Sound: B

Performance: B

The Rutles

Warner Brothers HS 3151, stereo, \$8.98.

You remember the Rutles, don't you? The Prefab Four? The legend that will last a lunchtime? You don't? Well, excuse me then while! backtrack.

The Rutles are really the brainchild of Eric Idle, one-time scion of the Monty Python troupe. Idle turned the idea into a TV spectacular including the music contained on this sound-track album. Composer/producer of the music is Idle's longtime friend and collaborator Neil Innes, fellow former Python and even earlier a kingpin of the loony Bonzo Dog Band. Here Innes presents 14 classic all-time Rutle hits, all of them twisted, bent, and deranged



/rearranged out of a kaleidoscopic array of Beatle notes, riffs, and odd lyrics. Innes is sufficiently deft that his work here simultaneously can sound like the real Beatle item, hold up as uproarious satire or stand as original composition. His pieces range from Hold My Hand in a cleaner version of the early Liverpool sound all the way to Piggy in the Middle, Innes' brilliant and funny pastiche of I Am The Walrus.

Now you remember them. Dirk, Nasty, Stig, and Barry, not to mention Leppo, the legendary "fifth" Rutle. Why, when that other band, the Beatles, broke up someone said that if they hadn't existed, someone would have had to invent them. Now, at last, we've got it both ways.

M.T.

Sound: B

Performance: A

Earth: Jefferson Starship Grunt BXL1-2575, stereo, \$7.98.

The best I can say about Earth is that it is Starship's latest. After three excellent albums in a row, I guess they were due for a let down. Not that it's a bad album, it just reminds me inescapably of such lesser Airplane albums as Bark and Long John Silver.

The sound is the traditional muddy, dense sound that is the group hallmark, but here it's the group that sounds forced and tired doing recycled-sounding material. As I said, Earth ain't bad, just average. M.T.

Sound: C

Performance: C

No Place to Fall: Steve Young RCA APL1-2510, stereo, \$6.98.

Steve Young has been a personal favorite for years. His debut RCA album, last year's Renegade Picker, is his finest and a cause for joy at my house. No Place to Fall finds the artist evidently not penning too many new tunes these days. There are a couple, but none is as good as his remakes of two of his best early songs, Montgomery in the Rain tributing Hank Williams and the oft-recorded Seven Bridges Road. Add the Dobie Gray hit Drift Away, J.J. Cale's Same Old Blues and tastes of Bob Dylan, Steve Goodman, and Townes Van Zandt and you have some good songs, good stuff to work with. However, these performances are flat and the recording dismally muddy. Only Young's spirit and powerful voice are saving graces.

MT

Sound: D+

Performance: C -

AUDIO • June 1978

Milningh CATALOG and FM DIRECTORY

Get all the newest and latest information on the new McIntosh Solid State equipment in the McIntosh catalog. In addition you will receive an FM station directory that covers all of North America.



FM/FM STEREO - AM TUNER AND PREAMPLIFIER

SEND TODAY! McIntosh Laboratory, Inc.


East Side Station P.O. Box 96
Binghamton, N.Y. 13904
Dept. 1

NAME
ADDRESS
CITY
STATE
ZIP

If you are in a hurry for your catalog please send the coupon to McIntosh. For non rush service send the *Reader Service Card* to the magazine.

Enter No. 27 on Reader Service Card

BEST YET DIRECT TO DISC



Hear eight Ellington classics. No limiting, superb transients, ultra clean. A brilliant, dynamic performance by world famous jazz artists, Bill Berry, cornet; Ray Brown, bass; Frankie Capp, drums; Scott Hamilton, tenor sax; Nat Pierce, piano; Marshall Royal, alto sax; and Britt Woodman, trombone.

Now at selected audio and record dealers in your area or write



M 2 K SOUND 8719 Wilshire Boulevard Beverly Hills, Ca 90211 213 652-8318 BLANK TAPES

CASSETTE TAPES

CASSETTE TAPES

BASE Studio C-90

BAS

Enter No. 30 on Reader Service Card

Enter No. 23 on Reader Service Card

732-8600 - Write For Free Catalog.

Europeon records

Towards the end of the last roundup I mentioned a comparatively new, but perhaps the fastest growing independent record label, Enigma. I explained their philosophy to be of a purist approach although I had not had time to fully evaluate the releases. Since then I have listened to their work and would refer listeners to a particularly fine recording of Guitar Music of the Baroque period played by Carlos Bonell (VAR 1050). In many respects it contains the fine attributes previously praised in the RCA recording of Spanish Music for Harp. Both have the same superb sense of spaciousness, that is an instrument being played in a real and suitable acoustic environment rather than closely recorded as in a studio. This not only makes for realism but also for extraordinary ease of listening. I also partly attribute this to the high level of musicality, which is possibly a by-product of the soloist performing in such homogeneous sur-

roundings. Baroque music played by

guitar does not sound exciting, but in

every respect it is emotionally moving.

John S. Wright

If you like a simple crossed-pair configuration, it may be interesting to obtain Enigma's recording of The Rite of Spring played by the British National Youth Orchestra (MID 5001). This is a distant recording presenting excellent perspective. The bass end is not exaggerated in the usual manner that befits this work. In this respect many may criticize the recording as being too remote and particularly likely to lose intelligibility if played on low-fi equipment. The dynamic range is actually very wide and, therefore, typically it does not sound loud. The general cutting level is thus low, revealing a more than the ordinary amount of surface noise. A not very forceful interpretation, reflected in a complementary manner by the recording, is that of Bach's Musical Offering (Enigma VAR 1044). Also an offering of 16th Century Songs is made available on VAR 1023 which presents a simply microphoned but close and clean recording, which allows a high cutting level and subsequently a silent surface. Meanwhile Tony Faulkner of Enigma continues research into methods of providing the listener, possessing the taste and accompanying equipment, with material recorded in such a way as not to irritate in the manner so typical of the majority of "commercial" releases.

A group of musicians who share similar views is the Musica Antiqua. Even so, if they will forgive me for saving so, their technical acumen is lacking and their press information shows many misnomers in understanding. However, it is the results that count, and although this group has appeared on a number of labels, I would bring your particular attention to their disc entitled Renaissance Sounds on Peerless EXP 79. They engaged the services of the BBC Transcription Unit which possibly explains the very open and natural sound quality. (The company apologizes for only having been able to finance the use of a limited amount of equipment.) Again, this record title may not have an initial attraction but take my word that it contains many popular items of the period—the sort that you can never remember the title of. Musically, it is intriguing throughout. Whatever your taste, the interesting and authentic sounds of early instruments contain an enchantment that in itself is creating a renaissance. A motivating member of Musica Antiqua assures me that Peerless in the U.S. is also pleased with their sales of an earlier recording entitled Renaissance Hits on ORPS 1. I found this too close and dry for my tastes, but if this is doing well, then I predict the later record should do even better. More recently these musicians have become associated with Redifussion records, a couple of which I sampled. I found these clean in a more contrived sense but with space around the instruments.

Continuing the search for unquestioned technical integrity, a record that has received much interest among enthusiastic audiophiles in England has been the work of enthusiast Rod Raw. In essence, he has used his own resources to make cross-pair recordings, mostly of live performances, using Schoeps microphones directly on to his 30-ips converted Revox A77 machine. There is much more to it than this, of course, equalization having been applied in an attempt to overcome the deficiencies of even these superb components. From then on, me-

ticulous attention has been paid to the standards of pressing and cutting, and in all the whole work has been a labor of love. Reactions to the results have been mixed, but always enthusiastic for at least one parameter or another. Entitled Pieces of Eight (MIM 2) (Available from Moods in Music Ltd., "New Cottage," Manor Rd., Towersey, Thame, Oxon, England, for \$10.00 U.S. via airmail), my criticism lies in the extreme low-frequency phasing which I suspect to be the difficulty, even with compensation, of getting a Revox tape head to operate at such a tape speed. However, the ability to detect this on wide range equipment throws doubt on the common bass sub-woofer argument, since it is demonstrably obvious that phase and arrival time difference. even at subsonic frequencies, are important and that only separate, fullrange, stereo speakers can reproduce this vital information

All this leads me to pontificate as to why it should be that I am allowed to pass judgment on the technical merits of the numerous records made available to me. There is no perfect system, there are no perfect ears, and there is no international standard for good taste. Therefore it must be left to the reader with regard to this column to determine whether my tastes complement or contradict his own. It must by now be clear that wherever possible, I personally prefer records to be uncontrived but, nevertheless, I am more than willing to concede that some brilliant engineering in other directions can result in software ideally suited for the domestic environment where the listener is denied its visual counter-

With regard to the review equipment, this conventionally consists of an Ortofon MC-20 cartridge with its electronic preamplifier; although I do change pickups often since reviewing these is also an active pastime. The cartridge is mounted in an SME Series III tonearm fitted to a Technics turntable. This is installed into a reinforced base which is hung in a metal frame weighted to the floor by hundreds of records. Thus structural acoustic feedback is unlikely. Apart from many other incidental items of anciliary equipment, the main amplification

consists of two Luxman M4000 power amplifiers feeding four IMF Electronics Reference Standard Professional Monitor Mk. IV loudspeakers. Four loudspeakers . . . ? Some members of this speaker company, of which I am one, have long since been involved in a project with the British National Research Development Corporation in the development of a system of recording known as Ambisonics. Subsequently this has become of major importance, with the BBC having commenced occasional but increasing broadcasts in a format now known as HI, together with the understanding of independent broadcast stations as well as many in Europe and Scandinavia. (This is not to say that a number of record companies are not without interest, and we especially appreciate the collaboration of Nippon Columbia.) The reason then for the four loudspeakers is to playback this material. This venture is very much a "back to basics" approach and should not be confused with the quadraphonics, being more concerned with the reproduction of natural ambience. I explain this not merely for information, but so that I may keep you informed as to any such records that may be available in the future. However, in the meantime, the reader can be assured that records reviewed in these articles are replayed strictly in the conventional stereophonic mode, typically with all tone controls flat and all filters out!

Continuing then with naturalism, it is hardly surprising that Philips heads my list of fine classical records. This quarter, quite outstanding is the release by Alfred Brendel (again) playing Shubert Impromtus. There is so little I need say about this disc except that it is just superb in every respect, with modulated tape hiss only just discernable to the super critical. I have admired Brendel's Beethoven for many years, and I admire this Schubert more. Staying with superb piano performances, but if not superb sound, CBS has issued a double album of Glenn Gould playing The English Suites by Bach on 79208 (2). His dexterity is as outstanding as ever, Gould being to Bach what Berman has become to Liszt. Interestingly the recording quality is of a similar honky type to that of past recordings of Gould. I can find no reason for this except that it may be yet another idiosyncrasy of this man's unusual approach to Bach. In fact, in the same month we have an opportunity to compare both the earlier performance and recording quality on a second reissue of his now famous interpretation of the Goldberg Variations (61571 mono). The previous reissue (72692) was also mono but presented in psuedo-stereo (which effect I did not particulary like), but it did and does sound clearer than this latest release which has a poorer surface accompanied by a comparatively low cutting level, considering the restricted dynamic range. Be this as it may, although nobody is going to buy these records for their sound quality, if they are Gould/Bach fanatics, nothing should deter them from obtaining either, or both, of these recordings.

Having just mentioned Lazar Berman, CBS has issued an In Recital record (76612) which for this label is recorded in a quite superior manner. The well-known program demonstrates Berman's outstanding confidence in his own performance and many of the works provide the opportunity for Horowitz-type fireworks.

Also on the CBS label is more virtuoso playing. A selection of popular impresario violin pieces is performed by John Georgiadis (accompanied by Susan Georgiadis) and named **Moto**

Ohm's Law 7:

Big bass sound <u>can</u> come from small bass speakers.



Traditional wisdom has it that you need a big woofer for really deep bass.

The Ohm L is a compact, reasonably-priced, vented loudspeaker which rests comfortably on a bookshelf. Yet, its bass response is absolutely flat to 42 Hz. And it can be driven to loud levels with as little as 15 watts rms. (That's only half as much power as a comparable acoustic system needs.)

But there's more to an Ohm L than superlative bass and high efficiency in an easy-to-live-with size. Using

time/phase matched

drivers and an ingenious Phase Consistent crossover, the Lachieves highly coherent

sound that many expensive, widely-advertised "phase align" systems can only envy. In the words of *High Fidelity* magazine*, the L's "stereo imaging is excellent - to the point where the sound seems totally detached from the speakers."

Once again, Ohm has defied the traditional laws of loudspeaker design. And music lovers every-

where have cause to celebrate.

*April, 1978

We make loudspeakers correctly 241 Taaffe Place, Brooklyn, N.Y. 11205 Perpetuo (73690). This is well recorded with a good balance where the violin does not predominate over the piano, and yet a sense of position is maintained within a resonant setting. Being bright but not brash, much of this recording contains an intrinsic sense of humor

Returning to Bach, an important release on the RCA label is a box set of music with Julian Bream playing lute and guitar accompanied by George Malcolm (harpsichord) on RL 42378 (2). A selection of suitable music includes the Lute Suites Nos. 1 & 2, Trio Sonatas Nos. 1 & 5 with another two incidental

pieces. The sensitive performance is not complemented to my tastes by the approach of the recording engineer, but I must concede that it is likely to gain the approval of the majority of the record-buying public. The microphone position for the guitar is close providing an ultra-clinical sound which permits a high cutting level, thus lowering the background noise to a level approaching imperceptibility. Argo (ZRG 873) has also continued their series of Richard Hickox conducting Bach choral music, this time the Mass in F, BMV 233, and in A, BMV 234. This precedes the earlier recording of Masses in G and G minor previously referred (ZRG 829), which was technically not as immediate as this new recording which retains some sense of airiness despite the use of solo spot microphoning. Bach in particular has an uncanny way of living through such subterfuges....

Another particular piece of music. which through the generations has lived through many treatments, is that of the Paganini Theme from his Caprice in A Minor, No. 24. This is currently undergoing yet another revival in the guise of variations by Andrew Lloyd-Weber. Entitled simply Variations, this is released by MCA records on MCF 2824. It is guite apart from the normal type of music reviewed here. straddling the gap between rock and classical by the ingenious use of both conventional acoustic instruments together with various electronic paraphernalia. This is one of those works that can only exist in the recorded format, having been written with this medium in mind. Both musically and technically, however, I consider it to be light years ahead of many such competitive enterprises, and it is being justly rewarded for its catchy rhythms by not only getting onto the "charts," but also in being recognized by the serious music fraternity. The standard of excellence is also proven from the technical standpoint, the sound being crisp, clean, and extended in both the dynamic and frequency range.

Two recordings of Walton's Belshazzar's Feast have recently appeared, one on the Decca label with Sir Georg Solti (SET 618) and the other on RCA (RL 25105). My attention is focused in all respects on the latter, which was recorded at the Usher Hall, Edinburgh, and conducted by Sir Alexander Gibson. In many respects the recording bares close similarities to that of their Spirit of England, being laid back behind the speakers with a wide dynamic frequency range. Indeed these are both engineered by Brian Couzens and possess a sense of perspective that naturally accentuates the soloist, but could benefit from a better pressing quality than the review sample.

Continuing with vocal recordings, Richard Bonynge conducts the National Philharmonic Orchestra in a selection of well-loved operatic duets sung by Joan Sutherland and Luciano Pavarotti on SXL 6828. Engineered by Kenneth Wilkinson and James Lock, it is a typical Decca stereo-stage presentation. For those who prefer this type of pinpoint imagery, I would also draw their attention to the same orchestra, conductor, and engineer in works by



TANDBERG ALONE OFFERS REEL-TO-REEL PERFORMANCE FEATURES IN A CASSETTE DECK

3 Separate Heads/3 Motors/Dual Capstans

These & other features found exclusively on Tandberg's TCD-330 make it not only the finest cassette deck, but also the cassette deck with performance exceeded only by the best reel-to-reel machines. Three separate heads for no-compromise recording & monitoring. A 3-motor, dual capstan closed loop transport, coupled with complete logic-controlled solenoid operation. Adjustable azimuth & built-in 10kHz tone generator, allowing the user to select the perfect alignment for each cassette, as well as spot dropouts and inferior tape. Equalized peak-reading meters. Automatic take-up of tape loops when cassette is inserted. Servo-controlled high speed winding. Vertical or horizontal operation, plus optional remote control & rack mounting.

Only the TCD-330 has what it takes to deliver cassette performance exceeded only by the finest reel-to-reel machines. Ask your Tandberg dealer for a "Hands-on" demonstration. Write or call us toll-free at 800-431-1506 for his name. Tandberg of America, Inc. Labriola Court Armonk, N.Y. 10504

TANDBERG

Massenet on SXL 6827. Those who enjoyed the earlier recording of **Les Patineurs** (SXL 6812) that I have consistently recommended should also enjoy this release, which is just as slick.

I also gave a rave review to the recordings of Rostropovitch conducting the Tchaikovsky Six Symphonies (SLS 5099). Now we have a selection of works conducted by him, all standards such as Moussorgsky's Night on a Bare Mountain, this time engineered by Paul Vavasseur on EMI ASD 3421. This is typically more distant and light in quality in comparison with the Tchaikovsky (engineer Neville Boyling), and this is less immediately spectacular, being comparatively lacking in bass. However the bonus is better upper low-frequency definition and high transients. Musically Rostropovitch presents these works in the same pacey and onward-going manner.

Comparatively a lush performance is that of Beethoven's Symphony No. 3, Eroica coupled to the Egmont Overture by the London Symphony Orchestra conductor Eugen Jochum (EMI ASD 3376). One of my favorite teams of director/engineer, Parker and Bishop, has filled the stereo stage in their own inimitable manner providing a good frequency range and balance with no undue emphasis on any particular sonic parameter. Avoiding the hardness of most competitive editions, a high degree of detail is maintained with a sensible amount of reverberation in the mix.

Two recordings have also recently been issued of Ravel's Bolero, one coupled with La Mer and Prelude a l'apres-midi d'un faune on the EMI label and the other coupled entirely to popular works by the same composer, in particular La Valse. This appears on the Philips label (9500 314) and is with the Concertgebouw Orchestra conducted by Bernard Haitink. To me this is by far the most preferable of all Bolero recordings so far reviewed, and for those who have similar tastes I have no hesitation in whole-heartedly recommending it not merely for the music, but especially for the sound. It is not quite as distant as some other Concertgebouw recordings, being more spectacular (particularly the bass drum) yet still within the confines of commercial good taste.

Back in 1968 EMI released a record of Mahler's Des Knaben Wunderhorn with Fischer-Dieskau, Schwarzkopf, et al., and throughout the years I have yet to find a better recording, let alone comparable performance. Now we have a firm competitor in a new release with John Shirley-Quirk and

Jessey Norman with the Concertgebouw Orchestra, conducted by Bernard Haitink (Philips 9500 316). While the brass is not as forward as the older EMI version and the order of interpretation somewhat revised, this new record is good with respect to having warm and extended low frequencies, yet retaining distinct pronunciation.

Philip Jones Brass Ensemble fans should note that the group's new release consists of a selection, both ancient and modern, of fanfare-type music. (In fact, the disc is entitled Fanfare on Argo ZRG 870.) The consistently high standard of crispness

coupled with ambience is maintained as with all their other albums. Although much of this music is somewhat obscure, it is nearly all quite gripning.

Three Vivaldi items deserve mention. Staying with the Argo label, this time with the Academy of St. Martinin-the-Fields directed by Neville Marriner, we have the **Concerti for Wind and Strings** on ZRG 839. This is rather like the early Argo days for the untiring presentation of smoothness and ambience. In fact, this observation reminds me to mention that Argo has reissued their 1960s recordings of the



CLEAN & FAST

Engineers around the world frequently use the term "Clean & Fast" to describe the performance of Tandberg's Series 2000 stereo receivers. We are very pleased, because this is a rather unusual term to apply to integrated receivers.

Today there are new standards of measuring amplifier performance under actual music listening conditions being applied to the more advanced separates: Rise Time, Slew Rate, DIM (Dynamic Intermodulation) and Phase Linearity. The four models in Tandberg's Series 2000 are the only receivers to excel in these new measurements normally associated with exotic separates, earning the reputation "Clean & Fast."

An adequate description of these new measurements is not really possible in this limited space, so we invite you to request our very thorough brochure "An Introduction to Tandberg Series 2000 Receivers" from your authorized dealer. We think you will be impressed, particularly when you compare our specs with the most sophisticated separates.

The Series 2000 receivers stand out in many other traditional, but still important areas of specifications as well. Again, they are too numerous to adequately mention here, but we're tempted to list just a couple: An FM tuner on its own chassis that exceeds the performance characteristics of most separate tuners; a preamplifier with low noise, dynamic range and distortion characteristics of the very best separates.

For your nearest dealer, write: Tandberg of America, Inc., Labriola Court, Armonk, N.Y. 10504; or call toll-free 800-431-1506.

TANDBERG

"Because your records SHOULD sound better" \$119

Mastercharge, Visa, Bankamericard welcome. Now available at your local

Plus \$5.00 shipping and handling. Cal. res. add 6% sales tax.



AUDIO 1529-C Stowell Center Plaza, Santa Maria, California 93454 Enter No. 35 on Reader Service Card





Qysonic Array THE NEW WAVE:

To simulate the experience of a live performance, that's what accuracy is all about. Music is vanety. a speaker designed around one type of sound cannot be accurate. Typical large low frequency drivers have too much inertia; arrays of small drivers tend to interfere, causing field distortion. To achieve accuracy in conventional technology, several small drivers must work as one. Qysonic's Critical Alignment System* makes this theory a reality. CAS produces an elliptical wavefront, similar to the way live music propagates in air. The array performs like a panel speaker, without the drawbacks of uncontrolled dispersion and bass rolloff. Many HiFi manufacturers use the array for critical testing and demonstration of their equipment accuracy is what you seek, audition the Qysonic Array, and re-live the "live" experience

Qysonic Research Corporation

*Patent Pending

920 South Placentia Avenue Placentia, California 92670 Phone (714) 630-5321

Enter No. 43 on Reader Service Card

IT TAKES AVERY SPECIAL CASSETTE DECK TO GET SO MUCH BEAUTIFUL MUSI OF SOMETHING THIS I

The recording tape in a cassette is only an eighth of an inch wide.

Crammed into that eighth of an inch may be a mixture of 64 tracks and hundreds of musicians. With a wide range in tone and intensity.

Any cassette deck can reproduce part of what's been put on that eighth of an inch, but the CTF 9191 was designed to reproduce all of

That's why we use a two-motor tape transport to insure steady speed. And a three-stage direct-coupled amplifier, peak limiter, Dolby noise reduction, and adjustable bias and equalization for the best frequency response and the least noise and distortion. And to make all this quality convenient, we built the 9191 with push-button electronic

solenoid controls and a memory rewind.

Go slip a cassette into a Pioneer 9191 at your local Pioneer dealer. You'll find it hard to believe that such a little thing could come out sounding so big.

High Fidelity Components **@PIONEER**

CTF 9191

Enter No. 39 on Reader Service Card WE BRING IT BACK ALIVE U.S. Pioneer Electronics Corporation, 85 Oxford Drive, Moonachie, New Jersey 07074 Rossini String Sonatas (and the Donizetti String Quartet in D) on ZK 26/27. They are just as fresh as the day they were made and will be a lesson to those who consider that it is the media and not just the equipment that has improved.

We have a modern recording and interpretation of the Vivaldi Magnifica and Gloria from EMI on ASD 3148 which is full bodied yet detailed, being only marginally sibilant in places. Philips Vivaldi contribution lies in the Oboe Concertos in A minor P42; C, P44; D. P187; F. P306, and also F, P457 - all on one disc (9500 299)! Performed in the I Musici series with Heinz Holliger soloist, this is more of a studio approach, being clean and crisp with slight over-emphasis of the soloist, but nevertheless a record of exceptionally high standard.

Returning, where we came in, with records of a purist nature, two such are both "musical wallpaper" presentations. Again, I highlight a recording of Neville Marriner with the Academy this time on Philips playing the Haydn Symphonies Nos. 22 "The Philosopher" and No. 55 "The Schoolmaster" (9500 198). Despite the apparent contradiction in terms, this is an impressively simple recording, being essentially relaxing, yet retaining the pedantic nature of the music. Equally relaxing is a Haitink/Concertgebouw recording of Brahms Serenade No. 1 (9500 322) which contains the typical ambience associated with this combination, but with more low-frequency information than usual. It implies a sense that we are "looking down" upon the performance, and although probably unimpressive to an uninitiated listener, this ideally suits the music.

And now for sheer fun ... Saint-Saëns Carnival of the Animals (EMI ASD 3448), featuring Michael Beroff and Jean-Phillipe Collard (pianos), exploits the humor of this music to the extreme—and indeed the tempo. Listen particularly for those animals known as "pianists." How difficult it must be for such professionals to play just out of the correct rhythm in their imitation of amateurs. The engineering by Serge'Remy is not over-resonant but correctly clean and close for the attitude of the production, while the attack and sparkle, noticeable on the high-frequency end of the percussion, makes some fine demonstration material. In all, I have not heard such a performance since Whittemore & Lowe recorded it for EMI back in 1960. From whatever view point, this new record is eminently enjoyable-and surely that is the name of the game!

128



Carmen McRae at the Great American **Music Hall** Blue Note BN-LA709-H2, stereo, \$7.98.

Carmen McRae Alone

Catalyst 7904, stereo, \$6.98.

Carmen McRae, heiress apparent to Billie Holiday, has never had mass appeal, yet she is acknowledged by musicians and critics as a major interpretator of American song, a gifted actress, plus skilled musician and craftsman in handling a lyric.

Like Billie Holiday, she has the ability to get inside a song and communicate the guts out of it, and she does this with consummate skill on Catalyst's Carmen McRae Alone, recorded "live" in November of 1973 at a Tokyo club called the "Dug." Accompanying herself at the piano, McRae is brilliantly articulate on songs like As Time Goes By, I Could Have Told You So, More Than You Know, I Can't Escape From You, Suppertime, But Not For Me,

and Please Be Kind. She brings a great sense of intimacy to each of them and is remarkably sensitive to their varying

Not only is McRae a perceptive song stylist, she is a master of jazz phrasing. Like fine jazz singers, she sings as an instrumentalist plays. In terms of jazz instruments, McRae can be described as a tenor sax, her vocals have a depth, fluidity, and resonance that are uniquely strong. In the Blue Note double-set taped live at San Francisco's Great American Music Hall, McRae's jazz side is to the fore; as accompanied by an excellent trio, she swoops and dives around every word. Carefully chosen songs such as Time After Time, Old Folks, Star Eyes, and Green Dolphin Street are read with a beautiful clarity and sympathy.

There are a few moments of strain and excessive ornamentation as on Drunk on San Francisco and Taint No-

body's Business, but McRae's overall batting average is pretty high as she presents 22 songs that reveal the full extent of her art. The emotional depth, wit, imagination, and vocal resources that she employs in interpreting each melody are impressive.

Dizzy Gillespie appears on several tracks with Carmen and is in wonderful form; his muted trumpet obbligatos offering wry, sardonic comments to McRae's lyrics.


Many live performances suffer from poor recording balance, but not in the case of these McRae albums; the sonics captured at both Tokyo's "Dug" and San Francisco's Great American Music Hall are excellent. John Lissner Alone

Sound: A -Performance A: Great American Music Hall Performance: A -Sound: A -





Enter No. 40 on Reader Service Card





Old-Time Fiddler's Repertory University of Missouri Press, mono, two records, \$10.50.

Traditional Midwestern fiddle music is a rare commodity on records, so this collection of 41 field recordings (most of them dating from 1949 to '51) would be significant even if the music wasn't so enjoyably frisky. Nevertheless, there are two major flaws to the set, neither of which makes it any less indispensable, though they do detract somewhat from its documentary and entertainment value.

For one thing, there are five fiddlers represented here, four Missourians and a Nebraskan. Two of the Missouri fiddlers, Cyril Stinnett and George Helton, have only one track each, while Tony Gilmore has three and Bill Driver is identified as the fiddler on six. (However, issue 42 of the scholarly JEMF Quarterly claims the fiddler on Iberia Breakdown is not Driver, but Fred Doxstadder; it does sound like a different performer on this cut than on Driver's other selections. On the other hand, Hell In Texas is credited to Bob Walters on the cover, but to Driver on

the record; the latter seems more likely.) This leaves no less than 29 cuts for the one remaining artist, a professional radio fiddler from Nebraska called Uncle Bob Walters. To be certain, Walters is more than worthy of the exposure, though not necessarily at the expense of Stinnett and Helton.

R.P. Christeson (who did the original field recordings and compiled both the backup book and this album), delivers bits of information about the tunes and fiddlers—spicing the talk with occasional anecdotes and droll Missouri humor—in a dry Midwestern drawl that adds an atmospheric local color. Nonetheless, his commentary would have been far less intrusive had it been printed in the liner notes (there certainly was space for it between covers).

These carpings aside, Old-Time Fiddler's Repertory is a marvelous collection mostly of little-known tunes, ranging from the breakdowns common to traditional fiddling in the Southern U.S., to schottisches, quadrilles, and other set pieces rarely encountered (at least on record) outside the Northeast. Indeed, this observer (whose exposure

to Midwestern fiddling has been admittedly flimsy) more closely associates Uncle Bob Walters' smooth vet vigorous style with the Northern U.S. and Eastern Canada (not only on the obvious quadrilles, but also on breakdowns like Lazy Kate and Jump Fingers) than with the Midwest. It's also worth noting that the melodies of Walters' schottisches are quite clearly European in derivation (in fact, the tune identified here as Tunes From Home Schottische is a very popular German rhinelander, though no one I've questioned recognizes this title or recalls the original one), while the skirting 32nd notes he uses for ornamentation on Thunderbolt Hornpipe and Jimmy In the Swamp seems to derive from Irish tradition. Walters' accompaniment (on piano, piano, and cello or electric guitar and cello) is also in a style more Northern than Southern.

The Missouri fiddlers are, as might be expected geographically, closer to the familiar Southern pattern. Bill Driver jumps into a tune and refuses to let go, Gilmore is distinguished by thick multi-stopping, while Stinnett and Helton are both impressively agile. Gilmore's fiddle rag, Wait Till You Hear This One, Boy, is particularly delightful, while Driver makes the most of an Unnamed Breakdown (side B, band 7).

The recordings were made on a portable wire machine under less than optimum conditions, at homes, dances, fiddle contests, etc. The accompaniment is very distant on most tracks (though not all), the cello ostinati usually little more than a sonic blur (which is unfortunate, as the instrument has too seldom been recorded in this context). The bulk of the fiddling, though, is loud and clear, though several of the original wire recordings show signs of severe wear and tear through the years.

Scratches notwithstanding, I can't imagine anyone with the slightest interest in old-time fiddling living without this collection, which is available from the University of Missouri Press, 107 Swallow Hall, Columbia, Mo. 65201 Tom Bingham

Sound: C Performance: B+ to A

Endangered Species: Hamiet Bluiett India Navigation IN 1025, stereo, \$6.98.

This boldly uncompromising and thoroughly engrossing record marks ex-Mingus baritone saxophonist Hamiet Bluiett's debut as a leader. He is joined by former Paul Butterfield drummer Phillip Wilson, up-and- coming trumpeter Olu Dara, and two seasoned veterans of the jazz avantgarde, bassist Junie Booth and auxiliary percussionist Jumma Santos. Although Bluiett wrote all four of the album's compositions and is (presumably) responsible for the music's direction, all five musicians share the spotlight on an equal basis

The opening Between the Rain Drops is an introspective, almost grave quasiballad which never assumes a regular tempo or recurring rhythm pattern. Bluiett's solo is persuasively gentle, but Dara is considerably angrier, biting and growling into his horn. It's a stunning piece, which continually draws the listener into its stark shifts of temperament.

Sobre una Nube is the only up-tempo cut, built around a swinging, rocking modal bass line over a pseudo-Latin beat. Bluiett's convoluted lines are his most furious on the album, though Dara seems unsure in which direction to turn. The rhythm becomes progressively looser and freer, until Booth's forward bass motion is all that's left of the original pulse.

The album's major opus is the 20minute The Other Side of the World, an East-meets-West exploration highly influenced by Indonesian gamelan music. The dignified theme is stated by Dara and Bluiett (on flute) over a sober bass pattern that sounds like a backdrop for a coronation cortege. Santos, on the marimba-like Javanese balafon, adds a hint of perky playfulness to the increasingly demanding collective interaction. Dara's brassy atonalism is more firmly under control; listen also to Wilson's arhythmic accents and fills underneath. Bluiett returns to baritone for an emotional display filled with stern determination and checked hostility

The album closes with the brief, dedicatory Ayana Nneke, an even more somber processional than The Other Side of the World. A simple vet supremely eerie tune, Ayana Nneke is played without either emotion or elaboration, possessing an inexplicable frigid beauty

The live recording is more than satisfactory, with a warm edge to Bluiett's baritone and an effective spread of the variegated percussive colors. Both Bluiett and, to a greater extent, Dara have a tendency to wander away from the mikes, which can be quite disconcerting at times, though the engineer can hardly be faulted for the musicians' idiosyn-

Available from India Navigation Company, P. O. Box 559, Nyack, NY 10960. Tom Bingham

Sound: B Performance: A



violins/cello/piano, variable chorusing, keyboard split, synthesizer interface, variable sustain controls, jacks for foot controls, dual violin/cello mixers,

separate mixable piano output, stereo string & computer interface options.

Stringx 'n' Thingx just 295

from You're gonna love it! TELL ME MORE

[] Send Assembly & Using Manual for Stringz 'n Thingz (\$5 enclosed)

| Send FREE catalog of other PAIA kits.

name: _ Address: __ City: State:___ zip

DEPT. 2- A • 1020 W. Wilshire Blvd. ELECTRONICS

• Oklahoma City. OK 73116 •

Enter No. 36 on Reader Service Card





Lake Michigan and the Park at your front door . Adjacent to business district and Michigan Ave. shops . Spacious Rooms and Suites (some with Kitchen & Bar) Complimentary continental breakfast
 Complete hotel service • Meeting and Banquet facil-ities up to 300 persons.

DINING AT Sage'S

WRITE TODAY FOR BROCHURE & TARIFF DONALD O. CRONIN, EAST / Gen. Mgr.

181 EAST LAKE SHORE DR. CHICAGO, ILL. 60611 (312) 787-8500





DIXIE HI FI Dept. (AM P.O. Box 6496 Richmond, Virginia 23230



To Order. . . Call Toll Free

GUARANTEES THE LOWEST PRICE

- Receivers
- Amps
- Tuners
- TV sets
- · Car Stereo Portable Radios
- Accessories
- Tape Decks
- Turntables Speakers
- and MORE
- PIONEER
- TECHNICS
- · ALTEC · KENWOOD
- · BIC
- · DUAL
- MARANTZ
- SANSUI
- TEAC
- EMPIRE
- MAXELL

Enter No. 16 on Reader Service Card



WITH TELEDAPTER 6666

The TE-200 TELEDAPTER EASILY CONNECTS TO ANY TV & STEREO SYSTEM. Using our coupling and matrix circuit, teledapter takes a low impedance output from the television and delivers two HIGH IMPEDANCE CHANNELS OF SIMULATED STEREO, to drive any amplifier. Frequency response is maintained so you can hear the tinkle of bells or booming bass sounds as it happens on TV. With service warranty and hookup instructions \$21.95 ppd. Guaranteed to make your TV 100% more enjoyable.

TV AUDIO



TE-300 UHF-VHF TV Hi FI Audio Tuner for the best TV sound - Solid state - mono and simulated stereo outputs - use with any amplifier. Andodized front panel - simulated walnut case. Dare to be 100% entertained - \$199.95 ppd.

SEND CHECK, M.O., MASTERCHARGE, or BANKAMERICARD NO. and Expiration date to: RHOADES NATIONAL CORP. - DEPT. B - BOX 817, HENDERSONVILLE, TENNESSEE 37075. (615) 824-1735

٨	ĮΑ	٨	۸F	

ADDRESS

CITY STATE

7IP SEND COMPLETE CATALOG

Portrait of P.D.Q. Bach. The New York Pick-Up Ensemble, etc., Peter Schick-

\$7.98.

You do have to have a bit of musical experience-not very much-to get the point in these incredible annual allout farces by the enterprising Peter Schickele and his Vanguard-sponsored team. The recordings are regularly made live (but well planned for disc) at a grand Christmas-season shebang. Picture of Prof. Schickele on the

ele. Vanguard VSD 79399, stereo,

back, playing P.D.Q. Bach organ music on the piano with-for lack of a pedal board-two hands and one very bare foot. Side 1: the Missa Hilarious (SN₂O), including Yriekay, Gloria, Credo, Sanctus and Angus Dei-yes, I said angus, like a black cow. There's a bargain countertenor and a basso blotto, hand flutes, nose flutes, a corrugahorn, a trombonus interruptus — why go on? The music is what counts.

It is lovely. Schickele, as I've often observed, is a frustrated composer who writes delightful synthetic this and that, right in each style. The pseudo Mass is one of three major items for this year. The Echo Sonata for Two Unfriendly Groups of Instruments features limpid fake-17th century music and a recalcitrant echo that will not obey. Cute. Best by far, though, is a genuine tour de force-and an awful Schickelepun-Eine Kleine Nichtmusik. (That's what I said-a Little Not-Music.) The original Mozart piece is played straight through by the strings, totally deadpan, not a note out of place, and on top of it, in assorted winds, you hear the most extraordinary and ingenious array of other tunes that fit-from Stephen Foster and Pepsi, to Brahms, Beethoven, Dvořák, Tchaikovsky, Sousa, Grieg, Broadway show tunes, and the Volga Boat Song. .. it's amazing! Even Stravinsky's Petrouchka gets in, not to mention Strauss's Til Eulenspiegel. What NEXT, P.D.Q.?

Charles Ives Complete Works for Solo Piano, Nina Deutsch, Vox SVBX 5482 (3) discs), stereo, \$11.95

John Kirkpatrick (not Ralph K., the harpsichordist) was the first to rescue the enormous Ives Concord Sonata from near-total privacy as one of Ives' numerous "works in progress" that somehow never reached their final format. I heard Kirkpatrick, live, on one of his first tries at the work - he got into the middle, kept going 'round and 'round and couldn't get out; he finally had to stop and apologize though it

..the BEST VALUE for

OUIET LUXURY

• Spacious suite with its own



- with its own all-electric kitchen/bar.

 Complimentary
- continental breakfast served in your suite.

1300 N. ASTOR ST. CHICAGO, ILL. 60610 William C. Wolf, Gen. Mgr. (312) 943-1111

30 FLOORS OF DRAMATIC SUITES & MASTER BEDROOMS

there you dine in elegance at VAXIA I de PARIS

TOWER

HOTEL

133

was Ives himself who no doubt caused the confusion.

It is a most remarkably rambling work of Very Late Romanticism and only now, with a new generation, do we find pianists like Nina Deutsch who can take the thing not only in one solid stride but encompass the assorted variants and options that now are understood to be a prophetic aspect of the whole. "Chance" music, music with assorted options for the performers, music with ad lib semi-controlled improvisation, is all the thing these days.

If you can get through the Concord Sonata (one entire LP, both sides) and absorb—or bypass—the elaborate literary allusions, each movement being built around one of the famed Concord residents, Thoreau, Hawthorne, et al., you will find a lot more of the typical Ivesian whimsey and high romance—Variations on America, the Bells of Yale, and even a Waltz Rondo. Nina Deutsch won't let you down for a moment; she has dedicated much of her life at the piano to this craggy old American. Nor will Vox. Excellent budget-priced recording.

John Powell: Sonata Teutonica, Op. 24 (1913). Roy Hamlin Johnson, piano. CRI SD 368, stereo, \$6.98.

Here is another member of America's curious musical "lost generation," those of our early 20th-century composers who tried to bring the frenetic, highly emotional ultra-late Romantic style to some sort of local-style expression. I would count among these Charles Ives (in his own craggy way) and also Griffes, and even that borrowed native son, Ernest Bloch. There were plenty more, until WW I suddenly turned the course of music towards jazz and the dryly neo-classic.

John Powell, out of a most unlikely background, Richmond, Virginia, was an important member of this strange generation of Romanticists, and this vast Sonata (with a most unfortunate title for the very eve of WW I!) is very close to the Concord Sonata of Ives and to the big piano sonata of Charles Tomlinson Griffes, now boasting several recordings. All of these works had to wait many decades, until a renewed interest in big, Romantic sounds plus quantities of mysticism, transcendentalism, poetic program content, and so on, made the listening once more fashionable and in style. So it is, right

You can expect, then, great torrents of piano, sobbing and weeping, as well as singing, and typically, a lot of solid dissonance—though it sounds less so in the Romantic framework. It is that kind of music. A good job (apparently played straight from the manuscript)

Giuliani: Guitar Concertos Op. 36, 70. Pepe Romero; Academy of St. Martinin-the-Fields, Marriner. Philips 9500

and as always well recorded by CRI via

David Hancock

320, stereo, \$7.95.

These days I tend to eye the latest guitar concerto recording with that "what—not again!" look. Too many and too wishy-washy. So I did with this, until I noticed good St. Martin-in-the-Fields, who is one of my own musical saints these days in the person of Neville Marriner. I'll listen to just about anything he proffers, including Pepe Romero and numerous family.

It was a good hunch. Not only are these yery pleasantly interesting works, but the guitar, beautifully recorded and balanced against the orchestra, is ultra lively and not at all sentimental, as it can so easily be in lesser "classical" guitar playing. All in all, a record to be recommended to just about any listener.

Tabla Solo. Alla Rakha, with Vasant Rai, tamboura; Collin Walcott, sitar. Vanguard VSD 79385, stereo, \$7.98.

If you have even a casual interest in the music of India (and plenty of us do today), this record may be your bonanza in several ways. First, it is an East-West collaboration. The usual modest Indian lady who sits in the background zmmm, zmmming on her sitar, is here replaced by a Westerner, out of the University of Indiana and assorted "rock" groups using sitar and tabla. He also produces the disc. And studies with the soloist.

Second, this is unusual in that the entire music is solo (the other instruments simply a background frame), all drum. If you've heard any good tabla player you will know how much can happen within that narrow sonic framework. It does, here.

Even more interesting, though, this drummer intones out loud the curious dit-dah syllables, strongly rhythmed, that are used by players to learn the highly complex rhythmic patterns characteristic of this music. Moreover, two whole faces of the double-fold record jacket are given over to the exact notations of these patterns, with the syllables attached - so that even if you do not aspire to play tabla yourself you can here, at last, actually figure out the "sense" of the music in great detail. Many a time I have tried counting out these complex rhythms myself and have lost count just as many times! It isn't easy. Like, say, a pattern of fifteen beats divided into 4, plus 4, plus 4, plus 1½, plus 1½. Just try that. It's on this record.



It would seem impossible to squeeze accurate, full-range sound reproduction out of a speaker only ten inches high. Especially flat response from 70 to 20,000 hz.

But it's possible with the Speakerlab Point One, a two-element stereo speaker with a dome tweeter, 6" butyl-surround woofer and 12dB/octave Butterworth crossover network. All snuggled into an enclosure one-tenth of a cubic foot in volume! Perfect for apartments, extension speakers or cars.

It's not the only "miniature"

speaker on the only "miniature" speaker on the market. But it's the only one that's a \$55 kit so easy to assemble we guarantee you can do it or we'll finish it for you free!

Read more about the Point One

Read more about the Point One and its nine bigger brothers in our 54-page color catalog. Send for it today and learn how possible the impossible speaker is.

Here's 50¢, se speaker kits	nd me your full-color c	atalog/manual on Dept. AD-G
name		
address		
city	state	zip
Dep	eake ot. AD-G, 735 N. attle, Washington	Northlake Way

AUDIO • June 1978

नदद

FOR SALE



GOLDEN

Audio Research Advent ADS Armstrong Bravura Connoisseur Denon

Direct Discs Discwasher DynaVector Electro Research F M T FMi (Fulton J)

Grado Signature GAS Ampzilla II

Akron, Ohio 44313 Phone (216) 864-4411 Hafler Rogers Grace Setton Shure IIIG Kenwood LinnSondek Sonus Stax Magneplanar Nakamichi Rappaport Revox Technics Threshold

2858 W. Market Street

CLASSIFIED ADVERTISING RATES

BUSINESS ADS-For Sale. Help Wanted. Services. Business Opportunities. Tape Recordings, etc. etc \$4.80 per line. First line set in bold face type at no extra charge. Extra lines \$9.60 per line. One point ruled box, extra charge \$8.00. Full payment must accompany order.

NON BUSINESS ADS-Situations Wanted, used equipment for sale by private individuals \$2.80 per line. First line set in bold face type at no extra charge. Extra lines set in bold face type \$5.60 per line. Full payment must accompany order.

FREQUENCY DISCOUNT-3 times, less 10%. 6 times, less 15%. 12 times, less 20%.

DEADLINE-1st of two preceding months. (Dec. 1 for Feb.

BLIND ADS-Box numbers may be used at \$5.00 extra for

MAIL ORDER AND DISPLAY CLASSIFIED RATE

1 col × 1 "	\$85
1 col × 2"	\$125
1 col × 3"	\$175
2 col × 1"	\$125
$2 \text{ col} \times 2^*$	\$225

Advertiser must supply complete film negative ready for printing for display ads.

> **AUDIO Magazine** 401 North Broad Street Philadelphia, Penna 19108

HOW TO ANSWER BOX NUMBER ADS

When replying to an Audio Box Number Ad, please use this address Box No. c/o Audio, 4D1 No. Broad Street. Philadelphia, Pa. 19108.

"ATTENTION SUPER AUDIOPHILES"

SUMO ELECTRIC CO. LTD. AND A-TRAIN LTD. PROUDLY AN-NOUNCE THE AVAILABILITY OF THE SUMO CARTRIDGE, AFTER YEARS OF RESEARCH A NEW MAGNETIC CARTRIDGE HAS ARRIV ED TO CHALLENGE THE MOVING COILS. WITH ALL OF THE GREAT FEATURES OF THE BEST MOVING COILS SUCH AS LOW MASS LOW COMPLIANCE, AND EXTREMELY LOW TIP MASS, THE SUMO CARTRIDGE IS FINALLY HERE AT A PRICE THAT CAN BE AFFOR DED-\$150-AT YOUR DEALER NOW.

THIS IS ANOTHER FINE PRODUCT THAT A-TRAIN LTD. IS PROUD TO OFFER ALONG WITH THE MORE THAN SUPER AUDIOPHILE DISCS BY AUDIO LAB AND THREE BLIND MICE. SEND FOR OUR BROCHURES RIGHT AWAY

A-TRAIN LTD., 1230 N. HORN AVE., W. HOLLYWOOD, CA. 90069, (213) 659 4370

FOR SALE

HAFLER DH-101 PREAMP

We expect to be in stock on this exciting new preamp by Dec. 12th Kit price is \$199.95. Custom wired and tested. \$299.95. Immediate prepaid shipment via UPS. THE AUDIBLE DIFFERENCE. 435 Tasso, Palo Alto, California 94301, (415)328-1081.

ANTI-SKATING for AR TURNTABLES!! Proven counter-weight design of nickel steel & aluminum construction. Install yourself in minutes, \$7.00 postpaid, (Dealer Inquiries invited.) AUDIO IN-NOVATIONAL PRODUCTS, P.O. Box 1607, Portsmouth, N.H. 03801

LOWEST AUDIO PRICES POSSIBLE

Write for our Quote: Sound Electronics of Johnstown, 519 Wheat, Johnstown, Pa. 15902.

PERFECTIONISTS PREFER DYNAKITS

Before Purchase You Owe Yourself Our Quote Mainline 11a 971 Fronheiser, Johnstown, PA 15902

TYPE YOUR SLIDES! Sizes 3 1/4 x 4 \$2.35 per 50 and 2 x 2 \$2.85 per 100 plus postage. Radio Mat Slide Co., 444 N. Peninsula Drive, Daytona Beach, Fla. 32018

230 + BRANDS! WE'LL TRY TO BEAT ANY PRICE! Esoteric, VTR's, TV's, Write for quote, STELLAR SOUND, P.O. Box 49285, Austin TX 78765

DAHLQUIST, KLH9, MAGNEPAN, QUAD, SERVD AND OTHER AUDIOPHILE speakers improve dramatically in definition and imaging. Send \$2.00 to SUMMERS ASSOCIATES, 10-02 Fifth St., Fair Lawn, NJ 07410

Attention MARK LEVINSON Equipment Owners

If you are interested in any of the following: Updates at No Charge • Cosmetic improvements at No Charge • Warranty repairs • Applications assistance • Information on new products
Send your name, address, model and serial number as

well as any specific questions you may have to Mark Levinson Audio Systems, Ltd., c/o Customer Service Department, 390 East Street, New Haven, CT 06511

You do not have to be the original owner to qualify.

PERSONALIZED AUDIO

723 Bound Brook Rd., Dunellen, NJ 08812 (201) 752-3883

BOB HEENAN SELLS QUALITY USED EQUIPMENT ONLY. Tube Classics from: McIntosh, Marantz, Dynaco, Scott, Fisher and Audio Research, Electronics from: Crown, SAE, Phase Linear, DB, Levinson, etc. Speakers from: JBL, Advent, Klipsch, EPI and AR Send requests and \$1.00 for price listing and updates to: SOUND ADVICE, 1906 Beacon St., Brookline, MA 02146 or tell (617) 734-2727

SAE MKIII CM AMPLIFIER, 200 watts/channel, excellent condition, transferable warranty, cost \$995, sell \$420, will pay shipping. (305) 251-5261.

FACTORY SEALED ALLISON 1 SPKRS, Uher Cassette & Reel to Reel Machines, Brand new items won in a contest. Uher SG-560 reel to reel \$700.00 or B/O; Uher CG-360 cassette, \$775.00 or B/O. Allison 1 prisms, \$600.00 pr. Ask for Michael only. Call 11 AM-3PM. (203) 776-3343.

INFINITY SERVO STATIK I. \$900. ARC Dual 51G. New output tubes, \$435. EC-4A. New, \$280. Phase Linear 400, \$375. Bravura preamp. Latest, \$300. All equip. mint or excellent. System price/ offers. Will accept Nikon F2AS system as partial trade. (612) 822-1253

FOR SALE

AUDIO RESEARCH . JANIS . GALE . BREUER Audio Hi erence 808 • 732-3303 • Kahala Office Center Suite 201 . Honolulu, Hawaii 96816 ROGERS - GREAT AMERICAN SOUND - SONEX

TOURING SOUND SYSTEMS, 2, 4, and 8 Track Studios, Disco Sound, Cerwin Vega BGW. Altec, Shure, AKG, Tapco, Dyna, Revox, EV, Beyer, Cetec, etc. K & L Sound Service, 75 North Beacon At., Watertown, Mass. 02172. (617) 787-4072-Att: Ken

NATURAL SOUND

315 South 11th Street, Lincoln, NE 68508 (402) 475-3325 We have built a national reputation on providing our customers with the most natural sound possible, regardless of cost. With that goal in mind, may we suggest the following audio solutions:

THE LEVINSON HQD and MINI HQD: For those seeking to recreate the musical event, the HQD system is unquestionably the ultimate. Natural Sound is proud to be a Mark Levinson dealer and offer to its customers this magnificent instrument. For those who wish to have the finest possible reproduction while building toward their own HQD we offer what we call the MINI HQD. It consists of one ML-1 Preamplifier, a single pair of Quad loudspeakers and two ML-2 Amplifiers, the perfectionist's amplifier. This system is a logical first step toward a completed HQD System. Then in a series of planned purchases Natural Sound can help you complete this classic system

ROGERS LS3/5A BBC MONITORS: Don't be fooled by ads from other dealers, the Rogers LS3/5A is still unsurpassed. When combined with a high quality subwoofer and state-of-the-art electronics, it can be one of the two or three best speakers in the world. For those who demand perfection, but have size or space limitations, Natural Sound can help you put together a mini Rogers system

ACOUSTAT X: Still one of the best buys in all of audio. The Acoustats require a careful set-up in order to achieve maximum performance. However they will reward the listener with exceptional naturalness and detail

THRESHOLD CAS-1: At last, a reasonably priced solid state amp for those who love the sound of tubes. This new design by Nelson Pass uses cascode circuitry which was previously available only in the finest tube electronics. An extraordinary value at \$695 from this innovative company.

G.A.S. GRANDSON: This new \$309 amplifier has to be the sleeper of the year. Customers call it "state-of-the art" and rave about its ultra-smooth sound. For those looking for a high quality amp in which 40 watts per channel is sufficient, this amp is a must to consider. Just arrived, THAEDRA II. Definitely a contender, call us for details.

PLATTER PAD: We have in stock the amazing Platter Pad. Ever since CES the word has been spreading about what this mat can do, a real sonic improvement for only \$29.95.

We also have in stock the new KEF 105, Bryston 2B, 3B and 4B amplifiers, turntables from Denon, Linn and Ariston, EMT, Sleeping Beauty and Supex cartridges, cables from Polk, Mogami, Fulton and Varion. Coming soon the new Threshold 4000 with circuitry from the CAS-1, and Charlie the digital tuner from G.A.S.

If you have any questions concerning product availability, prices or shipping call and ask for Dianne; Dan is our resident expert on cartridges, arms and turntables; for any other questions ask for manager, Mike Larson.

NATURAL SOUND, the name says it all!

FOR SALE

LAURENCE GILBERT OPENS IN PORTLAND, OREGON

IT TOOK FOUR YEARS TO COMPARE ENOUGH EQUIPMENT TO MAKE THE DECISION TO ASSEMBLE A UNIQUE SELECTION OF UNPARALLELED QUALITY. IT WAS WORTH IT!

WATSON LABS speakers — WILLIAM WRIGHT's 11 octave dynamic design with gas-linearized woofer. Unmatched imaging stability and transparency. Pulse aligned.

ARMSTRONG receiver—Simply the purest available. \$495.

DAVID HAFLER preamp—Kit \$199, assembled \$299.

RAM 510 amplifier—100/100 w. very tight solid-state with the warmth of a tube amp. Ultra-smooth and open. \$399.

CIZEK speakers—So good we stock nothing else. under \$200.

DECCA BRUSH—Over a million conductive bristles eliminate need for liquids and reduce static. \$16.95.

DECCA CLEAN-UP—The ultimate dust bug. Same 8/9 micron bristles as brush, conductive shaft and ground wire. \$16.95.

TONEARMS—Decca, Dynavector, Fons, J.H. Formula:4, Saec, Grace 707 with mods, Grace 714, 940.

Analog, Engineering, Andante, Ariston, Armstrong, Breuer, Bryston, Cizek, Connoisseur, Decca, Denon, Dunlap-Clarke, Fons, Gale, David Hafler, Kef driver kits, Platter Pad, RAM audio, Rega Planar, Rogers LS 3/5a and amp, Supex, Saec, Trevor Lees, Watson Labs.

GILBERT AUDIO (503) 232-5552

4828 S.E. 30. No. 140 Tu. Thurs. Appt. Preferred Portland. Oregon 97202 Fri -Sat. Open Browsing Shipping free anywhere in U.S. and Canada

QUICKEST AIRMAIL SERVICE DIRECT FROM TOKYO. All brands of Japanese Cartridges and Arms. Great time and money \$aving! Write us today JAPAN AUDIO TRADING CO., Saikaen Bidg., 4-33-21, Kamineguro, Meguro-Ku, Tokyo 153, JAPAN.

DISCOUNT COMPONENTS!

Most major brands, fully guaranteed.
Write: DUDLEY, P.O.B. 36211, Grosse Pointe, MI 48236

ESDTERIC PRODUCTS—New and used. Audio Research, Nakamichi, Ampzilla, Luxman, B&O, Dahlquist, Quatre. Write for list. STEREO SHOP, 107 Third Ave SE, Cedar Rapids, Iowa 5240 t

RABCO ST7 TURNTABLE, excellent condition, less than a yr old. Price reasonable. 112 South Astell, West Covina, CA 91790, (213) 331-4068.

DISCOUNTED: SAE-JBL-AKG-BDSE-ALTEC-SONUS-RABCD-DYNACO-DENNON-MARANTZ-JVC-TECHNICS-FONS-B&W-Most others, write: HIGH FIDELITY DISTRIBUTORS, 4642 Gawain, New Orleans, 14 70127

AT PARAGON OF SOUND

PREAMPS: The Highly Rated CONRAD JOHNSON; the Superb. Paragon 12A & E1.

SPEAKERS: MZ MOD-3—new from Precedent Audio Products sold as a 2 or 3 way system. Superb musical reproduction and an ingenious design; the SNELL ACOUSTIC: the Rogers LS 3/5A; the Fundamental Research subwoofer and the new M&K cube subwoofer; and Acoustic Concept A20.

AMPLIFIERS: Incomparable Berning tube-transistor amp; Paragon E4 tube amp; and Acoustic Concept.

CARTRIDGES: Dynavector—new LUC moving coil

TUNERS: Armstrong 624 FM

ALSO: Paragon E3 ActiveCrossover and E6 Active Monitor: Audio Mod Manual from Audio Dimensions and Dutch Amperex 12AX7A tubes and others.

Call (301) 229-2676 (Bethesda, MD) or write P.O. Box 189, Cabin John, MD 20731.

FOR SALE

GOLD PLATED shielded metal phono plugs, \$1.00 ea. Gold plated panel mount phono jacks, 90¢ ea. Low mass nylon cartridge mounting hardware, 18 pc. set, \$2.50. All ppd. Component Systems, 5558 Personality Ct., Indpls., IN 46227.

ATTENTION NORTH LOUISIANA AUDIOPHILES! Yamaha, Crown, Dahlquist, Polk, B&O, Klipsch, Advent, Technics; M&K, Visonik, Aiwa, Sonus, Philips, Maxeli available at SPECIALTY SOUND CO. OF RUSTON, INC., Village Piaza, Ruston, Louisiana 71270 (318) 255-8000

SAE 1B, 3CM, MK8, Mint Satin \$1200. (507) 282-9332.

THE AUDIDGRAMTM, a pithy independent newsletter now in its third year, provides timely, money saving reports on the latest products and techniques. Our critical integrity and realistic sense of proportion fill the gap between the commercial magazines and the neurotic underground press. \$15/6 issues. Free information. AUDIOGRAM, Box 27406, St. Louis, MO 63141.

80SE 4401 4 channel pre-amp w/sq \$350.00; Ploneer QC-800A 4 channel pre-amp new \$150.00; Nakamichi 1000 cassette deck w/remote \$850.00; AKAI X-330D 10½ reel reversing deck \$375.00; SONY T-165 auto-reverse cassette deck \$150.00; DUAL auto-revere cassette deck \$275.00; S.W.T.P. Tigeraurus 200 watt mono amps \$150.00; 2 DYNAco Mark III 60 watt tube amps \$125.00 each, ail mint. Pat Martines, 410 Oakwood Road, Huntington Station, NY 11746. (516) 423-3614.

THE ABSOLUTE SOUND TM, in its new issue, takes a long look at components that threaten to re-define the state-of-the art, including the Beveridge Electrostatic, the Electro-Research amplifier; the Grado Signature II cartridge; Stewart Hegeman's first preamp in a decade, the Hapi One: and the Magneplanar I-O. There's a special report on "mini"-speakers, the Rogers/BBC monitor, the JR 149, the Spendor SA-1; and the Fried Model B. There's also a special report on Direct-to-disc recordings, with reviews of nearly all. But, wait, there's more. We sneak-preview the SME 3009 Series III arm; the Threshold 400A amplifier; and Oavid Hafler's new preamplifier. And we review the all-tube Conrad-Johnson preamplifier: the Cizek Model One speaker: the Signet cartridge: the RAM strain-gauge cartridge; the new ADC tone arms and ZLM cartridge; the Dynavector arm; the Quatre Gain Cell amplifier; and the Van Alstine modified Audio Research SP-3a. Not only that but we evaluate a fascinating spectrum analyzer, the lvie 10A. And there's a report on the Winter CES. All this is yours for \$16 (four issues, first class mail); add \$1 in Canada, \$2, outside North America (air). Send your money to THE ABSOLUTE SOUND, Box 5, Drawer A, Northport, New York 11768.

BRITISH AND EUROPEAN EQUIPMENT DIRECT TD YOU. Most quality makes of equipment available at advantageous prices. Price list and price quotes send international reply coupon. For specific brochures send \$2.00 bills. Audio T, Oept. B, 190 West End Lane, London. NW6. phone 01-794-7848. Visitors welcome.

THE ACCURATE ALTERNATIVE IS HERE!

Professional System Engineering's DC Amp & Class A Preamp
THE FASTEST PAIR AROUND

ALSO: Acousti Phase, Braun, Clark, Decca, Denon, Essence, Grace, HK, KLH, Parenthian, Sansui DC amps, Sennhelser Pro, and our own Subwoofer System.

SPRING CLEANING SALE

With our reputation as the no nonsense, dedicated audio specialty salon in central Pennsylvania, we find our shelves of excellent previously owned, demo and scratch and dented equipment overflowing. Some carry new warranties with others more limited. Items are one of a kind and are priced to move quickly during our Spring Cleaning Sale. Electronics: Electrocompaniet amp/preamp (new) \$1000, Dayton Wright SPL preamp w/case \$450 or SPS preamp \$250; Dunlap-Clarke Dreadnaught 1000 amp \$750; Tonearm: M & K RABCO tonearm \$500; Speakers: Harbeth Type HL \$400 pr.; Spendor BC-1 \$420 pr.; Monitor Audio speakers MA-7 \$150 pr.; MA-5 MkII \$249 pr.; MA-4 \$349 pr.; Sonex II \$750 pr.; Misc.: Technics SL-110A \$150; Song 161SD \$150; M & K X2 x- over \$50. Prices are firm. Call day or evenings for details. PERFECTIONIST AUDIO LTD.

P.O. Box 174
Pleasant Gap, Pennsylvania 16823
(814)-359-3007 or (814)-238-4071

FOR SALE

SMALL WONDER

You can get a virtual wall of sound out of two-element high-fidelity stereo speakers only ten inches high. With 1" dome tweeter and 6" woofer, the Speakerlab Point One out performs the



expensive, imported miniature systems, yet only costs \$55 excesses, set only costs \$55 excesses, so that an hour with only a tube of special adhesive. See it in our 54-page color catalog/manual of kits, raw speakers and accessories. Send 50x to seed 50x to s

Dept. AD-K, 735 N. Northlake Way Seattle, WA 98103

WORLD AUDIO WESTCHESTER, INC.

Westchester's finest audio sales and service dealer is proud to announce the addition of.

LUX SOUNDCRAFTSMEN THORENS

To the already fine lines of Audio-technica, ADC-BSR, AR, AKG, CM LABS, DBX, DECCA, JVC, Jensen, M.A., Optonica, Philips, Pickering, Pioneer, Stanton, Supex, Sonab, Tandberg. Shipping is free in continental U.S.

WORLD AUDIO WESTCHESTER, INC 211 North Avenue New Rochelle, N.Y. 10801 914-576-3230

ARC D-100 SP-4; SAE 27008 10 octave eq; AEA 520; DQ-10; Tympani 1-D; Sony C-37P; Yamaha B-2; Revox B-77; Teac turntable & Grace 704. All new, full warranty. Save 15-20%! (607) 277-0363.

MC INTOSH MAC1900 RECEIVER. Perfect. Original carton. \$745. (216) 464-1629.

AUDIONICS BT2 PRE-AMP \$250.00 (Stereophile Class A) Quatre 0G250, ERA turntable, Win Labs. Best offer. (616) 874-8369.

RADFORD PRE-AMP Z022 \$225. SAE Mark III CM **\$525.** \$700 takes both. (518) 643-2416 6-7 PM EST.

AUDIO RESEARCH SP-3a-1, SP-2c (retubed); Thorens TD125BMkII; KMAL arm; Soundcraftsmen 2012 equalizer; Supex S0900B; SPL meter; all excellent. (517) 374-7156.

MAGNEPAN MGII: \$485/pr. DB preamp: \$345. Subwfr w/xover: \$95. Technics 1100A, Marantz 150 tuner, Phase 400. (804) 295-7243.



power amp lifiers

electronic x-over

new "Panc ake" Preamp

free catalog:



AUDIO CO., #532 5th Street, East Northport, New York 11731

IMAGOGRAM ACCURATE MULTI-DIMENSIONAL STEREO

The IMAGOGRAM image recovery unit converts an existing stereo system to an accurate multi-dimensional image reproducer. It provides hologram-like reconstruction of performer placement according to distance information preserved in standard recordings. Not a time delay or phase shifting device of

THE IMAGOGRAM IMAGE RECOVERY SYSTEM

It's the difference between sensation and perception.

IMAGOGRAM CORPORATION

Consumer, Dealer and Licensing Inquiries: P.O. Box 8028, New Orleans, LA 70182 (504) 393-7497

SUPEX—ORTOFON—DENON—OTHER MOVING COIL CARTRIDGE OWNERS: Send for free literature on our Micro Preamp Superb performance at \$99.95. Huntington Electronics, Box 2009A, Huntington, Conn. 06484

DAYTON WRIGHT ESL SPEAKER SALE

Dayton Wright ESL-best offer. ADS 2002-\$400 or best offer JBL L-100-\$300. Call George Gilbert collect (203) 933-4720 Leave name and number with service.

MILWAUKEE & WISCONSIN'S ONLY TRUE AUDIDPHILE DEALER Specialists in components by Audio Research, Dahlquist, Transcriptor, SAE, Nakamichi, G.A.S., London-Decca, Stax, Sonus, Grace, Fried, DCM, Connoisseur, Yamaha, JVC, Crown, Soundcraftsman, Dynaco, RTR, Bozak, DBX, Infinity, Tandberg, and more. Plus one of the truly largest displays of tape recorders, tape decks and accessories in the entire country. Over 130 machines on display, WACK ELECTRONICS, INC., 5722 West North Ave., Milwaukee, WI 53208 (414) 442-3441.

136

DYNA-400, \$350; AMPZILLA, \$450. (512) 991-4118 after 6 PM

FUTTERMAN HANDCRAFTED tube amplifiers. Golden Ear Reference loudspeaker system. Levinson JC-2 preamp. new \$1,250.00. C/M CC-2 kittenish quiet preamp \$250.00. C/M #607 Disco Mixer \$185.00. Hadley #622 amplifier, rare \$300.00. JBL SE-460 amplifier, mint \$400.00 Thaedra #301 preamp, pristing \$600.00. Advent #300 Receiver, new \$250.00 McIntosh MC-2300 amplifier, pristine \$1,135.00. PML Professional stereo mikes #ST-6 w/power supply, cables, etc. \$1,500.00 value, only \$900.00. Lund Ortho Acoustical loudspeaker system, one only \$495.00. Magneplanar 1D Speaker System, new \$1,265.00 Marantz 10B tuner \$800.00, WANTED: Audio Research D-150's Marantz 5's, 7C's, 8B's, 9's; McIntosh 275's, C-22's, MC-3500's. GOLDEN EAR, Box 2189, Riverview, Michigan 48192. (313) 479-1234.

FOR SALE

DAHLOUIST DO-10 MIRROR IMAGE AND MYLAL CAPACITOR MODIFICATIONS DONE IN YOUR HOME. Dahlouist recommends these improvements and the reviewers love them. For details and appointment call (212) 454-3205. Anyone within 50 miles (or so) of NYC will be serviced.

KLIPSCHORNS IN DELUXE STYLE AND FINISH. Excellent dynamic range and realism. \$17.00 for pair. Active equalizer boosting below 40Hz also available. Wanwig, P.O. Box 1020, Stockton, CA

FULTON J MOD. 11/2 years left on warranty plus Fulton cables. Best offer. (516) 689-9077.

KEITH MONKS KMAL ARM MK3 new unused \$120.00. Son of Ampzilla \$325.00, Bozak 929 Amp \$395. Vestigal Arm \$55, Black Widow Arm \$150, Mayware Formula 4 Arm \$75, Win Labs Strain guage Cartridge \$175.00. P.M.'s-Louis, (201) 671-5584

STEREO REVIEW ANNUAL DIRECTORY AND BUYING GUIDES. 1964 through 1977. Mint. \$35 (612) 920-7325 eves

THE ULTIMATE IN AUDIO Ace Audio

Armstrong

	Audionics	Bedini-Strelioff	CM Labs	
	Citation	DB Systems	Dynaco	
	Hafler	Harman-Kardon	Leach	
	Paoli	Setton	Sound Concepts	
	Stax	Technics Pro	Trevor Lees	
	DISC REPRODUCTION:	Ariston	Connoisseur	
	Denon	Dynavector	Fons	
	Goldring	Grace	JH Formula 4	
	Linn Sondek	Promethean	Rabco	
	Sonus	Stax	Supex	
	Technics	Transcriptors	Win Labs	
	SPEAKERS:	Audionics	Beveridge	
	Braun	Harbeth	IM Fried	
	Janls	JR 149	Phase Matrix	
	RH Labs	Sonex	Stax ear spkr	
	ULTIMATE REFERENCE	E SYSTEM: Featurin	g the Beveridge Cylin-	
	drical Electrostatics (di	irectly driven by the	ir own tube amplifiers)	
	with the new IM Fried	d Model "T" subwi	ofer (bass to 12 hz!)	
driven by the incredible Bedini-Strelioff 200 watt per channel				
amplifier. Featuring the ultimate pre-amplifier: the Audionics BT-2.				
	Technics SP-10 MK II	table. Dynavector D'	V-505 bi-axis tonearm.	
Promethean Phase II cartridge, Including delivery: \$10,310.00.				

You are welcome to write, phone or visit regarding your needs. When it comes to musical accuracy, Audio one is not just another alternative, Audio one . . . is the answer!

AUDIO ONE

ARC D-76AN. Tubes replaced, factory checked. Warranty trans. Excellent, \$795. (313) 822-7546 eves.

TONEARMS—CARTRIDGES—TURNTABLES at lowest prices. Most brands available, including MC cartridges. Other quality brands available. Send SASE for quotes. Audio Unlimited, 401 Reynolds Circle #2-C, San Jose, CA 95112 (408) 251-8776.

FOR SALE

New Lambda Series from SpeakerKit

DAVIO HAFLER PREAMP

Now available at Audio Ltd 115 N. Walnut, Champaign, IL 61820 (217) 359-3774

GENALEX, TELEFUNKEN TUBES for audiophiles who want the highest quality replacements for their tubed equipment. Some popular types available for immediate shipment include; Genalex KT88 (6550)-\$49.95 MP's, \$23.95 ea.; Genalex KT66 \$46.95 MP's, \$22.45 ea.; Telefunken ECC83 (12AX7)-\$4.95 ea., Telefunken ECC82 (12Au7)-\$4.95 ea.; Telefunken EL34 (6CA7)-\$23.95 MP's, \$10.95 ea. Many others available. Send orders and inquiries to: SOUND SERVICES, Lake Walton Road, Wappingers Falls, NY 12590

APT-HOLMAN PREAMPLIFIER NOW AVAILABLE

Tom Holman rocked the audio world with his new preamplifier designs for the Advent receiver. Now the's taken his work to it's ultimate refinement in the APT PREAMPLIFIER. The Apt is state-ofthe-art and worthy of inclusion in the most sophisticated audio systems. It lets you really hear the other fine equipment you own! The Apt offers simple easy-to-use switching and has more flexibility and unique features than preamplifiers 3X the price! The Apt is compatible with all cartridges and allows you to control both resistance and capacitance! APT PREAMPLIFIER only \$477-from DESIGNATRON'S Stereo Stores, 260 Old Country Road, Hicksville, N.Y. 11801 (516) 822-5277-Mastercharge/VISA

NEW FREID SPEAKERS ON L.I.

Announcing new speakers from Freed Products: the Bli, the R Mark III. Come hear the new technology at Designatron's Stereo Stores, Setauket and Hicksville, L.1. For more information call Designatron: 260 Old Country Road, Hicksville (516) 822-5277.

BI AMPLIFIED AUDIO RESEARCH/MAGNEPLANAR SYSTEM: 2-D/F100's SP-4A, X-over, Tympan 1 D's, KENWOOD KD-500 w/Formula 4 tonearm, and more. Paid over \$6,000. Movingmust sell, \$4500 firm-will pay freight, Call Dr. S. Draper, Lexington, KY (606) 887-1624 (office) or (606) 269-4411 (home).

THE K-A IMPULSE RIVALS THE SMALL ENGLISH AND EUROPEAN SPEAKER in that the IMPULSE has : a wider life-like dynamic range with bass roll-off into the 30 Hz; spacious extended high end and more sibilant midrange; more handsome and finer cabinetry. Discover another American alternative by K-A. See and hear the IMPULSES only \$199 each! For information and dealer list write or call KUSTOM ACOUSTICS, INC., 6624 W. Irving Park Road, Chicago, IL 60634 (312) 685-6609

NOTES ON THE K-A LABYRINTH: Audiophiles, become enlightened! Why clutter up your listening room with bulky sub-woofers, mid and tweeter arrays, and a pile of electronic components? when one pair of K-A LABYRINTHS will do the job. Less than \$1500 pair. For information and dealer list write or call: KUSTOM ACOUSTICS, INC., 6624 W. Irving Park Road, Chicago, 1L 60634 (312) 685-6609

AUDIO TECHNIQUES

Southern Cal. Audiophiles and Music Lovers RAM, Decca Ribbon Tweeters, Cizek, JR 149, Sonus, RH Labs, Koss ESL, Ariston, Armstrong, Verion, SAEC, Vestigal, Irish Transcriptors, KEF Drivers, etc. Open 7 days-During the week by appointment and on weekends open house. Prepaid freight in USA. AUDIO TECHNIQUES, 8230 Beverly Blvd., Los Angeles, CA 90048 (213) 653-1750

DBX 128 and Harman-Kardon turntable ST7 straight arm tracking 2 months old. (305) 671-3598

167 N. Woodward

ELECTRONICS

Birmingham, MI 48011 (313) 646-6666

Walt Jung & Dave White have developed a significant advance in preamp performance in their

.....

PAT-5 MOD KIT

as featured in The Audio Amateur magazine

Full details from the exclusive distributor:

Old Colony Sound Labs, Dept. A18 PO Box 243, Peterborough NH 03458

Send information

Send

kits at \$97.50 ea., ppd. in USA

Name

Address

AUDIO • June 1978

FOR SALE

details A DIFFERENT KIND OF RECORD CLUB

ounts up to 73%, no "agree-to-purchase" obligations All labels, Schwann catalog of thousands of titles; classical, pop, jazz, country, etc. Discount dividend certificates, Newsletter; accessories; quick service. 100% iron-clad guarantees. Write for free details.

DISCOUNT MUSIC CLUB, INC. DEPT. 14-0678 650 Main Street, New Rochelle, N.Y. 10801

NEW JERSEY-NEW YORK AUDIOPHILES-Audition: SNELL ACQUISTICS: Jim Rogers' JR149 CYLINDERS & SUPER WOOFER SONEX II Time Aligned Speakers, AGI 511A preamp, CONRAD-JOHNSON tube preamp, PROMETHEAN II cartridge, GRACE tonearms, ARISTON turntables, SHEFFIELD discs. Others include Denon, Decca, Supex, Belden cable etc. G-B ELECTRONICS P.O. BOX 385 HAWTHORNE, NEW JERSEY 07507 (201) 427-8885 eves & weekends. Sales & Service since 1945 by professionals.

FOR PEOPLE WHO LISTEN

Contemporary Sound Associates 35 Little Falls Rd. Fairfield, N.J. 07006 (201) 575-1135

> VICKERS AUDIO, INC. a new world of sound experiences in CHAPEL HILL, NORTH CAROLINA...

Mark Levinson Audio Systems Infinity Systems, Inc. Threshold Corporation Fidelity Research DB Systems Dahlquist Technics Klipsch Denon Grace

Sonus

Genesis Physics Corporation Magnaplanar MG Series Great American Sound Kenwood Professional J&H Formula Four Harman/Kardon Mitsubishi Tandberg Ortofon Setton Braun

We stock a large selection of audiophile recordings. We offer one of the finest audio salons in the Southeastern U.S., with a relaxed atmosphere and knowledgable salespeople. Please visit us, call us or write us for further information. Our address: 210 West Franklin Street, Chapel Hill, NC 27514 (919) 929-HIFL

STATE OF THE ART IN N. CALIFORNIA

is now on demonstration at The Audible Difference. Hear the superb Threshold NS-10 preamp/400A power amp through Dick Sequerra's stunning Metronome loudspeakers. Audition Peter Snell's superb Snell Acoustics Type A loudspeaker system with Threshold's new medium power CAS-1 amplifier. For the ultimate in high-power amplification, audition the Threshold 8000A mono amplifiers. Hear how good a bi-amp system can be with John Curl's new transient perfect crossover from Symmetry, the ACS-1, plus Paragon's 125 watt solid state bass amp. Experience the beautiful new Paragon 12A preamp, plus Thaedra II from G.A.S.

Hear the ultimate direct drive turntable, the Oenon DP-6000, plus the audiophile reference Linn Sondek with Linn-modified Grace 707 tonearm. Examine the precisely machined bearing of the new glass platter, belt drive Planar tables from Rega Research. Hear the ultra-musical Paragon System E preamp, plus the new high performance, moderate cost Thalia/grandson combination from G.A.S. Audition a new generation of compact high performance loudspeakers from Polk and Cizek, plus BBC minimonitors from Spendor and Rogers. For the music listener who demands the best, we offer the Breuer Dynamic Tonearm, plus the EMT cartridge with Verion transformer

For that extra measure of sonic purity so important to the critical audiophile, we recommend and stock Polk Sound Cables; Mogami wire: the anti-resonant Platter Pad. \$24,95; Audio Perfection audio interconnect low capacitance cables, \$15/pr.; plus the Stylift at \$19.95 and a wide selection of audiophile quality recordings including Gale Maximum, Fidelity and Denon PCM

We ship all products prepaid throughout the United States.

THE ALIQIBLE DIFFERENCE 435 Tasso, Palo Alto, CA 94301 (415) 328-1081

PHASE LINEAR 400, 4000, 5000 \$1150 or best offer, SAE 5000 INRS \$165 (218) 326-1992

FOR SALE

LONG ISLAND - KENWOOD AUDIO PURIST IS HERE!

State-of-the-art Kenwood Direct Drive amplifiers/preamplifiers/ turntables/tuners-all at Designatron's Stereo Stores-Hicksville and Setauker. The famous Kenwood turntable with limestone and polyester resin base is available armed or armiess. See us about custom mounting a Grace. ADC, or new SME tonearm for you! The unique Kenwood DIRECT DRIVE amplifier system looks and sounds like nothing you've experienced before. Come hear what's happening at DESIGNATRON-260 Old Country Road, Hicksville, L.I. (516) 822-5277

COLORADO's AUDIO ALTERNATIVE—Boulder Sound Gallery, Ltd.-Purveyors of unusually fine audio systems and service to meet the needs of all serious music lovers. Our product selection includes the Acoustat X FSL Allison, B & O. B & W. Dahlquist. dbx, Dynavector, Fidelity Research, Fons, Luxman, Magneplanar, Mark Levinson, M & K Sound, Quad Acoustical, Quatre, RAM Sound Concepts, Stax, Supex/Sumiko, Yamaha, and Ultraphase. Demo Lux M-6000 amp with new warranty available 1200 Pearl, Boulder, Colorado 80302, 1-303-444-2626

FULTON-J MODULAR SPEAKERS with FMI cables, \$1550. Bravura preamp with Pro Musica VI5-IIIG, \$350. (612) 566-3716 eves.

SAVE 50% build your own system. Write McGee Radio Electronics, 1901 McGee Street, Kansas City, Missouri 64108.

RAPPAPORT PRE-1A, PS-1, MC-1 \$600; DBX 3BX \$350; Black Widow \$75: Audio Research D-100 \$650; Denon AU-320 \$75; Heath AJ 1510 \$250. (713) 892-3104.

LOWEST PRICES ON STEREO-ESOTERIC COMPONENTS!!! Over 150 brands. Write for quotes. Audio Unlimited, 3386 Golf, San Jose, CA 95127, (408) 985-2285.

DISCOUNT MOVIE, Audio Supplies. Write: Coastal, 1428M San Marco, Jacksonville, FL 32207

AUDIOWORKS

We are specialists in high resolution music reproduction, serving the needs of the serious listener. AUDIOWORKS features components by BRYSTON, RAPPAPORT, SNELL ACOUSTICS, DENON, GRACE, VERION, GALE, SPENDOR, SYMDEX, POINT 3 SYSTEMS, CONNOISSELIR DECCA and more New the PRECEDENT ALIDIO PRODUCTS MOD-2 and MOD-3 transmission-line speaker systems provide a wonderfully quick and alive coherent image, and with a Bryston 2B amplifier, at an affordable price. Prepaid insured shipping to lower 48, of course, Tel. (717) 652-6996 or write to AUDIOWORKS, Box 4314, Harrisburg, PA 17111.

MILWAUKEE! The Audio Emporium-Audio Perfectionist Cables, Audio Research, Bang & Olufsen, Connoisseur, Dahlquist, Decca, Genesis, Grado, Grafyx, Great American Sound, Hafler, Linn, Lux, Magnepan, Point 3, Polk, Revox, Rogers, Shreve-Rabco, Sonus, Technics, many direct discs. 6900 W. Brown Deer Rd., Open Tues, thru Sat 10-6, 354-5082.

LOWEST PRICES ON STEREO-ESOTERIC COMPONENTS & TAPES!!! Over 150 brands. Send SASE for quotes. Audio Unlimited, 401 Reynolds Circle #2-C. San Jose, CA 95112 (408) 251-8776

COLLECTORS' ITEMS STEREO EQUIPMENT FOR SALE

- 2-Electrovoice Patrician Loudspeaker Systems (Walnut-Clipshorn)
- Amney F-44 Steren Tane Deck
- 1—Crown Model 300 Four Channel Recorder
- -Seeburg Model 100 L.P. Programmable Player (w/remotes)
 1—Dual Model 1019 Automatic Record Changer
- (w/cartridge)
- Sony STR 6120 Receiver
- 1—Sony TC-560-D Tape Deck
- -L.W.E. 1 Loudspeaker
- 2-L.W.E. VI Loudspeakers
- 2—Quad Electrostatic Screen Loudspeakers
- Marantz Model 7-T Pre-Amplifiers
- Sony 5000F F.M. Stereo Tuner Marantz Model 15 Power Amplifier
- -K.L.H. Model 18 F.M. Receiver
- -Fisher Pre-Amplifier Equalizer (Non-Control Type)
- -48" Walnut Equipment Commode Tables (Std Rack Mount)
- 1-Marantz Stereo Power Amplifier (Tube Type)

Send name, address and phone number to: P.O. Box 66681, Houston, TX 77006 We will contact you.

PHASE LINEAR 4000 with cabinet \$480, 1 pair ESS AMT 3 speakers \$650. Both mint condition. (906) 485-4174

STEREO SAVINGS OF PROVIDENCE

is fast becoming the audiophile's source for nearly all brands of high quality equipment. Specializing in supplying the finest equipment and recordings to the serious listener at quaranteed lowest prices. For same day response to your inquiry, send long SASE to: STERFO \$AVINGS 223-B#4 Thaver, Providence, RI 02906

KEF 104Ab with 104F stands, (518) 785-7373 eves, EST

AUDIO RESEARCH 0-100s (2), mint cond., must sell for best offer. Call Dave (206) 455-9574.

FOR IMMEDIATE SALE at listed price or best offer: JVC CD-4 DEMODULATOR (for discreet 4 channel records \$100.00; SONY SQD 2010 DECORDER (for decoding SQ system quadrophonic records) \$200.00; AUDIO RESEARCH CORP. EC-3 ELECTRONIC TUBE CROSSOVER (with front panel selectable crossover frequencies and output levels) \$575.00; SONY VIDEO COLOUR PROJEC-TION SYSTEM with 50-inch screen, projector, tuner, all mounting equipment (like new) \$2,500.00. All of this equipment has been thoroughly checked and is in excellent condition.

Inquiries welcome, Write: PENNER, 308-323 PORTAGE AVE., WINNIPEG, CANADA R3B 2C1

B&W DM6 \$350 ea., Tannoy 15" gold monitor with Lancaster enclosures \$300 ea. Technics 676 cassette deck \$250. Tandberg 2075 receiver \$800 w/warranty. (301) 546-0198

CROWN 0150A Amp, IC150 preamp. Walnut cases, mint, original boxes, manuals. \$630 both. \$40 cases. Pons, 985 Wilson Ave., S.L.C., UT 84105 (801) 486-6285



GARLAND AUDIO

"DISTINGUISHED FOR THE VERY FINEST"

THE EXQUISTE AUDIO PRODUCTS OF AUDIO RESEARCH, MARK LEVINSON, SEQUERRA, MAGNEPAN, GALE, GREAT AMERICAN SOUND, LUX, NAKAMICHI, QUAD AND MORE ARE OPTIMIZED AS A SPECIALTY OF OUR ART AS IS OUR HOSPITALITY AND SERVICE.

SAN JOSE 2960 STEVENS CRK. BL. 244-6724

BERKELEY 3101 TELEGRAPH AVE. 415-841-1591

TUE - FRI - 11 - 6, SAT - 10 - 5 AND BY APPT.





the weakest link... in your sound system is probably the record itself. HIGH DEFINITION RECORDINGS offers the most complete mail order service of direct-to-disk recordings. We carry Sheffield, Crystal Clear, Umbrella, East Wind, G.A.G., Nautilus, and others. We also stock French EMI, Fresh Aire, Gale, Denon PCM, Crescent, Audio Labs, Three Blind Mice, assorted European pressings and more! Send for our free catalogue.

P.O. Box 82566 high definition recordings san Diego, CA 92138

PROPER TONEARM GEOMETRY!! Optimum offset angle, overhang, vertical pivot height and angle. Resonance damping construction Jewelled pivots. Height adjustable while playing records. Effective mass 2.5 grams. Damped cueing. Anti-skate bias. TA-3A with silicone damping, \$149.00; TA- 4A without damping (otherwise identical), \$124.00. "Universal": nylon hardware, \$1.00; alignment protractor, \$1.00. Prices inlude postage and money-back guarantee. JML Company, 39,000 Highway 128, Cloverdale, CA 95425

POLK AUDIO LOUDSPEAKERS AT SPECIALTY SOUND

We have the incredible Polk Audio Monitor Series loudspeakers in stock. The Polk's are definitely the best performance per dollar value ever offered in a truly accurate. Inexpensive loudspeaker, State of the art sound is now available at \$109.95 for the Model 5. \$149.95 for the Model 7A, \$209.95 for the Model 10. We ship freight prepaid anywhere in the U.S. within 24 hours upon receipt of order. Write or call for information on the Polk Audio Monitor Loudspeakers

> SPECIALTY SOUND CO. OF RUSTON, INC. Village Plaza Ruston, LA 71270

(318) 255-8000

CROWN X CASE 171/2 H x 19 W. M. Horonzak, 332 Newport, Webster Groves, MO 63119.

PIONEER TX9100 stereo tuner, cabinet, mint, original carton—best offer. Pre-recorded stereo tapes-reasonable-list available. (212) 376-4842

YAMAHA CT-70D SUPER TUNER. Mint. \$695. 4058 Madelia, Sherman Oaks, CA 91403 (213) 990-8434.

FOR SALE: Pioneer RG-1 expander \$99. Teac A-420 cassette deck. \$199. Sony ST-5150 tuner \$99. Call or write Dr. S. Draper, 3396 Montavesta, Lexington, KY 40502. (606) 269-4411.

THOUSANDS OF LIKE NEW LP's and prerecorded tapes Catalogue-\$1.50. House of Records, Hillburn, New York 10931

VACUUM TUBES

and tube-peculiar parts. AUDIO DIMENSIONS offers a complete inventory of high voltage capacitors, precision resistors and tubes Kits or separate parts available for building circuitries described in our 230 page Audio Modification Manual. Write for parts list, literature and outline of services. AUDIO DIMENSIONS, 8898 Clairemont Mesa Blvd., San Diego, CA 92123.

DISGUSTED WITH AMERICAN RECORDINGS? Tired of paying import prices? Join us at STEREOPHILE in mounting a campaign to bring US record companies back to the view that high fidelity means musical realism, not tick, boom and screech. For information about this lively, literate publications that is still leading the audio industry since 1962, write STEREDPHILE, Box 49S, Elwyn Pa. 19063, or send \$12 for 4 issues.

SURPLUS SPEAKER CROSSOVER CAPACITORS: hundreds of special high voltage-rated non-polarized caps in stock in most popular sizes. Wholesale prices from 1 to 1000 pcs. Write today for quotation on the caps, and other x-over parts you need. Havnes Microelectronics, 625 Post St., Suite 413, San Francisco, CA.

SAVE UP TO 69% ON OVER 100 TOP BRAND AUDIO COMPONENTS FROM CARSTON STUDIOS, NEW ENGLAND'S AUDIO SUPER-MARKET. ONE OF THE OLDEST MAIL ORDER FIRMS (EST 1952) AND CERTAINLY ONE OF THE MOST RELIABLE. ALL ORDERS SHIPPED FROM STOCKED WAREHOUSE. SEND FOR PRICE QUOTE AND PRICE LIST. CARSTON STUDIOS, OLD BROOKFIELD ROAD, DANBURY, CONN. 06810.

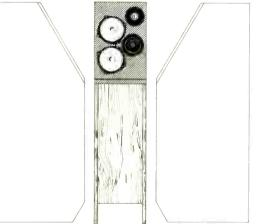
"The D24 loudspeaker gives a fine account of

itself: it is low in coloration...is verv open in sound, and has good tonal balance. The D24 looks like a winner. MUSICAL HERITAGE REVIEW MAGAZINE,

> Write for the dealer nearest you

* IMPORTED FROM BROOKLYN

August 15, 1977



ASYMMETRIC TRANSMISSION LINE SPEAKER SYSTEM.

motec

42 Tiffany Place, Brooklyn, New York 11231 (212) 522-0862

FOR SALE

NAME BRAND RECORDING TAPE, custom loaded. Available in cassettes, reels, and cartridges. Huge savings direct from manufacturer. New catalogue now available, MJS, 516 Brooks, San Jose, Calif. 95125 (408) 998-2693.

RABCO SL8E OWNERS-Ultimate modification features adjustable 15-gram tone arm gimbled in jewels. Effective mass 21/2 grams. Redesigned centering device. \$295.00. Complete modification \$395.00 Wheaton Music, 2503 Ennals Ave., Wheaton, Md., 20902, 301-949-1115 Photos \$1.00.

COMPONENTS FOR THE CONNOISSEUR

Acoustat X Great American Sond Beveridge Dahlquist Paragon Janis Quatre R 149 Rappaport Koss Ariston Magnepan EMT M & K Formula 4 Palk Goldrina Rogers Grace Snell Acoustics Grado Signature Spendor Linn Sondek Visonik Sonus

> PAUL HEATH AUDIO 354 STATE STREET ROCHESTER, NY 14608 (716) 232-2828

CONNECTICUT: AOC-Accutrac, Advent, Audio Pulse, B&O, B.I.C., Citation, Dahlquist, Epicure, Harman/Kardon, J.B.L., McIntosh Nakamichi, Ortofon, Phase Linear, Sony, Stax, Tandberg, Yamaha, Cizek, Sonus. Will ship prepaid. Sounds Incredible, 226 White St., Oanbury, Conn., 06810. (203) 748-3889-phone

PROTECT YOUR LPs. Poly sleeves for jackets 9¢ round bottom inner sleeves 7¢ Poly lined paper sleeves 15¢ White jackets 35° Postage \$1.50 House of Records, Hillburn, New York 10931

OHM A WALSH TRANSMISSION LINE LOUDSPEAKER. STATE OF ART REPRODUCTION. BEST OFFER (703) 563-1333 ROANOKE.

OIAMOND NEEDLES and Stereo Cartridges at Discount prices for Shure, Pickering, Stanton, Empire, Grado and ADC. Send for free catalog. LYLE CARTRIDGES, Dept. A, Box 69, Kensington Station, Brooklyn New York 11218. For fast service call toll free 800-221-0906

THE LISTENING ROOM INC.

590 Central Park Avenue Scarsdale, N.Y. 10583 (914) 472-4558

Cordially invites you to audition our fine line of equipment. THRESHOLD-BRYSTON-GREAT AMERICAN SOUND-DAYTON WRIGHT ESL-QUAD ESL-SNELL ACOUSTICS-DAHLQUIST-DYNAVECTOR W/LIFT-DENON-A R-YAMAHA-LUX REF.-PHASE MATRIX-POLK AUDIO-TANDBERG-KEF-GRACE-NAKAMICHI-STAX-FONTEK Headphone-JANIS-VISONIK-D.B.X.-AUDIO PULSE-PROMETHEAN- R.H. Lab Sub-Woofer-ADC TONE ARM-LS3/5A BBC MINI MONITOR by CHARTWELL

THRESHOLD 400A CLASS A AMPLIFIER THRESHOLD NS-10 PRE-AMPLIFIER SEQUERRA

Visit our private studios. We ship free anywhere in the U.S. We invite inquiries

MARK LEVINSON JC-2. Evenings, (608) 849-7207

ELECTROVOICE PATRICIAN IV, IVD, 600 and 600D. RCA Victrola. McIntosh C22, MC275. J. Fong, 1238 Green St., San Francisco,

2 PLAYBACK AMPS for Ampex 350 tuning fork, head, motor, etc. \$200. Krohn Hite #101 amp \$145. Collins amp, etc. \$35. J. Kozel, 101 Woods Ave., Rockville Ctr., New York 11570.

M&K MAKES 12 MODELS OF SUB-WOOFERS RANGING FROM \$125 TO \$465-ALL UTILIZING M&K'S NEW DOUBLE VOICE COIL

MATRIXING (DVCM)

- · Goliath I-Walnut cabinet and audiophile wooter, built in DVCM matrixing and crossover adjustable to 150, 125, 100, 75 and 50Hz on back plate. Designed to be used with Magneplanars, Quads. Dahlquists, B&W's, Acoustats, etc.-\$315.00
- · Goliath II-Simulated walnut, slightly smaller. Uses a high power capacity 12" bass driver and the same 5 frequency, adjustable matrixing crossover. -\$175.00
- . BE-1B-Walnut cabinet audiophilewoofer. No crossover network Includes DVCM. To be used with same speakers as Goliath I. Requires external crossover or biamping. \$230.00
- . DBE-1B-6db higher output limit and twice the efficiency of the BE-1B. Contains 2 drivers \$425.00
- . BE-II-Same as Goliath II but without crossover net work. In cludes DVCM, \$125.00
- . Studio Standard-Features 125 SPL @40Hz for studio monitors Contains 4.drivers. \$465.00
- . All M&K Sub-woofers are aligned 2nd Order Butterworth (B2) maximally flat (f $_{\rm C}={\rm f_3}).$ They are designed particularly for ''tight' bass, transient detail, and very low overhang and decay time.
- · Today's market offers some superb small super- speakers small in cabinet size but large in power handling capability and great in transparency and imaging. Together with an M&K Subwoofer (hidden in a corner), one hears a clean, big sound competitive with the world's finest large speaker, systems. M&K particularly recommends that their sub-woofer be used with: ADS Braun, KEF Corelli, Rogers LS 3/5A, Jim Rogers JR 149, Visonik Spendor and others of the top quality
- . M&K, THE SUB-WOOFER SPECIALISTS, INTRODUCE DOUBLE VOICE COIL MATRIXING

Previously, single sub-woofers reproduced bass from both stereo channels by combining the channels at high level using a transformer. Now M&K has eliminated the transformer, thus gaining increased output, punch and linearity. Each channel of a stereo amplifier can feed a separate voice coil though separate input terminals. This dual input design combines the 4 Ohm level power output of both channels of a stereo amplifier into a single woofer You do not need a bridging adaptor and you avoid wasting half the amplifier power when bi-amping

- . All current stocks of M&K sub-woofers offer this feature. They still have the same superb "tight" low bass detail and absence of coloration of our earlier drivers. With the Bottom End Series, biamping is readily carried out without a higher power level matrix or crossover network. The Goliath Series carries an internal crossover network, but can also be bi-amped.
- . M&K ALSO INTRODUCE THE LP-1 PASSIVE CROSSOVER NETWORK FOR BI-AMPING STEREO SYSTEMS

Completely passive (no transistors, tubes, op-amps or power supply), yet unlike resistive-reactive passive networks (usually at 6db per octave), the LP-1 has virtually no loss in the pass band and provides 12db per octave from low pass to high cutoff and 18db per outave from high pass to low cutoff (to protect small highend speakers against excessive bass drive). If you want the exceptional dynamic range advantages of bi-amping, but wish to maintain the superb mid-range and high definition your expensive pre- amp and amplifier produce, you can avoid adding further active stages in the chain by using the unique passive LP-1. It's getting rayes from Golden Ear Audiophiles, \$120.00

- . The M&K Bass Ramp uses the same elements as the LP-1 crossover in a configuration to drive a single amplifier with adjustable bass & high levels to permit Bottom Ends to be used with high efficiency speakers such as Altec, JBL, KLIPSCH, Tannoy, etc. and allows the full power of your amplifier and its full damping to be available to all speakers. M&K Ramp R-1 \$95.00, M&K Ramp R-2, \$115.00 (Rear Connections.)
- . M&K utilizes automatic charted laboratory instrumentation for frequency response, harmonic and intermodulation distortion, phase, tone burst and other transient testing, and calibrated Instrument for SPL. Its new recording facility includes a Georg Neumann disc cutting lathe with passive mixing and state-of-theart electronics. Write for information on new direct-to-disc and other audiophile releases. Currently very popular is the new M&K Bottom End Musical Bass and Transient Test Record, Vol. II. By direct mail, \$7.50 plus \$1.00 postage. See all of the above at your nearby M&K dealer. MILLER & KREISEL SOUND CORP., 8719 Wilshire Blvd., Beverley Hills, Calif., 90211 213-652-8318
- M&K announces the Bass Cube Series, a new line of sub-woofers designed to complement fine furniture and great audio systems Available in real walnut or rosewood in all standard M&K subwooter types. See your nearest M&K dealer

FOR SALE

FOR SALE

LEGENDARY.

Mark Levinson. Threshold. Grado Signature. Janis. Pyramid. Grace. Spendor. Rogers, DCM, Paragon, DB, Bryston, Paoli, Linn-Sondek, Bowers & Wilkins, Denon. Verion. Dunlap-Clarke. All these legends at Chestnut Hill Audio, 2302 Lombard Street, Philadelphia, Pa. 19146. (215) KI 6-6178.

ESTNUT HILL AUDIO.

AUDIO MODIFICATION MANUAL

More than 220 pages of priceless information, including general audio philosophy, specific design criteria, general mod instructions for all classes of tubed equipment and loudspeakers, plus explicit step-by-step procedures for many common components. Proprietary modifications presented in detail. Latest printing includes much new information, including a construction project for a QUIET Nuvistor (tube) subpreamplifier, a novel variable VTA headshell and much more. Price includes free consultation service. U.S.A. \$25.00. . . other countries U.S. \$27.00. California residents add \$1.50 tax. Telephone orders accepted (M/C, VISA): (714) 278-3310. AUDIO DIMENSIONS, 8898 Clairemont Mesa Blvd., San Diego, Calif. 92123.

AUDIO RESEARCH TYP. III, 8 panels, \$1000. Pioneer SX700 Xover, \$100. Crown IC150 preamp, \$150. Scott 3120 tuner,

TUBE EQUIPMENT, (1) McIntosh 30, (1) McIntosh 240. Both pristine. Call (612) 475-1271 between 6-8 CST on Tue., Fri., Sat..

DAVID HAFLER IS BACK!

The man behind the original Dynakits is back with his own com pany and a new state-of-the-art preamplifier at a bargain price! Available as a KiT or CUSTOM ASSEMBLED by expertly trained wirers-each performance certified. For further details write or call AUDIOKIT-260 Old Country Road Hicksville, N.Y. 11801 (516)

TAPCO-MIXERS AND EQUALIZERS-Lowest prices anywhere, Write to SONIX CO., P.O. Box 58, Indian Head, MD 20640. VISA and MASTERCHARGE accepted.

THRESHOLD 400A now on demonstration! 100 watts/channel of Class A power. Tremendous dynamic capability. Greatly extended bandwidth plus faster slewing. Beautifully styled with LED readout of peak and average power. Listeners expect it to cost twice its price of \$1147. Also new from Threshold, and now on demonstration, is the NS-10 direct coupled preamplifier.

For the ultimate in tonearms, we stock the BREUER DYNAMIC!Also now on display—the suberb DENON direct drive turntables. Hear the all new moderately priced electronics from G.A.S.—Thalia, Grandson and Charlie the Digital Tuner. We have the Sleeping Beauty in stock!

Hear the ROGERS LS3/5A and SPENDOR SA-1 mini- monitors. We have the STYLIFT which lifts your manual tonearm automatically at the end of the record-\$15.95. Ask us about the benefits of using the anti-resonant PLATTER PAD. We have the beautiful GALE maximum fidelity recordings.

We ship prepaid/insured throughout the U.S. Our other fine suppliers include Ariston, Audionics, Connoisseur, Dahlquist, DB Systems, Formula 4, Grace, Grado, Goldring, Linn Sondek, Infinity Black Widow, M & K, Rappaport, RH Labs, Sonex II, Sonus and

THE AUDIBLE DIFFERENCE

435 Tasso

(415) 328-1081

Palo Alto, Ca. 94301

DCM "Time Windows", QED, Bryston, Leach, db Systems, Grado, Grace, M & K, Visonik-David, Connoisseur, Spectro Acoustics, Sound Concepts. Free shipping. Best values in high-end Audio. 5232 Sagamore Dr., Swartz Creek, Mich. 48473 (313) 732-4670.

AUDIO HDUSE Flint, Michigan 139



MOBILE FIDELITY SOUND LAB

ORIGINAL MASTER RECORDINGS TO

SUPERTRAMP / "Crime of the Century" JOHN KLEMMER ! "Touch" STEELY DAN /" haty Lied"

ZUBIN MEHTA/L.A. PHILHARMONIC. Suites from "Star Wars" and "Close Encounters"

... AND YOU AIN'T HEARD NOTHING YET !!

AS ALWAYS . HALF SPEED LACQUER MASTERS PLATING TO DEMANDING SPECS SUPER HIGH DEPINITION IMPORTED PRESSINGS

Available at select audio retailers everywhere: \$14.95 each, or from the MOBILE FIDELITY SOUND LAB, P.O. BOX MF, VERADALE, WA. - (509) 928 3301 99037 QUANTITIES ARE DEFINITELY LIMITED! RESERVE YOURS TODAY!

ACTIVE **ELECTRONIC CROSSOVERS**

Plug-in Butterworth (maximally flat) filters in 6 db., 12 db., or 18 db. per octave attenuation, any specified frequency. Complete crossover in attractive cabinet with all terminations and regulated pow-

MONAURAL BI-AMP STEREO BI-AMP STEREO TRI-AMP STEREO QUAD-AMP \$126.00 \$209.00 \$279.50

Suggested added features: Summer for "Single Woofer" systems, sub-sonic noise elimination filters; level controls.

FOR OEM'S AND HOME ASSEMBLERS, 500 Series dual filters and/or plug-in filters; regulated power supplies.

WRITE FOR FREE BROCHURE AND PRICE SHEET

DeCoursey Engineering Laboratory

11828 Jefferson Bl. • Culver City, CA 90230 Phone: (213) 397-9668

RABCO SL-8E like new—Best offer—Original carton—Write Bill Hufnagle, 91 Laclede Ave., Chicopee, MA 01020

SYNERGISTICS MOD.71 4 ft. columns \$800.00 JVC JR-S300 \$300.00. MICRO SEIKI Mod. MB15 w/sonus Blue Label cartridge \$250,00. AIWA 1800 \$300.00. Fred Norden, Arcadia, OH 44804 (419) 424-0513

THE HI-FI GAME is an exciting new board game that explores the total audio scene. Reaction among audiophiles and non-audiophile game buffs alike has been unanimous and positive: the game is 'fun'', "exciting", "hilarious", and more. \$11.95, from PENI-JON GAMES, Box 2129, Martinez, CA 94553.

ACOUSTAT-X's, \$1600, used two months, (714) 635-6365

FOR SALE

140

Pair ALTEC-515B wooters

Pair JBL LE-85 drivers

Pair JBL 2405 tweeters Palr passive crossovers for above

Will sell as system with 400 Hz horns, or as separates.

SAE MARK I preamp \$250.00

SAE MARK IVB Pwr-amp \$150.00

(404) 887-9895.

HI-FI VACUUM TUBES—all types and brands including hard to get types. You can select from our long list of tubes including KT88, KT66, EL34, ECC83/12AX7, 6CG7-many more in the sought after West German, Holland, English and top American models. Quantity discounts. Temtron Elec. Ltd., 138-69 Francis Lewis Blvd., Rosedale, NY 11422.

of Oregon

1st CLASS SPEAKER KITS

. NO HORNS NO CHEAP IMITATIONS NATURAL SOUND ...

. 7 MODELS . . . SUB WOOFER EASY TO BUILD ...

... MONEY SAVING ...

SEND FOR FREE CATALOG

P.O. BOX 13460 PORTLAND, OREGON 97213 (1-800-547-5534) (1-503-232-1956)

Advertiser Page	Advertiser Page
ADC 73 Phono Cartridge Enter No. 1 on Reader Service Card	Dahlquist
ADS 39 Loudspeaker Systems	Decoursey
Write Direct to Advertiser AKG	Definitive Systems
Ace	Design Acoustics 122 Loudspeaker Systems Write Direct to Advertiser
Write Direct to Advertiser Acutex	Discount Music
Hi-Fi Components Enter No. 3 on Reader Service Card	Discwasher
Aiwa 67 Cassette Deck	Write Direct to Advertiser Record Care Products
Enter No. 5 on Reader Service Card	Write Direct to Advertiser
Akai	Dixie Hi-Fi
Allison 60 Loudspeaker Systems Enter No. 6 on Reader Service Card	Dual (United Audio)
Astor Tower Hotel	Electro-Voice 12 Loudspeaker Systems 12 Enth-Mark 188 Bender Service Code
Audio Advocate	Enter No. 18 on Reader Service Card Empire
Hi-Fi Components Write Direct to Advertiser	Phono Cartridge Enter No. 19 on Reader Service Card
Audio Critic 93 Publication	Fisher
Write Direct to Advertiser Audio Excellence	Hi-Fi Components Write Direct to Advertiser
Hi-Fi Components Write Direct to Advertiser	Fuji
Audio General	Enter No. 81 on Reader Service €ard Garland Audio
Preamp Enter No. 7 on Reader Service Card	Audio Store Write Direct to Advertiser
Audio House	Garrard (Div. of Plessey Consumer Products)
Audio Reference	Gilbert Audio
Write Direct to Advertiser Audio Systems	Hi-Fi Components Write Direct to Advertiser
Hi-Fi Components Write Direct to Advertiser	Hammond
Audio-technica	Enter No. 21 on Reader Service Card
Enter No. 8 on Reader Service Card	Henry's
Record Cleaner Write Direct to Advertiser	High Definition
Audio Views	Recordings Write Direct to Advertiser
B&W	IAR
Loudspeaker Systems Enter No. 9 on Reader Service Card	Write Direct to Advertiser Imagogram
Ball 97 Record Preservation Kit 97 Write Direct to Advertiser	Hi-Fi Components Write Direct to Advertiser
Celestion	Innotech 1.38 Loudspeaker Systems Write Direct to Advertiser
Cerwin-Vega	Integrex
Chestnut Hill Audio 139 Audio Store Write Direct to Advertiser	J&R Music
Crown 17 Hi-Fi Components	JVC
Enter No. 12 on Reader Service Card Custom Craft	KEF
Loudspeaker Systems Enter No. 13 on Reader Service Card	Loudspeaker Systems Enter No. 25 on Reader Service Card
Custom Stereo Electronics	Kelth Monks
Write Direct to Advertiser DBX	Kenwood
Hi-Fi Components Enter No. 14 on Reader Service Card	Turntable Write Direct to Advertiser

AUDIO • June 1978

10 vertising

Advertiser	Page	Advertiser	Page
Koss Headphones Enter No. 26 on Reader Service Card	85	Qysonic Loudspeaker Systems Enter No. 43 on Reader Service Card	128
L.T. Sound Hi-Fi Components Write Direct to Advertiser	151	Radio Shack Cassette Tape Write Direct to Advertiser	47
Lake Shore Dr	131	Rank Loudspeaker Systems Write Direct to Advertiser	65
Write Direct to Advertiser Lux Hi-Fi Components Write Direct to Advertiser	25	Rhoades Teledapter T.V. Sound Tuner Enter No. 45 on Reader Service Card	132
McIntosh Catalog Enter No. 27 on Reader Service Card	. T. 123	SAE . Hi-Fi Components Enter No. 46 on Reader Service Card	
Marantz	Cov. III	SME Tonearm Enter No. 48 on Reader Service Card	
Maxell	21	H. Sams Cyclopedia Write Direct to Advertiser Sansui	
Memorex Magnetic Tape	4	Hi-Fi Components Enter No. 47 on Reader Service Card	6
Micro Acoustics Phono Cartridge	5	Loudspeaker Systems Enter No. 49 on Reader Service Card Shure	57
Write Direct to Advertiser Miller & Kreisel Hi-Fi Components	123	Phono Cartridge Enter No. 50 on Reader Service Card Sonic Research	
Enter No. 30 on Reader Service Card Mobile Fidelity Recordings	139	Hi-Fi Components Enter No. 51 on Reader Service Card	
Write Direct to Advertiser The Music Tree Hi-Fr Components	149	Sony Hi-Fi Components Enter No. 52 on Reader Service Card Soundcraftsmen	
Write Direct to Advertiser Nakamichi Hi-Fi Components	71	Hi-Fi Components Enter No. 53 on Reader Service Card Speakercraft	
Enter No. 31 on Reader Service Card Natural Sound Hi-Fi Components	134	Speaker Kits Write Direct to Advertiser Speakerkit	
Write Direct to Advertiser Nikko Receiver	83	Speaker Kits Write Direct to Advertiser	
Enter No. 32 on Reader Service Card Ohm Loudspeaker Systems	125	Speakerlab Speaker Kits Write Direct to Advertiser Spectro Acoustics	
Enter No. 33 on Reader Service Card Old Colony Sound Labs	148, 151	Hi-Fi Components Enter No. 54 on Reader Service Card Studer Revox	
Onkyo	49	Hi-Fi Components Enter No. 55 on Reader Service Card	2:
Hi-Fi Components Enter No. 34 on Reader Service Card Ovation	148	Hi-Fi Components Enter No. 56 on Reader Service Card TDK	
Audio Store Write Direct to Advertiser PS Audio	128	Magnetic Tape Enter No. 57 on Reader Service Card Take 5	
Phono Preamp Enter No. 35 on Reader Service Card PAIA	131	Audio Store Write Direct to Advertiser Tandberg	
Hi-Fi Components Enter No. 36 on Reader Service Card Phase Linear	11	Hi-Fi Components Enter No. 58 on Reader Service Card Hi-Fi Components	
Preamp Write Direct to Advertiser Pickering	(3)	Enter No. 59 on Reader Service Card Tape World Tapes	15
HI-Fi Components Enter No. 37 on Reader Service Card Pioneer Pg. 1, Cov	v. II , 128	Write Direct to Advertiser Teac Hi-Fi Components	8
Hi-Fi Components Enter No. 38 on Reader Service Card Hi-Fi Components		Write Direct to Advertiser Technics Open Reel Tape Deck	. Cov. IV, 99, 10
Enter No. 39 on Reader Service Card Playback Audio Mail Order	130	Enter No. 80 on Reader Service Card That Recording Place	14
Enter No. 40 on Reader Service Card Primo Microphones	121	Write Direct to Advertiser Tull, Mary V. Hi-Fi Components	13
Enter No. 41 on Reader Service Card Quintessence Hi-Fi Components	130	Write Direct to Advertiser Yamaha Hi-Fi Components Write Direct to Advertiser	1
Enter No. 42 on Reader Service Card		ALLIE DILECT TO Advertiset	

AUDIO • June 1978

FLINT, MICHIGAN

The Best Value in Audio

DCM Time Windows, db Systems, Leach, Bryston, Visonik, M&K, Connoisseur, Grace, Watson Lab, Spectro-Acoustics Reference Recordings, Direct Disk, Sheffield, M&K Records.

HI END-AUTO AUDIO

Make your present car stereo sound as good or better than your home stereo. Visonik A300 amp (30 watts per) & 2 Visonik 302 mo speakers \$299 or Shmegg 120 (60 watts per) & 2 Visonik D502 mo \$449 including shipping. Installation simple.

PROTECT YOUR RECORDS

New record covers will not add static but give same protection. Record slides in and out easily reducing chance of dropping. Package of 100 — \$19.95. Sample — \$1.00.

ADD TIME DELAY TO YOUR SYSTEM

Sound Concepts is the best. SD550, Visonik 50, Spectro-Acoustics 202 amp. Total package — \$1195.

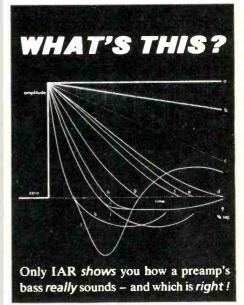
AUDIO HOUSE

5232 Sagamore Drive, Swartz Creek, MI 48473 (313) 732-4670

NEW JERSEY—NEW YDRK AUDIOPHILES: Audition the SNELL ACOUSTICS TYPE A LOUDSPEAKER SYSTEM. Proclaimed the finest system currently available, judge for yourself. Demonstrations in a living room environment by appointment. G-B ELECTRONICS, P.O. Box 385, Hawthorne, N.J. 07507 (201) 427-8885 evenlngs & weekends. Literature available.

AMPEX TAPE—NEW 1800' on 7" ree! 12 for \$18 POST- PAID, 1200' 12 for \$13 POSTPAID—free list—WIDE RESPONSE, 6114A, SANTA MONICA BLVD., HOLLYWOOD, CA 90038

Northern N.J.'s finest store—Lux, Mod DQ-10, IMF, Grace, B&W, G.A.S. Sleeping Beauty, FR, B&O, Linn Sondek, Janis and more. University Stereo, 57 E. Ridgewgod Ave., Ridgewood, N.J. 07450. 20 minutes from the G.W. bridge. 201-447-5700.



43

Which preamp has the best bass?

International Audio Review 2449j Dwight Way Berkeley Ca 94704 USA

Four issue nos. \$25, eight \$45. Surcharges: first class \$10, overseas surface \$10, air \$20. Bank credit cards accepted.

Announcing

research corporation

SUPER MODIFICATION KIT FOR

Dyna Stereo 70

Full details from the exclusive distributor: Old Colony Sound Laboratory, Dept. A28

PO Box 243, Peterborough NH 03458

Send Information

_kits at **\$248.00** ea. ppd. in USA

State

Name

Address

City

FLECTRONIC CROSSOVERS-ALL TYPES. Updated definitive booklet describes applications, how to improve speaker systems, \$5.00 postpaid, credited to first purchase. Huntington Electronics,

Box 2009A, Huntington, Conn. 06484.

DOES YOUR DEALER KNOW ABOUT BADAP-1?

KEF DRIVERS-NEW: 2-B139 \$110, 2-B110 \$50, 2-T15 \$40. 2-Coles (STC) 4001G \$28. All 8 speakers \$190. Carded wool, 10 lbs \$25, \$3.90/lb. Evenings (203) 846-0349.

CITATION IN BROUGHT TO SPEC BY H.K. \$220. EVE (212) 866-2711

WE STILL HAVE NEW CROWN TAPE DECKS IN STOCK!!! Barclay Rec & Elec, 503 Haverford Ave., Narberth, PA (215) 667-3048

ACOUSTAT'S, LATEST, \$1650. (206) 622-7985, 285-7151.

AUDIO PROFESSIONALS: Find out why the AUDIO FORUM is the only audiophile-oriented publication that has earned the respect of the entire industry. Our unique format offers you direct access to the people you want to reach! Write today for details. Don't wait! Box 578-A, Fairfax. CA 94930

QUALITY VACUUM TUBE PREAMPLIFIER

The conrad-johns on stereo preamplifier offers breathtaking impact. clarity, and definition. Low noise, precision audio circuitry combined with highest quality switches and controls and elegant, durable gold anodized aluminum faceplate and knobs provide lasting beauty and performance. Available from selected dealers or direct for \$499. Write for information: conrad-johnson design, inc., 1474 Pathfinder Lane, McLean, Va. 22101.

SAN DIEGO, CALIFORNIA

FULTON/FMI-BRAVURA-PRO MUSICA, AUDIO RESEARCH, MAGNEPLANAR, KMAL record cleaning. Audio Pulse and other state-of-the-art components. Mission Bay Audio, 4501 E. Mission Bay Dr., San Diego 92109.

AKG, AMPZILLA, ARISTON, BEYER, CIZEK, CROWN, Dahlquist, DB Systems, Denon Electronics, Entre, Fons, Grace, Grado Signature, Infinity, Nakamichi, Ortofon, PHASE LINEAR, PMI REVOX SAE, SAEC, Sennheiser, Sequerra, Sony, Stanton, Stax, Supex, TASCAM, Technics, Thorens, Audio Pulse, Acoustat, 1.M Rogers, Ram, etc.

HI-FI HAVEN

28 Faston Ave New Brunswick, N.J. 08901 201-249-5130

GOODWIN'S

recommends Mark Levinson, Verion, Linn Sondek, Fidelity Research, Studer, Stellavox, and THE MARK LEVINSON HQD SYSTEM

By Appointment

Goodwin's inc. 617-266-0608

33 Newbury St Boston, MA 02116

DAHLQUIST DQ-10, never opened, have receipt. Asking \$650. Chin, 56 Mott St. #2, N.Y.C., N.Y. 10013.

LEVINSON ML-1 (A3 & D6, case). Luxman PD-121 table. Stax UA7-cf arm. Boxed KEF T27 tweeters. (518) 785-7373 eves. EST.

THORENS TD-224 rare tt, wal. base w/stereo & mono cartridges \$250. MARANTZ 7-T preamp w/matched KOSS Pro 600A headphones & University C/D mic. \$250. MATTES SSP/200 power amp (110W/ch), spkr. balancer in wal, cab. \$185, KARG Labs. CT-2 FM stereo tuner (elec. eye tuning) in wal. cab. \$80. All excellent. L. Barry Tinkoff, P.O. Box 590, Fall River, MA 02722. Call eves. (617) 673-6622.

PHILA AREA-S.A.E.C.-WE-308 Double Knife Edge Tone Arm & Stabilizer, new, \$160.00(neg.) Verion transformer type S, brand new \$2.80 (215) 233-2414

LEACH LNF 1A, 1 week old. J. Spelt (414) 332-4437

POLK AUDIO MONITOR SERIES

AUDIO BREAKTHROUGHS now has on demonstration the remarkable new Polk loudspeakers. Compare them to the finest loudspeakers in the world. Both the Seven (\$139.99 ea.) and the Ten (\$199.95 ea.) utilize high definition polymer laminate bass midrange drivers, wide dispersion soft dome tweeters and fluid coupled sub-bass radiators. They are capable of reproducing a highly defined phase accurate three dimensional sonic image which rivals the thousand dollar super speakers. They sound great with a small receiver, yet reveal the fine subtleties of state of the art electronics like Levinson, Nakamichi, Essence and G.A.S. Shipped free in U.S. Send for free brochures on Polk or our other fine lines. AUDID BREAKTHROUGHS, 1534 Northern Blvd., Manhasset N Y 11030: 516-627-7333

HI-FI ENTHUSIASTS WANTED!!! Earn more than just spare money in your spare time. We need campus representatives to sell name brand stereo components at discount prices in your area. No investment required. Serious inquiries only please. Contact: Mail Order Dept., K&L Sound Services Co., 75 N. Beacon St., Watertown Mass 02172

THE NEW YORK AUGIO SOCIETY, INC. is a non-profit membersupported Hi-Fi Club. Come and hobnob with others like yourself to widen your knowledge of Audio Products and Systems and make new acquaintances, informative monthly meetings feature new product demonstrations, lectures on latest Hi-Fi developments and exchange of information. All Audiophiles are invited to attend one session as our guest. Details about meetings and membership available. Write Box 125 Whitestone Sta., Flushing, N.Y. 11357 or call (516)593-6538

LOWEST DISCOUNT PRICES ANYWHERE on audio equipment. All major brands discounted. Write for quotes, K&L Sound Services, 75 N. Beacon St., Watertown, Mass. 02172

KOSS MODEL I AND IA BEST OFFER: NO REAS OFFER REFUSED-KENNETH JOSEPH 6 SHELVIEW DR. SHELTON, CT 06484 203-929-0647

Index to all audio equipment test reports in 1977 issues of 9 magazines for \$2.50. J. Hurtgen, 775 Southgate, Holland, M1

Hartlay 24 " WOOFER IN 60 Cu FT INCLOSURE 5'x4'x3' BEST OF-FER KEN JOSEPH 6 SHELVIEW DR SHELTON CT-06484-203-929-0647

RACK LARS—Variable stereo crossovers turntable from 250 Hz to 7K Hz Portable disco mixers and 5 band feedback eliminator, 136 Park St. New Haven, CT 06511

ARC D-51's D-75A's, D-76's (919) 933-5630

DO YOU WANT TO BE AN AUDIO INSIDER? You can be if you read the AUDIO FORUM, the only audio information publication devoted to the interests of both the audiophile-music lover and the audio professional. Every one can use the AF. Dealers, Importers and Reps find out about the new products and companies-well before their competitors. Manufacturers and designers use AF to bring their design philosophies and products to the attention of the interested public in an ongoing dialogue. Plus audiophile commentaries, free personal ads and much more. Whether you make a living in audio or just want to be in on the action, subscribe today by sending \$15 (\$18 first class, \$22 overseas air) for slx bimonthly issues to: AF, Box 578-A, Fairfax, CA 94930.

ARIZONA AUDIOPHILES

Mark Levinson, Dahiquist, S.A.E., Sequerra, Revox, Rabco, Nakamichi, Yamaha, Transcriptor, Crown, Grace, Stax, Tandberg, Accuphase, Sonab, Supex, Gale, Klipsch, Phase Linear, Uher, E.S.S., Burwen, Sony V- FET, J.B.L., Harmon-Kardon Citation, A.D.S., Spectro Acoustics, Jennings Research, Beveridge, Sennheiser, Teac, Thorens, Stanton, Aiwa, Stax, A.K.G., Ariston, Micro-Seiki, Fideality Research.

JERRY'S AUDIO EXCHANGE

PHOENIX-334 E. Camelback Rd. (602) 263-9410 TEMPE-130 E. University Dr. (602) 968-3491 TUCSON-5750 E. Broadway. (602) 622-7407 MAIL ORDER HOT LINE-MR. WOZ (602) 265-7841

148

Western Pennsylvania's FINEST AUDIO DEALER Accuphase Janis Woofers LUX M&K Woofers AEI AR Ariston Magnepan Armstrong Mark Levinson **Audire** Optonica Bryston Revox Rogers L\$3/5A SAE Connoisseur **Dahlquist Wooters Dayton Wright** Sherwood **Snell Acoustics** dbx Sonab Decca Sonus Dennon Fidelity Research Eulton Music Sound Concepts Delay Stax CAS Supex Grace Teac Harman-Kardon Thorens IMF International Verion Infinity Visonik "Headquarters for the Verion Cartridge Alignment System" PLUS MUCH MORE Shipping Prepaid & Insured 6019 Broad St. Mall Pittsburgh, Pa. 412-441-4550

FOR SALE

SERVO-STATIK I rosewood, completely rebuilt, specially designed midrange transformers. (919) 933-5630

THE AUDIO ADVOCATE MILBURN, N.J. 201-467-8988

STEREO COMPONENTS AT OR NEAR DEALER COST. Stamp for details. SCC, Box 8014 (AM778), Canton, OH 44711.

STATE OF THE ART IN MIAMI, FLORIDA

Quite simply, only the very finest in audio components . . . Mark Levinson Audio Systems

featuring: H.O.D. System, LNC-2, ML-1, ML-2, LNP-2, JC-1-AC & DC

Great American Sound, Fulton Musical Industries, Quad (of England), Stax, Acoustal-X, Magnepan, Sonex, Gale, KEF, Rogers, AGI, Audio Pulse, Lentek, Yamaha, IMF Electronics, Fidelity Research, Grace, Supex, Promethean, Linn Sondek, M&K, Braun, Janis, Sequerra, Bang & Olufsen, Armstrong, KMAL, Decca, Lecson, Naim, Rabco, Otari, Spendor, Rega, AEI, Bryston, Pyramid, Also, Discwasher record care products and audiophile records such as Mark Levinson Acoustic, Sheffield, Audio Lab, M&K, Reference Recordings, Crystal Clear, Gale.

SOUND COMPONENTS INC. 2710 Ponce de Leon Bivd. Coral Gables, Florida 33134 305-446-1659 TWX:810-848-7627

Mastercharge & Bankamericard accepted. We ship mall order prepaid within U.S.

ONLY TEN MINUTES FROM THE MIAMI INTERNATIONAL AIRPORT—WE WELCOME VISITORS FROM ABROAD!!!

SOUNO ADVICE MAGAZINE: Now, in issue 5, an exclusive in depth interview with John Iverson of Electro Research plus a look at his new electro kinetic phono pickup. Also reviews of power amplifiers: Threshold 400A, DB Systems, Stax DA-80, and Yamaha B-2. We compare, sonically, the Linn-Sondek and Technics SP10 MK II turntables, with objective as well as listening tests. We present Part 1 of an extensive survey of tone arms, including the Breuer Oynamic, Dynavector, Black Widow, Maywara. We look at the state-of-the-art in headphones, plus a comparison of some surprising moderately priced loudspeakers also. Insight into the super audiophile discs coming from Japan. Plus a rebirtir of reel-to-reel tapes. And much more. Sound Advice: 4 issues \$15 first class and \$18 overseas (sent airmail). Check or Money Order U.S. Funds made payable to "Friday Publishing Inc." To: Sound Advice, 68 Post St., Suite 226, S.F. CA 94104.

16MM SOUND FEATURES, shorts, new, used, for sale. Free catalog. National Cinema, 333 W. 57th St., N.Y.C., NY 10019.

BACK ISSUE MAGAZINES. Over 200 titles. 1890 to 1978. Send stamped Envelope. Free List. Everybody's Bookshop, Dept. AU, 317 West 6th, Los Angeles, Calif. 90014.

CODE-A-PHONE Answering Machines. Shipped Prepaid and Insured. Call for low prices. M.C., B.A.C. accepted. AN AUTOMATIC ANSWER (408) 649-0099. Ca (800) 682-4844.

WHAT IS BADAP-1?

SANSUI AU-20000 INT AMP, new w/warranty cards, .05% HD, SYR warranty, \$650 or best offer. (602) 253-9001.

JBL SG-520 Graphic Controller. Silver face, panels & covers, all manuals, box, warr. cards, MINT. JBL SA-660 integrated amp, manuals, etc. (213) 894-2600 (L.A.)

REVOX A77 1302 /remote/rack, \$550. Magnecord 1024- 42RX-/remote. J. Ebbert, 770 Holly Rd., Wayne, PA 19087.

AUDIO RESEARCH D-150 amp \$1995.00. Fulton Model "J" speakers with cover cubes \$1550.00. Jim (215) 322-6358.

NEW OLS-1 DISCOUNT 20-25% (803) 781-4638 6-8 pm EST.

THE SOUND THEATRE Is Total Sound Television

TST totally transforms the experience of television to create a depth and dimension of sound that is just like the novies in your own home. Concerts, live action and movies come alive with drama and sound effects you otherwise miss every time you turn on your TV. Don't waste your valuable stereo investment. If you own a TV and stereo, you can't afford not to own a TST. Guaranteed for 10 years against failure of any kind. Mail check or money order for \$13.95 to: MUSIC TREE, 616 Regester Ave., Balto., MD 21212. (MD residents, add 5%.)

AUDIO DEN LTD.

Long Island's finest audio dealer is proud to announce the addition of

AUDIO RESEARCH SYSTEM THRESHOLD ELECTRONICS ACOUSTAT X LOUDSPEAKERS VERION TABLES SAEC & DYNAVECTOR TONEARMS EMT CARTRIDGES GALE RECOROS

To the already fine lines of Bravura, D8 Systems, Rappaport, Rogers, Quatre, Infinity, Yamaha, CM, Nakamichi, Fulton (60, 80, 100 in stock), Dahlquist, RTR, Polk, Avid, Magneplanar, Quad. (ESL and electronics) Lux, Onkyo, B&O, Revox, Crown, Sonus, Grado Signature, Denon, Grade Formula Four and Sheffield Labs, FREE INSTALLATIONS IN N.Y. AREA, NO CHARGE FOR SHIPPING.

AUDID DEN LTD.

1320-34 Stony Brook Road Stony Brook, New York 11790 516-751-3350

TO CENTRAL ILLINOIS

Audio Ltd. is bringing the finest in components including IMF Micro-Acoustics KEF Quad Promethean Sonex Grace Thorens Quatre Allison Cizek Ariston Rogers BBC SME DB Systems and more. 115 N. Walnut. Champaign 61820. 217-359-3774.

THE KENWOOD PURIST Series solves the interface problems which have limited amp/preamp/speaker performance. Hear what the raving's about—exclusively at Barclay Recording & Electronics, 233 East Lancaster, Wynnewood, PA 19096 215-667-3048

Professional HI-FI Home Study Course—Instructors include Len Feldman, Julian Hirsch, Larry Klein, and Larry Zide. Send \$2.00. for full color AUDIO PRIMER and information on joining (SAC) Society Audio Consultants, Dept. A, 49 East 34th St., New York, N.Y. 10016.

SITUATION WANTED

MUSICIAN—ENGINEER SEEKS POSITION RELATING TO MUSIC. BSE, MSE in ChE (music minor) from lvy League school; currently employed as a computer analyst for major oil corporation. (201) 474-5559

TAPE RECORDINGS

THRILLING LIVE OPERA TAPES. PERFORMANCES SINCE 1930'S. Incredible variety. Reel, cassette. Magnificent Free catalogue. Live Opera, Box 3141 Steinway Station, L.I.C. N.Y. 11103.

RECORDS

RECORD PRESSING. Custom album jacket design, printing. Tapes, 45s. From your tape to finished product. Deal direct. NASHVILLE ALBUM PRESSING, 617 7th Ave. S., Nashville, TN 37203. (615):256-0121

BY-THE-SEA RECORDS makes two audiophile records available direct to the purist at a savings. Both records utilize a CCIR Stellavox, 2 Bruel and Kjaer Mic's, no EQ, mixing, limiting or enhancement. Available at \$7.00 each (FL residents ad 4%) plus 25' shipping:

AR3103 MIAMI CHAMBER TRIO (Classical)
AR4104 JOE ROLAND'S BAYSHORE OUARTET (Jazz)
Dealer inquires welcome. BTSR, INC., P.O. Box 69-3368, Miami, Fl. 33169

FOR DISC JOCKEYS ONLY. European & Canadian imported records. Retail & wholesale. (Disco only.) Call Mike Pabone, PRO SOUND ASSOCIATES, Toll free (800) 221-3235 or (212) 747-0600, 44 Trinity Place, New York, NY 10006.

RECORDS

FREE SOUNDTRACKS & CASTS CATALOG! Personalities! ST/OC Valuebook: \$4, BTSA 711 W. 17th G-1 Costa Mesa, CA 92627

"RECORD JACKETS. Replace old, torn, LP jackets with clean, glossy, pure white or black jackets. Plastic lined inner sleeves, 78 sleeves, opera boxes. Free catalog. CABCO A6, Box 8212, Columbus. Ohio 43201."

SEARCHING? LP's! DISContinued Records, 216 North Rose, Burbank, CA 91505.

SOUNDTRACKS—JAZZ—POP. Vincent, Box 5202, Long Island City, NY 11105.

SERGE CHALOFF! HAWK! BILLIE! BIRD! BUD! PRES! If albums by these great jazz artists turn you on, write for free catalogs to CHARISMA, Box 455, Adelaide P.O., Toronto, Canada M5C 1J6.

Have two rare collector's items, desire to contact someone to press on private label. RECOROS, Box 861. C/O Audio

INSTRUCTION & EDUCATION

TRS-80 users group—join now—monthly newsletter—\$17.00 first year. MARSH, 621 13th S., Onalaska, WI 54650.

EXTERNAL DEGREES. CULA, 1111 Wilshire, L.A., CA 90017.

BECOME A DJ! Learn how to receive free records, tapes, get an FCC broadcast license, start your own station. Free details. "Broadcasting" Box 5516-N6, Walnut Creek, CA 94596.

CLASSES IN MUSIC RECORDING. Record Production, publishing, disc mastering, film recording. Taught by famous engineers and producers. Held in 16/24 track recording studios. Contact: University of Sound Arts, 1508 Crossroads of the World, Hollywood, CA 90028. (213) 467-5256.

INTENSIVE SUMMER WORKSHOPS in Recording Techniques, Electronics, Electronic Music, Jazz Improvisation, Instrumental Master Classes. Write Frank Stachow, Lebanon Valley College, Annville, PA 17003.



If faithful musical reproduction is what you're after; and not the seductive deceptions of musical phantoms, then take a trip to Newport.

KIRKSAETER
LUXMAN
I.M. FRIED
DB SYSTEMS
ARISTAN
DAHLQUIST
DECCA
HARMAN KARDON
ORTOFON
SOUND CONCEPTS
AKG
SATIN

KEF CONNOISSEUR RTR KEITH MONKS SUPEX

GRACE

DARLOUST SUFEX
DECCA JVC
HARMAN KARDON GRADO
ORTOFON AVID
SOUND CONCEPTS STAX
AKG BREUER DYNAMIC
SATIN FUJI

Definitive Systems
FINE STEREO & AUDIO COMPONENTS

26 Memorial Blvd West, Newport, RI 02840

MUSIC BY THE SEA

(& some new mdse)

McIntosch 2205 Amp \$895 JBL L-212 System \$1150 Acustat X Spkr System \$1395 Lux 35-III Preamp \$475 \$475 Lux C-1000 Preamp \$595 Lux 4000 Pwr Amp \$995 Lux 3045 Pwr Amp \$325

Items subject to prior sale. Phone or write for individual details

USIOM SIEREO 1391 S. Hamilton Rd. Columbus OH 43227 614/235-7575

AMPEX 440-2, 445-4 (212) 796-8580 (evenings)

WANTED TO **BUY OR TRADE**

INFINITY 2000A LOUD SPEAKERS WANTED. GOOD PRICE. WRITE TO: PER MORTEN JOSEFSON, OSTSKOGEN TERR. 11, 3470 SLEMMESTAD, NORWAY.

TO ALL MUSIC mfg. companies: Wanted to buy any type of musical instruments, drum, horns, stereos, synthesizers, etc. etc., etc. at manufacturers cost. Send information. Gary Lewis Wholesale Co., 1813 Norwood, Toledo, Ohio 43607.

WANTED: Leak TL50 any condition, D. Lester, 5944 Marden Lane, Oakland, CA 94611 (415) 399-2294

MARANTZ 7C, 9. State price, condition, phone J. Fong, 1238 Green St., San Francisco, CA 94010.

OPEN REEL, pre-recorded tapes. Rock, folk, jazz, classical, stereo, quad. Ray, 2282 Woodward, Lakewood, Ohio 44107

150

CASH FOR your unwanted LPs & reel to reel tapes. Records, Box 323, Hillburn, New York 10931

WANTED-ELTRO PITCH AND TEMPO CHANGER or similar machine. Consider in any condition for parts. Easton, Hoffmeister, NY 13353

MARANTZ 7C, 9, 8B, 1, 2, 6. McIntosh C22, MC275. State price, cond., phone. P.O. Box 962, Hollywood, CA 90028. Call (213) 851-1107.

WANTED-LAFAYETTE FACTORY SEALED HI FI KITS or wired units of the 50's and 60's, used KT 100 AM-FM tuner. Top \$ for these, King C. Harrison, 4575 Willow Hills, Cincinnati, OH 45243.

MARANTZ MODEL 15 OR 16 power amplifier. Jerry Fortner, 2452 N. Grant Ave., Springfield, Missouri 65803

WANTED -RABCO SL8(E) (814) 238-6057, P.O. Box 407, Lemont, PA 16851



Large consignment listings ointments available any evening

TAKE 5 AUDIO 32 ELM ST. NEW HAVEN, CT. 06510

SERVICES

CUSTOM RECORDING SERVICE, Tapes, discs, and cassettes. Stereo and mono. Live and copies. Editing. Masters and pressings. High quality at reasonable rates. Joseph Giovanelli, Audio-Tech Laboratories, 2819 Newkirk Ave., Brooklyn, N.Y. IN9-7134.

NASHVILLE RECORD PRODUCTIONS WILL PRESS HIGH QUALITY PURE VINYL RECORDS FROM YOUR TAPES. SEND FOR SAMPLE RECORD AND PRICE LIST. ALSO FINEST DISC MASTERING. 469 Chestnut St., NASHVILLE TENNESSEE 37203

MOVING COIL CARTRIDGES RETIPPED, \$35.00 Elliptical or Shibata. Diafix, Box 762, Hightstown, N.J. 08520.

YOUR MAIL-ORDER TAPE SPECIALIST IN WASH, D.C. SAME DAY SHIPMENT-DISCOUNT PRICES-BASE, SCOTCH, MAXELL, TDK & CAPITOL. FREE PRICE LIST. SAXITONE TAPE SALES, 1776 COL-UMBIA RD, N.W., WASH, D.C. 20009

SPEAKERS

SURPLUS SPEAKER CARINETS

FINISHED & READY FOR YOUR DRIVERS Send for your FREE pictured literature to America's largest surplus cabinet dealer

> OHIO MERCHANDISE 2825 S. MAIN ST., AKRON, OHIO-44319

SAVE 50% build your own speaker system. Write MC GFF RADIO ELECTRONICS, 1901 McGee Street, Kansas City, Missouri 64108

HIGH FIDELITY SPEAKERS REPAIRED

AMPRITE SPEAKERS SERVICE 655 Sixth Avenue, New York, N.Y. 10010 212-CH3-4812

BUSINESS OPPORTUNITIES

\$25.00 DAILY POSSIBLE . . . Home addressing! ELITE, Box 715-AU, Lynbrook, New York 11563.

\$1000 MONTHLY POSSIBLE! Mailing commission circulars. IN-COME, Box 721-AU, Lynbrook, New York 11563.

CABLE FM BROADCAST STATION. Unique no investment/experience business makes money! Others work for you. Free details: "CAFM". Box 5516-N6. Walnut Creek. CA 94596.

HIGH FIDELITY

UNZOO obfuscation of salon audio. STATE-OF-ART: ADS. BOSE. YAMAHA, 8&O, McINTOSH, KLIPSCH, AUDIOPULSE, SAE, THRESHOLD, ROGERS, KEF, DAHLQUIST, ANALOG, BRYSTON, OTHERS AT LOWEST DISCOUNTS. Professional Audio Engineers available for FREE. no b.s. Advice Information. (Send \$1.00 for priority mail, postage, literature.) Trade-Ins. GOLDEN EAR AUDIO-ELECTRONICS. Specific quotes: G.E.A.-E., P.O.B. 296, Idaho Springs, Colorado, 80452. (303) 582-5200, 9:00A.M. - 9:00P.M. (M.S.T.)

TAPE & TAPE RECORDERS

PREMIUM BLANK CASSETTES, custom loaded, Scotch 8210, Agfa 69, MM TM-100. Three C-60 samples, specs, quantity price list \$3.50. MFP Audio, 4700 Overwood Circle, 8'ham, AL 35222.

MAXELL TAPE-8 rolls. Brand new UD 35-180. \$80. (404) 633-3822 evenings.

LOWEST PRICES ON MAXELL, BASF, TOK, FUJI TAPES!!! Send SASE for free catalog. All new, guaranteed!!! Audio Unlimited, 401 Reynolds Circle #2-C, San Jose, CA 95112. (408) 251-8776.

SAVE \$\$\$ ON BLANK CASSETTES-First line state-of-the-art quaranteed performance. Simple ordering. No minimum, Fast free shipping. Sample C-46, \$1.00. Larksong, Box 641, Point Arena, CA 94568

TAPE & TAPE RECORDERS

BLANK TAPE SALE MAXELL RECORDING TAPE

WE ARE PROUD TO CARRY THE COMPLETE QUALITY LINE OF MAXELL PRODUCTS.

TDK SA-C60 TDK SA-C90 \$2.07 Scotch Master | C-90.
 TDK SA-C90
 2.95
 Scotch Master II or III C-90
 3.24

 TDK AD-C90
 2.39
 BASF Studio or CR0² C-90
 2.69

 Discwasher System
 13.50
 BASF Prof. II or III C-90
 3.09
 Minimum order 12 pieces. All tapes can be assorted. PA add sales tax. Shipping \$2.50 per order. Or write for complete catalog. (412) 287-5595.

TAPE WORLD, 220 Spring St., Butler, PA 16001

OPEN REEL TAPES. 71/2 ips, Dolbyized releases from RCA, London, DG, Warner and other's. Airline tapes and quad. Catalog \$1 refunded on first order. THE REEL SOCIETY, 8125-A Lankershim Rivd. N. Holfywood, CA 91605

EVERYTHING ON OPEN REEL! Classical. Popular. Dolby Quadraphonic. Latest releases. For "Reel News," send \$1,00. Barclay-Crocker, Room 857 A. 11 Broadway, New York 10004.

STATE OF THE ART CASSETTE Recordings. Quartely cassette magazine. Free brochure. Audio Art, P.O. Box 2961, St. Petersburg, FL 33731

TOK, MAXELL, MEMOREX, BASF, cassettes, reels 8-tracks. Lowest prices. New, Guaranteed, FREE CATALOG S & S Audio, P.O. Box 56039 Harwood Hts., IL 60656

RECORDING TAPE—OUTSTANDING VALUES

CASSETTES-8-TRACKS-OPEN REEL-ACCESSORIES. New, Fully Guaranteed. FREE CATALOG. Write: MAGNE HOUSE 2015-17th Street, San Francisco, CA 94103

DI DIES TAPES ON OPEN REEL TAPE. Book of Boll songs by their year of release. Over 100 songs per year. Free brochure. Rock N Reel Rental, Dept. C. 4 Prescott Ave., Dix Hills, NY 11746

STEREO & QUADRAPHONIC OPEN REEL TAPES. Popular Classical, Jazz. Lowest prices. Catalog \$1.00 (refundable). Real Sound, P. O. Box 71A, Shillington, PA 19607

CASSETTES & REEL TAPES, lowest prices, name brands, also custom loaded w/TDK or SCOTCH. Super mastering cassettes in computer shells. FREE literature. STANFORD INTERNATIONAL. Box 609A, San Carlos, CA 94070.

SCOTCH RECORDING TAPE, lowest prices TAPE CENTER Box 43058 Washington, D.C. 20012. USA, APO, FPO

CUSTOMIZED TAPES, Jazz, Big-Band. Select standard tracks or available artists. Free catalog 80 minute reel cassette or 8 track, \$8.00 Tapes Unlimited, Box 163, Portsmouth, R.f. 02871

REVOX A-77 (1104 or 1304) AT LOW, LOW PRICE \$695. Brand new batch just received in manufacturers sealed cartons. manufacturers warranty. It's a steal. Other models available including a few reworked but top performance A-700's at \$1350. Write for full listing or make checks or money order (\$695 & \$15 freight & handling A-77. NY residents add appropriate sales tax) payable to Entertainment Sound Services, Inc., 78 North Franklin St., Hempstead, NY 11550 (516) 538-2220.

LIHER TAPE RECORDER AND AKE MICROPHONE Parts accessories and service. We have moved to larger facilities. Write for a free Catalogue. Martel Electronics Sales, Inc., 970-A E. Orangethorpe Avenue, Anaheim, CA 92801

MXR's 10 Band equalizer, Dynamic processor, Compander, Discwasher products. Maxell tape discounted, N.A.B. AUDIO, Box 7, Ottawa, JL 61350.

TAPE HEAD REFINISHING-Precision method restores full frequency response, \$15.00 ea. One day service. E. Maher, 5 Evans Place, Orinda, CA 94563.

CLASSICAL CASSETTES. Stereo-Dolby. FREE Catalog. Quality guaranteed. Credit cards accepted. EKR Classics, GPO Box 1977 AD, New York, NY 10001

AUDIO • June 1978

TAPE & TAPE RECORDERS

SERIOUS MINDED AMATEUR MUSIC RECORDISTS who want their hobby to be profitable, your future can be assured in newly developing lucrative market. Send \$2.00 for a cassette tape outling details. SOUND TRACK, P.O. Box 100, Mechanicsville, VA 23111.

OVER 350 discontinued popular open reels. Send 25¢ & SSAE for list. West Coast Tape Sales, Box 4323, Modesto, CA 95352.

CASSETTES CONTAINING TOP BRAND NAME TAPE of the finest quality, produced for studio recording and duplication, at lowest prices. These cassettes are loaded with Scotch 3M high density, low noise tape; are in screwed shells and are supplied with Norelco boxes and blank labels. For ten: C-60 \$18.00, C-90 \$22.00, C-120 \$28.00. Mail your order to: EASTERN AUDIO RECORDING, P.O. Box 173, North Marshfield, MA 02059.

DISC RECORDING—CASSETTE DUPLICATION

For discriminating artists, collectors, using your quality records, cassettes or open reel material only. With your blank cassette \$2.50, ours \$3.50. Discs, 7 * 45 or 33 % \$10.00, 12 * LP \$18.00, two sides, shipping included. Send complete Information for disc label. All material returned. Professional equipment, quality guaranteed. AUDAK/200 N. Taylor, Kirkwood, MO 63122. (314) 822-2581.

RECORDING

\$595 * * * * * * * \$595

Complete recording session. With our recording staff band of five professional musicians, modern studios, backup singers, producer, pressing 1000 records on well-established label. With credit plan available to everyone, only \$595.

THAT RECORDING PLACE P.O. Box 11032-BH Memphis, Tenn. 38111

RECORDING STUDIO ENGINEER CAREER? Or movie scoring, Degree Unnecessary. Send two 13¢ stamps to Attainment Research. Box 45333-AU, Dallas, Tx. 75245

Percussion recording of superior quality. Write Percussion, Dept A. P.O. Box 88, Palisades Park, N.J. 07650.

REVDX MODIFICATION, variable pitch for A-77, In-Sync for A-77 or A-700, Programmer for A-77, Rack Mounts, Slow Speed 1%, Full Track, Auto Rewind, High Speed 15 IPS for A-77. Slidematic for A-77. Machines available with or without mods at low cost (A-77 from \$695). All mods professionally performed by Revox trained technicians. ENTERTAINMENT SOUND SERVICES, INC., 78 N. Franklin St., Hempstead, NY 11550 (516) 538-2220.

MINI-STUDIO PACKAGE SYSTEMS FROM \$2599. Using Pro-Recording equipment from Revox, Otari, Lamb Labs, Trident, Beyer. Write for full details of offers to ENTERTAINMENT SOUND SERVICES, INC., 78 N. Franklin St., Hempstead, NY 11550. (516) 538-2220.

PLANS & KITS

LINEAR AMPLIFIER amateur 2—30 MHz, 100 watt solid state. FREQUENCY COUNTER, 300 MHz, portable/mobile, .4*-7 digit desplay, memory. Splatter free VOX- COMPRESSOR modulation booster. OMNIPOLARIZED BASE ANTENNA. Complete plans \$3.00 each, any 3/\$750, all/\$10.00. Free catalog. PANAXIS Productions, Box 5516-N6, Walnut Creek, CA 94596.

TAPE-SLIDE SYNCHRONIZER, multiprojector lap-dissolve plans, \$5.50. With mixer, compressor, preamp schematics, \$8.50. The Millers, 1896 Maywood, S. Euclid, OH 44121.

STEREO FURNITURE. Versatile, modular design for your components & storage. Accommodates receivers, tape decks, turntables, albums, etc. Designed for concealed wiring and easy component hook-up. Send \$3.95 for detailed plans and illustrated idea booklet. Design-1t. P.O. Box 6861, Oriando, FL 32853.

"For the Sake of Music and Our Demanding Love of it."

Sorry for the delay. We have changed our format hard bound $8\frac{1}{2} \times 11 - 2$ issues for \$20.75-150 pgs each. For '79 4 issues for \$35. Test Reports, Photos, Record & Book Reviews. *The Forum* a sounding board of readers views. To personalize your copy we will Gold Emboss your name on the cover for \$1 per issue extra.

State of the Art a forum of Audio Views

The magazine that you will treat as a piece of equipment.

Dealers Enquiries Welcome

3871 Piedmont Ave., Oakland, CA. 94611



MUSICAL INSTRUMENTS

UP TD 60% DISCOUNT. Name brand instruments. Catalog Freeport Music, 114R Mahan St., W. Babylon, N.Y. 11704.

RADIO PROGRAMS

AUDIOPHILE OLD RADIO. TRANSCRIPTIONS (many classical); sleeves, cartridges and stylii for transcriptions and 78's. SASE. Audio Lab, 414 Assembly Drive, Bolingbrook, IL 60439.

RENT RADIO SHOWS: Make your own copies or just listen. Great way to build your collection reasonably. Catalog \$1 refundable. OTR Rental, Box 1146, Livermore, Ca. 94550

YESTERDAYS RADIO ON TAPE. Reels-Cassettes, Quality Sound, Reliable Service. Catalog \$1.00 refundable with first order. ADVENTURES, Box 4822-A, Inglewood, California 90302.

1930-1962 RADIO PROGRAMS. Beats television!! Tapes, \$1.00 hour! Established esteemed dealer, informative 200 page catalog \$1.25. Cassette samples \$2.00. AM Treasures, Box 192AU, Babylon, N.Y. 11702

CATALDGS. Broadcasts, soundtracks. Personalities of Thirties Forties. Box 225, New York, N. Y. 10028

WHILE YOU WERE LOOKING for out-of-print records, you should've been looking for us. DISContinued, 444 S. Victory Blvd., Burbank, Ca. 91502

\$HOW ALBUMS—Rare Out of Print LP's, 64 page list \$1.00. Bakers Wife cast LP \$9.95. Broadway/Hollywood Recordings, Georgetown. Conn. 06829.

VINTAGE RADID: Lowest rates, post free, traders welcome, shows for comics, etc. SIGNALS, 8ox 5063, Station E, Edmonton, Alta., Canada.

NATIONAL RADIO TRADER quarterly publication for old radio hobbyists. Sample issue \$2.00 Box 1147A Mount Vernon, Washington

RADIO SHOWS—UNAVAILABLE ELSEWHERE, send \$1.00 for catalog to CASSETTES ONLY, BOX 20A, HAWTHORNE, CA 90250.

DIRECT TO DISC RECORDINGS: All labels including Sheffield, Crystal Clear, M&K, Umbrella. Send \$1.00 for catalog. Disconnection, 4201 Jetton Ave., Tampa, FL 33609.

GOLDEN AGE RADIO. Your best source for radio, tapes—reels or cassettes. Box 25215-DA, Portland, OR 97225.

SOUNDTRACKS

RECORD GRAB BAG. Thousands of top quality 1977 album releases just waiting to be grabbed. All records guaranteed new and in perfect condition. 5 different records only \$7.00 or 10 different records for an incredibly low \$13.00. Valie Enterprises, Box 21-B, Hollywood, CA. 90028

JAZZ, ROCK, CLASSICAL Big Band LP's Tapes, Current Imports, Cutouts Catalogs \$1, NERT, Box 268-A, Lawrence Mass. 01842.

SOUNDTRACKS—Large catalog 25¢. STAR-181, \cdot Box 7, Quarryville, PA 17566

HELP WANTED

OVERSEAS JOBS—Now hiring all Occupations. High pay. Transportation. Computerized Reports, \$2.00. TRANSWORLD, International Airport, Box 90802-K, Los Angeles 90009.

AUSTRALIA—NEW ZEALAND WANT YOU!! 50,000 Jobs! Report \$2.00 Austco. Box 8489-K. Long Beach, CA 90808.

ENGINEER/WRITER

Hi-Fidelity equipment manufacturer needs person capable of analyzing state-of-the-art hi-fi circuitry from schematic diagrams, and writing in-depth theory-of-operation about same. Educational background unimportant, ability and knowledge of audio circuitry are. Design experience on commercial hi-fi products desireable. Annual salary \$18,000.

Send resume to: Michael Salvati SONY CORPORATION OF AMERICA 47-47 Van Dam Street Long Island City. New York 11101

SITUATION WANTED

Musician-Engineer seeks position involving work in both fields. B.S.E., M.Mus. degrees. Music, teaching, location recording experience. PO Box 220, St. Clair MI 48079.

AUDIOPHILE SEEKS POSITION IN AUDIO/COMMERCIAL sound field. College grad, 3 yrs. exp. w/disco systems. N.Y.C. or L.I. area. Call (516) 264-3616

CANADIAN DEALER looking for American trade connections willing to work on cost plus basis (for cash quantity purchases) on closeouts, deals and regular stock. Interested JBL, Shure, Audio Technica, BASF, TDK, Scotch, Watts, Marantz, Harmon Kardon, etc., Replies held confidential. Write: ELECTRONICS, Box 762. Plattsburgh, N.Y. 12901.

MISCELLANEOUS

16MM FILMS Free list, Urbanski-A, 8142 S. Kenneth, Chicago, IL 60652.



0

Ultimately

Marantz goes beyond THD to lower TIM (transient intermodulation distortion).

Because TIM doesn't show up on conventional amplifier testing equipment, most manufacturers and their engineers aren't even aware that it exists in their amplifiers. Even if they were, they probably wouldn't know what to do about it.

But because Marantz builds for the music and not just the specs we know how destructive TIM can be to pure sound reproduction. And we've developed a revolutionary new circuit design to eliminate it.

The reduction of TIM can be the single most important element in making an amplifier sound better. For instance, two amplifiers with identical total harmonic distortion (THD) specifications should sound the same when compared... but the one with low TIM will sound audibly better! That's because TIM adds an unnatural harshness to the music. It's not only detrimental to pure sound reproduction, but it can have an emotional effect that you experience as "listening fatigue"

(sine and square

waves mixed)

TIM is caused by an improper design of "negative feedback circuitry," by other manufacturers. Every modern amplifier uses it to lower THD.

But excessive negative feedback coupled with an insufficient slew rate* can lead to gross internal overloads under the constantly

changing transient and sound levels of music. That distortion is TIM.

The gentle slopes of continuous sine wave test signals normally used to test an amplifier simply cannot detect TIM distortion. It requires the type of extremely sophisticated spectrum analysis equipment developed by the space industry to analyze radio frequencies.

Our answer to TIM is a circuit design that ensures the widest bandwidth and the lowest obtain-

able THD before negative feedback is applied. The Marantz 170DC Stereo Power Amplifier (the 1152DC, 1180DC and 1122DC also use this circuitry), for instance, needs only 1/100th (-40 dB) the amount of negative feedback commonly required by other amplifiers to yield the

Spectral analysis demonstrates that Marantz conquers TIM distortion. Marantz 1180 DC's output output. Note the added is identical to the input test signal.

same low total harmonic distortion figures.

Incredibly, Marantz amplifiers with low TIM design can deliver flat frequency response from 0 Hz to 20 kHz without the use of negative feedback. And this same circuit design provides the optimum slew rate for minimum TIM and maximum reliability.

Result: Marantz reduces TIM to an inaudible level, which means you get clear, clean sound from all your records and tapes. Think of Marantz with low TIM as a window to the original performance.

If you truly want the best reproduction of musical

sound available anywhere—and are willing to spend a little more to get it—then go for it. Go for Marantz.



distortion products.

*The maximum change of voltage per unit time. © 1978 Marantz Co., Inc., a subsidiary of Superscope, Inc., 20525 Nordhoff St., Chatsworth, CA 91311. Prices and models subject to change without notice. Your Marantz dealer has the full line of Marantz amplifiers. Look for him in the Yellow Pages.

It's Marantz. Go For It.



How to get a three-motor, direct-drive, isolated-loop deck. And save \$5,500.



"Ingenuity of design can be fascinating for its own sake, but when it results in a product of demonstrable excellence, as with this tape recorder, one can anly application..."

The review is from Modern Recording. The tape deck is Technics RS-1500US. And the ingenuity of design that Modern Recording and Audio have praised in recent issues is Technics' advanced "Isolated Lapp' tape transport with a quartz-locked, phase-control, direct-drive appstan.

By isolating the tape from external naturals, Technics has minimized tape tension to an unprecedented 80 gms. Eliminating virtually all signal dropout. While reducing modulation and wow and flutter to a point where convent oncl laboratory measurement is seriously challenged. A considerable achievement when you realize Technics RS-1500US spriced substantially below its professional counterpart. \$5,500 below.

Electronically, too, Technics has provided the ultimate in professional control and performance. A separate microphone amplifier. Record amplifier. Mixing amplifier. And three-way bias/equalization. While IC full-logic function controls permit absolute freedom in switching modes.

Compare specifications and prices. Then you'll realize there's no comparison. TRACK SYSTEM: 2-track, 2-channel recording, playback and erase. 4-track, 2-channel playback. FREQ RESPONSE: 30-30,000Hz, ± 3dB (-10dB rec leve) at 15ips. WCW & FLUTTER: 0.018% WRMS at 15ips. S/N RATIO: 50dB (NAB weighted) at 15ips. SEPARATION: Greater than 50dB. RISE TIME: 0.7 secs. SPEED DEVIATION: ± 0.1% with 1.0 or 1.5mil tape at 15 ps. SPEED FLUCTLATION: 0.05% with 1.0 or 1.5mil tape at 15ips. FITCH CONTROL: ± 6%. SUGGESTED RETAIL PRICE: \$1,500*

Technics RS-1500US. A rare combination of audio technology. A new standard of audio excellence.

*Technics recommended price, but actual retail brice will be set by dealers.

Technics Professional Series

Enter No. 30 on Feader Service Card