JUNE 1984 • \$1.75

SPEAKER IMPEDANCE: MORE COMPLEX THAN ONE NUMBER

FM 8751 MHz

CARVER

CARVER RECEIVER REMARKABLE ACHIEVEMENT

MATT POLK:

EAKERS

ESEARCH

) SP-10

270301

ONLY NEC OFFERS THE BEST OF BOTH FORMATS.

Whether you're watching the movie that won the Academy Award's "Best Picture" or want to make your own video movie with the best picture possible, NEC has the video cassette recorder that's exactly right for you.

Now, you've probably heard pretty convincing arguments for the superiority of VHS



THE NEC VC-N833EU VHS VIDEO CASSETTE RECORDER. Add Dolby stereo to a high performance fourhead, CATV-ready VCR and double your recording pleasure.

THE NEC VC-N895EU VHS HI-FI VCR. This state-of-the-art VCR's features include true hi-fi audio; a 139 channel, CATV-ready PLL Quartz tuner; 14 day, 8 event programmable timer; 4 heads for clear special effects; stereo recording and playback with Dolby Noise Reduction; segment recording; variable speed control; automatic editing system; picture sharpness control; electronic tape counter and full function infrared wireless remote control.

Li P

versus Beta and vice versa. That's because each format has its respective strengths.

While VHS decks play longer, which saves tape costs; Beta cassettes are smaller and more portable, making possible home video equipment such as the integrated NEC Video Camera/ Recorder BetaMovie.



THE NEC BM-11EU BETAMOVIE. NEC put it all together with an integrated Color Video Camera/Video Cassette Recorder that only weighs 5.5 lbs. including its battery.



THE NEC VC-N40EU BETA SLIMLINE VIDEO CASSETTE RECORDER. Whatever the recording speed, it produces the best possible VCR picture available. This is why NEC became the only VCR

manufacturer to offer both formats under its own name in the United

States. This includes the very finest Beta and VHS models in each category.

Suddenly, the answer to the question "Which VCR is best?" becomes very simple. NEC.





electronic tape counter and full function intrared wireless remote control.

Audio

JUNE 1984

VOL. 68, NO. 6



FEATURES				
POLK'S SDA SPEAKERS: DESIGNED-IN STEREO SPEAKER IMPEDANCE:	Matthew Polk	32		
MORE COMPLEX THAN ONE NUMBER AT LAST-STEREO TV	Richard C. Heyser Leonard Feldman	42 47		
EQUIPMENT PROFILES				
THE CARVER RECEIVER SHERWOOD S-2680CP RECEIVER MICRO SEIKI CD-M1	Leonard Feldman			
COMPACT DISC PLAYER	Leonard Feldman	70		
COMPACT DISC PLAYER AUDIO RESEARCH SP-10 PREAMP	Leonard Feldman	76		
AND D-70 AMP AURICLE: INNOVATIVE	Bascom H. King	84		
TECHNIQUES ITC-1 SPEAKER	Anthony H. Cordesman	97		

MUS		REV	'IEV	VS
-----	--	-----	------	----

COMPACT DISCS ROCK/POP RECORDINGS CLASSICAL RECORDINGS	Michael Tearson,100Jon & Sally Tiven112Edward Tatnall Canby116			
DEPARTMENTS				
TAPE GUIDE AUDIOCLINIC AUDIO ETC SPECTRUM ROADSIGNS BEHIND THE SCENES DIGITAL DOMAIN	Herman Burstein6Joseph Giovanelli8Edward Tatnall Canby12Ivan Berger18Ivan Berger23Bert Whyte25Ken Pohlmann29			
The Cover Equipment: The Carver Receiv The Cover Photographer: Carl Zapp. Audio Publishing, Editorial and Advertising 1515 Broadway, New York, N.Y. 10036.				


Subscription Inquiries, (800) 525-9511; in Colorado (303) 447-9330.



See page 84.







See page 29.

HEAR ALL OF THE MUSIC AND NONE OF THE TA



THE WORLD'S QUIETEST TAPE

BASE

If you won't settle for anything less than pure music, accept nothing less than BASF Pure Chrome audio tape. Unlike ferric oxide tapes, BASF Pure Chrome is made of perfectly shaped chromium dioxide particles. And the exclusive Chrome formulation delivers the lowest background noise of any tape in the world, as well as outstanding sensitivity in the critical high frequency range. And this extraordinary tape is designed especially for the Type II Chrome Bias position. So make sure you're hearing all of the

make sure you're hearing all of the music and none of the tape. Make the switch today to the world's quietest tape. BASF Chrome.



pro II chrome

Studio For Sale



\$495.00* Brand New

Here's the most compact, most affordable 4-track studio package you can buy. The X-15 multitrack cassette recorder with built-in mixer has every essential feature you need to get your music on tape.

Record basic tracks, overdub, ping-pong, punch in and out, overdub again, then mixdown. In fact, you have all the basic studio techniques without the studio prices.

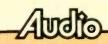
Plus, you have real portability. The X-15 operates on batteries so it goes where the music is.

Use it as a Hi-Fi cassette deck, too. The first two tracks are standard stereo format and will play on any home, portable or car stereo.

Discover the advantages of owning your own studio at your local Fostex Dealer. For less than \$500.00 how can you afford not to?



Fostex Corporation of America 15431 Blackburn Avenue, Norwalk, CA 90050 (213) 921-1112 *Suggested Retail Price, batteries included.



Eugene Pitts III Editor

Art Director: Cathy Cacchione Assistant Art Director: Linda Zerella

Technical Editor: Ivan Berger Managing Editor: Kay Blumenthal Assistant Editor: Andrea Lynne Hecker

Associate Editors: Edward Tatnall Canby, Bert Whyte, B. V. Pisha Senior Editors: Leonard Feldman, Richard C. Heyser, Howard A. Roberson Editor-At-Large: David Lander

Contributing Editors/Artist:

Herman Burstein, Ted Costa, John Diliberto, John M. Eargle, Joseph Giovanelli, Bascom H. King, Edward M. Long, C. G. McProud, Jon Sank, Donald Spoto, Michael Tearson, Jon & Sally Tiven, Paulette Weiss

General Manager: Mary Anne Holley Production Manager: Elaine S. Geiger Production Assistant: Patti Burns Asst. to the Publisher: Ruth M. Linehan

> Roman Beyer Publisher

ADVERTISING

Advertising Director: Stephen Goldberg (212) 719-6335 Eastern Ad Manager: Stephen W. Witthoft (212) 719-6337 Account Managers: Susan L. Newkirk (212) 719-6346 Lesa Rader (212) 719-6331

Western Ad Manager: William J. Curtis Account Manager: Steve Moser (213) 827-8655

Classified Ad Manager: Laura J. LoVecchio (212) 719-6338

OPERATIONS

Circulation Director: Joseph M. A. Furgiuele Marketing Services Director: Glenda Bradshaw Production Director: David Rose

CBS MAGAZINES

President: Peter G. Diamandis Sr. V.P.: George H. Allen V.P., Finance & Admin.: Robert J. Granata V.P., Circulation: Robert F. Spillane V.P., Mfg. & Distribution: Murray Romer

Thomas O. Ryder Senior Vice President

AUDIO (ISSN 0004-752X, Dewey Decimal Number 621.381 or 778.5) is published monthly by CBS MagazInes, A Division of CBS Inc., at 1515 Broadway, New York, N.Y. 10036. Printed in U.S.A. at Nashville, Tenn. Distributed by CBS Magazine Marketing, Second class postage paid at New York, N.Y. 10001 and additional mailing offices. Subscriptions in the U.S., \$15.94 for one year, \$27.94 for two years, \$37.94 for three years; other countries, add \$6.00 per year.

AUDIO is a registered trademark of CBS Inc. ©1984, CBS Magazines, A Division of CBS Inc. All rights reserved.

Editorial contributions are welcomed but should be accompanied by return postage. Submissions will be handled with reasonable care, but the Editor assumes no responsibility for safety or return of manuscripts, photographs, or artwork. The Publisher, in his sole discretion, reserves the right to reject any ad copy he deems inappropriate.

AUDIO Publishing, Editorial and Advertising Production offices, 1515 Broadway, New York, N.Y. 10036. Subscription offices, P.O. Box 5318, 1255 Portland Place, Boulder, Colo. 80322; (800) 525-9511, (303) 447-9330 in Colorado. Postmaster: Send change of address to P.O. Box 5316, 1255 Portland Place, Boulder, Colo. 80322.



ONE HUNDRED PERCENT COMPUTERIZED

DUAL DIGITAL VOLUME AND BALANCE CONTFOL

DIGITAL TONE MEMORIES

SEQUENTIAL AUDIO MUTING BETWEEN SOURCES

COMPACT AUDIO DISC INPUT

The R102 is the future ... All others will follow



SCIENTIFIC AUDIO ELECTRONICS, INC.

For your color brochure send to: Scientific Audio Electronics, Inc., P.O. Box 60271, Terminal Annex, Los Angeles, CA 90060

audio talk from audio technica.

Number 4 in a Series

<mark>Sophisticate</mark>d Styli

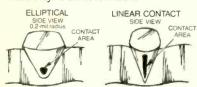
While the least expensive – and simplest – phono stylus is the spherical or UniRadial, and the most popular is the elliptical or BiRadial, both have limitations in most systems. The spherical tip can't accurately resolve the highest overtones, and the reduced contact area of the elliptical can put higher pressure on the groove, hastening record and stylus wear.

The Linear Contact Design

At Audio-Technica we pioneered in the introduction of new stylus shapes to overcome these problems. Our current Linear Contact stylus design is a development from our original Shibata stylus of almost a decade ago. Instead of the simple shapes of the past, the Linear Contact stylus features complex multi-radius contours dimensioned to the nearest micron (a micron is just 0,0000393")!

Long and Narrow

The net result is a stylus which contacts each groove wall with a "footprint" which is unusually long and narrow. Narrow to be able to respond accurately to the smallest groove modulations. Long to support the stylus over more of the groove wall surface, which reduces stylus pressure, and thus wear on stylus and record alike.



Facing Up to Wear Because our best Linear Contact styli start as whole, natural octahedral diamonds, the grain structure of the diamond can be identified before grinding begins. Which permits us to shape the stylus so that the longestwearing facets of the diamond contact OCTAHEDRAL the groove walls, to DIAMOND provide even longer useful life than diamonds GRAIN-ORIENTED STYLUS ground from randomorientation chips or fragments.

More to Come

While the stylus tip shape is the most dramatic difference between models, other stylus characteristics are also important to overall cartridge performance. And in our next column, we'll discuss the rest of the stylus...and the difference it can make in your stereo system.



TAPE GUIDE

HERMAN BURSTEIN

Playback Equalization

Q. My cassette deck has a four-position equalization switch: 70 μ S for Type II and IV tapes, 120 μ S for Types I and III. What is the difference between these settings? What frequencies do 70 and 120 μ S use equally? And what is the equation for converting microseconds to Hz?—Ray Segura, Jefferson, La.

A. With 120- μ S equalization (used only for Type I ferric oxide tapes), playback bass boost starts (up 3 dB) at 1,326 Hz; with 70- μ S equalization (used for all other tape types), it's up 3 dB at 2,274 Hz.

To convert turnover frequency in microseconds to Hz, divide 159,155 by the number of microseconds. Thus, for 70 μ S, we have: 159,155 divided by 70, or 2,274 Hz. To convert turnover frequency in Hz to microseconds, divide 159,155 by the frequency. For 2,274 Hz, we thus have: 159,155 divided by 2,274, or 70 μ S.

Tape Saturation

Q. I have a problem when recording with Dolby C but not with Dolby B. When I record live material from radio or phono records, the music always saturates the tape; the result is scratchy and blurred sound. I keep the recording level at the point suggested by the instruction book and have also tried lowering the level. Should live material be recorded with Dolby B instead of Dolby C? Any help would be appreciated.—Douglas Brenner, Douglaston, N.Y.

A. First, let me point out that "live" material, as you call it (truly live material would be the music source itself, not a radio station or phono record), tends to contain sharp transients which challenge the capability of the tape system with respect to tape saturation.

I suspect that something is wrong with the calibration of your Dolby C circuitry in recording, so you are not getting correct tracking (match between recording and playback levels) for the tape you are using. If anything, Dolby C has been devised to provide even greater headroom (protection against tape saturation) than Dolby B. This is achieved by reducing the treble emphasis at the upper end of the audio range in recording. As you may recall, the Dolby system variably emphasizes treble in recording, with low sound levels getting more emphasis than high sound levels, and in complementary fashion it variably de-emphasizes treble in playback to restore flat response. For all this to work properly, there has to be a match between recording and playback levels.

If Dolby B works better than Dolby C, this provides further evidence that something is wrong with the Dolby C circuitry in your deck. You should have your deck checked by a competent technician; take along one or more of the cassettes you plan to use so that adjustments can be made on the basis of these tapes.


Dubbing, Dolby, and dbx

Q. I have to dub about 20 cassettes encoded with Dolby B NR which were made on a deck with incorrect azimuth adjustment. I couldn't play a friend's tapes, nor could he play mine because of my deck. I have a new deck which provides Dolby B, Dolby C, and dbx noise reduction. I want all my newly dubbed tapes encoded with dbx. I'll be dubbing from the deck that was originally used to record the Dolby B tapes. Will I have any trouble dubbing the old tapes and encoding them with dbx? Do I decode the Dolby B tapes as if I were listening to them? Do I have to be overly concerned with level adjustments on the new deck? And how do I set the bias switch on the old deck? I use chrome tapes.-John Flanagan, Fall River, Mass.

A. When playing the original tapes on the source (old) deck, do so in the Dolby B mode, which will give you a correctly equalized and quiet source signal. When you make your dbx-encoded dubbings on the new deck, you do not have to be concerned with level (sensitivity) adjustment, as is the case with Dolby. When playing your original tapes on the source deck, the equalization switch should be in the 70-µS mode-the mode for all but ferric tapes. Bias selection is not involved when playing tapes; bias is used only in recording. A

If you have a problem or question on tape recording, write to Mr. Herman Burstein at AU-DIO, 1515 Broadway, New York, N.Y. 10036. All letters are answered. Please enclose a stamped, self-addressed envelope.

6



Musically accurate ... and reliable.

Ask your dealer for a demonstration of the newest products available from the premier manufacturer of quality audio electronics . . . Accuphase Laboratory, Inc.



dealers are invited to visit us during the SCES at The Raphael Hotel, 201 E. Delaware Pl., Suite 202. Appointments and information are available through:



Post Office Box 781, Middletown, CT 06457 (203) 346-0896 Enter No. 33 on Reader Service Card






HEYBROOK TT2

A precision engineered and hand built, belt-driven turntable, manufactured in England to the highest Audio Standards. Five Year Warranty.

See us at the Summer CES McCormick Inn, Suite 315 & 317. Imported and Distributed by D'Ascanio Audio 11450 Overseas Highway Marathon, FL 33050 Tel.: 305-743-7130



WE'RE FIGHTING FOR YOUR LIFE



American Heart Association

AUDIOCLINIC

JOSEPH GIOVANELLI

Compliance

Q. What does "compliance" of a cartridge mean?—Ron Webb, Tempe, Ariz.

A. Cartridge compliance refers to the ease with which its stylus can be displaced. The higher the compliance, the more readily the stylus can move in response to the undulations of the record groove, and the less work the grooves must do to move the stylus.

Phonograph Muting

Q. I have an automatic turntable. When I press the "Stop" button, its tonearm lifts. My right channel becomes silent—just as it is supposed to. My left speaker becomes silent just after it lifts. What causes this problem? How can I resolve it?—Peter Dea, Brooklyn, N.Y.

A. Your problem results from difficulties with the muting circuit associated with the left channel of your turntable. The audio is supposed to be shorted out just before the tonearm lifts. If it does not, you will hear the arm being lifted from the surface of the disc.

A number of factors can produce this condition. One is that the contacts which actually perform the shorting may be oxidized; this oxide may be removed by a suitable contact cleaner. These contacts could also be bent, or the cam which controls their positions might be worn. In either of these latter instances, the cam will not press the contacts together with sufficient pressure to create a short. You must examine the contacts, and bend the appropriate one ever so slightly toward the other. This work is best performed with needle-nose pliers.

If the equipment is still in warranty, do not attempt a repair; take advantage of your warranty.

Keeping Your Analog Phonograph

Q. A few months ago, I purchased a very good analog playback setup. Now I constantly read and hear about the digital "attack" on analog recording techniques and I get angry. Did I waste my money when I bought good record playback gear?—Ed Miglino, Deer Park, N.Y.

A. I do not believe you have wasted your money. The phonograph record, as you have come to know and love it, will be with us for years. There are so many phonographs that their presence becomes a marketing force too great to ignore.

The quality built into today's phonograph systems is very high, and they will last for a long time. This means there will continue to be a demand for records to play on these systems.

Many recordings will never be reissued on Compact Discs. If you plan to collect these, the only way this can be done is to buy the present-day phonograph record.

The 78-rpm disc has not been made for many years, yet manufacturers are still responding to a demand for good equipment on which to play them. This, then, is just one more guarantee that you will have lots of discs to play on your new phonograph. Not only will you have new discs to play, but you will have those which you now own. Given a good cartridge and stylus kept in good condition—you will be able to enjoy your collection for years!


Changing Internal Speaker Wire

Q. I see ads for various heavygauge speaker wires. I understand how lower wire resistance can help improve the performance of a sound system. I don't understand how it can help when the wiring inside the speaker enclosure remains the same. Is it necessary or desirable to install heavier gauge wire inside the enclosure when using heavy-gauge interconnecting cable?—Al Shelton, Arleta, Cal.

A. The effects, if any, of a change of wire will be in proportion to the wire's length. There is, therefore, more chance of improving the sound by changing the 20 feet or so of wire between the amplifier and the speaker cabinet than by changing the 2 or 3 feet of wire inside the enclosure. Also, the external wire is far easier to change. Some speaker manufacturers are now using heavy, premium cables inside their enclosures. That's simple to do in manufacture, but taking a speaker apart in order to rewire it is, at best, an awkward process, and there is unlikely to be enough improvement in the sound to warrant all that work.

If you have a problem or question about audio, write to Mr. Joseph Giovanelli at AUDIO Magazine, 1515 Broadway, New York, N.Y. 10036. All letters are answered. Please enclose a stamped, self-addressed envelope.

HARMAN KARDON'S STATE-OF-THE-MIND TECHNOLOGY TAKES TO THE ROAD



With the introduction of the CA260 high fidelity car amplifier, Harman Kardon blazes new trails. The commitment to sonic superiority that's synonymous with Harman Kardon home audio equipment is now ready for those who demand the same quality on the road.

At Harman Kardon, we believed that there was a need for quality car audio components for the discerning listener. . A car amplifier that would outperform any car amplifier on the market. Harman Kardon's thirty years of audio expertise is unleashed with the CA260.

The unrivaled design technologies that are embodied in the CA260 include: High instantaneous Current Capability, Low Negative Feedback, Ultrawidebandwidth and Discrete Components. The CA260 goes beyond industry standards to set new ones.

Incorporated in the Harman Kardon CA260 is 30 amps of High instantaneous Current Capability to provide 60 Watts of power into 4 Ohms, 90 Watts into 2 Ohms, and 180 Watts bridged mono into 4 Ohms. Two 10,000 µF capacitors provide full power even at 20Hz.

The CA260 is rugged and reliable enough to perform under any environmental and automotive conditions. It has been designed to overcome extreme humidity, varying voltages in the car's electrical system, mechanical vibrations, intense temperatures and engine noise.

The CA260 is the debut of a line of superior and fundamentally advanced car stereo products from Harman Kardon.

Harman Kardon's state-of-the-mind technology. Unparalleled excellence in advanced audio equipment now journeys with you.

harman/kardon

240 Crossways Park West, Woodbury, N¥ 11797 In Canada, Gould Marketing, Quebec. For more information call toll-free 1-(800) 528-6050 ext. 870

© HK 1984

INTRODUCING THE 325e. **BMWAFFIRMS ITS** DOMINANCE IN THE CATEGORY TCREATED

Many years ago, into a world forced to choose between the sports car and the passenger sedan, BMW introduced an innovation that proved prophetic. A way of merging the two into a whole greater than the sum of its parts.

Car and Driver, taking note of the achievement, wrote that "BMWs have reigned as the definitive sports sedan for nearly twenty years now. The world's car companies perennially take them apart to see what makes them tick.

Now there's a new candidate for such dissection—an effort that will prove exhilarating for driving enthusiasts and chastening for a world of late entrants into the sports sedan genre.

It's called the BMW 325e. HIGH TECHNOLOGY DEDICATED TO HEIGHTENING YOUR PULSE RATE

The 325e is a \$20,970⁺ paragon of high performance. And central to its prodigious performance is a power plant unique to BMW: the technologically ingenious 2.7-liter, 6-cylinder 'Eta' engine. It develops high torque at low to medium range engine speeds, thus offering you exceptional response as you move through the

gears. This

response is enhanced by a newly refined version of BMW's Digital Motor Electronics. A microprocessing system that uses data based on engine and driving conditions to calibrate the electronic fuel injection and ignition instantly and precisely. The system is so efficient and unerring it also manages the BMW engine that powers the current Formula One Grand Prix Championship car.

In the 325e the result is an aggressively smooth engine that delivers soul-stirring performance with a remarkable EPA-estimated 23 mpg, 36 highway.

But as Road & Track states and BMW engineers concur, "the concept of performance encompasses a good deal more than the various aspects of acceleration."

It encompasses, for example, excellence in deceleration as well. For that reason the 325e has been equipped with disc brakes for all four wheels. And they're vented in front, where most braking stress occurs, to increase their fade resistance.

The 325e also has a newly engineered sport suspension that's fully independent, with anti-roll bars at the front and rear for flatter, confidence-inspiring handling and a crisp, yet supple ride.

A NEW INTERIOR ARCHITECTURE. Inside the BMW 325e there are no sacrifices required in the name of high performance. The ergonomically engineered driver's domain includes totally new BMW Manufacturer's suggested retail price. Actual prices established by dealers. Taxes, freight, optional equipment and any other dealer charges are extra. Price is subject to change without notice. "Fuel efficiency figures are for comparison only. Your actual mileage may vary, depending on speed, weather and trip length. Actual highway mileage will most likely be lower, c 1984 BMW of North America, Inc. The BMW trademark and logo are registered. European Delivery can be arranged through your authorized U.S. BMW dealer.

sport seats that can be molded to your needs with a myriad of orthopedic adjustments.

While in front of you the instrument panel incorporates the second generation of BMW's onboard computer. It handles such chores as warning you when the outside temperature nears freezing and providing anti-theft protection. You can activate it by pressing the turn signal so it won't distract you from driving.

Other informative BMW innovations include a Service Indicator that determines your individual driving style and recommends when routine services are due. And an Active Check Control that monitors vital engine functions to offer early warning in the event of a malfunction.

HE SPORTS SEDAN

OTHER CARS PROFESS TO BE.

The 325e exudes the same attentiveness to detail and quality that characterizes all BMWs and elicited this from Motor Trend: "doors close with a nice solid clunk, gear changes are crisp as cold celery and the steering as precise as a dial indicator."

In sum, it expands the prerequisites for all those cars seeking credibility as high-performance sports

sedans. Every nuance of its performance has been finely honed and heightened to elevate driving from a mere pastime into a passion. THE ULTIMATE DRIVING MACHINE.






TIME WATCHES ON

I'm feeling like the cat on a hot tin roof. Only a year-plus ago, I was writing about the Three Phases of the then much-touted marriage of video and audio, or TV and hi-fi if you wish, and now we are already heading straight into Phase Three, the real revolution. Things are indeed heating up and I'll have to move fast if I want to indulge in speculation as to what may be in store for us—before it goes and happens, in the electronic flesh, not merely my imagination.

Phase Three, of course, is liberation from the tube, towards other and radically different methods of producing an electronic moving picture in color. The direction in which this will take us is familiar enough. Those potent triplets, miniaturization, ultra-low power drain (from long lasting batteries) and astronomically increased versatility, are already with us now in a hundred ways.

When I look at my small, cheap, stick-on watch, or clock, bought two years ago for around seven bucks (and now selling for maybe less than three), I see future video. All this time, that little round timepiece, cream plastic with one small window showing the LCD numbers, has been flashing away, back and forth, alternating between the date and the exact time. neatly keeping track of all the months and their different numbers of days, including February-though this is by no means all the thing can do. Stick a pointed tool into its two little guide holes and you can get the usual, a stopwatch counting seconds, the time by itself minus date, and so on. You can guess that, this last February, I waited with the traditional bated breath to see what it would do with Leap Year. Alas, it wasn't that brainy. Not programmed for Leap Year. I had to move it forward a day, which took about a half-hour since it involved my usual random pushings of the two control elements, through those little holes, until I could once more figure out what their functions were. (The directions, I found, were for me worse than meaningless. Better just to experiment.)

I think it is a constructive analogy also to take note of my Lorus quartz wristwatch. This, too, has been running for ages—well, a year—on its original battery, and it keeps the usual aston-



ishingly accurate time, but that is not my point. Unlike the little stick-on watch (which is stuck onto a tray on my kitchen table where its LCD numbers can catch the light at the right angle for legibility), the Lorus is a composite. The main action is still mechanical. The hands go 'round, including the stepby-step second hand-which once again returns to the exact function that produced that name some centuries ago. (It is fascinating to watch my prerevolutionary grandfather clock's second hand keep in precise time with the second hand on my Lorus.) The date action is also mechanical, if battery driven, and therefore much less sophisticated than the cheaper LCD system. Its months are all the same, 31 days, because anything more complex than this would be mechanically monstrous and enough to kill the battery before its time. So every few months I have to go through the mechanical reset rigamarole

Is that significant! This composite stage is where we also have been for years in just about every aspect of our hi-fi and recording fields, as well as the same in the entire video field.

Why, then, did I choose a wristwatch with old-fashioned hands that go 'round, instead of the more versatile number type? It was a thing I debated for a long time, as my earlier all-mechanical watch pestered me with the


usual annoyances—it not only stopped when unwound but also stopped when wound up fully; it gained two minutes, then five minutes a day, and there was no adjustment, nor could I remember to remember when I had last reset it. Its hands slipped loose and when put back in place caught against each other, converting the hour hand into a minute hand. Frankly, I never had a watch in my entire life that didn't pull a few of these annoying stunts on me, including an expensive Swiss pocket watch I got when I was 15. Anderso

Illustration: Philip

The reason I like hands on my watch is simple. I read them at least twice as fast as I can read and translate numbers into time. And this is a very potent thought for all sorts of communications, digital or no.

What we must understand is that time, like most other vital parameters in electronics, is not by nature digital-it doesn't come in digits. When we digitize it, we are translating, just as we translate a basic or natural audio signal into a set of discrete quanta. Every time you look at a digital clock, you must reconvert, D/A, back to the simple flow of time itself. Like all our new digital processes, this one is extremely rapid, to the point where you are mostly unaware of it. And yet when you see 3:52:30 and then say out loud, "It's seven and a half minutes before four," you have performed a major translit-

INTRODUCING CONSTANT VELOCITY.



NOW YOUR CAR STEREO CAN SOUND LIKE A \$1,000 SYSTEM FOR THE PRICE OF A PAIR OF SPEAKERS.

Constant Velocity speakers from Audiovox are a totally new breed of car stereo component. Inside each is a powerful biamplification system. But the real technological breakthrough is a patented equalizing circuit that matches the amps to the speaker and eliminates distortion at *all* volume levels. The result is exceptionally clean and accurate sound reproduction. The kind no other car stereo speaker in the world can match one on one. Audiovox. For over 18 years a leader in quality auto sound products. For the name and address of the Constant Velocity dealer nearest you, write: Audiovox Corp., 150 Marcus Blvd., Hauppauge, NY 11788. Or call toll free: 1-800-645-7750



Enter No. 10 on Reader Service Card

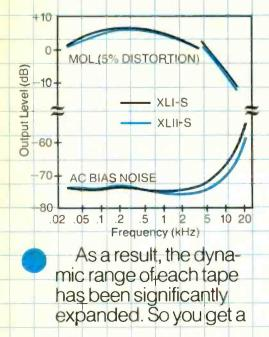
AUDICIPIIILE FILE XL-S COMPACT DISC COMPATIBLE

Maxell introduces the new XL-S audio cassettes; a series of ferric oxide tapes which deliver a level of performance that can capture the sound nuances found on Compact Discs more faithfully than other ferric oxide cassettes on the market.

There are a number of areas where this achievement is apparent.

GREATER DYNAMIC RANGE.

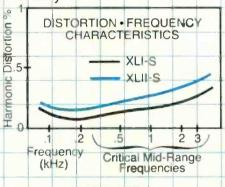
Through a new formulation of our magnetic particles, we were able to reduce the perceived residual AC bias noise level by 1 dB in the critical 2 kHz to 10 kHz mid-frequency range. And simultaneously increase sensitivity and maximum output levels by as much as 2 dB.



better signal to noise ratio and a fuller impact of the dynamic transients exclusively inherent to digital CD recordings.

LOWER DISTORTION. The newly formulated particles also contribute

considerably to XL-S's low output fluctuation, as well as its virtual distortion-free reproduction, especially in the critical-mid-range frequencies. This, in turn, accounts for our XL-S tape's enhanced sound clarity.



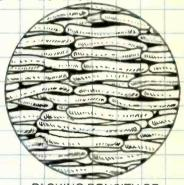
IMPROVED MAGNETIC PARTICLES.

Our refined particle crystallization process is the basis for all of these accomplishments. Maxell engineers are now able to produce a more compact needle-shaped Epitaxial magnetic particle of extremely high uniformity.

This allows us to create a greater ratio of total surface area to unit weight of magnetic particles. As a result, our XL-S

Enter No. 32 on Reader Service Card

tapes now have the ability to record more information per unit area than ever before.



PACKING DENSITY OF UNIFORM PARTICLES. Which is why Maxell high bias XLI-S and normal bias XLI-S are unsurpassed at reproducing the sound qualities found on today's finest recordings. Regardless of whether your frame of reference is analog or digital audio discs.

For technical specifications on the XL-S series, write to: Audiophile File, Maxell Corp. of America, 60 Oxford Drive, Moonachie, New Jersey 07074



Time, like most other vital parameters in electronics, is not by nature digital; it doesn't come in digits.

eration. That is very different from our much-vaunted redundancy, the need for excess and overlapping information. This is a conversion, and a fairly complex one at that. It wastes time. And energy of the human sort.

On the other hand, once you are trained up to it, the moving-hand system of indicating time is far more direct, and inherently quicker. It is a onestep process, visual position directly into your choice of verbal expression, if any. No digitalization in between. I am definitely conscious of that difference as I look alternatively at a set of time numbers and at a set of hands. Indeed, I observe that often enough I do not verbalize the time at all. I know what I need to know without the intervention of words. I am late, period! / know it so fast that there is no time or need for words.

We have committed ourselves to numbers for communication far beyond any earlier period. The numbers are easy to produce-that's why. But are they easy to read? Another story and, as A & P says, we had better mind our Ps and Qs in this respect. Numbers are stylish and so we have gone further into them than we should. True, we can learn to read numbers faster. and we do. We can, I suppose, learn to use them without consciously speaking their names in our heads. But the "position in space" readout is always going to be simpler, much more direct to the brain, and therefore more vitally useful. Colors in space, too. Why else our familiar red, yellow and green? Position and color-instantaneous, uncomplicated perceptions-have been recognized for centuries as the quickest way to affect intelligence when speed is vital, as in all railroad signals. not to mention signals at sea, weather information, traffic signs and so on. The old radios took traditional note of this as the surest of principles. Numbers-but positioned out in space on the radio dial. Television was the first to depart, but there were only 13 channels to begin with. And at least they remained in numerical order, which is a subspecies of spatial position though one stage removed already.

Phase Three in the getting together of audio hi-fi and video TV is going to get us into this kind of thinking with a vengeance—if we take the time to

think. We'd better. We are going to have an incredible spread of new miniaturizations, of low power drains, of versatility through microchips you can hardly see. The Lorus watch, above, might roughly be compared to our presently remarkable developments in tubed miniature TV. The tube is still there, and in most TV cameras too. But it is already foreshadowing in size the natural products of the coming tubeless age. The intermediate composite, astonishingly ingenious, beautifully designed and built (in Japan, of course), is already markedly ahead of its time (our present time), whether pocket TV or tiny video camera. And already foreshadowing the new usefulnesses of products yet to come, already incorporating some of them.

In the Lorus watch, it's crystal accuracy and a power supply to last a yearplus, even with an old-fashioned mechanical movement, pared to minimal size and weight. In video, it's miniaturization and portability—big things to come and the wave of the future—but still the old tube, similarly pared down to minimize its tubeness.

Curious that, at the present stage of technology, the video composite format takes some odd twists. There is the new camera with a main picture receptor that—at last—is *not* a tube; but oddly, its finder, the tiny little B/W screen that now inevitably serves that function, remains a mini-TV tube. That means high voltage and the usual high drain, relatively speaking. Also the slow warm-up, so familiar through decades of every sort of tube. Even though the main camera in this composite is instantaneously ready to go.

Needless to say, the large run of video products are not yet of this progressive and experimental sort. We are still in Phase Two, decidedly, the intearation of existing forms of video with our existing forms of hi-fi audio. That's another story and an exciting one, but this cat, as I say, is on a hot tin roof and I can't wait. I keep thinking of all sorts of radical, crazy things the new video and its new audio might do-the most immediate, as should be clear to anyone following the video news, being the return to home movies, a somewhat dead popular art in recent years in the old and silent film medium. (Sound film for consumer use has never managed

Great Lies of Hi-Fi #1 "Spend Most

of Your Money on Speakers"


It is a common misconception that the most important component in a hi-fi system is the loudspeaker. Nothing could be further from the truth!

The performance of any loudspeaker is limited by the performance of every component that comes before it in the reproduction chain. Often, improving the speaker serves only to more clearly reveal faults that exist earlier in the system.

Or, more simply put, if you don't get the information off the record at the turntable, no component further down the chain can recreate that missing information. This is the reason that a moderately priced system with a Linn Sondek LP12 turntable, Linn Basik LVX arm, inexpensive integrated amp, and bookshelf speakers will sound better than an expensive system with a lesser turntable.



Whether you have an expensive hi-fi or a moderately priced system, replacing your existing turntable with a Linn will result in a larger audible improvement than any other change you could make, regardless of cost! This may sound like a pretty bold claim; don't take our word for it, visit a Linn/Naim dealer and hear it for yourself.



6842 Hawthorn Park Drive Indianapolis, Indiana 46220 Position and color have been recognized for centuries as the quickest way to affect intelligence when speed is vital.

to get far off the ground and for good reasons.) But now, in Phase Three video terms, and audio terms, home movies are going to come back.

Not really yet. The composite era is working hard in that direction, even so, trying to achieve home-style moving pictures with small cameras that really aren't small when you come down to it, dragging or carrying along VCRs too, plus long cables or packs full of batteries, plus even a monitor playback--excellent idea but even more cumbersome as of now. And the whole thing both complicated and hugely costly. But in Phase Three, in all its glory, we'll have it! Plus more of the same. And other changes so startling that one can

THE CENTER FOR THE PERFORMING ARTS

Nowadays, there's no place like home to enjoy the great performances of our time. Protect and display your valued audio, video and computer equipment with Custom Woodwork & Design.


Handcrafted in select oak or welnut hardwoods, CWD's modular furniture systems stand the test of time. And only CWD lets you add 'n stack matching units and accessories as your center expands!

Quality, versatility and value. Three good reasons why great Home Entertainment Centers begin with Custom Woodwork & Design. From \$235. (Manuf. sugg. retail) Call toll-free for the CWD dealer nearest you.

In Natural Oak, Dark Oak of Natural American Walnut.



CUSTOM WOODWORK & DESIGN IOL_FREE 1-800-323-2159 IN LUNCIS: 312-563-1745



Enter No. 20 on Reade Service Card

go way off the beam imagining them.

And just to show you—one of my own recent zany ideas. As a non-engineer, I made a minor mistake when I thought I understood one of the new ways of video playback, using the LCD. This system is practically with us now and no dream product: The LCDtype video screen. The LCD is all over the place, including my stick-on watch and my elderly (already) calculator. No emitted light like the LED. Reflected light. That's how my LCDs work. You have to hold them in an outside light at just the right angle.

And flat! Look at the newest Canon card calculator, so thin you can bend the thing like a playing card. A reflected color picture like *that*? Wow!

Just like in the old comics, a 1,000watt light went on in my head. How about a video postcard?

Undaunted by engineering problems, I worked it out in a few minutes. Flat, slim TV screen, postcard size, portable. Like a postcard, you put its LCD surface under a bright light for viewing. But this would be a *movie* postcard, receiving a TV signal (somehow. . .). Sound too. Quarter-inch receiver, flat, along with the video, and maybe a half-inch speaker under the surface, up where the postmark usually lands. Boy, am I a quick designer. I just ignored the complications.

Then Hitachi let me on to some further truth. As I now soberly understand, the LCD video screen will not emit light but will *reflect* light, coming from in front. Millions, maybe, of openand-close color blinds, switchable on and off. When electronically off, they blend with the background. On, and you see a tiny spot of dark color. Do I have it right? If so, it sounds terrific to me. You could do anything with that.

Okay, then, let's make it an illuminated postcard, still flat and thin but with built-in lighting. White LEDs? Something fluorescent? Anyhow, a nice, flat battery inside, à la Polaroid. No mere technical problems are going to faze me, you see.

So down with old-fashioned, silent, still postcards and also color prints. Maybe the Polaroid battery could itself fluoresce, behind the LCD screen? And hey, how about a paper-thin minivideocassette to play inside my new color cards? There I go again.

A to B in 0.2 secs!

Auto-reverse was a great **CONTINUOUS PLAYBACK** AND RECORDING.

one. It not only changes tape sides. it does something even idea. Quick-Reverse is a better more miraculous. It eliminates interruption between sides

its changing act fast: just 0.2 of a second from one side to Aiwa engineers achieved this remarkable feat two ways: First, Aiwa's AD-R550 does the other! That's just half the stury

Just before the tape leader electric sensor activates Aiwa's Quick-Reverse mechanism. That way, instead of giv-Aiwa gives you something inheard of continuous playreaches the heads, a photoing you 15 seconds of leader. back and recording!

DOLBY HX PROFESSIONAL

With Dolby* HX Profes-sional, normal bias cassettes you record on the AD-R550 will actually outperform expensive chrome position tapes decks! What's more, they can with the same superior results. recorded on conventional be played back on any deck, UNPARALELLED PERFORMANCE

MATCHED BY UNEQUALLED CONVENIENCE.

(C) WAY AND IN COLUMN

AN IN

AIWA

C BALANCE

A In Type

DOLBY B-C NR

way it skips any long pausca. The Aiwa Quick-Reverse AD-R550. Catch it at your Activate Aiwa's unique Blank Skip feature and the when it senses more than 12 seconds of blank tape. That AD-R550 will automatically move into Fast Forward mode

Aiwa dealer.

A I WA® "Dolby is a trademark of Dolby Labs

SIMPLY ADVANCED

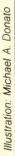
35 Oxford Dr. Moonachie, N. J. 07074

In Canada, Shriro (Canada) Ltd.

Erther No. 4 on Reader Service Card STEREO CASSETTE DECK R550

Quick-Reverse: Aiwa's latest innovation in digital-ready cassette decks.

SOMETHING TO COUNT ON





so on.

decimal 49.

Finger Fun

Ken Pohlmann's "Digital Domain" columns have been talking about binary, decimal, and unitary number systems. The human hand can be used to illustrate all three.

RI

IVAN BERGER

When we count on our fingers in the normal way, we're using the unitary system, letting one digit stand for each item counted. That limits our count to 10, unless we take our shoes off

The decimal system takes that figure, 10, as its base. Using both

Shed an Oxide, Shed a Tear

Polygram has been reissuing a lot of jazz on CD lately, but some of these releases have not been of the artists' most popular recordings. According to Billboard, Polygram's Barry Feldman has been picking more for sound considerations than for initial popularity. That's not just a tribute to CD's superior sound, either: Feldman is quoted as saving, "Unfortunately, the [master] tapes from a lot of the great old jazz albums are falling apart.

That points out another advantage of digital sound: Archival stability. Some media (such as CD) should last just about forever. And even if they

Right/Wrong EQ

My February item on "Prerecorded Progress" pointed out, correctly, that some recording companies, such as A&M and Sine Qua Non, were using chrome cassettes without the Type II recognition notch, so decks with automatic playback-EQ selection

don't, digital's error-correction capability should make it possible to make perfect duplicates from tapes which are starting to lose their perfection, giving the old masters a new lease on life.

hands and feet and a combined decimal/unitary system, we can count

up to 110, letting the fingers stand for

unitary digits while the toes stand for

and two fingers symbolize "32," and

finger stand for a different power of

significant pinky, for example, would

two. Both thumbs and the least-

then stand for 00001 10001, or

But using binary, we can count up to 1,023 on our hands, letting each

unitary multiples of 10. Three toes

On the other hand, today's digital master tapes are on nonstandard formats (as far as I know, there are no standard ones), for which few recorders exist. Some day, these tapes might become unplayable-not through deterioration but because the equipment to play them has been scrapped. I hope that, when a studio standard does come into existence, these masters will be dubbed to the new format.

would play them with 120-µS

the Boston Audio Society's

120-µS equalization." Musical

equalization. But I was incorrect in

assuming that this was a mistake.

publication The BAS Speaker, these


tapes "are intended for playback at

Jersey TV screens last year as part of a CBS experiment in videotex

Audio on Video

programming. Viewers saw information on the current issue's contents, and abbreviated versions of our Q & A columns and record reviews. For those who didn't get to see it, here's what we look like on TV. Film at eleven.

Audio showed up on 200 New




Heritage Society, he adds, offers chrome tapes for 120-µS playback (marked "Compatible Chrome-CrO2 tape-120 µsec EQ") and for 70-µS According to Mark Fishman, Editor of play (marked "Superchrome-CrO2 tape-70 µsec EQ"). The latter tapes, he points out, have the notch. BASF has since confirmed this.

TO MAKE A CASSETTE TAPE SOUND LIKE MUSIC, YOU'VE GOT TO KNOW WHAT MUSIC SOUNDS LIKE.

Think about it. What other tape manufacturer also builds professional recording equipment including 24-track and digital studio tape recorders? What other tape manufacturer has 72 years of expenence as a major record company? Other tape manufacturers may talk about "digital ready," but do you know Denon *developed* the digital recording process in 1972?

It is this unique combination of technical and musical expertise that led Denon to use Dynamic Distortion Testing to optimize DX cassette tape performance in the presence of real musical signals, not mere laboratory test tones. The result is the most *musical* of all cassette tape. Denon DX-Cassette tape. When we claim it's better, we say it with music.



Nippoe Columbia Co., Ltd., No. 14-14, 4 Chome, Akasaka, Migato-Ku. Tokyo 107, Japan Denon America Inc.; 27 Law Drive, Fairfield, N.J. 07006 201-575-581. Duech Imports, 3960 Grifflith St., Montrest, Quebec H4T LA*, Carada, 514-735-4336

When the Hollywood Bowl chose a new sound system, they took the speakers right out of your living room.

The world's leading acoustic engineers chose B.E.S. speakers to delight demanding audiences at the world-famous Hollywood Bowl.

B.E.S. speakers radiate sound in a 360-degree pattern. With their computer-designed planar diaphragms, high efficiency, and low distortion, B.E.S. was the clear choice.

Hear them yourself. Wherever you choose to place them, and wherever you listen, B.E.S. delivers a lifelike three-dimensional image—stereo everywhere. Music in the round. Close your eyes, and you're at the Bowl.

<mark>≌ B.E.S.</mark> Music in the round."

© 1984 by B.E.S., 345 Fischer Street, Costa Mesa, Ca. 92626 • (714) 549-3833 Enter No. 12 on Reader Service Card



the perfect combination . . .

The musical accuracy of Bryston components is a revelation. Every note emerges with perfect clarity from a background of silence, then vanishes. The progression of musical events seems real, tangible, almost visual in its presentation

Bryston believes there is a need for reference standards of musical accuracy. That is why we designed our Models 2B, 3B and 4B power amplifiers, and our Model 1B preamplifier. Their only reason for existing is to provide the most faithful electronic rendition of a musical signal possible within the bounds of available technology. Write to us and we'll tell you how we do it, and where you can listen to our perfect combination.

IN CANADA:

IN THE UNITED STATES: RFD#4, Berlin, Montpelier, Vermont 05602

elver Vermont 05602 574 Westmore Dr., Rexdele Ontario, Canada M9V 3Y6 Enter No. 15 on Reader Service Card Unannounced dbx transmissions had listeners phoning in about the unusually clean sound.

dbx Digital

The dbx 700 digital audio processor, which uses a nonstandard encoding format (see "Behind the Scenes," Jan. 1983), is beginning to make a little news in broadcasting. RKO Radio used the system last October, in a coast-to-coast broadcast of the Little River Band from the Universal Amphitheater in Los Angeles. The sound was relayed to New York in digital form, then decoded and sent in analog form to RKO affiliates around the country. In March, public-radio station WGBH Boston began using the system to send Boston Symphony concerts direct from Symphony Hall to their transmitter site in Milton, Mass. According to the station, their unannounced initial tests of the system had critical Boston-area listeners calling in to comment about the unusually clean sound.



Dubble Trouble

SM 255 Mark II

While cassettes can't match the dynamic range of Compact Discs, I do find that the best tapes I have are those dubbed from CD (mainly using Dolby C NR). And I still don't sympathize with those who want to tax tapes on the basis of lost record sales—most of my dubbing is to copy, for the car, records I already own, or occasionally copy, for friends, records long out of print.

On the other hand, I do approve the suit just filed in Tokyo by 20 members of the Japan Phonograph Record Association. The aim was to get an injunction against the shops that both rent music tapes and provide high-speed, coin-operated dubbing machines. For under a dollar, according to a story in *Electronics*, you can copy an LP or its equivalent in only three minutes. That *is* an invitation to a rip-off.

When was the last time this many publications agreed on anything?

"The performance . . . was astounding . . . I can't imagine anyone (buying) one of these cars . . . without the music system." High Fidelity

"... the one option no one should go without ..." Motor Trend

"... this sonic paradise ..." "... a truly outstanding advance in automotive sound." Stereo Review

"My friends there kept hopping in and out of the car, shaking their heads in delighted astonishment." New York Times

"... a car stereo the quality of which is, in a word, stunning." Home Electronics & Entertainment

"Believe every rave you've read, and then some." AutoWeek

"... one of the sweeter bargains of the year." Road and Track

"Best Sound System: Delco-Bose" Car and Driver

"The results are fantastic." Popular Science The most highly acclaimed automotive option. Available only on GM cars.

> Will you have the same reaction as the press? Our recent experience has convinced us that, regardless of your interest in music, you will require less than one minute of listening to know that you want the Delco-GM/Bose Music System in your next car.

Hear it now in selected models of General Motors automobiles.

Sound so real it will change how you feel about driving.



Our computerized listener enables us to match the Music System to the individual accoustics of each model automobile.

> Available on selected models of Cadillac, Buick, Oldsmobile and Chevrolet.

HILDE NEWS FIE TO Print" The News FIE TO Print" The New York, Thesday November 14, 1982 Herender Market And Market And

Audio Time

RICED ET

Autosound Industry

New Models And A



To Nakamichi, Convenience without performance is unthinkable.

Now you have a choice of three Nakamichi Auto-Reverse Cassette decks-each with UDAR, Nakamichi's revolutionary *Uni*directional Auto Reverse mechanism that eliminates bidirectional azimuth error and assures you of 20-20,000 Hz response on both sides of the cassette.

UDAR is simple, fast, and reliable. It automates the steps you perform on a conventional one-way deck. At the end of each side, UDAR disengages the cassette, flips it, reloads, and resumes operation *in under 2* seconds. Tape plays in the same direction on Side A and on Side B so performance is everything you've come to expect from traditional Nakamichi decks—and more!

Every RX-Series deck records and plays both

sides of the cassette automatically. Auto Rec Standby simplifies recording setup on each side while a Dual-Speed Master Fader helps you make truly professional tapes. Direct Operation loads and initiates the desired function at a touch, and Auto Skip provides virtually con-

tinuous playback!

UDAR-the revolutionary auto-reverse recording and playback system-only from Nakamichi. Check out the RX Series now at your local Nakamichi dealer. One audition will convince you there's no longer a reason to sacrifice unidirectional performance for auto-reverse convenience! 19701 South Vermont Ave., Torrance, CA 90502 In Canada: W. Carsen

Co., Ltd. 25 Scarsdale Road, Don Mills, Ontario M3B 3G7









CD on the Road

There's little question that we'll have the option of equipping our cars to play Compact Discs, probably about the beginning of '85. What I'm beginning to wonder about, though, is whether we'll want to.

The chief advantage, to me, of a

Equalizer Inequalities

Equalizers are not all alike, nor are similar equalizers necessarily labelled similarly. For example, Kenwood has a three-band "equalizer," while AudioMobile's three-band unit is a "preamp." Which is correct? You can make a good case either way. Many home preamps, for example, have three-band tone controls (bass, mid, treble), but most home equalizers have five bands or more. Yet, having the three-band AudioMobile unit in my car, I can see just how useful an equalizer it is, especially as its high and low bands cover the frequency extremes (50 Hz and 10 kHz), rather than duplicating the wider range of bass and treble tone controls. In former days, I had a Clarion system with a five-band equalizer and no tone controls. (Plugging in the EQ disabled those controls, to keep users from blowing out their speakers by turning bass and treble up full on both the tone controls and the EQ.) I found it took more of my attention to get the sound I wanted with the fivecar CD player is the ability to play records from my home collection directly, without having to tape them first. On the other hand, CDs will only form a small part of my collection for some years to come (I have a few thousand recordings, in various formats, about as many as all the

band EQ than with my present threeband whatever and tone controls. (On the other hand, the speakers I then had were far from being as flat as the ones I now have.)

Then there's the question of how much an equalizer's controls should boost or cut. Most have a range of ± 12 dB, with a few (AudioMobile, Craig, Monolithic and Zapco) offering more, Linear Power offering slightly less (± 9 dB) and Proton offering a switchable choice (± 12 or ± 18 dB).

The narrower a control's range, the easier it is to adjust precisely. But I discovered that the Proton's control slope was steeper in its 18-dB range, effectively narrowing the band of frequencies controlled.

So wide-range controls have an indirect benefit, but I'm not so sure about their direct ones. Assuming decent speakers, decently installed, the system's response should never need a boost or cut of 12 dB or more—and extreme boosts can blow speakers, or at least push amps nearer their distortion points. The

CD ON THE ROAD

titles that are out yet on CD). A CD player in my car would only be able to play those few recordings; a tape player can play anything in my collection that I take the time to tape. The best tapes I have now, in fact, are those I've dubbed from Compact Discs. The other main CD advantage, wide dynamic range, is less of an advantage in the car, where the noise floor is 20 to 30 dB higher.

Now for the disadvantages: You can't open today's "jewel-box" CD package with one hand, which you would have to do while driving. And I don't want to subject my expensive CDs to the car's environment, where they're likely to be warped (or, I hear, delaminated) by heat, scratched by the omnipresent grit, and more likely to be stolen. Considering that I can tape several CDs for the cost of replacing one of them, I think I'll stick with tape as my main mobile music souce.

That doesn't mean I won't try CD in my car as soon as it's available. Practical considerations may moderate my enthusiasms, but they cannot completely kill them.

odds are, too, that an equalizer's bands won't be at the precise points needed to neutralize system defects without causing problems elsewhere. The only time I ever use one of my AudioMobile's controls to its full 15dB capacity is when I need to cut high-frequency garbage in my source material. Then, I sometimes use full cut on the 10-kHz band; the rest of the time, I use so little of that range that precise control is difficult.

If I were designing a car equalizer for use with good systems, it would have either three bands (spaced about like AudioMobile's now-50 Hz. 2 kHz, 10 kHz) or possibly four (the extra one splitting the midrange). The control ranges would be limited to about ±8 dB for all but the uppermost band-that one would be asymmetrical, something like +6, - 15. Filter steepness (Q) and perhaps center frequency would be selectable, but the switches would be screwdriver types, used for setting up the system but untouched during normal operation.



WORLD'S MOST ACCURATE REAL-TIME ANALYZERS AND EQUALIZERS\$189 to \$699.*

REVOLUTIONARY Differential/Comparator® circuitry makes possible Accuracy to 0.1dBI Automatic or Manual Octave Scanning for Fast, Accurate Analyzing and Equalizing. Precision Passive Coil Filters for Highest Gain, Lowest Distortion, Scan-Alyzer Models. With and Without Built-in Equalizers. No Calibrated Microphone necessary. Computone Charts Included.

REVOLUTIONARY CLASS "H" AND POWER MOSFET AMPLIFIERS\$449 to \$1,199.*

The most advanced Stereo and Professional Amplifiers featuring Class H Dual Signal-Tracking Power Supply, Auto-Buffer® for Continuous 2-Ohm Operation, No Current-Limiting, Auto Crowbai Output Protection, Power MOSFET circuitry for Highest Reliability, Calibrated LED meters...

"Genuine Oak or Walnut, Side Panels are Optional Extra.

FREE!

\$19.95 EQ-EVALUATION KIT, includes 1-12" LP Frequency Spectrum Analysis Test Record, 2-sets of Computone Charts, 1-Connector Cable for comparison test, 1-instruction folder. JUST WRITE TO US OR CIRCLE READER SERVICE CARD # for FREE SPECIAL OFFER DETAILS.

2200 So. Rinchey, Santa Ana, California 92705, U.S.A./Telephone (714) 556-619//U.S. Telex/TWX 910-595-2524 - International Telex: 910-595-2524/Answer back Code SNDCRFISMN SNA

Enter No. 30 on Reader Service Card

BEHIND THE SCENES

BERT WHYTE

PREMIER PERFORMERS

n the December 1983 issue, I discussed tube amplification technology—past and present. I reported on some of the lower priced tube equipment, and promised that down the line I would cover high-end tube equipment—specifically, conrad-johnson's Premier One amplifier and Premier Three preamplifier. These units are generally considered as being at the "cutting edge" of tube amplification design.

As I pointed out in my previous column on tubes, these conrad-johnson units are particularly prized by the underground audio press and their readers. I wondered what these people found so attractive about tube equipment. I know a number of individuals who are devotees of the technology. and asked them to express their opinions on why they favor tube sound. Their answers were pretty much as I had expected. They talked of the "smoothness" of the sound, the absence of "graininess" and "overbright, tizzy" top end. The sound had an "open, airy, and transparent" quality. They liked the "imaging," "stage width," "sense of depth" and "ambience preservation." Above all, they stressed that these qualities added up to what was reverently described as "musicality." These people contend that even with the most sophisticated and expensive solid-state preamps and amps, this vaunted "musicality" is missing.

Acting on a hunch, I asked these tube aficionados what they thought of digital sound, and most especially the Compact Disc. Almost to a man, they turned out to be vociferously anti-digital! I asked them if it had occurred to them that the negative qualities they had ascribed to solid-state equipment over the years was somewhat akin to what they disliked about digital sound. Well, we won't get into that can of worms! Suffice to say, some people like vanilla, and some like chocolate. A number of my friends knew I was gently needling them, and I would never summarily dismiss their notions about "musicality" as mere self-delusion.

The conrad-johnson Premier One is a big amplifier. It measures an imposing 19 in. W \times 10 in. H \times 21 in. D and, at 135 pounds, is one of the heaviest amplifiers—tube or solid-state—extant. A large part of this weight is due to the



massive power and audio transformers. The main power supply provides more than 4,000 µF at 550 V. After the input condenser, the power supply is separated for each channel to reduce stereophonic cross-coupling. A cascode triode pair of 5751 tubes is employed at the input as a voltage amplifier. As described by Bill Conrad and Lou Johnson, "This high-gain, phaselinear single stage is direct coupled to a cathode-coupled, differential phase inverter made up of paralleled sections of high-current triodes (6FQ7) to provide balanced low-impedance drive to the push-pull output stage. The output stage utilizes paralleled 6550 tubes, a total of six per channel." The arrangement features ultralinear operation at high power levels, while reducing the source impedance of the stage. Thus, the amplifier is capable of the high current necessary to handle high-amplitude transients.

Power output of the Premier One is rated as 200 watts per channel rms at 4, 8, or 16 ohms from 30 Hz to 15 kHz, with no more than 1% total harmonic or intermodulation distortion. Two hundred watts is a high output for a tube amplifier, and for many years, the only tube amp with that kind of power was the 200-watt McIntosh. George Piros, the disc cutter for the late Bob Fine, used a Mac to drive the special Miller cutter head when the superb Mercury Olympian Series recordings were made.

It is interesting to note that conradjohnson uses domestically manufactured tubes (including the 6550 output tubes) in the Premier One. Many owners of tube equipment are always looking for esoteric Russian or other foreign tubes which purportedly are better than American tubes. The folks at conrad-johnson say they have extensively researched the performance of U.S. versus foreign tubes, and, for their purposes, the American tubes are superior. In fact, they state that substituting foreign tubes in the Premier One will significantly degrade its performance. The company also points out that their tubes have been tempered by a controlled burn-in procedure, permitting extended performance of up to two years without sonic degradation.

A nice feature of the Premier One is its output-tube bias-adjustment system. The amplifier is connected to a loudspeaker, the preamplifier to the amplifier with the volume control fully off, and no signal is applied to the amplifier. Through the perforated metal cover of the Premier One, screwdriveradjustable controls (one for each output tube) are turned clockwise until an associated red LED is illuminated. Next, the controls are turned counter-

17 mg. "tar", 1.3 mg_nicotine av per cigare te by FTC method.

Vinston

Excellence. The best live up to it.

> Warning: The Surceon Genzral Has Determined That Cigarette Smoking Is Dangerous to Your Health.

The conrad-johnson Premier One and Three do, indeed, present a broad sound stage and a great sense of depth.

clockwise until the LED is just extinguished. After a 30-minute warming period, the procedure is repeated and that is all there is to do. With this biasing system, it is not necessary to buy output tubes in matched pairs. In use, the Premier One generates quite a bit of heat, but not as much as some Class-A amplifiers; it operates in Class AB.

Considering that this Premier One is a tube amp, its rated hum and noise figure is extraordinarily low, 100 dB below full power output. That is right in line with noise figures of top-quality transistor amplifiers. Frequency response of the Premier One is rated within ± 0.5 dB from 20 Hz to 20 kHz. This unit costs \$4,350.

The conrad-johnson Premier Three is the Premier One's companion preamplifier. It measures 19 in. W × 51/4 in, H × 121/4 in, D. The unit has an attractive gold finish and solid-metal control knobs for volume, balance, and mode and input selection. Pushbuttons control on/off, muting, and tape monitor. There are two tape monitor functions and two main outputs. The rear panel has inputs for phono, AUX, tuner, and tape record in and out. Two switched and two unswitched a.c. receptacles are provided. Herewith is conrad-johnson's description of the Premier Three preamplifier circuit:

"The Premier Three phono stage consists of two stages of cascode triode pairs. This provides sufficient open-loop gain to achieve optimum feedback ratios even at bass frequencies. The second stage is direct coupled to a cathode follower which drives the feedback loop as well as the output. Phono equalization is accomplished by RC networks in the feedback loop. A generalized anode follower configuration on the second cascode stage tailors the circuit's open loop response to maintain a constant feedback ratio across the audio spectrum

"The line amplifier stage uses two triode amplifiers, separated by a cathode follower which maintains openloop phase linearity at high frequencies. The second amplifier stage is direct coupled to a cathode follower to achieve low output impedance.

"Plate voltages are supplied by a separate circuit for each channel. Spe-

cial voltage regulators effectively isolate the two channels as well as eliminate line voltage fluctuations. The regulators achieve an extremely low impedance supply for the audio stages.

"Filaments are operated at a regulated d.c. voltage to eliminate coupling of subsonic line voltage disturbances to the audio signal."

Phono input is the industry standard 47 kilohms and 100 pF. RIAA equalization is within 0.25 dB from 20 Hz to 20 kHz. Phono overload is in excess of 500 mV at 1 kHz. Phono gain is 40 dB, and phono hum and noise is 72 dB below 10 mV.

The phono input is for moving-magnet cartridges, but I am a bit surprised that no moving-coil phono input was provided on a preamplifier of this price (\$2,850) and sophistication.

As in the Premier One, the Premier Three's tube complement (two 12AX7s, five 5751s, and two 5965s) has undergone the special burn-in procedure for extended life. And here, too, conrad-johnson does not recommend the use of foreign tubes.

The high-level gain for the Premier Three is 28 dB, and maximum output is 25 V. Response bandpass is 2 Hz to more than 100 kHz. High-level hum and noise is 84 dB below 2.5-V output. Total harmonic and intermodulation distortion are specified as less than 0.05%.

I hooked the Premier Three into the Premier One and added a Sota Star Sapphire vacuum turntable with Sumiko's The Arm and a new Grado Signature Eight phono cartridge. I also used Technics, Kyocera and Sony CD players, the Sony PCM-F1 digital processor, and my Ampex 440C open-reel recorder. In other words, I had plenty of top-quality input sources. I used a number of speakers, ranging from Quad ES-63s and B & W 801s, to IMF Monitor Sevens and the new Duntech PCL-3 planar wall loudspeakers.

Did I perceive the same qualities of performance as the "tube freaks"? It is best to remember I had not listened to a tube preamplifier/amplifier combination for many years, especially units with this degree of sophistication and quality. I was very pleasantly surprised by many of the things I heard, less so with some other things. The conradjohnson Premier Three and Premier

One did, indeed, present a broad sound stage, a great sense of depth, and more retrieval of hall ambience (with selected recordings). There was an airiness, a transparency, and a more evanescent quality to the sound. especially notable with strings and woodwinds. The smoothness tube lovers prefer was certainly evident. Transient response from piano, percussion, and guitar was fast and clean but not with the super-fast attack of amplifiers like the Levinson, Krell, and Citation XX. Bass response was better than is traditionally expected of tube amplifiers. It was clean and extended, but the lower damping factor meant less control and a thickening in the lowest frequencies. However, it was not tubby and should be fine except with speakers which produce a really lumpy low end. Vocal and choral work fared very well, with a fine sense of presence and no blurrina

With digital vinyl, CDs and digital tape, did the tube equipment produce sound any different than solid-state units do? Not appreciably. In some of the shriller CDs, the sound did seem to smooth out somewhat. Did all the nice things I heard add up to this muchabused term, musicality? Can musicality equate with accuracy? Is it more of a euphonic coloration (a phrase beloved by the little magazines) than a superior reproduction of sound? Perhaps it is like a well-known and expensive phono cartridge, of which auditioners say, "If it doesn't sound like music, than that is how music ought to sound.

In several months of use, I found the conrad-johnson Premier One and Premier Three very reliable, and all controls were very smooth and positive in operation. These components reproduce recorded music with all the parameters so beloved by the tube cultists. Their sound falls extremely easy on the ear.

(*Note:* In my April and May columns, I inadvertently caused some confusion as to the location of two companies. Duntech loudspeakers are imported by W & W Audio, 4821 McAlpine Farm Rd., Charlotte, N.C. 28226. Components developed by Win Labs are available through Tru-Sonics Marketing, 7320 Hollister Ave., Goleta, Cal. 93117.—*B.W.*)





HOLOGRAPHIC INTERFEROMETRY DEMONSTRATION SHOWING DISTORTION IN A CONVENTIONAL SPEAKER AT 265 Hz

HOLOGRAPHIC INTERFEROMETRY DEMONSTRATION SHOWING NO DISTORTION IN A SONY APM SPEAKER AT 265 Hz

WHY WASTE THE PERFECTION OF DIGITAL SOUND ON THE IMPERFECTION OF A CONVENTIONAL SPEAKER?

As truly remarkable as the digital compact disc is, it has one equally remarkable side effect. Namely, along with taking the mask off sound, it also unmasks the flaws in your loudspeakers.

Distortions like "cone flexing," "split vibration" and

"cavity effect," which were heretofore barely audible, are now discernible when listening to music.

To eliminate the flaws inherent in every conventional driver, Sony has radically redesigned the speaker from the bottom of the woofer to the top of the tweeter.

The buckling, flimsy paper cones have been replaced by a rigid, aluminum honeycomb construction.



Because it's flat, it eliminates cavity effect. Because it's aluminum, it resists bending—a major cause of distortion in paper drivers. Yet it's light in weight for truly excellent transient response.

But Sony goes further. APM drivers are square to dramatically reduce split vibration.

For a most convincing demonstration call 1-800-222-SONY for the name of your nearest APM dealer, and audition the first speakers of the digital age from the people who were present at its creation.



© 1984 Sony Corp. of America, Sony Drive, Park Ridge, NJ 07656. Sony is a registered trademark of the Sony Corp.

Enter No. 48 on Reader Service Card

ALMOST FREE SAMPLES


GITAL DO

'm back again for a third installment, encouraged by positive comments from people who are enthused about digital audio and anxious to learn more. Surprisingly, a lot of you have confessed that you still haven't heard true digital reproduction: I strongly encourage you to visit a good stereo shop and take a listen, because I think you'll like it. Meanwhile I hope these columns pique your curiosity, sustain your interest, and develop your understanding of digital audio. Thus, I'm forging ahead with more theory and explanation; stick with it and soon you'll be a bonafide digital audio expert.

So far we've discussed numbers, information, civilization, reality, and motorcycles. Our next topic relates to all of these, as well as everything else in the universe. First, some observations: Digital information can exist only in pieces, as discrete values, as numbers.

And that is a vastly different approach than with analog, in which one continuous, infinitely indivisible value is recorded. At first glance, you might think you're getting less for your money with digital—a finite number of fixed values as opposed to an infinitely changing one. In actuality, digital is often the better deal because we can more precisely manipulate discrete values and thus get more and more accurate information from the recorded data. That, more or less, is why digital computers are taking over the world.

With analog recording, we merely rolled tape or cut a groove, but with digital we must choose numbers. The first question we are faced with is: How many numbers do we want? In other words, how often do we record a data point? That is, how fast do we sample? And the idea of sampling is bound with the idea that relates to everything in the universe—and that is time. It is important for us because what we are dealing with is time sampling. This is the essence of what makes digital tick.



Speaking of ticking, and time, let's try a clock analogy to illustrate how a digital music system might differ from an analog system. Time seems to flow continuously (more on that later), and the hands of an analog clock sweep across the circle of hours, covering each part of time. A digital readout clock also tells time but with a discretely valued display; in other words, it displays a sampled time. It's the same with music. Music varies continuously in time and may be recorded and reproduced either in continuous analog form or time-sampled digital form. Just as both clocks each tell the same time, both types of recordings each play the same music.

Intuitively, a nagging question presents itself at this point in time. If a digital system samples discretely, what happens in between samples? Haven't we lost the information going on between samples? The answer, intuitively surprising, is no; given correct conditions, no information is lost. The samples contain the same information as the conditioned, unsampled signal. To illustrate this, let's try another analogy.

Let's suppose we mount a movie camera on the handlebars of a motorcycle and go for a spin, up and downhill, over smooth pavement and some not so smooth. and then we head back and process the film. When we audition our piece of avantgarde cinema, we discover that the discrete frames of film successfully come together to reproduce our ride, uphill and down; it looks great. But when we come to some bumpy pavement, our picture is blurred, and we ascertain that the quick movements were too fast for each frame to capture the change. We draw the following conclusions: If we increased the film speed, using more frames per second, we would be able to capture quicker changes. And if we complained to City Hall and had the bad pavement smoothed, then there would

be no blur even at slower frame speeds, and our movie would perfectly reproduce our motorcycle ride (except our hair wouldn't be blowing in the wind). We settle on a compromise; we have the roads fixed so no one feels the bumps, and then we use a film speed adjusted for a clean picture.

Just as the discrete frames of a movie create moving pictures, the samples of a digital audio recording create time-varying music; there is little conceptual difference between the visual and aural systems. In a digital audio system, we must smooth out the bumps in the incoming signal; specifically, it is low-pass filtered at 20 kHz. When this above-audibility filtering is accomplished, we can successfully sample the signal such that there is no loss of information between the sampled signal at the output and the smoothed signal at the input. It is not an approximation; it is exact. When the input is smoothed, we can compute all the intervening values without error and thus re-create the original wave-

The Easiest Way to Perfect Reception.



ONKYO Receivers & Tuners with APR® Automatic Precision Reception.

Onkyo's new receivers and tuners with Automatic Precision Reception guarantee the best FM reception possible. And, that's a fact you can hear for yourself.

Our test bench pholo shows how all tuners are performance verified. Special equipment generates FM test tones and sends them via cable to the test unit. Unfortunately, this does not take into account actual reception conditions like distance, local terrain, buildings and antenna type. Conditions that definitely affect a tuner's performance.

Onkyo's special APR circuitry prevents these real world problems from interfering

with your listening enjoyment. As each station is tuned, the microprocessor controlled APR system automatically analyzes the incoming FM signal and controls the most important reception modes: local/distant input sensitivity, stereo/mono and Automatic High Blend on/off, all in a fraction of a second. On other tuners and receivers, you may have to make these adjustments yourself as each station is tuned.

Compare the ease of tuning Onkyo's APR system offers with conventional tuner design. You'll see why APR is really "the easiest way to perfect reception."



Artistry in Sound 200 Williams Drive, Ramsey, NJ 07446

Enter Lo. 35 on Reader Service Card


Just as discrete frames of a movie create moving pictures, samples of a digital audio recording create time-varying music.

form smoothed at the outer limit of audibility. And fortunately, the sampling rate required to achieve this is well within our technology. The Nyquist sampling theorem shows that we must sample at a rate twice the highest throughput frequency to achieve lossless reproduction. Thus, for an input signal extending from 0 Hz to 20 kHz, we must sample at twice the highest frequency, or 40 kHz. And that is essentially what manufacturers have adopted, with a guardband to make life easier on their hardware engineers; they need a little leeway because the analog filters used cannot cut off as suddenly as the sampling theorem would like. Thus, a few thousand hertz are allowed for the filter to sufficiently attenuate the signal. An alternative approach to these so-called brick-wall filters is the oversampling technique, in which the sampling rate is effectively extended to permit less drastic filtering. Regardless of the hardware design, the Nyquist theorem must be observed, and sampling must occur at least at twice the highest signal frequency. Compact Disc players, for example, sample at 44.1 kHz. Thus, 44,100 times a second, a CD player outputs a value. With stereo, that's 88,200 times per second. And over the course of an hour, that's about 3.2 million samples. For a Compact Disc costing \$15, this means you're paying about 0.0005¢ per sample-almost free. At any rate, the point is clear: A smoothed signal may be sampled, stored in discrete values, desampled, and reproduced without any loss

Of course, this discussion doesn't close the book on sampling. Later, we will discuss exactly why we have to have a low-pass filter at the input of a digital music system (and at the output, too), what happens if we don't, and why some digital systems choose sampling methods which require rates in the megahertz range. And time sampling is only half the battle; a digital system must also be able to determine the actual numerical values it will use at sample time to represent the original waveform's amplitude; we'll byte into that guestion next month.

Oh, I almost forgot! I mentioned that time *seems* to be continuous. However, some physicists have recently suggested that, like energy and matter, time also might come in discrete packets. Just as this magazine consists of a finite number of atoms, the time it takes you to read the magazine might consist of a finite number of time particles called "Nows." Specifically, the indivisible period of time might be 1×10^{-42} seconds (that's a 1 preceded by 41 zeros and a decimal point).

The theory is that no time interval can be shorter than this, because the energy required to make the division would be so great that a black hole would be created and the event would be swallowed up. If any of you out there are experimenting in your basements with very fast sampling rates, please be careful.



AUDIO/JUNE 1984

31

NAME STREET

STATE

ZIP

CITY

SDA SDA PEAKER Designed-In Stereo

MATTHEW POLK

hen made commonly available in the 1950s. stereo revolutionized the quality of reproduced sound. Originally conceived before the turn of the century, stereo reproduction was not made practical until the invention of a stereo disc recording and playback system at Bell Labs during the early 1930s. Due to the economic effects of the Depression and the turmoil of World War II, stereo was not introduced to the general public until the 1950s. In the interim, many fundamental works on acoustics and sound reproduction were written, but from a strictly monaural point of view. A framework of monaural theory was created, within which sound-reproducing equipment, mainly transducers, was designed and its performance judged. Stereo, in no small measure, owed its success to its superficial compatibility with existing monaural equipment and the fact that engineers could apply familiar monaural concepts to the design of equipment for stereo. The first stereo systems offered were, in fact, two separate and complete mono systems linked by a common volume control and fed by a "new" stereo disc player. The concept of stereo as "dual mono" reproduction continues to this day, especially as regards the design of loudspeakers. In addition, criteria for measuring the performance of the equipment also remain unchanged from the days of monaural reproduction.

Matthew Polk is Chairman of the Board and Vice President/Engineering of Polk Audio, Baltimore, Md.

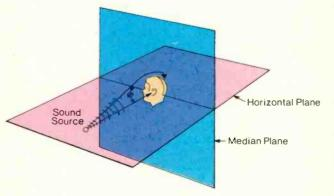
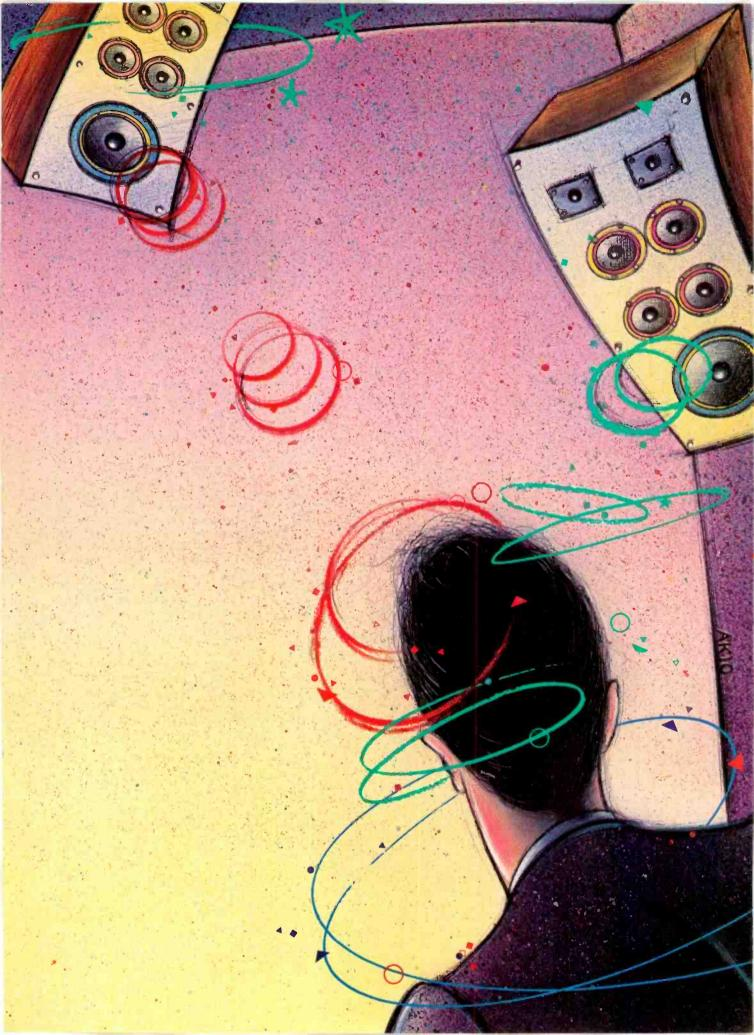


Fig. 1—Localization by Interaural Intensity Differences.

Mono Versus Stereo

Stereo is an essentially psychoacoustic phenomenon. That is, a listener is required for the sound localization process to take place. Early experimentation with reproduction of sounds in stereo revealed that the human hearing process perceived certain limitations in the sonic image produced by multiple speaker systems. Using essentially the same speakers as had been used in earlier mono systems, the sound field was perceived to be limited by the physical positions of the loudspeakers. Despite this limita-



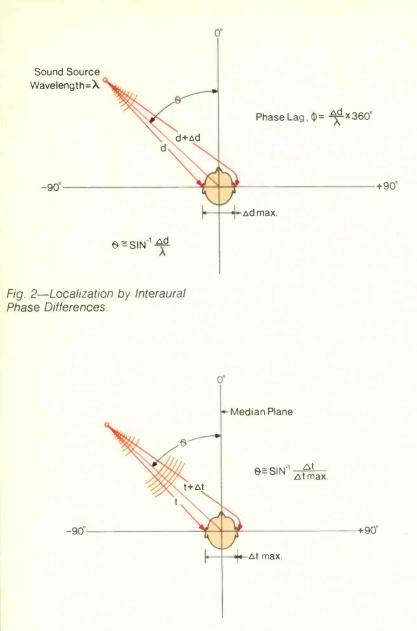


Fig. 3—Localization by Interaural Time Delay (ITD), where t is the time required for sound to reach the

tion, stereo imaging was a great improvement over the monaural image, and stereo became an unqualified success. Once stereo was firmly established, attempts were made to present a more complete sound field, the most notable of these attempts being the ill-fated four-channel systems of the '70s. In the mid-'70s, several of us at Polk began to wonder whether it was necessary to use additional channels to create a more realistic sonic image. We could show that, in theory, there was enough information contained in two normal stereo channels nearest ear and Δt is the delay in reaching the other ear, also known as the Interaural Time Delay.

to define at least a 180° sound stage, and indications were that even more might be possible. This gave us confidence that a more complete sound stage might be reproduced from existing stereo recordings. Recognizing that the equipment being used to reproduce stereo was basically unchanged from monaural equipment, we saw that we would have to expand our concept of what the equipment was being asked to do. More than asking the equipment simply to reproduce an input signal, we proposed to make the equipment work with, rather

than against, psychoacoustic principles, to re-create a sound stage in the listener's mind.

Directional hearing is primarily a binaural process. In simplest terms, the brain compares the sounds heard by the two ears and uses the difference to determine the direction and distance of the sound source. The differences between the sounds at the two ears are perceived in three ways: Intensity, phase, and arrival time. (See Figs. 1 through 5.)

In each case, the listener uses two signals, one at each ear, to localize the sound source. However, a stereo system has two speakers, and will provide the listener with a total of four signals (see Fig. 7). The sound from each speaker that crosses the listener's head to the opposite ear is known as interaural crosstalk. Experimenters in directional hearing were the first to be troubled by interaural crosstalk since its existence prevents the independent control of phase and arrival time of sounds at each ear. Interaural crosstalk was also thought to be the primary cause for the limitations on stereo imaging. The obvious solution was, of course, to use headphones, thereby eliminating the interaural crosstalk sound paths. This was a very satisfactory means to an end for psychoacoustic research, but it was not as successful in the reproduction of music. Although the elimination of interaural crosstalk seemed to give significant advantages to headphones, the phones still failed to produce a convincing sonic illusion. Clearly, there were numerous questions still to be answered about the stereo imaging process before approaching the final question of how the reproducing equipment should interact with the listener to produce a believable sonic illusion.

It seemed natural to focus on the last link in the reproducing chain, the loudspeaker, in an effort to develop the necessary understanding and control of the stereo imaging process. The fact that two loudspeakers could produce a phantom image between them was well known; the basic mechanism is shown in Fig. 7. The major difficulty here is that the two speakers will provide the listener's ears with four signals, whereas only two can be properly used. To avoid confusion, the hearing mechanism selects only one of the two sounds at each ear, according to a principle known as the precedence effect. First described in 1949 by Helmut Haas, the precedence effect simply states that only the first arrival at each ear will be used for directional location (see Fig. 6). It is not difficult to apply this concept intuitively to the stereo listening situation shown in Fig. 7. If both speakers produce the same sound at the same time, the first sound to arrive at each ear will be the direct sound from the speaker on that same side. The second sound at each ear will be the interaural crosstalk signal which has been delayed by traveling the extra distance across the listener's head. Since the direct sounds arrive first, they will be the only ones considered, and since they arrive coincidentally, and with near-equal loudness, the listener will perceive a phantom sound source as if it were centered between the speakers.

Although this situation was easy to analyze intuitively, we realized that more complex cases would be easier to approach with an appropriate mathematical notation. Two quantities characterize each of the signals arriving at the listener's ears, arrival time and intensity. Ignoring any electrical delays, the arrival time of the sound will be proportional to the distance traveled in reaching the ear. Relative intensity is easily expressed as a ratio. So, the signals reaching the ears can be expressed as a function of the time required to reach the ear, multiplied by the sound intensity relative to that at the other ear.

Accordingly, the left and right loudspeaker signals were considered as functions of time. If the time required for the sound from the left loudspeaker to reach the left ear is t, that signal at the left ear would be written as L(t). If the interaural time delay for the same signal to pass across the listener's head to the right ear is Δt_i , then the time required for the left signal to reach the right ear will be t + $\Delta t_{\rm f}$. That crosstalk signal would then be written as $L(t + \Delta t_i)$. Using this notation, the signals at each ear in Fig. 7 will be:

Right Ear

 $Re = R(t) + L(t + \Delta t_i)$

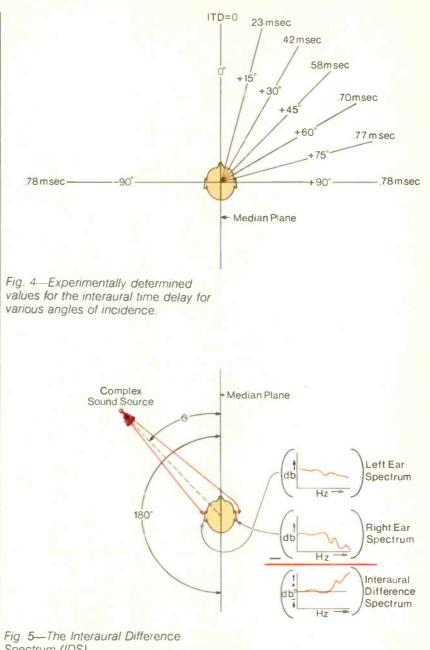
Left Far

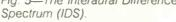
 $Le = L(t) + R(t + \Delta t_i)$

(1b)

(1a)

From this point on, I will use Δt_1 as the notation for the interaural time delay associated with the positions of the loudspeakers





Interaural Crosstalk Distortion

Two speakers will produce a convincing center image-but what happens as the image moves to the side? In Fig. 7, each ear receives two signals, the direct sound followed by the interaural crosstalk signal (Eq. 1). Turning the right speaker off would represent the most extreme leftward shift of sonic image on the basis of interaural intensity difference. Only one signal at each ear would remain:

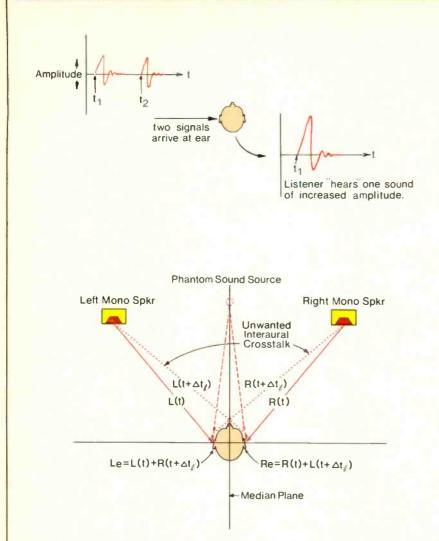
Re =	L(t +	Δt_i)
Le =	L(t)	

(2a)

(2b)

In the absence of a right-speaker signal, the crosstalk signal becomes the first right-ear arrival and causes the sound to be perceived as coming from the left loudspeaker. The same would happen on the other side if the leftchannel signal were turned off. The presence of the interaural crosstalk signals effectively cuts off the sound stage at the loudspeaker positions.

Suppose that one channel is delaved relative to the other. This also will cause the sonic image to shift. If right is delayed by Δt relative to left, we have:



(3a)

(3b)

Fig. 7—Stereo localization of a phantom source. If left and right channels are of equal loudness and

 $Re = R(t + \Delta t) + L(t + \Delta t_i)$ $Le = L(t) + R(t + \Delta t + \Delta t_i)$

As the right-channel delay increases, the sonic image will shift progressively to the left. As long as the delay of the right channel, Δt , is less than the interaural delay, $\Delta t_{\rm h}$ for the left-speaker crosstalk signal, localization will be controlled by the rightchannel signal. When the right-channel delay exceeds the crosstalk delay, the interaural crosstalk signal will become the first arrival and will again limit the image shift to the position of the loudspeaker. It began to appear to us that the existence of the interaural crosstalk signals caused the stereo image to be linked more to the positions of the loudspeakers than to the musical content of the stereo signals.

Next, we tackled the problem of

leave the speakers at the same time, the sound will seem to originate directly between the speakers.

headphones. Despite the fact that headphones eliminate interaural crosstalk, they still do not usually produce a convincing stereo image. We looked again at one channel delayed relative to the other. The signals at the ears for headphones were the same as those in Eq. (3), but without the crosstalk terms. Accordingly, for right delayed relative to left:

$Re = R(t + \Delta t)$	(4a) (4b)
Le = L(t)	(4b)

Assuming the left- and right-ear signals are of roughly equal intensity, localization of the sound will be entirely controlled by the time delay, Δt . The sonic image will shift to the left as the magnitude of the delay increases. When the delay becomes equal to the maximum naturally occurring interaural

time delay, Δtmax (see Fig. 3), the sonic image will be shifted all the way to the left. If the delay between channels increases further, what will happen? The image can shift no further! The directional hearing mechanisms are closely related to the physical dimensions of the head and ears. The maximum naturally occurring interaural time delay (ITD) corresponds to the distance between the ears, roughly 63/4 inches. If the apparent ITD presented by the headphones is increased to correspond to a distance of several feet, the listener cannot respond in any predictable way. It would be like trying to locate the direction of a sound while holding long cardboard tubes against each ear.

As we saw in Eq. (3), the interaural crosstalk signals produced by loudspeakers limit the side-to-side image shift. But, in doing so, they also prevent the problem of non-localizable sounds that occurs with headphones. In Fig. 8, sound sources A through F are shown being recorded by two microphones set the same distance apart as a person's ears. Loudspeakers tend to localize everything as being in front. This is because the positions of the loudspeakers forward of the listener. obviously, must create the appropriate frequency spectra at each ear for forward localization. The bottom half of Fig. 8 shows the apparent positions of the sounds when played back over two mono loudspeakers. Due to the limitations we have just discussed, the sonic images of sounds C through E will "pile up" in the same direction as the left loudspeaker while the sounds A and B will have distinct images between the speakers.

Although this piling up of sound images is observed on many recordings, the prediction that the image could spread no further than the loudspeaker positions was initially disturbing. Sometimes a single pair of loudspeakers can produce a sonic image which extends slightly outside the bounds of the speaker positions. We realized that in each case where we had observed this, the speakers were placed very close to the listener and had some unusual directional characteristics which, we speculated, were contributing to a partial elimination of interaural crosstalk sound paths. This was not a measurable phenomenon, but it opened our minds to the idea that interaural crosstalk could be eliminated by acoustic methods.

The Full Potential of Stereo

Although binaural recording techniques have produced startling results with headphones, our goal was to reproduce a more complete sound stage from existing stereo recordings. Binaural recordings being in regrettably short supply, we realized that, whatever system was devised, it would have to cope with the broad range of available recordings. Consideration of prevalent recording practices within the context of the directional hearing mechanisms had revealed that the sound imaging abilities of both loudspeakers and headphones were limited, but in different ways. The width of sound stage presented by loudspeakers is limited by interaural crosstalk. The stability of the sonic image of headphones is limited by the lack of realistic directional cues. This meant that we would have to do more than eliminate interaural crosstalk. In addition, we would have to find a way for the directional cues contained in the recordings, such as they are, to reach the listener's ears in a manner acceptable to the hearing process.

Rather than trying to imagine what nature of speaker system might do all of these things and still sound good, it seemed more appropriate to try to capture our needs in mathematical notation. We wanted a system which, when balanced all to one channel, would provide the listener with a sonic image directly to the side, at 90°, but which would remain stable regardless of the interchannel delay. The signals required for a left-side signal would be:

Re = R(t)	(5a) (5b)
Le = $R(t + \Delta tmax)$	(5b)

Conversely, a right-side signal would be:

Re = L(t +	کtmax)	(6a)
Le = L(t)		(6b)

Adding these will give the more general case for both channels operating:

Re = R(t) + L(t +	∆tmax)	(7a)
Le = L(t) + R(t + t)	∆tmax)	(7b)

The second term at each ear looks very much like a crosstalk signal with an ITD equal to Δ tmax, but in reality it is sort of a stabilizing dimensional signal which limits the perceived ITD to values within the naturally occurring range.

A Directional Hearing Primer

Directional hearing works mainly by comparing the sounds heard by the two ears of a listener. Specifically, three quantities are compared, intensity, phase, and arrival time. A sound arriving from one side of the head will be partially blocked in reaching the ear on the other side, giving rise to a difference in loudness between the two ears (see Fig. 1). The precise difference created depends both on the angle of incidence of the sound and on the frequency. The unique combination of loudness difference and frequency is linked to the angle of incidence of the sound in the horizontal plane. High frequencies are blocked more easily by the head, leading to greater loudness differences.

Intensity differences also play a role in locating complex sounds. For a given angle of sound incidence, each frequency has its own characteristic loudness difference. The sum of these will create an interaural difference spectrum (IDS) which corresponds to a specific angle of incidence (see Fig. 5). The exact characteristics of these difference spectra enable the listener to distinguish between sounds coming from the front and sounds coming from the rear.

In addition, the hearing mechanism is sensitive to the difference in relative phase of a sound which appears at both ears, though this is limited to continuous tones. A sound arriving from one side of the head experiences a time delay in reaching the farther ear. The listener senses an interaural phase difference which depends on the angle of incidence of the sound and on the frequency (see Fig. 2). However, for higher frequencies the phase lag may become greater than 180° and hence indistinguishable from a phase lead in the opposite direction. Appropriately, the hearing mechanism is relatively insensitive to phase differences above 900 Hz, a frequency whose halfwavelength is nearly equal to the interaural distance.

Transient sounds are localized mainly on the basis of the difference in arrival time at the two ears. Since most naturally occurring sounds are transient, this is both the most important and most accurate method of directional location. The interaural time difference (ITD) increases roughly as the sine of the angle of sound incidence up to 90° left or right of the median plane. At this point the sound must travel entirely across the head to reach the far ear, and the ITD becomes equal to Δ tmax (see Fig. 3). Figure 4 shows experimentally determined values of ITD versus angle of incidence.

Finally, two related mechanisms, forward masking and the precedence effect, help the listener to discriminate between the many sounds reaching the ears at any given time (see Fig. 6). Basically, if two similar sounds of equal loudness arrive at one of the listener's ears separated by a short period of time, the listener will hear only one sound but of greater loudness than either of the individual sounds. The maximum interval for forward masking of musical sounds in a live room is about 35 mS. However, the maximum interval for masking of test clicks over headphones may be as low as 3 mS. The precedence effect is observed in the case of two signals at each ear, where the perceived direction of the sound source will be determined on the basis of the arrival of the first sound at each ear

An example of phantom source localization from two speakers is shown in Fig. 7. Here, each ear receives two signals, one from each speaker. However, due to the precedence effect, only the first sound at each ear is considered. These are the direct sounds from each speaker, labelled L(t) and R(t). If the listener is centered between the speakers, these sounds will arrive at the same time. If they are also of approximately equal loudness, a phantom sound source will be perceived midway between the speakers.

In practice, most stereo image location takes place on the basis of intensity differences. This is due to the existence of interaural crosstalk signals which restrict the possible range of interaural time delays. As shown in Fig. 8, the location of phantom sound sources is limited to within the loudspeaker positions. *M.P.*

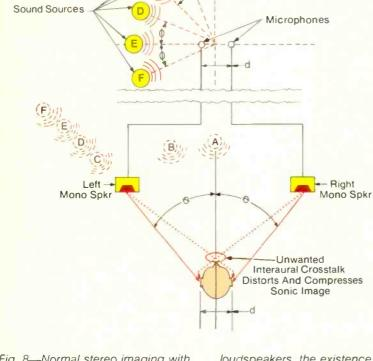


Fig. 8-Normal stereo imaging with sounds recorded by two microphones at locations A through F. When reproduced by two mono

At this point, we made a decision that the sound sources, whatever they might be, should be placed in a forward position relative to the listener. This would eliminate the need for any complicated filtering to replicate the necessary interaural intensity differences for forward localization of sounds. However, if the sound sources were loudspeakers we would again be limited by the existence of interaural crosstalk signals. If we include the crosstalk signals in the expressions for the idealized signals above, we then have:

 $Re = R(t) + L(t + \Delta t_i) + L(t + \Delta tmax) (8a)$ $Le = L(t) + R(t + \Delta t_i) + R(t + \Delta tmax) (8b)$

The second term at each ear is the crosstalk signal, which arrives earlier than the desired dimensional signals represented by the third terms. In order to take advantage of the later-arriving dimensional signals, the crosstalk signals would have to be eliminated or substantially reduced in loudness. Recalling that we had observed partial loudspeakers, the existence of interaural crosstalk will limit the phantom images to the locations shown in the lower half.

- Right

elimination of crosstalk signals due to unusual directional characteristics. and recalling the well-known phenomenon of low-frequency cancellation between two out-of-phase speakers, we guessed that it might be possible to acoustically cancel the interaural crosstalk signals. If this were done, the signals at the ears would be:

$$Re = R(t) + L(t + \Delta t_i)$$

- L(t + $\Delta t'$) + L(t + $\Delta tmax$) (9a)
Le = L(t) + R(t + Δt_i)

 $- R(t + \Delta t') + R(t + \Delta tmax)$ (9b)

The new third term in each expression should be thought of as a phaseinverted equivalent of the crosstalk signal, timed to arrive at the correct ear at the same time as the original crosstalk signal. This was a very attractive idea, but we were not at all sure how it would be accomplished.

Timing the Delay

In order to cancel the crosstalk, a phase-inverted version of the sound could be acoustically delayed to arrive at the proper ear at the precise time to cancel the crosstalk signal. Creating the acoustic delay is no great troubleyou simply place the sound source farther away. It immediately seemed that if we had two pairs of acoustic sources, it would be possible to do this; the idea was to use one pair to cancel the crosstalk produced by the other. The cancellation source would have to be the same distance from the ear where the cancellation was to occur as the main source whose crosstalk signal was to be cancelled. In addition, the cancellation source should be placed so as to minimize cancellation of the direct sound reaching the other ear. Figure 10 shows an arrangement of drivers which allows the proper cancellation to take place. The signals arriving at the two ears for this arrangement would be:

 $Re = R(t) + L(t + \Delta t_i)$ $- L(t + \Delta t') - R(t + \Delta t' + \Delta t_i) (10a)$

 $Le = L(t) + R(t + \Delta t_i)$ $= \mathbf{R}(\mathbf{t} + \Delta \mathbf{t}') - \mathbf{L}(\mathbf{t} + \Delta \mathbf{t}' + \Delta \mathbf{t}_{1}) \quad (10b)$

Here t + $\Delta t'$ is the time required for the sound from the cancellation drivers to reach the nearest ear. So long as $\Delta t'$ is equal to $\Delta t_{\rm h}$ the main driver crosstalk signals (second term) will be cancelled by the direct sound from the cancellation drivers (third term). The fourth terms are the crosstalk signals generated by the cancellation speakers themselves. For each ear they are the same signal as the direct sound from the main driver (first term), but arrive considerably later. Due to the precedence effect, they will not interfere with the localization process.

The placement of drivers shown in Fig. 10 also answered the requirement that the listening position be flexible. The center-to-center distance between the main and cancellation drivers on each side is the same as the distance between a person's ears, roughly 63/4 inches. As long as the listener remains on the axis between the two speakers and the cabinets face straight forward, sound from the cancellation drivers will arrive at the proper time to cancel the crosstalk signals regardless of how close or far away the listener sits. The remaining problem with this arrangement, however, was the lack of the stabilizing dimensional signals necessary to prevent the type of non-localizable sounds that can occur with headphones. Consider the effect of having no right-channel signal on this system:

In nature, a sound is not normally heard in one ear only, and, presented with such a situation, a listener would not be able to assign an accurate direction to the sound. The solution to this problem was to use a stereo difference signal as both the dimensional and the cancellation signal. The difference signal has long been known to contain mostly ambient information, but in this case, we recognized that its components represented the two signals that we needed. The R - L signal was fed to the right dimensional/cancellation driver, and the inverse signal, L - R, was fed to the left dimensional/ cancellation driver. In each case the positive portion of the difference signal is the stabilizing dimensional signal, while the negative portion is the cancellation signal. The entire system is shown in Fig. 11. The resulting signals at each ear would be:

 $Re = R(t) + R(t + \Delta t') + L(t + \Delta t_i)$ - L(t + \Delta t') - R(t + \Delta t' + \Delta t_i) + L(t + \Delta t' + \Delta t_i) (12a)

 $Le = L(t) + L(t + \Delta t') + R(t + \Delta t_i)$ - R(t + \Delta t') - L(t + \Delta t' + \Delta t_i) + R(t + \Delta t' + \Delta t_i) (12b)

Writing these out in plain language, without reference to the particular speakers, we have:

(Signals arriving at the ear) = (main driver direct signal) + (dimensional driver direct signal) + (main driver crosstalk signal) - (dimensional driver direct signal) - (dimensional driver crosstalk signal) + (dimensional driver crosstalk signal).

In all, each ear receives six signals. For clarity the equation has been labelled to indicate the driver from which the signals originate. Crosstalk signals break the median plane in reaching the ear in question, whereas the direct signals do not. The various time delays are defined as follows:

t = time required for sound from main driver to reach nearest ear.

 $t+\Delta t'=$ time required for sound from dimensional driver to reach nearest ear.

 Δt_i = ITD for main driver crosstalk sound to reach opposite ear.

 $\Delta t' = ITD$ for dimensional driver

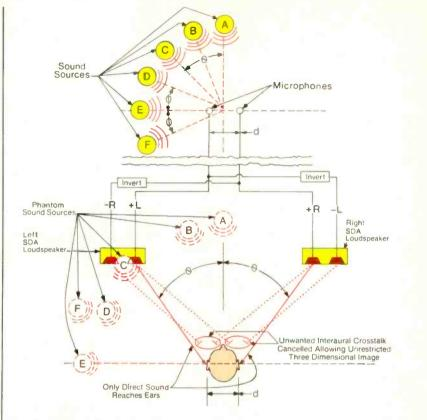


Fig. 9—Stereo dimensional imaging. If the interaural crosstalk signals are cancelled, the stereo stage will be unrestricted, allowing proper imaging

crosstalk sound to reach opposite ear. $\Delta tmax = the maximum naturally oc$ curring ITD.

At this point it appears helpful to explain each term. Term 1: The direct sound from the main driver will be the first arrival at the ear and will be the primary sound used by the localization process when the sonic image shifts for sounds on that side. Term 2: The positive component of the direct sound from the dimensional driver. Since it is the same signal as the first term, but arrives later, it will always be ignored by the localization process. Term 3: The main driver crosstalk signal; if it were not cancelled, it would limit the width of the sonic image. Term 4: The inverted component of the direct sound from the dimensional driver, otherwise known as the cancellation signal. It arrives coincidently with the main driver crosstalk signal and cancels it. Term 5: The inverted portion of the dimensional driver crosstalk signal is also a late arrival and will be ignored in the localization process. Term 6: The positive portion of the dimensional

of sound sources A through E. Sound source F will still be ambiguously located due to the lack of front-toback directional cues.

driver crosstalk signal, or dimensional signal; it insures a stable sonic image by placing an upper limit on the possible values of perceived ITD generated by the system.

Now, if we turn off the right channel sound as we did in Eq. (11), keeping in mind that for this arrangement $\Delta t'$ equals Δt_i , the signals at the two ears are:

$$Re = L(t + \Delta t_i) - L(t + \Delta t') + L(t + \Delta t' + \Delta t_i)$$
$$= L(t + \Delta t' + \Delta t_i)$$
(13a)

$$Le = L(t) + L(t + \Delta t') - L(t' + \Delta t' + \Delta t_i) (13b)$$

With signals at both ears, the listener will have no trouble localizing the direction of the phantom sound source. The perceived ITD will be the sum of $\Delta t'$ and $\Delta t_{\rm l}$, which will produce a phantom image well outside the speaker positions as shown in Fig. 11.

The Stereo

Dimensional Loudspeaker

The stereo dimensional speaker system described here in theoretical

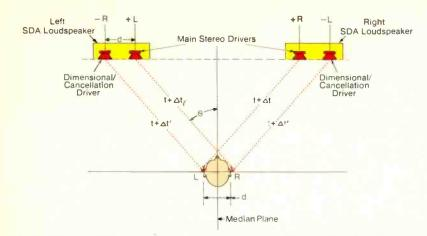


Fig. 10—Geometry for providing flexibility of listener location. Cancellation drivers are placed at the interaural distance from the main drivers and just outside them. The left cancellation driver receives the inverted right signal and vice versa. Proper cancellation of interaural crosstalk will occur for any location on the central axis between the speakers.

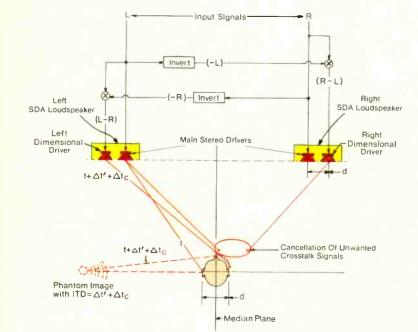


Fig. 11—Block diagram of complete stereo dimensional speaker system. Use of stereo difference signals at the cancellation drivers provides necessary image stabilization cues

terms seems to offer all that we had hoped for. Using the theory we had developed as a guide, we set about constructing prototypes of what we hoped would be the first loudspeaker system capable of realizing the stereo imaging and dimensional capacity of available program material. The prototypes were constructed with four identical sets of drivers for the main and and limits the induced ITD of the system to naturally occurring values. Optimum sound-stage width occurs when the listener forms an equilateral triangle with the speakers.

dimensional arrays. The Polk 6½-inch mid-woofer was used since its size allowed, precisely, for the interaural spacing of 6¾ inches required between the main and dimensional arrays on each side. In addition, the wide frequency response of the driver would cover most of the frequency range crucial for directional location. We constructed a single cabinet to house both

of the driver arrays on each side, which fixed the geometrical relationship between them. The left and right speaker cabinets were interconnected with a cable to provide the components of the stereo difference signal to the dimensional drivers, and a complex crossover matrix was designed to provide the correct frequency response for each array as well as the critically important phase relationships between them. As soon as the prototypes had been debugged, we hooked them up to some music. It was immediately apparent to us that the idea was a success.

As each set of prototypes was completed, tested and evaluated, more unsuspected pieces of information were uncovered. The finished system shown in Fig. 12 contains many important features discovered during the refinement process. For example, phase matching between the main and dimensional arrays was found to be necessary at surprisingly low frequencies, well below 100 Hz. As a result, the main and dimensional drivers of the finished system share the same acoustic volume, ensuring that they will see identical acoustic loading. However, the most significant realization coming out of the refinement process was of the complete inadequacy of our existing measurement techniques to assess the performance of this system. Although we have since made considerable progress in developing a more relevant measurement system, the human ear remains our most discriminating design tool.

Audible Benefits

The finished system, in many respects, has exceeded our expectations. The flexibility of listening position is greater than was expected, allowing not only front-to-back movement, but substantial side-to-side tolerance as well. Analysis of signals at the ears for listening locations off the central axis somewhat justifies this, but predicts a more dramatic image shift than the "changing seats in a concert hall" effect actually observed. More easily explained is the observation that phantom sources localized to the sides seem to remain stationary as the listener moves away from the system, rather than moving with the listener. As we recall from Fig. 11 and Eq. (13), the perceived ITD will be the sum of $\Delta t'$ and Δt_i . Due to the geometry of the system, this quantity will decrease as the listener moves away, causing the sound stage to narrow and preserving the perspective of greater distance. Less explainable, however, is the experience of having some sounds seem to actually originate from the rear of the listening area. Since this occurs primarily on pop recordings, we can only speculate that the recording studio has inadvertently created an interaural difference spectrum appropriate for rearward localization. Nevertheless, the effect is startling.

The newly designed Polk SDA systems are, we think, the world's first true stereo loudspeakers, strongly realizing the capabilities of the stereo medium. The unique ability of the system to place sonic images over an unrestricted stereo stage allows the listener to hear the recorded instruments or vocalists firmly located in the original acoustic environment. In addition, due to the system's preservation of directional information, each sound becomes better separated and more distinct. Crucial to the accomplishment of these sonic goals has been the elimination of interaural crosstalk by effectively cancelling the sounds indicating the loudspeaker positions and replacing them with the correct directional signals for the recorded sounds. Δ

Dimensional Mid-Woofer Dimensional Mid-Woofer Etf Speaker

Fig. 12—Physical configuration of the finished system. The four tweeters and four upper 6½-inch mid-woofers form the main and dimensional driver arrays. The inside array in each

cabinet is the main array, while the other is the dimensional array. The two lower $6\frac{1}{2}$ -inch drivers, together with the passive radiator in each cabinet, operate below 75 Hz.

Bibliography

1. Gatehouse, R. Wayne, ed., *Localization of Sound: Theory and Applica-tions*, Amphora Press (Box N, Groton, Conn. 06340), 1982.

2. Stevens, Stanley S. and Hallowell Davis, M.D., *Hearing: Its Psychology and Physiology*, Acoustical Society of America, 1938; reprinted 1983.

3. Bonade, Arthur H., *Fundamentals* of *Musical Acoustics*, Oxford University Press, New York, 1976.

4. Abel, Sharon M. and Hans Kunov, "Lateralization Based on Interaural Phase Differences: Effects of Frequency, Amplitude, Duration, and Shape of Rise/Decay," *Journal of the Acoustical Society of America*, March 1983, pp. 955-960.

5. Hartman, W. M., "Localization of Sound in Rooms," JASA, Nov. 1983.

6. Snow, William B., "Basic Principles of Stereo Sound," *Journal of the Society of Motion Picture and Television Engineers*, Nov. 1953.

7. Wallach, Hans et al., "The Precedence Effect in Sound Localization," *Journal of the Audio Engineering Society*, Dec. 1973. 8. Haas, Helmut, "The Influence of a Single Echo on the Audibility of Speech," *JAES*, reprinted March 1972. 9. Fay, Richard and George Gourevitch, eds., *Hearing and Other Senses: Presentations in Honor of E. G. Wever*, Amphora Press, Groton, Conn., 1983. 10. Buijis, J. H., "Binaural Recordings and Loudspeakers," *Wireless World*, Nov. 1982.

11. Hirata, Y., "Improving Stereo at Low Frequencies," *Wireless World*, Oct. 1983.

12. Willocks, M. and G. Badger, "Surround Sound in the Eighties—Localization and Pyschoacoustics," Preprint No. 2029 (H7), 74th AES Convention, Oct. 1983.

13. Bauck, J. L. and D. H. Cooper, "On Acoustical Specification of Natural Stereo Imaging," Preprint No. 1649 (H7), 66th AES Convention, May 1980. 14. Goldmark, P. C. and J. M. Hollywood, "Psychoacoustics Applied to Stereo Reproduction Systems," *JAES*, April 1959.

15. Egan, James P. et al., "Some Factors Affecting Multichannel Listening," *JASA*, Sept. 1954. 16. Sandel, T. T. et al., "Localization of Sound from Single and Paired Sources," JASA, Sept. 1955. 17. Hafter, E. R. et al., "Detection of Interaural Differences of Intensity in Trains of High Frequency Clicks ...," JASA, May 1953.

18. Penfold, R. A., "A Headphone Listening Enhancer," *Hi-Fi News*, Aug. 1982.

19. Hodges, Ralph, "Multi-Channel Listening," *Stereo Review*, April 1971. 20. Feldman, Leonard, "On Matrix Quadraphonic Systems," *Audio*, Oct. 1971.

21 Lawrence, Chester H., "4-Channel Adapter Roundup," *Radio-Electronics*, March 1972.

22. "Four-Channel Stereo," High Fidefity, Jan. 1971.

Kampel, I. J., "Living with Surround Sound," *Hi-Fi News*, Jan. 1971.
 Gerson, Michael, "Surround Sound from 2-Channel Stereo," *Hi-Fi News*, Aug. 1970.

Gerson, Michael, "A Year of Surround Sound," *Hi-Fi News*, Aug. 1971.
 Hafler, David, "Two Channel Quadraphony," *Hi-Fi News*, Aug. 1970.

SPEAKER IMPEDANCE



RICHARD C. HEYSER

A loudspeaker's actual impedance can vary widely from the specified value. A close look at the speaker's complex impedance can reveal problems the designer ignored.

o impede means to obstruct or hinder. The electrical impedance of a loudspeaker is a measure of the amount by which it impedes the passage of current. The higher this impedance, the more voltage it takes to pass current through the speaker. Impedance is measured by determining the voltage required to pass a fixed amount of current.


It is important to know the loudspeaker impedance because this determines the type of effort which the power amplifier must exert in order to deliver clean sound. In addition, the subtle wiggles and bumps on an impedance plot often give telltale clues concerning how well or badly the loudspeaker has been designed.

Impedance comes in two types: A resistance part and a reactance part. This is because a loudspeaker can temporarily store some of the energy it gets from the amplifier, as well as dissipate that energy in the form of heat and sound. The part that represents dissipation is resistance; the part that represents storage is reactance. The unit of measurement is the ohm. One ampere of current produces one volt drop across one ohm impedance.

Audio produces two separate impedance plots for our loudspeaker reviews. The first is the total amount of impedance as a function of frequency. Figure 1 is a typical example of the form such a plot may take. The second plot is a breakout of the resistance and reactance, and it may take the form shown in Fig. 2. Both plots describe the same loudspeaker impedance, but from different perspectives.

Before describing how these plots are useful, there is a possible point of confusion which must be clarified. It is a relic of a bygone era that we still try to use a single number for the impedance of a loudspeaker, usually a resistance value of 4, 8, or 16 ohms. Modern loudspeakers, particularly those which incorporate separate units to cover different parts of the frequency range, have anything but a constant impedance. The actual impedance may vary all over the place, yet the specification sheet may, for example, still call it an 8-ohm speaker. That single value is nothing more than a nominal number to be used for crude comparison purposes. The lower the number, the more current needed to deliver the same amount of power. The actual impedance is what we measure and plot for you. That single-number impedance bears a relationship to actual impedance somewhat like that which the EPA mileage estimate bears to what you will actually get from your new car.

Another very important point to bear

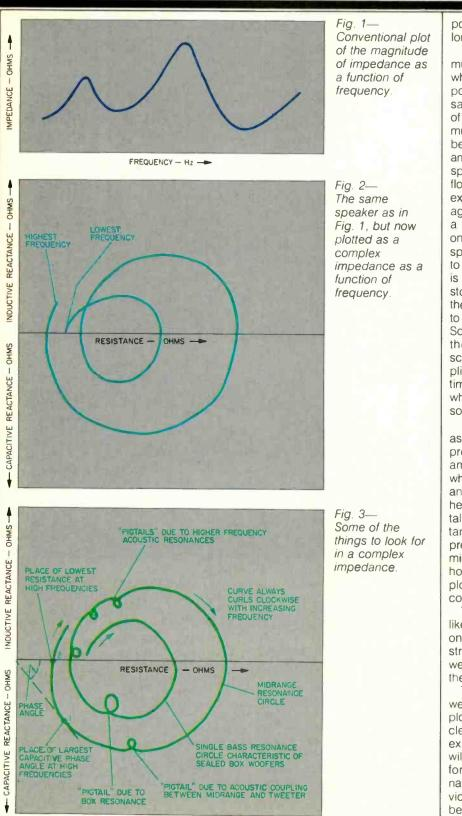


in mind is that an impedance plot is just that, an impedance plot. It is not a plot of sound. Wiggles and bumps in the impedance plot do not signify lack of smoothness of the sound from that loudspeaker.

The impedance plot of Fig. 1 serves two useful purposes: First, it identifies the lowest net impedance that the power amplifier must drive, and second, it shows the way a loudspeaker's net impedance changes with frequency. The smallest wire size to use in hooking up a loudspeaker can be determined by minimum net speaker impedance and how wildly that impedance changes with frequency. This minimum impedance also tells us whether it is safe to hook additional extension loudspeakers to the same power amplifier. Circumstances vary, so the narrative portion of each review is intended to provide user guidance in such matters.

Often, a loudspeaker will have knobs or switches that can be used to change the balance of sound. These adjustments may change the impedance. If that happens, we generate separate impedance plots for each major combination of adjustments.

The complex impedance plot, shown in Fig. 2, is aimed straight at a prime audio question: Why do certain he subtle wiggles on an impedance plot often give telltale clues as to how well or badly a speaker has been designed.



power amplifiers sound bad with some loudspeakers?

At least some part of this problem must be due to the nature of the load which the loudspeaker presents to a power amplifier. During musical passages, as current passes into and out of the loudspeaker, amplifier circuitry must take up the voltage difference between a steady power supply in the amplifier and the voltage which the speaker needs for that current. Energy flow between amplifier and speaker is expressed by the instantaneous voltage and current. If a loudspeaker were a pure resistance load, energy would only pass from the amplifier to the speaker, where it could be converted to heat and sound. But a loudspeaker is not a pure resistor. It grabs energy, stores it, and kicks some of it back at the amplifier as that amplifier attempts to maintain control of signal voltage. Some loudspeakers aggressively fight the power amplifier, kicking and screaming their defiance through complicated musical passages. The only time we are aware of that battle is when we hear something wrong in the sound coming out of the loudspeaker.

Figure 2 plots the reactance, as well as resistance, which the loudspeaker presents to a power amplifier. The amount of inductive reactance, in which the loudspeaker tries to prevent any change in current, determines the height of the curve above the horizontal axis. The amount of capacitive reactance, in which the loudspeaker tries to prevent any change in voltage, determines the level of the curve below the horizontal axis. The horizontal axis plots the resistance, or dissipative, component.

The complex impedance plot looks like a string which has been dropped on the paper. In a sense it is a string, a string that traces out the impedance we encounter as we progress through the frequency range.

The string always curls clockwise as we progress upward in frequency. The plot looks like, and is, circles on circles. The circle form is a fundamental expression of energy exchange. There will be one complete circle component for each condition of energy resonance. As an electromechanical device, the loudspeaker will have a number of impedance resonance modes. complex impedance plot can often show why an amp will sound bad with certain speakers, ones which fight the amplifier.

Woofers show fundamental signatures on this plot. A sealed woofer will have one bass resonance circle, while most vented woofers will have two. This can reveal information that even the loudspeaker designer was not aware of. For example, a poorly sealed system may have an air leak. Can't fool Mother Nature; the leak will show as an unexpected circle in this measurement. This is a clue to degraded lowfrequency performance.

Another situation is the distinction between the nice, simple resonance, generally assumed by designers, and the real world. We know the woofer pushes air and makes sound; the sides of the box also push air and make sound, but that's not what the designer had in mind. The effect of box sound is often visible in our review data as a deformation of the otherwise perfectly circular form of simple bass resonance (see Fig. 3). This will also show up as an apparent clockwise rotation about the origin of the plot by the bass resonance circle.

If the lower bass-resonance frequency in a vented system falls much below 15 Hz, watch out. Subsonic audio components, such as those due to record warp and tonearm resonance, might cause unnecessarily large cone excursions at high sound levels. The sonic effect can be pure mud. It is not the loudspeaker's fault as much as it is the program material's. When it occurs, use a rumble filter to cut out subsonic components.

Sometimes separate drivers in a system will talk to each other, like chatty neighbors over a backyard fence. Acoustic coupling between drivers is always unavoidable, but if improper crossover design allows two or more drivers to carry on simultaneous conversations in the same frequency range, each driver will hear the other talking and show it as a change in impedance. Small extra loops, which look like pigtails added to the string, are telltale clues to this interspeaker chitchat.

Progressing upward in frequency, the string shows wanted, as well as unwanted, resonances. Space does not permit complete discussion of everything to look for, but one condition can cause amplifier distress. Most constant-voltage amplifiers drive resis-

tors and inductive loads better than they do capacitive loads, particularly at high frequencies. Figure 3 illustrates what to watch for. At high frequencies, where slew rate becomes important, point 1 on curve A is a harder load to drive than point 2 because the current demand leads the voltage being controlled. This means that the amplifier must deliver its peak current demand prior to the time that the voltage waveform reaches its peak value. The worst case is reached when the peak current occurs at the same time the voltage is passing through its maximum rate of change. This would be a purely capacitive load, represented by a complex impedance point on the negative vertical axis. Under this condition, the power amplifier must deliver maximum current when there is a very low instantaneous voltage on the speaker but the highest waveform slew rate. (The term slew, or slue, means to turn or swing around. Early gun-control servomechanisms were required to slew the gun mounts at high rates to follow precise pointing signals from the fire-control radars. There was a maximum swinging rate, or slew rate, which the amplifiers could follow and maintain complete control of the gun mount. Thus, by devious pedigree, the term slew rate came to mean maximum voltage rate which an amplifier could deliver.)

The smaller the net impedance at point 1, the harder the drive requirements. If this condition prevails in the upper registers, brass, strings, and vocals can go harsh at high sound levels.

A loudspeaker makes a very good microphone. In the case of the conventional moving-coil loudspeaker system. every sound in your listening room is picked up by the loudspeaker. The sounds are converted to current, which the loudspeaker tries to drive back into the power amplifier. It does this even when the power amplifier is supplying an audio program. If you could hook up a sensitive ammeter to the loudspeaker wires, and could "buck out" the simultaneous audio program, it would be possible to measure sound in the room at the same time that music was being played. This is not a ridiculous idea and can actually be accomplished under special conditions.

Of course, the usual situation is that the sound in the room is principally caused by the loudspeaker itself. In that case, the "microphone" pickup, current is related to the "program" current in the speaker wires. When we apply a voltage to the terminals, and measure the resultant current that flows, we are measuring current passing from the amplifier into the loudspeaker as well as current passing back to the amplifier. If we pause for a moment and think about it, that is exactly the type of information contained in the impedance measurement.

Therefore, loudspeaker impedance contains a great deal more information than is assumed by the manufacturer when he states ". ... this is an 8-ohm system." Some of the information can be downright embarrassing to the manufacturer, such as when it shows that his "sealed" box has an unwanted leak, or when it shows that the midrange and tweeter acoustically talk to each other at the same time over a broad band of frequencies, or when it shows that his "solid" walnut-covered enclosure resonates like a bass drum at some unwanted frequency.

Some of the information tells us about the acoustic coupling between the loudspeaker and the room, and how good (or bad) the acoustic match may be. Because of that, I try never to measure impedance with the speaker facing a hard, reflecting surface. If I have any suspicion that some of the squiggles on the complex impedance plot are caused by the measuring room, I will move the loudspeaker and repeat the measurement.

Because present-day loudspeakers are designed to produce sound pressure based upon constant voltage applied to the speaker terminals, it would make sense to measure the amount of current that is drawn at this rated voltage. This is just the inverse of impedance. Whereas impedance is a measure of the voltage drop produced by a fixed amount of current, admittance is a measure of the current drawn when a fixed voltage is applied. In the simple case of the loudspeaker, admittance is the inverse of impedance.

Personally, I would prefer to measure the complex admittance of a loudspeaker, since this tells me how much current is drawn if I put, say, 4 V across the speaker terminals at 1 kHz. Speaker current is then the product of a sighe complex impedance will often show information that even the speaker designer was not aware of.

nal voltage times a factor called admittance. Instead, I must remember that speaker current is equal to signal voltage divided by the factor called impedance. I am lazy, and it is mentally much easier for me to multiply than to divide. But over half a century of tradition has been developed around the concept of loudspeaker impedance. and I grudgingly bow to this tradition in quantifying the driving-point properties of loudspeakers. Besides, that is the property cited by the manufacturer when he sells you the product, and we are trying to see how well he meets his commitment to you.

Admittance, like impedance, *must* have two parts, and these parts are related to dissipation and storage of energy. The part related to dissipation is called conductance, and the part related to storage is called susceptance. The units of measure for these parts is the inverse of the units of measure for impedance. A 1-ohm resistance corresponds to a 1-siemens (we used to call it "mho," for ohm spelled backward) conductance, and an 8-ohm resistance corresponds to a V_8 -siemens conductance.

In defense of the impedance measurement, impedances in series are added. Thus, a ½-ohm speaker wire adds ½ ohm to the impedance seen by the amplifier. And there is, technically, nothing contained in an impedance measurement that is not contained in an admittance measurement, and vice versa. The reason I bring up the subject of admittance is to describe another aspect of our loudspeaker measurements in *Audio*.

It is no secret that I have tried to present a format of data, in the guise of the complex impedance plot, which can be of great value in the design of better power amplifiers. Loudspeakers are not resistors, and those who design power amplifiers to drive resistor loads exclusively are simply fooling themselves. Furthermore, no two different loudspeaker designs have the same impedance (or admittance) properties, and as loudspeaker designs evolve over the years, the type of loads which they present to amplifiers also evolves.

The output stages of the amplifier, which must take it on the chin when driving a loudspeaker, have their safe and their unsafe operating regions. It is no great difficulty for a power amplifier designer to produce a plot of exactly what regions of load current are safe under various signal conditions. When I say "safe," I am referring not only to whether or not the transistor, FET or whatever will blow up, but how the feedback margin and slew rate of the amplifier are affected.

Don't think, for example, that the feedback factor of a power amplifier is not affected by the load which it drives; it is. Consider, for example, what happens to the feedback signal if you short-circuit the output terminals; those amplifiers whose feedback is obtained from the output terminals are then operating in an open-loop condition. That amplifier which operates essentially without distortion into a 4-ohm resistor may have substantially altered distortion properties when driving a 4-ohm complex load.

If the amplifier designer plots the value of allowed complex impedance versus drive level, drive duration, and feedback properties, including internal slew-rate limitations, he need only overlay a plastic transparency of *Audio*'s impedance plot to see whether his amplifier will cut the mustard with that particular speaker. Furthermore, an overlay of the corresponding complex admittance diagram will indicate such niceties as peak instantaneous current under conditions of XYZ speaker cable interconnect.

The complex impedance (and admittance) plot is sufficiently difficult to perform that the vast majority of loudspeaker manufacturers do not, themselves, know what the complex load properties of their products are. Therefore, Audio publishes these measurements. After many years of such published measurements, I believe that there can be no excuse for a power amplifier designer who produces a product optimized for a mythical load resistor. One intent of the complex impedance measurement is to archive data which can allow for better audio amplifier design, and thus the importance of the measurement extends far beyond the particular review in which it is published

As a final consideration, loudspeakers are notoriously nonlinear in their electromechanical properties. Imped-

ance (and admittance) is a function not only of instantaneous drive level, but of the immediate past history of signal which has been applied to the speaker. They are non-Markovian in their signal-handling properties. (A Markov process is one in which the immediate present is strictly dependent only upon the immediate past and statistically dependent upon the more distant past. If the value of a signal from the distant past has an effect on the manner in which the present value is to be processed, other than an additive memory contribution, then the processing is non-Markovian.) There are recoverable hysteretic effects in the drive properties which modify the impedance at a particular drive level. And there are nonlinear suspension properties which can cause a woofer cone to drift in and out of its average no-signal position under special combinations of excitation. These all modify the nature of the load which the loudspeaker presents to a power amplifier

Due to space limitations, the Audio measurements are those of the smallsignal linear impedance. I watch for nonlinear drive properties during the higher power distortion measurements which I also perform on the loudspeaker. If I spot problems, I comment on them in the narrative part of the review.

Let me wrap up this little discussion by commenting on something that is true of all of the measurements in Audio's reviews. The measurements are technically difficult to perform and require highly specialized equipment. But they are world-class measurements, not simply something that happens to be available in a particular piece of commercial test equipment. The data is presented in such a way as to be of value to readers at several levels of audio involvement. First, a narrative is provided for those who could not care less about highly technical matters and only want to know what to watch out for in nontechnical terms. These narratives also include more technical matters that are discussed in relation to the measured data which is supplied as plots. And, finally, the technical content of the measurements is sufficient to be of value to professionals who design the products which you listen to. They, too, read Audio magazine. A

At Last-Stereo TV III





he audio industry has been waiting for it for more than five years. The TV broadcast industry has wanted it much longer than that. It's been available in Japan

for nearly six years and in West Germany for nearly four. "It" is stereo TV, and by the time you read this, TV broadcast stations will be getting ready to go on the air with this new audio service, and TV receiver manufacturers (not to mention leading audio manufacturers) will be feverishly gearing up to produce the hardware needed to receive stereo transmissions.

While there's no point in rehashing the reasons that stereo TV has been so long in coming to the United States, it is important to note that we in the U.S., having finally arrived at a decision and selected a system, will more than likely benefit from the long delay. As a result of the long deliberations which led to the selection of a system, we will probably end up with the highest quality of audio possible within the present NTSC broadcast standards. Furthermore, unlike the Japanese or the German TV systems, we will be able to enjoy simultaneous stereo and bilingual or secondary audio programming. Bilingual soundtracks may well prove to be as important as, or even more important than, stereo sound for TV. Many regions of the United States

Stereo TV has been long in coming here, but we'll probably get the best sound possible with NTSC as a result.

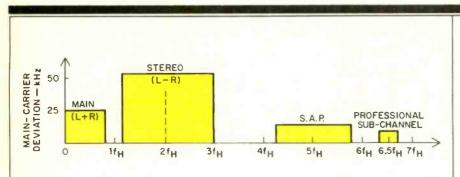


Fig. 1—Base-band frequency allocations of Zenith multi-channel TV sound system; f_H is the TV horizontal-line frequency (15,734.26 Hz).

are populated by large ethnic minorities whose first language is not English, and these viewer/listeners will be able to enjoy their favorite TV programs accompanied by soundtracks in their native languages. This will enlarge the stations' audiences, raising their ad revenues (especially if the commercials are also bilingual). Stations expect to make money on this, but not to make much on stereo. Luckily, both stereo and a second language can be transmitted at once; in the Japanese multi-channel TV audio system, the broadcaster must choose either a stereo soundtrack or a second language soundtrack

Last December 22, various segments of the video industry assembled in Washington to vote for one of three multi-channel audio transmission systems that had been undergoing tests for several years. One of the major decisions to come out of the initial series of tests was that there was an obvious need for noise reduction or 'companding." Experiments with "compatible companding" revealed that some companding could be tolerated by people owning older TV sets not equipped with the necessary expander circuits, but that it was difficult to devise an effective companding system without altering sound balance for those owning the older, mono TV sets. So, after a great deal of deliberation, it was decided that companding should be applied only to the stereo difference (L - R) channels and not to the mono (L + R) sum channel, which the mono listener would continue to receive as before.

A separate committee task force was set up to evaluate several companding systems. This task force conducted extensive subjective listening tests, using experienced listeners ranging from recording and broadcast engineers to musicians and audio critics and journalists—who where asked

Table I—Signal specifications for multi-channel TV sound.

		Maximum	nd. Pre-Emphasis,	Subcarrier			Main-Carrier
Service or Signal	Mod. Signal	Mod. Freq., kHz		Freq., ± kHz	Modulation Type	Dev., kHz	Peak Dev., kHz
Mono	L + R	15	75	~			25
Pilot				f			5
Stereo	L - R	15		2f _H	AM-DSB-SC		50
S.A.P.		10		5f _H	FM	10	15
Prof. Channel	Voice	3.4	150	6.5f _H	FM	3	3
	or Data	1.5	0	6.5f _H	FSK	3	3
							Total: 73

Notes

 $f_{H} = 15,734.26$ Hz; DSB = double sideband; SC = suppressed carrier; FSK = frequency-shift keying.

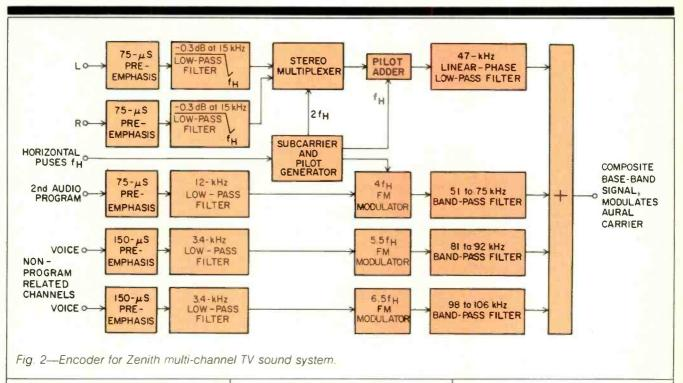
to make a large number of "forced choices" in blind A-B comparisons between pairs of companding systems. The tests were conducted using noise and interference levels simulating those which would occur with each of the three transmission systems in close-in (strong signal) and suburban or fringe area (weaker signal) locations. It was agreed that noise reduction would be even more important in the case of the Second Audio Program (S.A.P.) channel, the one used to transmit a second-language audio track or a secondary audio program. (As we will show shortly, this second audio program channel is normally noisier than the stereo channel). The action of the various proposed companding systems was judged by the auditors for the S.A.P. channel as well. In addition to these subjective tests, extensive laboratory measurements were made to evaluate the performance of each of the proposed noise-reduction systems.

Zenith Transmission System

After two days of presentations by all proponents, the vote was finally taken. The winning transmission-system proponent was Zenith, while the winning companding-system proponent was dbx. Figure 1 shows the spectrum occupancy and modulation standards of the chosen transmission system. The main-channel modulation consists of an L + R audio signal. An L - R stereo difference audio signal causes double-sideband, suppressed-carrier amplitude modulation of a subcarrier at twice the horizontal-line frequency. Audio bandwidth of each signal extends to 15 kHz, and the main channel pre-emphasis remains as it has been in the past, 75 µS. Pre-emphasis of the stereo subchannel is a part of the companding system, which will be described shortly

The combined peak deviation of the main channel and stereophonic subchannel is always 50 kHz, with the main channel accounting for 25 kHz of this. When the L and R channels are statistically independent (as will usually be the case), the main and subchannel signals interleave, so peak deviation due to the stereo subchannel can *also* be up to 50 kHz; this helps keep S/N from falling as low in stereo as it otherwise might. When the L and R

The Japanese system won't allow simultaneous stereo and bilingual use, but our system will.



signals are not statistically independent (which will be most true as the signals approach mono), or when the L + R and L - R do not have matched pre-emphasis characteristics, the relative levels of L + R and L - R components assume their respective, natural levels, as dictated by the acoustic scene.

A stereo pilot signal is also transmitted, as a continuous-wave frequency of 15,734.26 Hz (the TV horizontal-line rate) with a main-carrier deviation of 5.0 kHz. The subcarrier for the S.A.P. channel is at five times the horizontalline frequency (or 78.67 kHz). The S.A.P. channel is frequency-modulated to a peak deviation of 10 kHz by a signal that is band-limited to 10 kHz; when not modulated, it is locked to 78.67 kHz. The pre-emphasis on the S.A.P. channel is, again, part of the chosen companding system. Maincarrier deviation due to this subcarrier is 15 kHz. The S.A.P. channel is noisier than the main-channel or stereosubchannel audio, due both to its own low level of modulation and its low deviation of the main carrier.

A third subcarrier, known as the Professional Subchannel and intended for voice or data transmission, is located at approximately 6.5 times the horizontal-line frequency. This last subcarrier

causes 3-kHz deviation of the main carrier.

Figure 2 is a simplified block diagram of the encoder required at a transmitter to broadcast the new system, while Fig. 3 shows a basic block diagram of the elements of a decoder circuit for multi-channel-sound TV receivers or tuners. It is expected that appropriate ICs will be available for both the basic decoder and compander.


The companding circuits are not shown in these diagrams. In the encoder, a compression circuit would go in the L - R line between the stereo multiplexer and pilot adder, and another would be inserted just before the S.A.P.'s FM modulator. In the decoder, the L - R signal would be expanded in the stereo decoder, and the S.A.P. would be expanded in its decoder.

dbx Companding System

Although the companding system chosen by the industry for noise reduction bears the dbx name and was proposed by dbx, its operation is more sophisticated than that of the familiar dbx noise-reduction system used in consumer tape recording. The compander works in two stages. First, it provides wide-band amplitude compansion to reduce dynamic range in the transmission channel at all audio frequencies. This section utilizes a 1:2:1 linear dB compander, similar to dbx's noise reduction for tape recording. In addition, the compander provides variable pre-emphasis/de-emphasis which adapts itself to the spectral distribution of the program material, to take full advantage of the limited channel-headroom available. The spectral compressor is able to boost or reduce high-frequency levels, depending upon the input signal spectrum.

Rms detectors are used to control both the amplitude and spectral companders, thereby providing minimum sensitivity to impulse noise while maintaining appropriate reaction times for music signals. A clipper is provided within the compressor control loop for preventing channel overload without inducing compressor/expander tracking errors. Band-limiting filters are also included in the compressor design. Compensation for the phase errors caused by band-limiting throughout the system is provided in the form of a complementary filter in the L + R channel. The compressor design is shown in block diagram form in Fig. 4, while the expander block diagram is shown in Fig. 5.

When stereo FM was approved, noise reduction hadn't been invented. Happily, the new stereo TV system includes it.



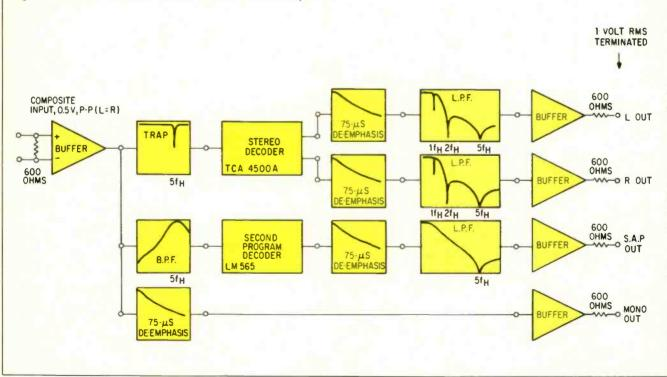
How Good Is the Chosen System? As anyone who has switched from stereo FM to mono reception of the same FM signal knows, unless you are in a strong signal-reception environment, stereo FM is a lot noisier than mono. The full impact of this signal-tonoise deterioration is especially severe when you are listening to a station whose transmitter is many miles away. Unfortunately, when stereo FM broadcasting was approved back in 1961, noise-reduction systems such as Dolby, dbx and the like had not been invented. Happily, as we enter the stereo TV era, we have an excellent noisereduction system built into the new system to take care of the signal-tonoise deterioration that would otherwise have occurred as we switch from mono to stereo TV sound (or to the Secondary Audio Program channel, be it bilingual service or an entirely different audio program).

The following data was extracted from the many, many pages of data in the report submitted to the FCC by the Electronic Industries Association Multichannel TV Sound Committee to support the industry recommendation. In "City Grade" reception tests, the chosen systems yielded S/N ratios between 65 and 68 dB for stereo reception, with a split-sound type of receiver, while the S.A.P. channel, using the same type of receiver, yielded S/N ratios between 78 and 79 dB.

The real advantage of companding showed up more definitively when tests were conducted for "Grade B" signal-reception conditions. Such conditions are represented by a video carrier-to-noise ratio of only 30 dB, as might be expected in outlying areas served by a TV station. Again, using a split-sound receiver, signal-to-noise ratio of the Zenith system, without companding, was just over 50 dB in stereo. With dbx companding added, the signal-to-noise ratio increased to between 63 and 64 dB. The improvement was far more dramatic in the case of the normally noisier S.A.P. channel. With no companding, S/N measured a very noisy 43 dB. When dbx companding was added. S/N improved to a remarkable 77 or 78 dB! With intercarrier types of receivers (those that do not have separate video and audio i.f. circuits), S.A.P. signal-to-noise without companding in a Grade B signal environment was even poorer, between 36 and 42 dB. With the chosen dbx companding system added, S/N improved to between 62 and 63 dB, still an acceptably low level of background noise

Once stereo TV transmissions begin, I expect that we'll see a number of new product categories appearing in both

Fig. 3—Decoder for Zenith multi-channel TV sound system.



AUDIO/JUNE 1984

FLY WITH THE EAGLES

YOU WON'T CATCH THIS NISSAN ON ANYTHING BUT EAGLES.

Every Nissan 300-ZX Turbo leaves the factory on Goodyear Eagle GT radials—and <u>only</u> Eagle radials. Here's why:

1. <u>All-out performance</u>. In 1983 SCCA Showroom Stock national competition-street radial against street radial-Goodyear Eagles* won more races than all other radials combined.

2. <u>All-around per-</u> formance. Goodyear Eagles are meeting

"Tread shaved to racing depth.

the auto companies' toughest specifications for performanceradial endurance, speed ratings, ride quality and steel-belted

strength.

3. <u>Race-bred perfor-</u> <u>mance</u>. Only Eagle radials give you the direct benefit of Goodyear's longtime domination of world racing. Example: The tread pattern of our Eagle GT radial is derived from our Fornula One racing rain tire.

These are just some of the reasons why Goodyear performance radials are standard equipment on more cars sold in this country than any other performance tires.

These are the reasons you should visit the Eagles' Nest at your Goodyear retailer today.

For a free copy of the detailed product specification book *Fly With The Eagle*, write to: The Goodyear Tire & Rubber Company, Box 9125, Dept. 17F, Akror, Ohio 44305.

GOODYEAR

EQUIPMENT PROFILE

SHERWOOD S-2680CP RECEIVER

Manufacturer's Specifications FM Tuner Section

Usable Sensitivity: Mono, 9.3 dBf (1.6 μV/300 ohms).

50-dB Quieting Sensitivity: Stereo, 36.3 dBf (35 μV/300 ohms).

S/N: Mono, 80 dB; stereo, 75 dB. Selectivity: 80 dB.

Capture Ratio: 1.2 dB

Frequency Response: 20 Hz to 15 kHz, +0.5, -1.0 dB.

THD: Mono, 0.1% at 1 kHz; stereo, 0.1% at 1 kHz.

Stereo Separation: 50 dB at 1 kHz.

AM Tuner Section Usable Sensitivity: 300 μV/meter, bar antenna. S/N: 45 dB.

Amplifier/Preamplifier Section

Power Output: 70 watts per channel, continuous, from 20 Hz to 20 kHz, 8-ohm loads; 100 watts per channel at 1 kHz, 4-ohm loads. Rated THD: 0.05%.

SMPTE-IM Distortion: 0.05%.

Damping Factor: 70, at 1 kHz, 8-ohm loads.

Input Sensitivity (for Rated Output): Phono, 2.5 mV; high level, 150 mV. Phono Overload: 270 mV at 1 kHz. Frequency Response: Phono, RIAA ± 0.5 dB; high level, 5 Hz to 40

- kHz, +0, -3.0 dB.
 S/N: Phono, 85 dB (75 dB unweighted); high level, 100 dB (90 dB unweighted).
- Tone Control Range: Bass, ±10 dB at 100 Hz; treble, ±10 dB at 10 kHz,
- High Filter: -3 dB at 8 kHz, 12 dB/ octave.
- Ultra-Low Bass EQ: +5 dB at 30 Hz, -9 dB at 15 Hz.

General Specifications
Power Consumption: 460

Power Consumption: 460 watts, maximum.

Dimensions: 17.3 in. (43 cm) W × 4.3 in. (11 cm) H × 13.8 in. (35 cm) D.

Weight: 21.6 lbs. (9.8 kg). Price: \$479.95.

Company Address: 17107 Kingsview Ave., Carson, Cal. 90746. For literature, circle No. 91

Sherwood's top receiver is distinctively different in appearance from anything this venerable company has produced during its several decades of existence. Still, one guiding principle seems to have been retained all through the years: Sherwood products offer excellent performance at very reasonable prices. When you consider the fact that this receiver, with its relatively high power rating of 70 watts per channel, has a price tag barely higher than that of component tuners which perform not much better than the tuner section of the Sherwood S-2680CP, the excellent value inherent in this unit becomes obvious.

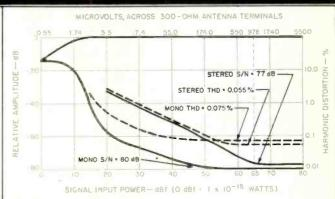
Control Layout

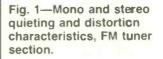
There are no rotary control knobs or other protrusions on the receiver's front panel. All controls and switches take the form of light-touch, silver-colored buttons or sliders, blending neatly with the silver-framed panel and the dark-colored, smoked, transparent plastic display areas which cover most of the front panel's surface.

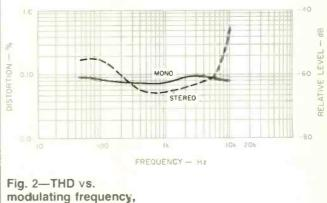
A power switch is at the upper left of the panel, with two speaker selector buttons and a stereo headphone jack arranged below. When power is applied, two LEDs (one for each channel) illuminate in the power-output display area to the right of the power switch. These LEDs are, in fact, the lowest indicators of two vertically oriented indicator banks (seven LEDs per bank) which tell the user how much power is being delivered by the amplifier section. In order to provide a useful range greater than that which might be available with such a small number of LEDs, this metering system has two ranges: From 0 to 10 watts per channel, and from 0 to 140 watts per channel. When the low-power range is selected, the first LED in each bank will light with output powers of as little as 0.006 watts per channel. Readings are, of course, referenced to 8-ohm loads; if 4-ohm speakers are used, the readings must be doubled. (The owner's manual contains an error in this regard, telling you to divide the readings by two, in complete defiance of Ohm's well-established law!)

Three horizontal sliders below the power display area handle bass, treble and balance control functions. All are nicely detented—not just at their center positions, but in 10 discrete increments, making it easy to return to desired settings with a great deal of precision. These sliders, as well as the vertical slider for adjusting overall volume of the receiver, have been sculptured to fit your fingertip.

A fluorescent display to the right of the power meterina system shows AM or FM frequencies when you are in the tuner mode, but it is extinguished when you use such program sources as phono, CD player, or other high-level inputs. A five-LED signal-strength meter to the right of the frequency display operates for both AM and FM tuning. To its immediate right is a single red LED which illuminates when FM stereo signals are received. A red "Memory" touch button and eight numbered station buttons, arrayed below the frequency display area, permit preselection and memorization of eight FM and eight AM stations for instant recall. When the numbered buttons are used to choose a station, a tiny green light above the button depressed lights up to denote that fact. To the right of these buttons is an "Auto/ Manual" tuning button and a "Down/Up" tuning bar. When the bar is depressed at either end, tuning will occur either in







modulating frequency, FM tuner section.

increments of 0.1 MHz or 10 kHz if you are in the manual tuning mode, or, in auto mode, until a usable AM or FM signal is encountered.

Thirteen silver-colored square touch buttons are arranged along the lower right portion of the front panel. The first of these is used to select the appropriate power meter range. "Ultralow Bass EQ" and high-cut filter are activated by the next two buttons. "Mute Off/Mono" and loudness buttons are next, followed by selectors for tape "Monitor," "2/1," and "Dubbing." The remaining five buttons are interlocked and used to select program source (AM, FM, AUX, CD, and phono). The vertically oriented master volume-control slider is located at the extreme right of the panel.

The Sherwood S-2680CP's rear panel is equipped with a swing-away AM antenna bar; two sets of tape in/out jacks; two pairs of color-coded, spring-loaded speaker-cable terminals; 300-ohm/75-ohm FM and external AM antenna terminals; a chassis ground terminal, and a pair of a.c. convenience receptacles (one switched, the other unswitched). The usual array of phono and high-level inputs are on the rear panel (near the chassis ground terminal), as well as an increasingly more common input for a CD player. A fuse-

Unwanted 19-kHz, 38-kHz and distortion components were extremely low as compared with results I have obtained from many other receivers.

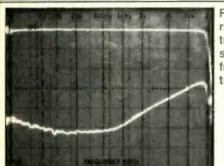


Fig. 3—Frequency response (upper trace) and separation vs. frequency, FM tuner section.

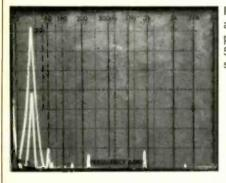


Fig. 4—Crosstalk and distortion products with 5-kHz modulating signal.

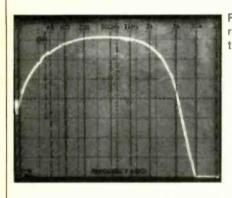


Fig. 5—Frequency response, AM tuner section.

holder containing a 5-ampere line fuse is also accessible at the rear panel.

Circuit Highlights

Unlike many manufacturers of audio equipment, Sherwood continues to supply its customers with a complete schematic diagram—a very worthwhile addition to any owner's manual, should servicing become necessary when it is inconvenient to send or bring the unit to an authorized service center.

Four major circuit boards and several smaller ones contain all of the components of the S-2680CP. The r.f. amplifier of the FM tuner front-end utilizes a dual gate FET, and separate bipolar mixer and oscillator stages. Ceramic filters are used as tuning circuits between i.f. stages, and multi-

purpose ICs are used for limiter-detector and multiplexdecoder circuitry. A microprocessor IC is located on the memory/display board along with the necessary driving circuitry for the frequency displays. Phono preamplifier circuitry is also mounted on the tuner board, and input stages for the phono circuits use FETs. Eight semiconductors are used for each channel of phono preamplification, with RIAA equalization incorporated in the usual feedback arrangement between stages.

A single IC handles the active circuitry of the tone controls, which are incorporated in an inverse feedback loop of the familiar Baxandall arrangement. Power amplifier circuitry is contained on its own separate p.c. board, with hybrid monolithic IC packages containing the power output modules. Relay protection circuits are incorporated in series with the amplifier's left and right output lines. The power transformer used in this receiver has separate secondary windings for high and low regulated supply voltages. All secondary lines are fused, as is the fuse found in the primary line of the power transformer.

Tuner Measurements

Usable sensitivity in mono measured 12.0 dBf (2.2 µV across 300 ohms), a bit short of Sherwood's ambitious claim of 9.3 dBf but of no major concern to me, since the "least usable sensitivity" specification has long since ceased to be important from a practical point of view. Sensitivity for 50-dB quieting, on the other hand, measured 15 dBf (3.1 µV at 300 ohms) in mono and 36.0 dBf in stereo. both of which are very good figures. S/N ratio measured 80 dB in mono, exactly as claimed, and 2 dB better than claimed in stereo, or 77 dB. Harmonic distortion, for a 1-kHz 100%-modulation signal, was also lower than claimed, both in mono and stereo; it was 0.075% in mono and 0.055% in stereo. Distortion and quieting characteristics as a function of signal strength are plotted in Fig. 1. In Fig. 2, I have plotted harmonic distortion as a function of modulating frequency for both mono and stereo reception. At 100 Hz, THD in mono measured 0.085%, while in stereo the reading at this modulating frequency was 0.17%. At 6 kHz, THD in mono was 0.085%; in stereo it remained a very low 0.09%.


Figure 3 is a 'scope photo of a spectrum-analyzer sweep showing FM frequency response (upper trace) and stereo separation. Deviation from flat response was -0.7 dB at 30 Hz and -1.1 dB at 15 kHz. Separation measured 51 and 50 dB at 1 kHz for the left and right channels, respectively. At 100 Hz, separation from left to right channel was still a very high 48 dB, and 49 dB from right to left channel. Separation decreased to 30 dB (left to right) and 29 dB (right to left) at the 10-kHz test frequency.

Figure 4 shows results obtained when a 5-kHz modulated FM signal was applied to the antenna terminals of this unit, with the outputs examined over a linear frequency range from 0 Hz to 50 kHz. The tall spike at the left is the desired 5-kHz output signal as seen at the left-channel output. The shorter spike and other crosstalk products were obtained by examining the right-channel output. Unwanted 19-kHz, 38-kHz and distortion components were extremely low compared with results I have obtained when this test was applied to many other receivers. In fact, in a separate mea-



What comes out of your audio cassette deck is only as good as what goes in. And if you want unmatched dynamic performance, you need the highest performance audio cassette you can get. You need a TDK Pro Reference Series cassette. Each is designed to maximize the untapped potential of your cassette deck by generating clear, crisp, full-

bodied sound. Take our SA-X high-bias cassette. It offers you a degree of



sound clarity, quality and fidelity virtually unmatched by any other cassette on the market. Its exclusive dual coating of Super Avilyn particles provides optimum performance for all frequency ranges. And SA-X's super-wide dynamic range and higher MOL handle high signal levels without distortion or saturation.

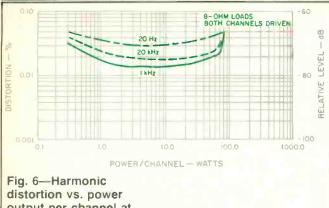
You also get high-powered performance from TDK's famous MA-R metal and AD-X Avilyn-based normal-bias cassettes. And to make sure the energy never fluctuates, each TDK cassette is protected by our specially engineered cassette mechanisms for reliable, troublefree performance. Plus a Full Lifetime Warranty.

Before you waste energy on any other brand, put more life back into your cassette deck with TDK's Pro Reference Series cassettes. They're pure Sonic Tonic.



© 1983 TDK Electronics Corp.

The front-panel controls are well laid out and clearly identified. My fingers seemed to go directly to the controls I needed.



output per channel at three frequencies.

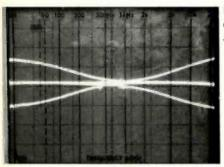


Fig. 7—Tone control boost and cut range.




Fig. 8—High-cut filter and ultralow bass EQ characteristics, shown relative to flat response curve.

surement I determined that subcarrier product rejection was better than 71 dB, while SCA rejection was 69 dB.

Alternate channel rejection was excellent, at 82 dB, and capture ratio, though falling a bit short of the claimed 1.2 dB, measured a perfectly satisfactory 1.5 dB for this tuner section. Image, i.f., and spurious rejection all measured in excess of 90 dB.

AM frequency response was, as usual, plotted with a spectrum analyzer, this time sweeping logarithmically from 20 Hz to 20 kHz. The results shown in Fig. 5 are, to put it mildly, disappointing; the -6 dB points were reached at approximately 60 Hz and 2.5 kHz.

Power Amplifier and Preamplifier Measurements

The power amplifier section of the Sherwood S-2680CP delivered 78.1 watts per channel at mid-frequencies for its rated THD of 0.05% while driving 8-ohm load impedances. At the frequency extremes, power output dropped somewhat, to just under 75 watts per channel for the same level of distortion. At rated output (70 watts per channel, 8-ohm loads), THD dropped to 0.025%, while SMPTE-IM distortion measured 0.04% as against 0.05% claimed. Dynamic headroom was just over 1.0 dB. Damping factor, referred to 50 Hz and 8-ohm loads, measured 58 as opposed to the 70 measured by Sherwood using a 1-kHz signal and 8-ohm loads. Figure 6 shows the levels of THD as a function of power output for three key frequencies (1 kHz, 20 Hz, 20 kHz). CCIF-IM distortion (twin-tone measurement method) was 0.008% at rated output; IHF IM measured a somewhat higher 0.05% at the same level of power output.

Figure 7 shows the maximum boost and cut range of the bass and treble controls. Vertical sensitivity in this display was 10 dB per division and, as in the case of Figs. 3, 5 and 8, the frequency sweep is logarithmic, from 20 Hz to 20 kHz. Figure 8 shows the effect of turning on the high-cut filter and the ultra-low bass EQ circuit. The latter provides a modest amount of bass boost at around 30 Hz and then attenuates all lower frequency signals sharply. Users of this receiver who also own turntables which exhibit a moderate amount of rumble will find this circuit especially useful, since it effectively attenuates rumble frequencies without audibly affecting even the very lowest musical bass tones present in a recording.

Although Sherwood continues to quote input sensitivity figures and signal-to-noise ratios referred to rated output, I measure these important characteristics in accordance with IHF (now EIA) standards, so my results cannot be easily compared with Sherwood's. Input sensitivity for the phono inputs measured 0.32 mV for 1-watt output. For the highlevel inputs, 19 mV of input were required to drive the amplifier to a 1-watt output level with the volume control at maximum. Phono signal-to-noise ratio, using a 5-mV input signal and with the volume control set for 1-watt output, measured 80 dB, A-weighted. With a 0.5-V signal applied to the high-level inputs and again adjusting volume for a 1-watt output, noise was 78 dB lower than the reference 1-watt level. At minimum volume setting, noise was 84 dB below 1 watt, A-weighted, Phono overload measured 290 mV, well over the level claimed. Frequency response for the phono inputs deviated from precise RIAA equalization by no more than +0.2 dB at the treble end of the spectrum and -0.5dB at 30 Hz. High-level inputs exhibited flat frequency response (within 1 dB) from 5 Hz to 21 kHz, and the -3 dB roll-off points were at 2 Hz and 30 kHz.


Use and Listening Tests

Most of the 12-page owner's booklet explains the function of each pushbutton and control on the front panel and the hookup diagram of the rear panel. Only one page of the booklet actually details step-by-step operating instructions for listening to the various program sources and for "memorizing" favorite AM and FM stations. I mention this not by way of a criticism, but rather as an indication of how well the

It's a whole new world.



20 FILTER



6

NY I

C

Today's Camel Lights, unexpectedly mild.

> Warning: The Surgeon General Has Determined That Cigarette Smoking Is Dangerous to Your Health.

9 mg. "tar", 0.8 mg. nicotine av. per cigarette by FTC method.

We built Laser XE to outperform the competition. We gave it a turbo you can trust.



We built Chrysler Laser XE to win. We engineered its turbo to endure.

Laser's turbo is the sophisticated new wave. A water cooled bearing reduces critical turbo temperatures to prevent oil "coking" and bearing failure. Horsepower is boosted 43%. A multipoint injection system "spritzes" fuel in at 4 points and moves Laser like light. With 5-speed your time to 50 mph is 5.4 seconds. Camaro Z28, Trans Am, Toyota Supra and Nissan 300 ZX are in your remote-controlled side view mirrors.

We gave Laser XE world-class performance. In the sialom Laser beats all entries from Trans Am to Mustang GT.

Laser does it when you equip it with turbo and performance handling package with nitrogen charged shocks.* Laser does it with front wheel drive,

Laser beats Nissan 300 ZX in the slalom. Laser outperforms Trans Am in braking.

Laser is faster than Camaro Z28 from 0-50 mph.

dual path suspension system and quick ratio power steering. In the slalom Laser finishes No. I. We gave it high-performance braking. Laser XE stops you where Trans Am doesn't.

We think total performance calls for performance braking. So we gave Laser XE semi-metallic brake pads, power brakes all

TRUTHORN

around and optional wide 15" alloy wheels with Goodyear Eagle GT radials. Result: Laser stops quicker than Z28, Mustang GT, Toyota Supra, 300 ZX, Trans Am.

We gave it a brain—and a performance seat that performs.

Laser XE thinks with you. Its 19-feature electronic monitor even talks your language, while its color graphic displays make you a calculating driver. Laser XE's AM/FM stereo

remembers what you like to hear and its self-diagnostic system is the nearest thing to an onboard mechanic. Your seat responds with cushions you pump up for thigh and lumbar support, and you can choose a 6-way power seat and Mark Cross leather.

We gave it our best: a 5 year/ 50,000 mile Protection Plan. Even your turbo is protected.

We believe a performer has to be a survivor, so we back your entire powertrain with 5/50 protection, with outer body rustthrough protection for the same period.** See dealer for

period.** See dealer for details. Buckle up for safety. 35 Est. Hwy.

22 EPA Est. MPG⁺



The best built, best backed American cars.**


*Based on overall results of USAC tests against standard equipped models. Laser XE equipped with optional handling suspension. Turbo package and 15" road wheels and tires. *5 years or 50,000 miles, whichever comes first. Limited warranty Deductible required. Excludes leases, tUse EPA est, mpg for comparison. Actual mileage may vary depending on speed, trip length and weather Hwy mileage probably less tHBased on lowest percent of National Highway Traffic Safety Administration recalls for '82 and '83 models designed and built in North America.



"THE COMPETITION IS GOOD. W/E HAD TO BE BETTER."



If one section must be singled out, the FM tuner section is the winner. Auto tuning was precise, as one expects (but unfortunately doesn't always get).

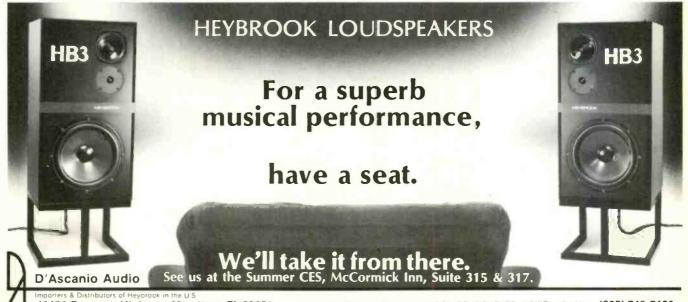


Note that one input on the Sherwood S-2860's rear panel is labelled "CD."

front-panel controls are laid out and how clearly they are identified. My fingers seemed to go directly to the controls and touch buttons I needed when I was putting the receiver through its paces during bench and listening tests. The LED and fluorescent displays were clear and easily read, even at a distance.

As for the performance of the receiver during listening tests, I found the FM tuner section to be the winner, if one section of this receiver must be singled out above the others. Auto tuning was always precise, as one would expect (but doesn't always get) from a frequency-synthesized tuning system. The amplifier section, while not unusual in its performance, delivered adequate power for use with speakers of medium-to-high efficiency—even when the program source was Compact Discs (as it very often is, now, in my listening tests). The phono inputs handled my best movingmagnet cartridges well, but users should note that the 47kilohm resistances provided at the inputs to the left and right phono stages are shunted with 150-pF capacitors. If your cartridge is optimally loaded with around 250 pF or even a bit less (as most popular MM cartridges are), you may have to hunt for some low-capacitance audio cable or else keep the length of the cables from turntable to phono inputs extremely short to prevent a high total capacitance from attenuating treble response. (Of course, if you are handy with a pair of cutting pliers and a screwdriver, you could get inside the receiver yourself and clip out the 150-pF capacitors altogether.)

Overall, I found the S-2680CP receiver to be a worthy entry in Sherwood's line of products, especially in view of its modest price and its superior FM and stereo FM performance. Leonard Feldman



11450 Overseas Highway, Marathon, FL 33050 FOR INFORMATION ON HEYBROOK COMPONENTS. WRITE or PHONE: (305) 743-7130

EQUIPMENT PROFILE

MICRO SEIKI CD-M1 COMPACT DISC PLAYER

Manufacturer's Specifications Frequency Response: 20 Hz to 20
kHz, ±0.5 dB. S/N Ratio: Greater than 90 dB.
Dynamic Range: Greater than 90 dB.
Channel Separation: Greater than 90 dB at 1 kHz.
Harmonic Distortion: Less than 0.005% at 1 kHz.
Output Level: 2.0 V. Number of Programmable Se-
lections: 24. Power Consumption: 30 watts.
Dimensions: 16-15/16 in. (43 cm) W × 5-3/16 in. (13.2 cm) H × 13% in.
(34 cm) D. Weight: 18½ lbs. (8 kg).
Price: \$1,100.00.

Company Address: Scientific Audio Electronics, P.O. Box 60271, Terminal Annex, Los Angeles, Cal. 90060. For literature, circle No. 92



The Micro Seiki CD-M1 offers just about every feature that listeners to CDs are likely to ever want, except for remote control and fast audible scan of recorded programming. Up to 24 tracks, index points, or a combination of both can be committed to the player's microprocessor memory and can be played back in any random order.

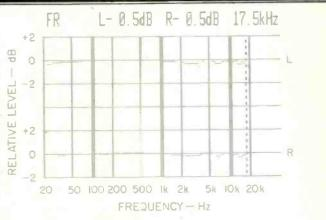
More and more, CD software is beginning to take advantage of the index numbering feature inherent in the CD format. To take full advantage of such indexing, the Micro Seiki unit provides easy access to a given point in a disc by index number within a track, as well as by track number or even by elapsed time within a track.

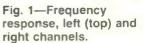
Control Layout

Like so many other CD players I have tested, the Micro Seiki CD-M1 is a front-loading machine with a hinged disccompartment door that accommodates a vertically positioned disc. To the left of the disc door is a power on/off pushbutton, while immediately to the right of the compartment are four separate display areas, one below the other. The top display has three LED lights, for "Stand By" (illuminated during the stop mode or when a track is being searched), "Pause," and "Play." A "Track No." display just below indicates the number of the track currently being played or about to be played. The next display is multipurpose. It indicates time elapsed since the beginning of the track being played and, if the "Total Time" button (elsewhere on the front panel) is pressed, total elapsed time from the beginning of the disc being played. Finally, this display will also indicate index number within a track when such a number is being programmed. The fourth display area is much like a tuner's dial scale. An illuminated red dot moves to the left or right to show the relative location of the laser pickup to the disc surface.

Major operating buttons are located to the right of the displays. Included are seven touch buttons for "Play/Start," "Stop/Eject," "Pause," reverse and forward skip, reverse, and fast forward. The reverse and forward skip buttons move the laser pickup either to the beginning of the current track or to the beginning of the following one. A set of keys numbered from "0" to "9" to the right of the operating buttons is used to program desired program or index numbers and/or track starting times. A "Memory" button, used to enter track or index numbers during programming, and a "C/AC" (Clear/All Clear) button are to the left and right, respectively, of the "0" key. When the "C/AC" button is touched once, it clears an error you may have made during programming. Touched twice in succession, the button clears or erases all programmed entries from memory.

Six small buttons in a vertical row at the right of the front panel take care of the remaining functions. Included here are a "Phrase" button for initiating repeat-play of a desired musical phrase, an "Index" button for selecting desired index points, a "Time" button for programming by starting time rather than by track or index number, a "Memo Call" button for visually reviewing memory content in the order in which it was programmed, a "Repeat" button for repeat playing of any given track, and a "Total Time" button for viewing total time since the beginning of the disc's first track.





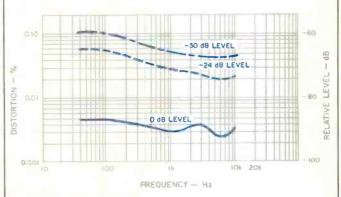


Fig. 2—THD vs. frequency at levels of 0, -24, and -30 dB (see text).




Fig. 3—Outputs from MIcro Seiki CD-M1 contained spurious high-frequency signals at around 44.1 kHz, the D/A sampling frequency.

A clear challenge from PDMagnetics to the readers of Audio.

Introducing the 500 CROLYN® HG Audio Cassette. Clear sound, clear shell...clearty superior.

The new 500 CROLYN[™] High Grade cassette will exceed even your high standards. We engineered it for you, the audiophile. We want to hear from you. We challenge you to compare it with the likes of XL-IIS and SA-X. Hear the difference genuine chromium dioxide tape makes versus cobalt-iron oxide imitations or other "chrome equivalent" tapes. Also, ask about 1100 Metal HG and Tri-Oxide Ferro HG.

Buy a 500 CROLYN[®] HG cassette. Use it_test it_under your standards. Send us your comments (plus outer wrapper and sales receipt). We'll send you a 500 CROLYN[®] HG Cassette FREE! We're betting you will agree with our results.*

Only the people who invented the compact cassette (Philips, the "P" in our name), and chromium dioxide (Du Pont, the "D" in our name), could bring you a tape this great.

Rating	VS.	Leading	Premium	Cassettes

	500 CROLYN " HG
Tape Background Noise	SUPERIOR
S/N, Low Frequency	SUPERIOR
S/N High Frequency	EQUAL
Dynamic Range	SUPERIOR
Frequency Response	EQUAL
Shell Quality	EQUAL
Overall Listening Quality	SUPERIOR

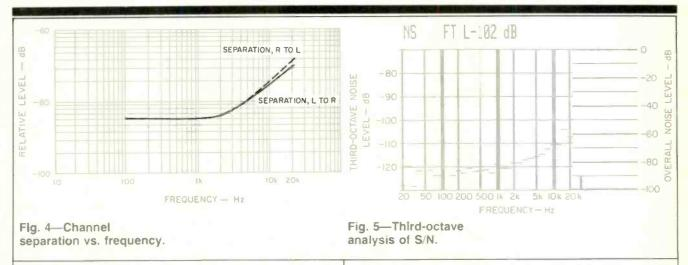
Specific test results available on request. For free cassette offer, technical information or the PDMagnetics dealer serving your area, write us at address below.



A legacy of quality from Philips and Du Pont.



I liked the fact that the CD-M1 didn't swallow or grab discs. I always feel that self-closing doors may someday close early, with disastrous results.



On the rear panel of the CD-M1, in addition to the usual left and right output jacks, there is an output-level control which adjusts left and right channel simultaneously.

Operation of the player, for all its programming features, is relatively simple. I particularly liked the fact that the disccompartment door did not "swallow" or "grab" discs when I inserted them. It is necessary to push the disc all the way down until a click is heard, and then to close the door manually. While the self-closing doors on some machines are elegant to watch, I always have the feeling (probably unjustified) that some day the door will close before the disc is properly positioned, with disastrous consequences for both disc and player. Retaining a certain amount of control over the mechanism is, to my mind, somewhat reassuring.

Measurements

Figure 1 is a plot of frequency response for both left and right channels of this CD player. The vertical scale is expanded to 2 dB per division, and the plot is from 20 Hz to 20 kHz. At 17.5 kHz, response was down about 0.5 dB on both channels; at 20 kHz, response was down 0.8 dB from the 1-kHz reference level.

Harmonic distortion for maximum recorded level measured a very low 0.003% at mid-frequencies, rising to 0.005% at the lowest test frequency of 41 Hz. Note that in Fig. 2 I was unable to provide a meaningful plot of distortion above 10 kHz. That is because some spurious super-audible components, centered around 44.1 kHz (the sampling frequency used for CDs), were present at the outputs of the player. The presence of these unwanted frequencies is illustrated in the spectrum analyzer sweep shown in Fig. 3. In this display, sweep was linear from 0 Hz to 50 kHz, rather than logarithmic, and you can see two distinct spurious spikes at around 43 and 45 kHz, near the right edge of the screen. The tall spike at the left is, of course, the desired 1kHz test signal present on the test disc. While the unwanted high-frequency signals cannot be heard during playback of a CD, they nevertheless influence any attempts to read harmonic distortion for high-frequency signals. (For THD readings below 10 kHz, I used a band-pass filter so as to reduce or eliminate the effects caused by these spurious high-frequency signals.)

Output linearity was accurate to within 0.3 dB from 0-dB reference level down to -75 dB. Stereo separation is plotted for left and right channels in the graph of Fig. 4. I measured separations of around 85 dB at mid-frequencies and approximately 75 dB at 10 kHz.

SMPTE intermodulation distortion measured a negligibly low 0 0025% at maximum recorded output level, increasing to 0.02% at -20 dB recorded level. Signal-to-noise ratio readings were also difficult to perform using a single-meter method because of the presence of those spurious highfrequency signals at the outputs of the player. Using an a.c. VTVM, I read an S/N of only 85 dB, unweighted, and 86 dB, A-weighted. Yet, when I measured S/N using my Sound Technology 1500A tester, which limits its analysis of noise to the audio band only (from 20 Hz to 20 kHz), the S/N reading, as shown in Fig. 5, was a superb 102 dB, *unweighted*.

Examination of a reproduced 1-kHz square wave (Fig. 6) revealed that the Micro Seiki CD player employs digital filtering and oversampling, similar to that employed by Philips in the players that are sold under the Magnavox name in this country. Micro Seiki claims that, unlike Philips and others who employ oversampling, they are actually using 16-bit D/A converters rather than 14-bit D/As. In addition to digital filtering, "soft" analog filtering is used in post-D/A circuitry. The appearance of the recovered unit-pulse test signal (Fig. 7) confirms that this circuit approach is being used, and the excellent phase relationship between the low (2 kHz) and high (20 kHz) signals of Fig. 8 offers further confirmation of this circuit approach.

The usual error-correction and tracking tests were made, using a Philips test disc, to see how well the player could handle simulated scratches, dust particles, and fingerprint smudges on the surface of a CD. The player successfully tracked the scratch-simulation opaque wedge up to the 900-micron width. This is about average for the players I have tested to date. As for the simulated dust particles (black dots of increasing diameters), the CD-M1 did not do quite as welf, audibly muting when trying to traverse a dust spot of only 600 microns. This is well below average compared with other machines previously tested. As for the simulated fingerprint smudge, the player had no trouble playing through it, nor have any of the other players tested The CD-M1 uses digital filtering and oversampling, like Philips, but Micro Seiki claims to use 16-bit rather than Philips-style 14-bit D/A converters.

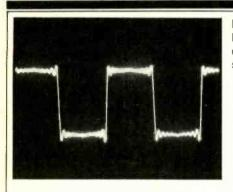


Fig. 6— Reproduction of 1-kHz square wave.

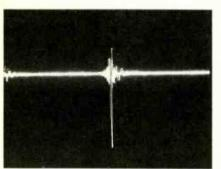


Fig. 7— Single-pulse test.

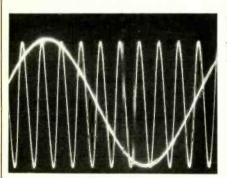



Fig. 8— Phase linearity test, 2- and 20-kHz signals. been tripped up by this simulated defect in the test record's surface.

Use and Listening Tests

The Micro Seiki CD-M1 performed flawlessly in terms of programming facilities and in terms of sound quality. Now that my software library has expanded to include a good deal of well-recorded classical fare (and even a bit of beautifully engineered and recorded jazz material), I must confess that I am beginning to be able to differentiate between the sounds of various CD players. Yes, there are sonic differences, however subtle they may be. In my opinion, the Micro Seiki circuit approach to decoding and playing CDs is a good one, and I believe that in future months and years we will see an increasing number of manufacturers turning to the digital filtering/oversampling approach already employed by Micro Seiki and others. I certainly don't mean to imply that those manufacturers using steepanalog filters are producing inferior-sounding machines. I still maintain that all CD players I have tested, given decent software, offer tremendous advantages over even the best analog recordings and analog audio systems. It's just that those of you who are very critical listeners may be able to distinguish between the sounds of various CD players and. like me and many of my colleagues, may prefer the kind of sound reproduction offered by players such as this Micro Seiki unit.

Are there any negatives concerning the CD-M1? Yes, one or two. For one thing, it is not as shock-resistant as some other players I have tested. You don't want to bang your fist on its surface, or even on the table or shelf on which it stands while it is playing a CD. For another, at its suggested retail price, I rather wish that it had provisions for a remotecontrol unit (preferably wireless), even if the remote were an option at added cost. Especially with pop CDs, there's so much music on a single disc that I often find myself wanting to skip ahead when I listen to a disc for the first time and haven't yet programmed it to play specific tracks. To most listeners, these minor deficiencies may not even be regarded as substantive. The fact is that the Micro Seiki CD-M1 looks good, sounds good, and works well.

Leonard Feldman





Harvey's proudly present to the world the ultimate power amplifier... The Perreaux 5150B of New Zealand. An engineering masterpiece of the highest order.

The 5150B is actually capable of harnessing all the electricity your power company can supply. Yet its brute strength is derived from its elegant simplicity. The 5150B has no integrated chips or complex trick circuits. Perreaux accomplishes this demanding task with only 5 transistors in the driver stage and 12 transistors at the output. This most powerful of amplifiers has the shortest path with the fewest components — A virtual straight wire with gain, the theoretical ideal of amplifier design.

The creation of this leviathan that serves the art of music is an art in itself. Every Perreaux audio component is completely handcrafted. The 5150B's internal beauty and simplicity is reflected by its external design. There are no flashing lights or panels that glow in the dark. It has no need to shout its authority. The 5150B's statement is made by the rows of Perreaux designed heat sinks with over 60 dissipation ribs per inch. And by the hand made front panel with its beveled edges and meticulous etched finish.

The impressive performance is also derived by this attention to detail. Every transistor is tested, calibrated and matched by Pereaux. Every audio component created undergoes several hundred quality control inspections. Only Perreaux completely handcrafts in one facility, from the cutting of the metal to insertion of the components to final testing.

THE POWER Suffice it to say the 5150B's power is enough. There is no wattage rating given. The power supply can deliver 2,000 amps peak current to the circuit boards. Each channel is capable of delivering over 30 amps continuous current at the output along with 220 volts peak to peak. In addition to the extensive heat sinking, convection cooling is utilized to silently draw cool air into the amplifier. The 5150B is the greatest power available dedicated to the reproduction of music.

THE PERFORMANCE Perreaux was not satisfied with creating an amplifier of such power magnitude unless it was also the finest sounding and performing. The 5150B's bandwidth extends to 3,000,000 Hz. Its phase accuracy is \pm 1° 20 to 20,000 Hz.

and T.I.M. distortion is unmeasureable by most test equipment. The sound emanating from this brute is smooth, delicate and accurate.

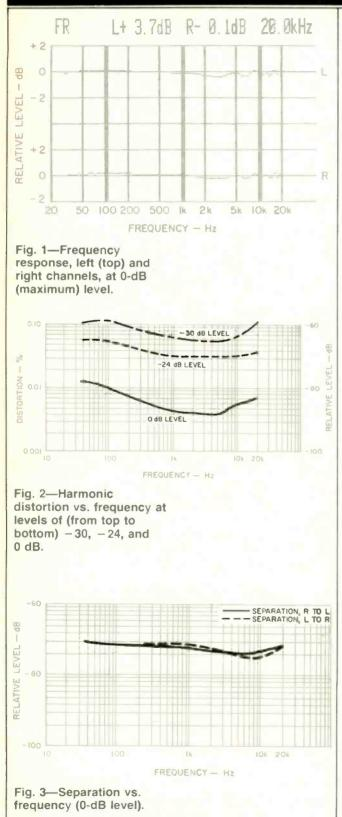
The 5150B's production is very limited. Perreaux's 10 years of manufacturing experience is brought to a culmination for those who demand the utmost in power, performance and quality. Price \$3,500

Awarded the Audio/Video Magazine Hi Fi Grand Prix for its "Mercedes-like construction" Perreaux pre-amplifier and power amplifier combinations start at two thousand dollars.



Manhattan2 West 45th Street212 575-5000Westchester236 East Post Road, White Plains914 948-3380

At 20 kHz, the right channel was flat within 0.1 dB, but the left channel was up 3.7 dB, indicating a ringing analog filter.



chose to use an all-black front panel with silver-colored touch buttons, while Akai uses—you guessed it—an all-silver front panel with black touch buttons!

When I realized that the two units are essentially the same physically, I was half tempted to abort the tests on the Akai and simply use the test results obtained from the Micro Seiki unit. The published specifications of both units read much the same, and after consulting *Audio*'s Annual Equipment Directory (October 1983), I noted that the features are about the same as well. Even the output filter system claimed for both is the same. Fortunately, I proceeded with the tests anyway. To my surprise, the test results and, apparently, the circuitry are quite different, adding to the mysterious aspects of these two seemingly identical units. If some of the descriptions that follow seem unusually familiar, now you know why.

The Akai CD-D1 is a full-featured unit, but there is no provision for remote-control operation. Up to 24 tracks, index points, or a combination of both can be committed to the player's microprocessor memory and can be played back in any random order. For those CDs that contain index numbers (subdivisions within a given program track), the CD-D1 provides easy access to any point in a disc by index number, as well as by track (program) number or even by elapsed time within a given track.

The Akai CD-D1 is a front-loading machine with a hinged disc-compartment door that accommodates a vertically positioned disc. To the left of the disc door is a power on/off pushbutton, and immediately to the right of the door are four display areas. The uppermost display has three LEDs, for "Stand By" (illuminated during the stop mode or when a track is being searched), "Pause," and "Play." The "Music No." display indicates the number of the track currently being played or about to be played, while the next display indicates time elapsed since the beginning of the track being played. If the "Total Time" button, at the lower right of the front panel, is pressed, this display will indicate total elapsed time from the beginning of the disc being played. Finally, this display will also indicate index number within a track, when such an index number is being programmed. The fourth display area, configured much like a tuner's dial scale, has a red-light dot which moves left or right to indicate the relative location of the laser pickup along the Compact Disc's surface.

Major operating buttons, to the right of the displays, are "Play/Start," "Stop/Eject," "Pause," forward and reverse "IPLS" (which skip the laser pickup to the beginning of either the current or the following track), "F. Rev" and "F. Fwd." A set of keypads, numbered from "0" to "9" and located to the right of the major operating buttons, is used to program desired track or index numbers and/or track starting times. A button labelled "Set" is used to enter track or index numbers during programming, while another button in the keypad area identified as "C/AC" (Clear/All Clear) is used either to clear an error you may have made during programming (if touched once) or to clear or erase all programs from memory (touched twice).

Six small buttons arranged in a vertical row at the right end of the front panel take care of the remaining functions. Included here are a "Phrase" button to initiate repeat-play of

Sherwood's new car stereo -Everything you're looking for plus something more: AM STEREO

The broadcast industry has been talking about AM stereo for a long time. But the talk is over. Stations all over are now using this exciting new technique.

-

Sherwood 1


Why AM stereo?

The excitement of AM stereo is revolutionizing AM programming. Music, of course, takes on new realism, but that's just the beginning. Talk radio, a growing trend in AM broadcasting, is more exciting, more intimate in stereo.

What about FM Stereo?

Stereo FM is terrific. The new CRD-150, like all Sherwood receivers, sounds great on FM. But sometimes you can't pull in FM clearly, no matter what receiver you have, because FM signals have short range and travel in straight lines.

This wouldn't matter if we lived (and drove) on a flat, open surface. But since the earth is curved and covered with obstructions, it's difficult to get and hold clean FM where signals are weak or in congested urban areas or moving cars. That's when you need AM stereo.



FM Stereo has short range and is easily obstructed.

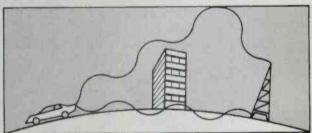
No "fupp, fupp, fupp."

On the edge of clear reception FM makes a "fupp, fupp, fupp" noise, a result of its short range and directional nature. AM signals bounce off the earth's atmosphere, creating an "energy umbrella" from above. So with AM stereo there's no "fupp, fupp, fupp."

Not just for the boonies.

O BASS IN

Because AM stereo is long-range, most people think it's just for remote areas. Not so. In big cities, too many FM stations make for poor selectivity, and high-rise structures make good FM reception even tougher. AM stereo is for the country *and* the city.



AM Stereo has long range and is not directional.

An all new car stereo at a price you can afford. Now you can enjoy the benefits of AM stereo as well as all the features you would expect in an advanced cassette/receiver. Sherwood's new CRD-150 has digital readout, 10 station presets, Dolby* noise reduction, separate bass and treble controls, metal tape capability, and more. (The radio even plays when the tape deck is in fast forward or rewind.) And, like all Sherwood products, the CRD-150 gives you quality and innovation at a price you can afford.

To experience AM stereo and find out just how good (and how affordable) Sherwood's new CRD-150 is, see your nearest Sherwood auto sound dealer. To find him, call (800) 841-1412 during West coast business hours. *Dolby is a registered trademark of Dolby Laboratories.



Enter No. 47 on Reader Service Card

Quality and Innovation You Can Alford

17107 Kingsview Avenue, Carson, CA 90746. In Canada: The Pringle Group, Don Mills, Ontario

MCINTOSH... the tradition for EXCELLENCE



In 1884 artisans, following an exact and demanding design, created this piano (S/N #51908). Master craftspeop e, using common and ordinary materials in an uncommon fashion, created the unique instrument that is ... Steinway. Today, 100 years later, this supert musical instrument, when combined with hands of talent, continues to produce concert hall performances. Here, truly, is an expression of superior technology, performance capability, and lasting value.

Since its beginning in 1949, the McIntosh tradition for Excellence and technological leadership and more than thirty-five years of lived history provide the theoretical and practical background for years of dedicated research and exploration that has produced the KR 1051 'Xtra Real' loudspeaker.

The McIntosh XR 1051 is the finest expression in the loudspeater scientist's repertoire. It is imbued with the McIntosh tradition for Excellence in technologically superior design, a significant advance in low distortion performance, in depth and spaciousness of stereo imaging, a cabinet finish that is the pride of the cabinet craftperson's art, lasting long-term value, and best of all, 'Xtra Real' music.

STEINWAY & SONS

XR1051 XTRA REAL LOUDSPEAKERS Suggested Retail Price \$1199 each For Detailed Information on McIntosh Products Write: McINTOSH LABORATORY INC. EAST SIDE STATION, 454 P.O. BOX 96 BINGHAMTON, NY 13904-0096 Enter No. 31 on Reader Service Cast

Mc

Unweighted signal-to-noise ratio measured an even 100 dB, one of the highest S/N readings I have obtained for any CD player.

a desired musical phrase, an "Index" button to select desired index points, a "Time" button to program by starting time rather than by track or index number, a "Memo Call" button to visually review memory content in the order in which it was programmed, a "Repeat" button to repeat-play any given track, and the "Total Time" button.

In addition to the usual left and right output jacks on the rear panel of the CD-D1, there is an output-level control which adjusts left and right channel outputs simultaneously.

Measurements

Figure 1 is a plot of frequency response for both left and right channels of this CD player. The vertical scale is expanded to 2 dB per division, and the plot is from 20 Hz to 20 kHz. At 20 kHz, response for the right channel was virtually flat (down only 0.1 dB), but for the left channel, response at that specific frequency was actually *up* a full 3.7 dB. This appears to indicate the presence, solely, of an improperly terminated analog filter that was exhibiting an inordinately large amount of ringing. In our Annual Equipment Directory, Akai had listed their filtration system as digital as well as analog. Furthermore, the Micro Seiki unit, which the Akai seems to emulate in its physical details, *does* use digital, as well as analog, filters. The mystery deepens!

Harmonic distortion at mid-frequencies, for maximum recorded level, measured a very low 0.0045%, rising to 0.013% at the lowest test frequency of 41 Hz. At 20 kHz, THD rose negligibly to 0.007%. Graphic plots of harmonic distortion versus frequency for three different levels of output are shown in Fig. 2.

Output linearity was accurate to within 0.1 dB from 0-dB reference level down to -60 dB and down to -80 dB within 0.3 dB. Stereo separation is plotted for left and right channels in Fig. 3. I measured separation of around 72 dB at mid-frequencies and approximately 71 dB at 20 kHz.

SMPTE intermodulation distortion measured a negligibly low 0.005% at maximum recorded output level, increasing to 0.015% at -20 dB recorded level. Unweighted signal-tonoise ratio for the Akai CD-D1 measured an even 100 dB one of the highest S/N readings I've obtained for any CD player. A spectrum analysis plot of noise versus frequency is shown in Fig. 4.

Examination of a reproduced 1-kHz square wave (Fig. 5) revealed the familiar ringing pattern along the top and bottom of the square wave that is always associated with sharp-cutoff, multi-pole *analog* filters and not with pre-D/A digital filters such as those in the Micro Seiki, Magnavox, Marantz, and other units. This fact is further confirmed by examination of the reproduced unit-pulse signal (Fig. 6). I should mention, too, that the sample had trouble tracking the square-wave signals on my Philips test disc. There were moments of muting while this test signal was being played. Since the disc is maintained in clean condition and continues to play through on other CD players, I can only suspect less than perfect tracking capability for the sample Akai.

As far as the digital-versus-analog filter mystery, I have no ready answers. Is it possible that the manufacturer of this Akai unit simply ran out of parts and substituted an alternative p.c. board, or at least alternative circuit chips, rather than stop production? Could the person who supplied the

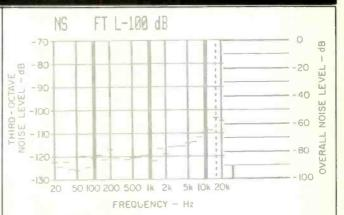


Fig. 4—Third-octave analysis of residual noise.

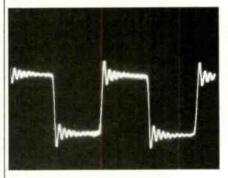


Fig. 5— Response to 1-kHz square wave.

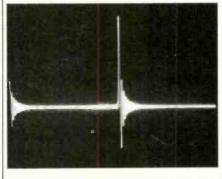
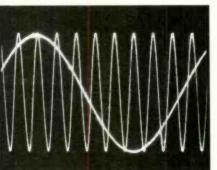


Fig. 6— Single-pulse reproduction.



Flg. 7— Two-tone phase check (2 kHz left, 20 kHz right).

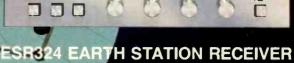
The First Name In Satellite TV...

When you invest in a **DRAKE** Earth Station Receiver, you've chosen the very finest. Elegantly designed with the latest engineering concepts in solid-state techniques, every **DRAKE** is characterized by superb performance and versatility. **DRAKE**. world-class leader in satellite television reception.



ESR240 EARTH STATION RECEIVER

- Infrared Remote Control
- Digital Channel Readout
- Preset 6.2/6.8 and Variable Audio Tuning



- ESH524 EARTH STATION RECEIV
- Digital Channel Readout
- Detent Channel Tuning
- Preset 6.8 and Variable Audio Tuning

...The Last Word In Performance!



R.L. Drake Company 540 Richard Street; Miamisburg, Ohio 45342, USA Phone: (513) 866-2421 Telex: 288-017

Enter No. 42 on Reader Service Card

The Akai's programming features and front-panel controls performed perfectly. Access to a given track was extremely fast, and programming is simple.

Most high-quality tonearms are overdesigned and overpriced.

information to Audio for the Directory have been working on the basis of preliminary data about the machine? I don't think we'll ever know the answer, but it certainly is an intriguing situation. The phase-response track on my test disc, which consists of a 2-kHz signal on one channel and a 20-kHz signal on the other, was also reproduced with the phase error (for the high-frequency signal relative to the lower frequency) that is typical of CD players employing multi-pole, analog post-D/A filtering. Results of this test are shown in the 'scope photo of Fig. 7.

The usual tests were made for error correction and tracking to see how well the player could handle simulated scratches, dust particles, and fingerprint smudges on the surface of a Philips test disc. The player successfully played all the way through the simulated scratch wedge, or right through opaque linear distances of 900 microns. In the case of the simulated dust specks, however, some mistracking occurred when black dots 600 microns in diameter were reached. As for the simulated fingerprint smudge, the CD-D1 had no trouble playing through it, nor have any of the other players tested been tripped up by this simulated defect in the CD's surface.

Use and Listening Tests

The programming features and front-panel controls of the Akai CD-D1 performed perfectly. Access to a given track was extremely fast, as specified by Akai, and programming is relatively simple and well documented in the owner's manual, which is translated in English, French and German. As for those analog filters, I did hear differences between the Micro Seiki and Akai units, using well-recorded program material. I suspect, though, that more of what I didn't like about the sound of the Akai can be attributed to the peaking at the high end in one channel than to the presence of one particular type of filter. As always, it is unfortunate that I am limited to one sample in such tests. I would be most curious to learn if all of the Akai units use this type of filtering, and, if they do, if other samples have a smoother high-end response in both channels. For all of this nit-picking, the Akai player sounded very good indeed, albeit not quite as good as the Micro Seiki-which I had tested just hours before and was still available for a direct A-B comparison.

As was true of the similarly configured Micro Seiki unit, I particularly liked that the disc compartment did not "swallow" or "grab" discs when I inserted them. In other words, it is necessary to push the disc all the way down, until a click is heard, and then to push the door closed manually. Retaining a certain amount of control over the mechanism is, to my mind, somewhat reassuring.

The Akai CD-D1 is somewhat prone to mistracking in the presence of mechanical shocks. However, aside from the mistracking noted while it played the square-wave test signal and the error-correction test tracks. I experienced no mistracking with any of the musical discs that I played so long as I refrained from pounding on its surface with my fist.

As for the "mystery" of why two units whose front panels look the same don't have the same "insides," I suspect after this report is printed I'll be hearing from one or both of the manufacturers in question. If I do, I'll let you know what the explanation is in a future issue. Leonard Feldman

But not ours.

Take a good look at those high-priced separate tonearms and you'll find most of them are designed to solve problems they created for themselves.

After all, every tonearm has the same essential job to do: let the stylus function as intended. Specifically: track the groove accurately, bring the tonearm along as the groove spirals inward from lead-in to run-out, and leave no trace of its passage on the groove.

To do that job well, a tonearm needs the right geometry, perfect balance, precise and stable settings for tracking force and anti-skating, extremely low bearing friction, and immunity to resonance and external shock.

In short, the Dual tonearm.

☐ The straight-line tube that made everyone else go straight. (It's made of Dual's own XM300 aluminum and magnesium alloy – the best material on any tonearm for low mass, rigidity and selfdamping.) □ The entire tonearm perfectly balanced in all planes, and suspended within a four-point gimbal on ultralow-friction bearings made and polished to aerospace standards.

□ Tracking force applied within 0.1 gram tolerances, and without unbalancing the tonearm the way others do by design, no less!

□ And effective mass less than 7 grams with the ULM[™] cartridge.

Contrast all this with so many of those highly-touted separate tonearms with their "Rube Goldberg" gizmosweights, pulleys and outriggers-that may look impressive, but are really there to correct inadequacies or mistakes in the basic design.

Finally, compare the value. Overkill tonearms like that vs. the elegant Dual tonearm. The highest-priced less than \$250-complete with turntable.



83

EQUIPMENT PROFILE

AUDIO

SP-10

AMP

PREAMP

AND D-70

RESEARCH

Manufacturer's Specifications Preamplifier

Frequency Response: 5 Hz to 30 kHz, ±0.25 dB; -3 dB below 1 Hz and above 100 kHz.

Maximum Output: 60 V (into high impedance).

Harmonic Distortion: 0.01% at 2 V rms output, 20 Hz to 20 kHz; midband, typically 0.002%.

SMPTE and IHF IM: 0.002% at 2 V rms equivalent.

Input Sensitivity: Phono (MM or MC), 0.125 mV; high level, 35 mV.

Phono Overload: 300 mV at 1 kHz; 1 V at 10 kHz.

S/N Ratio: Phono (MM or MC), 86 dBA; high level, 90 dB below 1-V in.

MM Phono Input: Capacitance, 40 pF; impedance, selectable, 10, 30, 100 ohms, 10 or 47 kilohms.

Dimensions: Two pieces, each 19 in. (48.3 cm) W × 5¼ in. (13.3 cm) H × 10¼ in. (26 cm) D, plus 1% in. (4.1 cm) forward extension for handles and ‰ in. (2.2 cm) projection for rear fittings.
Weight: 31 lbs. (13.9 kg).
Price: \$3,450.00.

Amplifier

Power Output: 65 watts per channel, 4-, 8- or 16-ohm loads, 20 Hz to 20 kHz, 1% THD.

Power Bandwidth: 10 Hz to 60 kHz; 15 Hz to 30 kHz at 1% THD.


Slew Rate: 12 V/µS.


Input Sensitivity: 950 mV. Dimensions: 19 in. (48.3 cm) W × 7 in. (17.8 cm) H × 16½ in. (41.9 cm) D, plus 1% in. (4.1 cm) forward extension for handles.


Weight: 51 lbs. (22.9 kg). Price: \$1,995.00.

Company Address: 6801 Shingle Creek Pkwy., Minneapolis, Minn. 55430.

For literature, circle No. 94







AUDIO/JUNE 1984

Audio Research's SP-10 is their most-evolved, top-of-theline preamplifier. The D-70 is the smallest of three models that represent the company's current thinking on tube power amplifiers.

Among the design principles involved in these units are the use of 6DJ8 dual triodes, "Wonder Cap" polypropylene coupling and bypass capacitors, new signal circuitry, elaborate power-supply regulation, use of superior-sounding wire in the signal and power-supply construction, and new output transformer designs.

The SP-10 consists of two parts, the preamp itself and a separate power supply; both are 19-inch rack width. Interconnection is via a 1-meter cable with gold-plated "aircraft type" connectors. Rotary controls on the preamp front panel are, from left to right: "Gain," "Balance," "Mode," "Input" selector, phono loading "Impedance," and phono "Cartridge" selector. Toggle switch controls include: Bypass/ normal, high/low gain, mute, and tape monitor. Also on the lower center portion of the front panel are two green LED indicators, one to indicate power on, and the other, by alternately flashing dim and bright, to indicate automatic mute mode. On the rear panel are the usual signal connectors, power-supply connector, and a pair of binding posts for connecting the chassis to signal common—a useful feature in rack installations, to break ground loops.





Controls on the power supply's front panel are two toggle switches for preamp and outlet power; green LED indicators show when these are switched on. Rear-panel features include the three-wire a.c. power cord, a connector for voltages to the preamp. line and high-voltage fuses, and one unswitched and three switched three-wire a.c. outlets. The third or ground wire of the power cord goes to the third wire of the a.c. outlets and to the chassis and signal ground.

Since the preamp and power amp both have third-wireground a.c. plugs, I would recommend grounding only one of the units, preferably the power amplifier, to the a.c. line via the power plug, and isolating the other units (and any other equipment in one's system). One way to do this is by equipping the other components having three-wire power cords with ground-lifter adaptor plugs. This will avoid unwanted ground loops between units.

The D-70 power amplifier is also rack width. Its one frontpanel control is a toggle switch for power. Two green LEDs show when power and output-tube screen voltage are on, and also serve as fuse-out indicators. Line and screen supply fuses are easily accessible on the front panel. (An aside on what a screen grid is: It is an accelerating grid, in pentode and beam power tubes, which gives the tubes high gain, high output impedance, and low saturation voltage drop, enabling higher power to be obtained from a given high-voltage supply than triode output tubes can.)

On the rear panel are the power cord, two signal input jacks, and two four-terminal barrier strips for output connections for 4-, 8-, and 16-ohm loads.

Two output transformers and the main power transformer are mounted behind the front panel. The bulk of the circuitry, including the output tubes and filter capacitors, is on one large p.c. board taking up the remainder of the top area of the chassis. A perforated screen covers the components on the p.c. board, keeping one from possible severe burn and shock hazards. The p.c. board and parts quality are firstrate. The boards have been drilled with many holes to let air flow up through them in the area of large heat-dissipating parts.

I find the Audio Research pieces very attractive and functional in appearance.

Preamplifier Circuitry

The signal circuitry in the SP-10 is a departure from past Audio Research preamps in that the tubes used are 6DJ8s, instead of 12AX7s, and the phono circuit is more elaborate. Overall, there are two blocks of gain, consisting of a phono preamp/equalizer and an output amplifier, yielding minimum circuit topology regarding number of amplifiers in the signal path. The first stage acts as a grounded-cathode (i.e., usual connection) amplifier which is RC-coupled to the second stage. Operation of this second stage is as a cascode connection of two tubes, the bottom of which is a groundedcathode amplifier and the top, a grounded-grid amplifier. Resultant characteristics of this combination are high gain, linearity and speed. These are appropriate to the second stage, since signal level is higher than in the first stage. Output of this second stage is direct-coupled to the third stage, which operates as a grounded-plate or cathodefollower amplifier, yielding low output impedance and high



Introducing Rotel. Audio components with extraordinary features, yet surprisingly affordable. An incorporation of superb quality and elegant, modern design has been achieved only through painstaking research and development...in both the engineering laboratory and listening room.

ROTEL

In the interest of audio signal purity, Rotel has dispensed with all tone controls and extra switching. Instead, there is a high standard of precision and enhanced sensitivity within...eliminating the necessity for manual adjustments. Rotel audio components are highly refined, and provide perfect reproduction of your favourite music, as originally recorded by professional sound engineers.

This high performance and outstanding quality is the product of a perfect marriage...prestigious British design, coupled with advanced Japanese technology.

If you want to achieve the ultimate in sound quality at an affordable price...don't settle on anything less than perfection...

The Rotel Revolution...built better to sound better.



Enter No. 44 on Reader Service Card P.O. Box 653, Buffalo N.Y. 14240 U.S.A.

One departure in the SP-10 preamp from past Audio Research practice is that the phono stage is more elaborate.

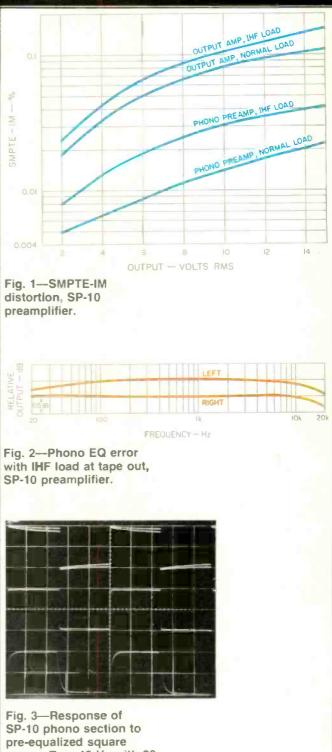
linearity for driving the outside world (tape output), the mode, volume and balance network, and the RIAA feed-back network.

The output amplifier is of more usual topology and more like previous Audio Research circuits. It consists of a grounded-cathode first and second stage and, again, the cathode-follower output stage. Frequency-independent negative feedback is applied around the output amplifier for wide frequency range, low distortion, and low output impedance.

In the phono preamp, both elements of each 6DJ8 are connected in parallel. This gives the advantage of lower stage noise, which is most important in the first stage. Additionally, lower plate-resistor values, along with higher currents than were formerly used with 12AX7 tubes, give higher speed operation of the overall circuit. In the output amplifier circuit, single halves of 6DJ8s are used in the first and second stages, whereas two paralleled elements are used in the cathode-follower output stage.

Power-supply distribution and regulation is more elaborate in the SP-10 than any other preamp that I am aware of. To supply regulated and low-noise heater voltages to the preamp tubes, the SP-10 uses two transformer windings, each with its own bridge rectifier and filter capacitor, plus a total of six, three-terminal TO-3 power regulators. The basic high-voltage supply starts out with a full-wave, bridge-rectified, 550 V d.c., terminating in 100 µF of filter capacitance. The high-voltage regulator provides an output of 305 V d.c. and is a hybrid circuit using two triode-connected 6L6 output tubes connected in parallel as the series-pass element. A 12AT7 tube, with the two halves paralleled, is used as a voltage amplifier to drive the grids of the series-pass tubes. The error amplifier is a solid-state op-amp whose output drives the grids of the 12AT7 tube. This regulator is in itself a low-noise, highly regulated source of d.c. voltage. Four additional regulators, consisting of op-amp error amplifiers and Darlington-connected series-pass transistors, furnish 293 V d.c. to each channel's three phono stages and three output amp stages. The 293 V d.c. from the phono first-stage regulator is dropped down to +43 V d.c. in a twotransistor discrete regulator, and, finally, a circuit similar to the 293-V regulators supplies + 32 V d.c. to the grids of the upper phono second-stage tubes! Polypropylene capacitors are liberally used as bypass elements in all the regulator circuitry.

A time-delay automatic mute circuit is provided to prevent gross turn-on/turn-off surges to connected power amplifiers. Delay time upon turn-on is about 2½ minutes. Automatic mute upon preamp turn-off is rapid enough to prevent output surges. Since the SP-10 really takes longer than 2½ ninutes to settle out and stabilize, it is recommended that the "Mute/Operate" switch be placed in "Mute" (which actually shorts the preamp main outputs) when the preamp is turn ed on or off. One should wait about 5 minutes before switching the muting switch to "Operate" after turning the unit ch. This is particularly important for high-power transistor power amps and is not so important for tube power amps. The auto-mute circuitry will also mute when the preamp is on and operating if the a.c. line voltage drops below about 100 V a.c., preventing really gross output



SP-10 phono section to pre-equalized square waves. Top, 40 Hz with 90 and 10 kilohms; middle, 1 kHz with IHF load; bottom, 10 kHz with IHF load. An interesting test of phono EQ error is with a pre-equalized square wave; at 1-kHz, 10-V output, the SP-10 does very well.

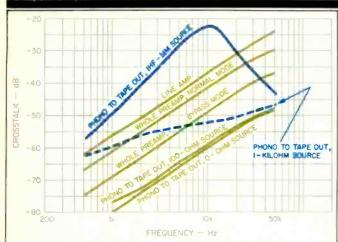


Fig. 4—Interchannel crosstalk (right to left) vs. frequency, SP-10 preamp. Line-amp crosstalk measured with 1-kilohm source and high-gain setting, volume control

fully clockwise. Wholepreamp measurements made with high-gain setting, 0-ohm source, and volume control at 12 o'clock.




Fig. 5—Response of SP-10 line section to square waves. Top, 20 Hz with 90 or 10 kilohms; middle, 20 kHz with normal and IHF loads; bottom, same as middle but volume control at 12 o'clock.

surges that would occur if the power-supply regulators dropped out of regulation—which would happen at about 90 V a.c.

A word about the gain structure and signal path of the SP-10: The input noise of the phono stage is quite low for tube circuits, allowing a satisfactory S/N for medium-output moving-coil pickups without step-up devices. Further, the total maximum preamp gain of about 72 dB with the gain switch in the high position is entirely adequate for enough system acoustic output. The SP-10 was really designed with just this in mind. A more normal preamp gain of 60 dB is possible, for higher output moving-magnet cartridges, with the gain switch at low.

A nice purist feature of this preamp is a bypass switch which connects the output of the phono preamp directly to the volume control. This eliminates the switches and wiring of the selector, tape monitor, gain, and balance controls from the signal path. Under these conditions, one has full 72-dB gain (volume controllable, of course), committed phono operation, and no balance or mode functions. A related feature is the use of high-conductance rotary switches for phono input-resistance loading and "Phono 1/Off/ Phono 2" selection.

Amplifier Circultry

The first stage of the D-70 power amp is a push-pull, or differential, voltage amplifier using the two halves of a 6DJ8 tube. Often, such a first stage performs the phase-inversion function by having one input-tube grid grounded. The D-70 uses a single half of a 6DJ8 as a "plate-follower" inverting amplifier fed back to unity gain to feed one grid of the input stage, while the other grid is fed by the input signal itself.

Having established a solid push-pull or balanced signal out of the first stage, we proceed to the second stage, which I would best describe as a cross-coupled output-driver stage. This composite second stage uses two 6DJ8 tubes so arranged that the second of these tubes, whose plate signals are the outputs which drive the output-tube grids, has push-pull grid drive via direct coupling from the output of the first stage. Combination direct and capacitor coupling from the first stage is also used to drive the grids of the second stage's first tube, which is used as a cathode follower. The cathodes of this tube are cross-coupled to the cathodes of this stage's second tube. This ensures that each phase of the final output has both phases of the stage input involved in creating it. Such an arrangement yields better push-pull balance in the output phases, despite any drift and aging of the tubes involved.

The output of the second stage is capacitor-coupled to the grids of the output tubes, a pair of 6550 beam power tubes. Regulated fixed bias is used in this grid circuit. The primary winding of the output transformer is not screentapped as in ultralinear operation, because the output tubes are operated as pentodes with a regulated screen-supply potential of +325 V d.c. The B+ supply for the output-tube plates is 430 V; it is unregulated but has enormous filter capacitance for tube circuits, some 1,000 μ F of electrolytic bypassed with 2 μ F of polypropylene.

Since the final intent of this design is to have balanced push-pull feedback from the output back to the input stage, the 4-ohm tap of the output transformer secondary winding is grounded, causing the 0- and 16-ohm taps to have equal but opposite-phase voltages in respect to ground. To complete the picture, local output-stage negative feedback of about 6 dB is obtained by connecting the output-tube cathodes through 1-ohm, current-monitoring resistors to the "0" and "16" output taps. Having the 4-ohm instead of the usual 0-impedance tap grounded offers little practical difficulty in driving speakers, but one musn't have a common ground between the input ground and the 0-ohm tap during use or measurement, or one-half of the output transformer secondary will be shorted out.

The main regulator in the power supply for the screen supply is a hybrid design like that in the SP-10. A triodeconnected 6550 tube is used as a series-pass element. Sansui has developed an arrazing new receiver; we call it the S-X1050. You'll call it incredible. That's because no other 35 watt* stereo receiver car match the Sansui S-X1050 for great sound, beauty and value.

Achieving more than any other receiver in its range, the S-X1050 incorporates a E-band graphic equalizer. It's a built-in exclusive for a receiver at this level, that gives you complete tonal versatility for tailoring source and attaining flat frequency response.

The Sansui S-X1050 also features Quartz PLL synthesizer funing that assures you of duift-free reception. Clean bass response is provided by our DC servo circuitry, and our 5-LED power display lets you see what's happening---even in daylight.

We put all this overactievement under easy control with velvet-touch slides, tabs and push-buttons, to make the S-X1050 as pleasurable to operate as it is to listen to. For instance, simulswitching lets you go instantly from one source to another at the touch of a tab. And when you want to lock in your favorite music stations, you can al the touch of a button with 12 presets (6FM, 6AM). All this, plus



playing two pairs of speakers simultaneously, slide volume Uncouncil and the set of the great features of our S-X1050 _ n t.

control and a 2-ceck connection for tape 1 to 2 dubbing make the S-X1050 a most incredible unit.

So achieve a new level of sound quality. convenience and value with Sansui's S-X1050. We know you'll be overwhelmed. SANSUI ELECTRONICS CORPCFATION, Lyndhurst, NJ07071 Carson, CA 90746, Sansui Electric Co., Ltd., Tokye, Japan

-0

P. P. P. P. * P. P. P. P.

Putting More Pleasure in Sound.

EAR-201AT

Sansui

OVERACHIEVER.

*S-X105C-35 watts, 0.02% THD: S-X103C -25 watts, 0.05% THD. Minimum RMS, both changes driven into Solyng, from 20-20 kHz.

S-X1050 qu

·*105.7c

Voltage gain of the D-70 on the 8-ohm taps, loaded with 8 ohms, was 27.9 dB, close to the gain of 26 dB "normal" for a power amp.

Table I—Gain and IHF sensitivity, SP-10 preamplifier.				
Table I-Gain and iffr se	IISILIVIL	y, 3P-1		
				HF
	Gain	, dB		itivity, nV
Condition	Gam			
Condition	L	R	L	R
AUX or Tape to Main Out				
Low Gain, "Normal"				
Load*	12.7	12.7		
Low Gain, IHF Load	11.7	11.8	130.0	127.0
High Gain, Normal Load	24.6	24.6		
High Gain, IHF Load	23.6	23.8	32.5	32.0
AUX to Tape Out				
Normal Load	-1.21	-1.21		
IHF Load	-4.45	-4.45	835.0	835.0
Phono to Main Out				
Low Gain, Normal Load	59.8	59.7		
Low Gain, IHF Load	58.7	58.8	0.58	0.575
High Gain, Normal Load	71.7	71.7		
High Gain, IHF Load	70.6	70.8	0.147	0.144
Bypass, Normal Load	72.4	72.4		
Bypass, IHF Load	71.4	71.6	0.134	0.131
Phono to Tape Out				
Normal Load	46.0	46.0		
IHF Load	45.3	45.3	2.73	2.73

*See text

Table II—Phono noise, referred to input, SP-10 preamplifier.

	Source Impedance,	Referred Input Noise, nV		
Bandwidth	Ohms	L	R	
400 Hz to 20 kHz	0	190.0	240.0	
20 Hz to 20 kHz	0	700.0	1500 (1/f)	
A-Weighted	0	220.0	220.0	
A-Weighted	100	230.0	220.0	
A-Weighted	IHF MM	410.0	500.0	

Table III—Phono and AUX IHF signal-to-noise ratios, SP-10 preamplifier.

Source Impedance,	IHF S/N, dB	
Ohms	L	R
IHF MM	- 76.5	-77.0
IHF MM	- 78.3	-77.5
IHF MM	-77.8	-77.5
100	-64.5	-64.5
100	-64.5	-64.5
	-77.2	- 79.2
1 kilohm	-82.0	- 82.0
	Impedance, Ohms IHF MM IHF MM IHF MM 100	Impedance, Ohms IHF S/ IHF MM -76.5 IHF MM -78.3 IHF MM -77.8 100 -64.5 100 -64.5 100 -64.5 100 -77.2

Input to the plate of the 6550 is 570 V, obtained from a separate winding and rectifier and capacitor system added to the 430 V for the output-stage plate supply. A 12AX7 tube with elements paralleled is used as a voltage amplifier to drive the control grid of the 6550. The error amp is a TLO-71 op-amp. A solid-state "zener-follower" regulator is connected between the raw 570-V and regulated 325-V output of the screen regulator, to provide a regulated 430-V supply to the plate resistors of the second tube of the amplifier driver stage. A full electronic-feedback regulator—with Darlington-connected, transistor series-pass elements and an op-amp error amplifier—is fed from the screen supply to deliver a regulated 327 V to the plate resistors of the amplifier's first stage and the plates of the first tube in the second stage.

Another winding on the power transformer is bridge-rectified and capacitor-filtered to -56 V, then electronically regulated to -42 V for the output-tube bias supply. This regulator uses Darlington-connected series-pass transistors, with a one-transistor error amplifier. The driver stage, output tubes, and screen-regulator series-pass tube heaters are a.c.-powered. The rest of the tube heaters are fed with regulated d.c.

As in the SP-10, the various regulator circuits in the D-70 power supply are liberally bypassed with polypropylene capacitors. A useful feature of this power supply is a circuit designed to prevent excessive a.c. inrush current upon amplifier turn-on. A thermistor, placed in series with the power-transformer primary winding, is bypassed by a relay after a suitable time delay. Control voltage for the relay coil is from the rectified d.c. for the tube heater supplies. Since heaters have a low resistance when cold, the amp's turn-on delay is essentially the time these heaters take to warm up to a higher resistance, allowing this d.c. voltage to rise and pull in the thermistor-shorting relay coil. Novel—and much easier on components.

Another interesting aspect of the power supply is an interconnection of the regulated bias-supply output and the 12AX7 in the screen supply. If, for some reason, the bias supply drops below some threshold value which would cause excessive output-tube dissipation, the screen voltage is also dropped, keeping dissipation in line.

Preamplifier Measurements

Interested readers are referred to my review of the Spectral DMC-10 in the September 1983 issue of Audio for helpful comments or IHF measurements. With this in mind, I won't repeat them here.

 Table IV—Phono overload vs. (left-channel) frequency and loading, SP-10 preamplifier.

	Ncrmal Load		IHF Load		
Frequency	E in, mV	E out, V	E in, mV	E out, V	
20 Hz	34.0	61.0	15.0	24.5	
100 Hz	71.5	63.0	30.5	24.5	
1 kHz	251.0	51.0	121.0	22.4	
5 kHz	510.0	39.0	300.0	21.3	
10 kHz	565.0	23.2	432.0	16.0	
20 kHz	615.0	12.8	485.0	9.0	



WHO WOULD HAVE THOUGHT IT COULD TRIGGER A REVOLUTION IN SOUND.

Remember when laser technology was the stuff that made for good science fiction? Well, it isn't fiction anymore.

Because Picneer has harnessed the same laser that used to blow space creatures away, to blow you away.

With the P-D70. A compact disc player that

reproduces music so realistically you'll think you were at the original recording session.

Since a sophisticated optical laser never makes contact with the disc, all surface noise from dust and scratches is eliminated.

And because the music is processed digitally, distortion is essentially nonexistent, resulting in the drama of a live performance.

In addition, the P-D70 contains all the ultra-convenience features of a player so sophisticated and futuristic.

But of course, it's what you should expect from a compact laser disc player from Pioneer.

After all, we developed laser optics and digital electronic technology for our revolutionary LaserDisc[™] viceo systems.

And that was back when most people were of the opinion that lasers were more fiction than science.





One Step Closer to Perfection

The Ohm Walsh 2 is the "Speaker of the Year." The new Ohm Walsh 4 is even better.

Over 4,000 acknowledged experts chose the Ohm Walsh 2 as "The Speaker of the Year" in Audio Video International's 1982 Hi-Fi Grand Prix Competition. How could anyone make a better speaker than one that is "among the best speakers we have ever heard, *regardless* of price" (The Complete Buyers Guide to

Speaker/Hifi Equipment), or that has received more rave reviews than any new speaker in the last 10 years? That question is answered by the new Ohm Walsh 4.

Here's What We Did We reproduced the sound quality the New York Times described as "a spacious acoustic ambience with precise stereo imaging creating a 'reach-outand-touch-it' realism that this listener has rarely experienced..." We gave it the ability to play budge The second the Weba Weba

2 We gave it the ability to play louder. The new Ohm Walsh 4 can handle 500 watts rms of music. It can reproduce a full orchestra at live levels in a normal listening room, flawlessly. It also can handle the new digital audio discs, effortlessly.

We made it play deeper. The Ohm Walsh 4 can reproduce over half an octave deeper bass. At 30 Hz the 4's put out 10 times as much volume as the superb 2's. Maybe only one record out of a hundred demands this – but the 4's are ready whenever you are. They let you physically feel the impact of a bass drum or timpani. An unusual luxury, but it's there.

4 We gave it more control range, so you can better match your own listening room to your musical taste. While most high-end speakers do have a high frequency control, the Ohm Walsh 2 has both a high frequency control and an additional Sub Bass Activator control to balance bass output—something no other speaker has ever had. The new Ohm Walsh 4 goes one better. We added a truly exciting and unique control called "perspective." This allows you to change your 'seat' in the audience from up front to





Ohm Walsh 2

in the rear-matching your taste, your music, your room and your state of mind. **5** We made the Ohm Walsh 4 even more convenient to live with. They come built with casters for easy placement or movement. Moreover, our three ambience controls are placed within easy reach on the rear. The speakers are tall enough (40") not be blocked by most chairs and sofas but small enough (only $12\frac{1}{2}$ " square at the top) to be inconspicuous in most rooms. They come in five finishes (all genuine wood veneer) to match your furniture.

Here's How We Did It

We used the same unique, patented technology as in the Ohm Walsh 2. The main transducer is in the shape of a conical pyramid, inverted like an upside down

Specifications	Ohm Walsh 2	Ohm Walsh 4
Frequency Response	45Hz to 16kHz ± 4 dB	32Hz to 17kHz ± 4dB
Size	321/2" tall x 91/4" x 91/4" at top, 111/2" x 111/2" at bottom	40" tall x 121/2" x 121/2" at top, 151/2" x 151/2" at bottom
Weight	29 lbs.	63 lbs
Sensitivity	87dB at 1 meter with a 2.83 volt input and all controls at maximum	87dB at 1 meter with a 2.83 volt input and all controls at maximum
Finish	Genuine wood veneer, walnut and oak standard. Scandinavian rosewood and black or white lacquer on oak finlshes available on special order.	Genuine wood veneer, walnut and oak standard. Scandinavlan rosewood and black or white lacquer on oak finishes available on special order.
Inputs	Press connectors accepting "banana plugs" or bare wire up to 12 gauge	Press connectors accepting "banana plugs" or bare wire up to 12 gauge
Controls	2 — low and high frequency each with 3 positions	3 - low, high and perspective each with 3 positions
Power requirement on Music	30 watts minimum/ 150 watts maximum	50 watts minimum/500 watts maximum
Impedance	4/4 ohms	4/4 ohms
Price per Pair	Under \$995 Depending on finish	Under \$1895 Depending on finish

Enter No. 34 on Reader Service Card

ice cream cone. This driver is driven full range and by its very nature gives perfect dispersion, so you can still sit anywhere in your room and hear and hear everything correctly. Our patented design mates this driver to a tiny super-tweeter supplementing the highest octave. They are in time and phase alignment at all listening positions. This perfect alignment is what prompted

The Washingtonian to say the Walsh 2s are among the best 'imaging' speakers at any price, which means they create the original setting in which the music was recorded – Evoking the broad expanse of an orchestra or the compact spacing of a jazz combo, for example."

cabinet of the Ohm Walsh 4 are much bigger, which allows it to handle more power and go deeper.

Now You Have A Choice

Either the Ohm Walsh 2 speakers which certainly must be rated a 'best buy" (Audio), "The fact that a pair sells for well under a thousand dollars is, in our opinion, nothing short of a sonic miracle." (The Complete Buyers Guide to Speaker/ Hifi Equipment), or the more expensive new Ohm Walsh 4, with both the luxury of extended bass and the ability to be played louder, which the New York Times said "is a bigger and more potent version of the remarkable Ohm Walsh 2 which has gained a devoted following among listeners since its first appearance about 2 years ago." In either case, you will get the sound Popular Mechanics has said,

"... meets the ultimate audio test: It makes you unaware of its presence. You feel there's nothing between you and the music." One step closer to perfection.

To get details on buying directly from Ohm, call today toll free, 800-221-6984 Or write, Ohm Acoustics Corp. 241 Taaffe Place, Brooklyn, New York 11205



Spectral balance, harmonic structure, and revelation of detail were very good with the Audio Research SP-10.

Circuit gains and IHF sensitivities of the Audio Research SP-10 were measured first (Table I). Next, phono noise was measured for various bandwidths, weighting, and source impedances (Table II). IHF signal-to-noise ratios were measured for phono and high-level inputs, and results are presented in Table III.

Phono THD plus noise was measured at output levels of 2 and 5 V rms with an IHF load. At 2-V output, for the worse (right) channel, it was 0.1% at 20 Hz, 0.011% at 1 kHz, and 0.01% at 20 kHz. At 5-V output, it was 0.26% at 20 Hz, 0.024% at 1 kHz, and 0.02% at 20 kHz.

The SMPTE-IM distortion was measured as a function of output level and phono preamp loading, and results are shown in Fig. 1. Two-tone CCIF distortion, with frequencies of 10 and 11 kHz (equal amplitude), was measured at 3-V rms output from the phono preamp and was found to be less than 0.01%.

Phono overload versus frequency and loading at tape output is enumerated in Table IV. Relevant conditions are: Volume control full counterclockwise, tape monitor to "Source," and bypass switch to "Normal." The basic limitation at low frequencies is onset of clipping of the negative half-cycle of the output waveform. At high frequencies, a slewing aberration near the peak of the negative half-cycle is the limitation.

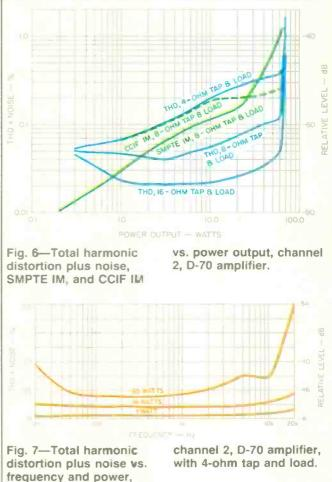
Phono equalization error versus frequency for a resistive source is plotted in Fig. 2. A test that I always look at in phono preamps (although not always reported), is how symmetry of a 1-kHz pre-equalized square wave varies with output level. This circuit looks just about perfect up to ± 5 V output; at ± 10 V output, the negative half-cycle has some tilt while the positive half-cycle is still straight. This is very good for this measurement. A 'scope photo of various pre-equalized square waves applied to the phono input is presented as Fig. 3. The top trace in this figure shows the effect of the 10-kilohm part of the IHF load causing more low-frequency tilt.

Phono input impedance could be represented to a satisfactory degree of accuracy by a resistance of 46.8 kilohms in parallel with 300 pF. Phono crosstalk was looked at with a short or zero-impedance source on the input of the undriven channel, which is the way I've usually measured this. One drives one channel with a preequalized sine wave and measures the leakage into the undriven channel in respect to the driven channel's output. Results are very good with the zero-impedance source and are plotted in Fig. 4.

Something devious within urged me to try terminating the undriven channel with my IHF moving-magnet noise-source impedance, which is a parallel network of a 500-mH inductor in series with 1,000 ohms and 125 pF of capacitance. As can be seen, this made matters much worse. The reason for the peaking at about 10 kHz is the resonance of the 500-mH inductor with the shunt capacitance of 125 pF in the IHF source and 300 pF in the SP-10. I don't know if this is unique to this preamp, and I suspect it's not, but it does suggest a possible reason why moving-magnet pickups with high inductance don't seem to have imaging and dimensionality as good as the better moving-coil pickups, which have much lower high-frequency electrical impedance. Crosstalk of the

phono and line sections of this preamp are both in phase, which means that the leakage or crosstalk signal is positivegoing for a positive-going pre-equalized square-wave edge in the driving signal.

To investigate how much phono crosstalk might be degraded by a moving-coil step-up transformer, which transforms the pickup impedance upwards by the step-up impedance ratio of the transformer, I measured phono crosstalk for terminating impedances of 100 and 1,000 ohms. Considering the various moving-coil impedances and stepup ratios of transformers, 1 kilohm is a reasonable value but not worst-case. This information is plotted in Fig. 4 along with crosstalk for the line section and a few combinations through the whole circuit. What does it all mean? A movingcoil pickup fed in directly will have superior channel-tochannel electrical crosstalk, virtually that of a zero-impedance source, while a moving coil fed in via a step-up transformer might have the crosstalk of a 1-kilohm source, which is considerably better than the crosstalk of most pickups themselves. High-inductance moving-magnet pickups will likely have crosstalk similar to that of the IHF source, which is on the order of the high-frequency crosstalk of most pickups.



I personally prefer the sound of the Marantz 9s to this particular D-70, but I've heard good reports on the D-70 from people whose listening ability I respect.

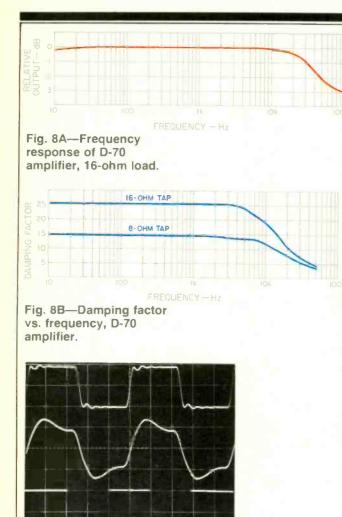


Fig. 9—The effect of a difficult load on the D-70 at high frequencies is shown by the difference in the 10-kHz square wave into a 16-ohm load (top)

when the same load is paralleled by 2 μ F (middle). The bottom trace is 50 Hz into a 16-ohm load.

These pure-phono-stage crosstalk considerations are somewhat complicated by the line section of the SP-10. For instance, in the bypass mode there is lower overall crosstalk than in the normal mode. The final point here is that the whole preamp will have better crosstalk with moving-coil pickups than with moving-magnet pickups of high inductance. It is to be emphasized that I'm not specifically condemning the SP-10 on this count, as further investigation may well reveal that other preamps have similar behavior.

Figure 1 shows the SMPTE-IM distortion for the output amplifier. My "normal" load is the parallel combination of the Sound Tech distortion meter input, 'scope, and interconnecting shielded cables. Resistance is about 90 kilohms, and capacitance is about 250 pF. The IHF load is 10 kilohms in parallel with 1,000 pF. Total harmonic distortion plus noise was measured as a function of frequency, output level, and loading for the line amplifier. At 2-V rms output, it was less than 0.01% with either load. At 5-V output, it was 0.013% at 20 kHz with normal load and 0.02% with the IHF load. Two-tone CCIF equal-amplitude 10- and 11-kHz distortion was less than 0.01% with either load at 3-V rms output.

Various square-wave responses of the output amplifier are illustrated in Fig 5. The top trace shows the effect on low-frequency tilt of decreasing the load from 90 to 10 kilohms. The middle trace shows the effect of adding the IHF load to the normal load on a 20-kHz square wave (the smaller amplitude wave is with the IHF load). The bottom trace shows the effect of the normal versus IHF load with the volume control at 12 o'clock (the faster waveform with some overshoot is with the normal load). Rise-time of the output amp with the volume control fully clockwise was 1.4 μ S with normal load and 2.5 μ S with the IHF load.

Slewing could be induced in the output amp and mostly occurred in the plus-to-minus transition of a pulse or square wave. At 35-V peak-to-peak output, it was $-20 \text{ V/}\mu\text{S}$ for the normal load and $-6 \text{ V/}\mu\text{S}$ for the IHF load. The reason for slewing in the negative direction is that single-ended follower circuits can't take a capacitive load in the negative direction faster than the cathode or emitter resistor can discharge the capacitance. Speed in the positive direction is higher because the follower device is actively turning on and becoming a lower dynamic impedance.

Output impedance of the phono function at tape output was about 1 kilohm. Output impedance at the main outputs was 840 ohms for the right channel and 965 ohms for the left. The AUX input impedance was about 59 kilohms shunted by 150 pF on low gain and 180 pF on high gain.

Amplifier Measurements

First thing done to the D-70 was to measure its bias and balance conditions. Output-tube idling current was about 60 mA for both channels. Both channels were set to 65 mA per Audio Research's recommendation. The d.c. balance of the front-end was close but was set right on.

I must say that setting output-tube bias by oneself is a bitch in this design. I had to measure the voltage drop across 1-ohm sampling resistors which have terminals on the p.c. board near the *hot* output tubes. Holding two meter probes on these terminals with one hand in order to have the other hand available to adjust the bias pot is a bit of a trick. Have someone else help with this if you can.

When attempting to set the a.c. balance controls for minimum second-harmonic distortion, I noticed that the second couldn't be eliminated on the 4-ohm taps but could be on the 16-ohm taps. The a.c. balance controls were set to null out the second harmonic at 10-watts output, 1-kHz, 16ohm taps. Harmonic distortion plus noise was then measured as a function of frequency and power with 4-, 8-, and 16-ohm loads on their respective output taps. Harmonic distortion versus power at 1 kHz for 4-, 8-, and 16-ohm loads, and SMPTE and CCIF distortion with 8-ohm loads, are shown in Fig. 6. Harmonic distortion versus frequency for the 4-ohm tap is shown in Fig. 7. Note that distortion on

WHY PUT TWO FILTERS INTO ONE GREAT COMPACT DISC PLAYER?

000

HDEX

1

NEWO CALL

TOTAL TIME

er Service Card

The Kyocera D-801 Cassette Deck is hard to get because so much more is built into it. For example, it has five circuit boards where most decks have only one or two. But that's only the beginning.

It more than meets the ultimate tape deck challenge.

The challenge is to move tape across the heads at as nearly a constant speed as possible. Variations in speed, of course, come out in your speakers or headphones as wow and flutter.

Many decks claim a wow and flutter figure of 0.05% WRMStrouble is, speed variations of 0.05% are clearly audible with piano music (one of the most revealing tests you can give a cassette deck-try it on the D-801 and marvel!).

The D-801 by Kyocera comes through with a remarkably low wow and flutter figure of 0.02% WRMS -and that is derived from a unique, three-motor, dual capstan drive mechanism. Two capstans are driven by a direct drive motor. A beltless/clutchless simple DC motor drives the feed and takeup reels, while a third motor is used as a head-position assist drive (it greatly prolongs head-to-tape azimuth accuracy). The dual capstan system provides that sensationally accurate tape travel, maintaining proper tension between capstans to eliminate external shock source modulating noise.

It more than meets the needs of the audio perfectionist.

The D-801 goes above and beyond even the fussiest audiophile's needs with 3-position bias/equalization selection (with fine bias adjustment), 400 Hz calibration tone, Automatic Program Mute Recording, automatic search, and electronic 4 digit display, including counter, elapsed time and time remaining functions.

The D-801's noise reduction systems were built for the audio purist. It has two-Dolby* B & C-Dolby B for music material of limited dynamic range, Dolby C for music of the widest dynamic range, so noise reduction can be tailored to program material.

Finally, the specs everyone wants: frequency response of $30-20,000 \text{ Hz} \pm 3 \text{ dB}$ using metal or CrO_2 tape, and a S/N ratio of 78 dB with metal tape in Dolby C NR mode.

Call (201) 560-0060 for the name of the nearest dealer. Kyocera International, Inc., 7 Powder Horn Drive, Warren, NJ 07060.



*Dolby is a registered trademark of Dolby Laboratories. Inc.

128

I recommend the SP-10 as "state of the available art"; on the D-70, go listen in as many situations as you can and judge for yourself.

the 8- and 16-ohm taps will be lower than shown in Fig. 7. The reason for differences in distortion on different output taps is because the coupling in the output transformer between secondary windings is somewhat less than perfect. In a recent discussion, Bill Johnson of Audio Research said this phenomenon was less prominent in the higher power (and cost) D115 and D250 amplifiers, which implies better coupling in their output transformers. Some people have reported better sound from Audio Research tube power amps on the 16-ohm taps even though their speaker impedances were lower than 16 ohms. This may be related to better circuit balance affecting sound on the 16-ohm taps. Unfortunately, I didn't try this when listening to the D-70. (Postscript: As I was finishing typing this review, I started to listen to the D-70 on the 16-ohm tap with the Infinity RS IIa speakers and find that it sounds smoother and less offensive that way.)

Voltage gain of the D-70 on the 8-ohm taps loaded with 8 ohms was $25 \times$, or 27.9 dB, which is close to "normal" power amp gain of 26 dB. IHF input sensitivity on the 16-ohm taps loaded with 16 ohms was 118 mV (channel 1) and 116 mV (channel 2).

Measured rise-time on the 16-ohm taps was about 4.5 μ S at 5-V peak-to-peak output level. Running the amp up to clipping with a 10-kHz square wave yielded a large-signal rise-time of 5 μ S. This is a good quality for an amp to have, approximately the same small- and large-signal rise-times.

Frequency response at the 1-watt output level and damping factor versus frequency are shown in Fig. 8. A 'scope photo illustrating square-wave responses is shown in Fig. 9. The top trace is 10 kHz into 16 ohms. (The nature and degree of ringing was not materially different on the other output taps.) The middle trace is with 2 μ F across the 16ohm load. Bottom trace is at 50 Hz and shows excellent lowfrequency response. Finally, dynamic headroom measured out at about 0.16 dB with both channels operating into 16ohm loads. Clipping headroom was about 0.32 dB.

Use and Listening Tests

Equipment used in evaluating the SP-10 and D-70 included an Infinity air-bearing turntable and arm using a Koetsu EMC-1B cartridge; Fidelity Research XF-1 Type M movingcoil step-up transformer; Marantz Model 9, Dyna Stereo 35, and Acrosound 20-20 power amplifiers; Audio Research SP-3 and GC/BHK developmental tube reference preamp; Infinity RS II and RS IIa and Magneplanar loudspeakers, and always, Stax SRX Mk III headphones.

Early on, the SP-10 was compared to the tube reference preamp using Marantz 9s to drive the Stax headphones via the Stax SRD-7 power supply and step-up transformers. (Note: I used the FR transformer only with my tube reference preamp.) The sound of the SP-10 was, by comparison, not as spacious and airy by an appreciable margin. Spectral balance, harmonic structure, and revelation of detail were very good with the SP-10. One observer characterized the SP-10 as "spatially compressed" by comparison. Next, the D-70 was listened to in the same setup, using the reference preamp as the signal source. Compared to Marantz 9s, the D-70 sounded noticeably less open and spacious and was slightly hard and metallic-sounding in the upper midrange.

Another interesting listening experiment was to interpose one power amplifier in series with the other and then to reverse the order. More specifically, the reference preamp was fed via a dual 50-kilohm volume control into the input of the D-70. The output of the D-70 was loaded with 50 ohms on the 4-ohm output tap and then fed into the inputs of the Marantz 9s, which drove the Stax phones. The 50-kilohm level control was adjusted so that overall level, as adjusted with the M-9 input level controls, was the same as when the M-9s were used alone and with the M-9 level controls at the same degree of rotation. In effect, I was inserting the D-70 as a gain-of-one device and noting how the sound changed as a result of this insertion. The sound of this arrangement was less spacious and generally sounded more like the D-70 alone. Instrumental texture was good, and the hardness of the D-70 alone was less noticeable. The order was then reversed, with the Marantz 9s first, attenuated by the 50-kilohm level control and loaded with 50 ohms on the 4ohm taps, and then the D-70 driving the Stax phones. Interestingly, the sound took on the character of the M-9s. being more open and spacious. This means that neither amplifier is perfect; otherwise, there would be no change in the sound wherever a perfect amplifier was inserted in series with an imperfect one.

I personally prefer the sound of the Marantz 9s to this particular D-70 sample, both in headphone listening and on the speakers I have used. Another observer, who uses Magneplanar speakers and Quicksilver tube amps, said of the D-70: "Punchy, very powerful-sounding for its rating, dimensionally flat, clear, metallic-sounding in upper ranges, less apparent low bass." I have heard very good reports about the D-70 in other situations from people whose listening ability I respect.

The SP-10 I find highly listenable and have used it extensively in my system and in other systems. I took it over to the house of the same friend who has the Magneplanars. On his system, the SP-10 produced excellent resolution and detail, with good spectral balance. We compared it to an old Audio Research SP-3, which sounded more spacious and threedimensional, but the SP-10 was more textually honest.

A few caveats on the SP-10 and D-70. I can generally judge preamps' susceptibility to external r.f. interference by how much of a thump I get at playing levels on phono function when I turn my turntable on and off. The SP-10 makes a horrendous crack when I do this. I definitely have to mute it when turning on my turntable. Also, when my kitchen oven cycles on and off, I get a zap in my stereo when playing records with the SP-10. Other preamps, under the same conditions, produce less or no interference. The D-70 has a moderate turn-off thump, which is odd for a tube power amp.

In conclusion, I feel the Audio Research components reviewed here are both attractive and functional pieces. I would wholeheartedly recommend the SP-10 as a "state of the available or purchasable art" preamp. My less enthusiastic feelings about the D-70 may be related to my personal preferences and possibly a less than representative sample. On this count, I would have to say, go listen to the D-70 in as many situations as you can and judge for yourself.

Bascom H. King

AURICLE


INNOVATIVE TECHNIQUES ITC-1 SPEAKER

Company Address: 703 Revere Dr., Herbertsville, N.J. 08724. For literature, circle No. 95

Editor's Note: This is the first appearance of both a new column and a new reviewer, Anthony Cordesman. Though breaking our tradition of listening backed by thorough, careful measurements, we are adding the column in an attempt to discuss more of the truly worthwhile gear available, with less delay than a full-scale review might take. Mr. Cordesman intends to concentrate principally on "high-end" gear; other reviewers will probably also contribute to "Auricle." We must emphasize that we still believe in the ultimate worth of measurements; however, we have long felt the need in these pages for something in between a "New Products" mention and a complete "Equipment Profile." We invite your commentary on this column.-E.P.

It has been clear ever since the LS-3/5A that a speaker system could be small and still produce excellent highend sound. While no speaker can defy the laws of physics regarding the amount of bass energy that can be produced from a small box, the LS-3/ 5A demonstrated that a small box could produce a great deal of apparent bass, high-quality midrange sound, and act as a near point-source radiator which provided excellent imaging and sound state.

The Innovative Techniques ITC-1 is





an attempt to provide even higher quality sound in a very small box. Each speaker is only $7\frac{1}{4}$ in. W × $12\frac{1}{4}$ in. H × 8 in. D and is nicely packaged in high-quality veneer with matching wood stands. Despite its small size, the ITC-1 is a full three-way system, with a 5 $\frac{1}{4}$ -inch woofer having a damped Bextrene cone and a magnet larger than the cone; a $1\frac{1}{2}$ -inch, softdome midrange, and a 1-inch softdome tweeter. The cost per pair, including equalizer, of the ITC-1 is \$800 without stands or \$900 with stands.

The ITC-1's frequency response is specified as being ±3 dB from 50 Hz to 18 kHz, with ±1.5 dB from 55 Hz to 17 kHz as typical. Its efficiency is specified at 86 dB SPL at 1 meter with 1-watt input, and it is said to be able to handle 150 watts. Crossover frequencies are at 1 and 7.5 kHz. The system is described as phase coherent and uses a first-order cascaded filter at the top end and a second-order crossover between the midrange and woofer. These high crossover frequencies are felt to increase speed and reduce distortion. There are separate treble and midrange gain controls.

An external active equalizer, used to improve bass response and protect the woofer by filtering very low bass frequencies, fits in a spare tape loop or between the preamp and amplifier. The equalizer is comparatively neutral, although it will add a slight transistor character to the sound if you are using tube equipment. This is reflected in a slight drying out of the sound and minor loss of transient life.

In most ways, however, all this technology pays off. The ITC-1 produces very good bass from about 60 Hz up, even at relatively loud playing levels, and the bass is tight and has good transient speed. It sounds flat and can handle a great deal of power. There are no major irregularities apparent in its performance. Unlike many small or miniature speakers, the ITC-1 provides the full audio spectrum, except for deep bass, without compensating rises or shifts in apparent frequency response.

Placed on its stand, and several feet from the side and back walls, the ITC-1 has outstanding imaging and very good depth. The manufacturer, incidentally, recommends placing the speaker 4 feet from the back wall to improve depth, but 21/2 to 3 feet generally seemed adequate. The speaker does not present bass problems if it is placed closer to a rear wall, but it does lose some of its air and excellent sound stage. It also benefits from a wide spacing between the units and from having the speakers toed in towards the listener. This still leaves a wide listening area and produces the most realistic overall result.

AUDIO/JUNE 1984

The ITC-1 must be treated for what it is: A small "point source" designed to be kept in the open; it should not be hidden on a bookshelf.

In fact, few speakers at any price can provide a more natural and stable spread of instruments from left through center to right with natural size and height. There is no loss of center fill, nor any tendency to divide the sound of instruments and make it sound as if each group had somehow been

bunched near each speaker. This is enhanced by a good range of controls that allow you to make slight adjustments in the frequency balance so that the treble energy reaching the listener seems natural to the sound stage. Many speakers with fixed controls tend to sound either too bright and close, or



A high technology, ultra-compact two way design for bookshelf, wall or bracket mounting achieving the very highest standards in quality performance and space conservation (9.6''H x 7.3''W x 7.5''D)

"It is difficult to tell you just how good these loudspeakers are. Their mid-range clarity, tonal evenness and coherence fully justifies the description monitors.......""

STEREO, January 1984

"......very clear, open and uncoloured like a good monitor should be and more importantly (they) are lively and rhythmic allowing you to follow the music with ease..." HIFI TODAY, January 1984

"The Diamonds size, performance and price make them an ideal choice for a budget studio. They could also find a home in many professional studios for checking the "home sound."

"I mentioned in the last section (Sound Quality) that the Diamond has few obvious peers......" WHAT HIFI, December 1983

"The overall sound produced can best be described as being big, dynamic and above all, not fatiguing......" HIFI FOR PLEASURE, 1983

"I have to say that I was quite bowled over by the Diamond. Its sound was detailed, dynamic and integrated.......""HIFI NOW, December 1983

Now Available in the U.S. to music lovers on small budgets.



too soft and far away, for their apparent imaging.

This combination of controls, and the small size and weight (16 pounds) of the ITC-1, also provide an unusually practical ability to vary the sound stage to suit the performance. The speakers are so small and light that you can easily reach the treble and midrange controls to change the apparent frequency balance to match your listening position. You can then alter the distance between the speakers so the imaging matches. Moving them closer together makes the imaging seem further back in the hall; moving them further apart makes the imaging seem closer to the stage.

This means, however, that you must treat the ITC-1 for what it is. It is not a small speaker designed to be hidden on a bookshelf. It is a small "point source" designed to be kept in the open with a clear line of sight to the listening area. It can always be put aside when it is not being used, but it ought to be well out in the room when the music is playing.

As for the competition, it may be unfair to judge the ITC-1s by their size, but the LS-3/5As, the Spica TC-50s and the Dayton-Wright LCM-1s do provide some good benchmarks in the small speaker arena. The LS-3As are less flat, more distorted, and can handle less power, but they have a slightly more natural transient life and very musical midrange. The Spicas have more speed or detail from the lower midrange up, although they have less extended and balanced bass. The Dayton-Wrights are more dynamic and have more air and imaging detail than the ITC-1s, although they are not the equal of the Spicas in this regard. The Dayton Wrights also have bass that seems as natural and more live than that of the ITC-1s, although the LCM-1s sound flatter.

This places the ITC-1s among several excellent speakers. Their strength is in coherence, smooth frequency response, and imaging. Their weakness is a slight lack of life and dynamic realism. They mate best with the faster moving-coil cartridges and the transistor or tube amplifiers having a great deal of low-level detail and transient speed. A good new entry in a tough old world. Anthony H. Cordesman

New ADS speakers revealed.



The other day one of our engineers made an interesting observation.

He was trying to illustrate how much better the new ADS speakers sound.

"Think of the speaker as a camera lens," he said. "What we've done is improve resolution, extend depth of field, magnify detail, produce a finer image."

Not a bad analogy we thought, and asked him to go on.

"We've done it with a lot of new technology," he explained, "but precision is critical. Take voice coil gaps. Ours are no thicker than your business card. About twice as fine as the gaps in most drivers, which has a lot to do with improving efficiency and reducing high end distortion.

"We've improved power-handling in the high end, too, by using a new high-gravity cooling fluid made to our own specifications.

"We've developed a new Linear Drive, long-voice-coil woofer which really improves bass response. The cone is Stifflite, an expensive, low-mass material used only by ADS. The result is a woofer with very high force-to-mass ratio, which means it goes lower, is more accurate and has more dynamic range."

As you read this, new ADS speakers are being delivered to your ADS dealers now. For his name write us: Analog & Digital Systems, Inc. 216 Progress Way, Wilmington, MA 01887. Or call toll free: 800-824-7888 (in CA 800-852-7777) and ask for Operator 484. They're truly magnificent speakers.

ADS Audio apart.

The new L780 is one of seven new ADS speakers available in black or walnut finish. You'll recognize it by the new angled corner and distinctive deep drawn metal grille.

COMPACT DISCS

STAR BRIGHT


Stardust: Willie Nelson CBS CK 35305.

It's a strange and wonderful marriage: Country outlaw Willie Nelson, producer Booker T. Jones (once of Booker T and The MG's), and CD technology. This weird wedlock has brought forth one helluva gorgeous CD. *Stardust*, originally released in 1978, was Nelson's first full album of pop standards in what later became a growing family of such releases. Exquisitely engineered and produced at that time by analog means, this LP translates perfectly to the digital medium.

Jones' production and arrangements are marvels of subtle, intelligent music-making. Unlike far too many pop recordings, this one leaves no question about who the star is. Willie Nelson's warm, unique voice floats dead center, cushioned by a light layer of reverb. Each instrument complements or accents the main vocal line, never detracting from the old outlaw's superb vocals. Only on an instrumental bridge is his voice replaced center-stage, and then generally by a single instrument (either Jody Payne's masterful acoustic guitar or Mickey Raphael's soulful harmonica) which takes on the function of the main voice.

A-special accolade to Bradley Hartman, Donivan Cowart, and Bernie Grundman, the unsung engineers of this outstanding recording. The sound is clean as a whistle and utterly transparent. There is absolutely no audible hiss from the original master tapes. The first few pristine acoustic-guitar notes of the title tune introduce the album and set up a standard of clarity that holds throughout the recording's 10 succeeding cuts. Following this guitar intro, Nelson's voice drifts in, buoyed by a touch of cymbal and a slight swell of organ so subtle, so keyed to his vocal quality, that the accompaniment almost goes unnoticed. Each of the other family heirlooms in this digital dowry-"Blue Skies," "All of Me," "Moonlight in Vermont" among them—is treated equally lovingly by all involved.

The only flaw here—and it is minor, though annoying—is in the album graphics, a simple copy of the original LP jacket reduced in size so as to give an inveterate credit-reader a major



headache from perusing the teeny-tiny print. 'Nuff said on the negative side.

The musicians are among the best available, the technical packaging is, as mentioned, superb, and then there's Willie. If you're used to smooth, overly polished pop crooners, Willie Nelson's resiny voice and unique phrasing may take a moment to get used to, but not much more than that. Since *Stardust*'s release, Nelson has taken many other standards into the country fold. If old, leathery Willie continues along these lines, he may yet earn himself the title "Grandpop of Pop." Paulette Weiss

Kind of Blue: Miles Davis CBS CK 08163.

Sketches of Spain: Miles Davis CBS CK 08271.

This is the original Miles Davis, the thinking person's man with a horn. Here is Miles pre *Bitches Brew*, his 1969 album credited with giving birth to the jazz fusion movement. For those of us who consider his earlier recordings among the greatest American music of the 20th century and are sorely disappointed in his current output, these two CDs, *Kind* of *Blue* and *Sketches* of *Spain*, are manna from jazz heaven.

If your original analog LPs are anything like mine, the grooves are worn into oblivion; at the very least, these CDs offer pristine surfaces to replace the mangled vinyl owned by Davis fans worldwide. Unfortunately, there's just so much a digital clean-up can effect with recordings made so long ago (1959 and 1960, respectively). A definite hiss remains from the original tapes; this is most noticeable in the contrast between the spaces which separate cuts (which are totally silent) and the initial portions of the cuts, when the hiss first raises its ugly head. It does so quite prominently in the first few moments of "So What" from Kind of Blue, for one instance.

Kind of Blue presents the instrumentalists—Davis on trumpet, Julian "Cannonball" Adderly on alto saxophone, the magnificent John Coltrane on tenor saxophone, Bill Evans and Wyn Kelly on piano (the latter appearing only on "Freddie Freeloader"), Paul Chambers on bass, and James Cobb on drums firmly entrenched in the same aural location throughout the five selections: Piano and tenor sax on the left, drums,



Enjoy today's revolution in sound with CBS Compact Discs. Our rapidly-growing catalog features over 130 titles by superstar artists in all categories of music. Ask for a free copy wherever Compact Discs are sold. "CBS" is a trademark of CBS Inc. @ 1984 CBS Inc



Enter No. 17 on Reader Service Card

On Sketches of Spain, delicate accents stand out clear and defined, pulled from the murk of the original analog recording.

bass and alto on the right, and Davis' trumpet center stage. This presentation offers little sensation of depth, but the brilliance of the music makes up for any lack of technical recording flash.

Davis' horn both soars and strolls, both sets up a foundation for each tune and examines new cracks and open

spaces. Under his leadership, these individually gifted jazz artists can be heard thinking together, exploring the musical terrain side by side. The lengthy (111/2 minutes) "All Blues" is especially appealing.

Although there is no vast improvement in dynamic range, presence or



WHEN FOR THE SAME PRICE YOU CAN OW

Today many speaker companies are offering budget loudspeakers, but which of them has ever produced products of the calibre of KEF's world-acclaimed **Reference Series?**

Which of them can draw from this Reference technology to produce affordable

only KEF, manufacturers of the world's most thoroughly engineered loudspeakers. The new KEF "Standard Series." For people with higher standards.

PO. Box 17414, Dulles Int'l. Airport, Washington, D.C. 20041



clarity, this CD is worth having for its cleanliness and bècause it will last without suffering further deterioration.

Sketches of Spain, the classic collaboration of Davis and jazz arranger/ conductor Gil Evans, presents Davis' moody, sensual trumpet against a full orchestral background. Although analog tape hiss is evident here as well. the improved sound of the CD version is marked. Delicate accents (the momentary metallic rattle of a tambourine. a scattering of high-pitched, plucked harp strings) stand out clear and defined, pulled from the murk of the original analog recording. The castanets used to impart the Spanish flavor Davis had begun to cook with on Kind of Blue ("Flamenco Sketches") click away in clean, crisp contrast to Davis' sometimes-sexy, sometimes-stately horn. This is the album that won Miles Davis many new fans, with its accessible sensuality and its beautiful melodies.

Sketches of Spain and Kind of Blue are both timeless recordings; what could be more appropriate than timeless music presented in a format that, theoretically, will preserve it for all time? One minor quibble, though. The lack of liner notes or even basic credits is sorely felt on classic recordings such as these. No indication is made of which musician plays what instrument on Kind of Blue; this seems the rock-bottom minimum of information to be supplied for those unfamiliar with a recording. That aside, these are solendid acquisitions. Thank you, CBS: thank you very much. Paulette Weiss

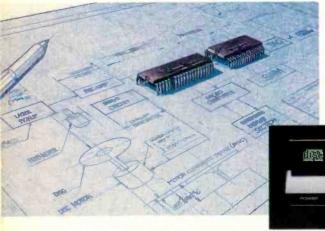
Beethoven: Violin Concerto. The Philharmonia Orchestra, Carlo Maria Giulini; Itzhak Perlman, violin, EMI/Angel CDC 747002.

EMI/Angel, the last major recordcompany holdout, has finally entered into the production of Compact Disc recordings. The vast resources of their classical catalog will have considerable impact on the CD market.

One of their first offerings is this splendid recording of the Beethoven Violin Concerto, with the great Itzhak Perlman as soloist. Needless to say, in this early CD, I was keenly interested in the quality of the sound. EMI/Angel has a deservedly good reputation for the outstanding, high-quality sound of their

YAMAHA INTRODUCES THE SECOND-GENERATION GAP.

Second generation CD players have come a long way. But none come close to the new Yamaha CD-X1. It is the most technically advanced, user-friendly high-performance CD player you can buy. For two small reasons.



LSI.Q.

Meet the YM-3511 and the YM-2201, two high density, highly "intelligent" LSI's specially developed and patented by Yamaha. Together, they can do the work of many multiple LSI's and integrated circuits. And do it better.

Because of them, the CD-XI performs better, weighs less, takes up less space. And costs less money.



OUR LASER'S EDGE.

The CD-X1 also incorporates a remarkably compact three-beam laser combined with a super-smooth ceramic bearing in the disc drive motor. This advance, coupled with our proprietary LSI's servo control circuitry, provides exceptionally stable beam tracking for exceptional audio performance.

TRUE CONVERSION.

Highly accurate conversion of the digital signal to an analog signal is critical for optimum playback performance. Most CD players perform this conversion at the standard sampling rate of 44.1 kHz. Again because of our superior LSI technology, the digital filter system in the CD-X1 doubles this rate to 88.2 kHz. This over-sampling virtually eliminates phase distortion and greatly improves playback resolution.

AT YOUR CONVENIENCE.


To make using it as pleasurable as listening to it, the CD-X1

has a long list of user-friendly features. Like three different play modes for greater playback flexibility. A multifunction time indicator. Simple and versatile memory programming. And a very convenient music search function that allows you to find selections or individual passages within a selection at the touch of a button.

But perhaps its most user-friendly feature is the \$599* price tag.

The CD-X1 from Yamaha. The others don't have anything like it. But you can have one just like it. At your Yamaha dealer now. "Suggested Retail Price





The new DMII0 and DM220 are built to the same exacting standards as the monitors we supply to major digital recording studios throughout the world. They are, happily, much more affordable. At around \$300 for the DMII0, and \$500 for the



AS USED BY DIGITAL STUDIOS WORLDWIDE. AND SOON, WE HOPE, BY YOU

Anglo American Audio, P.O. Box 653, Buffalo, NY 14240 416-438-1012


Telarc's penchant for authenticity resulted in the digital recording of live cannon and musket fire for *Battle Music*.

vinyl recordings, and this CD release certainly is an encouraging beginning.

Perlman's characteristic tone is clean and sweet, completely articulate with no trace of edginess. The sound of his violin is just forward of the orchestra, nicely balanced and never too prominent. It goes without saying that Perlman's performance is superlative—highly expressive, lyrical, insightful, masterful.

Carlo Maria Giulini and the Philharmonia Orchestra furnish a knowledgeable accompaniment to Perlman. The orchestral sound has good internal balances, is clean and well detailed, and the high strings do not exhibit any stridency or wiriness. The hall acoustics had just about the right amount of reverberation to give a warm, fairly spacious ambience to the sound. The EMI/Angel engineers managed a fairly wide dynamic range in this recording, and, all in all, the sound of this CD must be judged a resounding success.

So, a hearty welcome to EMI/Angel CDs. There is great music in the offing. Bert Whyte



Erich Kunzel

Battle Music of Beethoven & Liszt. The Cincinnati Symphony Orchestra, Erich Kunzel. Telarc CD-80079.


Telarc's LP recording of Tchaikovsky's "1812 Overture" gained no small measure of fame by including the stylus-rattling sound of live cannon fire. Now, in this recording of Beethoven's piece d'occasion, "Wellington's Victory," the Telarc artillery has gone into action again.

In Beethoven's time and ever since, critics have not treated his salute to Wellington's victory in the Battle of Vitoria too kindly. It has always been overshadowed by Beethoven's Seventh Symphony, which premiered on the same program as the "Victory," December 13, 1813.

Telarc's penchant for authenticity resulted once again in the digital recording of live cannon and musket fire, provided by the North/South Skirmish As-



YOU'RE LOOKING AT THE SIX BEST AUTO-REVERSING DECKS YOU CAN BUY.



Staying ahead of the competition in autoreversing cassette decks has been an AKAI tradition for the past 14 years. Now we're introducing the all-new GX-R99, a deck that has so many advanced features you'd have to buy six other auto-reversing decks to get them all. Features like our Computer Record Level

Features like our Computer Record Level Processing System, that sets a tape's bias, equalization and tape sensitivity, measures a tape's MOL, then sets the optimum recording level. A Spectrum Analyzer encompassing MOL display, which displays frequency response with greater accuracy. AKAI's exclusive Auto Monitor. And our super GX heads. So super, they're guaranteed for 17½ years of continuous play.

It's easy to see why the GX-R99, just one of four great AKAI auto-reversing decks, is called the Dragon Slayer. And to find out why it's getting

more praise than all the other guys combined, write to AKAI, P.O. Box 6010, Dept. A9, Compton, CA 90224.



London's CD of Ravel's Daphnis et Chloé has an acoustic perspective of rare beauty, and it abounds with ambience.

sociation, and the battle sounds were incorporated into the score according to Beethoven's notations. While this Telarc recording carries a warning about the dynamic range of the artillery, in fact these battle sounds do not have the huge impact of the cannon fire in their recording of the "1812 Overture." The cannons do produce a considerable pulse and steep wavefronts, but the sound is more of a midbass, lower midrange crack rather than a low-frequency boom. In any case, it is a fun piece, with drums and brass fanfares, ruffles and flourishes, depicting the British forces on your left and the French forces on your right.

This CD also contains Liszt's "Battle of the Huns" and "Hungarian March to the Assault." As you might expect from the titles, these are rather overblown, fustian pieces, heavily orchestrated. In my view, there are more sonic fireworks in these pieces than in the "Victory." This is especially true in the finale of the "Huns," with the sound of very high-energy cymbals, huge brass fanfares and the counterpoint of great organ chords. All is recorded in a spacious acoustic perspective, with good internal orchestral balances and very clean, highly detailed sound of wide dynamic range. Bert Whyte

Ravel: Daphnis et Chloé (complete ballet). Choeur et Orchestre Symphonique de Montreal, Charles Dutoit. London 400 055-2.

I direct the attention of all CD naysayers to this magnificent recording of Ravel's *Daphnis and Chloé*. It was recorded in St. Eustache Church in Montreal, Canada, one of the premier recording venues extant. The gorgeous acoustics combine an ideal reverberation period, great diffusion which makes for warmth and spaciousness, and a marvelous perception of depth. These qualities do not sublimate sonic focus and definition, which in this recording are of the highest order. In short, this recording has an acoustic perspective of rare beauty, and it abounds with ambience. In no manner does the CD medium diminish, attenuate, truncate, or otherwise alter the ambient information on this digital recording; it is, rather, a vital part of the glorious sound of an exceptional performance.

Charles Dutoit is rapidly becoming the foremost conductor of French music, and his Montreal Symphony Orchestra is beginning to achieve worldclass standards. Dutoit furnishes a wonderfully atmospheric interpretation of this masterpiece. He brings out every detail in Ravel's incredible orchestration, but never diminishes the sensual and mystical elements of the score.

The sumptuous, natural-sounding string tone in this digital recording of Ravel's *Daphnis and Chloé* should convince most people that the Compact Disc medium is capable of complete neutrality in its delineation of mu-



PYRAMID METRONOME MODEL 7



UNIQUE STYLE

COMPACT SIZE

The Metronome Model 7 is astonishing the HI-FI world with a quality of sound reproduction in a compact size that is able to satisfy the most discriminating audiophile. Our two-way full-range mini loudspeaker (7-5/8H x 5-1/4W x 10D) outperforms speaker systems many times its size or cost. Available in a wide selection of decorator finishes, it allows the opportunity of conveniently blending the MET 7 easily into your home decor.

Unique styling, sonic excellence and modestly priced, a remarkable value from Pyramid Loudspeaker.

SONIC EXCELLENCE

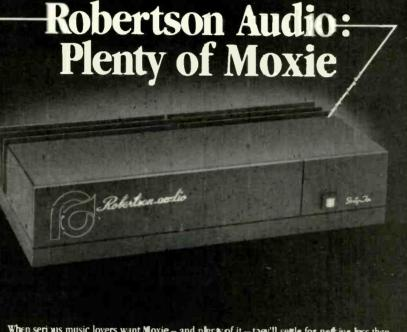
Freq. Response: ± 3 dB 76 Hz to 22 KHz Two LED Level Indicators: Green: ½ Watt, Red: 100 Watt Peak Impedance: 4-8 Ohms Sensitivity: 1 Watt/1 Meter/87 dB SPL Recommended Amplifier Power R.M.S: Min 20 Watts; Max 200 Watts per channel Driver Complement (Both with sheer radiators): 5 inch Coaxial Wooter/Mid-Range; 2 Inch Coaxial Tweeter

Pyramid Loudspeaker Corporation P.O. Box 192 • 131-15 Fowler Ave. • Flushing, NY 11355 • (212) 762-1300

Tricycle offers some striking sounds, especially in the high-intensity, transient attack of the percussion.

sic. Overall orchestral definition and clarity are outstanding here, and the internal balances afford splendidly cohesive sound. The wordless chorus is placed and miked to accent the sense of depth without becoming amorphous. The dynamic range is very wide, ranging from ethereal pianissimos to awesome fortissimo outpourings from full orchestra and chorus.

This is the complete ballet music of Daphnis and Chloé, all 56 minutes of it. Hearing it without interruption enables a better understanding of the organic and dynamic structure of the exquisitely scored music. This recording should



When serious music lovers want Noxie – and plerty of it – they'll settle for nothing less than Robertson Audio's Forty Ten Power Amplifier. What's Mozie? Energy! And that's what firsttime buyers of power aimps want as do audiophiles upgrading their systems Here's what Peter Moncrieff, Editor and Publisher of the International Audio: Review IAR) said in Issue #28

'The Robertson's sonic superiority is usually so arcmatic that people fon't need to spend much of their time to bear the obvious...You should lister, to the amp for yourself on rausic and then the amp-itself will become (Robertson's) most eloquent spokesman.

"This power amp adds other virtues to its sonic excellence. It is surprisingly affordable (\$895). Despite "his and its modest 60-watt per channel rating, this amp's tremendous current capability gives it an awesome 950 watt per channel Moxie power rating."

SPECIFICATIONS-60 watts (8 ohms) 120 watts (4 ohms)

Palastron redio

Br a complete reprint of the LAR Report, write Dept DT, Robertson Auctic, E.O. Box 8649, "an sizes, CA 38409 Phone (818) 994-3244

In Canada: May Audio Marketing LTEE / Ltc., 546 Boul. Guimord, Longueuil, Quezec, J4G 1.P8. Phone (515) €51-5707

Enter No. 43 on Reader Service Card

positively dispel any notion that the CD medium has inherent technical flaws that are in any way inimical to music. Don't miss it! Bert Whyte

Tricycle: Flim & The BB's Digital Music Products CD 443, \$20.00. (Digital Music Products, Rockefeller Center Station, P.O. Box 2317, New York, N.Y. 10185.)

This is another of those super Digital Music Products recordings engineered by Tom Jung.

Flim Johnson and the three other members of The BB's play a wide variety of acoustic and electronic instruments in 10 free wheeling numbers, all original works unknown to me. With the frequent use of soprano saxophone, the group often reminds me of Weather Report.

There are some striking sounds here, especially in the high-intensity, transient attack of the percussion. The impact of the kick drum is startling. All is super clean and has been masterfully recorded on Tom Jung's digital Mitsubishi X-80. This pure digital recording is a knockout! Bert Whyte

I'll Be a Song: Nancy Wilson Denon 88C38-7061.

Performance: A + Recording: A + Source: Digital

The magnificent Miss Wilson delivers performances here that just about make these songs hers alone. God, she is fantastic. And here I thought that a chanteuse was not to be found. And as good as she is throughout, she outdoes herself in "Life Begins with You."

The recording, a classic multi-track. multi-mike production, is a paramount example of good taste and impeccable expertise. Some parts were recorded in Japan (it's not clear where Miss Wilson's vocals were recorded) and parts in New York. Surprisingly, the homogeneity of the final product is just unbelievable. To begin with, all the elements in the recording have been echo-chambered-but they sound cohesive, as if they all had been in the same hall (unlike most multi-tracks, where each section seems to have been recorded on a different planet). There is a superb roundness and air



Nancy Wilson

around the instruments that is just lovable. The mixing is faultless; I have never heard a mix as superb as the one here. Even with evidences of multimike, this CD sounds as if it were true stereo—no doubt due to masterful panning.

An interesting note: The Japanese recordings appear superior to those made in the U.S., but the blend is so good, only microscopic listening will reveal it. The percussion is also superb, but I wonder what size the bass drum is in the first two selections, "Just the Way You Are" and "The Island," that can make the floor move up and down—an 8-foot bass drum?

On a slightly negative note, there is a minor microphone peak in the vocals (sibilants) which mars this otherwise perfect recording. This is, so far, the greatest CD in this genre I've heard. Everyone should have it.

C. Victor Campos

The Club New Yorker: The Great Jazz Trio

Denon 38C38-7072.

Performance: B + Recording: B - Source: Digital

This CD features some of New York's most popular cocktail-hour musical offerings. It really sounds as if you were in the Plaza's Palm Court. The only disappointment is Lewis Eley and his violin; God, I wish he weren't there. In fact, his selections are the only places where the audio mixing trips and falls. The real star and surprise of this recording is Eddie Gomez, who is just outstanding on bass. Nancy Wilson's I'll Be a Song is a paramount example of a recording done with good taste and impeccable expertise.

The recording is multiple-mike, mixed very well and with the ambience of a small club, making it superb for easy listening. The sweet, overall sound and sensitive mixing make you feel as if you were in the club, low ceilings and all (except for the highly audible transitions when the violin solo is part of the ensemble). The drum set is not taped, as is the custom nowadays, and the cymbals are real-sounding, although the overall top end is a little subdued. The bass viol is good and solid, and the piano is very well recorded, with none of the percussive clang we are always subjected to by

POLK'S SDA-1A & SDA-2 The World's First and Only True Stereo Loudspeakers



SDA-IA \$850

SDA-2 \$599.94

"Polk reinvents the loudspeaker ...Mind-boggling...Astounding...Flabbergasting..." High FideEty

All speakers other than Polk's Grand Prix Award winning SDAs (Pat. Pend.) are basically mono systems, each of which reproduces one signal but is heard by both ears. However, the fundamental concept of stereo is to provide two different signals (left and right), each reproduced by a separate speaker and each meant to be heard by only one ear. The Polk SDAs are the first and only speakers that are engineered to accomplish this and let you hear the full sonic potential of stereo. The dramatic improvement in lifelike three-dimensional imaging, depth and spatial fidelity can be easily heard and appreciated by nowces and audiophiles alive.

Hear the remarkable sonic benefits for yourself! Contact us now for the name of your nearest Polk dealer and information on all our loudspeakers. *(From \$73.95 ea.)* Polk Audio, Inc. 1915 Annapolis Rd., Ealtimore, MD 2/230.



"HERE **ARE THE** DENON REFERENCE CD'S. **AND HERE ARE THEIR REFERENCES**"



the most convincing reproduction of recorded music I've heard yet..." "...for a Schubert Ninth that really sounds like an orchestra playing I think this issue has no equal." Ovation Magazine, November 1983



"For anyone starting a compact-disc collection, I can think of no better release with which to begin

"The Smetana Quartet's version of Beethoven's Op. 59, No. 1... one of the most exciting versions of that particular work ever recorded." Ovation Magazine, November 1983



, a sense of air around the instrumentalists that one ordinarily encounters only In live performances.

Fanfare Magazine, September/October 1983



"This is one of the most exciting organ records ever made.

"...completely hypnotizing." "...uncannily like being in Freiberg's beautiful cathedral, listening in person to the splendid organ ... Ovation Magazine, October 1983



"A superb reading as a digital LP, the bass definition and general clarity are even greater on the CD, with no loss of warmth." Ovation Magazine, November 1983



Claude DEBUSSY PRÉLUDES DEUXIÈME LIVRE Jacques ROUVIER

"...Jacques Rouvier is a superb techniclan, with tremendous power and solidity and remarkably precise fingers." "The sound is excellent: the overall acoustic is

Ovation Magazine, November 1983

warm, the dynamic range is wide, and the Steinway's bass Is reproduced with stunning fidelity." Ovation Magazine, November

BEETHOVEN STRING QUARTET No. 8 IN EMIFIOR "BASOLIMOVSKY No. 2" 59, No. 2 SMETANA QUARTET

<u>jis</u>t

NON

"....compelling....uncommon fire and precision." "This excellent performance is a revelation in CD!"

",..., the most natural string-quartet sound I have yet heard on a recording, creating the impression that the players are slitting right in the room with the library the listener.

Ovation Magazine, November 1983



NEW RELEASE! Beethoven: Symphony No. 9 ("Choral") Staatskapelle Berlin, Otmar Suitner, cond.

DENON IMAGINE WHAT WE'LL DO NEXT. Enter No. 23 on Reader Service Card



Frederica von Stade

those who always know better. The notes are in Japanese and are no help, and the 43:22 timing shows another LP-formatted master.

C. Victor Campos

Handel: Messiah Highlights. Musica Sacra, Richard Westenburg; Judith Blegen, Katherine Ciesinski, John Aler and John Cheek, soloists. RCA RCD1-4622.

Both chorus and orchestra number in the 30s, but the conductor's approach to this music is distinctly more modern than period. These are very competent performances, but they are somewhat inflexible. Only John Cheek rises above this difficulty for a quite spirited "Trumpet Shall Sound.

The recording, made in RCA's capacious Studio A in New York, is very well done. Soloists are ideally balanced with the orchestra, and the orchestral resources themselves are naturally arrayed on the stereo stage. Some artificial reverberation is added, and it is tastefully done, if not utterly natural. John M. Eargle

Canteloube: Chants d'Auvergne, Vol. I. The Royal Philharmonic Orchestra. Antonio de Almeida; Frederica von Stade, soloist.

CBS MK 37299.

Frederica von Stade has become a mezzo-soprano of increasing stature. She really has a glorious voice, a fact readily apparent in this recording of Canteloube's "Songs of the Auvergne." Derived from French folk songs and colorfully orchestrated by Canteloube, they are an exquisitely lyrical vehicle for the lovely voice of Frederica von Stade.

Her voice is exceptionally clean, her articulation clear and precise. She is secure throughout her register, and the purity of her tonal palette is something

Frederica von Stade has become a mezzo-soprano of increasing stature. Her voice is exceptionally clean, her articulation clear and precise.

at which to marvel. Her vocal production is so effortless and so richly expressive that she makes these lovely, colorfully scored songs newly attractive


Antonio de Almeida conducts the Royal Philharmonic Orchestra and has a fine rapport with Ms. von Stade. Her

voice is nicely positioned just in front of the orchestra. The felicitous acoustics add warmth to a most resplendent sound. The fine digital recording shows the quality of this beautiful voice, unsullied by noise. One of the best vocal recordings on CD. Bert Whyte

The Series 70 Power Amplifier is a remarkably unique musical instrument. Remarkably sophisticated ... remarkably simple ... remarkably affordable. Its oversized power supply (72,000 mF), high current output stage, and lack of current-limiting circuitry, make it ideal for distortion-free reproduction of demanding sources such as Digital Disc. According to J. Gordon Holt, editor of Stereophile, the 70 "... proved to be the best sounding amplifier in its price class... A winner!" Visit your Amber dealer soon. But don't just listen to the 70. Play it ... as you would a fine, musical instrument.

> From the Amber Collection of **Fine Musical Instruments:**

The Series 70 Power Amplifier.



ROCK/POP RECORDINGS

MICHAEL TEARSON JON & SALLY TIVEN

LEADING LADIES

Mother's Spiritual: Laura Nyro Columbia FC 39215.

Sound: B

Performance: A

There isn't a female singer/songwriter of any worth whose work hasn't been affected by Laura Nyro, Although Carole King, Cynthia Weil, and Ellie Greenwich preceded her as premier pop tunesmiths-women in a world ruled by men-it was Laura Nyro who made the transition from a writer of contemporary tunes for pop singers to a singer/songwriter with a following all her own. Chrissie Hynde's vocal stylizations have more than a trace of Nyro to them, and Rickie Lee Jones has made a career out of slightly updating Laura's style. When she disappeared from public view in the early '70s, there were more than a few women inspired and ready to carry on in her tradition.

It is because of these circumstances that a new Laura Nyro record—as rare as snow in June-is always held up to the most scrupulous observation by critics and public alike. It is a wonder that a soul who has been so closely involved with the record/publishing industry can remain so untouched by that mire, but Mother's Spiritual is a fresh and original work. There is nothing here to suggest that Laura Nyro has listened to the radio, spoken with a record-company executive, or even thought about the competitive art process that goes along with being a member of the music industry. She still

Laura Nyro

sounds like the unworldly, poetic individual who charmed everyone in the '60s with "Eli" and "Stoned Soul Picnic" when no one had a clue as to what those songs were about.

This is to say that this record will probably sell about 1/100th of what Michael Jackson's next will, but it really doesn't matter. Laura Nyro exists on the fringes of the music industry so that she can't be soiled by its irrelevant concerns. Jon & Sally Tiven

Christine McVie Warner Bros. 25059, \$8.98

Sound: B

Performance: A

In the crazy-quilt world of Fleetwood Mac, Stevie Nicks' spaceyness and Lindsey Buckingham's flash have dominated people's attention, but Christine McVie, with her warmth and earthiness, has been no less important to the group's massive success. She has composed a large share of their biggest hits, including, among others. "Warm Ways," "You Make Loving Fun" and "Hold Me."

Christine is the last of the three writers in the group to put out a solo album in this decade. (There was one solo effort, before she was in Fleetwood Mac, back at the beginning of the '70s under her maiden name of Christine Perfect.) She obviously has taken her time and expended great effort to deliver this one, a most classy album with not a single outright bad song to be found.

One thing about Christine's songs which makes them especially noteworthy is that she tends to write about love relationships which are working, not falling apart or one-sided. She writes much more about joy than pain; why more people don't do this is a good question. Perhaps when things are going right, most folks just don't take the time or get the inspiration to write about it. Fortunately, this is not so for Christine.

From the opening song, "Love Will Show Us How," *Christine McVie* is an album nearly all about how things can go right and what you have to go through to get there. Love may well be "The Challenge" she sings about, but she notes that it's worth it. She sings how she is "So Excited" to see her



baby, what it is like to find that "One in a Million," and about "The Smile I Live For."

Though this is a solo effort, it is not surprising to find some friends helping out in the course of the album. As it turns out, most of the quest appearances are front-loaded onto the first side which, as it goes, is one of the finest album sides I've heard in quite a while. A chief reason for the effervescence of "The Challenge" is the bubbly, liquid lead-quitar line Eric Clapton plays. Lindsey Buckingham happened through England when the album was being recorded, and he wound up on a clutch of songs, both singing and guitaring. A certified highlight is a duet with Steve Winwood on "One in a Million." Steve sticks around to take Christine's place at piano, adding his distinctive style to the song they wrote together, "Ask Anybody." This one also features the heavy downbeat of Mick Fleetwood's drumming.

The basic band heard on the album is very fine, playing with restraint and elegance. Ex-AWB drummer Steve Ferrone anchors the band with a lighter touch and more backbeat than Fleetwood. George Hawkins plays bass. Todd Sharpe not only collaborated with Christine, writing most songs, he plays guitar as well. Christine McVie plays her customary keyboards.

The album's production rests in Russ Titelman's very capable hands. With engineer David Richards, he has achieved uncommonly clear sound that lets you hear all the parts. You hear it all, soft or loud. *Christine McVie* is a fine example of how to use digital mixing and mastering.

Through her songs with Fleetwood Mac and now on her own, Christine McVie is that rare songwriter I can almost call a real friend without ever meeting, the kind you love to go out to the neighborhood pub with, to hoist a few pints. She seems to be unafraid of airing her feelings and talking straight. The really nice thing about this solo album is that I really feel I've gotten to know her better because of it.

Michael Tearson

Declaration: The Alarm IRS SP 70608, \$6.98.

Sound: B Performance: B+

In the ever-mounting British invasion, the Attack of the Killer Synthesizers seems to be subsiding. We Yanks should ready ourselves for the Battle of the Bagpipe Guitars. That chronic wail of the synths—supplied by ABC, The Human League, and a host of other pretentious twerps—has been supplanted by the air-guitar band best typified by U2 and Big Country. As a genre, this type of music is more rocking, less derivative of American R&B, and of a higher musical calibre than its predecessor. Part of the reason for this is that any fool can tap a digital synthesizer and make it sound like music, whereas an idiot playing a guitar will always sound like an idiot playing a guitar.

As for how The Alarm fits into this movement, the answer is quite snugly—right between U2 and The Clash. They are a capable bunch of songwriters, infused with enthusiasm and conviction, and this kind of energy makes for interesting records. Unfortunately, they are often blinded by their own fervor and come up with semi-preposterous lyrics. Like The Clash, they take the stand of being fierce moralists, but The Alarm chooses to make religion its The Alarm

rock (The Clash tend to do the opposite). Musically, the group leans heavily upon acoustic guitars but still manages to produce a strong, rocking track.

This is one of those bands that happens to be at the right place at the right time—its sound is in vogue, its songs are compact and driving, and the



Stanton quality for your P-Mount turntables...



Introducing the New Acoustat TNT-120 Power Amplifier

We applied the leading edge in electronics technology to bring you an amplifier that breaks with the obsolete designs of the past. An amplifier that exceeds the best that tubes and transistors have to offer, with the musical purity and finely etched detail that says *live*. With advanced pure FET technology for wide bandwidth and linearity throughout the signal path. With innovative TRANS-NOVA® circuit topology for stability into the most difficult loads. With complete dual-mono power supplies for exceptional dynamic

reserves and ultimate stereo separation.

And finally, COMPLEMENT FEEDBACK assures that your speakers will respond directly to the amplifier output without delays or overshoots. Distortions are cancelled as they occur, leaving only the music...one hundred percent pure.

The ACOUSTAT TRANS-NOVA TWIN 120. Revolutionary By Design. Call toll-free for more information and the name of your nearest Acoustat Dealer.

Enter No. 2 on Reader Service Card

SPECIFICATIONS: POWER OUTPUT: 120 watts/ch@ 8 ohms FREQUENCY RESPONSE: 2-500k Hz ± 3 dB SLEW RATE: 165 v/us



Toll-Free: 1-800-327-3136 114 In Florida: 305-462-6700

guys' haircuts are pretty distinctive. However, one does get the feeling that the attention The Alarm is receiving has more to do with these superficialities than any intrinsic musical value, and its members will have to learn to survive the trend they currently are riding. Jon & Sally Tiven

The Everly Brothers Reunion Concert

Passport PB 11001, two discs

I was eight or nine when "Bye Bye Love" introduced The Everly Brothers to the world, and I was immediately hooked by that close sibling harmony which became their trademark sound. By the time "Wake Up Little Susie" followed, all doubt was long gone. Don and Phil went on to have a long, long string of hits well into the '60s. Beside all the rockers, the brothers sang some of the sweetest, most sincere love songs of the rock 'n' roll era, songs like "When Will I Be Loved," "I Wonder If I Care As Much," "So Sad (To Watch Good Love Go Bad)," "All I Have to Do Is Dream," "Devoted to You," "Cathy's Clown" and "Let It Be Me." They kept singing together until early in the '70s, when a severe falling out left them not only not singing together but not even talking for over a decade.

Following a long-hoped-for rapprochement comes this double album which documents their reunion concert at London's hallowed Albert Hall last autumn. For the occasion, they gathered a band of the best English musicians available, all guys who grew up on The Everly Brothers sound. There's

The Everly Brothers



AUDIO/JUNE 1984

The Everly Brothers start out a bit raggedly, but as they play on, the singing gets better and better, the harmonies tighter.

Pete Wingfield on piano and assorted keyboards, Graham Jarvis on drums, Mark Griffiths on bass, and Martin Jenner on guitar, plus England's best country guitarist, Albert Lee, too.

At the opening of the show you can almost hear and feel the brothers' nerves standing on end. They start out a bit raggedly, but as they play on, the singing gets better and better, the harmonies getting tighter all the while until they sound as great as ever, with a sublime, close meshing. The English audience is an active participant. They applaud many of the songs, greeting the openings as if they were long lost friends.

All the songs I mentioned above are included in the program, with many more, songs like "Bird Dog," "Claudette," "(Til) I Kissed You," "The Price of Love" and their Little Richard covers of "Lucille" and "Good Golly Miss Molly." It adds up to 28 in all and not a clunker among them.

The recording and mixdown were both done with digital technology, which results in a superb on-record sound that captures lots of sonic nuance, such as the feel of the flat pick on the acoustic-rhythm guitars the brothers play, really lively drums, and that wonderful interaction with the audience. A video of the concert has been shown a number of times on HBO, but since I live in a non-cable, non-HBO area I haven't seen it. I've only got the record to go on.

Hearing two of the heroes of my youth singing together again is a real thrill for me, but there's something else about this reunion that I'm really excited about. The trip was such a success that The Everly Brothers have announced plans to go in and make a new album. It is scheduled for release this summer.

Most albums like this one are dreary tasks to get through, as most of them sound like old folks trying desperately to sound young, a depressing effect. The Everly Brothers don't succumb to that fate. By the end of the show they are singing together sensationally in a style they defined—rock 'n' roll, close, two-part harmony. Without The Everlys, do you think that Simon and Garfunkel or The Beatles would have wound up sounding like they did?

Michael Tearson



DESIGN INTEGRITY To all those who were never given a better explanation for the superiority of separates than, "They're separate," Denon dedicates the PMA-737 Integrated Amplifier and TU-767 AM/FM Stereo Tuner.

Based on the design philosophy that separates must offer technology formerly unavailable in conventional components, the PMA-737 features Denon's dual Non-NFB circuitry, a faster more accurate way of reducing distortion without the use of negative feedback. Denon's TU-767 introduces the Super Searcher System (SSS) for reducing the distortion created by adjacent channels *without* sacrificing stereo separation or high frequencies.

Design Integrity. What separates Denon separates from the rest.

Denon America, Inc., 27 Law Drive, Fairfield, New Jersey 07006

Enter No. 24 on Reader Service Card



to the test! Introducing the New Acoustat Model ONE + ONE Speaker Now that you've experienced the neiseless reproduction of today's digital technology, how does your present speaker system stack up?

In designing the new Acoustat Model ONE + ONE, our reference was live music – the ultimate test. So when it came to reproducing the startling clarity and increased dynamics that digital has to offer, the music came through loud and clear.

Our advanced full-range electrostatic speakers are free from the distortions and colorations of conventional multi-way box-type speakers. Music emerges with all the harmonics and sonic detail of the original performance.

The ONE + ONE's revolutionary floor-to-ceiling line-source array recreates the height and depth of the concert hall with realism unmatched by the most exotic designs.

Acoustat. We brought the price of high technology down to earth. Call toil-free for more information and the name of your nearest Acoustat dealer.

Bringing Music To Life



AUDIO/JUNE 1984

115

Enter No. 3 on Reader Service Card

CLASSICAL RECORDINGS

EDWARD TATNALL CANBY

DOING WHAT COMES NATURALLY

Haydn, Beethoven, and Ries: Solo Music for Natural Horn. Jean Rife, horn; Martin Pearlman, fortepiano; Daniel Stepner, violin; Fortunato Arico, cello.

Titanic TI 94, \$10.00. (Titanic Records, P.O. Box 204, Somerville, Mass. 02144.)

Titanic, in Cambridge, Mass., is a most circumspect and careful outfit. It has been around a long time and issues few records; every one is top value, if those I've received are an indication. This one is a musical landmark in my life. I have heard nothing like it, though no doubt there are other performances of the sort these days. And so beautifully recorded! Analog, of course.

Yes, this is one of those "authentic instrument" jobs. Music critics don't much like the idea, nor does the music establishment. Very, very narrow viewpoint, both on the grounds that performers are not good enough (the implication—all wrong—is that they never can be) and that our ears can't really enjoy the music as it was in the original. Poppycock! All it takes on our part is a bit of open-minded imagination. And on the musicians' part some really first-quality performing. That's what we have here, and I couldn't care less if *The Times* may disapprove.

Natural horn! Since the mid-19th century it has been considered unplayable. No valves, just the lips. Like a simple bugle at a Boy Scout camp. Yet Beethoven wrote for it, Mozart, Haydn, and even the Romantics, including the little-known and very juicy Ries, who was a student of Beethoven. All such music is played as a matter of course nowadays on the fancy, valved French

horn. I don't suppose one hornist in thousands has even dared perform on a natural horn. Well—here is one who did. And the astonishing thing is that her music is in every way superb always in tune, fluent, expressive, easy (less clumsy than many a valved performance I have heard). Intellectually, I knew it could be done, was done. I still was unprepared for the fact.

Fact is, these lost talents miraculously reappear, given the right interest in the instruments. Take the fortepiano. two different models here, also used for what seem to me splendid and idiomatic performances, notably in the Beethoven. Not only is the horn unbelievable in the Beethoven (even the stopped notes, tuned via hand in the bell, sound easy and musical), but the fortepiano, as played by Martin Pearlman, throws a whole new light on this familiar early piece, making it sound, oddly, much later, more "modern" than the usual effect with modern piano and valved horn. The sound almost rages at times, notably in the very active piano part-no wonder the man was famous for breaking strings! That strained sound, absolutely missing in

the modern instrument, is written into the music, and you hear it here. Beethoven kept trying larger and larger pianos (fortepianos, of course, on wood frames) to cope with his ever more furious and wide-ranging music. But not a Steinway!

You will hear the same in later, more Romantic terms in the long Ries sonata, played on a later, sturdier piano, yet still not the modern steel-frame instrument. This music, too, strains at its leash, just as it should. And so does its horn, still the natural instrument, minus valves.

All this and hi-fi too. That's the way a fine recording should be.

Moore's Irish Melodies (1808). Lucy Sheldon, Jan de Gaetani, Martin Kelly, and William Sharp; Igor Kipnis, 1808 Broadwood fortepiano.

Nonesuch 79059, digital, \$11.98.

You'll surely know some of these old tunes-you couldn't help it. Throughout the 19th century and well into ours, they were incredibly famous, largely as home-based do-it-yourself entertainment before the phonograph changed all that. Are they folk music? As much so as, say, Stephen Foster and maybe later balladeers like Cole Porter or even Dylan. These were adapted, at least, from various unspecified old tunes and given the "classical" treatment of the day, plus new and elegant words fit for the educated ear. All popular tunes were so treated. Beethoven and Haydn did scads of them (for pay) in the same style. For your ear, they are classical.

And yet, it says, when this Tom Moore opened his mouth and sang, "Women fainted and grown men cried," he was a sensation. Like Dylan himself? Not so far removed! Dear me, how times change. Imagine fainting (or crying, you guys) over "The Last Rose of Summer" or "Believe Me If All Those Endearing Young Charms"! Well, they did. But you won't.


Nonesuch was ingenious in acquiring, out of a museum (Metropolitan, of course), an authentic Broadwood fortepiano of exactly the same time as the first publication of Moore's famous songs. Unfortunately, they could not match this with a brace of authentic 1808 voices. Instead, we have firstrate, modern professional singers, excellent musicians but simply not trained for this kind of music. They are too fussy in tone and diction, full of elaborate vibrato, blasting out the higher notes-which should be light. It's the operatic style of today and this is not opera! The sense is there, but you will have to work a bit to get hold of it. Some parts are lovely. Even old John McCormack (d. 1945), that invincibly sentimental Irish tenor of so many early discs, did this sort of music with a much more suitable simplicity.

Ravel: Ma Mère L'Oye (complete ballet), Valses nobles et sentimentales, La Valse. The Dallas Symphony Orchestra, Eduardo Mata. RCA ARC1 4815, digital, \$12.98.

A splendid sound here—I wish I could understand why so many good digital sounds emanate from Sound-stream! Even when the good Dr. S. is not in attendance for the miking. This is no plug; it is simply an observation.

The music here isn't that positive. It's interesting but, shall I say, aberrant, departing from the established but undeclared traditions of this Ravel music in the way that it is performed.

To get back to the sound—it is not only big and full (including music for reduced orchestra) but has also an extraordinary clarity in the detail. I particularly noted the marvelous impact of the low strings here and there, sometimes solo, sometimes the whole body of cellos/basses. How to describe? It is resonantly stringy. What else can I say? All too often in the past, the bass line in the music has been simply that, a low pitch which supports the harmonies, without much color in itself. This



If you're a friend of Jack Daniel's, drop us a line. We'd like to hear from you

ON FLAG DAY at Jack Daniel's Distillery we always know the best place for putting out the flag.

Mr. Jack's old office (the one he built in 1866) is a perfect spot for unfurling Old Glory. And the charcoal mellowing building, where every drop

of our whiskey is smoothed out, is another good place. We hope there's an equally nice location wherever you work or live. And that, come June 14, you'll take equal pride in setting out the nation's flag.



his Tennessee Whiskey • 90 Proof • Distilled and Bottled by Jack Daniel Distillery Lem Motlow, Prop., Route 1, Lynchburg (Pop. 361), Tennessee 37352 117 Placed in the National Register of Historic Places by the United States Government. Mata's tempi and phrasing, his sense of line, are flatfooted, especially in the waltz. He does not feel the pacing.



Eduardo Mata

is an artifact of the recording process, not the sound of music alive. Digital seems to have made a definite new contribution in this unexpected area.

Beyond that, I must note that there is much more to digital than observed dynamic range and new silence, even though these are the touted features. Much appears equally well in the old LP system, by force of comparison with analog originals. I would not actually want to hear the full dynamic range of this Ravel in my living room; the mild LP compromise is plenty for me and in no way at all interferes with the musical sense. (And very quiet LP surfaces effectively enlarge that range beyond most earlier LPs.) What is more important than dynamic range is the new clarity in loud portions of the music, the big climaxes.

No question about it, digital—even via LP—has by its very nature made an often audible difference here. The 78 electrical recording accustomed our ears to inevitable distortion as volume increased, notably in the harsh, squealing string sounds and especially at the inner grooves. We took this in stride as a part of recording.

With LP, there was a big improvement, and that improvement has continued ever since. Yet the tendency towards distortion under high-level strain—potent signals, jaggedly complex wave forms—was *inherent* in the analog process, and severally in its many components. By improving all of these components, we have improved the sum output. The inherent tendency we cannot remove.

At last, then, digital recording can. And so even in an LP like this, though we make use of many of the analog elements out of the past, the digital master recording removes a major area of that inherent distortion—and you can hear it. Other things being equal (or excellent, as here!), there is a sense of relaxed clarity, a lack of strain in all the severely taxing climaxes of Ravel's music. This, to my judgment, is a basically new, satisfying experience, even via the old LP. It does not take a CD to bring it to usefulness.

For those who know a bit of Ravel and a bit of waltz—these are curious performances. Details are beautifully rendered, with care and obvious dedication, if occasionally a bit underrehearsed for such tricky music. But Mata's tempi and phrasing, his sense of line, as the musicians put it, are flatfooted. He does not feel the pacing, the lift and shape of ideas, the rhythmic impact and springiness which make dance out of mere locomotion. Especially in the waltz—such a stylized tradition, with all its elegant hesitations!

Thus, the "Noble and Sentimental Waltzes" suffer the most; they simply do not waltz. You'd never know. (And they *can*, believe me.) The other works are better, but even so the music is full of clumsy overspeeding, too-great slowings-down, ungainly pauses that fall flat. Bad timing! Still, it's an enjoyable LP for many other virtues, and so it is recommended.

Scintillations, Music for Harp by Carlos Salzedo. Heidi Lehwalder, harp. Nonesuch 79049, digital, \$11.98.

Digital recording is not really significant to the listening of this all-solo-harp record. There is little in the rather special musical palette here that could not be reproduced as well by current topanalog recording, to sell at a lower price. Other aspects of the disc are more important than its digitality.

First, of course, is that large bald head on the cover, attached to a body playing a big harp. It isn't the performer—she has hair. It's the composer. Double take. I would think that Ms. Lehwalder might be a bit put out. With SALZEDO so prominently displayed in large letters, one might casually suppose that *h*e was the player, not she.

The confusion is, in a way, legitimate. Salzedo, who died in 1961, was an absolutely extraordinary harp genius. I once sat very close to him in a private recital which I will not forget. He was much more than just a virtuoso harpist. He magically lifted his medium far, far beyond its normal confines, not merely in technique but in a sort of universal expression; one forgets the instrument and hears only the music. A rare thing, especially in the harp.

Like most such outstanding performers in this century, Salzedo was also a composer but not, alas, with much genius. These are nice little virtuoso pieces, some in a sort of turn-of-thecentury style, though composed much later, some of a more exotic and Impressionist-mystical sort, as of the pre-WW I period, all of them basically derivative and without much individuality. Nice, harpy sound and not much more.

As for the performer, her technique is tops all right but in this sound, at least, she is not too convincing. The effect seems more watery than most, the melodic lines aren't really sharp and defined, as they surely can be,

Heidi Lehwalder



Wynton Marsalis. The difference is genius.

and the upper strings are persistently out of tune. (A standard harp weakness that should never appear on records!) Recording technique? Marc Aubort surely knows how to get the best of what there is into his mikes, whether fed to analog or digital. I suspect we are hearing what the lady is playing in terms of music. She's good but she definitely is not Salzedo.

Chopin: Songs, Op. 74. Teresa Zylis-Gara, soprano; Halina Czerny-Stefanska, piano.

Erato STU 71527, \$10.98.

Did you know Chopin composed songs? Few people do. These were written at various times throughout his short life, published together only after his death—hence the high opus number. It would be hard to tell which are early and which came later; they go together remarkably well.

If you will listen to the piano introductions, before the singer begins, you will hear a familiar Chopin sound. But, curiously, once she sings, the piano becomes super modest and not at all Chopinesque, Remarkable restraint for a piano composer! The songs themselves fall into an unfamiliar idiom, for Chopin, sounding to our ears vaguely Russian and rather folkish-not what you might expect from the composer. This is perhaps understandable considering that, for all their tragic interferences, the Russians and Poles have similar languages and an overlap in cultural terms. In fact, much of the Polish territory has often technically been a part of Russia, including the infamous era when Poland was divided up and disappeared entirely from the map

A small galaxy of Polish female names here! The two ladies are indeed from Poland, though, like Chopin himself, they operate from France. The songs are beautifully performed by a large operatic voice, well controlled if rather too loud for the living room in the higher notes. The songs are sung, I assume, in Polish—it sounds like Russian to my uneducated ear. Polish, in any case, is much nicer on the ear than it looks on paper, with all those clumps of consonants. By all means add this disc to your Chopin collection if you incline in that direction. Trumpeter Wynton Marsalis has accomplished the unprecedented. winning two 1983 Grammies in two different categories—classical and jazz. Haydn/Hummel/ L. Mozart: *Trumpet Concertos* is the album with Wynton's Grammy-winning performance. It's an essential recording that confirms his position as the most inspired interpreter of the classic trumpet repertoire to emerge in decades.

Wynton Marsalis. Discover the difference. On CBS Masterworks Records and Cassettes. M37846





AUDIO/JUNE 1984

119

"CBS," "Masterworks." (1) are trademarks of CBS Inc. (1) 1984 CBS Inc. Enter No. 16 on Reader Service Card

In Recorded Classical Music.

ASSIFIED ADVERTISING

CLASSIFIED ADVERTISING RATES

BUSINESS ADS-\$1.25 per word, MINIMUM charge PER AD \$30. All centered or spaced lines \$10.0

NON BUSINESS ADS-85¢ per word, MINIMUM charge PER AD \$15. All centered or spaced lines \$8.00.

ALL LINE ADS-First line set in bold face type at no extra charge. Additional words set in bold face at \$1.50 extra per word. One point ruled box is \$10.00.

CLASSIFIED LINE ADS ARE PAYABLE IN AD-VANCE BY CHECK OR MONEY ORDER ONLY. (Sorry, we d cept credit cards or bill for li advertising.) ALL LINE ORDERS should be mailed to:

> AUDIO CBS Magazines P.O. Box 9125 Dept, 346V Stamford, CT 06925

ORDERS WILL NOT BE PROCESSED WITHOUT ACCOMPANYING CHECK OR MONEY ORDER FOR FULL AMOUNT

CLOSING DATE—First of month two months preced-ing the cover date. If the first of the month fails on a weekend or holiday, the closing date is the last business day preceding the first. ADS RECEIVED AFTER THE CLOSING DATE WILL BE HELD FOR THE NEXT ISSUE UNLESS OTHERWISE STATED

FREQUENCY DISCOUNTS-3 times less 5%, 6 times less 15%, 12 times less 20%. These discounts apply to line ads only. Ads submitted for a three time frequency are unchangeable. Frequency discounts not fulfilled ill be short rated accordingly. Agency discounts do not apply to line advertising

BLIND ADS-Audio box numbers may be used at \$5.00 extra for handling and postage

GENERAL INFORMATION-Ad copy must be typewritten or printed legibly. The publisher in his si discretion reserves the right to reject any ad copy deems inappropriate. ALL ADVERTISERS MUST SUPPLY: Complete name, Company name, Full street address (P.O. Box numbers are insufficient) and tele-phone number. Classified LINE ADS are not acknowledged and do not carry Reader Service Card Num-bers. AGENCY DISCOUNTS do not apply to line ad-vertising. FREQUENCY DISCOUNTS not fulfilled will be short rated accordingly. Only those advertisers w have prepaid for their entire contract time will be RATE PROTECTED for the duration of that contract, in the ent of a rate increas

CLASSIFIED DISPLAY RATES

1 col × 1 inch	\$250.
1 col × 2 inches	\$395.
1 col × 3 inches	\$565.
2 cols. × 1 inch	\$450.
2 cols, x 2 inches	\$760

One column width is 21/8". Two columns wide is 41/4". For larger display ad rates and 6, 12, 18 and 24 times frequency rates call (212) 719-6338.

DISPLAY ADVERTISERS should make space reserve VISION ON DEFORMENTS Should make space reser-vation on or before the closing date. Ad material (film or velox) may follow by the 10th. DISPLAY ADVER-TISERS MUST SUPPLY COMPLETE FILM NEGA-TIVE READY FOR PRINTING OR VELOX. PRODUC-TION CHARGES WILL BE ASSESSED ON ANY AD DECONFIDURE ADDRIVEL OR DECONFIDURE ADDRIVE **REQUIRING ADDITIONAL PREPARATION**

ALL DISPLAY CORRESPONDENCE should be sent

Laura J. Lo Vecchio AUDIO MAGAZINE 1515 Broadway New York, NY 10036

FOR ANY ADDITIONAL INFORMATION contact Laura directly at (212) 719-6338

ATTENTION READERS:

Beginning with this issue all "FOR SALE" line advertising has been recategorized. Dealers who are authorized by manufacturers to sell their product lines now have their own section and are grouped according to the geographic areas which they serve.

Private individuals, manufacturers and participating authorized dealers (indicated by the letters AD in bold face type) are listed in the specific category of their choice.

We hope this will allow you to easily locate a particular dealer or find a specific product or service.

AUTHORIZED DEALERS

NATIONAL

ABBIE'S AUDIO OFFERS EXCEPTIONAL PRODUCTS. Berning, Beard, Audioquest, Pink Triangle, Sonographe, Robertson, Goetz systems, Spica, Melos Audio, JSE Infinite Slope, Talisman, Monster Cable, Precision Fidelity, Sumiko, M&K, Heybrook, Grace, Premier, Creek, Alphason, Music Link, and more. Free newsletter, 302 E. High St., Waynesburg, PA 15370. 412-852-1134.


ABSOLUTE AUDIO SYSTEMS-Northern Illinois Quality Dealer features Music Systems from Linn, Naim, Conrad-Johnson, Perreaux, Robertson, Kyocera, Mitchell, Thorens, Dayton-Wright, Spica. Heybrook, Hafler, Zeta, Audioquest, and Nitty Gritty. Hear the Music at 1409 North Main, Rockford IL, 61103. 8I5-962-2806.

ACOUSTAT AND PS AUDIO-SUPERB!

Free shipping! Fast service! Also Nakamichi, Thorens, Talisman, Proton, Hafler, Adcom, Mitsubishl, Carver, digital discs and players. READ BROTHERS STEREO, 593 King Street, Charleston, South Carolina 29403, (803) 723-7276.

When it comes to digital

THE BOOK ON DIGITAL **BY THE PEOPLE BES** EDT



Outside U.S.A., add \$3.00. © 1984 Sony Corporation of America. Sony is a registered trademark of the Sony Corporation.

AUTHORIZED DEALERS

NATIONAL

APPALLING? ISN'T IT?

How many esoteric audio products look and feel as If they were made by orangutans with screwdrivers. If you are fed up with sacrflicing reliability, aesthetics and quality of construction to obtain purer sound, don't despair!

There are many high end audio components built by small yet solid professional companies which not only express the utmost in musicality but also reflect the highest level of design Integrity, craftsmanship and quality control. At Sound by Singer we select and blend only such components Into systems designed to extract the most music from your audio dollars.

ACOUSTAT • ADCOM • APOGEE • AUDIO DESIGN • AUDIOQUEST • AUDIBLE ILLUSIONS • AUDIO NOTE • AUDIO INTERFACE • BEARD • BERNING • BEVER-IDGE • COUNTERPOINT • DYNAVECTOR • FUSELIER • GRACE • GRADO • ITC • KISEIKI • KLOSS • KRELL • KYOCERA • LINN SONDEK • LIVE WIRE • MERIDIAN • MICRO SEIKI • MONSTER CABLE • NAD • NAIM AUDIO • NITTY GRITTY • NOVAK • PIONEER VIDEO • PRECI-SION FIDELITY • PROTON • REGA • ROBERTSON • SNELL ACOUSTICS • STAX • SUPEX • SYMDEX • SYRINX • TALISMAN • THRESHOLD

SOUND BY SINGER 227 Lexington Avenue New York, NY 10016 (212) 683-0925 WE SHIP ANYWHERE

ATTRACTIVE PRICES: ACCUPHASE, DYNAVECTOR, DENON CARTRIDGES, LINN, ALPHASON, KOETSU, FULTON, STAX, SOTA, WALKER, BERNING, AUDIBLE ILLUSIONS, FR, BRB. 713-7284343. MAURY CORB I1122 ATWELL, HOUSTON, TX 77096 AD

AUDIO DIMENSIONS IN OKLAHOMA CITY: AR; Alpha I; Amber; Belles; Counterpoint; Dayton-Wright; Electron Kinetics; Fried; Grace; Mapleknoll; Meridian; Michell; Monster; NAD; Premier MMT; Quicksilver; Randall Research; Reference Recordings; Sheffield Labs; Sola AC Line Conditioners; Sumiko; Talisman; Torumat; Tweek; Win Labs; YSL, Zeta. Free shipping In Continental United States. 3633 N.W. 19th, Oklahoma City, Oklahoma 73107 (405) 943-8010



M&K, SUMIKO, PYRAMID, NITTY GRITTY, TALISMAN, STAX, DYNAVECTOR, AUDIOQUEST, CWD, ASTATIC, DCM, SOTA. THE SOUND SELLER, 1706 MAIN ST., MARINETTE, WI 54143 (715) 735-9002.

AUTHORIZED DEALERS

NATIONAL

ARIZONA MUSIC LOVERS: Choose from Counterpoint.

Conrad-Johnson, and Audible Illusions tubed electronics; phono cartridges by Talisman, Grado, Monster Alpha,

Koetsu, Goldbug, Audioquest, Accuphase: arms by Zeta, Premier, Grace, Sumiko/Fletcher; turntables by VPI and Sonographe; loundspeakers by Stax, Entec, and Strath-

earn; cables by Monster; record-cleaning machines and preservatives by VPI and Last; and the many other VPI,

Monster, Sumiko, and Stax products. Still part time: phone evenings and weekends 602-943-6877. Two Jeffreys Au-

dlo, 527 W. Butler, Phoenix, AZ 85021. Write for free info.

AUDIOPHILES ... VISITING DISNEYWORLD OR EP-

COT? Stop at central Florida's finest audio/video dealer.

Aiwa, Conrad-Johnson, Counterpoint, D.C.M., Denon,

Dual, E.P.I., Grace, Grado, Harman-Kardon, Janis Audio, Kimber, Koetsu, Mitsubishi, Monster, Nitty Gritty, Oracle, Polk Audio, P.S. Audio, Syrinx, and more! ELECTRONIC

CREATIONS, Altamonte Springs, Florida, 305-831-1010.

BEST TRADES OFFERED-Acoustat, Audio Research.

Beard, Berning, Belles, Classe, Counterpoint, Creek, Dual Electro Research, ESB, Goetz, Hafler, Hellus, KEF,

Koetsu, Oracle, Perraux, Pink Triangle, PS Audio, Pro-AC.

Robertson, Rogers, Snell, SOTA, Spendor, Spica, Souther, STAX, Sumiko, Syrinx, UPI, Premler, AR turntables, and

more, Audio Doctor, P.O. Box 390 Buffalo, Missouri 65622

CALL TOLL FREE 1-800-826-0520 FOR ACOUSTAT.

DAHLQUIST, NAD, CARVER, HAFLER, DENON, dbx, THORENS, B&W, PROTON, TANDBERG, BELLES, 3D, GRACE, GRADO, PERREAUX, SNELL, VSP, ORACLE,

(417) 345-7245. Free newsletters.

Shipping worldwide

Select from: Acoustat, Allison,

Audiophile's Corner

ATTENTION ALL TONE ARM OWNERS "Monster Cable's new tone arm cable uses their new Bandwidth Balanced[™] interconnect cable technology right where it counts the most, from turntable to preamplifier. Available in 1.5 meter lengths. Hear it to believe it at: SOUNDING BOARD 2399 Shattuck Berkely, CA 94704 (415) 843-7031

AUTHORIZED DEALERS


NATIONAL

BEST DARN TRADES OFFERED. Dealer for Accuphase, Acoustai, Alpha-1, Audioquest, Audio Research, AR turntables, Beard, Bednil, Belles, Berning, Classé, Counterpoint, Creek, Dual, Duntech, Dynavector, Electrocompaniet, Electro Research, ESB, Goetz, Goldbug, Grace, Grado, Gyro-dec, Hafler, Helius, JSE, Koetsu, MAS, Monster Cable, Music-Link, Oracle, Perreaux, Pentagram, Pink Triangle, Premier, Precision Fidelity, PS AUDIO, Pyramid, Rauna, Robertson, Rogers, Snell, SOTA, Spendor, Spica, Souther, STAX, Sumiko, Symdex, Syrinx, VPI, Win-Labs, Nitty Gritty, and more. In the beautiful OZARKS, Audio Doctor, 1518 West Commercial, Box 390, Bulfalo, Missouri, 65622. 417-345-7245 Newsletters.

-EXCEPTIONAL AUDIO REPRODUCTION SYSTEMS-REGA. HEYBROOK, AR. ARISTON, THORENS, DUAL turntables; ZETA, SYRINX, PREMIER, LOGIC. HELIUS-HEYBROOK, REGA tonearms: ADCOM, ARCAM, AU-DIRE, CREEK, COUNTERPOINT, KENWOOD BASIC, KYOCERA, SHERWOOD, VSP LABS electronics; FRIED, HEYBROOK, MAS 925 loudspeakers; SUPEX, TALIS-MAN, GRADO & SIGNATURE, REGA, ARCAM cartridges; AUDIOQUEST, DECCA, NITTY-GRITTY, The PIG and other accessories. WE CARRY PRODUCTS THAT WE WOULD WANT TO OWN! EARS, P.O. BOX 658-U, W. COVINA, CA 91790, 818/961-6158 (818/961-6158 after January 7) EVENINGS, WEEKENDS. MC/VISA. MONTH-LY SPECIALS.

Monstrously Affordable

AD



A New Cable Technology Delivers High Performance at Low Cost

Interlink 4 offers Monster Cable's exclusive "bandwidth balanced" technology" and performance in a low cost, high performance cable. Based on the same technology used in Monster Cable's highly acclaimed Interlink Reference, Interlink 4 uses a special construction of dual multiple gauged wire inner conductors to accurately transfer both highs and lows with equal clarity and definition.

Why "Bandwidth Balanced?" Unlike a conventional "coaxial cable" Interlink 4 incorporates 2 Inner con-



ductors *plus* a shield to accurately control the magnetic behavior of the audio signals as they are transmitted through the wire. In addition each inner conductor utilizes 2 wire networks, one for the bass and one for the highs, to maintain proper balance in both phase and amolitude.

The result?

Superb music reproduction. Powerful, dynamic, and natural. A high performance audiophile cable at a very non audiophile price. Available in various lengths from ½ meter to 20 ft. pairs as well as custom terminated lengths.

* patent pending

"Phase Aligned" High Resolution Interconnect

Monster Cable Co. 101 Townsend St. San Francisco, CA USA 94107 415/777-1355 telex: 470584 MCSYUI

LEGENDS EVOLVE AND IMPROVE.

Chestnut Hill Audio is at the leading edge of musical technology. Hear our new Sony CDP-101 Compact Digital Disc Player as well as legendary products from: Accuphase, Accuptate, Accustat, Accustic Electronics, Adcom, Amber, Apature, BK Components, Berning, Cabasse, Cotter, Denon, Dynavector, EMT, Euphonics, Fourier, Fried, Grace, Haffer, Infinity, Janis, Kenwood Purist, Koetsu, Kiseki, Krell, LAST, Leach, Linn Sondek, J.A. Michell, Monster Cable, Music Reference, NAD, Oracle, Origin, PS Audio, Pioneer Video, Proton, Pyramid, Quad, RGR, Rogers, Signet, Sony, Spectral, Spendor, Syrinx, Tandberg, Thorens, Threshold, 3D Acoustics, VPI, VSP Labs and Vandersteen. 311 Cherry Street, Philadelphia, Pa, 19106. (215) 923-3035.

CHESTNUT HILL AUDIO LTD.

AUTHORIZED DEALERS

NATIONAL

DEALERS—C.E.S. ANNOUNCEMENT: REFERENCE AUDIO IMPORTS (711A Conrad Hilton) will exhibit: British SONDEX S230 mc-capable 50 w/ch S399 Integrated; Dual Mono Passive Control Unit; Head Amp; Power Amp; Tuner. New CJ WALKER Turntable. G.B. Record Clamp. New ODYSSEY s-o-t-a tonearm. STAND AND DELIVER Speaker Stands.

MONSTER CABLE AT LOWEST, LOWEST PRICES, cut to any length. We Carry All Monster Cable accessories. Hafler, Precision Fidelity. Thorens, C.J. Walker, Systemdek, DCM, Alpha 1, Grado, Jensen. Maxell UDXL2C90 \$2.19 each, UDXL2C90S \$2.59 each, Minimum of 12. Call or Write for other Great Prices. \$4.00 Shipping Charge. MC/Visa. Trolley Stereo 364 Trapelo Rd. Belmont, Ma. 02178, (617) 484-7847

TRADE INS WELCOME ON ALL EQUIPMENT! Conrad Johnson, Gold Aero Tubes, Acoustat, Grado Signature, Carver, Apature Hi Output Moving Coil at \$100 is a steal, Harman Kardon, Nakamichl and more. M & K Rabco, mint \$400; Souther tone arm. THRESHOLD AUDIO 409 S. 22nd St., Heath. Ohio 43056, 614-522-3520.

AUTHORIZED	DEALERS
------------	---------

NATIONAL

ESOTERIC AUDIO

MICHIGAN'S FINEST SOUND SHOP IS DEDICATED TO PROVIDING YOU WITH PERSONALIZED SERVICE AND WORLD RENOWNED PRODUCTS: HARMAN KARDON PINK TRIANGLE SPICA JVC ARISTON PROAC

PS AUDIO MICHELLE GYRO DEC KINDELL AUDIBLE ILLUSIONS THIEL CELESTION AND MUCH MORE. FULL LINES OF ACCESSORIES. SPECIALS ON LOUDSPEAKERSI DAILY 11-9, SATUR-DAY 11-7.

(313) 553-8240 ORCHARD-12 PLAZA, FARMINGTON HILLS, MI. 48018

NAKAMICHI BUYERS BEWARE

Nakamichi goods not designed for sale in the United States are being sold by unauthorized dealers. NAKAMICHI U.S.A. CANNOT BEAR ANY RESPONSIBILITY FOR SALES OR SERVICING OF UNITS NOT COVERED BY OUR APPLICABLE WARRANTY. For the name of your nearest authorized NakamIchi dealer. call 1-800/421-2313. In Calif., call 800-223-1521.

THE NEW GOLD STANDARD

When VSP Labs released our now-classic Trans Mos amplifier, it received excellent reviews from the audio experts at *Sensible Sound, Stereophile,* and *Stereo Review.* Now, we are pleased to introduce an enhanced performance version — the new *Gold Edition* Trans Mos. Featuring more power (200 watts/channel) and a naturally smooth musical sound, the *Gold Edition* breathes life into even the most complex program material.

For complete specifications and reviews of our Trans Mos, Gold Edition Trans Mos, and the Straightwire Preamplifier, plus the location of the dealer nearest you, call (313)

769-5522. Or write: VSP Labs, Dept. A6, 670 Airport Blvd., Ann Arbor, MI 48104.





AUTHORIZED DEALERS

NATIONAL

HAFLER - QUALITY AUDIO, MODEST PRICES

We stock all of the following components: DH-100K \$149.95, DH-100A \$199.95, DH-110K \$324.95, DH-110A \$399.95, DH-112 \$74.95, DH-160K \$299.95, DH-160A \$399.95, DH-220K \$349.95, DH-200K \$359.95, DH-220A \$449.95, DH-220K \$349.95, DH-300K \$374.95, DH-300A \$449.95, DH-500K \$599.95, DH-300K \$619.95, DH-500A \$749.95, DH-500K \$599.95, Accessories tool Three year warranty on assembled units. FREE SHIPPING to all fifty states, PR and APO/FPO. WORLDWIDE EXPORTING. Visa and MasterCard honored, OXFORD AUDIO CON-SULTANTS, INC., Box 145, Oxford, OH 45056-0145, 513 \$23-3333, TLX427791. AD.

MIDDLE ATLANTIC

	AUDIO CONNECTION in Northern New Jersey
Turntables:	AR, Goldmund, HK, Heybrook, VPI
Tonearms:	E.T. (air), Hellus, Lurné, Souther, Zeta
Cartridges:	Alpha 1, Argent, Decca VdHul, Grado,
obringes.	Promethean, EMT VdHul & Type III, Win
Electronics:	Tube—Audible Illusions, Beard, Bern- ing, Quicksilver (we stock replacement tubes) Solid State—Electrocompaniet, Magnum, FM Acoustics, HK, PS Audio
Speakers:	Fuselier, Goetz, Heybrook, Kindel, Perkins, Melos, Rauna, Spendor, Spi- ca, 3D Acoustics, Vandersteen
	Goldmund clamp/mat, Last, LiveWire, Randall Res, Kimber, Nitty Gritty, VPI 201-239-1799
615 Blo	omfield Ave., Verona, NJ 07044

SOUTHEAST

ABSOLUTE AUDIO: ROBERTSON, SPICA, AMBER, COUNTERPOINT, ORACLE, CONRAD-JOHNSON (including PREMIERS), MONSTER, NAD, COUNTERPOINT, RGR, SNELL, VPI, THIEL, THRESHOLD, MAGNEPAN, MIRAGE, WALKER, ETC. AUDIO FILE, 1202 S. Congress, Austin, Texas 78704, (512) 443-9295 AD

Linn Sondek Thorens	Conrad-John:	Isobariks
C.J. Walker Acoustic Rese Dual	arch NAD Precision Fide	Spendor Celestion elity PS Audio
Pre-paid ship	ping, (818) 571-12	99, (Pac. time)
	ODUCTS & NAIM	
	JBIN AUDIO (818)	
The I	Market	olace
		-
	I New/Used A	Audio & Video
HAFLER		
PS AUDIO	SUMIKO/Premier	MONSTER CABLE EUPHONIC AUDIC
THORENS	CD DISCS	INNOTEC
THORENS ACOUSTAT BERNING	DBX	DESKTOP
ACOUSTAT BERNING PYRAMID	DBX SPENDOR PIONEER LV	DESKTOP CARTALIGN DB SYSTEMS
ACOUSTAT BERNING PYRAMID FRIED	DBX SPENDOR PIONEER LV SONY*	DESKTOP CARTALIGN DB SYSTEMS LAST
ACOUSTAT BERNING PYRAMID	DBX SPENDOR PIONEER LV	DESKTOP CARTALIGN DB SYSTEMS
ACOUSTAT BERNING PYRAMID FRIED DYNAVECTOR GRADO	DBX SPENDOR PIONEER LV SONY* KRELL	DESKTOP CARTALIGN DB SYSTEMS UAST VAMPIRE TIFFANY
ACOUSTAT BERNING PYRAMID FRIED DYNAVECTOR GRADO	DBX SPENDOR PIONEER LV SONY* KRELL SOUTHER SOUTHER SED SPECIAL nodified pre-cut for	DESKTOP CARTALIGN DB SYSTEMS LAST VAMPIRE TIFFANY LS! GRACE 707 599
ACOUSTAT BERNING PYRAMID FRIED DYNAVECTOR GRADO	DBX SPENDOR PRONEER LV SONY* KRELL SOUTHER SED SPECIA modified pre-cut for II with GRACE 707-	DESKTOP CARTALIGN DB SYSTEMS LAST VAMPIRE TIFFANY LS! GRACE 707 599 IIB & F9E 5349
ACOUSTAT BERNING PRRAMID FRIED DYNAVECTOR GRADO AR Xa armiess, n REGA Planar I. LINN S PIONEEF	DBX SPENDOR PIONEER LV SONY* KRELL SOUTHER SED SPECIA nodified pre-cut for II with GRACE 707- ara PMS Speakers pr. TX6200 AW/FM Tur	DESKTOP CARTALIGN DB SYSTEMS LAST VAMPIRE TIFFANY LS: GRACE 707 599 IIB & F9E 5349 5699 5699
ACOUSTAT BERNING PRRAMID FRIED DVNAVECTOR GRADO AR Xa armiess, n REGA Planar I LINN S PIONEER KENWOO	DBX SPENDOR PIONEER LV SONY* KRELL SOUTHER SED SPECIAL nodified pre-cut for ara PMS Speakers pr. T X6200 AMV/FM TU Do KT3I3 AMV/FM TU Do KT3I3 AMV/FM TU	DESKTOP CARTALIGN DB SYSTEMS LAST VAMPIRE TIFFANY LS! GRACE 707 599 IIB & F9E 5349 5699 ner 579 ner 579 ner 589
ACOUSTAT BERNING PRRAMID FRIED DYNAVECTOR GRADO U AR Xa armiess, n REGA Planar I LINN S PIONEER KENWOO LEWINSO ALTEC 7.	DBX SPENDOR PICINEER LV SONY* KRELL SOUTHER SED SPECIAL for the pre-cut for II with GRACE 707- ara PMS Speakers pr. T X6200 AM/FM Tu DD KT3I3 AM/FM Tu	DESKTOP CARTALIGN DB SYSTEMS LAST VAMPIRE TIFFANY LS! GRACE 707 599 HB & F9E 5349 5699 ner 579 ner 589 ds 5499 ds 5499 ds 5499 ds 5499
ACOUSTAT BERNING PRRAMID FRIED DYNAVECTOR GRADO U AR Xa armiess, n REGA Planar I LINN S PIONEER KENWOO LEWINSO ALTEC 7.	DBX SPENDOR PIONEER LV SONY* KRELL SOUTHER SED SPECIAL modified pre-cut for II with GRACE 707- Ara PMS Speakers pr. II X6200 AM/EM Tu DX KT313 AM/EM Tu DX KT313 AM/EM Tu DX KT313 AM/EM Tu	DESKTOP CARTALIGN DB SYSTEMS LAST VAMPIRE TIFFANY LS: GRACE 707 599 IIB & F9E 5349 5699 ner 579 ner 579 ner 589 ds 5499 iO Call 349
ACOUSTAT BERNING PRRAMID FRIED DYNAVECTOR GRADO U AR Xa armiess, n REGA Planar I LINN S PIONEER KENWOO LEWINSO ALTEC 7.	DBX SPENDOR PICINEER LV SONY* KRELL SOUTHER SED SPECIAL Notified pre-cut for II with GRACE 707- ara PMS Speakers pr. T X6200 AW/FM Tur DO KT313 AM/FM Tur	DESKTOP CARTALIGN DB SYSTEMS LAST VAMPIRE TIFFANY LS! GRACE 707 599 TIB & F9E 5349 5699 Ter 579 Ter 570 Ter 57
ACOUSTAT BERNING PRRAMID FRIED DYNAVECTOR GRADO U AR Xa armiess, n REGA Planar I LINNS PICONEER KENWOO LEVINSO ALTEC 7, KEF	DBX SPENDOR PIONEER LV SONY* KRELL SOUTHER SOUTHER SEED SPECIA IN with GRACE 707- ara PMS Speakers pr. T X5200 AMV/FM Tu N X-52 RCAW/A Cat RIDI Monitors pr. S DE	DESKTOP CARTALIGN DB SYSTEMS LAST VAMPIRE TIFFANY LS: GRACE 707 599 IIB & F9E 5349 5699 ner 579 ner 579 ner 589 ds 5499 iO Call 349
ACOUSTAT BERNING PRRAMID FRIED DVNAVECTOR GRADO AR Xa armiess, n REGA Planar I LINN S PIONEER KENWOO LEWINSO ALTEC 7, KEF BUY SELL TRAC	DBX SPENDOR PIONEER LV SONY* KRELL SOUTHER SOUTHER SEED SPECIA IN with GRACE 707- ara PMS Speakers pr. T X5200 AMV/FM Tu N X-52 RCAW/A Cat RIDI Monitors pr. S DE	DESKTOP CARTALIGN DB SYSTEMS LAST VAMPIRE TIFFANY LS: GRACE 707 599 IIB & F9E 5349 5699 her 579 her 589 6599 bc Call 349 * Sorry. No mail orders. Available
ACOUSTAT BERNING PREAMID FRIED DYNAVECTOR GRADO UNAVECTOR REGA Planar I. LINN S PICINEEF KENWOO LEWINSO ALTEC 7, KEF BULY SELL TRAC CONSIGN BROK	DBX SPENDOR PIONEER LV SONY* KRELL SOUTHER SOUTHER SEED SPECIA IN with GRACE 707- ara PMS Speakers pr. T TX6200 AMV/FM Tu N U-C2 RCAW/A Cat RIDI Monitors pr. S DE ER	DESKTOP CARTALIGN DB SYSTEMS LAST VAMPIRE TIFFANY LS: GRACE 707 599 IIB & F9E 5349 5699 her 579 her 589 6599 bc Call 349 * Sorry. No mail orders. Available
ACOUSTAT BERNING PRRAMID FRIED DVNAVECTOR GRADO AR Xa armiess, n REGA Planar I LINN S PIONEER KENWOO LEWINSO ALTEC 7, KEF BUY SELL TRAC	DBX SPENDOR PIONEER LV SONY* KRELL SOUTHER SEED SPECIAL modified pre-cut for II with GRACE 707- RT XA200 AM/FM Tu NJ C-2 RCAW/A Car 29A Acoustivolette b OK 1331 AA/KA Car 29A Acoustivolette b RIDI Monitors pr. S BER SE	DESKTOP CARTALIGN DB SYSTEMS LAST VAMPIRE TIFFANY LS: GRACE 707 599 IIB & F9E 5349 5699 her 579 her 589 6599 bc Call 349 * Sorry. No mail orders. Available

AUTHORIZED DEALERS

MIDWEST

ATTENTION MIDWEST AUDIOPHILES: authorized Acoustat, Counterpoint, Creek, Grace, Heybrook, Mas, Premier, Robertson, Walker, Etc. Trades, demos, specials. VISA/ MC. THE MUSIC ROOM, 15701 West 127th Terrace, Olathe, Kansas 66062. 913-764-2022.

AUDIO EMPORIUM, representing hiff's best values. Free Catalog. 6914 W. Brown Deer Rd., Milwaukee, WI. 53223. 414-354-5082. AD

WEST

ACCURATE AUDIO—SOUTHERN CALIFORNIA Alpha-One. AR Turntable, Audio Pro, DCM, Denon, Kindel, Monster Cable, NAD, Nitty Gritty, Perreaux, Phantoms, Premler, Sonagraphe, SOTA, Splca, Stax, Sumiko, Syrinx, Randall Research, Talisman SANTA MONICA LAGUNA BEACH PASADENA (213) 399-HIFI (714) 494-2030 (213) 792-4444

CLASSIFIED ADS

AMPS/PREAMPS

A HIGH END PREAMP for \$495? The Counterpoint SA-7 is the audiophiles' choice. Hear it at Musical Images in Fresno. (209) 226-1770, AD

ATTENTION DYNA AND HAFLER OWNERS

We build new circuits Into most Dyna and Hafler units. We transform Dyna ST-80, ST-120, ST-150, ST-300, ST-400, ST-416, SCA-50, and SCA-800 amplifiers Into modern POWER MOS-FET amps with new PC cards, precision parts, and low inductance power supplles. We install live new PC cards in Hafler DH-200 and DH-220 amplifiers with ground plane output networks for much improved transient performance. We Install new circuits in DH-101, PAT-5, PAT-4, and PAS-3X preamplifiers with exact RIAA equalization. matched precision parts, precision controls, and complete freedom from transient and digital overload. Audiogram said we make the world's best tuner in the FM-5 chassis. Our \$99 phono cartridge has a satisfaction guarantee or your money back. Call or write for free catalog and sample copy of our monthly newsletter, Audio Basics. We ship worldwide and have new 120 and 240 volt equipment available.

JENSENS STEREO SHOP 2202 RIVER HILLS DRIVE BURNSVILLE, MINN. 55337, (612) 890-3517

CLASSIFIED ADS

AMPS/PREAMPS

AUDIONICS CC-3, A NEW STANDARD

We have in stock the SUPERB Audionics CC-3 for Immediate delivery, S749.00 FREE SHIPPING to all fifty states, PR and APO FPO. WORLDWIDE EXPORTING. Visa and MasterCard. OXFORD AUDIO CONSULTANTS, INC., Box 145, Oxford, OH 45056-0145, 513-523-3333, TLX427791.

AUDIO PERFECTION IN MINNEAPOLIS presents Counterpoint. Hear what music sounds like without Solid State devices. (612) 866-0083. AD

AUDIO RESEARCH SP10 PREAMPLIFIER, NEW, PER-FECT, \$2500. BES amp \$500: FM Acoustics 300A, 800A power amps, FM 212A headamp. (415) 526-5736 eves, weekends

AUDIO RESEARCH SP-6B PREAMP and MCP-2 headamp - perfect condition - \$850 each or \$1600 both - call 901-767-2990 days - 901-323-5566 evenings.

BEARD TUBE AMPLIFIERS AND PREAMPLIFIERS: For the sound connoisseur. For dealer list, contact IAI, 723 Bound Brook Road, Dunellen, NJ 08812 or call 201-968-8771.

BEARD TUBE ELECTRONICS AT PERSONALIZED AUDIO IN NEW JERSEY. Call 201-752-3883.

BRB SYSTEMS - MODEL 1A MOVING COIL CAR-TRIDGE HEAD AMPS, 2 Gains, 2 Input Imp., NEW 555 ea.: MODEL 200 Power Amps \$395; P.O. Box 391202, Mt. View, CA. 94039

ARC SP-8 MINT, \$1100; Wanted McIntosh. MA 6100. (913) 749-0133.

Superphon

The Revelation Basic[®]

This preamplifier is available factory direct for just \$399.00 call, write, or ask your dealer for more information. Dealers welcome too!

Phone: 503/345-4226

1840 W. 11TH . EUGENE, OR 97402





If your turntable has:

- 1. A wood subchassis
- 2. A thin metal subchassis
- 3. A platter that rings
- 4. A toy motor

It's time to experience the quality of sound, design, and components in the HW-19. Call: (212) 738-3269 or write:

V.P.I. Ind. Inc. P.O. Box 159 Ozone Park, N.Y. 11417 GREENFIELD EQUIPMENT Audio components and systems dedicated to the presentation of the art form, THE MUSIC.

 Accuphase
 Adcom
 Arlston
 Audio Interface
 Beveridge
 Berning
 Classe Audio
 Classe Audio

Call or write for information - Complete shipping and export facilities available - Auditions by appointment

7805 Greenfield Street
River Forest, Illinois 60305
(312) 771-4660



You've been reading a lot about the superiority of tube amplification lately. Isn't it time you checked into it? The unique design of the Counterpoint SA-3 Preamplifier offers the sonic verity of tubes in a gorgeous slimline chassis. You owe it to yourself to audition the Counterpoint SA-3 and our other fine products at your dealer.

COUNTERPOINT (619) 453-9090 P.O. Box 12294, La Jolla, CA 92037

HOUSTON Comes of Age

The nation's fourth-largest city proudly welcomes a truly distinctive audio dealer:



CLASSIFIED ADS

AMPS/PREAMPS

FM ACOUSTICS from Switzerland—the world's best amplification—elegant, musical, lasting. Audio Connection in NJ 201 239 1799 AD

HAFLER IN THE SOUTH!

In stock, the superb Hafler pre-amps, amplifiers, tuner and equalizer. Immediate, FREE shipping. Also Acoustat, Adcom, Audire, Carver, Conrad-Johnson, Fried, Klipsch, Mirage, Nakamichi. PS, Proton, SAE, Talisman, Thorens, Vandersteen, digital discs and players. READ BROTHERS STEREO, 593 King Street, Charleston, South Carolina 29403. (803) 723-7276. AD

LEVINSON ML-1. Mint cab. cards, updates. (212) 881-2455 evenings.

McINTOSH MC30 tube amps. \$360(pr). MA 6100 Integrated Amp. \$395. MC 2505 Amp. \$450.ARC SP3A-1 Preamp. \$450. Marantz 8 tube power-amp. \$450. (3) Dynac Pas 3 \$95 ea. (505) 393-3923, 392-8448 (Rick)

MUSICAL CONCEPTS NEW PRODUCTS: TP-200 (7 amp toroid power transformer) replaces standard 4 amp transformer of the Hafler DH-200 and DH-220, LIPS (described elsewhere in this issue), MC-1 preamp board (replaces PC board of the Hafler DH-101, others) dual mono preamps on a single board with LIPS circuit, Write for our brochure/ review packet on all of our products. Musical Concepts, 1060 Fith Plaza, Florissant, MO 63031, 314-831-1822

MUSIC REFERENCE RM-4A MC Pre-preamp, Mint, new RAM Super-A tubes, \$295, 517-835-4148 after 5PM EST.

OUR HAFLERS HAVE LIPS

LIPS, our low impedance power supply, produces striking improvements in control, imaging, and tonal balance when used to replace the regulators of the Hafter DH-101, 110 and 100. The sound is far superior to dual mono designs using average regulators. LIPS is a small PCB. A boltin replacement for the Hafter DH-101 and other preamps requiring \pm 12V to \pm 24V. Our Hafters have LIPS and they sound like it! Musical Concepts, 1060 Fifth Plaza, Flors-

CLASSIFIED ADS

AMPS/PREAMPS

OTL AMPLIFIER

For those who appreciate the subtley of tube amplifiers the logic is obvious-by removing the output transformer you are removing the major obstacle to the full potential of the output tube. For a complete technical comparison between transformer coupled and OTL amplifiers' send for our 100 page book UNDERSTANDING TUBE ELECTRONICS. NEW YORK AUDIO LABORATORIES, 33 N. Riverside Ave. N.Y. 10520 \$3 domestic, \$5 foreign.

PS AUDIO'S INCREDIBLE PSIV CHALLENGES any preamplifier. Audio Nexus, NJ. (201) 464-8238, (201) 730-2409. AD

THE SOUND OF SILENCE

Music consists of both sound and silence. The spaces in music are as important as the peaks. Our new circuit designs (now in all RGR products) clean up the residual time smear which otherwise blurs these spaces. This improvement results in astonishing dynamic contrasts from all recordings—78's to CD'sI ROCK, POP, JAZZ, and CLAS-SICAL all benefit from improved dynamic accuracy. Additionally, background noise from analog sources is reduced. For a brochure on RGR System Technology, call or write Robert Grodinsky Research, 6440 N. Ridgeway Ave., Lincolnwood, IL 60645, 312-673-9320.

LOUDSPEAKER S

A&S OFFERS THE WIDEST SELECTION OF HIGH-END SPEAKER KITS AND DRIVERS FROM THE WORLD'S FINEST MANUFACTURERS, INCLUDING FRIED, DYN-AUDIO, AUDAX, FALCON-ACOUSTICS, SEAS AND PEERLESS. WE CARRY RAW DRIVERS ALSO FROM DALESFORD/CAMBRIDGE, JORDAN, PHILIPS, JVC, MOREL, SIARE AND PINFOLD. CUSTOM AUTO SPEAK-ER SYSTEMS ARE ALSO AVAILABLE. FREE CATALOG, A&S SPEAKERS, BOX 7462A, DENVER, CO. 80207. (303) 399-8609. AD

ATTENTION SPEAKER BUILDERS—APPLE COM-PUTER PROGRAM FOR SPEAKER SYSTEM DE-SIGN Menu driven program allows the design of Vented Enclosures, Sealed Enclosures, Passive Radiator Systems, 6·12/18/24 dB/Octave Crossovers with Impedance Correction Circuitry. A unique "Utilities" program does many miscellaneous design functions. System design includes complete graphic presentation of response plots. Supplied with extensive documentation and a 5½ inch diskette. Send Check or Money Order for 539.95 plus \$3.00 shipping and handling— COD Orders CASH Only—California Residents add S2.60 Sales Tax

P.O. Box 3421 Northridge, California 91323

LOUDSPEAKERS

BUYING SPEAKERS IN PITTSBURGH? Fourier 6's will exceed your expectations of openness, neutrality and overall sophistication for \$500/pr. BETTER SOUND CON-CEPTS, 400 South Cralg St., Pittsburgh, PA 15213 412-687-3737. AD

DAVID RERNING & SPICA at Sound Concepts. The new Berning EA-2100 amplifier & Spica TC-50's in stock. Call (319) 395-0095 or (319) 396-2628 eves.

ELECTRO-VOICE AUTHORIZED DEALER-Speaker components stocked. CD35 speakers. EV/Tapco mixers, equalizers, electronic bl-amp crossovers, reverb. Professional microphones. Low prices. Call Rick Marder at (201) 561-8123 AD

FOR SALE-ACOUSTAT SPEAKERS "MODEL TWO" ON CUSTOM CASTERS \$800. CALL 919-847-6670.

FRIED LOUDSPEAKERS IN NJ: AUDIO NEXUS has them all (201) 464-8238, (201) 730-2409. AD

FRIED SPEAKERS & KITS

State-of-the-art sound. Try our prices! Free shipping. Also Nakamlchi, Hatler, Carver, Mitsubishi, Adcom, digital discs and players. READ BROTHERS STEREO, 593 King Street, Charleston, South Carolina 29403. (803) 723-7276. AD

HILL PLASMATRONICS \$3800, Pyramid Metronone III's \$1250, MGA 72" TV \$2000. David King, 2602 Atlantic St., Winston-Salem, NC 27107, (919) 788-8870

JANIS WOOFERS & INTERPHASE CROSSOVER/AMP The Jan's bass systems are the finest universal subwoofer systems available. FREE SHIPPING IN US AND PR. Visa and MC. WORLDWIDE EXPORTING. OXFORD AUDIO CONSULTANTS, INC., Box 145, Oxford, OH 45056-0145. 513-523-3333, TLX427791. AD

J. B. L. SPEAKERS AND COMPONENTS used - bought, sold, and traded 1-313-229-5191 eves. aft. 7 EST

JSE MODEL-1 INFINITE SLOPE LOUDSPEAKER!! UN-PRECEDENTED rave reviews (Sensible Sound)! Now being enthusiastically demonstrated at Audio Nexus, New Jersey's high-end Mecca. Experience this new reference standard at \$899/pair. (201) 464-8238, (201) 730-2409. AD

KEF 105.2 SPRS; 2 PR BAFFLES, LIKE NEW. 215-567-4626. EVES.



CLASSIFIED ADS

LOUDSPEAKERS

ORPHEUS MODEL 8 LOUDSPEAKER-At \$1150/pair, if is setting the competition on its earl Find out why! AUDIO ADVOCATE, Short Hills, NJ (201) 467-8988. AD

POINT SOURCE RIBBON LOUDSPEAKERS: NOW AVAILABLE FROM MELOS AUDIO. Ribbon midrange, "P.E.T." tweeter, dynamic woofer. 25Hz to 25 kHz, less than \$2000. "POINT ONE" SYSTEM by Melos Audio, 723 Bound Brook Road, Dunellen, NJ 08812, or call 201-968-8771. AD

PROAC TABLETTE SPEAKER IS RATED STATE OF The Art by Absolute Sound Magazine and yet retails for only \$550 pr! Hear them at these fine dealers DALLAS TEX OMANI SOLIND

	UALLAD, TEA.
POWER BASE	FT. WORTH, TEX.
WILSON AUDIO	TUCSON, ARIZ.
STEREO UNLIMITED	SAN DIEGO, CAL.
PAUL SEYDOR AUDIO	LOS ANGELES, CAL.
SHELLEY'S STEREO	LOS ANGELES, CAL.
BRADFORDS HI FI	EUGENE, ORE.
NEW! PROAC DOUBLETTE AN	ID STUDIO 2 MONITORS!


RECORD CLEANING PERFECTED

Cheap record brushes static guns, and ointments leave damaging garbage in your record grooves! Nitty Gritty leaves only a purified record and will save your precious record collection. In the long run it will save you \$ as well.

Six affordable models to choose from, starting at \$239.

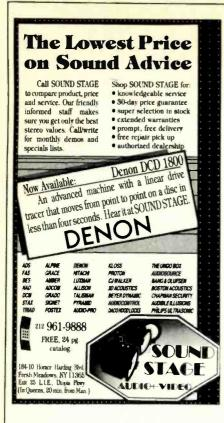


Willie Nelson, **Issac Stern** and 50.000 music lovers have something in common.



They own Magneplanar® speakers.





THE BEST PREAMP IN THE WORLD WHO SHOULD YOU BELIEVE?

Read how HP rates the nine top tube and solid state preamps in the spring issue of The Absolute Sound. The test includes, in ascending order of cost, the Sid Smith modification of the Marantz Model 7, the Perreaux SM-2, the Nova Electroacoustics CPA-100, the Electrocompaniet Pre-1, the Spectral DMC-10/Gamma, the Conrad-Johnson Premier Three, the Audio Research SP-10, the Dennesen JC-80, and the Levinson ML-6a.

Also in the spring issue:

The current estate of Laserdisc technology; the revolutionary Berning Amp and the startling Celestion SL-600's; the Souther Arm and how to get the best from it. The Music includes an interview with Rough Trade's Carol Pope (HP conducting); the best of the Mercury Living Presence discs; the latest from Sheffield and Reference Recordings; and the Lyritas, heir to the Mercurv tradition

the abso!ute sound®

ORDER TODAY AND FIND OUT MORE ABOUT HOW THEY ACTUALLY SOUND. The Absolute Sound is the magazine that reports authoritatively on the High End of audio.

If you would like to sample a single issue, send us \$7.50. A years subscription costs \$20 US, \$22 Canada, \$35 Overseas.

NAME ADDRESS

CITY ST. 71P Please send a check or U.S. money order with return address to: The Absolute Sound P.O. Box L Sea Cliff, N.Y. 11579 Visa and Mastercard Accepted, or Call (516) 671-6342 10am - 5pm EST. Ask for Eden.

CLASSIFIED ADS

LOUDSPEAKERS

QUAD 63 OWNERS. Get the best from your sound investment with our simple to install capacitor kit. You'll hear Improved focus and Imaging, better clarity, more inner detail. We guarantee it! THE MOD SQUAD, 542 Coast Highway 101, Leucadia CA 92024 (619) 436-7666

QUAD 63, \$1995; ALPHA-1 CARTRIDGE (NEW) \$350; (216) 752-1100 AFTER 6PM OR (216) 444-8138 DURING DAY

SPEAKER KITS AND SPEAKER CABINETS. Constant voltage crossovers and heavy guage air core coils. Will manufacture custom design cabinets to your specifications. Let us quote "free" on quantities of 10 or more. Send \$3.00 for our 1984 speaker kit catalog. AUDIO DESIGN PROD-UCTS, P.O. Box 2166, Knoxville, TN 37901

SPENDOR SP1-JUST SPLENDID!

Imagine a Spendor BC1 with Increased power handling. tighter bass, improved translent response but still modestly priced. You have just imagined a Spendor SP1. Teak \$875, walnut \$900, caster stands \$90. FREE SHIPPING in US and PR. WORLDWIDE EXPORTING. Visa and Master-Card. OXFORD AUDIO CONSULTANTS, INC., Box 145, Oxford, OH 45056-0145, 513-523-3333, TLX427791. AD

SPICA TC-50 SPEAKERS available at OPUS ONE, 400 Smithfield Street, Pittsburgh, PA 15222, 412-391-3800. Let Opus send you a pair. Free UPS within the 48 states with a pre-paid order. AD

VANDERSTEEN 2C-DIMENSIONAL PURITY

With recent improvements in driver technology, this classic is even more analytical and revealing! IN STOCK at \$1125.00. Stands extra. FREE SHIPPING to all fifty states. PR and APO/FPO. WORLDWIDE EXPORTING. Visa and MasterCard. OXFORD AUDIO CONSULTANTS, INC., Box 145, Oxford, OH 45056-0145, 513-523-3333, TLX427791. AD

TURNTABLES

ACOUSTAT 2+2 OWNERS the "ACOUSTAT MOD" eliminates mldrange and hi-end colorations for state-of-theart sound. \$295/pr. No risk, 30 day trial. For info send SASE to John Koval, Linear Acoustics Labs, 11521 Cielo Pl., Santa Ana, CA 92705, 714-838-6555.

GOLDMUND STUDIETTO-the #1 turntable w/arm for less than \$2000. A sine-qua-non for the advanced audio-phile. In NJ at Audio Connection 201 239 1799 AD AD



CLASSIFIED ADS

TURNTABLES

MERRILL MODIFIED AR TURNTABLES. \$150. Includes new replacement subchassis, stainless steel spindle. UN-DERGROUND SOUND, 2125 Central Ave., Memphis, TN 38104. (901) 272-1275.

MERRILL TURNTABLE

Features: Beautiful hand-crafted solid oak base. Seven layer, lead-lined laminated plinth. A unique and sophisticated, three-point Constant Resonance Suspension System. A subchassis designed to absorb tonearm release energy. Tunable with arms weighing 7 oz. to 2 lbs. Twenty-four pole synchronous motor with anti-magnetic motor pod. Two-piece high inertia aluminum platter with a unique lead damping ring. Comes with soft vinyl dust cover. Coming soonoptional, revolutionary, outer periphery record clamp. Price: \$600. For more information contact UNDER-GROUND SOUND, 2125 Central Ave., Memphis, TN 38104. (901) 272-1275.

ORACLE DELPHI OWNERS. You won't get the best sound from your turntable without our beefier, low ripple power supply. Improved imaging, dynamic range and Instrument timbre guaranteed! THE MOD SQUAD, 542 Coast Highway 101, Leucadia CA 92024 (619) 436-7666.

ORACLE DELPHI REGULATED POWER SUPPLY, 27V. 2A. New. Money-back guarantee, \$75/ppd R. John, Rt. 1, Fincastle, VA 24090 703-992-3040.

PINK TRIANGLE TURNTABLES: Clearly superior. For dealer list, contact IAI, 723 Bound Brook Road, Dunellen, NJ 08812, or call 201-968-8771

PINK TRIANGLE TURNTABLES AT PERSONAL-IZED AUDIO IN NEW JERSEY. Call 201-752-3883 AD

REVOX B790 TURNTABLE WITH B&O MMC-2 cartridge; mint condition \$550 or best offer, Call Bob (201) 247-4072

MULTI COMPONENTS

AAAMAZING AUDIO - High end equipment for sale, Au-dionics T.T. \$500. Oracle TT w/Grace arm \$800, Berning TF-10 \$910, Bedini 45/45 \$450, Audio Pro Sub woofer \$550, Celestion speakers \$500/pr. or B. O. Call Eddie; 904-733-2756 or 904-241-0544

AUDIOPHILE BARGAINS, all mint Berning TF-10H \$1395. Goetz GMS-1 \$1195., Nakamichi 700 ZXL \$1495.00, Ora-cle Alexandria \$695, Sonographe SG-3SP \$395, Spectrum 208A \$245., Spica TC-50 \$360. Jeff (313) 478-0857

AUDIO RESEARCH SP6A PREAMP-\$550; Infinity 4-5 Reference Speakers-\$1,700 or best offer. (308) 237-7993

THE NOVA CPA-100

The world's finest all JFET solid-state preamp. Dealer inquiries invited. Contact:

NOVA ELECTRO ACOUST 488. LOS ANGELES CA

90025 (213) 477-749



MULTI COMPONENTS

AUDIO EQUIPMENT NEW AND USED, AUDIO RE-SEARCH SP4, SP5, SP6, D100, D120; AUDIONICS PZ3 Poweramp, ET1 Headamp-\$100., AMBER Series 70 Preamp and Amp-\$600-Save \$500; CROWN SL1 Preamplifier, PL1 Poweramp—\$550/pr.: DAHLQUIST DQ10 Speakers—\$550; MITSUBISHI micro Preamp, Amp, Tuner-\$450; RH LABS Subwooter-\$299; TANDBERG TCD3004 CassetteDeck; TCA3002 Preampilitier; TPA3003 Amplifier, TD20A; THORENS TD160BMKII, LINN LVV-\$229: VANDERSTEEN 2C Loudspeakers with Stands-AD \$798; Call Terry #402-391-3842

DEEP SIX SYSTEM

Turntable:	Linn Sondek Lp-12
Cartridge:	Talisman S
Tonearm::	Linn Basik LV-X
Tuner:	Adcom GFT1-A
Preamp:	Acoustat TNP
Amplifler:	Acoustat TNT-200
Speakers:	Acoustat 2+2
SOUN	ID BY SINGER
	227 Lexington Avenue
	New York, NY 10016
	(212) 683-0925

ENTER DESERT WAIL. Best service, excellent prices. Intelligent selection of accurate translators, because only music matters. Please write for Information package. 535 Cordova road #429 Santa Fe, NM 87501 AD

CLASSIFIED ADS

MULTI COMPONENTS

GOLDMUND T3 \$1595. Koetsu Onyx Gold \$750, Electrocompaniet Mono Ampliwires \$1750/pr, Kelth Monks record cleaning machine \$995, (405) 341-7980.

JBL PARAGON \$6500, Revox A-77, McIntosh C-32 & 2125. Sony television 2648-R. All excellent. Trades possible. 1-207-946-7079

LINN NAIM BUDGET SYSTEM

We are pleased to offer a complete Linn Naim System (LP12, Basik LV-X with cartridge, Naim NAIT, Kan's with stands and 8 meters of Naim cable) for only \$1986. Hear this system and other Linn Nalm systems in our single speaker demonstration room. FREE SHIPPING to all fifty states, PR and APO/FPO. WORLDWIDE EXPORTING Visa and MasterCard. OXFORD AUDIO CONSULTANTS, INC., Box 145, Oxford, OH 45056-0145, 513-523-3333, AD TLX427791.

MORE WITH FOUR SYSTEM (UNDER \$4300)

Turntable: Tonearm Cartridge: Tuner: Preamo Amplifier Speakers:

Linn Sondek Lp-12 Linn Basik LV-X Audioquest 404 Adcom GFT1-A Counterpoint SA-7 Robertson 2140 **Fuselier 3.3** SOUND BY SINGER 227 Lexington Avenue

AD

New York, NY 10016 (212) 683-0925

THE MOST RESPECTED AUDIO DEALERSHIP

AD



During the past five years, GALA SOUND has become among the most highly regarded audio dealers in the United States-according to many of the world's pre-eminent musicians and audio engineers.

Located in Rochester, New York and established by pianist James Gala, GALA SOUND sells musically accurate and correctly engineered audio components.

In addition to meeting the needs of audiophiles throughout the country, major recording companies, musical institutions, and philharmonic orchestras interested in achieving the highest level of reproduction of music rely on GALA SOUND for their audio equipment needs.

We fly our customers round trip—at our expense—from anywhere in the continental U.S. to our store for the selection and purchase of a stereo system of \$6,000 or more. Or, if it's more convenient, we will ship you the audio components of your choice the day you order.

Phone (716) 461-3000 today, and ask for Mr. Gala. If music is important in your life you deserve a stereo system from GALA SOUND.

MARK LEVINSON . THRESHOLD . KEF . B & W . QUAD ACOUSTAT •MAGNEPLANAR • ORACLE • McINTOSH NAKAMICHI • BANG & OLUFSEN • LUXMAN • NAD THORENS • BRYSTON • POLK • KYOCERA • GRACE



CLASSIFIED ADS

MULTI COMPONENTS

MAGNEPAN SMG \$200. Audio-Technica ATH-8 (Signet TK33) electrostatic headphones \$90. Sony Walkman WM-7 plus accessories \$50. All Mint. Mark Zenon, 2301 S. Jefferson Davis Hwy., Apt. 1231, Arlington, VA 22202. (703) 521-0836 evenings.

PRESS COMMENT **ON VMPS**

On the VMPS Super Tower Ila/R:

"To my own ears the sound was extraordinary - smooth, utterly clean and transparent (as though you were right there in the record groove getting the sound direct), completely free of distortion, fuzz, hash and break-up, and the closest I've ever come to feeling I had a fairly reasonable facsimile of the concert hall." Leon Yorburg in the Audiophile Society Minutes, Jul-Sep 83'

On the VMPS Widerange Ribbon:

"The sound from these speakers is big. Depth and width are outstanding, bass impact is phenomenal. Midrange and highs like all ribbons are clean and clear with incredible subtle detail. Dynamic range and transient response are excellent. At its best, the sound is awesome, especially in big orchestras, classical or rock works. Hy Kashalsky in the Audiophile Society Minutes, Jul-Sep 83.

"A VMPS demonstration of the famous DAFOS drum whack, with (John Curl's) Vendetta Research electronics on the front and (John Iverson's) Eagle 7a as the power amp, left no doubt as to the most powerful, well controlled deep bass we'd ever heard.

J. Peter Moncrieff in IAR Hotline 31

VMPS manufactures the lowest distortion, widest bandwidth speaker systems ever made for home listening. Hear the complete line, including the MiniTower II (\$309ea kit. \$439ea assem), Tower II (\$419ea kit, \$599ea assem), Super Tower/R (\$679ea kit, \$969ea assem), Super Tower IIa/R (\$999-1199ea kit, \$1499-1699ea assem), the new Subwoofer (\$250ea kit, \$375ea assem), and the fabulous Widerange Ribbon (four pieces plus electronic crossover, \$5995 in the standard version, \$7500 in the Special Edition with Randall Research internal wiring and 27-element Wondercap™ crossovers) at the dealers, listed below, or write for brochures and test reports. Kits supplied with fully assembled cabinets and all prices include free shipping in USA.

VMPS AUDIO PRODUCTS

div Itone Audio 1016 Contra Costa Dr., El Cerrito, CA 94530 (415)526-7084

Hear VMPS at: The Listening Studio, Boston; Cuomo's, Salem NH; Mike Hilliard, Shreveport La; Audio Labs, Des Moines Io: Efficient Stereo, Torrance Ca; Woodland Stereo. Woodland Hills Ca; The Long Ear, Big Bear Lake Ca; Sounds Unique, San Jose Ca; A-Vidd Electronics, Long Beach Ca; Itone Audio, El Cerrito Ca; Leisure Electronics. Chuqiak Ak; Arthur Morgan (rep) Altamonte Springs Fl.

'Membership and subscriptions \$25/yr c/o The Audiophile Society, P O Box 312, Mamaroneck NY 10543



TUBE EQUIPMENT

TUBE SPECIALS! Premium quality Tungsgram 12AX7, \$2.99 each; Amperex (British) EL34/6CA7 (tail slender style), \$19.95/matched pair. Complete kits: Dyna Mk4 40W mono power amp, \$199.00; Dyna PAS-3X stereo preamp, \$149.00. FREE BARGAIN CATALOG. SCC, Box 551(AM), Dublin, OH 43017. (617) 889-2117. VISA/MC/COD.

TUBES VS. TRANSISTORS

Why do tubes sound different than transistors? What is the sonic difference of cascade and cascode preamp circuits? Why do tube regulators sound different than transistor regulators? What is the difference between a transformer coupled and OTL tube amplifier? Why are tubes superior voltage amplifiers? What is the honest way to measure the performance of amplifiers? The answers to these questions and much more will be found in our 100 page book UN-DERSTANDING TUBE ELECTRONICS, which includes a complete review of all NEW YORK AUDIO LABS products. Send S3 domestic S5 foreign to 33 N. Riverside Ave, Croton-on-Hudson, N.Y. 10520

WHOEVER SAID THAT TUBE ELECTRONICS had to be ugly or unreliable hasn't seen Counterpoint! The Audio Doctor, Buffalo, MO. (417) 345-7245 AD

PARTS/ACCESSORIES

DB SYSTEMS OFFERS PRECISION ELECTRONICS AND AUDIOPHILE ACCESSORIES. Five year warranty. Write for our complete product list. DB SYSTEMS, Main Street, Rindge, NH 03461 (603) 899-5121.

ELECTRONIC CROSSOVERS: 6, 12, 18dB/octave. Kits from \$106.50. Transient-Perfect Crossover. \$175. Free folder. ACE AUDIO CO., 532-5th St., E. Northport, NY 11731-2399. (516) 757-8990.

FINALLY! RANDALL RESEARCH speaker

wire and Interconnect cables improve your system as dramatically as significantly upgrading your cartrldge or pre-amp. ACCURATE AUDIO, 1207 N. Coast Hwy., Laguna Beach, CA 32651. (714) 494-2030

GAP ZAPPER PURE VIRGIN SPRAY CLEANER. HEAD AND DRIVE SYSTEM PARTICLE REMOVER FOR ALL MAGNETIC RECORDERS. MANUFACTURED TO NASA SPECIFICATIONS. MAXIMIZES SIGNAL TO NOISE, RESOLUTION, MACHINE AND TAPE LIFE. 1602 CAN WITH GAP ZAPPER EXTENSION NOZZLE 29.95. MAIL ORDERS TO A.J. COMPLIA COMPANY, 890 HILL-CREST BOULEVARD, HOFFMAN ESTATES, ILLINOIS 60195, 312-884-6069.

GOLD PLATED CONNECTORS—AUDIOPHILE QUALI-TY. Ten types available. For complete information write: DB SYSTEMS, Maln Street, Rindge, NH 03461 (603) 899-5121. Enclose \$1.00 for color photograph.

GRUV-GLIDE IMPROVES RECORD FIDELITY. Hear the difference. Simple application. One time treatment. Increases record life. Removes static. Kit treats 200 records. \$21.95, GRUV-GLIDE, Box 19003, Las Vegas. NV 89132-0003.

LOW DCR AIR CORE INDUCTORS ARE OUR ONLY PRODUCT! Wide selection of coils wound with twelve and sixteen gauge wire! Custom orders welcome! Lowest prices! Rush C.O.D. orders accommodated! Free Information! Wilsonics. 2111.M 30th street, Suite 1138, Boulder, Colorado 80301, (303) 449-2394

MERRILL LEAD COATING. This process which acts as a molecular isolation barrier, is now available for application to almost any turntable platter. Contact: UNDERGROUND SOUND, 2125 Central Ave., Memphls, TN 38104. (901) 272-1275 Price: \$20.00.



CLASSIFIED ADS

PARTS/ACCESSORIES

SUBSONIC FILTERS, 18 or 24dB/octave (from \$98.50) remove unwanted noise/thumps from passband. Free flyer wiraviews. ACE AUDIO CO., #532-5th St., East Northport, NY 11731-2399. (516) 757-8990.

TIPTOES: The Perfect Platforms for High Quality Components. Put your system on our 'TOES and we guarantee you'll hear more clarity, better resolution, greater dyanamic range. THE MOD SOUAD, 542 Coast Highway 101, Leucadia CA 92024 (619) 436-7666.

CD PLAYERS

COMPACT DIGITAL DISCS AND PLAYERS! In stock! Many titles. Fast, FREE shipping. Also: Mitsublsh!, KIlpsch, Nakamichl, more (see our Hafler ad.) READ BROTHERS STEREO 593 King Street, Charleston, South Carolina 29403. (803) 723-7276. AD

SONY COMPACT DISC PLAYER CDP-200 with 6 discs, \$490 new. Denon DL-301 cartridge, \$85. (614) 267-0456 evenings.

AUTO SOUND

FOSGATE SUPER QUAL, AUTO-FI. Punch 40 \$125. RX1 DBX 100 watt \$370, PR235 \$160. MANY OTHERS ALL AT DEALER COST. Visa, MC, AMX, ok. Soundpro 2146 E. 116th, Carmel, IN 46032.

BLANK TAPE

AMPEX PROFESSIONAL SERIES AUDIO TAPE SALE High quality open reel 1800' or 2400' on 7" reels, used once. Case of 40, \$45.00. $10^{1/2}$ " × 3600' and cassettes available. Master Card/Visa. Valtech Electronics, Box 6-A, Richboro, PA 18954 (215) 322-4866.

3857 birch street, #610

C audioquest

The AudioQuest stable of products includes the famous AQ series of moving coll cartridges with hollow sapphire cantilevers. The AQ404, AQ606 and AQ808 are high output models designed to feed a normal phono input. The AQ505, AQ707 and AQ909 are low output models requiring an extra gain stage. The new AQ1.1 is a medium output model designed for the new generation of "high gain" preamps. We also make the remarkably inexpensive GroovDancer MC+ high output moving coil and the GroovDancer IM+ induced magnet cartridge. The AQ Shadow tonearm along with the AQ 317/LW and AQ 407/LW all come with LiveWire headshell leads and a LiveWire tonearm cable. Whether you are spending \$325, \$575 or \$825 these arms will let you hear what your cartridge is supposed to sound like instead of the harshness and resonance-induced mistracking so common in other arms. Don't forget the superb LiveWire interconnecting and speaker cables, the only good looking sound paneling, AudioQuiet One and Two, the AQ record brush and AQ stylus cleaner. The latest AQ product is an extremely effective record mat which supports and damps for the least colored sound possible.

AT AUDIOQUEST WE TALK MERIT - NOT MARKETING!

newport beach, california 92660

714 / 720-1995

Japair

The superb SPICA TC-50

MONITOR-S Speaker Stand.

Clamp . Satin Black Finish

clamp is made for

\$50 + \$3.50 pph. No C.O.D.s

And sorry, Big Guy, speakers are not included

SIMPLY ...

THE WORLD'S ONLY PURELY MECHANICAL LINEAR ARM.

429 A York Street, Canton, Massachusetts 02021

(617) 828-5050

173 Wilson Rd Columbus Ohio 43204 Telephone (614)279-4437

mini speakers

up to 20 lbs.

check or M.O. for

ARCICI. INC.

THE SOUTHER SLA-3

At your dealer or send

 Steel and Lead construction for superior decoupling •INFINITE ADJUSTABILITY of height (to

30 "] and tilt (0º-15°) for precise

stereo imaging . Positive Security

Also MONITOR: Same

as MONITOR-S except

sounds glorious on the







Twenty years of research and six years of development to bring you the first wholly new technology in loudspeaker systems in fifty years.

SEE US AT CES CONRAD HILTON PD9 BENNETT JOUND CORPORATION P.O. BOX 565 - RESEDA, CA 91335 - (818) 345-1608

CLASSIFIED ADS

BLANK TAPE

MAGNETIC MEDIA CASSETTE TAPES CD-Cobalt C-90 \$1.40 plus 10% for shipping and handling. RMS Audio Products 4751 Bonair #6 Salt Lake City, Utah 84117 801 277-7007

REEL TO REEL TAPES-Mostly Ampex, used once, unboxed, 1800¹, 50 reels-\$48.00, sample reel \$2.00. Prices include shipping. COD orders accepted. Paragon Sales, Inc. POB 2022, Joliet, IL 60434 (815) 752-9212.

SURPLUS AMPEX 671 SCOTCH 24 00' box of 62, \$56 SCOTCH 3600' box of 30, 75, COD or check, CK Ltd., P.O. Box 527, Cottondale, Florida 32431

New Yorkers, Announcing The RAND OPENING URICO SO

AUDIO RESEARCH CELESTION CITATION CLASSÉ AUDIO DENNESEN DISCRETE TECHNOLOGY **DUNTECH PCL-3 EMINENT TECHNOLOGY** ENERGY FUTTERMAN **GRADO SIGNATURE**

HARMAN KARDON **JENSEN VIDEO KYOCERA NEW YORK AUDIO LABS** NOVA PINK TRIANGLE SAO WIN LABS SOUND LABS **SYSTEMDEK** THORENS VSP LABS

Personalized Service In-Home Installation Convenient Location In Midtown Manhattan



CLASSIFIED ADS

BLANK TAPE

1-800-245-6000 TAPE WORLD	
TDK: MAR-90	6.29
TDK: MA-90	4.29
TDK: SAX-90	2.99
TDK: ADX-90	2.59
TDK: SA-90	2.09
TDK: SA-60	1.89
TDK: AD-90	1.89
TDK: AD-60	1.49
TDK: D-90	1.19
TDK: D-60	1.05
MAXELL, TDK: T-120, L-750 HI-Grade	8.79
MAXELL, TDK: T-120, L-750	6.79
MAXELL: XLI or IIS-90	2.99
MAXELL: UDXL I or II-90	2.29
MAXELL: UDXL I or 11-60	2.19
MAXELL: UD-90	1.99
MAXELL: LN-90	1.29
MAXELL: XL I 35-90B	6.49
MAXELL: UD35-90	4,99
SONY: UCXS-90	2.49
WE WILL BEAT ANY COMPETITORS PRIC	CE OF
THE TOTAL ORDER IN THIS BOOK by 1%	\$3.75
Shipping any size order in US. VISA, MC ne	o extra
charge. COD add \$1.65. Minimum COD order \$	\$40.00.
PA add Sales Tax. All orders shipped within 48	hours.
M-F, 8:30-5:00	
323 Brown Ave., Box 361, Butler, PA 160	01

412-283-8621

PRERECORDED TAPE

LIVE OPERA ON REEL, CASSETTE, DISC. INCREDIBLE SELECTION SINCE 1930'S. FREE CATALOGUE, LIVE OPERA, BOX 3141 STEINWAY STATION, L.I.C. N.Y 11103

OPEN REEL TAPES from studio masters, Catalogue \$1.00. Barclay-Crocker, 313 A Mill Street, Poughkeepsie NY 12601

OPERA COLLECTION ON STEREO OPEN REELS 21 complete operas by Bizet, Deliebes, Mozart, Puccini, Rossini, Verdi, and other composers. Sold only as complete collection. None ever played more than twice. More than half never played. Six still sealed in original boxes. Complete description available. Fosbury 305-753-3613.

COMPACT DISCS



The first compact disc dealer in North America (see Billboard cover story 3/12/83), and still the best. We have inventory! Nearly 1200 titles in stock, or readily available. Fair prices. Same day shipping. Our stock changes dally: phone orders a must. Capitol Record Shop

7 Capitol Ave., Hartford, CT 06106 203-278-6530

Excerpts from LAR:

The Rock offers you a dramatic dose of something you've never and from any other turntable before. That something is nothing. Silence.

That something is nothing. Silvers. To have a record played on the book hat -to have a record played on the book main standard addency isologicably nearly background. In from the grander and severing of modulation distortion. -to hear small more individuality, and exhibits and the severing of modulation distortion. -to dear small moduli recalls of the severing instead of each between the multit translate taking that hefter us of all these sonic sepects. -to discover how such distort. distortion free, and trans-ing the severing the sector of the second severing instead of each the second second severing the second severing instead of each the second second second severing instead of each the second second second severing the second of the second second second second second second second instead of each the second second second second second instead of each second second second second second second instead of each second second second second second instead of each second second second second second second instead of each second second second second second second instead of each second second second second second instead of each second secon

you can afford The Rock, we strongly recommend that you ta listen. You'll hear immediately the silence that you've weard before. And the music that you've never heard before clear, and individual. g 1983 J. Peter Monorieff

The Rock sells for \$1600., and is available in limited qu titles. Write or call us for more information. Thank you.

essence 1918 south 33rd lincoln, netoraska 68506 (402) 488-4569.

COMPACT DISCS

COMPACT DIGITAL DISCS exclusively—from stock classical, opera, jazz. film—catalog \$1.00. refundable with order—Ethel Enterprises, P.O. Box 3301. Dept. A, Falls Church, VA 22043

COMPACT DISCS-950 TITLES-LISTED NOW! Immediate delivery! Classics—Pop—Jazz!—FREE Catalog available. Phone or mail orders—Master Card & Visa. LAURY'S RECORDS 9800 North Milwaukee. Des Plaines. II. 60016 (312) 296-0420

DIGITAL COMPACT DISCLUB

Join and get SUPER SELECTION, SUPER LOW PRICES, TRADE IN PRIVLEDGES. Free updated quarterly catalog with 400 titles. Send \$1.00 (Refundable with membership) for DETAILS TO SOUNDPRO DISCLUB-A, 2146 E. 116th Street, P.O. Box 645, Carmel, Ind. 46032

JAZZ CDs

RECORDED TOTALLY DIGITAL. Free catalog DMP, Box 2317, NY, NY 10185.

SPECIALIZING in Imported and audiophile compact discs. Hundreds in stock at discount prices. Labels Include Harmonia Mundi Telarc, Delos, Windham Hill, Chandos, Lobster, Digital Music, Canyon, Yupiteru, Pierre Verany, DG and many more. Send \$1 for complete catalog and inventory list to: SUPERSOUND RECORD SERVICE, P.O. BOX 7082-A, Forest Park, IL. 60130, (312) 366-1300 (Phone 1-5pm, Mon-Sat)

*** THE NEW SHEFFIELD LAB CD's \$16 thru August 31 ****


RECORDS

CLASS-A-UNDERGROUND: Audiophile discs, cleaners, cassettes at HUGE savings. Mobile Fidelity, Sheffield, compact discs, Last, Imports. Visa and Mastercards accepted. Free catalog: 35 North, Greenbush Road, West Nyack, NY 10994.

RARE OUT OF PRINT RECORDS: Warehouse stock reasonable prices. Catalog \$2., Melody House Records, Box 607, Ansonia Station, New York, NY 10023.

REFERENCE RECORDINGS

Linn lovers and others: Announcing our new 331/s rpm label, A & R PRODUCTIONS! First release on A&R—"The Human Holiday"—is a multimedia comic extravaganza in the tradition of The Firesign Theatre and Monty Python, written, performed and produced by Sleight of Mind, with spectacular sonic effects by our own Prof. Keith Johnson, A cross between a consciousness seminar and a Tupperware party. "The Human Holiday" asks the burning question, "is there humor on the other side?" Destined to become a cult classic among those who love Lily Tomlin, Tom Lehrer and Ruth Draper, "The Human Holiday," AR-1001, is available for only 59.98 postpaid from Reference Recordings, PO Box 77225X. San Francisco, CA 94107 (408)745-7159. Visa/MC welcome. Dealer inquiries Invited!



ACOUSTAT ACOUSTIC ELECTRONICS-AUDIO RESEARCH-BAO-DENON •Boston Acoustics+ADS+COUNTERPOINT+CARVER-DUNTECH-HAFLER Discrete Technology+KYOCERA+JENSEN VIDEO-PS AUDIO-Alphason •Koetsu-Dahlquist-GRADO+LINN SONDEK-PROAC+SONOGRAPHE •REGA+NAD+Signet+THIEL+Nalm+Kcetsu+Grace AUTHORIZED DEALER

THE PEOPLE TO LISTEN TO:

knowledge, individual attention plus the names

CLASSIFIED ADS

you want most in audio/video.

RECORDS

ALBUM LIQUIDATORS, UHQR's, Half-Speeds, Direct Discs, Japanese, dbx, more. The Beatles Collection \$245 shipped. All quantities limited. Catalog \$1.00. TBT & Assoclates. P.O. Box 11341, Chattanooga, TN 37401.

WE BUY AND SELL LIKE NEW LPS, Prerecorded reel tapes and casettes. Thousands in stock. Catalog \$2.50. Protect your Lps Poly, Paper, Cardboard jackets Low Prices, Free Catalog, Music House, Hillburn, New York 10931.



Sidereal Akustic.

AUDIO/VIDEC

201/744-0600 upper montclair, n.)

Finally, a full range dynamic loudspeaker with speed and accuracy beyond even the finest electrostatics. Without the size, complexity or sonic drawbacks of these systems.

Designed from its inception to provide an essentially flawless recreation of the original sound field, the Sidereal Akustic Model Four Loudspeaker System is startling in its life-like, three dimensional realism.

Sidereal Akustic Invites you to audition the Model Four Loudspeaker System in your Dealer's listening room.

Sidereal Akustic...

4035 Oceanside Blvd. Unit G-57 Oceanside, CA 92054 (619) 726-3150





ducing the NITTY GRITTY "PRO": the world's first record cleaning system to wash and vacuum dry both sides of a phonograph record. Just 30 seconds from start to finish. Easily, Beautifully, Perfectly, Available from select NITTY GRITTY ers only.

If the preservation of your record collection is important to you NITTY GRITTY has a record cleaner that you need - seven models to choose from



NITTY GRITTY RECORD CARE PROD. 4650 ARROW HWY., F-4 MONTCLAIR, CA 91763 (714) 625-5525

CLASSIFIED ADS

AUDIOPHILE RECORDS

AUDIOPHILE RECORDINGS, CD'S, ACCESSORIES lowest price available on MFSL, Telarc, Mastersound, Japa-nese, Fresh Aire, Nautilus, Sheffield, over 400 CD's, cataog \$1.00, 20% discount first order, Record Rack, 818 GB Plaza, Green Bay, Wisconsin 54304

MOBILE FIDELITY, OUT OF PRINT, SEALED,-SUPER-TRAMP CRIME OF THE CENTURY UHOR—\$125.00, 1/2 SPEED \$45, KING CRIMSON, 1/2 SPEED \$45, SHIPPING FREE, 518-459-1396.

REFERENCE RECORDINGS

NOW IN STOCK: the new version of RR-10, "The Tempest," Paul Chihara's tuneful orchestral ballet, remastered at half-speed 45 rpm by Stan Ricker, pressed by JVC Japan. Improved transparency and higher levels make this much-acclaimed recording even greater. \$16.98 postpaid from Reference Recordings, Box 77225X, San Francisco CA 94107. UNPRECEDENTED OFFER: Those who own the original version of RR-10 may return it to us and obtain the new edition for half price-\$8.49! Visa/MC Welcome. 408-745-7159. Dealer Inguiries invited.



Ve manufacture a full line of high quality authoring model upment. You will probably have to pay twice as much ewhere to obtain comparable quality. Only Direct Sales make prices and quality possible. Write or call for a 24 page chure and demo record. Write to: **LT Sound**, Dept. AU, P.O. Box 338, Stone Mountain, GA 30066, Phone (404) 493 1258 **TOLL FREE:** 1-800-241-3005 – Ext. 13

CLASSIFIED A DS

AUDIOPHILE RECORDS

AUDIOPHILE RECORDS

1) Audiophile recordings - labels include Sheffield, Ref-

2) Half-Speed master recordings from Mobile Fidelity

Inventory: Japanese import Jazz - the largest stocked

Inventory: Japanese import Rock - hundreds of new and classic titles (Complete Japanese catalog - over

Send \$1 for each catalog to: SUPERSOUND RECORD SERVICE, P.O. BOX 7082-A, Foresi Park, IL 60130, (312)

"The SUPERSOUND CHALLENGE: Pay \$1/album less

WE STOCK THESE AUDIOPHILE RECORD LABELS:

Meridlan, Opus 3, Proprius, Reference Recordings, Shef-

AD

field Lab & more. Audio Connection 201-239-1799

erence, Meridian, Sonic Arts. Opus 3, American

New, complete catalogs are now available as follows

Gramophone. Proprius and many more

DBX encoded records and cassettes

6,000 titles: Jazz only \$2, Rock \$2)

366-1300 (Phone 1-5pm, Mon-Sat)

than the price in any catalog you send us

and others.

In U.S.A.

31

4)

5)

AND ALE MALE THE STORE

CLASSIFIED ADS

TEST RECORDS

SEVEN STEPS TO BETTER LISTENING, FROM CBS TECHNOLOGY CENTER, is a high-precision test record for the novice. Set up your hi-fi system and tune it to the specific acoustics of your listening room. Make certain your equipment functions properly. Includes 16-page booklet by AUDIO's Edward Tatnall Canby which shows you how to perform the following "ears only" tests: Proper identification of left and right channels, phasing, loudspeaker balance, tone control settings, elimination of buzzes and rattles, proper adjustment of vertical and lateral-tracking forces, and much more. Send \$6.98 in check or money order in U.S. lunds only; payment must accompany order. Allow four to six weeks for delivery. AUDIO TEST REC-ORD, P.O. Box 182101, Dept. 406, Cincinnati, OH 45218

TEST RECORDS FROM CBS TECHNOLOGY CENTER

STR 100 PHONO CARTRIDGE TEST RECORD, includes sweep frequency with sync for recorder; spot frequency; separation; compliance; vertical- and lateral-tracking; tonearm resonance, and more. \$10.00 each.

STR 112 PHONO CARTRIDGE TEST RECORD, includes square wave, graduated-tracking, and IM bands. \$15.00 each.

STR 120 PHONO CARTRIDGE TEST RECORD, Includes ultra-sonic test tones, high-level low-frequency glide tones, standard-level and slient bands, and can be used with a graphic level recorder. \$15.00 each

STR 130 RIAA FREQUENCY RESPONSE TEST REC-ORD, provides accurate means of calibrating professional recording equipment. Can be used with a graphic level recorder or, without automatic equipment, with the spot frequency bands, \$15.00 each

STR 140 PINK NOISE ACOUSTICAL TEST RECORD, is designed for acoustical testing of loudspeakers in ordinary rooms and whole systems, and for psychoacoustic tests. Includes spot frequency tones with voice announcements and glide-tones in 1/3 octave bands from 30 Hz to 15 kHz synced for a graphic recorder, \$15.00

SQT 1100 QUADRAPHONIC TEST RECORD, the standard test disc for SQ decoding adjustment, has test bands for pickup measurements, setup of decoders, channel identification and balance, \$15.00 each.

Payment must accompany order and be either a check or money order in U.S. funds. Allow four to six weeks for delivery

- STR 100 Stereo Frequency Record \$10.00 STR 112 Square Wave, Tracking and IM Disc \$15.00
- STR 120 Wide-Range Cartridge Disc \$15.00
- STR 130 RIAA Frequency Response Disc \$15,00 STR 140 Pink Nolse Disc \$15,00

SQT 1100 Quadraphonic Test Dlsc \$15.00 AUDIO TEST RECORDS, P.O. Box 182101, Dept. 406, Cincinnati, OH 45218

WANTED TO BUY

ATTENTION, WANTED: MCINTOSH, MARANTZ, QUAD, ARC, DYNACO, BERNING, WESTERN ELECTRIC, TUBE EQUIP. OLD THORENS, ALTEC, JBL. 713-728-4343. MAURY CORB 11122 ATWELL HOUSTON, TX 77096 AD

BIG REWARD 1 1 All Mac equip., JBL spkrs, and electron-Ics, Altec Acousta-volcette, MXR ETC 31 band equalizers, Thorens TD 125, SME 3009-3, JBL speaker cabinet blueprints. 1-313-229-5191 aft. 7 EST

MCINTOSH, MARANTZ TUBE COMPONENTS, Western Electric, Hartsfields, Patricians. John Conrad 1178 Black-bird El Cajon, Ca. 92020 (619) 449-9155

MCINTOSH, MARANTZ TUBE EQUIPMENT, Thoreas TD-124, Western Electric, Altec/JBL/EV/Tannoy/Stephens raw speakers, Tubes, etc. Top cash. Scott Dowling, 9908 Daines Dr., Temple City, CA 91780 (818) 286-9122. Weekends and after 6PM (PST) M-F

MC INTOSH MC2300 AMPLIFIER late 4Y series. Pasiecznik, 52 Crest, Murray Hill, NJ 07974

NEEDED JVC NR-50 NOISE REDUCTION UNITS CON-TACT J.J. 205-293-6078 days - LEAVE MSG.PSC-1 BOX 5255 MAXWELL AFB AL. 36112

QUADRAPHONIC OPEN REEL TAPES, Q-8's, records, select equipment, Michael Robin, 120 Atlanta Place, Pittsburgh, PA 15228. 412-341-1686

132

ATTENTION DEALERS: EARN FREE ADVER-

TISING SPACE IN AUDIO. FOR DETAILS STOP BY **OUR BOOTH IN MC COR-**MICK PLACE AT SCES.

WANTED TO BUY

MCINTOSH, MARANTZ, LEAK, TUBE AMPS. Thorens TD-124. Garrard 301. Old Tannoy Monitor Speakers, Western Electric Equip (Tubes, Mixers, Consoles, Amps, Tweeters, Horns, Speakers, Etc.,) Tel: 818/576-2642 David Yo. POB 832, Monterey-pk, Ca. 91754.

WANTED: Instruction manuals, photo copies ok LWE2/ LWE4 speaker systems. AAction Sound Studios 18675 Birchcrest, Detrolt, MI 48221

PLANS & KITS

ATTENTION! SPEAKER KITS, Audax, Becker, Dynaudlo, Eclipse, Focal. Peerless, Morel, Vifa, SIARE, and more. 1984 catalog, 25c. Meniscus Systems, 3275W Gladlola, Wyoming, Michigan 49509.

FREE SPEAKERKIT CATALOG! 17 proven designs. Also, 42 pages on 400 components. (JBL, crossover parts, polypropylene woofers), \$2. GOLD SOUND. Box 141A. Englewood, CO 80151. (303) 789-5310.

GRAPHIC EQUALIZER KITS, 12-24 BANDS/CHANNEL 889-200. NOISE FILTER:EXPANDER \$120. SUBSONIC FILTERS, OTHERS: SSS, 856U LYNNROSE. SANTA ROSA. CA 95404. (707) 546-3895.

LEACH AUDIO PRODUCT KITS NOW AVAILABLE DI-RECT FROM THE MANUFACTURER. The Leach Amp 160 watt/channel stereo amplifier and The Leach Superamp 300 watt mono amplifier. All electronic modules are completely assembled and tested. Only a Phillips screwdriver is required to complete assembly. Chassis is 31/2" rack mount in black anodized atumfnum with solid walnut side panels. Moving coil prepreamp also available. All units carry a full 3 year warranty. Price schedule by request. Manuals \$5.00 each, refundable with order. LSR&D, Inc., 481 Buckingham Circle, Marietta, Georgia 30066.

MADE IN U.S.A. BY SKILLED CRAFTSMEN You! PHOENIX SYSTEMS, the high performance kil company. Ambience/Surround Sound decoder, MM & MC Phono preamps, Parametric EQ, and more. Designed by John Roberts. Call or write for information. PHOENIX SYS-TEMS-A, POB 628, Manchester, Ct. 06040. (203) 643-4464.

We specialize in Phonograph Needles & Cartridges. Toll Free: 800-368-3506



P.O. Box 17435 • Washington, DC 20041 "We're Needling the World" Send for a free catalog.

CLASSIFIED ADS

SERVICES

AUDIO PULSE SPECIALISTS. Repairs—Modifications— Updates—Sales. WALT'S AUDIO SERVICE, 111 East Rialto Ave., Riatto, Calif. 92376. (714) 875-0776.

G.A.S. REPAIRS-ALL MODELS

4 Month Limited warranty—Parts/Labor For more information write or call between 10:00 & 6:00 EST, Audio Diagnostics. Inc. 19888 Kelly Rd. Harper Woods, MI 48225, (313) 527-5400

G.A.S. REPAIR SERVICE. Factory trained techs. Original G.A.S. parts used. Call 818-701-7697. S&M Electronics, 17200 Parthenia St., Northridge, CA 91325.

MCINTOSH AUDIO EQUIPMENT REPAIRED-MODIFIED-UPDATED S.D.R., BOX 176, WALTON, N.Y. 13856. EVES. & WEEKENDS 607/865-7200 if no answer 607/865-5387.

RADIO PROGRAMS

CUSTOM TAPES OF VINTAGE RADIO PROGRAMS—All Categories. Source material from original transcriptions, not from collectors' tapes. SOUND VAULT, BOX 593-B, YPSILANTI, MI 48197

OLDTIME RADIO . . . Classic broadcasts on high quality tapes. Free catalogue. Carl A. Froelich, 2 Heritage Farm, New Freedom, PA 71349.

KIMBER KABLE

HIGH PERFORMANCE SPEAKER WIRE

Strong in the West, headin' East.

ASK YOUR DEALER

Manufactured by;

RKB Industrial. Inc. 2058 Harrison Blvd. Ogden, Utah 84401 (801) 621-5530 SCES BOOTH #CH-613A



MOREL INTEGRA



MOREL'S "INTEGRA" AUTO FIDELITY loudspeakers provide the perfect solution to highquality sound reproduction in the car. Morel's system differs from conventional coaxial systems which use two separate drivers that have to be mounted mechanically together. The "Integra" concept is based on a two-way coaxial system consisting of two magnets - one for the dome tweeter and one for the woofer integrated on a single axis. Similar in their high power-handling and excellent sound to the Morel Integra auto fidelity loudspeakers are durable and rugged enough for use in any type of vehicle.

INTEGRA - 1

Integrated 2-way 6" / Dome Tweeter (Adapted for bi-amp)

Power Handling Capacity	100 Watts RMS
Frequency Response	45-25000 Hz
Woofer Type	6" Dia. 3" Aluminum voice coil
Tweeter Type	Soft dome. Aluminum voice coil
Ferrofluid Cooling/Damping	Yes
Impedance	4 ohms
Sensitivity 1W/1M	91 db
Magnetic Structure Weight	
Dimensions	160mm/61/1" Dia. 67mm/2%" Depth
Mounting Depth	
Net Weight	
Front Grill	

INTEGRA-2

Inlegrated 2-way 8" / Dome Tweeter (Adapted for bi-amp)

Power Handling Capacity 120 Watts RMS Frequency Response .35-25000 Hz Woofer Hype .8 Dia. 3* Aluminum voice coil Ivester Type .Soft dome, Aluminum voice coil Ferntluid Cooling/Damping .Yes
Impedance
Sensitivity 1W/1M
Magnetic Structure Weight 2.3 lbs/1.05 Kgs.
Dimensions
Net Weight
Front Grill

Please write for details:



morel acoustic usa 414 harvard street, brookline, mass. 02146 u.s.a. tel. (617) 277-6663

morel acoustic Itd industrial area b, p.o.b. 140, ness ziona 7D 451 israel, tel, 054-70796, telex 31951

PUBLICATIONS

ARE YOU INTERESTED IN QUALITY, USED STE-REO EQUIPMENT? Send for the PLAY IT AGAIN SAM newsletter—hundreds of listIngs—items for sale—items sought—published 6 times per year. \$6. 1-year subscription. Send today to PLAY IT AGAIN SAM, 12611 Madison Avenue, Lakewood, Ohio 44107. (216) 228-0040. Master Charge and Visa accepted.

SOUND NEWS JOURNAL

Our Spring issue has equipment reviews of these fine products: RGR, Robertson, Musical Fidelity, Celestion SL600, Electrocompaniet, Spectrascan, Kinergetics, and If you're sure you know how compact discs really sound, just wait until you read our reviews on CD players from Magnayox and Hitachi! Summer Issue will be featuring: Koetsu, Audio Research, KEF, Octave Research, Luminescence, and many new and exciting audio products. We evaluate components designed for music in the home, but we have no limits as to price ranges, but rather value for money. Why not give us a try? \$16 US, \$18 Canada, \$32 overseas. Check, M.O.: Sound News Journal, P.O. Box 657, Lynbrook, NY 11563.

MAUDIOVISIONS where you will find the very latest in technology,

along with truly old-fashioned hospitality

electronics BELLES • BRYSTON • DENON • LUXMAN • S.A.E.

ALLISON • DESIGN ACOUSTICS • DUNTECH

turntables, cartridges, tape decks ACCUPHASE • ADCOM • AUDIOOUEST • DENON DYNAVECTOR • GRACE • GRAD0 • KOETSU ORACLE • SUMIKO • THORENS

SPECIAL GRADUATION SALE •

BALANCED "SOUND SENSE" SYSTEM SNELL + S.A.E. + ADCOM + LUXMAN UNDER \$1,100 !!!

The famous SNELL type K, with INDIVIDUALLY CALIBRATED crossover networks, is manufactured in the same factory that produces the legendary TYPE A. Like the "A." the type K is BI-WIREABLE to achieve even clearer highs & tighter bass. An outstanding value at \$379/pair, in your choice of fine oak or walnut furnituregrade woods. The brand-new S.A.E. 50 wait/channel computerized R102 offers a level of performance that you never before have seen — or heard — from a \$500 receiver. The brand-new ADCOM high-output moving coll HC type II is a true audiophile cartridge at an amazing \$140 price. The LUXMAN model PX-99 is a fine semi-auto purchable for \$230. This "SOUND SENSE" system even includes 44 feet of MONSTER CABLE, enough, in average-size rooms, to allow for BI-WIRING the Snell speakers.

HAFLER model DH101 preamp, assembled, with handsome walnut cabinet ... \$ 199

SUMIKO'S model PREMIER LMX moving coll cartridge (originally \$200) ... \$139

special prices on AKG MICROPHONES & CABLES HEADPHONES MAKE GREAT GIFTSI Call for very special prices on AKG models K40, K130; K140s; & K141. Also on STANTON models XII; 55; & XXI. Also on KOSS model KSP (perfect for use with portables and "walkpersons") and model HVX.

ACCULAB model 220 speakers (demo) ... \$95/pair moving coll pre-preamp, PLEXUS, JP-1 (demo) ... \$79 end of model year specials on selected DENON models, limited quantities: PMA-730 integrated amp, 60 watts/channel ... \$239

TU-720 analog FM/AM tuner ... \$179 PMA-750 integrated amp, 80 watts/channel ... \$359 TU-750 digital FM/AM tuner ... \$228 DRM-3 cassette deck, 3 heads ... \$399

1067	MOM	ITAUK	HIGHWAY,	WEST	BABYLON
NEW	YORK	11704		(516)	661-3355

CLASSIFIED ADS

MISCELLANEOUS

CASSETTE STORAGE PROBLEMS???? Organize your cassettes with 138 individual compartments wall mounted rack, ALL WOOD Walnut Finish. \$42:50 or send S.A.S.E. For Information. B.C. Woodworking, Box 221C, Medford, WI. 54451.

CLOCKS: The absolute finest ships bell and mantel clocks. Discounted "high-end" send \$3 for catalog. San Joaquín Clockworks P.O. Box 60322 Dept.-A, Bakersfield, CA 93386

DEEJAYS, BANDS, NIGHTCLUBS wholesale prices on disco-stage lighting effects (fog, bubbles, flashpots, cannons) professional sound equipment. Send \$1.00 for large catalogue. HM Productions P.O. Box 20395A, Bowing Green, KY 42102.

FM ANTENNA

Indoor Circularly Polarized FM-Stereo Antenna ... \$32.95 MAXTENNA, Dept. AM, P.O. Box 3101, Quincy, IL, 62305

10 WAYS TO MAKE MONEY In Audio-Informative Report \$5.00 Audiomation, Dept. 300, P.O. Box 5936, Jacksonville, Fl. 32247-5936

25,000 WORTH OF MOBILE SOUND lights/effects. Will sacrifice as unit or separate. Write details: 1208 Henry Ave., Bowling Green, KY 42101.

BUSINESS OPPORTUNITIES

ELECTRONIC REPRESENTATIVES NEEDED!! UNLIM-ITED PROFIT POTENTIAL! LOWEST POSSIBLE PRICES!! OVER 100 BRANDS! AUDIO-VIDEO--CAR STEREO--COMPUTERS. ELECTRONIC EXPERTS. 1000 ORANGE AVE., WEST HAVEN, CT 06516

MAIL ORDER/USED EQUIP.

CROWN BEST QUALITY AMPLIFIERS, TUNERS, PRE-AMPLIFIERS. PROFESSIONAL CONSULTATION-BEST PRICES. EAST: (904) 262-4000; WEST: (818) 840-0878.

BANG & OLUFSEN PRODUCTS AND NAKAMICHI CAS-SETTE DECKS—IN STOCK AT BEST PRICES. (717) 774-2618

HARMAN-KARDON SEPARATES, RECEIVERS, CAS-SETTE DECKS, TURNTABLES, PROFESSIONAL CON-SULTATION-BEST PRICES. EAST: (904) 262-4000; WEST: (213) 840-0878.

ELECTRO-VOICE INTERFACE AND CD SERIES QUALI-TY SPEAKER SYSTEMS. PROFESSIONAL CONSULTA-TION-BEST PRICES. EAST: (904) 262-4000; WEST: (213) 840-0878.

HAFLER, REVOX, TANBERG, CARVER, DBX AND OTH-ER QUALITY COMPONENTS. PROFESSIONAL CON-SULTATION-BEST PRICES. EAST: (904) 262-4000; WEST: (213) 840-0878.

AAAA - AUDIOPHILES Cartridges, tonearms, stepups, headphones, speakers, accessories, etc. Worldwide connections for best selection and prices. Why shop overseas? Send for our free catalogue, newly revised. Exclusive Audio - #107-2929 Nootka St., Vancouver, B.C. CANADA, VSM 4K4.

AFFORDABLE AUDIOPHILE COMPONENTS! Great prices on wide selection of "Best Buy" high-end audio components. Large selection of audiophile accessories and record cleaning products. Call or write for prices and list of monthly specials. HCM AUDIO, 1600 B Mangrove, Chico, CA 95926 (916) 345-1341

Motion Directly Converted to Voltage

The first new method of transduction in years. Priced from \$80 to \$290.

Astatic's Moving Flux Phono Cartridge

The patented Moving Flux principle creates a phono cartridge without the design compromises to which all others are subject. It incorporates the advantages of both moving coil and moving magnet cartridges. What's more, it features:

- Excellent compliance for superior tracking ability.
- Reliability so exceptional the record can be rotated in reverse with no damage to the cantilever.
- Low inductance (90 mh) for consistent frequency response, regardless of capacitive loading.
- · User replaceable styli.

This concept of no compromise is continued by Astatic's construction quality. We invite inspection by microscope of the stylus/cantilever assembly. It rates with the world's finest.

THE CHOICE IS CLEAR: MOVING FLUX MF™ by ASTATIC

The Astatic Corporation, Conneaut, Ohio 44030-0120, US.A. Canadian Astatic Limited, 1220 Ellesmere Rd., Scarborough, Ontario, Canada MIP 2X5



Firm (Reader Service No) Page
ADS (1)	
Acoustat (2, 3)	114, 115
Aiwa (4)	100
Akai (5)	
Allison (6)	111
Amber (7) Audiophile Systems (8)	15
Audio Tochnica (0)	6
Audio-Technica (9) Audiovox (10)	13
BASF (11)	
BES (12)	20
BES (12) BMW (13) B&W Loudspeaker (14) Bryston Manufacturing (15)	10 & 11
B&W Loudspeaker (14)	104
Bryston Manufacturing (15)	20
CBS Masterworks (16)	119
CBS Records (17)	101
Camel	67
Celestion (18)	75
Chevrolet	57
Chrysler Custom Woodwork	68
Custom Woodwork	4.0
and Design (20)	10
D'Ascanio	8, 69
Delco/Bose	
Denon (21, 22, 23, 24)	Cover III
(21, 22, 23, 24)	110, 115
Design Acoustics (25)	60
Dual (26)	83
Fostex (27)	4
Goodyear.	61
Harman/Kardon	9
Jack Daniels	
KEF (28)	102
Kyocera (29)	95
McIntosh (31)	80
Maxell (32)	14
Meridian (33)	
NEC (34)	over li & 1
Nakamichi	22, 55
Ohm (34)	92
Onkyo (35) Ortofon (36) PDMagnetics (37)	105
PDMagnetics (37)	72
Perreaux (38)	
Pioneer (39)	
Polk (40)	109
Pyramid (41)	
RL Drake (42)	82
Robertson (43)	108
Rotel (44)	86
SAE (45)	5
Salem	58
Sansui (46)	89
Sansui (46) Sherwood (47) Soundcraftsmen (30)	
Soundcrattsmen (30).	24
Sony (48)	
Stanton (49)	65
TDK (50) Technics (53)	Cover IV
Telarc (51)	113
Telarc (51). Wharfedale (52)	98
Winston	26
	102
Yamaha	103

1-800-431-3232 specializing only in cattridges +style +mics +headphones	au
B&O * audio-technica * AKG * Ortofon Dynavector * Grace * PICKERING * Stanton ADC * SIGNET * SHURE * Sennheiser We quote pro advice +lowest price 24 Hr Shipment on all our equipment COD's are Okay, call us, don't delay P.O. Bot 37, Brooklyn, NY 11204 (212) 438-6400	010101
MAIL ORDER/USED EQUIP.	
SO REPLACEMENT CARTRIDGES: call for our ices. Audio Advisor, Inc. (616) 451-3868.	lov

C.D. DISCS, ROCK, COUNTRY, CLASSICAL. THE LOW-EST PRICES. S1 FOR CATALOG & SEVERAL UPDATES. MR. B's AUDIO, P.O. BOX 1413, CARY, N.C. 27511.

AAA AUDIO DISCOUNTS OFFERS THE FINEST lines of audio components (INCLUDING THE ESO-TERICS) at DISCOUNT PRICES. II you're in the market for speakers, receivers, cassette decks, to the best in separate components including amps, pre-amps, turntables, cartridges etc. or a new CAR STEREO our knowledgeable sales staff will be glad to assist you. For more information Monday thru Saturday PLEASE CALL 301-593-8833 or write to AUDIO DISCOUNTS, 1026 McCeney Avenue, Silver Spring, MD 20901. We honor VISA-MC and COD for your convenience. AD

ABARGAIN: STAX SIGMA \$230, LAMBDA \$162, SRX/ MK3 \$130, SRD-7 \$68, PROF. LAMBDA/SRM1MK2 \$529; SUPEX SDX2000 \$259, 901E SUPER \$120; GRACE F9E \$99, RUBY STYLUS \$110, F9E RUBY \$160; ACCU-PHASE AC-2 \$265, AC-1 \$155, AC-3 \$250; TECHNICS EPC205CIII \$140, EPA 500 \$298, EPA250 \$289, TECH-NICS STYLUS GUAGE \$49; DENON 103D \$165; KOETSU BLACK \$445; DYNAVECTOR 23RS \$175, 17DII \$199, 17DS \$370, 10 × 3 \$75, DV501 \$315, DV6A SILVER FORMER \$265; GRACE 70711B \$145, 747 \$170; FIDELI-TY RESEARCH FR64S.S. \$395, FR64FX \$325; MAYWARE FORMULA IV \$75; GOLDBUG MR BRIER \$660; INTERCONNECTS: BANSEI 3' \$35, 6' \$49; OR-SONIC SHELLS \$22; ALL UNUSED. BOX 273179 BOCA RATON, FL., 33427 (305) 487-1048; BOX 6312 L.I.C., N.Y. 11106 (212) 784-2939; DEALER INQUIRY INVITED ON ACCESS

BEL	OWI	NHOLES/	ALE SI	PECIALSI	
TDK				SONY	
A 90	2.09	AQ 60	1.45	UCXS 90	2.25
A 60	1.85	D 90	1.10	UCX 90	2.15
AX 90	2.99	D 60	.99	LNX 90	1.05
AX 60	2.49	LX 35-90	5.15	LNX 60	.85
4A 90	4.29	LX 35-908	5.85	L-500	6.49
AA 60	3.89	HD-01 D'mag	12.75	L-750	6.95
MAR 90	6.29	T-120	6.95	L-750 HG	8.95
AAR 60	4.79	T-120 EX HG	8.95	T-120	6.95
DX 90	2.55	L-750	6.95		
ND 90	1.85 L-750 EX HG 8.95		PUJI		
				FR METAL 90	3.49
MAXELL				FR 11 90	1.99
UDXL II 70	2.25	LN 90	1.35	DISCWAS	-
UDXL # 60	2.15	LN 60	1.05		
KL 11 5 90	2.79	UD 35-90	4.95	DISCKIT	32.95
MX 90	4.69	XL135-908	6.39		8.79
UD 90	2.15	T-120	6.95		16.49
UD 60	1.85	T-120 HGX	8.95	16 oz. Fluid	9.99

864 East 7th Street, Dept. A6, Brooklyn, NY 11230

MAIL ORDER/USED EQUIP.

A BETTER SYSTEM? PEOPLE WHO KNOW STEREO BUY THEIR SOUND DIRECT. Now you can buy the finest in high fidelity components, including esoterics and auto-sound at unheard of prices. DIRECT SOUND MARKETING provides sensible expert advice, in house service facilities, and factory fresh components on an in stock basis. Discover America's best kept audio secret. Send for our FREE catalogue to DIRECT SOUND MARKETING. Dept. A, 3095 Bolling Way, Atlanta, Georgia 30305 or call 404-233-9500. MC/Visa.Amex accepted. Sales tax charged to GA. residents only

A FREE CATALOG-CARTRIDGES, tonearms, turntables, electronics, Denon, Grace, Supex, Dynavector, Thorens Michell, Arlston, Signet, Stax, lustre, All with USA Warranty, Audio Unlimited, 1798B Technology Drive, San Jose, CA 95110 408/279-0122 11-6M-Th.



- LISTEN TO THE BPA-100B HIGH TECHNOLOGY, HIGH DEFINITION AMPLIFIERS. MEETS ALL THE DESIGN CRITERIA OF OTTALA AND CHERRY. FEATURES NESTED MULTIPLE FEEDBACK LOOPS, WIDE BANDWIDTH AND HIGH SLEW RATE WITH A DOMINANT POLE FREQUENCY OF 15 KHZ, RESULTING IN CONSTANT FEEDBACK AND ZERO PHASESHIFT FROM DC TO 20 KHZ, WITH DC THUS DC COUNTING AND HIGHEDIRIN SOUTH ASS
- PHASESHIFT FHOM DC 10:20 KHZ. A FULLY REGULATED POWER SUPPLY YIELDS TRUE DC COUPLING AND INCREDIBLY SOLID BASS. NO PROTECTION CIRCUITRY WITHIN THE SIGNAL PATH, YET FULLY PROTECTED, 100 W/CH INTO 8 OHMS, 175 W/CH INTO 4 OHMS AND 350 W INTO 8 OHMS IN THE BUILT-IN BRIDGE-MONO MODE. COMING SOON: TWO PREAMPLIFIERS, (MODELS LCA-10 AND LCA-20) AND A PAIR OF SPEAKERS (ASHLEY 100L). WRITE OR CALL FOR BROCHURES AND PRICES.

SPECTRASCAN, INC. 5923 N. NEVADA AVE, COLORADO SPRINGS, COLORADO 80907, (303) 599-9254

DEALER AND REPRESENTATIVE INQUIRIES INVITED

MAIL ORDER/USED EQUIP.

AAAA RATED JAPANESE AUDIO for U.S. Audiophiles; our equipment comes direct from Japan, unopended, WITH WARRANTIES. We have many items not available anywhere else. Recommended: YAMAHA CD-X1 \$515; Sony ES series discounted! 610ES, 701ES discounted! PCM-F1 \$995! New NEC 705 available! NAKAMICH! CASSETTE DECKS: LOWEST PRICES ANYWHERE. Call or write for our list! MICRO SEIKI TURNTABLES: fantastic quality; selection. Tonearms: Fidelity Research, Micro, SAEC, Audiocraft: all discounted tremendously! Cartridges: see out ad "Cartridges from Japan" this issue. Our full list of 100 free. STAX F-81 speakers \$2,250! Stax Lambda \$155, Lambda PRO Set \$495! YAMAHA R-100 \$595, A-1000 \$500, T-70 \$300. Sony, Yamaha, Esprit, Lux, Stax, many more: write for information. Our detailed catalog (with specifications) \$3. Japanese Stereo, 930 North Laclenega, L.A. 90069, (213) 652-3337 (Tuesday to Saturday 10 to 5:30)

BELOW WHOLESALE PRICES IN EVERYTHING, AU-DIO, VIDEO, MUSICAL, TAPES & ACC. PHONO CAR-TRIDGES & MORE, \$2 FOR CATALOGS & PRICES. MR. B's AUDIO, P.O. BOX 1413, CARY, N.C. 27511

Cartridges from Japan: DYNAVECTOR pure dlamond cantilever DV-17DII \$199! 23-R \$135; ACCUPHASE AC-2 \$260; AC-3 \$230; GOLDBUG'S Mr. Briar S580; MS. Briar \$695; KOETSU Black, Silver, Gold all discounted; Technics' EPC-100CMK4 \$310, EPC-P205CMK3 \$125; HIGH-PHONIC Ruby \$245; Factory sealed with warranty; air shipment included. Write for our full list of 100, all priced! Japanese Stereo, 930 N. Lacienega, L.A. 90069 (213) 652-3337.

CASSETTE DECKS, CD PLAYERS, BETA/VHS HI-FI: Special Low Prices, All Makes And Models, VISA/MC. 1-206-325-7601



MAIL ORDER/USED EQUIP.

DISCOVER THE SOURCE. Our international buying group offers you a wide range of quality audio gear at astonishing prices! THE SOURCE newsletter contains industry news, new products, equipment reviews and a confidential price list for our exclusive members. Choose from Aiwa, Alpine, Amber, B&W, Denon, Grace, Harman Kardon, Kenwood, Mission, Nakamichi, Quad, Revox, Rogers, Spica, Sumo, Walker, Yamaha and much more. For more information call or write to: THE SOURCE, 745 Alexander Road, Princeton, N.J. 08540, 1-609-921-0800.

FOR DOMESTIC & OVERSEAS USE NTSC PAL/SECAM TV's, VCR's, Video Cameras, Video Games & Computers, Stereos, SW Radios & Appliances 110-220V, 50.60 Hz. Lowest prices, Quick Delivery, Contact: Roma Entp., P.O. B. 41127, CincInnati, OH-45241, (513) 769-5363

GRADO CARTRIDGES: GTE + 1, GF3E + , G + in stock at low prices. Audio Advisor, Inc. (616) 451-3868.

INTERSONICS—YOU'VE HEARD OF US: direct-export specialists: Japanese high-end/esoteric audio components, accessories, parts, Japanese pressings, OEM sourcing, more. Serving audiophiles and dealer/ distributors with exceptional volume pricing, prompt delivery, responsible backup. An AMERICAN enterprise: INTERSONICS, PO Box 113, Toyohashi 440, JAPAN.

MARANTZ, MAC, LEVINSON, A.R.C. bought and traded. Don't be misled by this small ad, I will buy large quantity or one plece and have lots of goodles for collectors and goldenear crazles. Cosmostatic spkrs (orig \$3600) \$1395. B&O 9000 deck \$895. Dayton Wright XG8 \$800, XG10 \$1200. Mac 1900 rec. b/o. ARC D150 \$1800. Sansui G9700 rec. \$575. Mac C20 \$250 Coloney AB-1 \$1000. Souther SLA2 arm \$550 new. ARC SP6C \$720. Levinson LNC2 (stereo) \$1200. Call NOON to 3p.m. only N.Y. Sound Investments, 212-377-7282

MCINTOSH C22 MINT \$750, MC240 \$450, MC225 \$400, MR71 W/CABINET \$375, MR78 MINT \$800, 1700 W/ CABINET \$390, 1900 MINT W/CABINET \$725, MX110 W/ CABINET PERFECT \$500, C24 W/NEW GLASS \$225. MARANTZ 8B \$500. FIRST GENERATION REAL TIME DUBS OF DIGITAL OR ANALOG MASTERS AVAILABLE: HALF OR QUARTER TRACK OPEN REEL, 14 OR 16 BIT DIGITAL CASSETTE, ELCASET, NOISE REDUCTION DOLBY B,C, DBX. PURIST MICROPHONE TECHNIQUES WERE USED EXCLUSIVELY, CALL OR WRITE FOR LIST! TEAC AL-700 ELCASET MACHINES FACTORY SEALED ORIGINALLY \$1,100 NOW \$349. RX10 DBX FOR ELCASET FACTORY SEALED \$250. ADVENT 500 SOUNDSPACE TIMEDELAY \$375 220V VERSION \$375 NEVER USED. ADS TIME DELAY \$650. REVOX B77 HTLS \$900, QTLS \$900, A77MK2, G36 BEST OFFERS. B790 TURNTABLE \$500. PIONEER RTV22 PERFECT HTHS \$1,000, VP1000 LASER VIDEO PLAYER \$375, VIDEO DNCV SEALED ½ LIST. DBX 124 \$175. PHASE LINEAR 3000MK2 PREAMP W/HEADAMP \$185. MANY SCOTT TUBED PREAMPS, POWER AMPS, TUNERS. MULLARD 12ax7 TUBES \$5.95. ORTOFON STM72 TRANSFORMER \$30. 300 PRERECORDED R/T/R \$6.00. 5.000 ORIGINAL SERVICE MANUALS. I WANT PIONEER TAU-11, JT-2044T, MCINTOSH, MARANTZ (TUBED) UNITS, QUAD R/T/R TAPES, SANSUI QS UNITS, MANY ODDBALL UNITS AND ACCESSORIES. EVERYTHING MONEY BACK GUARANTY. SHIPPING WORLDWIDE. MARTIN GASMAN, 779 WORCESTER ST., WELLESLEY, MA 02181, PHONE (617)-CEL-TICS (617-235-8427)



MAIL ORDER/USED EQUIP.

DIAMOND NEEDLES and STEREO CARTRIDGES at DISCOUNT PRICES for SHURE, PICKERING, STANTON, EMPIRE, GRADO, AUDIO TECHNICA, ORTOFON, MI-CRO-ACOUSTICS, SONUS, ADC and LAST, send S.A.S.E. free catalog. LYLE CARTRIDGES, Dept. A., Box 69, Brooklyn, NY 11218. For fast COD service Toll Free 800-221-0966. NY, State (212) 871-3303. 9AM - 8PM except Sunday. VISA/MC

DISCOUNT FIREWORKS: Firecrackers, bottle rockets, roman candles, and much more. For catalog send 50c to Spartan Fireworks, P.O. Box 792, Tiflin, Ohlo 44883, or after May 5 call toll-free in Ohio 1-800-821-7901, outside Ohio 1-800-821-2483.

NAKAMICHI NAKAMICHI SHAMEFULLY LOW PRICES: Cassette Decks, Turntables, Automotive Products. Extended 15 Month Warranties; Local Warranty Service Available In Some Areas; We Professionally Service What We Sell; Dealer Ingulries Invited; No Affiliation With Nakamichi USA; VISA/MC; COD. AudioWorkShop 1-206/323-4987

THEY DON'T DISCOUNT IT? WE DO! Get LOW PRICES on ALL types of audio equipment—including high-end and even esoteric products not normally discounted! Now we can save you money on the equipment you REALLY WANT. Extensive selection—no need to settle for second choice. Thousands of satisfied customers nationwide. Call us for price quotes of fiendly, expert advice. No purchase too small, no question too trivial. Catalog \$1. 616-451-3863. VISA/ MC/AMEX. THE AUDIO ADVISOR INC., BOX 6202 GRAND RAPIDS, MI 49506.

CROWN BEST QUALITY AMPLIFIERS, TUNERS, PRE-AMPLIFIERS, PROFESSIONAL CONSULTATION—BEST PRICES, EAST: (904) 262-4000; WEST: (818) 840-0878.

BANG & OLUFSEN PRODUCTS AND NAKAMICHI CAS-SETTE DECKS-IN STOCK AT BEST PRICES. (717) 774-2618

ELECTRO-VOICE INTERFACE AND CD SERIES QUALI-TY SPEAKER SYSTEMS. PROFESSIONAL CONSULTA-TION-BEST PRICES. EAST: (904) 262-4000; WEST: (213) 840-0878.

HARMAN-KARDON SEPARATES, RECEIVERS, CAS-SETTE DECKS, TURNTABLES, PROFESSIONAL CON-SULTATION—BEST PRICES. EAST: (904) 262-4000; WEST: (213) 840-0878.

HAFLER, REVOX, TANBERG, CARVER, DBX AND OTH-ER QUALITY COMPONENTS. PROFESSIONAL CON-SULTATION-BEST PRICES. EAST: (904) 262-4000; WEST: (213) 840-0878.



TO MAKE CASSETTE DECKS SOUND MORE LIKE OPEN REEL, YOU HAVE TO KNOW HOW TO BUILD OPEN REEL DECKS.

An audio cassette should be really no more than two miniature open reels in a case. It follows therefore, that extracting "open reel-like" performance from cassettes will involve miniaturized open reel technology.

Denor has been producing open reel tape and tape recorders for over 25 years. Not simply ¼" mach nes, but 24-track 2" studio machines. This open real technology helped Denon become one of Japan's largest recording companies and a prime supplier of equipment to Japanese recording studios and radio stations. It also led to the Non-slip Reel Dr ve Motor and Closed-loop Dual Capstan technologies found on Denon's DR-M33 and the DR-M44 Three-head Cassette Decks. S milarly, the outstanding audio performance of these decks can be attributed to Denon's electronics experience building the world's finest h -fi components.

The net result is the most advanced in the series of cassette decks considered by serious recordists to be "the most musical cassette decks available at any price." Froof that no matter how much anyone tells you or charges you, there simply is no substitute for experience.





They don't just reduce tape noise. They eliminate it. Technics cassette decks with Dolby * B, C and dbx.

This remarkable series of Technics cassette decks represents an important technological advance in the fight against tape noise. Because unlike other decks that give you only one or the other, Technics now gives you: Dolby B noise reduction for compatibility with your present tape collection. Dolby C for compatibility with the new "C" encoded tapes. And dbx to eliminate virtually every decibel of audible tape noise. All in one deck.



dbx is effective because it compresses a musical signal so its dynamic range is cut in half. When the tape is played back, the original dynamic range is restored, but the noise level is pushed below the level of audibility.

This allows loud passages to be recorded without distortion and soft ones without hiss.

These Technics cassette decks go on to give you computerized performance: microprocessor feather-touch controls. Music Select to automatically find any song on the tape. Music Repeat to replay a song up to 16 times. And a remaining time display to tell you how much recording is left on a tape.

In addition, there is automatic tape bias and EQ setting, expanded range (-40db to +18db) three-color FL meters to handle all the dynamic range dbx gives you, the accuracy and precision of two-motor drive and more.

Explore all of the Technics cassette decks with Dolby B, C and dbx. After all, why own a deck that just reduces tape noise, when you can own one that also eliminates it. Technics.

* Dolby is a trademark of Dolby Laboratories, Inc. @dbx is a registered trademark of dbx, Inc.



