

You Need More Than Just Cable.

Any cable can transmit electrical signals from one component to another or from an amplifier to the speakers. But, transmitting music takes more than just cable. The shapes of musical waveforms are incredibly complex and critical signal timings are measured in microseconds. Ordinary interconnecting cables or speaker cables cannot faithfully preserve these complex musical relationships across the full musical spectrum.

That's why MIT's four der literally invented high-performance interconnects and speaker cables. MIT holds seven basic patents in high-performance cable and interface design. These fundamental technology patents mean that only MIT can bring you interconnects and speaker cables scientifically designed to eliminate the non-linearities and distortions caused by other cables, no matter whether the others cost tens of dollars or thousands.

If you choose your system components with care, listening for the subtleties of music that distinguish great components, then you need MITerminator™ interconnects and speaker caples. The hard science behind MITerminators reveals the full musical potential of your high fidelity stereo system. Until you use MITerminators, you'll never <now how good your system can sound.

Patented MIT Terminator Network

MIT's paterted Terminator Networks are the neart of MIT's sonic superiority. These unique networks enable Millerminator interconnects and speaker cables to celiver better bass, clearer midrange and smoother treble sound, and to anhance the image, socus and sound staging of every recording you listen to.

MIT's fundamental technology patents are your æsurence that on y MIT interconnects and speaker cables can transmit all of the sound quality that your program sources and stereo system components are able to deliver.



iconn[™] interchangeable

MIT's exclusive iconn system for speaker cable connect tions is so innovative, t has a patent pending, and every MITerminator speaker cable has it. Thanks to icon-'s five interchangeable connector types, you'll always have the right connector to fit the terminals on your amplifier and speakers, icomn's gold-clated connectors assure ultra-low contact resistance and contamination-free connections for best sound quality.



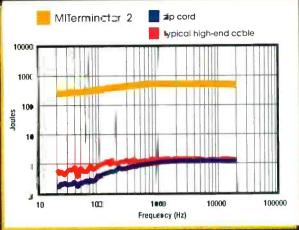
Millerm nator interconnects now have new sigh-performance RCA-type connectors. These machined, gold-plated connectors feature pirusated center-contact pins and multi-contact shield connections for unimpeachable signal Integety. They properly match the cable for highly efficient energy transfer and outstanding sound quality.

With MI erminator interfaces starting at just \$39.95 interconnect and \$79.95 speaker (Milarminator 5, not shown), WIT performance is truly affordable for any system.

More Than Just Cable!" MIT



Why MITerminators sound better



Superior Final Energy Component

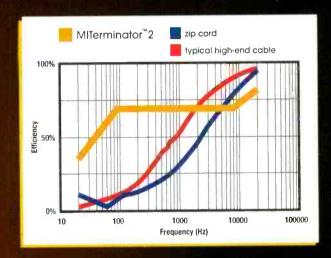
In transmitting electrical energy, cables store and release energy. MIT calls the amount of energy that is stored and released the Final Energy Component. Unfortunately, as shown in the plot, the Final Energy Component in ordinary 12-gauge "zip cord" and a typical high-end cable is non-linear — It changes value with signal frequency. This non-linearity inevitably causes distortion and the loss of both tonality and image integrity.

MIT discovered that increasing the Final Energy Component of cables already having outstanding electrical characteristics dramatically improves the overall sound quality. By employing the patented MIT Terminator Networks to store and release energy at the correct levels and times, nonlinearities are greatly reduced or eliminated. This superior Final Energy Component is a major factor in the superb sound quality of MITerminators.

Superior Efficiency

MIT quantities how well cables maintain correct phase relationships between aud o signals' voltages and currents as Efficiency. When cables maintain correct phase relationships, at of the signals' energy transfers to the next component or to the speaker with 100% efficiency. Ordinary cables' non-linearities make them much less efficient at tow frequencies than at high frequencies, as the plot shows for 'zip coord" and for an ordinary high-end speaker cable. The sonic resurts are noise, distortion, loss of image quality, and excessively "bright" treble sound.

As you can see from the plot, MIT's patented Terminator Networks give MITerminator cables a huge advantage over ordinary cables, raising low-frequency, efficiency and "flattening" the overall curve. This means that MITerminator cables deliver far more accurate tonality and imaging, with lower noise than ordinary cables can. Although the plot shows speaker cables, the results also apply to interconnects.



Superior Imaging

Three-dimensional graphics of a spical listening room represent the sonic image quality produced by three different speaker cables. The blue, red and yellow areas indicate the image size, while the musical notes represents the quality of image focus

The Dave area produced by ordinar, 12-gauge cable is tiny, indicating a small oversell image, and the blurry note indicates that the image is unfocused and poorly defined. The result is a constructed, unconvenience image lacking breadth, depth and life.

The red area produced by a typical high-end cable is larger, but is still too small to create a convincing, lifelike soundstage. The blurry note indicates poor image focus wither the larger image area. The result is a larger image that only makes the lack of ocus and definition more obvious and disappointing.

The yellow area proceed by the MITerminator 2 is convincingly large with the breadth and depth to create a lifelike soundstage. The sharp clear note indicates solid image definition and focus throughout the audio spectrum. The

superior Final Energy Component and Efficiency provided by MIT's Terminator technology deliver a natural, tightly focused and solid image that preserves he integrity of the musical performance. Only MIT's patented Terminator technology an achieve this level of performance in your system.








Experience the sonic improvements of MITerminators in your system!

Most MIT retailers offer a no-risk home trial program.. Call 916-888-0394 or Fax 916-888-0783 for the location of your nearest authorized MITerminator dealer.

Our components make your components sound their best.

WAS AT WORK.



In all the places great sound is essential, you'll find the world's finest audio equipment.

Computer

Living room

Home theater

Car


Studio

Stadium

harman/kardon







Brought to you by JBL, Harman Kardon and Infinity-the brands of Harman International.

Concert hall

Arena

Stage

Movie theater

Nightclub


www.harman.com

FEBRUARY 1997

VOL. 81, NO. 2

AUDIO

THE EQUIPMENT AUTHORITY



DEPARTMENTS

| FAST FORE-WORD Michael Riggs 6 |
|----------------------------------|
| LETTERS8 |
| WHAT'S NEW |
| AUDIOCLINIC Joseph Giovanelli 20 |
| MONDO AUDIO Ken Kessler24 |

RECORDINGS

| CLASSICAL | | • | | , | | | * | | | | 76 |
|--------------|--|---|--|---|--|--|---|--|--|--|----|
| ROCK/POP | | | | | | | | | | | |
| JAZZ & BLUES | | | | | | | | | | | |

Cover Photographer: Bill Kouirinis Studio Cover Equipment: Marantz CD-17 CD player and Kenwood KC-Z1 A/V tuner/preamp

Audio Publishing, Editorial, and Advertising Offices, 1633 Broadway, New York, N.Y. 10019 Editorial E-Mail: audiomag@aol.com

Subscription Inquiries: Phone, 303/604-1464; fax, 303/604-7455





FEATURES

| CROSSING OVER: CUTOFFS, SLOPES, |
|--|
| AND RESPONSE SHAPING Ken Kantor |
| THE AUDIO INTERVIEW: PETER McGRATH David Lander 36 |
| EQUIPMENT PROFILES |
| KENWOOD KC-Z1 A/V TUNER/PREAMP Edward J. Foster 42 |
| M&K SOUND MX-150THX |
| POWERED SUBWOOFER Edward M. Long |
| MARANTZ CD-17 CD PLAYER Daniel Kumin |
| LIBERTY AUDIOSUITE 2.0 |
| COMPUTERIZED MEASUREMENT SYSTEM B. H. King 58 |
| COM OTERIZED MEASUREMENT STSTEM B. H. King 50 |
| AURICLES |
| GENESIS V SPEAKER Bascom H. King |
| NAD 512 CD PLAYER |
| AND 314 INTEGRATED AMP Corey Greenberg |
| COINCIDENT DIGITAL MASTER SPEAKER Len Schneider 72 |
| CONTRIBERT DIOTAL MASTER SPEARER Len Schneider / 2 |
| PLAYBACK |
| DYNACLEAR TWEETER LENS ANTI-DIFFRACTION RINGS, |
| WHEATON TRIPLANAR ULTIMATE TONEARM, |
| AND MONSTER CABLE RF SPLITTERS96 |
| THIS MOTIOIER GADLE RESIDENCE TO THE RESIDENCE TO THE PARTY OF THE PAR |

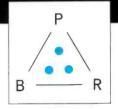
Liberty Instruments Measurement System, page 58





ADS Subwoofer, page 14

THE FULL POWER BALANCED 200





From the Leader in Audio Engineering

In 1992, the audio industry was forever changed with the introduction of the Krell Audio Standard amplifiers. Now, the technological developments introduced in those unrivaled products have been distilled and incorporated into our new Full Power Balanced amplifiers.

The Full Power Balanced 200 embodies an array of advancements inconceivable in a stereo amplifier only a few years ago. Current Mode Gain™, a balanced signal path from input to binding post, fully regulated input and output stages, and full micro-

processor control have been coupled with legendary Krell Class A power to create a new experience: the Full Power Balanced 200 experience.

> KRELL Industries, Inc. 45 Connair Road • Orange, CT 06477 USA

TELEPHONE 203-799-9954 FAX 203-799-9796

FORE-WORD FAST

very fall, the Audio Engineering Society holds its North American convention. which has two basic components. One is an exhibition of equipment from the various participating manufacturers of pro audio gear, ranging from elaborate mixing consoles for recording studios to loudspeaker systems for sound reinforcement. Since pro audio is predominantly about sound production, rather than reproduction. the equipment tends to be correspondingly, and rather refreshingly, free-wheeling relative to the typical consumer goodies.

The exhibit hall had a charmingly split personality this year. On one side, the tech spiraled ever higher-advanced soundediting software, DVD authoring systems, 24-bit A/D converters—while it took a distinctly retro turn on the other, with more tube gear in evidence than I can recall having seen before. My favorite item, however, was a little solid-state box from Aardvark, designed to give digital recordings the sound character of analog tape without the added noise (and inconvenience) of a trip through a real analog recorder. The AardScape, as it's called, emulates analog tape saturation; it's even adjustable, so you're not stuck with just one level or quality of "saturation."

The other half of the convention consists of workshops and presentations of research papers. Not surprisingly, a major topic this year was audio for DVD, both with and without video. Perhaps the best overview was a workshop on the first day, chaired by Tom Holman and featuring a half-dozen people heavily involved in DVD mastering, DVD is substantially more complex than any previous audio or audio/video format, requiring that multiple data streams—fixed-data-rate compressed audio (possibly in several languages), variable-data-rate compressed video, subtitles, and other ancillary data (including branching options)—be merged accurately and with precise synchronization. The purpose of the workshop was to acquaint attendees with the intricacies of getting everything right the first time.

Two very encouraging pieces of information surfaced during this workshop. One is that Warner, Universal, and Sony-all represented on the panel-were deep into DVD mastering even at the time of the convention, in early November. The other is that the audio options for DVD-Movie, as it is known formally, are surprisingly rich. Dolby Digital (AC-3) will be the standard audio coding system for movies on DVD, but the specification also provides numerous linear PCM alternatives for discs containing less (or no) video-ranging from two 24-bit, 96-kHz

channels to six 16-bit, 48-kHz channels. The eventual DVD-Audio standard will provide additional capabilities—possibilities include provisions for more channels, lossless compression, longer words and higher sampling rates in the multichannel modes, and "Rosetta stone" data on such things as the loudness of the original performance and the acoustics of the recording site. But a great deal can be done within the DVD-Movie spec, which already represents a signficant advance in audio capability over the decade-old CD standard.

The convention's anticlimax, at least for me, was Pacific Microsonics' paper on its HDCD process. It seems to boil down to this: Initial conversion to digital is a very clean, 24-bit (19-bit actual resolution), 88.2-kHz process with subtractive dither. The resulting signal is then decimated to the CD sampling rate of 44.1 kHz via a digital filter whose coefficients are varied automatically according to signal content, in a manner that Pacific Microsonics says optimizes sound quality. These changes are tracked in a control code buried in the system's pseudo-random dither noise, which triggers complementary filter changes in HDCD decoders.

In reducing the signal to 16-bit, however, users of the encoding system also have the option to apply as much as 6 dB of peak limiting to signals that would otherwise clip and as much as 7.5 dB of upward compression to signals that range below -45 dBFS. As with the filter variations, these processes are tracked by codes embedded in the dither, enabling accurate restoration of dynamic range by HDCD decoders.

But what about undecoded playback? There's quite a bit of music that could be recorded with both processes turned full up and still never activate either. In that case, they won't make any difference. On the other hand, some music will emerge from undecoded playback with its dynamic range compromised. If that's okay with the artist and producer, it's their choice. I am disturbed, however, that Pacific Microsonics claims improved fidelity from HDCD encoding, including the dynamic-range manipulation, not only with proper decoding but also without decoding. Seems like a contradiction to me, and it leads me once again to ask, does whatever benefit the process might afford those who own HDCD decoders justify the loss to the much greater number who don't?



EDITOR-IN-CHIEF Michael Riggs

ART DIRECTOR Cathy Cacchione
ASSOCIATE ART DIRECTOR Linda Zerella

TECHNICAL EDITOR

SENIOR EDITOR

Ivan Berger Alan Lofft
MANAGING EDITOR Kay Blumenthal

ASSOCIATE MANAGING EDITORS Douglas Hyde, Scott Van Camp

ASSISTANT EDITOR/MUSIC Michael Bieber
ASSISTANT EDITOR/DIRECTORY
Gerald F. McCarthy

> EDITOR-AT-LARGE Corey Greenberg

SENIOR CONTRIBUTING EDITORS Edward J. Foster, D. B. Keele, Jr., Edward M. Long

CONTRIBUTING EDITORS/ARTISTS Edward Tatnall Canby, David L. Clark, Anthony H. Cordesman, Ted Costa, John Diliberto, Frank Driggs, John Eargle, D. W. Fostle, John Gatski, Joseph Giovanelli, Dawn Joniec, Ken Kessler, Bascom H. King, Daniel Kumin, Robert Long, Paul Moor, Jon W. Poses, Jon R. Sank, John Sunier, Michael Tearson, Jon & Sally Tiven, Michael Wright

> V.P./GROUP PUBLISHER Tony Catalano 212/767-6061

V.P./ASSOCIATE PUBLISHER Scott Constantine 212/767-6346

GENERAL MANAGER Greg Roperti
BUSINESS MANAGER Jonathan J. Bigham
PRODUCTION DIRECTOR Patti Burns
PRODUCTION MANAGER Dana L. Rubin
PROMOTION COORDINATOR Adele Ferraioli-Kalter RESEARCH MANAGER Dru Ann Love
OFFICE MANAGER Aline J. Pulley
OPERATIONS MANAGER/AD COORDINATOR
Linda Neuweiler

ADVERTISING REGIONAL V.P./AD DIRECTOR, EAST COAST Charles L. P. Watson 212/767-6038 REGIONAL ACCOUNT MANAGER Christine B. Forhez
ACCOUNT EXECUTIVE Penry Price 212/767-6025 212/767-6077 MIDWEST ADVERTISING MANAGER Jerry Stoeckigt 31 REGIONAL V.P./AD DIRECTOR, WEST COAST 312/923-4804 Boh Meth 213/954-4831 WESTERN MANAGER Paula Mayeri 213/954-4830 NATIONAL RECORD LABEL SALES MAG Inc. Mitch Herskowitz

212/490-1715 800/445-6066

Hachette Filipacchi Maeazines

Cara B. Bernstein
CLASSIFIED ADVERTISING

CHAIRMAN Daniel Filipacchi
PRESIDENT AND CEO David J. Pecker
EXEC. V.P. AND EDITORIAL DIRECTOR
Jean-Louis Ginibre
SENIOR VICE PRESIDENT, COO John Fennell
PRESIDENT, NEW MEDIA James P. Docherty
SR. V.P./DIR., CORP. SALES Nicholas J. Matarazzo
SR. V.P./GLOBAL ADV. Paul DuCharme
SR. V.P./CFO & TREASURER John T. O'Connor
SR. V.P./MFG. & DISTRIBUTION
Anthony R. Romano
V.P., GENERAL COUNSEL Catherine Flickinger
V.P., CIRCULATION David W. Leckey
V.P., RESEARCH & MKTG. SERVICES Susan Smollens
V.P., COMMUNICATIONS & SPECIAL PROJECTS
Keith Estabrook
V.P., MAGAZINE DEVELOPMENT Marcia Rubin
V.P., DIR., CREATIVE SERVICES, CORP. SALES
Lynn Chaiken
V.P., FINANCIAL OPERATIONS Margaret Carroll
CREATIVE PRODUCTION DIR., GLOBAL MKTG.
Jean Pierre Labatut
SR. V.P./CORP. SALES, DETROIT H. E. (Bud) Allen

SR. V.P./CORP. SALES, DETROIT H. E. (Bud) Allen

"...the ultimate home theater system" V.TV, April/May 1996

"I was blown away...awesome."

Widescreen Review, April 1996

The foremost critics of America and Europe agree, Polk's SRT system is "an astonishing achievement."*



Critics have raved about the performance of Polk's Signature Reference Theater system. It uses five proprietary Polk technologies to bring you 'performance without limits' for movies and music.

But at \$9,000,** the SRT is not for everyone. That's why we use many of its exclusive technologies in our more modestly priced models. So whether you're looking for speakers big or small, for stereo or home theater, look to Polk Audio.

Because our program of fundamental research leads to products with unmatched performance and value.

For the complete story of Polk technologies and information on the entire line of Połk loudspeakers, call (800)377-7655 or visit us on the web http://www.polkaudio.com.

*V.TV, April/May, 1996

**Manufacturer's suggested retail price of "basic" home theater configuration.



5601 Metro Drive, Baltimore, Maryland 21215 USA

Dealer Locator Number

1-800-992-2520 Ad code: 20008

"Polk Audio", "The Speaker Specialists", and "SRT", are registered trademarks of Britannia Investment Corporation used under license by

CIRCLE NO. 20 ON READER SERVICE CARD

WARNING: THIS SYSTEM IS CAPABLE OF EXTREME SOUND PRESSURE LEVELS. SRT SYSTEMS ARE SUPPLIED WITH A SOUND PRESSURE LEVEL METER TO HELP YOU ESTABLISH SAFE LISTENING LEVELS.

LETTERS

Redressing Greenberg

Dear Editor:

Something's amiss when ol' Aunt Corey Greenberg becomes the gatekeeper for "good" rock 'n' roll ("Front Row," October 1996), telling us to disdain "boring" massproduced rock lite in favor of the canonical standards he unlocked in the vaults of Norton Records.

Sure, there's quite a bit of junk out there. But for Greenberg to set up a hierarchy of taste for music that is, by definition, anarchic and classless is an off-target move to lower Aesthetica. Good rock 'n' roll appeals to prurient interests and relies on reproductive rhythms as much as artistic ones. In other words, rock's vulgar! We love you, Corey, but we're talkin' mongrel rather than Russian wolfhound here. Let the "old farts" (remember them?) deal with taxonomies of taste-instead, put on Joe Ely, The SubDudes, or Joan Osborne's live version of "Right Hand Man" and remember that good rock 'n' roll is everywhere, not just consigned to esoteric dust bins.

> Greg Comnes Tampa, Fla.

Horns? You're Darn Tootin' Dear Editor:

In his October 1996 "Mondo Audio," Ken Kessler takes a stab at horn-loaded loudspeakers. He remarks that owners of tube equipment, of single-ended amps in particular, are the only ones who have any use for horns. The implication is that the high efficiency of horns is, in and of itself, the only useful thing about them and that they are not inherently a hi-fi product.

No doubt about it, if you only have a 12-watt amp, a sensitivity of 102 dB is a dandy thing to have. However, if you drive a well-designed set of horns with a modern mid- to high-powered amplifier, you will discover other qualities Kessler doesn't tell us about, such as startling transients, bowling-ball bass, and vocalists breathing down your neck.

I'm not making this up. The idea behind horns is simple but effective. By mechanically amplifying the sounds coming from the cone, you needn't drive it nearly as hard. You also couple the air in the room to the air in front of the cone more effectively. It makes for presence you wouldn't believe.

I didn't begin building horns until many years after my love/hate affair with tube amplifiers was over. And I'm not running low power. The amp I use is a 325-watt/channel MOS-FET. It's hooked up to a set of folded three-way corner jobs the size of washing machines.

It's a good thing I live in a cinder-block structure. I've dimmed house lights and shifted the gears of cooling fans with this "1930s cinema rig," as Kessler puts it. The horns have not disappointed.

Horns are no longer in fashion, because they are big. Period. And that's a shame, because today's program material sounds so good on them. I have never understood why, as the signal gets cleaner and its dynamic range becomes wider, speakers become smaller and more anemic. Don't even get me started on home theater; *real* theaters use horns.

Nowadays, people spend hundreds of dollars on cable in the name of recovering all the signal, only to send it to shoebox-size speakers. Then they use a subwoofer, which is tantamount to slapping a patch on a hole. I've heard these systems. The bass certainly goes down low, but it is rubbery and fake—disembodied. And half the time, none of the levels are matched right. No wonder these systems are in a continual state of "upgrade"! You really want to upgrade? Go get a set of horns.

Matthew Holup Spencer, Mass.

Repair and Cherish

Dear Editor:

I enjoyed Ken Kessler's "Mondo Audio" column in the November 1996 issue, in which he asks people to bury their old equipment and marry the new. Granted, there is some fantastic new stuff on the market, and sometimes I buy it. But I also relish the old equipment from the '60s, '70s, and '80s. (I guess my age is showing; I re-

member 78s.) For me, the progress of reproduced sound is a miracle of our age, and what has preceded us should not just be buried but cherished.

While it is true that some people may have unrealistic expectations about repairing equipment, I am amazed how few repairs most things need and how minor most repairs are. A lot of old equipment is still working as well as the day it was made. Talk about value!

Richard Bourain Santa Barbara, Cal.

Frothing Over Foam

Dear Editor:

Your October 1996 "Audioclinic" had a question about replacing rotted speaker foam. I recently had to do this for the second time and am very pleased with the outcome.

I have an old pair of Dahlquist DQ10 speakers and had to replace the foam surround in one woofer about five years ago. I sent it back to Dahlquist; the job took several weeks, and it cost about what a new woofer would cost.

A few weeks ago, I found that the other woofer had developed the same problem. This time I contacted one of your advertisers, New Foam. They were very helpful on the phone. I sent the woofer out on a Tuesday, and it was back, fully repaired, the following week! New Foam's price was half of what I had paid previously. I recommend the company highly.

David Adler Clark, N.J.

AdMIT It

Dear Editor:

Music Interface Technologies would like to respond to Dennis Colin's letter (December 1996) regarding our ad. We agree with Mr. Colin in his analysis of passive audio product advertising. With research facilities containing over \$500,000 worth of sophisticated test and measurement equipment from such companies as Hewlett-Packard, Fluke, and Textronix, MIT prides itself on being a measurement-based technology leader in high-end audio. In fact, MIT supplies some leading high-end speaker companies with support for their passive component engineering needs in areas such as crossover design. As a company founded on scientific methods and engineering skill,

The Heart of a High-End Home Theater Mere Mortals Can Afford.



carly 15 years ago, B&K Components, Ltd. of Buffalo, NY, started out with an idea. If we produced wonderful-sounding components, and kept prices low, we knew we'd win a reputation for making High End audio affordable.

Critics took notice, "B&K offers exceptional sound at a remarkable value". We have won numerous "Best Buy" awards from leading hi-fi publications—coveted recognition that is only awarded to the very best models in each product category.

"B&K's components offer good value. They sound great!" - Sensible Sound

Can I hear it?

You bet you can! You don't need a critic's "golden ears". You need only normal ears and a love of music or movies. The superior sound quality of B&K is obvious, not subtle. With any style of music or film soundtrack - the harmonics just sound right. We bring out the beauty of music, and put you in the action.

Why are your prices so low?

We keep our circuits simple. Less is more. Fewer parts and shorter signal paths mean better sound, This allows us to buy the best parts at the best price.

But that is only part of the story.

Because the human ear is the ultimate—the only arbiter of sound quality, we regularly pull gear off the production line and listen to it. B&K's absolute dedication to sound quality is the reason so many have fallen in love with our components.



B&K's new surround sound components are powered by the 24-bit Motorola 56000 DSP.

Our products speak for themselves.

Do you hear the bite of the cymbal? The energy and emotion of the soundtrack? Do the voices sound right? Do you hear the beauty of a solo violin? If you get the harmonics right...if you reproduce vocal and instruments correctly...then everything else typically falls into place, including detail, resolution, clarity, imaging, soundstage, rhythm, pace, timing. And getting the movie effects, voices, and music right makes our

audio/video system the complete package for both music and movies.

"B&K Components, Ltd. has become one of America's leading manufacturers of affordable, high-quality audio electronics...providing musical, reliable preamplifiers and power amplifiers within the budget of virtually any music lover."-Hi-Fi Heretic

Powered by Motorola[™].

B&K is developing a family of consumer audio/video products based on the Motorola* 56000 Series 24-bit DSP processors. Chosen as an Alpha development site by Motorola for the 56000 Series, B&K contributes to the Motorola effort to design, develop, and test their newest state-of-the-art digital signal processors. B&K is leading the way with the first Dolby Digital³ (AC3) preamp tuner/processor powered by the Motorola 56009 DSP processor, the AVP1030. Please take the time to listen to B&K's components and judge for yourself. At B&K, high end A/V means high performance, not high price.



Call 800-543-5252, 716-656-0023 or fax 716-656-1291 for a dealer near you. B&K Components, Ltd., 2100 Old Union Road., Buffalo, New York 14227

MIT also takes offense at many audio cable advertisements that make preposterous claims. Such ads cast an unfortunate shadow over the entire industry.

Mr. Colin's criticism is based on our differing definitions of efficiency. Some background on the technology and terminology represented in our graphs might be helpful. Two criteria are depicted in the graphs: Final Energy Component and Efficiency. These criteria follow from our fundamental discovery that musical energy is momentarily stored in the cable during its flow between audio components.

In its electrical form, a musical signal comprises voltage and current. Capacitors store energy in the form of voltage in their electrical fields, and inductors store energy in the form of current in their magnetic fields. These storage phenomena occur in cables because of the inductances and capacitances intrinsic to all cables.

Because of these storage phenomena, MIT views (we believe correctly) an audio cable as an electrical energy-storage device, and we refer to the total amount of energy stored in the cable as the Final Energy Component. The formulas relating inductance and current—and voltage and capacitance—to the amount of energy stored in each (given in joules) can be found in any basic electrical engineering or physics text.

The result is that a speaker, for example, receives two sources of musical energy during operation: that from the amplifier, which is directly coupled to the speaker, and that of the smaller amount of energy that is briefly stored in the magnetic and electrostatic fields of the cable and then supplied to the load.

When one works out the numbers, the amount of energy stored in a typical audio cable is on the order of microjoules. While this appears to be a small amount of energy, we have found that it has audible significance out of all proportion to its measured magnitude. Please note that, though in the graph of Final Energy Component the energy value of ordinary 12-gauge zip cord has been normalized to a maximum of 1 joule to better facilitate comparison, the relative values and curve shapes are correctly scaled for all compared cables.

Our ability to measure and quantify the energy storage and transfer characteristics of cables is a major breakthrough in highend audio, because we have found that this is audibly significant in two ways. First, audio cables store energy in a nonlinear manner with respect to frequency. This is indicated by the top graph in our ad, Final Energy Component. Second, energy that is stored in audio cables is not always efficiently transported to the load, as indicated in the second graph in our ad, labeled Efficiency. Efficiency, like the Final Energy Component, is also not linear with respect to frequency.

Efficiency is measured and scaled in a bewildering variety of ways from one scientific or engineering field to another. In our graphs, efficiency relates to how much of the Final Energy Component is ultimately transported to the load as in-phase power. This means that some of the energy stored in a cable as voltage and current is released to the load with voltage and current out of correct (that is to say, original) phase. This condition results in the out-of-phase energy manifesting itself as noise. The graph of this behavior, apparently the source of Mr. Colin's criticism, indicates that Efficiency is found to be especially poor in ordinary audio cables at low frequencies, such as at 60 Hz.

To correct for these anomalies, MIT developed and patented Output Terminator technology. Our Output Terminators are passive networks placed near the ends of our audio cables. They serve to increase and linearize the Final Energy Component and to ensure efficient energy transportation to the load with less noise. The result is better bass, clearer midrange, smoother highs, and superior image focus and soundstaging when compared to "just cable."

It is important to recognize that the MIT Efficiency graph applies only to the energy that is stored in the cable and then released to the load. The Efficiency graph does not apply to the energy that is directly coupled to the load.

The efficiency improvement to which Mr. Colin seems to refer in his comment about rewiring his house is related to the directly coupled energy transfer. Mr. Colin can improve this efficiency through power-factor correction, a technique used in industrial applications and actually required by a power company in severe cases of low power factor. We can help Mr. Colin achieve an improvement in this area of energy transfer. Our patented Z-Circuitry, found

in some of our Z-Series AC power-line conditioning products, provides power-factor correction while reducing noise on the AC line, an effect lauded by many critical listeners as being crucial to overall audio system performance.

MIT's Z-Circuitry and Output Terminator technologies are distinguished by the fact that the Z-Circuitry operates on the full AC potential, while the Output Terminator technology described in our ad operates only on the energy that is stored in, and then transported out of, the cable itself.

To illustrate this point using Mr. Colin's example, if he were to wire his home with MIT Terminator Interfaces, the graphs would apply only to the 60-Hz energy that is stored within the wiring. Because of the relatively small amounts of energy involved, as mentioned above, this would have a measurable but (unfortunately) negligible effect on his power bill.

We believe our definition of Efficiency is legitimate, however narrowly circumscribed, and we also believe that Efficiency is the best way to describe the phenomenon we have identified.

We apologize for any confusion resulting from our ad not containing a definition of Efficiency as we use the term, and we will attempt to clarify this in future ads. However, we stand by the scientific results presented in our ad.

Under our 30-day, no-risk purchase plan, anyone can experience the overall sound quality improvement that our Output Terminator technology makes. We invite Mr. Colin, and other music lovers, to try our MITerminator Interfaces under this risk-free plan. We are confident that most listeners will agree that the sonic benefits of our technology are genuine and that MIT's definition of Effiency is valid.

Bruce A. Brisson,
Director of Research and Development
Timothy A. Brisson,
Director of Engineering
Music Interface Technologies
Auburn, Cal.

Dozen Doesn't Do It

Dear Editor:

In the November 1996 "Spectrum," Ivan Berger discusses the inside-out coaxial speaker used in Eastern Acoustic Works' Model CP621 Phase Aligned Array speaker.

The Spectacular Sound of Paradigm Reference!

"Phenomenal...Highly Recommended!"

- Don Keele, Audio Magazine

"Skin Tingling...Truly Topnotch."

- Indian Hirsch, Stereo Review

"Outstanding...! Surrender..."

- Greg Petan, Audio Adventure

"Extraordinary...Bravo Paradigm!"

- Andrew Marshall, Audio Ideas Guide

"Stunning...Too Good To Be True!"

- Ernie Fisher, Inner Ear Report

"Among the Best I Have Heard."

Kenneth Duke, Sensible Sound



ith years of design expertise and a state-of-the-art in-house R&D facility, Paradigm engineers and acousticians set out to build the world's finest speakers, regardless of cost! The result is Paradigm Reference...electrifying and eminently satisfying high-end speaker systems that bring you closer than ever to the live event!

And, while this stunning performance heightens the sheer enjoyment of music, it is equally important for the best in home theater sound, especially now with the arrival of digital AC-3.

We invite you to visit your nearest Authorized Paradigm Reference Dealer and experience this astonishing new reference standard in music and home theater sound for yourself!





















PARADIGM® REFERENCE

For more information visit your nearest Authorized Paradigm Reference Dealer or write: AudioStream, MPO Box 2410, Niagara Falls, NY 14302 (905) 632-0180 In Canada: Paradigm, 101 Hanlan Rd., Woodbridge, ON L4L 3P5 (905) 850-2889 Website: www.paradigm.ca

In describing the design, Berger states that the six 5¼-inch woofers around the rim of the tweeter horn's flare combine "to provide the effective radiating diameter of a 21-inch woofer." This diameter seems awfully large. Could Berger mean a 12-inch woofer?

Tom Ace San Francisco, Cal.

Author's Reply: No, I don't mean 12-inch. The area of the individual drivers does, indeed, add up to about 130 square inches, not that much larger than the 113 square inches of a 12-inch cone, or equivalent to about a 13-inch cone. But at bass frequencies, these drivers couple together to act like a driver the size of the total array. If the unit as a whole is 24 inches across, and each cone is about 1½ inches in from the edge, then the circle of cones does have a diameter of just about 21 inches. At higher frequencies, the drivers no longer couple but instead act as individual 5¼-inch midranges.—I.B.

Direct Stream Critical

Dear Editor:

I have two questions about John Eargle's "Currents" (October 1996), in which he discusses Sony's Direct Stream Digital (DSD) recording process.

First and foremost: Have people's ears changed? The last time I checked, most people's hearing stopped at roughly 16 kHz, so who gives a damn about response to 100 kHz?

Second, Eargle mentions a Schoeps microphone (a brand I've never heard of, despite 30 years as a stage musician) but does not mention the brands of the other equipment in the chain. Is there a reason why we're being kept in the dark about them?

Edward George French Dallas, Tex.

Editor's Reply: Although it is true that most people cannot hear much beyond 16 kHz, an ideal sound system would have flat response up to the limits of the most acute listener's hearing, which would actually be somewhere slightly above 20 kHz. And while DSD's 100 kHz goes well beyond that, the system's bit capacity can be reallocated to get lower noise in the audio band, or more audio channels, instead of 100-kHz response. In practice, some of the extra re-

sponse is bound to be traded off for quietness or extra channels most of the time.

Schoeps condenser microphones are more commonly used for recording than for stage performances, unless those performances are being recorded live. Eargle says that the mike preamps were made by Avalon, an Australian manufacturer. The signals from the preamps were fed directly to the recording system.—*I.B.*

Blind Ambition

Dear Editor:

After reading Peter Aczel's letter in the November 1996 issue, I have a few thoughts on the subject of A/B/X testing, arising from this question: If A/B/X testing is, as many listeners feel, inherently flawed, there should be a reason. But what would it be?

I have personally experienced the diminishment of audible differences that matching output levels introduces into sighted A/B comparisons and the further elimination of differences introduced by making the same test blind. It's quite an education for an open-minded audiophile to do matched-level blind comparisons for the first time. After reading and thinking about both sides of the debate for years, it occurred to me where the flaw in such comparisons may lie. It certainly doesn't lie in matching levels or any other of the methodologies mentioned by Mr. Aczel, save one: blind listening conditions.

The need to eliminate the "placebo effect" in critical listening is clear, but I have begun to question whether it can be done without diminishing perceptive ability. Consider that the placebo effect refers in medical research to the effect unconscious processes have on the body: that is, psychological cause, mechanistic effect. For such investigations, double-blind test protocol proves invaluable. But in listening tests, blind conditions have been used to eliminate delusional thoughts arising from the unconscious. This is accomplished by disallowing assimilation to the conscious (and hence, unconscious) of which component is being listened to. The question is: Can we do this without deleterious effect? Isn't perception a process as likely enhanced as it is damaged by the conscious/unconscious link? Isn't it self-evident that when any perceptual activity is at its most acute, unconscious processes invariably play an integral and enhancing role? Have we, in a well-intentioned attempt to eliminate the delusional component in critical listening, thrown the baby out with the bath water?

In simplest terms, perhaps hearing acuity is improved when we know what we're listening to. Critical perception of audible cues seems improved, possibly because of memory enhancement in long-term comparisons. (Diminishment to the effect of memory may explain why some listeners characterize blind tests as stressful and confusing.) If this is eventually shown to be true, we move backwards somewhat in our belief in rigorously established quality differences with blind comparison tests, since we then appreciate that there may be no precise way to differentiate negative and positive unconscious effects on perception. Even so, we wouldn't be back to square one; we know that A/B/X comparisons give more information than they mask. The magnitude of audible differences falling below the A/B/X detection threshold is comparatively small. But even these magnitudes might explain how the differences listeners nearly universally report disappear under blind conditions. The relative importance assigned to those differences in aesthetic terms would be back in the subjective realm and, of course, worthy of investigation and debate.

We should begin to question the assumption that blind comparison testing is predicated upon: that the inadequately termed "placebo effect" can have only negative impact on the activity of critical listening. Perhaps a few parallels might illustrate the general type and magnitude of the phenomena in question: fuzzy intelligence in recent powerful digital programs or, in audio, dither improving the audibility of very low-level signals in digital processing. Subtle, perhaps, but possibly important.

Dave King New York, N.Y.

Editor's Reply: This is an issue we hope to explore in depth in the future. Briefly, for now: I know of no evidence that properly conducted blind listening tests obscure genuine sonic differences. Quite the contrary, in fact. Controlled comparisons of long-term, open listening versus blind listening suggest that the latter is actually a more sensitive (as well as more reliable) discriminator of such differences.—M.R.

Adcom would like to make this perfectly clear.

Regardless of how sophisticated your stereo and video system is, it may never achieve its full performance if plugged directly into an AC outlet. Raw and unprocessed AC power can severely diminish the clarity of audio signals and reduce the resolution of your video picture.

ADCOM's ACE-515 AC Enhancer significantly improves the performance capabilities of your system by filtering and processing raw AC power, unveiling a pure, noise-free power source.

Listen To The Critics

"...the effective suppression of AC 'RF hash' by the ACE-515 improved clarity and lowered noise in all three CD players...the significant improvements in instrumental and vocal harmonic retrieval and hall ambience are superb... it simply appears to allow musical information to be passed through to the listener with less veil and electronic 'haze.'"

—Lewis Lipnick, Stereophile, Vol. 11 No. 4, April 1988.

Recommended accessory in *Stereophile*, Vol. 12 No. 4, April 1989.

Line Protection: It Pays For Itself

The ACE-515 also protects your valuable equipment from harmful high-voltage spikes and surges. And, its sequential turn-on/turn-off control circuit guards your speakers from disturbing, damaging thumps.

Again, The Critics Agree

"Electronic equipment (especially digital audio gear) is vulnerable to both annoying and catastrophic power-line problems. Your stereo gear should have line spike and surge protection, with hash filters thrown in too. Line protection—you can pay a little for it now, or you can pay a lot for it later."

-Ken Pohlman, AUDIO, November 1987.

For a modest investment, the ADCOM ACE-515 enhances both audio and video clarity while protecting your equipment from damaging line voltage disturbances. Once again, ADCOM lives up to its reputation of offering superior performance at a reasonable cost. For complete technical data, please visit your Adcom dealer. You'll discover the ACE-515 is more than an accessory. It's a necessity.





WHAT'S NEW



has both preamplevel and speakerlevel inputs and incorporates an active compensation circuit and a level control. Crossover frequency is variable from 45 to 150 Hz. Rated frequency response is 17 to 120 Hz. ±3 dB, and peak output is rated at 116 dB SPL.

ADS POWERED SUBWOOFER

The SW500's shielded 12-inch driver has a 2-inch voice coil and operates in a fourth-order bandpass cabinet with a rear vent. The built-in 250-watt amp

The cabinet is available în cherry veneer or painted black oak, to match ADS MV-series tower speakers. Price: \$1,500 each. For literature, circle No. 100

N H T SPEAKER

The three-way 2.5i speaker, an upgraded version of NHT's 2.5, uses a 1-inch aluminum-dome tweeter, a 61/2-inch midrange, and a side-mounted 8-inch polypropylene woofer with an oversized voice coil that is said to minimize distortion at low frequencies. The system also can be biamped, with the woofer driven by an external amp. Rated frequency range is 29 Hz to 25 kHz, and sensitivity is pegged at 86 dB. The slim enclosure, finished in high-gloss black laminate, measures $38 \times 7 \times 15^{1/2}$ inches. Price: \$1,300 per pair.

For literature, circle No. 102



ENERGY SPEAKER

The Audissev A3+2's Asymmetrical Bipolar Radiation is said to present the spacious soundstage of a bipolar speaker yet retain the pinpoint imaging of a forward-radiating design. To do so. the front baffle has a 1-inch dome tweeter and two 51/2-inch cone woofers: another 1-inch tweeter and 5½-inch woofer are on the rear baffle, but the rear-radiated fullrange sound is reduced in level by 3 dB. Rated frequency response is 30 Hz to 25 kHz, ±3 dB. The rigid. braced tower measures 401/4 x 71/2 x 13 inches and comes with highgloss black top and bottom caps and spiked feet. Price: \$1,200 per pair. For literature, circle No. 101



Vandersteen Speaker


ike the Vandersteen Model 1B, which it replaces, the Model 1C uses a first-order crossover with both woofer and tweeter connected

in positive polarity for better blending and resolution, a filledpolycone 8-inch woofer with 40-ounce magnet and die-cast basket, and a 1-inch critically damped metal-alloy dome tweeter. In the Model 1C, however, the woofer and tweeter are more tightly grouped, the driver alignment has been recalibrated for use with the optional Model 1 bases, and the crossover has a new circuit-board design and enhanced compensation circuitry. Rated frequency response (±3 dB) is 38 Hz to 22.5 kHz on axis, 38 Hz

to 15.8 kHz 30° off axis; sensitivity is 90 dB, and impedance is 6.8 ohms, ±2 ohms. Price \$715 per pair; bases, \$85 per pair. For literature, circle No. 103



Make enough trouble and people always start talking



At Carver, we've found that making trouble is usually the first step in making real audio progress. For nearly twenty years we've built audio components around controversial design concepts in order to break through traditional price/performance barriers.

The three amplifiers shown here continue that tradition. The awesome Lightstar Reference is our most articulate technical statement ever as well as Carver's blueprint for the future. The lessons we learned during its development are now common denominators for every Carver amplifier design. As a result, people are talking about the latest Carver amplifiers in terms usually reserved for far more expensive models, such as "innovative," "powerful," and even "magic."

To achieve this level of performance, technology and value in a single precision chassis, we design and build these amplifiers in our own factory just outside Seattle, Washington. Hear the technology that has the experts talking at your authorized Carver dealer.

Carver Research Lightstar Reference Amplifier

Recommended Component, Stereophile, April 1996 (Vol. 19, No. 4)

"Innovative, powerful (350 Wpc) power amplifier that impressed RD [Robert Deutsch] with its dynamics and sense of power in reserve, while sounding impressively neutral."

Carver TFM-35x THX Amplifier

Stereophile Guide to Home Theater, Fall 1996 (Vol. 2, No. 3), Robert Deutsch

"It's very modestly priced but doesn't sound like it...There are two groups of audiophiles to whom I particularly recommend the TFM-35x: those who are drawn to the tonal qualities of tube amplifiers but don't want the responsibility of their care and feeding, and those who are attracted to the sound of the Carver Lightstar Reference but deterred by the price...In the right system, it can give the big boys a good run for their money."

Carver AV-806x Multi-channel Amplifier

Recommended Component, Stereophile, April 1996 (Vol. 19, No. 4)

"I was expecting competent performance; what I got instead was magic,' enthused TJN [Thomas J. Norton] about the six-channel Carver...
'My favorite current multichannel amp."

Carver Corporation, P.O. Box 1237, Lynnwood, WA 98046 For authorized dealer locations call (206) 775-1202 http://www.carver.com

WHAT'S NEW


Tribute S-Video Amp



distributes S-video signals across distances previously thought impractical for uncompromised S-video signal transfer. Claimed to maintain S-video signal integrity through 500 feet of cable, the SA 1.3 has two S-video outputs with discrete amplifiers, independent controls for chroma and luminance gain, and broad- and narrow-band cable compensation. The unit works with S-video in NTSC, PAL, and SECAM standards and has a pair of composite video outputs for TVs that lack S-video connectors. Price: \$650. For literature, circle No. 104

Atlantic Technology Powered Subwoofer

The 8-inch long-throw driver in Atlantic Technology's 162 PBM subwoofer, powered by a built-in 75-watt amplifier, is said to produce high output levels throughout its operating range of 20 to 150 Hz. Taller and slimmer than typical competitors, the sealed system has low-level and speaker-level inputs and a steep, 24-dB/octave low-pass filter variable between 60 and 125 Hz. A signal-sensing circuit turns the sub on automatically and switches it to standby mode after



10 minutes of no signal: status is indicated by a dual-color LED. A phase-inversion switch and gain control enable easy room and system matching. Price: \$299 each. For literature, circle No. 106

Toshiba DVD Player

The SD-3006 plays DVDs and CDs. Its audio facilities include two pairs of analog outputs and a digital output for Dolby Digital (AC-3) or standard PCM signals. Other outputs include composite video and S-video, as well as a color-difference jack (a type of component-video output) to feed high-end line-scanning converters and displays. Programs can be viewed in standard 4:3 format, letterboxed (for large-screen and standard TVs), or in a special 16:9 anamorphic mode (for widescreen TVs).

A parental control system enables you to lock out playback of DVDs by children on the basis of the films' MPAA ratings. The supplied universal remote control can command a TV set, VCR, and cable box in addition to the player. Price: \$699. For literature, circle No. 107



NOT AT A PARTY OF THE PARTY OF

TANDBERG FM TUNER

Class-A circuitry is used for the audio section of the TPT 4031. Its front end has digitally controlled tuned circuits; the first RF amplification stage has dual-gate MOS-FETs. The tuner is remote controlled and has nonvolatile memories for 16 preset

stations. Rated sensitivity for 50-dB quieting is 17.2 dBf in mono, 37.2 dBf in stereo; rated S/N is 82 dB in mono and 78 dB in stereo, and alternate-channel selectivity is greater than 100 dB. Price: \$1,595. For literature, circle No.105

Yamaha A/V Receiver

The RX-V990 has five RCA jacks on its rear panel to accept the output of an accessory Dolby Digital (AC-3) decoder (or other 5.1-channel source) in addition to four audio-only and four A/V inputs, the latter equipped with S-video jacks. Two Cinema DSP modes are included for Dolby Pro Logic Surround sources, as are numerous hall ambience

modes for music and music videos. The amp section delivers 100 watts each to the three front channels and 25 watts each to the surround channels. A learning remote and 40 random-access AM/FM station presets round out some of this receiver's features. Price: \$999.

For literature, circle No. 108







The Faraday ring may look insignificant. But it's this tiny component that gives the A Series its huge dynamic range.

By counteracting rising impedance in the voice coil, it allows more power into the tweeter. And with more power going in, you get more power out.

Even the highest frequencies sing out loud and clear, making the A Series the ideal speakers for the faithful reproduction of today's digital music and film recordings.

The Faraday ring is just one of many small, but vitally important components that make the new A Series so special. And there's only one place good enough for it. The beautiful box we put it in.





Sound hits you at a speed of 760 mph.





Light hits you at a speed of 671,000,000 mph.



Toshiba DVD makes it actually feel like it.

Your pulse races. Your gut quivers. That little vein in your forehead is throbbing. Senses-meet Toshiba DVD.

PLEASE, NO TALKING DURING THE SHOW

At Toshiba, we've developed the technology that fits up to 133 minutes of heart-pounding video and audio, normally reserved for the finest cineplexes, for use at home on a disc the size of a CD. Picture quality that's three times better than VHS and audio recorded in full Dolby Digital Surround Sound® on six discrete channels. And, our models can even play your favorite compact discs.



NO WAITING, NO FADING, NO RENOVATING

Because the discs are read by laser, there is never any need to rewind a DVD. And, there's no chance of your favorite DVD deteriorating with every play like a VHS tape. Finally, you won't have to build an addition to your home to hold your DVDs. The packages are as streamlined and efficient as the discs themselves.

TALL, SHORT, OR FRENCH-WE'RE READY FOR ANYTHING

Many DVD movies will come with some of the most incredible options only Hollywood and Toshiba could dream of, including the ability to change the format of the movie to fit any television you play it through, from regular size to widescreen; language tracks of up to eight different languages ranging from English to French; subtitles in up to 32 different languages; the ability to view the same scene of a movie from any of up to nine remote-controlled angles; or multiple endings to the same movie. If the feature is on the disc. Toshiba DVD players are ready for it.

YEAH, SO?

We believe your senses will thank you for this complete and total assault. As soon as they're out of traction.

Toshiba DVD



You've got senses. Use them.

For more information, call 1-800-346-6672.

TOSHIBA

http://www.dvd.toshiba.com

AUDIO CLINIC

JOSEPH GIOVANELLI

Getting More Volume

How can I get more volume from my power amplifier and sub/sat system? If I buy another power amplifier and biamp the speakers, would that help? I want them to handle extremely loud rock and still sound good with quiet acoustic guitar music.—Phil Wall, Renton, Wash.

A speaker can produce only so much sound level without being damaged by excessive input power. Speakers tend to sound coarse and gritty as they near their output limit, or, on a sudden bass transient, the voice coils may produce a sharp snap as they hit the magnet structure (which may damage the coils). If you hear either of these symptoms, lower the volume; you cannot obtain more output.

Is the sub powered or passive? If the latter, then biamping the system—driving the subwoofer and the satellites with separate amplifiers and high-pass filtering the satellites—should result in higher sound levels because the satellites will be relieved of lowbass duties and will play louder and cleaner. But if you are already using a powered sub that has built-in low- and high-pass filters, there will be limits on how loud the system will play.

Perhaps your amplifier is too low-powered and you are pushing it into clipping, which may also result in audible distortion. The amplifier should have significant reserves of power to handle sudden dynamic peaks.

Achieving higher sound pressure levels may require larger, multidriver main speakers, a more powerful amplifier, or a second subwoofer. You should also consider trying horn-loaded speakers whose rated sensitivity is very high, 96 to 100 dB SPL. These can produce very high sound levels—albeit, perhaps, at some loss of musical accuracy—with very low distortion.

Foreign FM Connectors

The plug on my 75-ohm FM antenna does not match the 75-ohm input jack on my receiver. The antenna plug has an internally threaded barrel with a hexagonal

rim; the jack has a smooth barrel, like an oversize RCA plug, and a thin tube going down the middle. How can I connect them?—G. F. McCarthy, Astoria, N.Y.

Your receiver apparently has a European-style antenna jack. Luckily, Radio Shack has an adaptor (Catalog No. 278-265) that will solve your problem for \$1.99.

Proper Storage of CDs

Because of space limitations, I put two CDs in one jewel box, one on top of the other. If the upper CD's playing side is touching the label side of the CD below, is this bad? Storing discs "label to label" is not as convenient, but is it preferable? Can I extend this to storing three or four discs in one box?—Anthony Hudaverdi, Santa Monica, Cal.

I do not like the surfaces of CDs to touch, however they're stored—label to label or any other way. Stacking three or four CDs in a single jewel box is even worse: The holding spindles are not designed to secure that many discs, and scuffing can occur when such boxes are transported.

Packaging designers and record companies have become more creative lately, producing jewel boxes no thicker than a single case. Yet these boxes can accommodate two CDs that don't touch each other because of a hinged plastic panel that folds out to reveal the second disc. Two-disc sets from Ryko, Delos, and Time/Life Records are notable in this regard. I have not been successful in locating a source for spare two-disc boxes, but if sufficient demand arises, I'm sure they will be sold by themselves.

Distortion of Choral Passages

I have a CD transport with a coaxial digital output and a CD changer with an optical (Toslink) digital output. These are connected to a Theta Digital jitter-reduction box and the latter to a mid-priced D/A converter. The system sounds fine except for audible distortion during loud choral passages (especially with female voices) and on some loud instrumental passages. The distortion sounds like a highly modulated LP played with an old noncompliant phono cartridge

from the '50s. Cures have been suggested by everyone from a friend, who recommends AC power conditioners for the digital gear, to a high-end dealer who wishes me to part with most of my savings. The distortion is present through speakers as well as electrostatic headphones and is more noticeable with the CD changer's optical output than the transport's coaxial source.—Eduardo A. Benet, Key Biscayne, Fla.

The most likely explanations are that there is something wrong with your D/A converter that is causing it to distort (which should be reparable) or that the input circuits ahead of your preamplifier's volume control are overloading on highlevel passages. Choral works are tricky to reproduce at best, and a little bit of overload will cause them to sound like mistracked LPs. DB Systems (Main St., Rindge Center, N.H. 03461; 603/899-5121) has output attenuators that can be inserted between your CD player or D/A converter and your preamplifier's input. You will likely need to attenuate the signal by 6 dB or more to solve this problem. You can prove that the distortion is the result of overload if your D/A converter has a headphone output: Listen through dynamic 'phones, not electrostatics, to see if you still hear the distortion.

If you determine that preamp overload is not the problem, try bypassing the jitter-reduction box and the outboard D/A converter entirely. Use the CD changer's internal converter, plugging it into your system directly. If you don't hear the distortion, then at least you have isolated the problem to the transport, the jitter reducer, or the outboard D/A converter.

Laserdisc Interference

When playing laserdiscs, I often hear two guys talking with each other on ham radio; it comes through my center-channel speaker loud and clear. I never hear this interference when I'm playing other program sources. What can I do to eliminate it?—Name withheld

If you have a problem or question about audio, write to Mr. Joseph Giovanelli at AUDIO Magazine, 1633 Broadway, New York, N.Y. 10019, or via e-mail at JOEGIO@delphi.com. All letters are answered. In the event that your letter is chosen by Mr. Giovanelli to appear in Audioclinic, please indicate if your name or address should be withheld. Please enclose a stamped, self-addressed envelope.

Introducing The *Tower* Series By Henry Kloss.

Cambridge SoundWorks' new Tower series speakers combine musical accuracy, very natural tonal balance, precise stereo imaging and an incredibly dynamic presence - all without reinventing the laws of physics.



"The soundstage of the Towers was stable, deep, and richly three-dimensional...unfettered, solid bass to below 30Hz...an uncommon value." Audio, Jan. 1997

Our new Tower series of speakers was designed by Audio Hall of Fame member Henry Kloss (founder of AR, KLH & Advent). They have the wide range, precise stereo imaging and natural tonal balance of our acclaimed Ensemble[®] series and add improvements in efficiency; dynamic range and "presence."

The result is somewhat unusual: speakers combining the dynamic presence of high-efficiency studio monitors, and the precise musical accuracy and pinpoint imaging of low-efficiency "reference" speakers.

Tower III by Henry Kloss"

Tower III is a two-way design using a wide-dispersion tweeter and a single 8" woofer. It combines high sensitivity and outstanding dynamic range with the natural, wide-range sound (including terrific bass) of a generously-proportioned cabinet. It has been carefully "voiced" by Henry Kloss for superb tonal balance and precise stereo imaging. These benefits come at a much lower cost than superficially similar models through a combination of Henry Kloss' design expertise. plus Cambridge SoundWorks' highly efficient direct-to-the-consumer sales policy. Tower III is the most affordable high-performance floorstanding speaker we know of.

Like other models in the series, Tower III is magnetically shielded and features removable black grilles, fully-finished cabinets (front and rear) and gold-plated binding posts. Finished in black ash vinyl. Factory-direct price: \$599 pr.

Tower II by Henry Kloss

Tower II is a three-way system substantially larger than Tower III. It has two 8" woofers, a 5 1/4"

midrange, and a 1" soft-dome tweeter.

The large cone area of Tower II's drivers contributes to an effortless sound quality, giving music a strong feeling of "presence." That presence, along with Tower II's smooth, musical octave-to-octave tonal balance and precise stereo imaging, produce what we think is the finest speaker system ever offered under \$1,000.

Tower II is finished in vinyl that simulates black ash or Vermont walnut. Bi-wire/bi-amp capable.

Factory-direct price: \$999 pr.

"Tower II can generate the gut-wrenching bass and do justice to a first-rate music system. To top it off, the price is right!"

Stereo Review

Tower by Henry Kloss™

The flagship of the series is the three-way, bipolar Tower by Henry Kloss. Bipolar dispersion helps eliminate the "point source" effect of directradiator speakers, and ensures a proper stereo effect in many listening positions.

Tower features two forward-facing 8" woofers; a forward-facing 5 1/4" midrange driver; a 1" softdome tweeter; and separate rearward-facing midrange and tweeter units identical to those used in front.

Because it has even more cone area, Tower's feeling of "presence" is, if anything, stronger than that of Tower II. That presence, when combined with the three-dimensional sound of Tower's bipolar design, results in sound that is nothing short of incredible. Available in lacquered walnut or black ash veneers, Tower is one of the finest speakers ever offered. Bi-wire/bi-amp capable.

Factory-direct price: \$1,499 pr.

CenterStage by Henry Kloss™

CenterStage is a two-way, three-driver center channel speaker that complements our Tower speakers. Its bass reach is greater than most center speakers, and the dynamic range of its long-throw drivers handles the most demanding of soundtracks. Finished in black vinyl.

Factory-direct price: \$349

The Surround® by Henry Kloss

You can create a complete home theater sound system using CenterStage and any of our Tower speakers combined with our dipole radiator speaker. The Surround. Black or white.

Factory-direct price: \$399 pr.

Satisfaction Guaranteed

All three Tower speakers and CenterStage are backed by our Seven Year Parts and Labor Warranty and our 30-Day Total Satisfaction Guarantee.

To Order, For A Free Catalog, Or For The Nearest Store Location, Call

(1-800-367-4434)

CAMBRIDGE SOUNDWORKS

Critically Acclaimed. Factory-Direct.

311 Needham Street, Suite 104, Newton, MA 02164 Voice: 1-800-367-4434 Fax: 617-332-9229 Canada: 1-800-525-4434 www.hifi.com Outside U.S. or Canada: 617-332-5936

© 1997 Cambridge SoundWorks, @Ensemble is a registered trademark of Cambridge SoundWorks, Inc. KLH is a trademark of KLH. Inc. AR and Advent are trademarks of International Jensen Inc. Cambridge SoundWorks is not allilated with KLH. Advent or AR.







Since the RF interference is present only when you play laserdiscs, it is entering your system via the player itself, the video or audio interconnects, or the AC line cord. The RF could even penetrate the player directly if it is not well shielded.

Disconnect the audio and video cables from the laserdisc player. If the player has a headphone jack, put on headphones and play a laserdisc at a time when you know the RF interference is present. If you hear the interference, you know the AC cord or the player itself is responsible. Assuming the AC cord is the culprit, coil up the excess and tuck it close to the player's chassis. That alone might solve the problem. If the RF persists, try adding ferrite beads or collars made for such a purpose to the line cord. Keep the cord as short as possible so that it becomes less of an antenna.

If no interference is heard through headphones, then the player and its AC cord are not at fault. Therefore, the problem must be the A/V cables. Reconnect them, and play a disc when the interference is present. Disconnect the video cable and see if you can still hear the interference. If you can't, you have isolated the source of the problem. You must use the shortest, best-shielded video cable possible. If there is any excess, coil it up and tuck it close to the player. You might have to place some ferrite beads on the cable, near the player. If you still hear the interference, then the audio cables are at fault. Again, use cables with the best shielding possible-real braid, not spirally wound shield. Because you hear the RF only in the center channel, it may be entering your system in equal amounts through the left and right audio cables; the Dolby Pro Logic decoder would then interpret it as a mono signal and route it to the center.

If the interference still persists after the aforementioned fixes, you may have to modify your amplifier or receiver by inserting RF chokes or ferrite beads. An RF choke can be placed at each input, wired right to the connector. The other end of the choke is connected to the point that was originally wired to the input connector. You will need a choke for each channel. Try a value of perhaps 0.5 millihenry as a start. I hope you won't have to use bypass capacitors because of possible high-frequency losses.

Before you embark on this, try moving the laserdisc player and receiver to a different location in the room or elsewhere in your home. Although this is inconvenient, you may find that the interference disappears. Last, try contacting the ham operators you're hearing; they likely live nearby (or you wouldn't be getting the interference). Most hams are very knowledgeable about RF troubles and will be more than happy to help you solve the problem.

Balanced vs. Unbalanced Circuitry

What are the differences between balanced and unbalanced input circuits in power amps? What are they used for?—Derek Collins, New Port Richey, Fla.

Balanced circuits, found in some consumer audio components and most pro audio gear, will reduce hum that is picked up via the cables connected to the inputs. However, I don't believe balanced circuits are necessary in most consumer installations because interconnects are usually kept short and hum is low.

In an unbalanced circuit, one signal input connection is "hot" while the other is at ground potential. To hook up components having unbalanced connectors, you use a cable consisting of a hot center conductor surrounded by a shield, which connects to the chassis ground.

An unbalanced circuit's signal voltage alternates above and below ground potential in terms of its electrical polarity. Any hum that might penetrate the shield can induce hum voltage in the hot lead; that hum will be passed to the amplifier and speakers, where it may be audible.

In a balanced input circuit, the amplifier again has two leads that will accept signal, but in this case neither connection is grounded. Each connection is opposite in electrical polarity from its counterpart. A shielded cable is used, but with two center conductors, each connected to one of the input leads. The shield is again grounded, but it carries no signal. Any hum that penetrates the shield will induce a hum voltage into both center conductors, but the hum will have the same polarity in each conductor. However, in order for the hum to be passed to the amplifier, it would have to produce voltages with opposite polarities in the two center conductors. Inasmuch as this is not the case, the hum signals cancel at the amplifier input and no hum is heard.

Center-Channel Hiss

I drive my center-channel speaker with a mono power amp because my Dolby Pro Logic receiver has only a preamp-level center-channel output. When I turn the volume fully down, I hear a "shhh" in the center speaker; if I increase the volume of the program, the hiss disappears. (I've verified that the connections are correct.) Friends tell me this occurs because my speaker (rated for 15 to 175 watts) is very efficient.—Ferdi Mariano, via e-mail

If your speaker's sensitivity is high, your friends are right. Your speaker is not causing the hiss, but you probably wouldn't hear it if the speaker weren't so efficient at translating the noise's presumably low voltage into sound. Check the speaker's manual (or, if it's still made, its listing in our Annual Equipment Directory in the October issue) for its sensitivity rating; a figure somewhat above 90 dB is high.

The hiss could be coming from your power amp, your receiver, or both. In any case, it's generated after your receiver's volume control, or you would not hear it with the volume turned down.

If your mono amp is an early solid-state design or a tube model whose tubes have gone blue and gassy, it's probably the culprit. Turn off your system and disconnect the receiver from the amp's input. If you still hear the hiss when you turn the system back on, it must be coming from the amp. If your receiver has preamp-out and main-in jacks, you can double-check this by routing the center signal through one of the receiver's amplifier channels to see if the hiss disappears.

If the hiss disappears when the receiver is disconnected from the amp, then it must come from the receiver. You may be able to reduce or eliminate it by turning the receiver's center-channel output up and your mono amp's input level control down. If there is no input level control, you must place one between the center-channel line output of the receiver and the power amplifier input. (Switchcraft makes such a device: a standard potentiometer circuit, suitably mounted in a box equipped with all necessary input and output connectors.) Alternatively, you can buy a fixed attenuator that drops the signal about 12 dB from DB Systems (Main Street, Rindge Center, N.H. 03461; 603/899-5121).

Adding Speakers to a Mini-System

Can I connect additional speakers to a shelf system? I'm planning to buy a mini-system to save space and add additional speakers to get better sound.—Eddie Chin, via e-mail

The mini-system's modest amplifier may determine whether you can connect extra speakers. Mini-systems usually cannot handle loads of less than 6 or 8 ohms (check the owner's manual or spec sheet). If the system's existing speakers are rated at 8 ohms and you connect a second 8-ohm pair in parallel, the amplifier will see a combined load of 4 ohms, which could trigger overheating and protection-circuit shutdown.

However, you can connect a second pair of speakers in series with the first pair, which will keep the impedance high and won't stress the amplifier—so long as the amp has adequate power to drive both pairs. Many mini-systems have "mini" amplifiers, typically from 10 to 25 watts per channel, which will be ample for moderate listening levels but inadequate at a high volume level. If you choose speakers that have

high rated sensitivity—say, 93 dB SPL or higher—you'll ease the demands on the low-powered amplifier. On the other hand, series connection of loudspeakers that are not identical will result in some (probably undesirable) alteration of frequency response.

Consider simply replacing the mini-system's existing speakers with high-quality compact models if you want to improve sound quality. Just be sure to check that the new speakers' minimum power requirement can be met by your mini-system's amplifier.

Improving Weak AM Reception


I live about 50 or 60 miles from New York City and listen to its AM stations. I receive WABC and WCBS very well on all my radios, but WNYC comes in poorly. I would like to receive this station on a small pocket radio and on my hi-fi system. Is there a relatively inexpensive and simple way to do this?—Richard Aaron, Sussex, N.J.


The last I heard, WABC and WCBS, both flagship stations of large networks, had considerably more transmitter power than the nonprofit WNYC, which is why it does not come through as clearly.

The only device I know of that will boost your AM reception on a wide range of radios is the C. Crane Company's Select-A-Tenna, which can provide as much as 30 dB of signal boost. The basic model (\$57.95) is a passive tuned loop in a plastic case about 11 inches in diameter. To use the unit, you place it near your radio's antenna loop, tune to the desired station, orient the radio for best reception, and then adjust the Select-A-Tenna's tuning knob for the loudest signal.

If your house has a steel frame or metallized insulation that keeps signals out, you can use Crane's Model M (\$72.95), which includes a wire to feed out your window or tape to a windowpane.

If your tuner's antenna is not accessible but the tuner has terminals for an external AM antenna, try using the Hardwire Select-A-Tenna (also \$72.95), which can be connected to those terminals. A special remote model, the Ferrite Select-A-Tenna (\$86.95), couples to your tuner or AM radio from up to 6 feet away. For more information on these products, contact the C. Crane Co. (558 10th St., Fortuna, Cal. 95540; 800/522-8863; e-mail, ccraneco@aol.com).





are are the occasions when a British hi-fi company makes the financial pages of the major newspapers. Rarer still are the times when British companies force the hands of American companies. But the Verity Group has done both, achieving what must be the audio equivalent of turning lead into gold: The development of a wall-mountable, flat-panel loudspeaker that works. Unlike electrostatics or other classic dipoles, it doesn't need space behind it, making it an interior decorator's dream speaker.

Verity Group, which has been mentioned in this column before, is the parent company of venerable British makers Quad, Wharfedale, Mission, and Roksan. Once it found itself the owner of a quartet of complementary brands, covering a wide range of budgets and tastes, the com-

pany realized that it could justify centralizing its design headquarters, just down the road from the main Mission factory. And one of the first

projects to emanate from V-Labs, as the R&D center is known, is a design that transcends individual brand application: NXT, the technology that made Verity shares jump overnight. From 15 pence (25¢) on the morning of the announcement to 23 pence (38¢) by the end of that day,

the price went up as high as 44 pence (74¢) in the aftermath of the announcement. The competition immediately started muttering the words "smoke" and "mirrors," while industry veterans recalled myriad launches at Consumer Electronics Shows of flat speakers disguised as paintings, which uniformly sucked.

Only this time, it's for real. Wharfedale's managing director, Stan Curtis, while studying materials and technologies suitable for noise isolation in aircraft cockpits, saw an item in an electronics magazine concerning a distributed-mode loudspeaker (DML), an idea pioneered by the British Ministry of Defence's Defence Research Agency in 1994. Curtis and Henry Azima immediately recognized DML's potential, and Verity Group became the sole licensee. It took two years of research and development for the concept to evolve from the theoretical to the practical. Azima told me that, as of late November 1996, Verity had applied for 23 patents, with at least another 10 to follow.

Distributed-mode describes the principle under which the NXT loudspeaker operates. Unlike nearly all other viable speaker types, which work as pistons moving air (let's leave gases out of this discussion, okay?), DML uses and controls a flat panel's bending modes. A detailed explanation of how this all works

> is much more than I have room for here, but the upshot is a panel that can be manufactured from any number of materials, in thicknesses

from about 3 to 20 millimeters and in sizes ranging from 25 square centimeters to 100 square meters. The panel can be driven from a single point by a moving-coil motor, as in conventional speakers, or by a piezoelectric motor. The trick lies in controlling the panel's resonant behav-

WITH NXT, **VERITY HAS ACHIEVED** THE AUDIO EQUIVALENT **OF TURNING** LEAD INTO GOLD.

"High-End now comes with a new price tag."

\$2450 /pr

delivered

The new Classic is deeper, faster, and cleaner than ever.

Nearly 200 inches of piston area driven by 28 pounds of rugged motor structure.

Low mass ribbon tweeters and imported KEVLAR Hexacone midranges crossed over in a proprietary configuration.

Impeccable build quality backed by the ten year warranty that's become a Legacy tradition.

...At a price that will make the other guys cringe.

For your free
LEGACY AUDIO
1997 Reference Guide
call

1-800-283-4644

http://www.legacy-audio.com



3021 SANGAMON AVE, SPRINGFIELD, IL 62702

The Classic is shown in black satin oak. Also availabe in rosewood, walnut, medium oak and ribbon mahogany.

ior. And it is the latter that required the most research.

The first thing the design team had to do was abandon its preconceptions, including the notions of using pistonic motion and electrostatic or electromagnetic principles. Indeed, DML meant embracing the antithesis of conventional, cabinet-mounted

speaker design, in which any movement of the stiff enclosure panels is unwanted; DML does not even use an enclosure. The transducer creates bending waves in the panel, its behavior dependent on a list of characteristics outlined in the company's white paper: surface density, bending stiffness, the panel's geometry and surface area, the location of the drive point, the drive-unit type, the shear modulus of the core, internal damping, the method of mounting the panel, and other "interrelated factors." To quote the paper, "The correct blend of these parameters will specify a panel construction that will result in good distributed mode behavior. Should one get this

wrong, the panel will of course radiate acoustic energy, but it will not be a loud-speaker anymore."

Additionally, the NXT speaker is bipolar in operation (above a given frequency), radiating sound across its entire surface. Surprising benefits include diffuse sound radiation, with uniform directivity across the frequency band (thereby eliminating problems with off-axis seating, which normally suffers from irregularities in tonal balance), and, curiously, sound pressure levels that decrease linearly relative to the speaker lo-

cation so that the sound appears to fill a room at a constant level. This is in contrast to conventional speakers, which adhere to an inverse-square law for power loss with increasing distance. Another bonus is that, should you eschew the divine option of wall-mounting an NXT speaker, its behavior in free space (given the front-plus-rear

radiation) will provide an extra 3 dB of level, which is akin to doubling the power of your amp for free. Although this advantage is sacrificed when the speaker is wall-mounted, its performance is otherwise unhindered. Freespace operation, however, isn't the main point; making the panels disappear is. So you can probably see what's coming.

Given that an NXT speaker can be made from all sorts of materials, finished in a variety of ways, and be used with or without an enclosure, the possibilities are virtually endless. And Verity, being a sensible company, isn't going to let the audiophile community pee on its parade. In the best entrepreneurial spirit, the company is courting licensees from all fields. The first licensees, though, are

three of its own: Mission, Quad, and Wharfedale. To manage this, the company created a new division, New Transducers Limited, with Henry Azima in the driver's seat. The hope is that it won't be long before companies outside the hi-fi industry check out NXT's potential applications, to wit:

Computers: Think about what a hassle it is extracting stereo sound of reasonable quality from your notebook computer. Now picture fold-out "wings" or even an entire notebook computer's lid made from an NXT speaker. And while you, I, and oth-

er computer users with audiophilic tendencies might go all the way and use "real" hi-fi systems for the audio portion of our computing, not everyone wants full-blown speakers or even Bose RoomMate/JBL Control 1/Rock Solid-sized mini-speakers flanking his monitor. Again, a fold-out "wing" could do the trick.

Home Cinema: Yep, an entire projection TV screen could be made from an NXT speaker simply by finishing it with an appropriately reflective coating. Bye-bye hard-to-hide center-channel speakers. And if you're one of those lucky souls who has the space for a 100-inch or larger screen in his viewing room, it could contain the front left and right speakers, too. Verity has already trademarked its center-channel/screen model as SoundVu. As for the left/right and surround speakers, well, NXT's dispersion is diffuse, making it ideal for cinema-style listening. No hot spot in the room—another dream come true.

Car Stereo: Why not make a car's entire parcel shelf or even its door panels from NXT? Parts of the dashboard? The headliner? The glove compartment's door? Hell, if you're the owner of a big MPV or a Winnebago, you could pack in enough speaker to drown the blast of any low-rider at full bore.

Custom-Installed Multiroom Systems: Sick of cutting holes in the wall to camouflage the speakers in the bathroom, kitchen, or dining room? NXT is an installer's dream. It's made to become part of the wall; you won't even know it's there. Verity has already designed ceiling tiles from NXT speakers, under the trademarked name of SonTile.

Professional Applications: Verity has identified such uses for NXT as audio notice boards in museums and at exhibitions, public address systems, airplane cabin PA systems (where space is always at a premium), you name it.

The list could go on forever. You know those silly greeting cards with synthesizer chips on 'em? NXT 'em. How about an NXT mini-speaker built into the lid of a portable CD player? Or boom boxes on diets, ultra-flat telephone handsets, higher-fidelity cellular phones, wild headphones, and "talking" briefcases? What hasn't yet been brought up, though, are high-end products.



THE NXT SPEAKER
IS BIPOLAR,
RADIATING SOUND
ACROSS
ITS ENTIRE SURFACE.

Azima dismisses mutterings about NXT's diffuse dispersion being ideal for home theater but lousy for hi-fi. Like any new technology, it needs refinement. Affordable, commercial NXT products aren't expected to be in stores before 1998, so it's still early. Azima pointed out that the practical operating range for an NXT panel is

PICTURE AN ENTIRE NOTEBOOK COMPUTER'S LID MADE FROM AN NXT SPEAKER.

100 Hz to 20 kHz, and you could get deeper bass by adding an enclosure or making hybrids with cone-type woofers. Because subwoofers came of age long ago, few would object to a couple of NXT panels being augmented by a subwoofer sitting in the same place that today's subwoofer resides.

With NXT, it looks like Verity has a winner on its hands. It created enough of a buzz to cause an American company that has a U.K. office to issue an announcement regarding its own "flat-panel speaker technology." Noise Cancellation Technologies-with offices in Stamford (Connecticut), in Cambridge (England), and in Tokyo-revealed that it had been working on a not totally dissimilar piezo-driven flat panel speaker for two years. The press release was accompanied by a list of colleagues, including automotive heavy hitters like Magneti Marelli (which makes the electrics for Ferrari) and the U.S.A.'s largest manufacturer of car headliners. And, sure enough, NCT's working prototype fills the ceiling of a Ford Mondeo, demonstrating what has been fetchingly named TDSS: Top Down Surround Sound. So it looks as if one hell of a battle is brewing.


Verity launched NXT to the U.K. press in September, in Tokyo in October, and in Germany in December. The American launch is planned for Las Vegas, at private showings during the Consumer Electronics Show this January. The company has never been more bullish. So maybe now it's safe for you to tell your nagging decorator/architect/spouse that the future is gonna be flat.

Tara? Frankly, my dear, I don't give a damn.



For your nearest dealer call 1-888-XLO-CABLES





OUR PROGRAMMING SAVINGS LAST FOREVER.

in August, 1996, DISH Network announced the most affordable satellite TV system ever. \$199! DIRECTV followed with a gimmicky \$200 check in the mail rebate to try to be competitive.

What they didn't and couldn't respond to...is the rest of our story. Namely, programming. Isn't that why you watch TV?

Our basic programming package is called

America's Top 50 CD.™ It includes your 50 favorite TV channels--

including The Disney Channel--plus 30 channels of digital quality audio--for only \$300 a year (that's \$25 a month)!
WITH THE DISH NETWORK YOU'LL SAVE \$155 A
YEAR OVER THE COMPARABLE PACKAGES FROM DIRECTV/USSB. EVEN MORE IF YOU HAVE THIS YEAR, NEXT YEAR, EVERY YEAR!

So why spend more and get less when you can always spend less and get more...from The DISH Network.





Call Now. Limited Time Offer.
30-day money back guarantee. http://www.dishnetwork.com



TO ORDER YOUR COMPLETE SYSTEM AND A YEAR OF PROGRAMMING CALL: 1-800-333-DISH

financial services ordered are not paid in accordance with apprecé-upon terms • Brounfasse ect to \$4.99 per montifi est and must remain tued to a primary receiver unless accustact foller by IXISP Haziney Direct Corporation. Chart Source Sandline Business News 8/14/96 comberg, Bravo, Denney West, MCNDE, Newsworld International, 4th News Channel, Macha Genantie of DIRECT, i.e., a vani of highest Electrones, Copy IXSB is a registered trade






was traced to Pioneer LaserDisc player. Cinema Wide System projection monitor identified as source of razor-sharp visuals. Officers concluded Pioneer Advanced HomeTheater System equal to or better than movie theater experience. Officers decided to confiscate the system as evidence and place it in precinct break room until further notice. END OF REPORT. Call 1-800-PIONEER for a dealer near you. Pioneer Advanced HomeTheater. You're surrounded.

by Ken Kantor

f I were to give you 1,000-to-1 odds on a bet, you probably wouldn't take me up on it; it's quite a long shot. And designing something that can work over a range of 1,000 to 1 is a long shot, too: a motorcycle that can stay balanced at 1 mph and then zoom effortlessly to 1,000 mph, for example, or a pair of socks that will fit a 6-foot man, a small child, or a flea. Clearly, it's not easy for something to work over such a wide physical range. Yet that is exactly what a loudspeaker designer who's seeking a frequency range of 20 Hz to 20 kHz is trying to do: build a device that can massage the air in long, slow strokes and vibrate it 1,000 times faster, all at the same instant. If truth be told, it can barely be done at all. That's one reason why speakers remain the weakest link in an increasingly accurate audio chain. To ease the task, more often than not speaker designers decide that reproducing anything even close to the full range of audio frequencies requires two or more dedicated drivers, each assigned to a specific frequency range.

A 20-Hz tone has a wavelength in air of roughly 50 feet; even a tone as high as 100 Hz has a 10-foot wavelength. Thus, the kind of transducer, or driver, that will best radiate these long wavelengths must have a large surface area (so it will be relatively heavy) and a long excursion (because it must pump lots of air).

THE MISUNDER CUTOFFS, SLOPES, AND



By contrast, a 10-kHz tone's wavelength is just over an inch, and 20 kHz is half that; the radiation of high frequencies thus requires a very nimble, lightweight transducer that can move rapidly and accurately. Moreover, the diaphragm must be small to avoid directional beaming of very high frequencies. The intrinsic contradictions in these design goals are obvious.

For the speaker designer, the decision to use multiple drivers is not one to be taken lightly. When you split up the audio spectrum before it reaches the loudspeaker or divide it up inside the speaker, it must be recombined in the air, which can cause interference between sound waves and other aberrations. Consequently, not all speaker designers choose this route. Indeed, there are excellent, albeit expensive, speakers that use a single, full-range radiator, typically a flat or planar diaphragm. Such speakers' sound can be very coherent and subjectively transparent, but often at the sacrifice of dynamic range and with some limitation in frequency response at the upper and lower extremes. As a result, the vast majority of hi-fi speakers on the market today have multiple drivers. The advantages of a multidriver speaker can be very compelling, and, with good engineering, the disadvantages can be minimized.

Ken Kantor is Vice President, Technology, for NHT loudspeakers in Benicia, California.

Photo: John Wilkes



CROSSOVER IS AN ELECTRICAL CIRCUIT THAT SPLITS THE AUDIO SIGNAL INTO DIFFERENT BANDS, EACH OF WHICH IS SENT TO ITS OWN DRIVER.



CROSSOVER TYPES

ow to the subject at hand: crossovers. A crossover is nothing more than an electrical circuit that splits the incoming audio signal into different frequency bands, each of which is sent to its own driver. Sometimes called a "network," a crossover can be made up of a tangle of resistors, capacitors, and inductor coils, or it may be simple and elegant, with few component parts. A crossover is at the heart of virtually every multidriver speaker, and there are two general types to consider: active and passive.

Active crossovers are electronic filters that reside in the signal chain between the preamp and power amp. They divide the line-level signal into different bands of frequencies and require each driver to have its own dedicated power amplifier. Such crossovers are both precise and easily adjustable (if desired) but are fairly complex and rather costly to implement. On the other hand, having individual amplifiers for each driver enables those amps to be tailored to the power limits and response ranges of their loads. Active crossovers are commonly found in powered speakers, better-quality subwoofers, and in large, professional sound-reinforcement speaker systems.

By far the most common type of crossover used in hi-fi speakers is the passive network, which is usually housed within the speaker's enclosure, either glued to the input terminals or mounted on its own p.c. board. This crossover type uses the frequency characteristics of passive components to create filtersfor example, capacitors that progressively block lower frequencies and let the highs pass through (highpass filters) or inductors (coils) that filter out highs and pass the lows (low-pass filters). Resistors—well, they resist them all. By using these parts in different combinations, the designer can tailor frequency response and driver output level very precisely.

In a simple example of a passive crossover (Fig. 1), placing a capacitor in series with the tweeter of a two-way speaker will prevent the bass frequencies from reaching the tweeter. A 2-microfarad (2-µF) capacitor might let only the highest frequencies in, while an 8-µF capacitor would extend the range of the tweeter down toward the midrange.

(The $3.3-\mu F$ capacitor shown is a suitable value for this particular crossover design.)

A similar selection of inductors in series with the woofer would block high frequencies. A large inductor-say, a coil of 6 millihenries (6 mH)-would aggressively attenuate upper frequencies more than a smaller inductor, such as the 1-mH inductor used on the woofer in Fig. 1. (Incidentally, the rate of attenuation of high or low frequencies by a filter, be it aggressive or gradual, is called the crossover slope.) To complete the crossover's design, we might add a resistor in series with the tweeter to better match its level to the less efficient woofer.

Although this seems simple enough in theory, a crossover's resistors, capacitors, and inductors interact electrically in mathematically complex ways, both among themselves and with each driver's frequency-varying impedance. The result is that almost no desired response curve is easy to achieve, yet almost anything is possible! All you need is a big pile of parts, a soldering iron, a lot of time, and an effective computer modeling program. That's it.

Take a look at Fig. 2, however, which compares the frequency response of a theoretical high-pass filter to the actual response for the simple high-pass network we attached to the tweeter in Fig. 1. And

Fig. 1—A simple passive crossover network in a two-way speaker. The resistor reduces the tweeter output level to match that of the less efficient woofer.

this doesn't even include the tweeter's acoustical behavior.

Obvious and Unseen Crossover Duties

ost people are familiar in a general way with the role a crossover plays in dividing up a loudspeaker's frequency spectrum. Unquestionably, that is its single most important job, but it's not the only role it plays. Indeed, the crossover is thought by many contemporary designers to be as important as driver selection in determining a speaker's sound quality.

A crossover is, first and foremost, a kind of electrical filter, removing the unwanted signals from each driver and allowing the appropriate band of frequencies to pass through. Midrange and treble tones are blocked, and the remaining bass frequencies are sent to the woofer; bass and treble are excised from the midrange path; and bass and midrange frequencies are kept out of the tweeter. Not only is the crossover dividing up the spectrum appropriately, but unwanted frequencies-those that could damage a particular driver or cause it to distort—are also tamed.

Not long ago, this job of allocating frequency bands to their appropriate drivers was all that crossovers were considered good at doing. Designers sought to achieve crossover responses that looked like textbook filters, i.e., with flat passbands and simple, steady rolloffs. It was assumed that if the crossover did the best job it could and the driver did the best job it could, then their combined frequency response would be optimal. In fact, that seldom occurred

With computer simulation increasingly used in loudspeaker development, it became possible to predict and optimize the electrical and acoustical behavior of speakers more accurately and in more detail. As this approach evolved, it became obvious that a crossover network's electrical behavior could be tailored to complement a particular driver's acoustical response, at least to some extent. So today, engineers no longer aim for a theoretically perfect crossover response and ignore the driver's acoustical behavior. Instead, modern crossovers are designed with synergy between their electrical properties and drivers' acoustical characteristics. Thus, a speaker's total response is the result of the crossover's electrical traits and the drivers' natural acoustical responses. If, for example, a woofer excels in deep bass output but its upper-bass response sags a little, a crossover can be designed to correct the woofer's acoustical response. Typically, a computer does the grunt work of picking a crossover's general topology—the type of parts and roughly what values are required for each. After that, it's time to build it, measure the response, and listen.

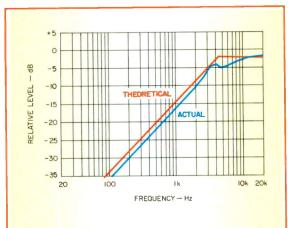


Fig. 2—Frequency response of a theoretical high-pass crossover, and of the actual high-pass filter in Fig. 1 with the tweeter connected.

.

EO IN DISGUISE

kay, so you got the hint. The crossover can be an equalizer in disguise.
If you are alarmed that an equalizer
has crept into what you thought was
your purist high-end system, well,
you're right. Offhand, I can't think
of a multidriver speaker less than a
decade old that wasn't designed this way.
It's unavoidable. Any way you try to do it,
the crossover's electrical behavior is going
to affect the driver's acoustical response.
Why not be smart about it?

Even after the drivers are integrated as well as possible, the final stage of any loud-speaker development program is always a period of fine-tuning. No matter how carefully a system is planned on paper, its real-world performance requires a fair amount of tweaking, by ear and by microphone. This is often called "voicing" or "balancing" the system. How is this final tweaking done?

Drivers are almost impossible to modify quickly and repeatably. Moreover, a designer doesn't necessarily know if a change he's made in the lab will be carried over to the production line in the driver factory. And the enclosures take too much time to adjust once they are built; they are certainly not suited to the back-and-forth listening, five-changes-an-hour game. But the crossover is. Changing electrical parts is easy and predictable; the designer can even put a switch on the network to readily compare and decide between options.

So far, we've covered how crossovers slice up the audio spectrum to allocate chunks of it to multiple drivers, how they work electrically with the drivers to help the designer obtain a desired response, and how they are used in the final voicing of the finished system. But crossovers have one additional role that is critical to a speaker's final performance. The crossover's electrical circuits can modify signal delay and phase of the sound in each band so that the drivers' acoustical outputs will combine correctly in the listening room. By judiciously manipulating crossover phase response and properly selecting driver sizes and crossover points, the designer can alter a speaker's radiation pattern. Thus, he can control to some extent

such perceptually important factors as imaging and direct-versus-reverberant spectral response.

Crossover Points

ow that we've covered the point of crossovers, let's move on to the crossover point. As you may know, this is the specific frequency at which the musical spectrum is split between drivers. Normally, it is stated as the frequency that is -3 dB (half the power output) for each of the two drivers in question, so that in theory, the two drivers' outputs will sum to produce flat response in the region where they overlap.

What you may not know is that published crossover frequencies are usually only vague approximations. With an actual loudspeaker, stating a precise crossover point tends to involve quite a bit of guesswork. Real-world filter responses zig and zag, and the frequency that is -3 dB for the midrange low-pass filter might fall far from the -3 dB point of the tweeter's high-pass. Combining the drivers' acoustical responses makes this even more complex, since response overlap will vary with the drivers' individual locations on the speaker baffle as well as with listener position. Experienced designers know that the effective response of the crossover, including the crossover points and slopes, is a combined function of the crossover network's electrical response and the drivers' acoustical response.

So designers work to make the system perform properly, then pick a frequency that seems like a reasonable approximation of the effective crossover point to list in the owner's manual or spec sheet. Nevertheless, the published crossover points can be informative. For example, pushing them down can be advantageous sonically, as lower crossover frequencies make wavelengths in the transition region longer and thus less likely to suffer from off-axis aberrations. I like to see a midrange or mid/woofer cross over to the tweeter in the vicinity of 2.5 to 3.5 kHz. A transition from midrange to woofer ideally should be at 250 Hz or below, and from woofer to a true subwoofer at about half that frequency. Avoiding crossovers in the range from 300 Hz to 2 kHz is a good idea, because the ear is very sensitive to anomalies in this region, especially on voice reproduction. On the other hand,



COMPUTER USE INCREASED, IT BECAME **OBVIOUS THAT** A CROSSOVER **COULD BE** TAILORED TO COMPLEMENT THE RESPONSE OF A DRIVER.



greater power handling is obtained by pushing crossover points upwards. This tends to direct more energy to the larger, more robust drivers. In a system optimized for output power rather than refined sound quality, you will probably find higher crossover frequencies than my choices. Bear in mind that these opinions are generalizations. Every situation is a bit different, and there aren't even any standards for measuring and specifying crossover points.

SLIPPERY SLOPES

he second important specification for a crossover is its slope. This parameter, expressed in decibels per octave, indicates how rapid the cutoff is beyond the specified crossover frequency, i.e., how quickly the response is attenuated beyond the crossover point. Typically, the slope is described as first order (6 dB per octave), second order (12 dB per octave), and so forth. Higher-order crossovers, which have steeper slopes, will improve power handling and reduce driver overlap, yielding cleaner polar response. Any driver misbehavior at frequency extremes is also cleaned up. Lower-order crossovers produce more gradual slopes and better transient response. Choose your poison—depending on philosophy, system goals, and driver quality. Some designers are convinced that speakers with first-order crossovers offer sonic benefits that outweigh associated problems with radiation pattern and driver overlap, even though true first-order response is maintained only at frequencies near the crossover point. Other designers espouse very high-order networks and intentionally place crossover coils so that they will interact with each other and thereby achieve ultra-steep slopes, similar to those of tuner IF filters.

Just as with crossover points, however, slopes can be difficult to define accurately. Slope changes with frequency, as a result of the network's interaction with both a driver's impedance and its acoustical response. Many novice designers develop crossovers they believe are, say, first order, only to discover that they actually behave more like second- or third-order systems because of the acoustical slopes of the driver responses. Similarly, a slope may start off quickly yet not provide as much attenuation as expected far from the cutoff point. Fashions come and go, and opinions are often polarized, but over the years, no one approach has proved universally superior in terms of sound quality.

Odd-numbered crossover orders-first, third, fifth, and so onoffer the theoretical benefit of correct, in-phase summation of two drivers' output at the transition frequency. But things in the real world are not so cut and dried. For example, because drivers are located at different positions on the speaker baffle, their outputs can never blend perfectly at all listener locations. The resulting spatial pattern of energy peaks and nulls is called lobing. One partial solution is to place drivers as close together as possible on the speaker baffle-particularly at high-frequency crossover points, where wavelengths are short. Another is to apply more sophisticated filters to the signal, which compensate for the aforementioned acoustical anomalies.

Easily the most well-known advanced crossover technique is the Linkwitz-Riley approach. This method is a means of calculating crossover filter response to optimize the summation of two drivers' on-axis acoustical output while minimizing off-axis errors. Here is Siegfried Linkwitz, of Audio Artistry, Inc., on crossover design:

In the '70s, it was common practice to place tweeter, midrange and woofer drivers at various locations on the front panel of a loudspeaker. When I asked a speaker manufacturer how they came up with their driver arrangement, I was told that it was

based on what sounded best. This somewhat ambiguous design practice led me to investigate the influence of driver positioning and crossover circuitry upon sound radiation. In collaboration with my colleague, Russ Riley of Hewlett-Packard, I eventually came up with the now well-known Linkwitz-Riley crossover. Up to this time, the influence of driver placement and crossover-circuit selection upon the polar radiation pattern of a loudspeaker had not been appreciated.

When you have, for example, a two-way speaker, then there is always a frequency region where you have sound coming to you both from the tweeter and the woofer. Depending upon your listening position, your distance from the tweeter might be different from the distance to the woofer. Such difference causes a relative phase shift between the acoustic waves coming to you from the two drivers and affects how well the two waves add or cancel. In addition, the electrical crossover network introduces phase shift of the amplifier signal going to each driver. Correspondingly, there are also wave cancellations, which could occur at angles not far from the listening axis if the driver spacing is large.

We were looking for a crossover filter function that would give the maximum addition of sound waves from the two drivers when listened to on-axis and where the output would never be larger at any other angle.

Linkwitz's comments touch on many fundamentals of modern crossover design. The art and science of multiway loudspeaker design has progressed far beyond a simplistic division of lows, mids, and highs. Designers must consider both onand off-axis response if a speaker is to sound properly neutral, which is not a trivial balancing act. Factor in the usual requirements for great stereo imaging, high power handling, and a broad sweet spot, and you begin to see just how crucial a speaker crossover design is in determining the sound you hear.

A CROSSOVER



he NHT VT-1.2 is a three-way speaker developed for home theater use. Figure B1 shows the frequency responses of its tweeter, one of its two midranges, its woofer, and the enclosure's port without any crossover in place. It is obvious that while each driver has a good response in its intended region of the midrange driver and

operation, the midrange driver and the woofer, in particular, have responses that deteriorate beyond their passbands. Also, there is much overlap of spectrum coverage between the drivers. Though quite typical of even the best drivers, these problems would lead to poor imaging, distortion and tonal coloration if they found their way into a finished product.

Figure B2 shows he electrical response of the crossover network developed for the VT-1.2. Crossover points are specified at 120 Hz and 2.2 kHz, with a combination of first- and second-order electrical slopes These curves attenuate out-of-band information, match the driver output levels, and correct for some minor deviations in driver frequency response (such as a slight

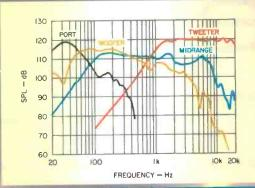


Fig. B1—Near-field frequency responses of the NHT VT-1.2's port and drivers without any cross-over in place.

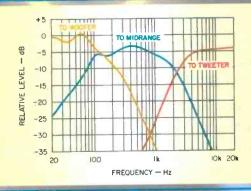


Fig. B2—Electrical response of the crossover network designed for the VT-1.2. The speaker's crossover points are specified at 120 Hz and 2.2 kHz, with first- and second-order electrical slopes, respectively.

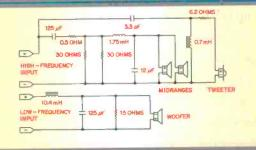


Fig. B3—Electrical circuit used in the VT-1.2's crossover to achieve the desired frequency response. The speaker is biampable, so two sets of input terminals are shown.

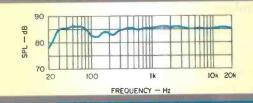


Fig. B4—Total system frequency response of the VT-1.2 speaker, measured at 1 meter in a room.



bump in the midrange response just below 2 kHz). Not seen, but still important, are the high levels of distortion that would be present if low frequencies reached the midrange drivers and the tweeter.

Figure B3 illustrates the electrical circuit used to achieve the desired response curves. (Note that this system is biampable, so two sets of input terminals are shown Also, the woofer is wired out of phase, to compensate acoustically for phase shifts introduced in the various parts of the crossover network; the final output of all drivers will sum in phase.) For a good three-way loudspeaker, this is not a complex network. Among the advantages of working with good raw drivers, ones developed specifically for the application, is that a simpler crossover can be used. This not only saves cost, it also reduces the electrical impedance the audio signal encounters between the amplifier and the drivers, raising sensitivity and improving transient-response damping.

Figure B4 shows the VT-1.2's total system frequency response, measured at 1 meter, in a room. Perfect? No way. But it's a far cry from the raw driver responses, thanks to the crossover. K.K.



CASE



eter McGrath

Putting Sound in FOCUS

eter McGrath has viewed-and heard—the high-fidelity industry from several perspectives. An audio enthusiast for as long as he can remember, he served an apprenticeship in hi-fi equipment retailing during graduate school and then went on to operate his own successful audio store. At the same time, he learned recording engineering, now a focal point of his career, and more recently took on the sales and marketing responsibilities for a loudspeaker company.


Born in 1948, McGrath grew up in Panama, where his paternal grandfather, an American engineer, had been killed while working on the Canal. His father became a successful entrepreneur there, and an uncle rose to the top office of that nation's Roman Catholic church. (McGrath jokingly traces his evangelical zeal to the Archbishop.) Young McGrath attended American schools in the Canal Zone before moving to the United States, where he attended the University of Notre Dame. Later, at the Illinois Institute of Technology in Chicago, he earned an M.S. in photography from the Institute of Design. While in the Windy City, he was intensely involved in the

operations of The Audiophile, a veritable crucible of early high-end audio retailing. Then, in the early '70s, after moving to south Florida (where he still lives), he opened his own store, Sound Components. From its sales floor, he preached the high-end gospel to customers in what was then heathen territory.

Not long after arriving in Florida, McGrath began learning the recording engineer's art, and in 1979, he and Julian Kreeger, a Miami attorney with lofty connections in the classical music world, founded Audiofon Records. Along with doing a great deal of local recording for the Florida Philharmonic, the New World Symphony, and others, McGrath has since served as recording engineer for 36 Audiofon projects as well as about 75 for other companies, including nearly 30 for Harmonia Mundi. He recently allied himself with EgglestonWorks Loudspeakers, both as a shareholder and as the company's sales manager, where he finds a pleasing artistic symmetry in the fact that he met the speaker designer William Eggleston through the young man's father, also named William, a well-known photographer and longtime audio hobbyist.

by David Lander





PHOTOGRAPH: ©1996, SCHERLEY BUSCH

Mark Levinson was instrumental in getting your recording career started. When was that?

Around 1975 or '76. Mark made it very clear that in order to become a master in the business of music reproduction, to really be

an authority in high-end audio, I had to learn the recording side of the equation. He struck an analogy: How can you know if a photograph is a good print unless you know everything involved in the making of the negative and understand the whole chain? I'd always had an interest in becoming involved with musicians and music, and recording seemed to be the best possible way that someone with my background could do that. So in the mid-'70s I started going up to New Haven and was privy to a lot of the recording activities Mark was involved in. I ultimately wound up buying a Stellavox tape recorder. Mark arranged for me to get some B & K microphones and his early microphone preamps and recording equipment. Then I pretty much went off on my own and started using these tools.

Can you relate your approach to recording sound to the stance you took when recording visual images?

In many ways, the approach—which is to use the best possible tools with the least amount of technical intervention—is very similar. The type of photography I was interested in was nonmanipulative, which sometimes meant going to such extremes as printing the black borders of the 35-millimeter frame to show definitively that you'd not even cropped the photograph.

Those borders around photographs have become ubiquitous in magazine and advertising design in recent years. So today's art directors are borrowing something that noncommercial photographers used a long time ago.

They're applying a concept that started a lot earlier with people like Robert Frank, Lee Friedlander, and my teacher, Gary Winogrand, who was a major influence on me. What Gary did was teach a fundamental respect for the power of the medium. Imagine him standing there making the following statement: "I would never presume to think that what goes on in here [and he'd point at his head] could ever be as interesting as what goes on out *there* [and he'd point



away from his head]." For him, that was one reason why you don't manipulate an image.

So there you were in Chicago at the Institute of Design, where Bauhaus veterans Mies van der Rohe and the sculptor Moholy-Nagy once taught and where the lessis-more aesthetic remained a cornerstone. School, however, was one of two realms of involvement for you then. Tell us about the other.

I was working in an audio store, The Audio-

phile, which was owned by two gentlemen who had doctorates in musicology, Jerry Roberts and David Shooks. What they taught me about audio was that it is meaningless if it doesn't convey you to the world of musical sound.

The Audiophile was a seminal high-end dealership. Where in Chicago was it?

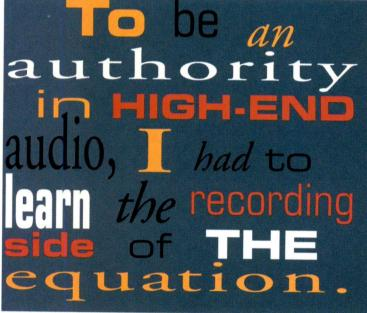
At 8 East Erie Street. It later came to be known as Victor's Stereo, and now it's one of the Au-

dio Consultants stores. To my knowledge we were the first Audio Research dealerthe first to be taken on and the first to be terminated [laughs]. We were the first to sell the original Magneplanar Tympani loudspeaker. As a company, we were involved with the distribution of many brands that have since fallen by the wayside but also many that became major staples. For example, we were the first people importing and distributing Linn Sondek turntables and Stax headphones. There were Quad electrostatic loudspeakers, Spendor and Rogers speakers, Decca phono cartridges from England, and Grace cartridges from Japan. It was very much the infancy of high end, a fun time.

After working for The Audiophile from 1969 through 1972, you moved to Miami to complete your master's thesis. Why did you choose Miami?

It was a place I had visited almost every summer as a child, the port

of entry for Americans from Panama visiting this country. Coming from a place like Chicago, where the light was generally drab, I fell in love with the constant intensity of the south Florida light. It seemed the logical place. When I came down here, I realized that there was no store even remotely comparable to what I had experienced in Chicago. Through a financial gift from my family, I was able to start one. I opened the business in late '73. I continued photographing, and the business grew.



How did you meet your Audiofon partner, Julian Kreeger?

A guy wandered into my store with something broken, and I didn't want to deal with him because I hadn't sold it [laughs]. He turned out to be an attorney, and the more I got to know him, the more I realized he knew everybody in the classical music world. I told him that I really wanted to explore the possibility of more involvement with recording. Julian said it didn't make a lot of sense to put forth all of this effort on local talent when he knew a number of very significant musicians who, for a variety of reasons, were being neglected by recording companies. He thought it would be wonderful to see if we could document what

those musicians were doing, that it might have significant merit. This struck me as a wonderful idea, so we formed a company.

The first artist you worked with was Leonard Shure, an American-born pianist who died in February 1995. He had been a pupil of Artur Schnabel and became his teaching assistant before returning to America after the Nazis came to power. Shure, like Schnabel, did a lot of teaching, and he's said to have been difficult at times. What was he like to record?

Leonard remains in my mind a really extraordinary man, a fabulous musician to work with. My understanding of Beethoven matured while working with him. He has indelibly printed on my mind what great music-making can be.

Many people think that the jewels of the Audiofon catalog are its piano recordings. You've also worked with the pianists Earl Wild, Lazar Berman, Ivan Davis, David Bar-Illan, and Seymour Lipkin.

Seymour Lipkin is now head of the piano program at Juilliard and is having a major revival. He's currently performing the entire Beethoven sonata cycle. We recently released his "Hammerklavier," and many people who have had the opportunity to hear it regard it as one of the better ones on record. And we're currently involved with two absolutely wonderful Russian pianists, 27-year-old Valentina Lisitsa and her husband, Alexei Kuznetsoff.

You've recorded Lisitsa in the Ural Mountains playing Shostakovich with the Ekaterinburg Philharmonic under the legendary Boston Opera conductor Sarah Caldwell. You've recorded her and Kuznetsoff as a duo and have released a pair of solo Lisitsa albums. Her CD covers show a face like Goldie Hawn's. Play the discs, and you hear hands like Glenn Gould's. As someone—Ira Gershwin, I believe—once said about Art Tatum, she should be arrested for speeding.

[Laughs.] In the many years that I've had the pleasure of working with pianists, I've

never encountered a player quite like this. In four days of recording Valentina and her husband, there was never once a sheet of music in the hall. They were phenomenally well prepared. I've never heard anyone who

THE AUDIO INTERVIEW Peter McGrath

could pedal, who could get the nuance and color out of the left hand combined with pedal technique quite like she does. She's a relatively small person, yet she seems to be capable of devouring the Steinway. The power and dynamics she can get out of that instrument surpass anything else I've ever experienced, with the single possible exception of Lazar Berman, and you could fit three Valentina Lisitsas inside of him.

What's your ultimate goal in recording?

One of Gary Winogrand's strongest statements was that a really great photograph is one that renders you speechless. What I've strived to achieve in my recordings is the excitement of the event. I'm trying to recreate the emotion and excitement conveyed when someone like Valentina is playing Liszt or of Leonard reaching the Olympian heights of the finale of Beethoven's Opus 110. It's not necessarily the performance I'm trying to re-create but that intellectual and emotional feeling you get when you're really involved in the music. I think it's a tired cliché to say that you're trying to capture the sound of the original event, because it's terribly naive to think there's that much correspondence. One of the most seductive aspects of a photograph is that it's trying to describe reality when, in point of fact, it has little to do with reality.

A photograph is in two dimensions; it may be black and white; it's separated from the context. What becomes obvious is that it has a reality unto itself. Through the photographic process, the artist has created a new reality, which has its own merit. In many ways, one can view the process of making a recording that way. The final product has a life of its own.

Julian Kreeger was the producer on all the recordings in the Audiofon catalog. How does he compare with the other producers you've worked with?

He's not dogmatic. On the contrary, he's very free-spirited. He loves to gamble on

the possibility that anything can happen. I've worked with producers who scrutinize and cover every note in a score. With Julian it's sort of free-form. Some of the most magical things you could ever imagine have evolved from this method. I mean, we're making recordings that are really performances...

...to the extent, in the case of your Valentina Lisitsa solo CDs, that the results are completely unedited. There are also performances on your Leonard Shure recordings that you made in just single takes. How often does that sort of thing happen in the recording world?

I think it's fairly rare unless, of course, the recordings are of live concerts. Even that can be questionable, because there's a lot of touch-up editing with post-concert takes to fill in gaps. Ours are truly recordings that are full performances. The philosophy behind that is to give, in the context of a recording, something that most closely approximates the real concert experience. And I think it engenders in the performer a certain kind of risk-taking that would not happen otherwise.

Let's talk about microphone technique. How do you determine placement?

The methodology is very simple. Julian, the artist, and I come back to my living room—in the old days, we came back to the store—and we listen to all the different experiments in terms of where I positioned the mikes. Then I make a selection that meets my requirements and keeps everyone else happy.

You use one method for recording orchestral music and chamber performances, but you prefer another setup for soloists.

The way I now approach a symphony orchestra evolved out of a specific microphone that really has enabled me to rethink how you can deal with the size, scope, beauty, and dynamics—particularly in a good hall. The mike is the Schoeps KFM-6, which was introduced to me by Jerry Bruck in about 1991. He sent me the prototype after

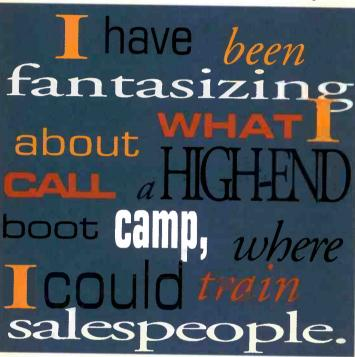
Schoeps sent it to him and he played with it. The KFM-6 is spherical, about the size of a bowling ball, with two omnis in it. I've not been able to get it to work to my ultimate satisfaction on a piano, but, boy, does it do a



job on an orchestra. Incidentally, that was the mike I used to make the first recording of the Anonymous Four for Harmonia Mundi.

Jerry is the Schoeps distributor for the United States.

And also a very, very fine recording engineer. And one of the great teachers, a man of infinite patience. He has been and continues to be one of the great mentors, not only for me but, I would say, for most of the people who consider themselves purist recording engineers.



What mike setup do you use for piano recording?

I'm pretty much sticking to the same miking technique that I developed back in the '70s, a pair of spaced omnis. Back then it was the B & K 4133, later the Schoeps MKII-S. In some of our latest releases, we've gone back to that original B & K microphone, which is still startlingly beautiful. But for orchestral music or concert events involving chamber music, I'm pretty much committed to the KFM-6 with, when necessary, additional mikes. On Harmonia Mundi's Mahler First with the Florida Philhar-

monic, I used six additional mikes for added detail and color.

Has all your recording been twochannel?

It has been up until very recently, but I've decided, for this entire season, to record the Florida

THE AUDIO INTERVIEW Peter McGrath

Philharmonic in four-channel. I believe that the time has come. In order to start documenting this orchestra for future technology, I need to do that. Jerry has evolved a technique I have used, one which I believe is the most beautiful way to replicate an acoustical sound field, employing the KFM-6 with a pair of figure-of-eights in what we call a dual M-S [middle-side] matrix. We have one M-S pair looking at the right rear versus right front and another matrix pair looking at the left rear versus left front.

What associated equipment are you using?

A Nagra-D digital recorder with the Prism 24-bit A/D converter or sometimes other converters instead or in addition, whichever makes sense. I use, and have used exclusively, Transparent cable.

You spent more than two decades in audio retailing before leaving it about three years ago. What advice do you have for people interested in getting the best sound for their money?

Be as honest and as straightforward with the dealer as you can. If you

have a specific objective, name it. Don't beat around the bush, don't play games. Typically, people are fearful that the dealer is out to take advantage of them. But the minute you start playing games, that invites the dealer to start playing games with you, and no one is served. At its best, buying a stereo system is really buying a passport. It's a doorway into another world. I'm on the boards of both the Florida Philharmonic and the New World Symphony. At one point, most of the Florida Philharmonic board members were former customers of mine. Not that I sold them equipment after

they became board members. Rather, their involvement with hi-fi opened the door to music for them. That's the potential this medium has. Right now, hi-fi is the best way to learn about music. Going to concerts is not the experience a lot of people think it should be. I'm not suggesting you give up going to concerts, but many halls are not proper showcases. Either they're too large, have too much mechanical noise, or are filled with discourteous audiences who don't stay quiet. No one knows that more than I do, because on my tapes I've immortalized every hack and cough. I see people cringe when you have the most exquisite trailing cadenza in a Mozart concerto and this tubercular ward lets loose.

What are your plans for the future?

Three things. I'm hoping to further my involvement in the local recording scene. I'm hoping to build the name of Eggleston; I'm dedicated to seeing this speaker company grow. I'm also hoping to spend more time making commercial recordings. I'm open to recording acoustic music for anyone.

At Sound Components you became southern Florida's high-end pioneer. Do you think you might get back into retailing?

At this time I have no desire to get back to retail—although, in traveling around for Eggleston and seeing high-end stores and what I believe is lacking in them, I have been fantasizing about what I call a high-end boot camp, where I could train people. I did it at Sound Components. David Shooks and Jerry Roberts engendered in me the fundamental aesthetic of what hi-fi's about: to create a musical experience. You glean tremendous wealth from these little machines that glow or these transistors that run hot. These boxes may look ugly in your room, but they create this emotional experience. It really is magic.

How much does a person have to spend for magic? Sound Components specialized in very expensive equipment.

During my last years there, we sold just about everything. And there were some aw-

fully good components available in the so-called mid-fi realm that really did make beautiful sounds. A pair of small planar speakers with a high-current receiver is still a sublime musical experience. A



Every listening experience, from music to movies, needs the heart-pounding, teeth-rattling bottom end that only a Klipsch Synergy Series powered subwoofer delivers. Built upon its award winning predecessors, this third generation of Klipsch subwoofers provides accurate bass, true continuous power, easy set-up and simple control. Legendary Klipsch performance at remarkably affordable prices.

The New Klipsch Synergy Series Subwoofers. Rock Bottom....Sound Value.



For your nearest dealer call

1-800-KLIPSCH

The Legend Continues...

KENWOOD KC-Z1 A/V TUNER/PREAMP

NOTHING TICKLES

A REVIEWER'S FANCY

LIKE A PRODUCT

THAT POINTS

IN A NEW DIRECTION.

othing tickles a jaded reviewer's fancy like an original product, one that points in a new direction and seems certain to be imitated. The Kenwood KC-Z1, alias the Kenwood Stage 3 Controller, is such a seminal product. You could call the KC-Z1 a tuner/preamp because it's certainly that. You could call it a Dolby Pro Logic/THX Home Cinema processor, for it fulfills those functions too. And you could call it a Dolby Digital (AC-3) processor, because it's that as well-with inputs both for the straight digital AC-3 outputs from sources such as DVD and for the RF-modulated AC-3 outputs from laserdisc players.

But what makes the KC-Z1 innovative is its TouchPanel controller, which is 2 inches thick, just under 5 inches high, and 63/4 inches wide. Centered on its front is a 31/4 x 3¾-inch backlit LCD touch screen. When the controller is docked to the KC-Z1, it obscures the main panel's buttons and knob and becomes the system control panel, communicating with the KC-Z1 via five electrical contacts that also keep its internal battery charged. When you remove it, the TouchPanel communicates with the

KC-Z1 via radio frequency (RF) rather than infrared signals; as a result, it can control the KC-Z1 from another room-within a 100-foot range, according to Kenwood. What's more, the RF communica-

tion is two-way, so the TouchPanel's display always shows the KC-Z1's operating status, even if you've changed that status from the front panel.

Removing the TouchPanel leaves a front panel with basic controls for setting vol-

ume, selecting a source, muting, and turning the KC-Z1 on and off. In fact, there are two on/off switches: "Remote Power" toggles between "Standby" (which lets you

> turn the KC-Z1 on from the TouchPanel) and "On"; "Main Power" turns the Kenwood off completely. At the lower right, under an overhang, are four LEDs: a two-color (red/green) "Battery Charge" indica-

tor for the TouchPanel, a green indicator that lights when a Dolby Digital signal is present, a "THX" indicator that does likewise when Home THX enhancement has been chosen, and a "REF/Peak Level" indicator that flashes green when a source's

output level attains THX or Dolby reference level and flashes red when a signal overloads the controller's input circuitry.

The front panel also has a "Page" button that beeps the TouchPanel to help you find it if it's mislaid. That's more important than you might think, because you really need the TouchPanel for full control. It alone enables you to operate the tuner, set sound modes (tone controls, surround, and a good bit more, as we'll see later), and select signals for recording. It can be used as a



universal remote to control virtually any audio or video component, and it can set up commands to be carried out at programmed times.

Volume and muting are controlled by three mechanical buttons on the TouchPanel's case; everything else is controlled by touching different areas of its LCD screen. When you first insert the TouchPanel's

Dimensions: 173/8 in. W x 61/4 in. H x 17% in. D (44 cm x 15.9 cm x 44 cm). Weight: 27 lbs. (12.2 kg).

Price: \$2,800.

Company Address: 2201 East Dominguez St., Long Beach, Cal. 90801; 800/536-9663;

http://www.kenwoodusa.com For literature, circle No. 90

AUDIO/FEBRUARY 1997

42



WITH MORE THAN 70

REAR-PANEL

CONNECTORS,

THE KC-Z1 LOOKS READY

FOR ANYTHING.

Photos: Michael Groen

rechargeable battery, you must calibrate the screen to ensure that the touch points map properly. This is done by touching targets that move around the screen. Once the screen is mapped, you're off and running.

At the bottom of the TouchPanel's screen are five permanent icons: "Power" turns the KC-Z1 on and off, "Main" lets you listen to and control all components in your system, "Sound" gives you control over the way the system sounds, "Presets" enables you to save multiple control settings for instant recall, and "Help" tells you how the Touch-Panel's pads work in its different screens.

The "Main" menu displays icons for every component in your audio or A/V system. To choose a program source, you simply touch its icon. The icon for the active source has a dark background; the other icons' backgrounds are light. Touchpads at the right of the screen access various submenus: "Speaker VOL." for multiroom systems, "Tape 2 Monitor," "Accessories" (for activating up to six accessory devices, such as fans or lights, via learned infrared codes), "Alarm Set" (to activate system presets at times you select), "Setup," and "Record." Some of these submenus are single-layered; others are nested deeply.

With the "Setup" menu's "System" submenu, you can set the system clock, get a tutorial of system operations, enter security codes so that no one can tamper with your settings, adjust screen contrast, recalibrate the touch screen, and change the frequency of the RF link between the KC-Z1 and the TouchPanel if there's interference. You can also select how quickly the TouchPanel's battery-saver will turn off the LCD display

and how often the KC-Z1 sends status updates to the panel.

You use the "Component" submenu to add and remove program sources from the system. It brings up 11 icons, one for each source input. The icons for components that you've told the KC-Z1 you're going to use have dark backgrounds; the unused ones have light backgrounds. Touching an icon puts that source in the accepted list (so it will appear on the "Main" screen). You can then set that source's input level (from 0 to -6 dB) and set up the TouchPanel to control it.

Kenwood components that are compatible with the company's SL16 control system can be set up with a single touch; for other remote-controllable components, you use an on-screen keypad to enter a control code from a sevenpage list in the KC-Z1's clearly written owner's manual. (The manual is in two volumes, one for setup and the other for operation.) After that, you can control the selected component from the Touch-Panel. The KC-Z1 will send the appropriate control signals to Kenwood SL16 components via "System Control" jacks on the KC-Z1's rear panel and send infrared signals to other components via repeaters that you can position facing the components you want to control. One repeater is supplied with the KC-Z1; the rear panel has connections for two more.

The "Sound" pad on the "Setup" menu displays a diagram of a home theater system: a TV screen, a viewer, and five speakers plus a subwoofer. Active speakers are indicated by a dark background and inactive speakers by a light background. Touching a speaker icon calls up a submenu with which you can set its level (the test-tone generator is controlled from this submenu) and delay. All but the left and right front speaker menus carry "Speaker Size" pads. The menus for center and surround speakers

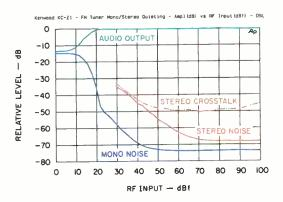


Fig. 1—Quieting characteristics and separation, FM tuner section.

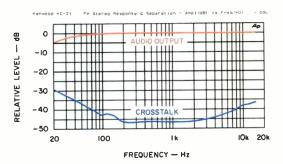


Fig. 2—Frequency response and crosstalk, FM tuner.

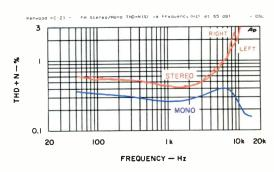


Fig. 3—THD + N vs. frequency, FM tuner.

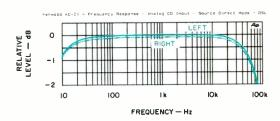


Fig. 4—Frequency response from CD analog input in "Source Direct" mode.

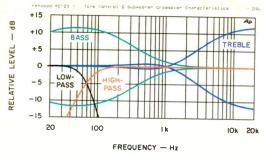


Fig. 5—Tone-control range and response of subwoofer crossover.

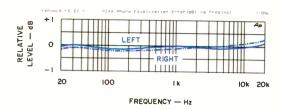


Fig. 6—RIAA phono equalization accuracy.

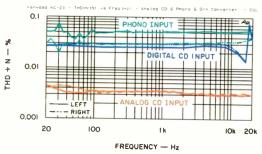


Fig. 7—THD + N vs. frequency.

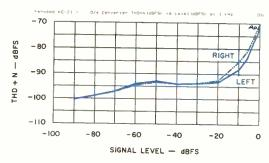


Fig. 8—THD + N vs. level, D/A converter section.

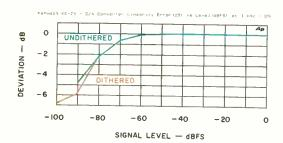


Fig. 9—Deviation from linearity, D/A converter.

offer a choice of "None," "Small/THX," or "Normal"; the "Subwoofer" menu choices are "Normal" and "None." Accompanying the diagram on the "Sound Setup" menu's first level are controls for the KC-Z1's DSP acoustical ambience simulations: "Wall" (with a choice of soft, medium, or hard simulated wall textures), "Room Size" (small, medium, or large), and a five-step "Effect Level" adjustment.


Pressing the printed "Sound" touch point, at the bottom of the "Main" screen, brings up another system diagram. This one has controls for mode selection ("Source Direct," stereo, mono, Dolby 3 Stereo, Dolby AC-3, and Dolby Pro Logic) and processing options ("THX Cinema," "DSP Logic," or "None"). In each mode, the system diagram shows the currently active speakers as solid boxes with shadowed outlines and the inactive speakers as boxes with broken lines. From this screen you can set each speaker's level and delay, turn a subwoofer-channel bass limiter on and off, and set the allowable peak level at a point that won't overload your subwoofer. Another submenu lets you choose analog, digital coaxial, digital optical, or RF inputs but only where appropriate—"RF," for example, is an option only for the laserdisc input.

Also on the "Sound" menu are pads to operate the bass and treble controls and adjust DSP settings. A "Midnight" submenu lets you turn on medium or high dynamic compression for late-night listening; in Dolby Digital mode it offers "Dialog Normalization," which keeps dialog (but not music and sound effects) at a constant level from disc to disc.

When you select a remote-controllable program source from the "Main" menu, the TouchPanel's screen displays appropriate controls, including track selectors for CD, tuning pads for the built-in tuner, and an alphanumeric pad for

entering station frequencies or disc titles. Because the TouchPanel's graphics vary with the program source, you see only the controls you need. That, to me, is its essential beauty.

The TouchPanel's two potential problems, that you might lose its vital control capabilities by misplacing it or that its batteries might discharge, are solved on the KC-Z1's front panel by the "Page" locator and a compartment that houses and charges a spare battery. A "Battery Charge" LED to the left of the charging compartment glows red when a battery is charging and green when it's fully charged.



THE ESSENTIAL BEAUTY
OF THE TOUCHPANEL
MENUS IS THAT
THEY SHOW ONLY
THE CONTROLS YOU NEED.

You may well need that extra battery. Although a full charge is supposed to last for 4 or 5 hours of continuous use (longer in normal use), with the LCD display "sleeping" when not needed, the battery does run down if you leave the TouchPanel undocked for long periods of time. The battery is a Duracell DR-17 that can be recharged about 250 times; recharging takes 2 to 4 hours.

At the lower left of the KC-Z1's main panel, next to the "Main Power" switch, is a small panel that slides open to reveal the "Video 3" input's S-video connector and gold-plated composite-video and audio RCA jacks. All other connections are on the rear panel. The 70-odd analog and digital connectors here reflect the KC-Z1's capabilities. There are 10 sets of analog inputs alone, not to mention the "Video 3" connectors on the front and the built-in tuner. That should be sufficient to satisfy the

wishes of the most enthusiastic audio/video aficionado.

There are analog audio recording outputs for two tape decks, a MiniDisc deck, and "Video 1" and "Video 2," so you can record with as many as three audio decks and two video decks, depending on what you've selected from the TouchPanel.

The laserdisc input and all three video inputs have composite and S-video jacks, as do the "Video 1" and "Video 2" recording outputs and the output for a video monitor. The TV, "Cable/SAT," and CD inputs have just audio and composite-video jacks. The provision of video for the CD input is perhaps in anticipation of DVD players, which will also reproduce audio CDs. One might argue that an S-video input is at least as appropriate for a DVD player and a DBS receiver as for a VCR or laserdisc player.

The laserdisc input has three "AC-3" connectors for Dolby Digital Surround. One jack accepts the raw RF signals from the AC-3 outputs on laserdisc players. The other two, one optical and one coaxial, will accept ordinary stereo PCM signals or Dolby Digital bitstreams from sources that supply the bitstream directly, such as DVD players. This arrangement lets the laserdisc input serve as an S-video-equipped DVD connection. Dolby Digital signals from a cable or satellite decoder are expected to be in digital form and enter via the AC-3 "Cable/SAT" coaxial or optical connector. Coaxial and optical digital connections for the CD input and for the MiniDisc input and recording output are also provided.

The coaxial digital inputs and eight output RCAs (six for home theater plus a pair to send audio to a second room) on the back panel are gold-plated; the rest are base metal. In addition to the six output RCAs, a DB-25 connector can be used to feed all six channels to a similarly equipped multichannel power amp through a single cable. Rounding out the complement are the two SL16 "System Control" jacks, connectors for the three infrared repeaters, wire clamps for an AM antenna, an F connector for a 75-ohm FM antenna, and three switched convenience outlets (200 watts maximum total power).

Measurements

I've stopped expecting great performance from the FM tuner sections of A/V re-

ceivers and tuner/preamps; since the yen soared, tuner sections have hit the skids. So, by current standards, the KC-Z1's tuner is comparatively good in most respects.

As Fig. 1 reveals, the FM tuner section's 50-dB-quieting sensitivity (23.8 dBf in mono, 44.4 dBf in stereo) is par for the course today, even though tuners were routinely 6 dB more sensitive a few years back. Ultimate quieting is admirable, almost 74 dB in mono and better than 68 dB in stereo with a signal strength of 75 dBf or more. Both of these measurements (and the noise plots of Fig. 1) were taken on an unweighted, albeit band-limited, basis.

As you can see in Fig. 2, channel separation (about 38 dB or more over the important audio range) is good, too, but FM frequency response droops substantially in the bass (-1 dB at 50 Hz, -2.5 dB at 30 Hz, and about -4.75 dB at 20 Hz).

Total harmonic distortion plus noise (THD + N, Fig. 3) is probably somewhat better than average for today's tuner sections, though I can remember when 0.25% distortion at 1 kHz in mono (almost twice that in stereo) was nothing to write home about.

Capture ratio (see "Measured Data") was good, and selectivity was reasonably decent, which suggests that the KC-Z1 will acquit itself well in the presence of multipath. Had the AM rejection been better than 35.9 dB, however, I'd feel a lot more confident of that assertion. Image rejection was rather poor, which probably won't concern you much unless you live near an airport. Stereo FM pilot and subcarrier rejection were okay but no great shakes.

Turning to the preamp section's analog inputs, I measured frequency response through the analog CD input in "Source Direct" mode and also in regular mode. Figure 4 shows the Kenwood's response only in "Source Direct." (There was little difference with the tone controls engaged and set to "Flat.") The response is +0, -0.25 dB from 20 Hz to 20 kHz (within the limits of measurement error), and the -3 dB

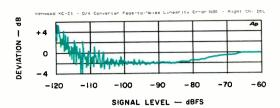


Fig. 10—Fade-to-noise test, D/A converter.

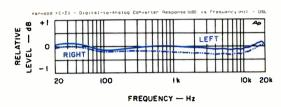
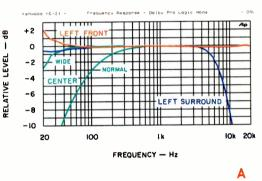


Fig. 11—Frequency response, D/A converter.



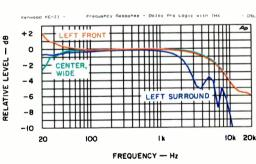


Fig. 12—Frequency response in Dolby Pro Logic mode (A) and with THX Cinema enhancement (B).

points are below 10 Hz and at about 100 kHz. Fine performance!

В

Figure 5 illustrates the integral subwoofer crossover's characteristics and the maximum range of the bass and treble controls. The tone controls shelve the bass below about 150 Hz and the treble above 10 kHz. Their ranges are symmetrical, just over ±10 dB at 100 Hz and 10 kHz. The subwoofer crossovers occur close to the

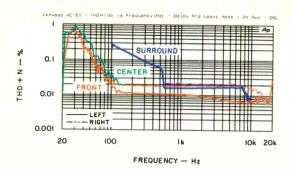


Fig. 13—THD + N vs. frequency, Dolby Pro Logic mode.

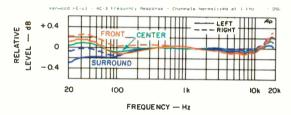


Fig. 14—Frequency response, Dolby Digital mode.

Home THX-specified frequencies and have the THX-required slopes, 12 dB/octave on the high-pass filter and 24 dB/octave on the low-pass.

The KC-Z1's RIAA phono equalization error (Fig. 6) is fairly small; phono response fits within a 0.5-dB window. However, the phono input impedance could not be modeled by a classic parallel combination of resistance and capacitance, which could affect a cartridge's frequency response. Sensitivity was fine for a moving-magnet cartridge, and S/N for this input (and for the analog CD input) was very good.

On the downside, the phono and CD analog inputs overloaded at precariously low levels. The overload point varied with volume setting, abruptly tripling as I lowered the volume setting from +7 to +6. Because overload determines the maximum output level available from these inputs, I omitted output voltage at clipping from "Measured Data." (However, the KC-Z1 can deliver more than adequate output to drive any power amplifier to distraction!)

The KC-Z1's THD + N at 2 volts out and 12 dB of voltage gain (Fig. 7) is less than 0.005% across the band for the CD analog input. It's less than 0.075% (probably more noise than distortion) for the MM phono input. Third-octave noise spectra (not

shown) seemed fairly ordinary; the noise rose at 3 dB/octave (modified by the RIAA equalization in the phono spectrum) over most of the audio band. There were a few power-line related components, mainly at 60 and 180 Hz. A trace of power-supply hum appeared at 120 Hz in the CD plot, but it was negligible.

The THD + N plots in Fig. 7 also include measurements made on the main-channel D/A converters for signals from the digital CD input. I was surprised to find the D/A converter distortion so high. The numbers themselves aren't all that bad (less than 0.074% from 20 Hz to 20 kHz), but that's about 20 times worse than the performance of the KC-Z1's analog circuitry and far worse than is typical of today's DACs. The DAC's THD + N versus level at 1 kHz (Fig. 8) tells a

similar story. Distortion over the top 10 dB of the range is much worse than normal, which forced me to use an expanded vertical scale to accommodate the data. As the graph indicates, however, distortion is pretty low from -20 dBFS down.

The DAC's 1-kHz linearity curves (Fig. 9) are likewise reminiscent of bygone days. Again, I had to expand the vertical scale to accommodate the converter's substantial low-level nonlinearity (almost 5 dB at -90 dBFS and almost 7 dB at -100 dBFS). Based on this data, I expected the results for the fade-to-noise test would be quite poor; strangely, however, they're quite good. Figure 10 shows the plot taken on the right channel; the left was a trifle better. I repeated the linearity and fade tests several times and came up with consistent results, but I'm at a loss to explain why such similar tests yield such different data.

The frequency response of the DAC and its attendant circuitry (Fig. 11) is not dead flat, as such curves usually are these days, but it's reasonably good. Worst case, it's +0.26, -0.11 dB from 20 Hz to 20 kHz.

The DAC's A-weighted noise was a low –107 dBFS. Spectrum analysis revealed no sign of sampling-frequency leakage and extremely low power-line-related hum. Quantization noise (more important than

A-weighted noise) and dynamic range (measured in accordance with EIAJ standards) were also admirable. Channel separation was decent (better than 55 dB) but about 10 dB poorer than separation for the analog CD input.

Frequency response for the KC-Z1's Dolby Pro Logic decoder section is shown in Fig. 12: Fig. 12A is for plain-vanilla Pro Logic, while Fig. 12B was made with the Kenwood's THX Cinema enhancement. (I omitted the "Center, Normal" curve in Fig. 12B because it adds nothing to the curve in Fig. 12A.) On the whole, the response curves are exemplary. Center response in the "Wide" (full-bandwidth) mode droops a couple of dB at 20 Hz, but this is counteracted by a rise in main-channel response at this point. Apparently there's some crossfeed from the center to the main channels



ROB ROY'S OUTDOOR SOUNDS WERE GREAT IN PRO LOGIC BUT SPECTACULAR IN DOLBY DIGITAL.

in the low bass even when using what Kenwood labels the "Normal" speaker setting (i.e., a full-size speaker) for the center and surround channels. (What's now called "Normal" used to be called "Center Wide," meaning wide bandwidth). Because of the shift from center to main in the deep bass, in "Measured Data" I included the response in these channels from 35 Hz to 20 kHz rather than from 20 Hz. With a "Small/THX" center speaker (a mode more typically referred to as "Center Normal"), the center channel's –3 dB point was near the 100-Hz target.





- Tom Nousaine on the PS-1200, Video Magazine

"...POWERFUL AND IMPRESSIVE."

- Andrew Marshall on the PS-1200, Audio Ideas Guide

"ROCK SOLID AND DEEP AS A CHASM, BASS NOTES CAME THROUGH AS I'D NEVER HEARD THEM BEFORE."

- Wes Philips on the PS-1000, Stereophile Guide to Home Theater Vol. 2, Number 2



Audio/Video International Grand Prix Awards are among the industry's top honours. With 7 new Grand Prix Awards this year alone, Paradigm has received a total of more than 80 awards since 1990. The critics resoundingly agree...Paradigm is the #1 choice for critical listeners!



THE ULTIMATE IN HIGH-PERFORMANCE SOUND™

For more information on other fine Paradigm speaken visit your nearest AUTHORIZED PARADIGM DEALER or write: AUDIOSTREAM, MPO Box Z416 Ningara Falls, NY 14302 (903) 5:32-0180 In Canada: PARADIGM, 101 Hanlan Rd. Woodbridge, ON L4L 3P5 (905) 850-2889 Website: www.paradigm.ca

MEASURED DATA

PREAMP SECTION

THD + N at 2 V Output, 20 Hz to 20 kHz: CD input, less than 0.0046%; MM phono input, less than 0.0733%.

Output Impedance: 150 ohms.

Frequency Response: Tone controls by-passed, 20 Hz to 20 kHz, +0, -0.27 dB (-3 dB below 10 Hz and at 103 kHz); tone controls at detent, 20 Hz to 20 kHz, +0, -0.25 dB (-3 dB below 10 Hz and at 98.2 kHz).

Tone-Control Range: Bass, +10.7 and -10.9 dB at 100 Hz; treble, +10.6 and -10.8 dB at 10 kHz.

Subwoofer Crossover: High-pass, -3 dB at 82 Hz and -6 dB at 62 Hz (nominal 12-dB/octave slope); low-pass, -3 dB at 66 Hz and -6 dB at 81 Hz (nominal 24-dB/octave slope).

RIAA Equalization Error, 20 Hz to 20 kHz: +0.4, -0.11 dB.

Sensitivity for 0.5 V Output: CD input, 108 mV; MM phono input, 1.27 mV at 0-dB attenuation and 2.53 mV at -6 dB attenuation.

A-Weighted S/N re 0.5 V Output: CD input, 97.7 dB; MM phono input, 85 dB.

Input Impedance: CD input, 47 kilohms;

MM phono input, 48 kilohms resistive
(see text).

Input Overload (1% THD at 1 kHz): CD input, 2.24 V for volume settings of +7 or above and 6.75 V for settings below +6; MM phono input with 0-dB attenuation, 26.8 mV for volume settings of +7 or above and 80.5 mV for settings below +6; MM phono input with 6-dB attenuation, 130 mV for volume settings at or below +6 and 42 mV for setting of +16.

Channel Separation: Greater than 64.7 dB, 100 Hz to 10 kHz.

Channel Balance: ±0.04 dB, "Source Direct" mode.

Recording Output Level: CD input, 490 mV for 0.5 V input; MM phono input, 410 mV for 5 mV input at 1 kHz; FM tuner, 560 mV for 100% modulation at 1 kHz.

Recording Output Impedance: 405 ohms.

FM TUNER SECTION

50-dB Quieting Sensitivity: Mono, 23.8 dBf; stereo, 44.4 dBf.

S/N Ratio at 65-dBf RF Input: Mono, 73.4 dB; stereo, 65.5 dB.

Stereo Frequency Response: 20 Hz to 15 kHz, +0.18, -4.77 dB.

Channel Balance: ±0.03 dB.

Channel Separation, 100 Hz to 10 kHz: Left to right, greater than 38.2 dB; right to left, greater than 37.9 dB.

THD + N at 65 dBf for 100% Modulation: Mono, 0.35% at 100 Hz, 0.26% at 1 kHz, and 0.4% at 6 kHz; stereo, 0.57% at 100 Hz, 0.44% at 1 kHz, and 0.97% at 6 kHz.

Capture Ratio at 45 dBf: 1.0 dB.

Selectivity: Adjacent-channel, 3 dB; alternate-channel, 56.8 dB.

Image Rejection: 53.7 dB. AM Rejection: 35.9 dB.

Stereo Pilot Rejection: 33.6 dB. Stereo Subcarrier Rejection: 49.4 dB.

DOLBY PRO LOGIC MODE

THD + N at 2 V Output, 100 Hz to 20 kHz: Main channels, less than 0.028%; center channel, less than 0.032%; surround channel, less than 0.27%.

Frequency Response: Main channels, 35 Hz to 20 kHz, +0.6, -0.14 dB (-3 dB below 10 Hz and at 23.05 kHz); center channel, "Wide" mode, 35 Hz to 20 kHz, +0.08, -0.7 dB (-3 dB below 10 Hz and at 23.05 kHz); center channel, "Normal" mode, 104 Hz to 23.05 kHz,

+0.09, -3 dB; surround channel, below 10 Hz to 6.9 kHz, +0, -3 dB.

A-Weighted Noise: Main channels, -92.3 dBV; center channel, "Wide" mode, -96.8 dBV; surround channel, -97.8 dBV.

Channel Separation at 1 kHz: 59.3 dB or greater.

DOLBY DIGITAL (AC-3) MODE

Channel Balance: 0.47 dB or better.

Frequency Response, 20 Hz to 19 kHz: Main channels, +0.28, -0.11 dB; center channel, +0.17, -0.09 dB; surround channels, +0.23, -0.14 dB.

THD + N at 0 dBFS: Main channels, 0.061% at 1 kHz; center channel, 0.068% at 1 kHz; surround channels, 0.072% at 1 kHz; LFE channel, 11.4% at 30 Hz (see text).

Channel Separation at 1 kHz: Between main channels, 73.6 dB or greater; all other channel combinations, 84.5 dB or greater.

D/A CONVERTER

SECTION

Frequency Response: 20 Hz to 20 kHz, +0.26, -0.11 dB.

THD + N at 0 dBFS: Less than 0.074%, 20 Hz to 20 kHz.

THD + N at 1 kHz: Below -71 dBFS from 0 to -90 dBFS and below -93.1 dBFS from -30 to -90 dBFS.

Maximum Linearity Error: Undithered signal, 4.9 dB to -90 dBFS; dithered signal, 6.9 dB to -100 dBFS.

A-Weighted S/N: 107 dB re 0 dBFS for infinity-zero signal.

Quantization Noise: -91.7 dBFS.

Dynamic Range: Unweighted, 93.9 dB; A-weighted, 95.4 dB.

Channel Separation: Greater than 55.6 dB, 125 Hz to 16 kHz.

The KC-Z1's THD + N versus frequency with Dolby Pro Logic (Fig. 13) is very good, as these things go. In the front channels, distortion maxes out at about 0.03% over the range from 100 Hz to 20 kHz. In the surround channel, it's barely more than that from 600 Hz to 7 kHz and remains less than 0.27% down to 100 Hz.

The A-weighted noise was excellent in Dolby Pro Logic mode, around -97 dBV in the center and surround channels and, oddly, a bit worse (-92.3 dBV) in the main channels. Separation at 1 kHz ranged from 59.3 dB (surround to right front) to 87 dB between center and surround. Overall, it averaged nearly 65 dB, which is first-rate.

I measured Dolby Digital Surround operation with a Yamaha CDV-W901 laserdisc player and the Dolby Labs test disc. The response curves are shown in Fig. 14. Worst case, they're within +0.23, -0.11 dB from 20 Hz to beyond 19 kHz. All channel levels matched within 0.5 dB, which is fairly good.

Continued on page 53

AUDIO... THE EQUIPMENT AUTHORITY SOLD AT THESE SPECIALTY DEALERS

The following are just some of the fine audio/video dealers that sell **AUDIO** Magazine:

Dealers, call:1-800-221-3148 if you are interested in selling AUDIO...THE EQUIPMENT AUTHORITY

ESOTERIC AUDIO 4120 N. MARSHALL WAY SCOTTSDALE, AZ 85251

PACIFIC AUDIO & ALARM 2370 E. ORANGE THORPE AVE. ANAHEIM. CA 92806

SOUND TECH/LOS GATOS 15330 LOS GATOS BLVD. LOS GATOS, CA 95032

STEREO PLUS 2201 MARKET STREET SAN FRANCISCO, CA 94114

JACK HANNA AUDIO/VIDEO 6130 PACIFIC AVE. STOCKTON, CA 95207

SOUND EYE 1317 SARTORI AVE. TORRANCE, CA 90501

WESTSIDE INT'L NEWS INC. 11949 WILSHIRE BLVD. W. LOS ANGELES, CA 90025

DURANGO MUSIC CO. 902 MAIN AVE. DURANGO, CO 81301

VIDEO 7 WEST 22 KNEEN STREET SHELTON, CT 06494

SOUNDS EXCLUSIVE/HANKS 757 N. MONTROSE STREET CLERMONT, FL 34712

BOB'S NEWS & BOOKS 1515 ANDREWS AVE. FORT LAUDERDALE, FL 33316 AUDIOMASTERS 102 LAFAYETTE STREET ANMA, IL 62906

SOUNDS DESIGNS 808 COLDWATER ROAD MURRAY, KY 42071

GOODWINS AUDIO 870 COMMONWELTH AVE. BOSTON, MA 02210

NEW HORIZON BOOKS 20757 13 MILE ROAD ROSEVILLE, MI 48066

AUDIO-VIDEO ALTERNATIVES 4526 N. WOODWARD AVENUE ROYAL OAK, MI 48073

SOUND ADVICE INC. 3348 NILES ROAD ST. JOSEPH, MI 49085

MATLACK COMMUNICATIONS 2866 FOXWOOD DRIVE MARYLANE HTS, MO 63043

HARVEY'S STEREO 2646 SOUTH GLENSTONE AVE. SPRINGFIELD, MO 65804

PRO AUDIO 1630 COUNTRY CLUB PLAZA ST. CHARLES, MO 63303

AUDIO VISIONS 136 MAIN STREET KALISPELL, MT 59901 SOUND SYSTEM
3201 STATE ROUTE 27
FRANKLIN PARK, NJ 08823

MARIO'S SOUND ROOM 176 FRANKLIN AVE. FRANKLIN SQUARE, NY 11010

SOUND CONCEPT INC. 264 EAST ROUTE 59 NANUET, NY 10954

DALBEC AUDIO LAB 51 KING STREET TROY, NY 12180

AUDIO ENCOUNTERS 4271 W. DUBLIN GRANVILL DUBLIN, OH 43017

SOUND STATION 601 SE FRANK PHILLIPS BLVD. BARTLESVILLE, OK 74003

SOUND SERVICE 621 NORTH MAIN STREET GUYMON, OK 73942

DAVID LEWIS AUDIO 9010 BUSTLETON AVE. PHILADELPHIA, PA 19152

STEREO SHOPPE 900 WASHINGTON BLVD. WILLIAMSPORT, PA 17701

SOUND DECISION 3727 FRANKLIN ROAD ROANOKE, VA 24014

SOUND STAGE 5900 N. POINT WASHINGTON RD. MILWAUKEE, WI 53217

EQUIPMENT PROFILE

EDWARD M. LONG

M&K SOUND MX-150THX POWERED SUBWOOFER



ubwoofers are certainly not new, but the growth of home theater has made them almost a necessity. The high levels of low-frequency energy prevalent in movie soundtracks require loudspeakers that can move large volumes of air to produce powerful bass. To accomplish this formidable task, a woofer must have a large radiating area, long excursion, or both. Because surround requires at least four or five loudspeaker systems, the trend is to use small satellite speakers, which usually have limited low-frequency capability, along with a subwoofer to help reproduce the low bass.

Miller & Kreisel Sound, more familiarly known as M&K, began making subwoofers back in 1974. It all started when Walter Becker, of the musical group Steely Dan, and recording engineer Roger Nichols went to Jonas Miller's Beverly Hills hi-fi store and asked Ken Kreisel to design speakers for their recording studio. The system he developed included a subwoofer, the BE-1, fed from an external 12-dB/octave crossover. Jonas Miller's store carried Quad electrostatic and Magneplanar dipolar loudspeakers, which sounded excellent but lacked solid bass. The BE-1 subwoofer added the missing bass and helped Miller (the "M" of

M&K) sell so many of the panel speaker systems that other Quad and Magneplanar dealers soon started carrying the BE-1. Almost 23 years later, M&K still makes subwoofers, as well as a variety of small satellite speakers.

The MX-150THX was designed to reproduce sounds below 80 Hz, and it meets the Home THX standards set out by Lucasfilm. Like all current M&K subwoofers, it has a built-in amplifier. This amp is rated at 150 watts, and its p.c. board is attached to an input plate at the rear of the subwoofer enclosure. The amplifier's heat sink is on the outside of the plate; it measures 51/2 x 51/2 inches and has thirteen 2-inch-deep fins. The power transformer and power-supply board are on the inside of the sealed enclosure's rear panel. The amp's rated input impedance is 15 kilohms, high enough for two MX-150THX subwoofers to be connected to the same output of a preamp or surround processor.

The MX-150THX houses two 12-inch woofers, with roughly the same effective cone area as a single 15-inch driver. One woofer is mounted conventionally, behind the cabinet's front panel, but the other is below and outside the enclosure, facing up into it. The bottom of the enclosure's sealed section is raised about 6 inches to keep this driver's frame and magnet off the floor. An 111/2 x 4-inch opening on the enclosure's lower front enables the sound from the bottom woofer to blend with that of the front woofer. With one driver facing into the chamber and the other facing out, the woofers can operate push-pull: Their cones move together, either away from the sealed chamber or in toward it. With the woofers' voice coils moving in opposite directions, any distortions caused by nonlinearities in the drivers' motors tend to cancel out.

Rated Room Response: 20 to 125 Hz, ±3 dB.

Dimensions: 15¼ in. W x 23 in. H x 19% in. D (38.7 cm x 58.4 cm x 49.8 cm).

Weight: 74 lbs. (33.6 kg).

Price: \$1,195.

Company Address: 10391 Jefferson Blvd., Culver City, Cal. 90232; 310/204-2854; fax, 310/202-8782.

For literature, circle No. 91

The sealed chamber is filled with a Dacron-like material; a wire screen keeps it from pressing against the cone of the bottom driver. Four small feet are on the bottom of the cabinet, and M&K supplies four threaded spikes that can be screwed into sockets to couple the subwoofer more tightly to carpeted floors. The removable grille, covered with a black stretch cloth, has four pins that mate with sockets on the front of the cabinet.

The rear plate has three toggle switches, gold-plated left and right input phono jacks, and a variable level control.

The variable level control has markings for "Reference," +3 dB, and +6 dB. The "Reference" position refers to the sensitivity required by Lucasfilm's Home THX specification. I found that a simpler way to set that



THE BUILT-IN AMP'S
HIGH IMPEDANCE
LETS YOU CONNECT
TWO MX-150THX SUBS
TO THE SAME OUTPUT.

level is to flick the adjacent toggle switch from "Variable" to "THX," which bypasses the control and fixes the input at the THX sensitivity.

A "Phase" switch can be used to invert the subwoofer's output polarity to help the MX-150THX's sound blend better with that of your other speakers. I'd prefer to see this switch marked "Polarity," because phase is frequency-dependent whereas polarity is not; the switch makes the whole range of bass frequencies either positive or negative.

The last toggle switch activates an 80-Hz, 24-dB/octave, low-pass filter or, in the "THX" position, by-passes this filter, sending the input directly to the subwoofer's internal amp. The "THX" position should be used when you have a surround processor that has a THX subwoofer output, which will include the necessary 80-Hz filter.

Because the MX-150THX is designed specifically to the Home THX specification, the cutoff frequency of its low-pass filter is not variable. However, it can be used with satellite speakers that roll off naturally at 12 dB/octave below 80 Hz; M&K makes some that do. For use with speakers that lack this rolloff and with processors that don't incorporate high-pass crossover filters, the company makes two versions of a passive, high-impedance, 12-dB/octave, 80-Hz high-pass filter, the two-channel HP-80-2 (\$175) and the threechannel HP-80-3 (\$195). Another optional accessory, the RM-1 remote level control (\$50), enables you to vary the subwoofer's output from your listening position. The instructions supplied with the MX-150THX, the HP-80 filters, and the RM-1 remote are clearly written, and the wiring diagrams are easy to follow.

Measurements

I always have a listening panel audition the audio equipment I review. But before I bring the panel in, I make a series of tests to verify that the component is operating properly and to enable me to correlate the panel members' com-

ments from the listening sessions with the component's measured performance.

I made the tests for Figs. 1 through 5 outdoors, with a B&K 4133 condenser microphone on the ground and 1 meter from the front of the M&K MX-150THX subwoofer. The test for Fig. 6, which measured only electrical responses, was made in my lab.

Figure 1 shows the M&K subwoofer's output with its filter switch in the low-pass and "THX" positions. The "THX" curve,

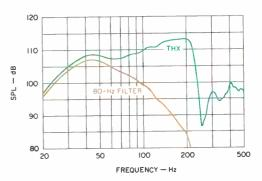


Fig. 1—Frequency response, 80-Hz low-pass filter disabled ("THX" mode) and enabled.

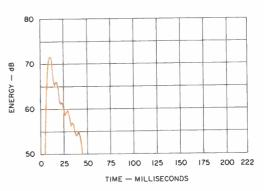


Fig. 2—Energy-time curve, low-pass filter enabled.

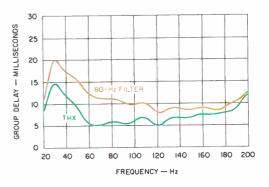


Fig. 3—Group delay, low-pass filter disabled ("THX" mode) and enabled.

made without a low-pass filter, reveals a rising response from about 70 Hz to a little above 200 Hz. This rising response probably accounts for the fact that the subwoofer's internal 24-dB/octave, 80-Hz low-pass filter rolls the acoustical output off at only about 18 dB/octave above 80 to 100 Hz. This is still a steep rate of attenuation, however, and the panel members made no comments indicating that they could localize sound from the MX-150THX.

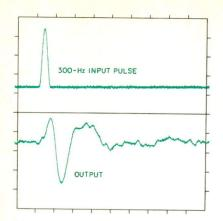


Fig. 4—Impulse response.

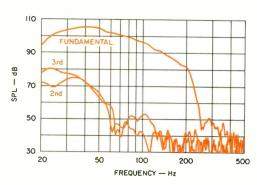


Fig. 5—Harmonic distortion vs. frequency.

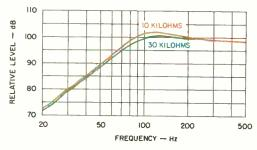


Fig. 6—Frequency response of optional HP-80 high-pass filter for lowest and highest impedance settings with load of more than 30 kilohms.



Rear panels of optional HP-80-2 (top) and HP-80-3 high-pass filters.

The subwoofer's energy-versustime response (Fig. 2), taken with the M&K's 80-Hz low-pass filter switched in, is excellent. The MX-150THX has almost perfect output down to at least 25 Hz. Its output is tight, and there's very little delayed energy.

Figure 3 shows group delay. If you subtract the 3-millisecond delay caused by the 1-meter microphone distance, the curve taken with the "THX" setting indicates that the 12inch woofers' natural delay is about 2 milliseconds at 65 Hz and 11 milliseconds at 30 Hz; with the 80-Hz filter, the delay at these frequencies increases to 11 and 17 milliseconds, respectively. This is normal behavior: The lower the cutoff frequency of a low-pass filter, the longer its delay will be. These curves can help you position the MX-150THX for the best sonic blend between it and your front speakers. Good satellite speakers should delay the sound no more than about 1 millisecond, plus roughly 1 millisecond for every foot of distance between them and your listening position. Because the MX-150THX's delay is longer, its sound should blend in better if you place this subwoofer closer to you than your front loudspeakers are. (That the M&K's sound is hard to localize also helps.) Whether it blends into the room's decor or traffic pattern in that position is another matter, and close-in placement won't always be feasible. Also, when you move the MX-150THX around to find a good location, remember to try both positions of the "Phase" switch.

As a sealed-box design, the MX-150THX doesn't use tuned ports or passive radiators—techniques that I have come to call "assisted resonance." Its impulse response (Fig. 4) indicates that the subwoofer is well damped; transient response is better than that of assisted-resonance speakers I have tested. The MX-150THX's initial positive output is followed by even greater output in the negative direction; this clearly demonstrates why experimenting

with the "Phase" switch is important. (In my setup, negative polarity yielded better performance.)

The MX-150THX's harmonic distortion is shown in Fig. 5. With an output of 104 dB SPL at 30 Hz, third-harmonic distortion is 4.5% and second-harmonic is 3.2%. For an output of 106 dB SPL at 40 Hz, the distortion levels are each 2%, which is very good, and distortion at higher frequencies is even lower. The unusual push-pull arrangement of the M&K's two 12-inch woofers makes its second-harmonic distortion lower than that of most subwoofers that have either a single driver or two conventionally mounted drivers.

The 12-dB/octave rolloff of the optional HP-80 passive high-pass filter is seen in Fig. 6. (You can place either version of this filter before the power amplifier that drives your

DOWN TO 25 Hz, THE M&K'S OUTPUT IS TIGHT, WITH LITTLE DELAYED ENERGY.

front loudspeakers.) Each HP-80 filter has a three-position switch for matching its output to input impedances of 10 to 20, 20 to 30, or 30 to 100 kilohms. My test setup's input impedance is higher than 30 kilohms, which explains why the response around 100 Hz in Fig. 6 is flatter with the 30-kilohm setting. M&K suggests using the highest position if you don't know your power amplifier's input impedance.

Use and Listening Tests

Before bringing in my listening panel, I listened to the M&K MX-150THX with large loudspeakers whose sensitivity is 97 dB SPL at 1 meter with a 1-watt input; the subwoofer had no trouble matching these speakers at levels up to 115 dB SPL. (I didn't listen at this level until I was at the end of my preliminary tests, to avoid a temporary shift in my hearing threshold.) I heard no nasty effects at high levels; the M&K is well designed in this regard.

The panel's listening sessions were conducted over a period of about two weeks

with each person listening alone to a variety of CDs and videotapes. For these evaluations, I hooked up some small satellite loudspeakers whose sensitivity is 87 dB SPL. For comparison, I used an 18-inch sealed subwoofer with special electronics that enable it to operate from 80 Hz down to 30 Hz, ± 1 dB.

The panel's comments about the MX-150THX's sound on "My Funny Valentine," from the Lynne Arriale Trio's *The Eyes Have It* (dmp CD-502), were: "tuneful bass fiddle," "deep bass very close to reference," and "bass notes are distinct [and] like reference." For Freddie Hubbard's "Lover Man" on *Back to Birdland* (RealTime RT-3005, recorded by Ken Kreisel), the panel's impressions were very similar. Additional comments were made about the excellent deep bass power of both the MX-150THX and the comparison subwoofer.

Panelists also praised the M&K's performance on "Ride of the Valkyries," from Double Forte (Delos DE 3175), an organ recording by David Higgs and Todd Wilson that John Eargle engineered and produced. This recording has a terrific sense of space and ambience while maintaining great clarity-a difficult feat, to say the least! Another recording that manages to combine powerful bass, spaciousness, and clarity is Arthur Wills' "The Vikings," performed by the Dallas Wind Symphony under Frederick Fennell on HDCD Sampler, Vol. 2 (Reference Recordings RR-905CD, engineered by Keith Johnson). This disc's wide dynamic range gave both the MX-150THX and the comparison subwoofer their most strenuous workouts, and it was the only recording where the panel could hear differences between these subs, albeit only at high levels. Comments were: "bass drum has greater impact on reference system," "high-level bass cleaner on reference system," and "MX-150THX and reference system are close except for bass drum at high level." (Bear in mind that the comparison subwoofer costs substantially more than the very reasonably priced MX-150THX.) The panel members all liked the M&K's extended bass when they were watching action movies.

I have to rate the MX-150THX high for performance and value. Congratulations to M&K Sound for producing an excellent subwoofer.

KENWOOD, continued from page 48

I didn't measure the response of the low-frequency effects (LFE) channel because it clipped severely at 0 dBFS (distortion was more than 11%) even with the KC-Z1's subwoofer level set to minimum. Distortion at 1 kHz and 0 dBFS on the other channels was fairly good, no more than 0.072%. Channel separation at 1 kHz ranged from a low of 73.6 dB between right and left front to a maximum of 96.6 dB between right front and right surround. For the most part, separation was on the order of 90 dB, far more than anyone needs but impressive nevertheless.

Use and Listening Tests

Although the KC-Z1 performed decently overall in my lab, I'm more impressed with its operational convenience than with the technical refinement of its circuitry. As the lab tests indicate, the Kenwood is not up to snuff in several respects, notably in its D/A converters, Dolby Digital LFE channel, and phono preamp (the least of my concerns).

To see whether I could hear these effects, I set the KC-Z1 up in my home theater, using the Yamaha CDV-W901 laserdisc player as a source. I connected the Yamaha's AC-3 RF link and its stereo feed to the Kenwood's laserdisc input, and I coupled the Yamaha's digital output via a Toslink to the Kenwood's CD optical input. This arrangement should have let me compare Dolby Digital with Dolby Pro Logic, by toggling between the respective modes of the KC-Z1's laserdisc input, and compare the Kenwood's DAC with the one in the Yamaha player, by toggling between laserdisc and CI) inputs. Matters proved not quite so simple, however. Like most microprocessor-controlled gear, the KC-Z1 mutes for several seconds when modes or sources are changed, and I couldn't match levels exactly. Therefore, my comparison was not as precise as I would have liked. Nonetheless, I was able to draw a few conclusions.

On music, I preferred the sound of the laserdisc player's D/A section to the Kenwood's. Thomas Labé's Steinway D (*Transcendental Bach*, Dorian Discovery DIS-80117) had more "air" when I used the analog link than the digital link, and the bell-like quality of his playing and the ambience of the Troy Savings Bank Music Hall

were more convincing with the Yamaha's converters than with the KC-Z1's. When I switched to the CD input (and thus to the KC-Z1's internal DACs), the sound hardened noticeably and the notes' reverberant tails seemed rather truncated. To be fair, in the absence of direct comparisons I think many people would be quite satisfied with the KC-Z1's DACs.

I had no cause for complaint with the KC-Zl's home theater performance. Movie soundtracks seem to be fairly immune to minor technical imperfections in playback systems (and those of the KC-Zl do qualify as minor). Perhaps that's because of the

COMPLETE AND FLEXIBLE, KENWOOD'S KC-Z1 IS A COMPONENT TO BE RECKONED WITH.


way the soundtracks are mixed; perhaps it's because the viewer/listener becomes so involved in the visual action that he's less aware of subtle sonic details. In any event, I thoroughly enjoyed the KC-Z1 in my home theater, especially when using Dolby Digital mode. Side and rear sound effects were far more precisely placed and more stable and believable in this mode than in Pro Logic. The outdoor sounds (wind, rustling grass, etc.) and the sword fight in the first 30 minutes of Rob Roy, for example, were great in Pro Logic but spectacular in Dolby Digital. The opening tornado in Twister was incredible. Interestingly, I was unaware of distortion in the Dolby Digital LFE channel, either because it didn't occur at the levels present on the LFE channels of the discs I used or because it was sonically benign.

Minor foibles notwithstanding, the Kenwood KC-Z1 is a component to be reckoned with. It's remarkably complete and flexible in application, and to call its Touch-Panel innovative is the understatement of the year. No longer must you enter your home theater armed with a remote in each hand; no longer need you fumble with a billion-button "universal." The Kenwood KC-Z1's TouchPanel nudges you, it guides you. It's a universal remote made to be used by humans!

EQUIPMENT PROFILE

DANIEL KUMIN

MARANTZ CD-17 CD PLAYER



n its 15 years of existence, the Compact Disc format has seen dozens of variations in player layout and function. These have run the gamut from the ridiculous (the three-disc "robot-arm" changer in a shelf system of a few years ago springs to mind) to the extreme (such

as three-piece players-with power supply, transport, and D/A converter in separate chassis—costing as much as a family sedan). Yet the onebox, single-disc player remains one of the most popular op-

tions. This may reflect no more than consumer habit and expectation, but it could also have something to do with an inherent perfection of design.

Marantz's CD-17 is an apt case study. It is simple and elegant, and its operation is self-evident. This is the latest CD design from one of the oldest names in audio, a firm that is a subsidiary of the format's codeveloper, Philips. Marantz characterizes the new player, which occupies the next-to-

> top slot in the company's lineup, as an effort to "design a CD player without compromises. . . [that is still within reach of the vast majority of music lovers."

> In keeping with Marantz's high-end

goals for this player, the CD-17 is exceptionally restrained on the outside. The lowprofile black fascia presents just seven buttons, a centralized display, and the disc

drawer. The buttons control power, open/ close, play, pause, stop, and backward and forward track-skip. All other functions are accessible only via the supplied remote control. On the rear panel are gold-plated RCA jacks for stereo analog output, a single coaxial S/P DIF digital port, and a nickelplated jack pair for Marantz's intercomponent, unified-remote system. (Presumably, at this level of audio sophistication we need not fear that the new owner might plug these jacks into a power amplifier, which would doubtless yield a nasty surprise.)

Under the hood, the CD-17 reveals construction quality several cuts above that of "mass-market" brands. The player is assembled on a heavier-gauge steel pan than I see on most under-\$1,000 designs, with allmetal bolt-on side, front, and back assemblies. A beefy power transformer accounts for a good portion of the CD-17's very substantial weight. However, another few pounds are added by two-layer, metal subpanels bolted to each side, underneath the extruded-aluminum exterior panels; these could probably be argued as "anti-resonance" components, but that won't stop my wondering if they are there as much simply to add heft.

Whatever the reason, construction and component quality appear well above average throughout. The CD-17's sheet-metal craft is outstanding, and its internal goingson appear no less carefully managed. The single main circuit board is only about 8 inches square (like many CD players, the CD-17 could easily fit a smaller chassis). The only visible jumpers are the ribbon connectors to the disc drive and display and a heavy wiring harness to the rather substantial power-supply section. That supply, which resides behind the drive mechanism, appears quite thoroughly filtered and regulated.

The CD-17 employs Philips's top-shelf CD-7 and DAC-7 digital-to-analog conversion components as well as 20-bit digital fil-

Dimensions: 1814 in. W x 33/8 in. H x 121/2 in. D (46.5 cm x 8.4 cm x 30.5 cm). Weight: 17 lbs. (7.7 kg).

Price: \$1,199.

Company Address: 440 Medinah Rd., Roselle, Ill. 60172; 630/307-3100. For literature, circle No. 92

YOU COULD SPEND TWO OR THREE TIMES THE MONEY **AND NOT GET** BETTER SOUND.

Photos: Michael Groen

tering and an all-discrete analog output stage. The transport is the Philips CDM-12 mechanism, a compact plastic and metal assembly, extensively sprung, that incorporates a three-beam laser, pickup-sensor optics, and integral servo and demodulator/decoder electronics. Mechanical clamping is part of the assembly; the linear-tracking sled rises to meet the disc, though this doesn't add significant mass to the rotating disc.



THE CD-17'S CONSTRUCTION QUALITY IS SEVERAL CUTS ABOVE THE NORM.

Philips hardware manages the digital interface and conversion steps, with the exception of an NPC third-order noise-shaping digital filter IC. D/A conversion is via Philips's TDA1547, the Dutch firm's latest Bitstream "1-bit" device; in this case the chip carries dual converters in a complementary topology to further reduce conversion errors.

Following the digital hardware, the design is said to be all-discrete, via hyper-dynamic amplifier module (HDAM) analog stages. These are two modestly potted modules, about a half-inch high, covered by classy copper casings embossed with the Marantz logo. What's in there is anybody's guess; Marantz says the contents are discrete J-FET line-amp circuits. Each channel appears to be locally, independently regulated and supply-filtered and to be followed by a discrete-transistor output pair just ahead of the output jacks.

Measurements

The Marantz CD-17 was a pleasure to test. That's far from universal for CD play-

ers, where odd behavior and headscratching results are relatively common, especially at the very low distortion and noise levels of today's digital audio. To verify Marantz's specifications, I used a 20-kHz "brick-wall" filter in the measurement loop. Philips recommends this for all its Bitstream devices, to limit the influence of ultrasonic noise-which, as a consequence of the Bitstream system's noise shaping, is relatively high. I confirmed this and used the very steep brick-wall filter option of the Audio Precision System One analyzer for all tests in which distortion-plus-noise was a factor. The results so derived were impressive: Technically, digital audio is getting exceptionally good all around, and the CD-17 is a superb demonstration.

Frequency response, seen in Fig. 1 (note the expanded vertical scale), is very flat overall; the general deviation is less than 0.1 dB. However, there's a channel imbalance of about 0.16 dB. The filter response ripple visible in the top two octaves is only about 0.1 dB, peak to peak, and can be considered inconsequential.

The CD-17's total harmonic distortion plus noise (THD + N) at 0 dBFS (Fig. 2) closely matches Marantz's spec (0.0015% at 1 kHz) and remains extremely low over the entire band, not even reaching 0.01%. The generally rising trend suggests the influence of residual noise; removing the brick-wall filter and retesting THD + N caused the curves (not shown) to jump an order of magnitude, peaking at about 0.1% at 18 kHz. Using the remote's volume control to dial in a 20-dB cut induced about the same degradation of THD + N,

which indicates that this should be done only for convenience—no surprise there.

Figure 3 shows THD + N versus recorded level at 1 kHz; the curves' relative flatness up to 0 dBFS speaks well of the analog output stage's linearity and dynamic range. Figure 4 offers superimposed spectral plots

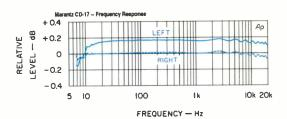


Fig. 1—Frequency response.

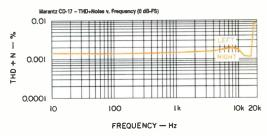


Fig. 2—THD + N vs. frequency at 0 dBFS.

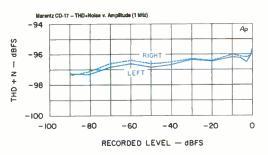


Fig. 3—THD + N vs. level at 1 kHz.

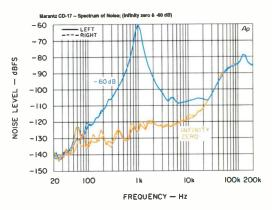


Fig. 4—Spectrum analyses for an "infinity-zero" signal and a 1-kHz tone at -60 dBFS.

of residual noise and distortion, for an "infinity-zero" silent track and for a -60 dB tone. The most notable feature is the -79 dB noise hump at about 130 kHz, which appears related to noise shaping (3 x f_s equals 132.3 kHz). The overall noise suppression in the audio band is very good, and the ulti-

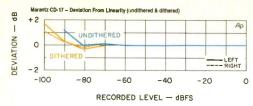


Fig. 5—Deviation from linearity at 1 kHz.

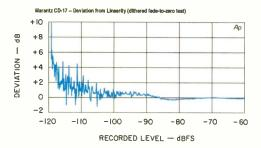


Fig. 6—Fade-to-noise test, dithered 500-Hz tone.



The CD-17's front panel is very clean; most functions are controlled from the 30-key remote.

mate low-frequency suppression is more than very good. The absence of any power-line harmonics higher than -124 dB (at 60 Hz) puts hum altogether out of the picture. The only thing the -60 dB curve reveals that might at a stretch be called a distortion product is at 5 kHz (the fifth harmonic; the second through fourth harmonics are, of course, buried in the filter's skirts).

Signal-to-noise ratio was about 108 dB, A-weighted, in each channel—very good indeed. Dynamic range (using the A-weighted system of measuring residual noise for a -60 dB tone and adding 60 dB to the result) was nearly 100 dB—outstanding.

Philips's Bitstream high-speed, noise-shaping DACs have supplied accurate, cost-effective D/A conversion for many years now, and those in the CD-17 are the latest example. Figure 5 shows deviation from linearity for undithered 1-kHz tones from 0 to -90 dBFS and dithered tones from -70 to -100 dBFS. Any player that delivers better than 2-dB accuracy down to -100 dBFS gets my attention, and the Marantz kept it with

Fig. 6, the fade-to-noise test with a dithered, 500-Hz tone. In this instance, accuracy is arguably within 1 dB to nearly –110 dBFS—superb. The results for only one channel are presented here; the two channels' curves were extremely well matched at all points, which is far from common.

In the thump-on-the-case test, the CD-17 rated a horizontalknock A+ and a vertical-mode A-. Either way, I had to slug the player pretty solidly or drop one side from an inch or so to induce a skip. (This does not necessarily have anything to do with susceptibility to audiofrequency vibrations, but it's a test every shopper should perform.) On the Pierre Vernay test disc (PV.788031/32), which contains deliberate defects, the Marantz tracked 1.5-millimeter dropouts flawlessly and successfully negotiated 2-millimeter blanks without skipping but with an occasional sharp "snap"—wow!

Use and Listening Tests

Operating the Marantz CD-17 proved mostly intuitive. Since the

front panel offers just basic controls, dayto-day operation will typically be from the remote, which, unfortunately, is a bit uninspired ergonomically. Its 30 identical keys are all black, all small, and all closely spaced. The keys are intelligently laid out, with the main transport controls offset by a different background.

To the CD-17's front-panel controls, the remote adds audible fast search (twospeed, of the hold-down variety); disc-, track-, and A-B repeat modes; automatic music search (does anyone out there ever use this?); and 30-track random-access programming. You can also perform delete programming to skip one or two hated tracks on an otherwise well-liked disc, a sort of programming that some music lovers might actually find occasionally useful. The remote delivers easy-chair volume control, too, which will be a convenience to those whose preamps, amplifiers, or receivers lack remote control. Though I did not hear any clear effects of using it (at -20 dB or so), my lab tests did show that it compromises dynamic range and increases distortion a bit, so it is best reserved as an occasional convenience.

The remote also has keys to select elapsed or remaining track time, remaining disc time, and random play. The CD-17's "Edit" function is a rather simple and potentially very handy tape-recording aid; it quickly divides a disc's tracks into two groups for recording onto 90-, 60-, or 46-minute tapes-or any other duration you key in. With a Marantz (or compatible) tape deck and the intercomponent remote-communication hookup, the CD-17 will perform synchro recording. It does not, however, offer Philips's handy Favorite Track Selection (FTS) memory to retain your programmed sequences disc by disc from session to session.

MEASURED DATA

Line Output Level, 0 dBFS: 2.37 volts (left channel).

Channel Balance: Right channel 0.16 dB below left.

Line Output Impedance: 195 ohms.

Frequency Response: +0.17, -0.07 dB, 20 Hz to 20 kHz.

Channel Separation: Greater than 102 dB, 125 Hz to 16 kHz.

THD + N at 0 dBFS: Less than 0.009% from 20 Hz to 20 kHz, 0.0014% at 1 kHz.

Maximum Linearity Error: Undithered recording, +1.22 dB at -90 dBFS; dithered recording, +1.75 dB at -100 dBFS.

A-Weighted S/N: 107.9 dB.

Quantization Noise: -96.4 dBFS.

Dynamic Range: Unweighted, 97 dB;

A-weighted, 98.9 dB.

I lived with the CD-17 as my main player for nearly two months, doing extensive listening on my "big" system (B&W 803 Matrix Series 2 speakers, Parasound HCA-2003 amp, and Citation 7.0 preamp) and on the system in my home studio (modified Dyna Stereo 70 power amp and NHT SuperOne two-ways in near-field position). I formed a couple of consistent opinions about the Marantz, which impressed me as a very effective player that should be able to keep up in virtually any system.

Continued on page 63



Our reputation stands behind it.

The Bose® Wave® radio is no ordinary radio. Behind it stands a 30-year reputation for building superior music systems and speakers that produce full, rich sound. But how do you get Bose quality sound from a small radio?

Technology that redefines radio.

The solution is our patented acoustic waveguide speaker technology. This technology is so advanced, it earned its creators the prestigious "Inventor of the Year" award. Much as a flute strengthens a breath of air to fill an entire concert hall, the waveguide produces room-filling sound from a small enclosure.

Even the critics were impressed. Popular Science called the Wave radio "a sonic marvel." Radio World called it "... a genuine breakthrough in improved sound quality." Turn it on and listen for yourself — you'll understand why many owners actually use their Wave radio as their primary

music system. Yet the Wave radio measures just $4.5'' \, \text{H} \times 14'' \, \text{W} \times 8'' \, \text{D}$, small enough to fit on a kitchen counter, bedroom nightstand, almost anywhere.

Remote-controlled convenience.

The easy-to-use Wave radio comes with a credit card-sized remote control that lets you operate the radio from across a room. You can pre-set six AM and six FM stations and switch between them at the touch of a button. Or listen to your favorite recordings by connecting the radio to your CD or cassette player, TV, or VCR. There's even a dual alarm feature.

Call now and make six interest-free payments.

The Wave radio is available for \$349 directly from Bose, the most respected name in sound. And now our installment payment plan lets you make six monthly payments, interest free. For

information and to learn about our inhome trial and satisfaction guarantee, call 1-800-845-BOSE, ext. R3965, or return the coupon.

So put a Wave radio in front of you. And hear all that stands behind it.

Call 1-800-845-BOSE, — ext. R3965. —

| Name | (Please Prin | nt) |
|---------------|--------------|----------------|
| Address | | |
| City | State | Zip |
| () | | |
| Daytime Tele | ohone | |
| () | | |
| Evening Telep | hone | |
| | | ept, CDD-R3965 |



© 1997 Bose Corporation. Covered by patent rights issued and/or pending, Installment payment plan option is not to be combined with any other offers. Price and/or payment plan are subject to change without nonce.

EQUIPMENT PROFILE

BASCOM H. KING

LIBERTY **AUDIOSUITE 2.0** COMPUTERIZED MEASUREMENT SYSTEM



efore we had computers, audio testing required a lab full of instruments. The personal computer made audio and acoustic testing far more convenient and affordable. The Liberty Audiosuite (abbreviated LAUD) belongs to the second generation of these PC-based acoustical and audio measuring systems.

The first generation comprises the Crown TEF, LMS, MLSSA, and SYSid systems. (The Audio Precision system, though of this generation, makes different tests.) Each of these uses proprietary digital hardware—peripheral cards to mount in a PC for MLSSA, SYSid, and LMS and, for the TEF, a separate box that communicates by cable to an interface card in a PC.

The second generation offers more measurement features for less money. This new generation began with Liberty Instruments' IMP, a \$275 kit that the company called "a poor man's MLSSA." The IMP was followed by CLIO, from Audiomatica

in Italy, which cost about \$1,300 with microphone and preamplifier. The Liberty Audiosuite, with similar features, is only \$788.50 including a calibrated microphone and mike preamp! What's more, its

component parts (software, PC sound card, mike/probe preamp, and calibrated mike) are available separately if you have applicable hardware or do not need the full system.

The Audiosuite 2.0 performs a very wide range of tests, so many that the manual describes it as five separate instruments: an MLS/FFT analyzer, a sine-wave analyzer, a digital oscilloscope, a spectrum analyzer, and a harmonic-distortion analyzer.

The dual-channel MLS/FFT analyzer uses maximum-length-sequence (MLS) pseudo-random noise or impulse signals to make time-domain measurements, which can then be translated into frequency-domain measurements via fast Fourier transforms (FFTs). Impulse-based measurements take less time than those involving sine-wave sweeps or discrete sine-wave frequencies but are more sensitive to noise corruption. With a computer at its disposal, the Audiosuite can get around this by averaging multiple tests, but doing so dissipates much of the speed advantage. The MLS technique, according to Liberty's manual. "mathematically squeezes the equivalent of thousands of test-and-average sequences into one. . . [converting the results] to an equivalent pulse response...."

You can get some pretty sophisticated tests with the MLS instrument. These include "3-D" waterfall plots of spectral decay over time, energy-time curves (ETCs), and power cepstra (an anagram, not a misspelling, of "spectra") for analyzing signal reflections (such as those from speaker grilles).

The sine-wave analyzer, also dual-channel, is used for more conventional audio measurements and for tests requiring noise immunity at very low frequencies. The Audiosuite can measure both magnitude and phase in its gated or continuous mode. Instead of a continuous sweep, the generator changes frequency in discrete steps. You can use it to make measurements at various

> frequency points of your choice or in logarithmic or linear frequency increments.

The MLS/FFT and sine-wave modes can each be used for network and impedance analysis and for testing loudspeakers and

room acoustics. Results can be smoothed; you have a choice of octave, half-octave, third-octave, sixth-octave, or twelfth-octave averaging. You can use MLS analysis to ≥ mark off time limits for some sine-wave

LIBERTY INSTRUMENTS' **AUDIOSUITE CAN TURN** YOUR PC INTO AN AUDIO TEST SYSTEM.

SOFTWARE SPECIFICATIONS

Digital Resolution: 16 bits.

Sampling Rates: 5.5125 to 48 kHz, in 14 steps.

Usable Frequency Range: 2 Hz to 45% of sampling rate.

FFT Sizes: Maximum Length Sequence (MLS), 256 to 16,384 samples; spectrum analysis, 256 to 8,192 samples.

MLS Lengths: 4,095 and 16,383 samples. Real-Time Analyzer Resolution: 1/3 octave, 20 Hz to 20 kHz; 1/6 octave, 25 Hz to 20 kHz.

Frequency Resolution: Sampling rate divided by FFT size.

Input Gain Range: Without optional preamp, up to 22.5 dB in 1.5-dB steps; with preamp, up to 62.5 dB.

Harmonic-Distortion Measurement: THD for second through ninth harmonics; displays two harmonics per sweep; phase analysis of distortion products.

Output Signals: Sine waves, square waves, white noise, and pink noise.

Oscilloscope Capabilities: Dual-channel; triggerable; up to 21-kHz bandwidth; 16-bit input sampling.

Hardware and Software Requirements: PC with 386 or later processor and internal or external math co-processor,

sponse while ignoring room reflections, for

example. A speaker's frequency response

and complex impedance can be plotted on

the same screen, and several Thiele-Small

The system's dual-channel, triggerable digital oscilloscope mode has a display

bandwidth of about 21 kHz, which is suitable for most audio phenomena. This mode

uses 16-bit input sampling and is accompa-

nied by an adjustable sine-wave/square-

The Audiosuite's spectrum analyzer has two operating modes. One is FFT-based

spectrum analysis with pink or white noise; in this mode, it can display data with a log

average multiple RTA measurements and

apply standard A-, B-, or C-weighting to the

wave generator.

parameters can be measured directly.

8 megabytes of RAM, VGA or SVGA monitor, mouse, and DSP sound card meeting Personal Sound Architecture specifications; DOS 5 or higher (with mouse driver) or Windows 3.1 or 95.

PREAMP AND MICROPHONE SPECIFICATIONS

Microphone Calibration: Correction data supplied to 21 kHz.

Input Impedance: Probe inputs, 2.2 kilohms; mike input, 2.2 kilohms with 2.5-volt microphone-bias supply.

Gain at 0-dB setting: Probe inputs, 0 dB; mike input, 54 dB maximum.

Probe Input Attenuation: 0, -20, or -40 dB for input levels up to 1, 10, or 100 peak volts at probes.

Prices: Complete system, \$788.50; software and manual, \$369; upgrade from Version 1 software, \$100; preamp, \$99; calibrated microphone, \$129 (capsule and calibration data only, \$23); Echo DSP sound card for ISA bus, \$179; probes, \$12.50 per pair.

Company Address: 6572 Gretel Court, Middletown, Ohio 45044; phone and fax, 513/755-0252;

http://www.libinst.com For literature, circle No. 93

data; you can cascade (multiply) curves to reveal, for example, how an equalization curve would work with a speaker; and you can normalize (divide) curves to show only the differences between them.

The harmonic-distortion analyzer mode can plot the second to ninth harmonics in-

dividually (resolvable down to 0.04% or less) as well as total harmonic distortion (THD). The program has intelligent routines for selecting sampling rate and sample size. These routines help you minimize measurement times while preserving sensitivity to low-level distortion products

down to 0.04% or less. The Audiosuite can also show the phase relationship between the fundamental signal and the distortion products.

When distortion is low, it's hard to see on the fundamental waveform, and showing the distortion components separately gives you little intuitive understanding of the distortion's character. This is where the analyzer's unique Distortion Visualizer comes into play. With it, you can magnify (or diminish) the distortion in a displayed sine wave while maintaining the distortion products' level and phase relationships. This helps you see the types of distortion produced by the component you're testing.

All of this is complex enough to justify the 140-page instruction manual, so the Audiosuite 2.0 also has built-in Easy Scripts. These include guided and automated test procedures for commonly needed measurements that make it easy to get useful results with minimal experience. The built-in help menus are quite extensive, too. And if a manufacturer wants to use the Audiosuite for production quality control, he can set pass/fail limits that reveal at a glance whether the component under test is acceptable or not.

The data you acquire with the Audiosuite can be printed out to IBM/Epson-compatible dot-matrix and HP LaserJet II-compatible laser or inkjet printers. The measurements can be saved as bitmap (.BMP) files, as ASCII files for use with other programs, or in compressed file formats that only the

THE AUDIOSUITE PERFORMS SO MANY **TESTS THAT THE MANUAL DESCRIBES IT AS FIVE** SEPARATE INSTRUMENTS.



The preamp accepts the microphone and probe connections.

or linear frequency scale and can average power responses from several microphone positions. The other mode is third- or sixth-octave real-time analysis (RTA) with constant-percentage bandwidth. You can

with Windows 3.1 and Windows 95. Aside from the PC itself, the Audiosuite's main hardware requirement is a sound card, to generate test signals and digitize in-

Liberty Audiosuite can read. The program

requires only DOS, but it is compatible

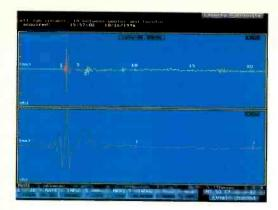


Fig. 1—MLS impulse response of a two-way loudspeaker over 21 milliseconds (top) and 2.1 milliseconds (bottom).

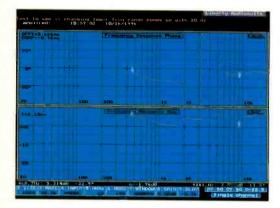


Fig. 2—Phase response (top) and frequency response (bottom), derived from time-windowed MLS impulse at bottom of Fig. 1.

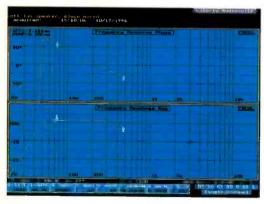


Fig. 3—Low-frequency phase response (top) and frequency response (bottom), measured in the woofer's near field with a sine-wave signal stepped from 20 to 480 Hz.

put signals. This card must be designed in accordance with the Personal Sound Architecture (PSA) specification, which calls for an Analog Devices ADSP2115 DSP chip, special control ASICs (application-specific integrated circuits), and on-board memory. Such cards are made by Adaptec, Cardinal, Echo, Orchid, Paradise, and Wearnes. Because these sound cards are still relatively uncommon, Liberty offers the Echo DSP card as an accessory.

The Echo DSP sound card has mike and line inputs, but Liberty Instruments strongly recommends you use its battery-powered mike/probe preamp, which provides gain as well as switchable attenuation (0, -20, and -40 dB) to protect the sound card from highlevel signals or DC. The preamplifier has two input channels, one for a microphone or test probe and the other for a second probe or a reference signal. Toggle switches select between the probe and mike inputs, set the attenuator, and turn battery power on and off. The preamp's inputs and outputs

are phono plugs; you should not connect high-level signals, such as

power amp outputs, directly to them. Instead, use the supplied probes, each of which has a 47.5kilohm resistor in line with its hot clip-lead. (The Audiosuite's manual also tells how to build your own probes.) You'll need a shielded cable that has two phono plugs at one end and a stereo mini-plug at the other to connect the preamp to the sound card. Liberty Instruments does not supply such a cable, nor does it supply the single phono cable for connecting the mike to the mike preamp. Both cable types are easy to find, although I think the company should supply them.

The nifty microphone's electret capsule is in a thin, foot-long metal tube. A female phono connector is at the end farthest from the micro-

phone element; an adaptor to fit standard microphone stands is included.

I installed Audiosuite 2.0 on my "measurement" computer, a 486 DX33 IBM PC clone with a 100-megabyte hard drive; this machine has LMS, CLIO, and Crown TEF software on it. Installing the Audiosuite went easily enough. Liberty Instruments says the program requires 8 megabytes of RAM, but this is somewhat conservative; it ran fine on my test PC, which has only 4 megabytes. Liberty cautions, however, that the Audiosuite may not run on some 4megabyte PCs. The first time you run the program, a tone and an on-screen message will indicate that the configuration file cannot be found. You must therefore create a configuration file for your computer; one of the program's Easy Scripts will lead you through the process. After that, you probably won't need to do this again.

The graphs in this review are all direct reproductions of the 2.0's screens. Data about the signals in the windows is in the line just below the windows, keyed to the on-screen cursors. The boxes at the bottom of each screen show test-system settings.

Figures 1 through 3 illustrate how Liberty's Audiosuite 2.0 can be used to make 1-meter, quasi-anechoic speaker measurements without an anechoic chamber. I made


these measurements in my lab. There
wasn't enough free space
around the speaker

The Audiosuite's calibrated microphone.

TIME-WINDOWING
LETS YOU MAKE TESTS
THAT WOULD
OTHERWISE REQUIRE
AN ANECHOIC CHAMBER.

and mike to get the best results, so these tests show what you can accomplish with Audiosuite in a less than ideal environment.

My first step was to measure a speaker's MLS response (Fig. 1). The top window includes about 21 milliseconds of the captured MLS impulse response, which lets in



AUDIOSUITE 2.0 LETS YOU ADD, SUBTRACT, MULTIPLY, DIVIDE, AND SMOOTH CURVES.

some echoes along with the speaker's direct signal. The curve in the bottom window is a portion of that impulse, restricted to about 2.1 milliseconds in order to include only the direct signal and exclude room reflections. (The portion selected for the bottom windows is marked off by cursors on the top window's curve.) Note that the pre-ringing just before the actual impulse response was generated by the Audiosuite's finite-impulse response (FIR) filter, not by the speaker.

In Fig. 2, we see an FFT analysis of this time-windowed portion of the MLS response; phase response is in the top window, and frequency (amplitude) response is in the bottom one. As can be gleaned from the phase response, the two-way speaker in my lab exhibits considerable phase shift, some 360°, in the region of the crossover from woofer to tweeter; this indicates a difference between the arrival times of the woofer's and tweeter's outputs. Figure 2's low-frequency limit is only about 470 Hz. This is a function of the length of the transformed time record; the longer the time record, the lower in frequency the transformed response can legitimately go.

To assess the frequency range below 470 Hz, I put the mike close to the speaker's woofer and used the Audiosuite's sine-wave mode to take measurements in steps from 20 to 480 Hz (Fig. 3). Had I wished, I could have merged the curves of Figs. 2 and 3 into a wide-range composite covering the speak-

er's performance over the whole audio range. (This is routinely, and legitimately, done by speaker reviewers.) This is just one of the ways the Audiosuite's merge facility can add, subtract, multiply, and divide curve data; it can even draw curves to help smooth the transition between curves that it is merging.

Figure 4 is an FFT analysis of the full 21-millisecond impulse response seen in Fig. 1. This longer time window gives us a much lower frequency limit than we saw in Fig. 2, about 50 Hz. Because this longer time window does not exclude room reflections, the curve is more complicated than the quasi-ane-choic frequency response in Fig. 2. Nevertheless, you can still make out the basic shape of the Fig. 2 response curve.

What matters in audio testing is usually not the tested component's output, which includes the signal fed to it, but what the component is doing to that signal. I therefore made many of my measurements with the test signals fed to the Audiosuite preamp's "CAL" (reference) input as well as to the component I was testing. In Figs. 1 through 4, I fed the Audiosuite's generator output to the "CAL" input and ran the Audiosuite in its dual-channel mode. (With this setup, I wasn't measuring just the speaker's response but that of my whole system, including the effects of my preamp's loudness compensation, which I had left on. If I had connected the "CAL" input to the output of the power amplifier or the speaker's input terminals, the effects of the loudness compensation-and any other deviations in my lab system's electronicswould have been calibrated out and would not have affected the measurements.) While data is being acquired in this dual-channel mode, the bottom window on your computer screen normally shows the signal being fed to the "CAL" input, and the top window shows

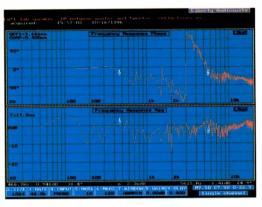


Fig. 4—Phase response (top) and frequency response (bottom), derived from full-length MLS impulse at top of Fig. 1.

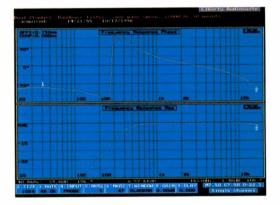


Fig. 5—Phase response (top) and frequency response (bottom) of lab filter (with bandwidth of 400 Hz to 20 kHz), for stepped sine-wave signal.

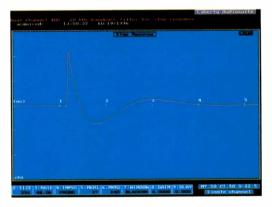


Fig. 6—Step response of lab filter, derived from impulse response test (not shown).

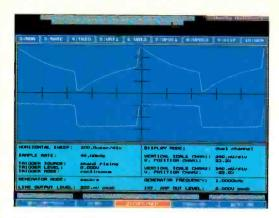


Fig. 7—Oscilloscope-mode display of lab filter's response (top) to 1-kHz square-wave input (bottom).

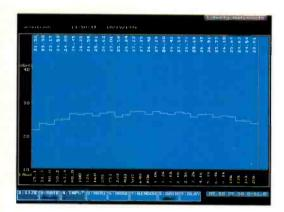


Fig. 8—RTA-mode display of output from the Audiosuite's pink-noise generator.

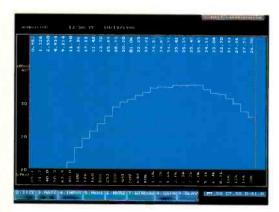


Fig. 9—Third-octave RTA of A-weighting filter response.

the response of the device you're testing. Once the data is acquired, you can switch to single-channel mode and view the selected portion of the impulse response, as seen in all the figures presented here.


For Fig. 5, I switched to the Audiosuite's sine-wave mode to measure the low-frequency response of a noise-measuring filter I use in my lab. This filter's bandwidth is 400 Hz to 20 kHz, with 18-dB/octave slopes. In the top window, you can see almost 270° of phase lead when the amplitude response (bottom window) is well into its attenuation slope, just as you'd expect from such a filter.

For Fig. 6, I returned to impulse mode and used the Audiosuite's processing capabilities to derive the filter's step response, the mathematical integral of impulse response. The step response in Fig. 6, which covers some 5 milliseconds, shows what the level transition of a 100-Hz (or lower) square wave would look like after passing through this filter. What you see is predominantly the low-frequency rolloff's transient response.

The Audiosuite's oscilloscope mode is handy for looking at audio waveforms, within the limitation of its 21-kHz bandwidth. The bottom trace of the dual-trace display in Fig. 7 is a 1-kHz square wave from the Audiosuite generator; the top trace is the same signal after passing through my noise filter. Although the trace resolution is not the greatest, the 'scope mode is still a useful tool, especially if you don't have a real 'scope on hand.

Next, I turned to the Audiosuite's spectrum analyzer in its RTA mode. Before using the instrument for any other tests, I measured its overall flatness by displaying a third-octave analysis of its own pink-noise source (Fig. 8). Some rolloff is noticeable at both ends of the audio range, and this lack of flatness may preclude the RTA's use for precise work. I then set the lab noise filter for A-weighting and measured its response; the RTA in Fig. 9 is a reasonable representation of it.

In its distortion-analyzer mode, the Audiosuite can display two curves at one time, either total harmonic distor-



THE IMPEDANCE CURVES
WERE VIRTUALLY
THE SAME AS THOSE
I'D MADE ON
COSTLY LAB EQUIPMENT.

or two selected harmonics. By overlaying several runs, you can see how a number of harmonics vary with frequency in the device that you're testing. For Fig. 10, I set my noise filter to a bandpass of 20 Hz to 20 kHz and measured its second and third harmonics.

I then tried the Audiosuite's novel Distortion Visualizer, which magnifies the distortion of the device under test, making it easier to see how that distortion affects sine waves. For Fig. 11, I used the Visualizer to boost the 1-kHz distortion from my noise filter by a factor of 1,000.

Figure 12 shows the impedance phase (top curve) and magnitude (bottom curve) of the NHT-built dummy speaker load I now use for testing power amps, measured in the Audiosuite's sine-wave mode. (These results are virtually identical to those I've obtained with the Audio Precision System One, a far more expensive laboratory measurement system.) The readouts just below the display window are of impedance magnitude and phase angle at the two cursor locations. What excites my engineering soul about the Audiosuite's display is that you can move the cursor to any point on the

curve and read the impedance magnitude and phase—and the equivalent resistance and inductance or capacitance in both series- and parallel-equivalent forms.

Audiosuite 2.0 is quite a versatile measuring system, and tests of my lab filter and dummy load, whose performance characteristics I know well, demonstrated that it is reasonably accurate. On the downside, I distinctly disliked that in many operating modes the display screen would be blanked and redrawn a number of times in rapid succession. I missed having enough bandwidth to check tweeter and circuit response above 20 kHz; other measuring systems, and by no means just expensive ones, don't have this limitation. And the Audiosuite's microphone inverts polarity, so that a positive pressure input produces a negative-going output. While I admit that such lofty reference mikes as the B&K 4133 share this problem, I was still



An extensive manual is included.

annoyed that I had to temporarily reverse speaker connections to get impulse and step-response measurements to read the right way.

But, hey, you can't have everything, especially at the Audiosuite's price. Overall, the program and its associated hardware worked well. I am quite enthusiastic about Audiosuite 2.0 and would sincerely recommend it, to home experimenters and professionals alike, as a way to get a lot of measurement capability for the money.

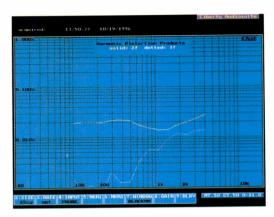


Fig. 10—Second- and third-harmonic distortion vs. frequency of filter (with bandwidth of 20 Hz to 20 kHz).

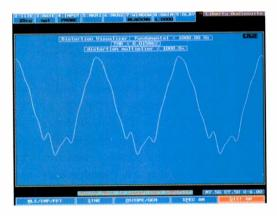


Fig. 11—THD of 0.016% on 1-kHz sine wave, magnified 1,000 times by the Audiosuite's Distortion Visualizer.

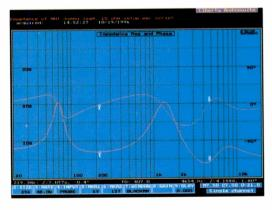


Fig. 12—Impedance phase (top) and magnitude (bottom) of dummy speaker load.

MARANTZ, continued from page 56

The CD-17 maintains a very quiet, deep, "black" background for music to develop from. On Lyle Lovett's "North Dakota" (Joshua Judges Ruth, MCA MCAD-10475), the sparse opening bars of hand percussion sounded transparent and only naturally crisp, with the decaying tail of the recording's top-quality studio reverb delivered full-length and smoothly intact. The Marantz also preserved spatial characteristics extremely well: The first moments of Janis Ian's Breaking Silence (Morgan Creek 2959-20023) distributes voice, hand percussion, and guitars over a fairly broad

S/N RATIO AND DYNAMIC RANGE WERE OUTSTANDING, AND DISTORTION WAS EXTREMELY LOW.

stage; the CD-17 delivered full-breadth sound with excellent stability and a very believable illusion of space and depth.

Music with wide dynamic range brought out the best in the player. A Denon recording of Mahler's Ninth Symphony (Eliahu Inbal and the Frankfurt Radio Symphony, Denon CO-1566/67) is an oldie-but-goodie that I've found a good test. This decade-old recording doesn't match the best of today's discs sonically, but it still sounds excellent on an accurate player; on less-exact hardware it can come across a bit harsh or artificial. The massive opus sounded fine via the CD-17, notably the Rondo's extensive triple forte and dense counterpoint, which maintained good definition, timbre, and natural smoothness. I also observed excellent bottom-octave sound and impact from the Marantz player during all my listening. Deep-bass character sometimes seemed a touch richer than from my everyday player.

The Marantz CD-17 is a very fine and highly musical basic Compact Disc player. Obviously, you could buy a better one, at least on paper, for two or three times the money. But I also believe that it's equally possible (and statistically more probable) that you could spend the larger sum and end up with no audible gain. Which puts the CD-17 right where it ought to be.

AURICLE

BASCOM H. KING

GENESIS V SPEAKER



The Genesis V, which has four woofers, a mid/bass coupler, a dome midrange, and two tweeters, is a dipole radiator over most of its frequency range. To accomplish this, one tweeter, with its polarity inverted, is mounted on the cabinet's rear, while the 3-inch midrange and 6-inch coupler vent to the rear. Two woofers also fire to the rear but (unlike the second tweeter) are in phase with the front drivers.

The four 8-inch woofers, which handle frequencies from 16 to about 90 Hz, have composite cones made from two layers of aluminum with a damping layer in between; their total cone area roughly equals that of two 12-inch woofers. The enclosure is divided into identical sections for each of the woofers, and all four woofers are driven in parallel by a servo amplifier, which is rated at 400 watts per channel.

The servo system uses feedback from an accelerometer mounted on the top front woofer's

voice-coil former. The amp compares the signal from its front end (which has passed through low- and high-pass filters and some phase rotation) to the feedback signal and adjusts the amplifier's output until the front end's signal and the feedback signal match. Because the other three woofers are closely matched to the woofer that has the accelerometer, they all produce the same acoustic waveform in response to the processed input signal.

Besides the four woofers, the cabinet's rectangular base section holds the aluminum-cone, 6-inch mid/bass

coupler, which handles frequencies from about 90 to 500 Hz. Just above the mid/bass coupler, at the bottom of the enclosure's truncated-pyramid top section, is a 3-inch midrange with a titanium/siliconcarbide dome; it covers the frequencies from 500 Hz to 3.6 kHz. Located above this driver is the front tweeter, which has a circular ribbon diaphragm and handles frequencies from 3.6 kHz all the way up to 40 kHz.

Genesis says that the V's drivers are operated well within their piston range; any breakup modes outside a driver's operating range are strongly attenuated by the crossover's filters. The drivers are all custom-made for Genesis—no off-the-shelf or modified stock drivers here!

Connections and controls are grouped at the bottom rear of each speaker system. The controls include a three-position midrange level switch and a variable tweeter level control. The Genesis V is necessarily biamped, since frequencies below 90 Hz come from the servo amp via a Neutrik high-current connector that also carries feedback to the amp. But binding-post terminals are provided for bi-wiring the rest of the system, with a toggle switch selecting single- or bi-wired operation; the latter switch position splits the mid/bass coupler from the midrange and tweeters.

The two pairs of dual binding posts, which accommodate large spade lugs or heavy-gauge wire, are the finest I've seen. What's truly elegant about them is that the collars you tighten don't bear directly on the wires—instead, they press against a clamping bar that does not rotate. This lets you make exceptionally tight connections with no fear that wire strands will squirm off the post as you tighten.

The servo bass amplifier's front panel carries a digital display but no controls. It's operated only by a remote (which also can be used with other Genesis servo bass systems and the company's Digital Lens jitter-reduction device); the amp's display

hen I first heard the Genesis Vs, a year or two ago, I was enormously impressed with their sonic realism. Although they cost \$14,500 per pair, including a servo bass amp, the Vs fall right in the middle of the Genesis Technologies loudspeaker line, all of whose woofers use accelerometer feedback. The Vs are of a more manageable size and weight than the models above them in the line and do not use the long ribbon midrange drivers found in the more expensive and larger Genesis models.

For literature, circle No. 94

shows what function has been selected and what value you've selected for it. Up/down buttons on the remote are used to alter bass level, low-pass crossover frequency, and phase; single buttons control power on/off and the frequency of the high-pass (low-cut) filter. This frequency increases for each push of the button until it reaches its maximum; with the next push, the filter drops to its minimum frequency.

The amplifier's IEC line-cord socket, line fuse, heat sinks, and input and output connectors are on its rear panel. High-quality RCA and XLR connectors are provided for unbalanced and balanced inputs. Power and feedback connections to the woofers are made via the same type of Neutrik connectors used on the speaker cabinet.

On to the sonic experience of the Genesis Vs. You don't just plunk down speakers of this caliber, hook them up, and get audio

nirvana. First, you have to break the speakers in, position them, and try them with different amplifiers and various interconnect and speaker cables. This is an iterative process that finally gets you the

best sound these speakers can deliver in your room and with your ancillary equipment.

I first positioned the Genesis speakers where my regular speakers usually sit. Next, I started assessing the Genesis V's sound with the various amplifiers I had on hand, which gave me a chance to break the speakers in at the same time. The amps included a Crown Macro Reference, Quicksilver M135s, a Spectron 1KW, and a pair of Sonic Frontiers Power 3s. I quickly found that these speakers are fussy, or revealing, about the amplifiers they're used with and that the Spectron and Sonic Frontiers amps sounded best with the Vs. And I initially had some trouble finding the best settings for the Genesis system's servo bass amplifier, getting too much mid-bass and not enough low bass.

By the time I'd done all this, I was getting familiar with the speakers, and they were beginning to get broken in; it was time to start experimenting with their placement. I moved the Vs out into the room more and got better spatial characteristics and more correct tonality. Moving them closer together improved the spatiality, imaging, and timbre even more. By this point, I'd found which amps sounded best with the Genesis Vs and where the speakers would sound best in my room. But I still heard some high-frequency edginess, so I decided to see what effect changing the cables might have.

The listening setup I had been using to this point included a Sonic Frontiers SFT-1 CD transport feeding a Genesis Digital Lens jitter reducer. I used the Lens to feed Sonic Frontiers SFD-2 MKII and Classé Audio DAC-1 D/A converters. I used AES/EBU balanced connections in and out of the Lens, through cables I'd made up from Gepco International's Digi-Aud wire. I also used Digi-Aud wire for the balanced connections between the D/A converter and

my tube line driver preamp. For these interconnects, I was using 2-foot pieces of the Digi-Aud wire. The preamp's balanced outputs were connected to the Genesis V's servo bass amplifier input via an

undistinguished pair of 2-meter cables; the preamp's unbalanced outputs drove the power amplifier that fed the Genesis V's upper drivers, via 9-foot interconnects from Music and Sound (MAS) that I have been using for some time. When I listened to sources other than CD, I used a Spectron or Pass Laboratories Aleph-P preamp in place of the line driver. The power amp was connected to the Genesis Vs through a 6-foot pair of Cardas Hexlink that I've used for quite a while.

At about this point, I started to think about changing digital interconnects in hopes of ameliorating the high-frequency edginess I was hearing. I first tried some digital interconnects from Audient Technologies. When I originally used these cables, while listening with B&W 801s, I had not particularly liked them; they made the system sound edgier and less real. But this may have been because I had not yet broken these cables in. When I tried one between the output of the Digital Lens and the D/A converter while listening with the Genesis

speakers, the presentation became very noticeably more musical. Yet some irritation still remained. Arnie Nudell of Genesis suggested I try Illuminati DX-50 AES/EBU cables from Kimber Kable; when I put in a pair, things really started to fall into place. Now the sound was amazingly good. Depth, dimension, and space were better than I had ever heard, and the level of musical believability was at an all-time high. With these cables, all of the power amps sounded more musically acceptable to me, though they still sorted out in the same order as before. (Interestingly, when I put some Russian Svetlana 6550C output tubes into the Quicksilvers, they began to sound more like the Sonic Frontiers Power 3s, which use those tubes.) I got a further improvement by substituting new interconnects and cables from MIT and Transparent Audio. Putting an Audio Research LS22 balanced line preamp into the system made it better yet (it's the best preamp I have heard in my system to date).

So what do the Genesis Vs sound like after all this tweaking? In a word, wow! Imaging is very specific, soundstaging is wide and deep, frequency response is very smooth, instruments sound like they are supposed to, transient detail is amazing, dynamics are startling, and bass quality, quantity, rhythm, and pace are outstanding. The space and air around instruments are superb. Most important, with appropriate recordings it sounds as if you have a window into the space where the performers are. You are there or they are here, however you prefer to look at it.

This has been an exciting adventure into state-of-the-art audio for me. I finally achieved sound so musically satisfying and realistic that I'm going to have a hard time accepting anything less. Communication with the music can get to such a satisfying-sometimes overwhelming-level with this kind of reproduction! If I hadn't appreciated the importance of good cables in achieving overall realism, I wouldn't have gotten to the level that I did with the Genesis Vs. But the speakers themselves deserve most of the credit. For one thing, they act like a magnifying glass that throws these cable differences into sharper relief. The Genesis Vs are truly state of the art. Try to hear a pair at a dealer who knows how to Α demonstrate their full potential.

THE GENESIS Vs'
IMAGING, TRANSIENTS,
FREQUENCY RESPONSE,
AND BASS QUALITY
ARE ALL OUTSTANDING.

AURICLE

COREY GREENBERG

NAD 512 CD PLAYER **AND 314** INTEGRATED AMP



mazing Yet True Hi-Fi Taletm No. 69: On a recent visit to a well-known high-end loudspeaker manufacturer to hear its latest flagship models, the sound in the company's main listening room just wasn't happening. They'd measured and remeasured the bejesus out of the new speakers, but this was the first time they'd actually fired them up in that

Company Address: c/o KH America, 89 Doug Brown Way, Holliston, Mass. 01746; 508/ 429-3600; fax, 508/429-3699. For literature, circle No. 95

room, and it was clear something was seriously wrong.

Given the company's pedigree, I knew these speakers had to sound

better, so I checked out the rest of the rig. An Arcam CD player: cool. Bryston muscle amps: cool. Audio Research LS2B tube preamplifier: Sud-

denly my spider sense tingled, and squiggly red heat lines shot from my head like snakes from a barrel. The

ARC is well liked by many audiophiles, but I hadn't had good luck with this particular preamp. To my ears, it dulls the top end and adds an opaque, congested quality to the midrange. And that's exactly how this system sounded, to the manufacturer's clear dismay.

I saw another preamp sitting in the corner, so I asked the techs if we could try it instead. We swapped the preamps, fired the new one up, and within a few minutes of warm-up the system sounded much cleaner and more musical. The speakers sounded like legitimate high-end monitors, and everyone was smiling.

So what was this mystery preamp, you ask? Okay, so I lied. It wasn't really a preamp; it was the preamp section of a five-year-old budget NAD integrated amp. (Sorry, ARC. Can you send me your \$30k monoblocks anyway?)

I relate this Amazing Yet True Hi-Fi Taletm because I've been living for the past few months with NAD's latest giant killers, the \$399 Model 314 integrated amp and the \$349 Model 512 single-disc CD player. Man, is this hi-fi after my own heart! Simple, cheap, unassuming little dark gray boxes that hide more musicalsounding circuitry inside than anything else I can think of for anywhere near the same green. When I auditioned their predecessors, the \$380 NAD 304 integrated amp and the \$300 NAD 502 CD player three years ago, I thought they couldn't be beat for the money. But these new NADs are even better, and for just 70 clams more than the old

> combo! Let's all raise a glass to the poor bastard in the marketing department at NAD who got canned for getting the prices & wrong when he

sent the brochures out to the printer. And let's hope he lands on his feet real, real soon, preferably at my local

WHEN PUT TOGETHER, THE NAD 314 AND 512 MAKE THE ULTIMATE **AFFORDABLE AUDIOPHILE SYSTEM.**

Watch BIG. Listen LOUD.

With a complete Mitsubishi Home Theater System.



Mitsubishi audio systems are designed to function effectively as part of an integrated Home Theater System, where video and audio combine to form a seamless entertainment experience. Individually, the components represent the very latest developments in audio. Together, they represent a single technology that brings sound to life.

See for yourself how big the sound can be at your local Mitsubishi dealer. For the nearest dealer, please call 1-800-937-0000, Ext.720.

CIRCLE NO. 25 ON READER SERVICE CARD



Nissan dealership—baby needs a new Pathfinder.

It's not often I describe hi-fi gear as being "fun," but the NADs are fun. They're fun to listen to and fun for me to recommend to anyone who's ever picked up a hi-fi mag, done a Danny Thomas spit take at the prices of this stuff, and figured he'd just have to do without real high-end audio this go-round. Because for 750 measley clams, all you have to do is add a good pair of speakers and you've got high-end sound. Not "entry-level high end," not "Class-C (provisional, pending DA's Formal Reappraisal, to be published sometime this year) high end." Real high-end sound. Better sound than any of the retro tube geeks are getting, I can

assure you. And better sound than anyone with Shun Mooks in his listening room and/or a monocle is getting, I can promise you that. These NADs are the real deal, and anyone who laughs them off as not-

quite-high-end will be missing out on two of the greatest steals in all of hi-fi.

IT'S NOT OFTEN

I DESCRIBE HI-FI GEAR

AS FUN TO LISTEN TO,

BUT THE NADS ARE FUN.

The 314 integrated amp is the updated version of NAD's 304, its best-selling budget box of several years ago. The new NAD enjoys subtle circuit improvements and better parts, but we're still talking the same basic concept: a cute li'l 35-watt-per-channel integrated with a killer preamp section, a lively and clean amp with enough shortterm beef to sound much more commanding on actual music signals than the spec implies, and no attention whatsoever paid to making the volume control feel heavy and reassuring, the front panel thick and gleaming, or the RCA connectors good and golden (even though the phono and CD inputs are gold-not those big, jutting jewelry jacks that warm my cockles, but gold nonetheless). Every red cent of the 314's \$399 price but one goes into making it sound great on the inside. Then NAD takes that last penny and bites on it like Underdog. The company doesn't even spend that penny on a shiny chassis finish or a cool, severe logo; it gnaws on it and then puts it back into its pocket. Because that penny must be the only profit NAD ever sees from this box.

When you put them together, the NAD 314 and 512 make the ultimate affordable audiophile system. Normally you have to junk whatever rig you started with when it's time to get real in hi-fi, but this NAD combo is fully upgradable in every possible dimension. Say you want to start in stereo but eventually move up to multichannel surround sound. Unlike most budget integrated amps, the NAD 314 has separate preamp outputs and power amp inputs, so you can hook up something like the \$700 Marantz DP870 Dolby Digital surround processor and turn the 314 into an AC-3-ready home theater control center. And, of course, you can use the pre-out/amp-in jacks to connect the NAD's excellent preamp section

> to a more powerful amplifier when you move on up to that de-luxe apartment in the sky-yi-yii.

Even so, I have to say that the 314's 35watt amplifier section sounds impossibly loud for its rated

spec. When I first got it, the 314 did duty in my bedroom system, driving a pair of big, inefficient AR 303 acoustic-suspension speakers. And even though this system has but one job, to blast The Stooges' *Funhouse* so I can get moving in the morning, the NAD 314 never broke a sweat or sounded strained in any way. These have got to be the meatiest 35 watts I've ever heard, and I didn't even have to switch on the NAD's "soft-clipping" circuit, which smooths clipped musical peaks but murks the sound up noticeably. The 314, like NAD amps before it, sounds better with this switch turned off.

The 512 CD player offers its own upward spiral as well. If the upgrade bug ever bites you down the road (or anywhere else on your person, for that matter), the 512's digital output will turn it into a high-quality CD transport. I hitched the 512 up to a Meridian 563 D/A converter, and in no way did the sound suggest that the \$1,395 processor was hamstrung by the \$349 NAD.

But don't automatically assume that any of the cheap, entry-level D/A converters are going to improve on the sound you get from the 512's own audio outputs. Unlike any other \$350 CD player I know of, the

512 not only has premium Signetics 5532 op-amps in its analog audio section but also a DC-coupled output circuit, which means no low-grade coupling caps in series with the signal path. All of this adds up to a clearly better-sounding CD player than anything else I've heard for the money. If you want CD sound that's significantly better, you're going to have to pony up the dough for at least something like Theta Digital's excellent \$675 Chroma D/A converter. (I cannot tell you how many calls and letters I've received from owners of the NAD 502 who bought cheap outboard D/A converters and sheepishly admitted that the sound got worse. And the 512 sounds even better than the 502 did.)

Believe me, this is no "tide me over till I get the Benson & Hedges account" CD player. Neither is the 314 a cheap 'n' cheerful substitute for "real" electronics. These are true audiophile components that sound cleaner and smoother than mass-market CD players and receivers and better even than many expensive audiophile separates. Right now, the NADs run in my home office, driving a \$350 pair of NHT SuperOnes flanking my PC monitor. If I'm getting hit right in the puss all day long with music, it better sound great or it's going to irritate the hell out of me. With the NAD/NHT rig, I'm listening to high-end sound all day long and loving every minute of it.

Taken on its own, the 314 integrated amp sounds very neutral and accurate. It doesn't warm over the top end, like many of the British integrateds do, and it doesn't hype the treble into a keening wail, like some of the Japanese budget amps do. The NAD's bass, in particular, is really nice. The low end is the one area where budget amps tend to sound small and lean, but the 314's bass is tight, well defined, and all there. No doubt its EDP (Extended Dynamic Power) circuit, which switches over to a higher power-supply voltage rail for brief signal peaks, enables the 314 to sound like a much bigger amp than a 35-watt rating would normally suggest. (And the rating may be, in classic NAD fashion, very conservative.)

The real star of the show is the 314's preamp section. NAD has always been known for using simple, great-sounding discrete circuitry in its preamps, even in its budget integrateds (which is why you can pull the kind of trick I did at the loudspeaker

demo). They're just damn-good, no-funnystuff, very neutral preamps. And the 314 continues this tradition. Its discrete-circuit line stage is as good as or better than gear costing many times the 314's price, and it makes a difference you can easily hear. Believe it or not, the NAD's line stage sounds better than the one in the \$4,000 Citation 7.0 surround preamp I normally use in my system. Image focus is more precisely defined, and the top end is slightly cleaner. The Citation's an excellent-sounding preamp and does magical things with surround sound that no other preamp I've used can match, but I wish its line-level stage sounded as clean as the NAD's.

Even the 314's phono stage, at best a cheap op-amp-based throwaway circuit in most budget gear, is a fully discrete design that has high-quality film caps, low-noise metal-film resistors, and an isolated power supply. When I plugged my Rega Planar 3 turntable and Sumiko SHO cartridge into

IS AS GOOD AS
OR BETTER THAN GEAR
COSTING MANY TIMES
THE 314'S PRICE.

the NAD's phono stage, the playback was smooth, clear, open, and totally musical. The NAD's internal phono section sounded a lot better with my Rega/Sumiko setup than Audio Alchemy's \$259 VAC-in-the-Box external phono stage did. Fed to one of the 314's line-level inputs, the AA sounded hard and tizzy, compared to the NAD, and a lot leaner in the bass. In fact, the NAD's phono section came quite close to the quality of sound I get from McCormack Audio's excellent \$495 Micro Phono Drive, the external phono stage I use in my reference system. The NAD's highs weren't quite as pristinely clean as the McCormack's, and the low end was stronger and more tightly defined via the more expensive phono section, but the NAD's got a phono stage I could definitely live with. It sounded clearly better than the VITB and is easily worth the entire price of the 314.

I should tell you about something I tried that really made a significant improvement

to the sound of the NAD combo. Now, I'm not big on tweaks anymore; I used to be up for trying just about any tweak that came down the pike, no matter how kooky it seemed, but so few of these geegaws made any kind of real sonic difference that I pretty much stay out of that mess now. (The whole \$50 magic drink-coaster scam that's so in vogue right now with the hardcore geek elite kind of sealed that meal for good, as far as I'm concerned.) But after a few equally tweak-free friends raved about the sonic improvements they were getting from

Townshend Audio's Seismic Sinks, I figured what the hell—the company's down in Texas, so that's a good sign right there: I haven't eaten Mexican food worth a tinker's damn since I moved to L.A. two years ago, so I welcome anything postmarked "TX" with open arms.

The Seismic Sinks are isolation bases you sit your gear on, with an inflatable inner tube sandwiched between two steel plates. They come with a little bicycle pump, and the idea is to fill the Sinks with just enough air to float your gear on a compliant cush-





CIRCLE NO. 4 ON READER SERVICE CARD

Let Us Entertain You!

As a professional association of audio/video specialty stores, PARA sets the standards for high quality retail shopping.

Member dealers know quality, service, and most of all, they know music and home theater.



PARA Home Theater Specialists

- PARA stores will take the time to ask about what you already own and suggest home theater components that will integrate into your current system.
- PARA home entertainment professionals are educated to explain the newest technologies in clear, friendly language, helping you get the best value for your money.
- V Let us help you choose the system that's just right for you.

PARA

CALL 1-800 4-PARA 94 to find the PARA dealer nearest you!

Profess onal AudioVideo Retailers Association

ion, but not too much air or else the compliance of the suspension won't be high enough to isolate your equipment from physical vibration.

Townshend sent me its He-Man jobs, big \$350 1-Std. Sinks with little red LEDs on the front that blink if you need to give the Sink a puff or two, and that's what I started out with under all my usual gear. But even though I heard some nice improvements in low-end weight and definition, the real shocker was when I tried, almost on a lark, Townshend's budget \$150 CD Sink (no LEDs, so you have to eyeball the right inflation) under the two stacked NADs (the amp on top of the CD player).

Man! This made the biggest difference of all. Even though I also got good results with a \$50 set of four Navcom rubber pucks under the NADs, the CD Sink was unquestionably the better-sounding geegaw to stick under them. If the 314 and 512 sounded impressive before, now they sounded all out of proportion to their combined 750 clams. As with my reference gear, the most noticeable difference was in the bass: Sitting on the budget Sink, the NADs gained a stronger and meatier low end, with greater power and clarity. Other things, like image focus, got subtly better, but the most obvious boost was a bigger, better, more coherent low end that came embarrassingly close to the sound of my Theta/Citation/Aragon electronics. As a reformed tweakaholic, I'm almost depressed at how much the budget Sink improved the sound of the NADs, but if you can stretch your scratch from \$750 to \$900, I totally recommend the CD Sink for squeezing the most performance out of these budget NADs.

There has never been a better time to be an audiophile on a real-world budget. When I first caught the hi-fi bug, you needed to spend many thousands of dollars to get the kind of smooth, clean, naturally musical sound that the \$399 NAD 314 integrated amp and the \$349 NAD 512 CD player deliver. Add a good pair of \$350 speakers like the NHT SuperOnes or the Paradigm Mini-Mk3s, stack the NADs on a \$150 CD Sink, and I'm telling you, you're going to flip out over what you'll hear. If you're just starting to get serious about hifi, or if you're coming in from the cold after years of getting too serious about it, this is the stuff you need to own.

Receivers

Technics



Technics SA-EX100 A/V Receiver

•100 watts per channel •Quartz synthesized digital AM/FM tuner with 30 presets •A/V remote control Mfr. Sug. retail \$199.95

\$15**0**99 (TEC SAEX100)

JVC RX-318 Technics SA-EX300 1199

Sherwood RV-5050R Technics SA-EX400 1249°

Sherwood RV-7050R 110 watts x 2, Dolby Pro Logic, 5-mode DSP *329**

Easy Internet Accesss

Sony WebTV Internet Terminal

•Access the Internet on your family TV •Connects to any TV · Built-in modern attaches to standard phone ine •E-mail capability •Simple WebTV guide
on-screen menus •Requires WebTV* service, available
exclusively through WebTV Networks, Inc.
•Programmable TV/Internet Commander**

remote control

ISON INTW1001

Sony Wireless Keyboard OUT TY (SON RMKW100) Sony RF Adaptor

through RF connector (SON RFUW100) '39"



TV not included

FREE What's On The Web 400 page guide included

Audiophile Components

dynaco



Dynaco CDV-1

Vacuum Tube Remote CD Player Pure tube output section/Class A circuitry •Volume control can directly drive a power amp •20-track programming •Headphone jack

\$559°° IDYO CDV11

Dynaco Stereo 80 50% OFF Mir. Sug. Relail
584950 Power Amp, vocuum tube, 40 wortsy craum.

Phower Amp, vocuum tube, 40 wortsy craum.

Dyhaco PAS4 50% OFF Mfr. Sug. Retail 54QQ50 Thorens TD180

1299" Audio Technica AT-ML150

dard mount, MicroLine® stylus \$199°5 Sennheiser HD-580

1249" ·Headphones, circumaural, ultra-wide response

D-A Converter/CD Players

DENON



Denon DA-500

•Features ALPHA processing for ultra-smooth & detailed sound • 20-bit D/A converter •3-sampling frequencies for any type of digital input source

\$19999 RCA CD-1051

179" mming, remote Technics SL-PG450 •1-bit D/A, 20-track programming, remote JVC XLV-282 1149" Luxman D-322 track programming, remote \$299** Denon DCD-3000 699"

CD Changers

Technics



Technics SL-PD787

5-Disc CD Changer

•Front-loading rotary design lets you change any 4 discs while a 5th plays •32-track programming •MASH 1-bit D/A converter

\$14099

(TEC SUPD787) RCA RP-8055 1109" Sherwood CDC-6050R ng, delete play, remote . 159" Technics SL-PD987 1189"

JVC XIF-252 1199" Technics SL-MC400 1249"

Specialty Speakers



JBL 5C305

Center Channel Speaker

•2-way design with 5-inch woofer
•Dome tweeter •6-ohm impedance
•100 watts power handling •Black cabinet

| (JBL SC305) |
|---|
| Bose® V-100™ |
| •Center Channel, shielded, greyea. '99" |
| Technics SB-CSS70 |
| Technics 30-C3370 |
| •Center Channel/Surround System, shielded 129" |
| Design Acoustics PSSW |
| •Subwoofer, 10" driver, 15-200 watts, blackea. *129" |
| Technics SB-AS60 |
| •Powered Subwoofer, 100 watts, 6.75" driver .ea. \$199" |
| Yamaha NSA-P100 |
| •3-pc. Center Channel/Surround System, shielded 199" |

Speakers

YAMAHA'





Yamaha NSA-636

3-Way Speakers

• Acoustic suspension design • 8" woofer • Magnetically • 10-140 watt power rating • Pebble black finish

\$99⁹⁵/pr. Technics SB-LX10-BK .pr. 359*5 Technics SB-LX90-BKpr. \$199*5 JBL ARC70 Mfr. Sug. Retail S698pr. 5249"

Bose® 301® Series IV woofer, bookshelf-size . .pr. 531800 JBL 4312BK

·Control Monitors, 3-way, 12" woofer, black . .pr. \$499**

Cassette Decks

20-track pregramming remote

TEAC



TEAC V-8030S

3-Head Cassette Deck
• 3-motors • Dolby S/B/C/HX-Pro
• Quartz lock DD dual capstan drive
• CD direct input • Remote • 110/220 volts

Head Cassette, Dolby B/C/HX-Pro

| (TEA V8030S) | |
|---|-------|
| TEAC V-377 •Dolby 8, 110/220 volt | 69 |
| Denon DRR-730 •Auto-leverse, Dolby B/C/HX-Pro | |
| Fostex XR3 •Multi-track, 4-track with auto-bounce & built-in mic | |
| Teac V-1030 •3-Head Cossette, Dolby S/B/C/HX-Pro, fine bias | |
| Luxman K-373 | |
| •3-Head Cassette, Dolby B/C/HX-Pro | . 347 |

Double Cassette Decks

TEAC



TEAC W-760R

Dual Cassette Deck •Dual auto-reverse with bi-directional record & play on deck #2 •Full-logic controls •Dolby B&C •Dolby HX-Pro

5129°° (TEA W760R) **TEAC W-518** 579" Technics RS-TR262 11599 JVC TDW-318 1179" Technics RS-TR575

1219"

CALL

Mini Audio Systems





Denon D-10005

Mini Surround System With Remote •35 watts x 2 + 30(C) + 15(R) • Dolby Pro-Logic •3-CD-changer • Auto-rev. dual cassette • Dolby B/C • Front, center & surround speakers

| (DNN D1000S) | |
|--|-------|
| Aiwa LCX-100 | |
| O, cassette, AM/FM, 3-preset EQ, remote | 149" |
| IVC HXT3-RK | |
| •(D, A/R cassette, AM/FM, hyper bass, remote | *199" |
| JVC UXC7 | |
| | 1249" |
| Panasonic SC-CH64M | |
| •60-disc + 1 CD, dual cassette, remote | 1349" |
| Bose® Lifestyle® 3-II was \$999 | |
| ACD AM /EM cuba engayors + Acquetimase® hass | 1799" |

Classical CDs



HM 901608



Brahms: Requiem Philippe Herreweghe

\$1599

Liszt: At The Opera, Leslie Howard2-CDs \$31.98 Monteverdi: Vespers, Jacobs

HM 9015662-CD; \$31.98 CALL TO ORDER MUSIC REVIEWED IN THIS ISSUE

CALL US TOLL FREE FOR ITEMS NOT LISTED IN THIS AD

A/R rec./play, pitch, Dolby B/C/HX-Pro

JVC TDW-718

SE HABLA ESPANOL

SEND MONEY ORDER, CERTIFIED OR CASHIER'S CHECK, MASTERCARD, VISA, AMERICAN EXPRESS or DISCOVER CARD (include Interbank No., expiration date and signature) To: J&R Music World, Dept. AU702, 59-50 Queens Midtown Expwy, Maspeth, Queens, NY 11378. Personal and business checks must clear our Authorization Center before processing. Shipping, handling and Insurance Charge (Continental US) is 5% of the total order with a \$4.95 minimum for orders up to \$500; 4% for orders over \$500 to \$1000; and 3% for orders over \$1000. For heavyweight/over-sized items, shipment by air, or to Canada, Hawaii, Alaska, Virgin Islands & Puerto Rico please cal for information. DO NOT SEND CASH. Sorry, no C.O.D.'s. NY residents please add sales tax. ORDERS SUBJECT TO VERIFICATION & ACCEPTANCE. NOT RESPONSIBLE FOR TYPOGRAPHICAL OR PICTORIAL ERRORS. ALL MERCHANDISE SHIPPED BRAND NEW, FACTORY FRESH AND 100% GUARANTEED. Some quantities may be limited. Copyright 1997 J&R Music World.

City of N.Y. Dept. of Consumer Affairs License Numbers 0900310/0900615/0900616/0900617

1549"



Visit Row, NY, NY T Shop By Phone or to order a FREE CATALOGUE to order a FREE CATALOGUE

24 Hours A Day, 7 Days A Week

1-800-221-8180

AURICLE

LEN SCHNEIDER

COINCIDENT DIGITAL MASTER SPEAKER



ld MacDonald's audio farm has produced some strange harvests lately; witness the recent bumper crop of single-ended triode amplifiers. Unfortunately, this retromutation has caused a small-scale musical famine, as most speakers just murmur politely when tickled with the low-power output delivered by many of these watt-not designs. But, given their popularity among some avant-garde practitioners of the audio art, it was inevitable that designers would soon offer speakers with the high efficiency and benign impedance curves demanded by these little glowing gremlins.

A case in point is Coincident Speaker Technology's Digital Master, a smallish two-way, stand-mounted loudspeaker with some interesting qualities. Available in a variety of veneers in addition to its standard black-lacquer finish, the Digital Master measures 18 inches tall x 11 inches wide x 16 inches deep. Lest you think "box," be advised that this enclosure has no parallel surfaces and looks, uh, different. It has an 11x 16-inch footprint and narrows to 8 x 11 inches at the summit. But you can't even rest a wine glass on it because the top surface slopes down to meet a backwards-canted, fully finished front baffle that's beyeled to

help minimize diffraction. Coincident calls the design AWE (Asymmetrical Wall Enclosure) and claims that it, along with the absence of internal bracing and damping material, eliminates internal standing waves and sonically destructive reflections.

This version of the AWE enclosure also eliminates any grille covering, revealing the drivers in all their unprotected splendor. Although this helps improve high-frequency dispersion, Coincident recognizes that some people may not like the look and thus provides foam covers that attach with Velcro.

The Digital Master's drivers, though relatively conventional, are carefully matched. For the ferrofluid-damped silk-dome tweeter, Coincident claims a 30-kHz upper limit. Bass/midrange reproduction is left to an 8-inch polypropylene woofer driven by a 2-inch voice coil situated in the gap of a large, 5½-pound magnet structure. The basket is a magnesium casting, and the surround has been optimized for use in the vented enclosure.

The speaker's crossover is a first-order (6-dB/octave) Butterworth alignment at 2 kHz and consists of just two components, a polypropylene cap in series with the tweeter and an inductor on the woofer leg.

A single set of gold-plated binding posts, thankfully unrecessed, makes amplifier connections easy. The crossover design doesn't support biwiring, so there are no additional terminals or jumpers to juggle. The only other rear-panel element is the reflex port.

Finish, if the mahogany samples I auditioned are any indication, is good and should withstand casual cleanings. Although I had to remove residue from adhesive tape securing protective Styrofoam rings around

Company Address: 51 Miriam Crescent, Richmond Hill, Ont., Canada L4B 2P8; 905/886-6728.

For literature, circle No. 96

the tweeters (a somewhat crude packing technique for speakers selling for \$1,995 per pair!), the enclosures were not affected by the recommended solvent.

Coincident suggests a 50-hour break-in period for the Digital Masters before attempting serious listening. I complied, placing the speakers face-to-face and driving them out of phase with a continuously repeating complex sweep tone from a "system burn-in" track.

As I began to play music, I experimented with room placement and did not find any unexpected anomalies. The Digital Masters were quite happy in the same spots where I've placed many small dynamic speakers over the last few months. They ended up about 31/2 to 4 feet from the back wall and 5 feet apart, with the midpoint between the two offset toward the right of the room. One hint: Don't place the Digital Master (or any other stand-mounted speaker, for that matter) so that the distance from a side wall to the woofer's center point is the same as that from the floor to the woofer. If you do, you'll probably reinforce room standing waves to the detriment of lowermidrange clarity. Toe-in, at least in my room, didn't much change tonal balance or imaging, so I aimed the speakers straight ahead. I suspect that the tweeter's relatively even dispersion and the beveled baffle's shape contributed here.

I'm not convinced that single-ended triode amps offer the sonic salvation claimed by their advocates, so I disregarded Coincident's repeated references to the synergy resulting from using such an amp with its speakers. Instead, I used two solid-state amps: a pair of Rotel RMB-100 MOS-FET monoblocks and a slightly older Adcom GFA-555II bipolar behemoth. Neither the Rotels nor the Adcom caused any hemorrhaging (internal or external) of the Digital Masters, despite my rather cavalier approach to volume control.

The Digital Master's high sensitivity (rated at 91 dB) proved a real benefit. Even at high volume, I had no sense of the system strain that often clouds less well-matched combinations. Because the Adcom's brute power, a requirement with many gourmand-appetite speakers, was totally unnecessary, I quickly went to the less-etched-sounding Rotel amps for the balance of my listening sessions.

If there's any one track that reveals dynamic compromises, it's the (in)famous "Tricycle" from the Flim & The BB's album of the same name. About a year or so ago, dmp's Tom Jung remastered the original 1982 recording and released a limited-edition disc (dmp Gold-9000) that is significantly better in many ways than the original. The Digital Master speakers rendered the initial drum and synthesizer shots with impressive delineation and body. High frequencies, particularly the nicely syncopated stick work on hi-hat cymbals, were also well presented. Further on, the speakers did justice to Flim Johnson's Alembic bass as he ran through some upper-fret gymnastics (listen particularly to the segment beginning at 1:27). On the downside, I did miss

EVEN WITH
THE DIGITAL MASTER
AT HIGH VOLUME,
THERE WAS NO SENSE
OF SYSTEM STRAIN.

the bottom octave. Track 1 has significant content below 60 Hz that the Digital Master did not render clearly. To its credit, however, the speaker did not appear to shroud this lack with an artificial mid-bass peak. (Cellos, for example, were reproduced with natural timbre.) For those who say that small speakers can't be expected to descend to the musical basement, I can only point to a few (Platinum's Solo, for one) that will go significantly lower than the Digital Master, but they demand far more powerful amplifiers. In the world of speakers, there's no free lunch!

Further listening, this time to Stravinsky's *The Rite of Spring* (Reference Recordings RR-70CD), brought other elements into clearer focus. The Digital Masters convincingly conveyed the brassy, urgent stridency of "The Sacrifice." While maintaining orchestral coherency, these Coincident speakers unraveled the complex interplay between violins and brass very well. If there was a question, it centered around the Digital Masters' ability to recover from each of the successive tympani strikes beginning at 7:14. To my ears, low-frequency bloom was a bit restricted.

An old favorite, The Eagles' "Hotel California" (from Hell Freezes Over, Geffen GEFD-24725), revealed a minor midrange anomaly: The audience recognition (primarily handclapping), which begins at 1:20, sounded slightly more hollow than with some other speakers. Although that was a difficult test, I was somewhat surprised to note how quickly this became apparent.

Imaging was acceptable if not spectacular. Lateral spread was very good. The Digital Master anchored things so well that sideto-side movement produced only moderate shifts in the aural canvas. Depth was slightly less impressive, as the speaker tended to foreshorten the rear soundstage. This was not a major failing, however, as "Witchi-Tai-To" (on Oregon's Beyond Words, Chesky JD 130) placed Paul McCandless' penny whistle and soprano sax slightly outboard and far enough behind the right speaker so that they did not "crowd" other instruments. And within its lower frequency limits, the Digital Master projected Glen Moore's upright bass in a dynamically convincing and coherent manner on the same

I found the Digital Master a dynamically pleasing loudspeaker. Its ability to present small level differences accurately, without destroying musical integrity, makes it a member of an exclusive club. Its overall character is essentially neutral through the critical midrange, although it did appear to have a somewhat reticent quality about the frequencies immediately above—fret noise on acoustic guitar, for example, was a bit subdued. High frequencies were very extended and exhibited only a trace of stridency when hit with high-level transients, such as brass fanfares.

Although you might want some augmentation for extended low-frequency reproduction, matching this speaker to an ordinary subwoofer may be difficult, as it is clean and reasonably articulate to about 60 Hz. But the Digital Master is relatively easy to position in a room, and its driver complement and shape combine for imaging that will let you focus on individual threads in a complex aural tapestry. That ability, along with a penchant for making the most of whatever amplifier power is available, places the Coincident Digital Master in a rather elite category. You owe yourself a careful listen.

When you've got questions about Audio and Video,

see a specialist

Which is better, a big screen or a projection television?

Both the big screen and projection T.V.'s have definite advantages. On ore hand, tubes still have a better viewing angle and can be viewed well from near or far. They have both a lower repair cost and extended service plan cost. Most importantly, there is no danger of screen damage when Junior touches it after eating a peanut butter and jelly sandwich. With a little glass cleaner, your screen is as good as new. On the other hand, projection sets have some very good benefits too. For one, they are cheaper by the inch. Also, a projection T.V. has a technically brighter picture and a arger screen (up to 80") so if you are 20-30 feet back, a large tube will not do. They are lightweight and with a new slim line design, it makes for less pox and more T.V. But the biggest advantage, in my opin on, is a non-reflective screen. Often you st down to watch your favorite program and see a mirrored image of what is behind you, such as ight from the kitchen or your backyard if the blinds are open. When it comes right cown to making a choice, it depends on each person's needs and location of the television

SONY O CONY —James Schillinger Audio Viceo City Santa Maria, CA

AUDIO-VIDEO

I have a high performance surge protector on my computer. Is surge protection a good idea for my audio/video electronics?

Absolutely! Did you know that on average, your home will experience three power surges per day, unrelated to lightning? The average home has forty-eight electrical motors; furnace fans, computers, air conditioners, vacuum cleaners, garage door openers, etc., which can all cause power surges A high-performance surge protector is the best investment you car make to prevent costly repairs or replacements to your audio/video components. Purchase a surge protector that will respond to surges and spikes faster than the speed of lightning. Some surge protectors gua antee lifetime protection of your electronics, including a lifetime warranty on the protector itself.

> —John Flanner Flanner's Audio & Video Brookfield, WI





Each month, Audio Magazine's feature "See a Specialist" showcases the finest audio/video dealers from across the country. The dealers, chosen as a result of recommendations from equipment manufacturers, Audio Magazine staff and industry organizations, exemplify the best audio/video dealers from New York to California. The chosen dealers offer solutions to problems that can best be handled by a specialty audio/video retailer.

If you would like to submit questions to dealers in your area please write to: See a Specialist, c/o Audio Magazine, 1633 Broadway, NY, NY 10019

What should I look for to get the best picture in a big screen television? Is it lines of resolution?

When looking to purchase a big screen television, lines of resolution are important, but the real key to a better picture is the type of comb filter that is present in the set. A comb flter separates luminance (brightness) and chroma (color). A better comp filter will make lines straight and clear, without hanging dots and other picture artifacts. Comb filters may be several different types, standard (analog), digital dynamic and 3 CY'C (3 line) comp filters. The 3D Y/C is the superior type of filter. It improves all horizontal, vertical and diagonal edges. The picture will also appear to be more 3 D mensional. Look for this in any and all v deo products-televisions, laserdiscs cr VCRs. It's the real mark of a superior picture.

-Tom Bart e

Why should I upgrade my Compact Disc player?

When Compact Disc players were first introducec to the world they were praised for their "perfect sound". One year later, manufacturers were offering new and improved models. Apparently, perfect wasn't good enough. We now know that, while the invention of the compact disc was a major breakthrough in sound reproduction, there is still room for improvement. Manufacturers today are constantly finding new ways to make those little silver discs sourc more true to life. Continuous innevations in transport design, digital to analog conversion techniques and output filtering have made the CD player the most rapidly advancing audio component. By upgrading your CD player, not only will you experience new levels of realism in sound reproduction, you will also be getting the most amount of improvement possible for the price paid.

Wright's Sound Gallery Shreveport, LA








-Gord Tranter Pete Edwards Brack Electronics Toronto- Canada



CLASSICAL



Robert Long & HINDEWITH Ludis Tonalis and Suite "1922"

miking.

the Schumann begins, we are in a distinctly different sonic world: Carnegie Hall in 1985. The relatively

thin, spatially undifferentiated miking puts the players at a distance without a strong surrounding ambience; the Vienna pickup seems to place the performers in your listening room. The audiences in both live recordings are mercifully silent until the final, well-deserved applause. The Cleveland Quartet, in what is billed as "The Farewell Recording" now that the group has disbanded, was nothing if not a virtuoso ensemble. This quartet's phenomenal articulation almost convinces me that the breakneck prestissimo at which it z takes the Haydn finale actually makes sense. And John Corigliano's String Quartet, written with the Cleveland in mind, demands just such virtuosity. I've heard enthusiastic reports about the Worcester (Mass.) Mechanics Hall, but little of its acoustics show through Telarc's

> John McCabe, piano **HYPERION CDA66824** CD; DDD; 69:23 Sound: A, Performance: A

"Ludis Tonalis" (which translates as the game of tones or the play of tone) is to our times what Bach's "Art of the

Fugue" was to his-a bit more playful perhaps but a similarly exuberant exploration of musical means. The



Suite is an early work that is fun in a different way. John Mc-Cabe's immaculate playing comes complete with the necessary wit, and Hyperion's equally immaculate sonics have just the right sense of intimate space. If you're not afraid of intellectual fun and games, go Robert Long



Mozart: String Quartets, Vol. III (K. 499, K. 159, and K. 575)

The American String Quartet **MUSIC MASTERS 67160** CD; 58:29 Sound: A-, Performance: A

Dvorák: Piano Quintet in A. Op. 81; Schumann: Piano Quintet in E Flat, Op. 44

Alban Berg Quartett; Rudolf Buchbinder and Philippe Entremont, piano (on Dvorák and Schumann, respectively) EMI 5 55593, CD; DDD; 69:06 Sound: A+/A-, Performance: A

Haydn: String Quartet, Op. 76, No. 5; Corigliano: String Quartet

TELARC 80415, CD; 53:42 Sound: A-, Performance: A

The Cleveland Quartet

hese three recordings are excellent musically and sonically, but what different varieties of excellence! The only thing they have

dio recordings. The American String Quartet, playing a "matched" set of Stradivarii loaned by the Smithsonian Institution, turns in wonderfully poised, clean performances of one early Mozart quartet plus two fine mature examples. The Purchase, N.Y., hall yields luscious results, as

in common is that all were made in

halls noted for their sonic effulgence.

But they are so close-miked that, if

you aren't paying attention, you may

think you're hearing exceptional stu-


CD's sonic reticence is consonant with the tight focus the quartet has on the music, but I would have preferred a touch more velvet.

other recordings prove. Perhaps this

The Alban Berg Quartett is at the other extreme, playing with a tremulous emotionalism that is almost overwrought at some moments in the Dvorák. The passion is disarming, however, as is the sound in this piece, which was recorded in the Vienna Konzerthaus in 1993. Yet when




DRIGINAL MASTER RECORDING"




















THE MYSTERIOUS
FILM WORLD OF
BERNARD HERRMANN

UDCD 686 NEW RELEASE

UDCD 690 NEW RELEASE

IF IT'S MUSIC WORTH LISTENING TO, IT'S WORTH MOBILE FIDELITY.

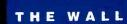
For 20 years, Mobile Fidelity has been provicing audiophiles and music enthusiasts with the ultimate listening experience. Our Ultradisc IITM 24-karat gold GD brings you the warmth and sweetness of analog with the realism of live music. By starting with the original master tapes and our proprietary mastering technology, The GAIN SystemTM, we have become the leader in creating the most sonically accurate audio software in the world. You'll hear our difference; and, every beautiful nuance of the original recording. If it's worth listening to, it's worth listening to Mobile Fidelity!

The Original 24-kt Gold Audiophile Compact Disc.
To receive a color catalog or The GAIN System™ technical paper, call 800-423-5759.

105 Morris Street • Sebastopol, CA 95472 WWW URL address: http://www.mofi.com/ In Canada call 800-267-1216 (Music Retailers) or 800 465-4434 (Hi-Fi Retailers)



These great titles and more available at:



Torroba: Luisa Fernanda

Placido Domingo, tenor; Veronica Villarroel, soprano; Juan Pons, baritone; Orquesta Sinfonica de Madrid, Antoni Ros Marbà AUVIDIS VALOIS V 4759 Two CDs; DDD; 1:21:12 Sound: A, Performance: A

Franz Lehár's operettas have attracted superstars like Elisabeth Schwarzkopf and Fritz



Wunderlich, while Federico Moreno Torroba's zarzuelas have had to settle for lesser lights. Until now. The full-blooded performances and Torroba's delightful

music are captured in appropriately stage-like sonics and accompanied by a quadrilingual libretto, which includes synopses of omitted dialog. Olé!

Robert Long

Michael Murray: Bach at Zwolle (works for organ)

Michael Murray, organ TELARC CD-80385, CD; 72:51 Sound: A, Performance: A+

Michael Murray, one of the world's foremost organists, is particularly known for his interpretations of Bach. This CD not only exhibits the genius of both composer and performer but also provides an interesting contrast between two different organs from Holland containing pipes that predate Bach himself.

The major works—Preludes and Fugues (BWV 532, BWV 548, and BWV 534), the Toccata and Fugue (BWV 540), and the Fantasy (BWV 735)—were performed on the great Schnitger organ at St. Michael's Church in Zwolle, the Netherlands. The sound is massive, energetic, and commanding, especially in the Prelude and Fugue in F Minor, "The Great." Murray is not afraid to play Bach with powerful emotion, and he opens this work with a drama that is almost operatic.

The three chorale settings are less bombastic and reveal more of Bach's spiritual side. The last piece, "Before Thy Throne I Now Appear," was dictated by the composer on his

deathbed. The creation of this ethereal work was described by Albert Schweitzer: "In the manuscript we see all the pauses that the sick manhad to permit himself;



the drying ink becomes more watery day by day; the notes written in the twilight, with the windows closely curtained, can hardly be deciphered."

This disc is excellent for experiencing the many facets of Bach's favorite instrument.

Michael Daugherty

Metropolis Symphony and Bizarro
Baltimore Symphony Orchestra,
David Zinman
ARGO 452 103, CD; 51:56
Sound: A, Performance: A

In Michael Daugherty's large family in Cedar Rapids, lowa, nearly everybody is a

professional musician, and his background encompasses jazz, rock, and electronic music as well as serious composition studies. American pop culture provides the titles and inspiration for most of his music: His previous works

have dealt with such icons as Elvis, J. Edgar Hoover, and "I Love Lucy."

The 1988 celebration of the 50th anniversary of Superman's first appearance in comics was the stimulus for the Metropolis Symphony. Although not programmatic, its five movements present various aspects of Daugherty's emotional response to the Superman character. "Lex," the first movement, has a fiendish-

ly difficult violin part representing Superman's diabolical foe, Lex Luthor. The second movement, "Krypton," mixes fire bells and more standard percussion as it grows toward a deafening climax. (Krypton, that's Superman's exploded planet. And Daugherty claims the work is not programmatic.) The final movement is "Red

Cape Tango." Via use of the familiar "Dies Irae" theme, it honors Superman's fight to the death with an adversary.

Filling out the album is "Bizarro," another Supermaninspired composition, sparked

by dastardly Lex Luthor's creation of a faux Superman in an alternative world. The brash and zany work drops the string section and uses three rock drummers.

David Zinman and his players never lose the musical fun in these complex scores while giving them the professional accuracy required. With all the percussion and unexpected instrumentation, this is also a great demo CD. John Sunier

Murray performs with the ease and authority that the composer himself might have displayed in the organist's role. When an acquaintance once remarked on Bach's wonderful skill as an organist, his characteristic humility and wit came through in the simple reply, "There is nothing very wonderful about it; you have only to hit the right notes at the right moment, and the instrument does the rest."

Patrick Kavanaugh

Handel: 12 Concerti Grossi, Op. 6

Orpheus Chamber Orchestra
DEUTSCHE GRAMMOPHON 447 733
Three CDs; 2:43:54
Sound: A, Performance: A+

George Frideric Handel wrote few concertos until he deliberately set out to counter the acclaim of the concerti grossi of his rival, Francesco Geminiani. With Opus 6 of 1739, Handel established himself as a master at this Italian genre, which placed a small group of two violins, a cello, and a continuo against a larger body of strings with separate continuo. He even copied Italian title practice by calling his pieces 12 Grand Concertos.

This year is the 25th anniversary of Orpheus, one of the finest chamber orchestras performing today. The 26-member, self-governing ensemble was founded by musicians aspiring to perform the chamber orchestra repertory without a conductor. The results are evident in most of its 40+ recordings. The vital and energetic style and sound give the im-

pression that each Orpheus member is really listening to the others and intent on achieving the best ensemble sound rather than avoiding a conductor's ire. It only takes comparisons between the Orpheus Chamber Orchestra and



other ensembles to recognize that many other groups sound like they are playing in their sleep.

Most of these 12 concertos open with a

slow movement and have four to six short movements. Contrapuntal movements are balanced with sprightly or stately dance-based ones. References to other works—such as by Vivaldi and Corelli, Handel operas, and organ concertos—can be heard. The Opus 6 is surely one of the Handel's major instrumental statements, and this set offers a not-to-be-missed recording of it.

John Sunier

Britten: The Rescue of Penelope; Phaedra

Lorraine Hunt, soprano (on Phaedra); Janet Baker, narrator (on Penelope); assisting artists; Hallé Orchestra, Kent Nagano ERATO 0630-12713, CD; DDD; 51:09 Sound: A, Performance: A


This is a remarkable album. Two concert dramas, so to speak, both on ancient Greek themes but realized through the distinctive musical vocabulary of Benjamin Britten and both with connections to Janet Baker. Here

s e narrator in a concert version of a 1943 radio dramatization of Ulysses' return to Ithaca; the cantata *Phaedra* was written for her in 1975, when Britten was an invalid following heart surgery. The CD thus has coherence, despite the time span. It also fills an important niche in the Britten discography, particularly since it includes the first recording of *The Rescue of Penelope*.

Penelope is the more immediately attractive of the two. It is full of wonderful sonic images and devices, as befits a radio broadcast that the listener presumably had only one shot at (although, in fact, it was revived by the BBC at least twice). Phaedra is much more complex, both musically and psychologically, even though it is much shorter: a distillate, indeed. Neither is a piece for casual listening, but both are absorbing—thanks in no small part to the text of Edward Sackville-West (Penelope) and Robert Lowell's verse translation of Racine's

Phèdre (in the cantata). Both are supplied with German and French translations.

It's hard to see how the performances or the recording might be bet-



tered. Kent Nagano is a compelling interpreter of this music. Baker's narration strikes just the right tone, and her "backup" singers are well chosen. In *Phaedra*, the cantata written for Baker, Lorraine Hunt is brilliant. The sound-stage is convincingly used, though Erato makes no mention of the venue. *Robert Long*

Stravinsky: The Rite of Spring, The Firebird Suite, and The Song of the Nightingale

Minnesota Orchestra, Eiji Oue REFERENCE RECORDINGS RR-70CD CD; 73:57


Sound: A, Performance: A

The great works Igor Stravinsky composed for Serge Diaghilev's ballets are now so universally admired that we tend to forget the scandalous sensations they provoked at their premieres. The audience's rioting at the first performance of *The Rite of Spring* is legendary: In the middle of the maelstrom, Saint-Saëns huffed out of the theater in disgust, Capu screamed that the music was a huge fraud, and Ravel shouted "Genius!" Roland-Manuel boldly defended the music and got his collar torn from his shirt, while Debussy pleaded futilely with everyone to quiet down so that he could hear.

One of these works' greatest innovations is the composer's elevation of the orchestra's percussion instruments to an equal footing with the string and wind instruments. Not only is the percussion section enlarged in number and featured throughout (particular-

ly in *The Rite*), but the music's savage rhythms overshadow much of its melodic and harmonic content.

This rhythmic emphasis is strongly highlighted by Eiji Oue and the Minnesota Orchestra. Indeed, in some movements of *The Firebird Suite*, you almost believe you are



standing among the busy percussionists. The bass response is so forceful in places (such as the final pages of *The Rite*) that you begin to feel like your head is inside

the bass drum! Doubtless, this was both Oue's and Stravinsky's intention. The conductor's tempos are generally faster than usual, but this allows him to exhibit well-placed ritards in dramatic moments (such as in the final chords of *The Firebird*).

The sound quality of this HDCD recording is very convincing. The opening bass lines of *The Firebird* are the perfect test of the low end of any audio system.

The Minnesota Orchestra has produced a world-class recording. From *The Song of the Nightingale*'s lyricism to the precision of the difficult chords in *The Rite*'s final movement, the musicians play with tight ensemble and uniform clarity of line. They have risen to Stravinsky's challenge: "It is precisely because I consider all of the instrumentalists to be equally important that I write difficult music for each one of them."

Patrick Kavanaugh

Bellini and Wagner: Opera Scenes

Jane Eaglen, soprano; The New Company and
Orchestra of the Age of Englightenment,
Mark Elder (in Bellini); Orchestra of
the Royal Opera House, Covent Garden,
Mark Elder (in Wagner)
SONY CLASSICAL SK 62032
CD; DDD; 78:38
Sound: A. Performance: A to B


Bellini and Wagner?! In the notes, music critic Richard Dyer labors long to convince us that the coupling is a natural—but in vain. Soprano Jane Eaglen would have to do both composers' works superbly to justify the mix



of scenes from Vincenzo Bellini's Il Pirata, Bianca e Fernando, and Norma ("Casta diva"—what else?) with the predictable bits from Richard Wagner's Tristan und

Isolde, Die Walküre, and Götterdämmerung. She certainly is good, but not sufficiently individual and compelling to make the concept stick. Mark Elder's conducting is fairly routine; the Covent Garden orchestra does a more polished job of realizing his intentions than do the forces for the Bellini. Robert Long

AUDIO/FEBRUARY 1997




"It's hard to get Stereophile writers to agree on anything, but Robert Harley, Jonathan Scull, Kalman Rubinson, Lonnie Brownell, Robert J Reina, and Wes Phillips all use this as their reference." "Sometimes mercilessly revealing... but never harsh" KR "Fast, open, and detailed," raved JS. "Focused and nuanced," concurs WP. "Smooth yet highly detailed, spacious soundstage, lack of hardness and edge,' says RH. (Stereophile Vol.19 No.10 October 1996) illuminati Digital Reference 2752 S 1900 W Ogden UT 84401 801-621-5530 Fax 801-627-6980 www.kimber.com



Animal Rights

Moby ELEKTRA 4-61937, 77:49 Sound: A-, Performance: A



Everything Is Wrong, Moby's fulllength debut and one of the best albums of 1995, succeeded because of the same raw alchemy of heavy industrial bluster daubed with serenity.

But just when you thought Moby would trump Trent Reznor with a seething electronic polemic of his own, Animal Rights pulls a quick Uturn and heads toward a more organic, rather than electronic, direction. It's an ironic about-face. Just when you thought, and rightfully so, that electronic music of all stripes would be the wave to carry pop music into the 21st century, Moby abandons his own electronic ship, choosing instead an instrument believed to be rapidly dying out: the guitar.

Moby floods at least half of Animal Rights with his furious punkinspired guitar. On "Someone To Love" he hammers out Buzzcocksstyle power chords; "You" suggests the late Jeffrey Lee Pierce and The Gun Club; and "Heavy Flow" and "Face It" sound like vintage Butthole Surfers. He even covers one of the most enduring post-punk guitar anthems, Mission of Burma's "That's When I Reach for My Revolver," the album's first single. Shot through with (anomalous) guitar solos and simple percussion tracks, Moby's

hard rock lunges at you with ferocity. anger, and adrenaline.

Moby can also kill you with kindness. For every cranky electro-punk anthem, there's a sweeping, classically inspired instrumental. The cello on "Now I Let It Go" reaches to the heavens with sadness and melancholy, "Living" moves in lovely ripples along a touching central theme, and "Alone" is an entrancing ambient work that reveals elegant key. ent work that reveals elegant keyboard textures as it evolves. It's a a

Slim Dunlap

Times Like This MEDIUM COOL/ RESTLESS 89277, 36:43 Sound: B, Performance: A-

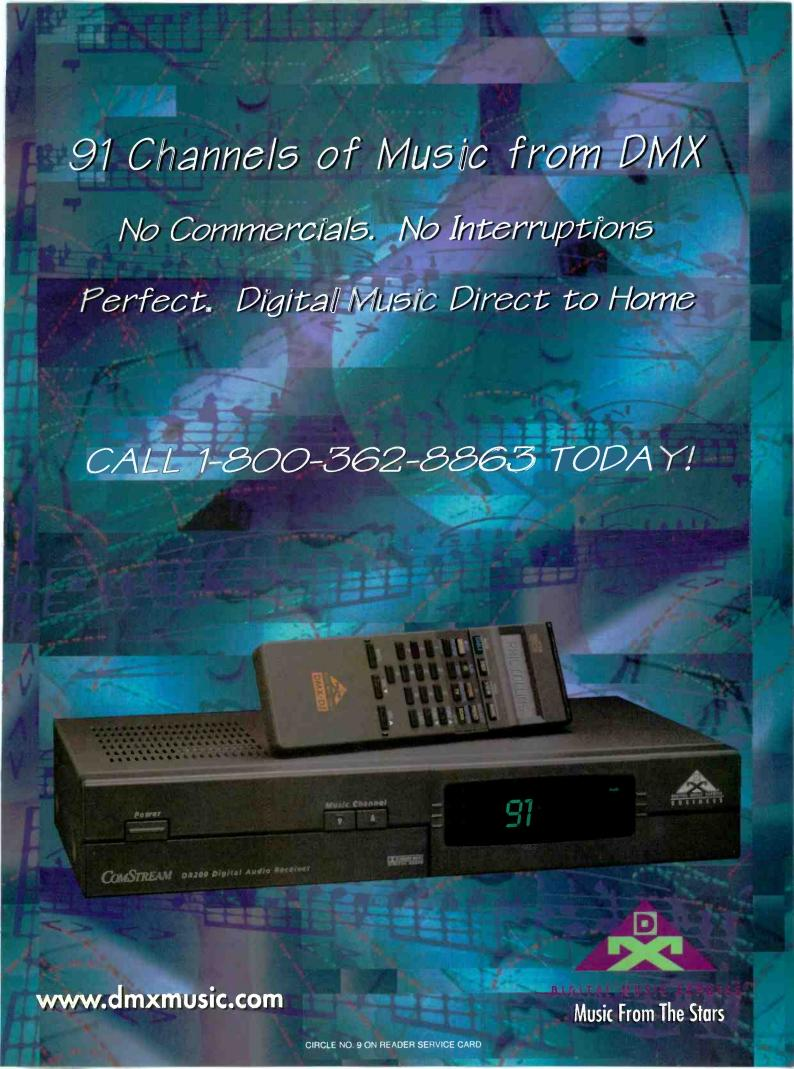
ormer Replacements axeman Slim Dunlap has a penchant for decidedly Stones-like albums (circa Exile on Main Street) that are more at home in a greasy-spoon diner or the tape deck of an old, rusty pickup truck than some hipster club scene. This, of course, means Dunlap does not get the kind of attention that his more famous peers and former bandmates do, but his behind-the-scenes struggle has served to heighten his sharp-witted cynicism, in turn sparking his second album, Times Like This, with a grizzled vigor.

Returning with his band and guest shots from Paul Westerberg and other Minneapolis luminaries, the album pairs Dunlap's soured view with a guit-rhythm that rivals Keith Richards' (along with a vocal range to match),

and there is as much bluster as on his 1994 debut, The Old New Me. Here, he echoes Tom Waits in the rumbling beat of "Jun-



gle Out There," laments dashed dreams of stardom in the melancholic "Nowheres Near," and pulls out something "Lola"-esque and roadhouse-like in "Chrome Lipstick." The closer, the sentimental, longing, Westerberg-inspired title track, fuels the question why Dunlap labors without deserved recognition in the shadow of his more famous former bandmate. Vickie Gilmer





Handmade Tube Amplifiers



GSI-01 40W Stereo Integrated Amplifier 12AU7x4 12AX7x1 EL34x4 \$760



GSP-02 60W Stereo Power Amplifier 12AU7x2 12AX7x2 KT100x4 \$960



GSM-260 Monobloc Power Amplifier 65W Ultralinear 35W Triode 12AU7x2 6550x2

\$1,860 pair

14-day no obligation home trial Setup service available in the Bay Area

888-968-9683

CII Centasound International Inc.

PO Box 210337
San Francisco, CA 94121
Tel (415) 668-9003 • Fax (415) 668-9638
8:00 am-8:00 pm PST Mon-Sat
CIRCLE NO. 7 ON READER SERVICE CARD

masterwork of lush electronica and the album's centerpiece.

That Moby believes these two sonic worlds can coexist in a listener's psyche is a leap of faith. To most people, the darkness and light might sound strange, disjointed, inconsistent, and uncomfortable. But to an open mind ready for an assault of the unpredictable, the darkness and light on *Animal Rights* can come together like oil and vinegar rather than oil and water. Or, in a more universal sense, they come together the way peace and anger, love and hate, and night and day do in our everyday lives.

Bob Gulla

Harmacy

Sebadoh SUB POP SPCD 370, 50:22 Sound: B, Performance: A

It's pretty fascinating how the traits that mark kids as losers and geeks in high school are often the ones considered artistically admirable 10 or 15 years down the line. But if sensitivity and vulnerability made people desirable in real life, the members of Sebadoh would be three of the most eagerly sought-after young men around. Of course it doesn't, and they're not—and if they were, they wouldn't have such passionate and heartfelt sentiments.

Even more than on its previous albums, on *Harmacy* Sebadoh wears its broken, bleeding heart on its tattered sleeve. Throughout, Lou Barlow and Jason Lowenstein sing about dysfunctional relationships and unrequited love in voices that express absolute misery to angry frustration. In Sebadoh's tortured world, a relationship brings out the worst in a person. A sexual partner is someone you desperately search for; once your search is over, what you've found no longer seems so desirable,

and it's time to go looking for someone else.

But Sebadoh's songs aren't overly dreary or morose. The band conveys its poignant messages in catchy doses of



compact, low-fidelity indie rock. And while Barlow's songs are still poppier and better crafted than Lowenstein's, the two are at least thinking along the same lines artistically, making *Harmacy* more complete and cohesive than the band's earlier, more musically scattered offerings.

You'll likely favor Barlow's songs, such as "Ocean," which contrasts a spangly guitar rhythm with weary vocals, and the driving "Beauty of the Ride," which is sonically reminiscent of Barlow's earlier years with Dinosaur Jr. But Lowenstein's "Nothing Like You" is an impressive teary ballad, and his harder-rocking track, "Mind Reader," grooves



To the Bone
GUARDIAN 2438-37303
Two CDs; 1:41:31
Sound: B, Performance: B

ay Davies is one of Britain's premier songwriters, and his work with The Kinks—particularly during the '60s and '70s—ranks as rock's most literate. Today, however, the band's following can best be described as cultish, although Davies has breathed new life into both his and The Kinks' career by performing

solo acoustic shows. Shown in part on VH-1 recently, Davies' show comprises Kinks songs, anecdotal musings, and readings from his autobiography, X-Ray.



Which brings us to this latest Kinks album, To the Bone. The smart career move for Davies would've been a recording of his solo show. Instead, he's opted for a strange two-disc set in which the current Kinks lineup performs "greatest hits" that span the group's entire career. The well-chosen songs and the first-rate musicianship were recorded in front of appreciative audiences, either in the studio or at recent shows. But these contemporary updates of classic songs hardly stack up to the originals. And with a sound akin to stadium rock, the production (particularly on the concert tracks) is imbued with a big-is-better sensibility. The studio tracks (recorded with a smaller audience) at least have intimacy going for them, but To the Bone is nevertheless weighed down by two new songs that are below par for a songwriter as brilliant as Davies.

Although To the Bone definitely has its moments, Kinks fans are still eagerly waiting for a Ray Davies solo album, albeit with bated breath that is in danger of expiring.

Jon & Sally Tiven

like Mudhoney crossed with The Jon Spencer Blues Explosion.

All those awkward and humiliating years for Sebadoh have now paid off with the release of *Harmacy*. Geek rock has rarely sounded this good.

Jon Wiederhorn

Melting in the Dark

Steve Wynn ZERO HOUR ZHD 1160, 44:42 Sound: B, Performance: B+

The only distinctive trait Steve Wynn has displayed through his prolific career has been



the moving subtlety of his voice. On Melting in the Dark, the moody, emotive pipes of the former Dream Syndicate frontman have finally found a musical canvas

capable of carrying his conviction. After a couple of mixed solo records (Kerosene Man and Dazzling Display), Wynn has recruited longtime friends from Come as his backing band. For the first time in years, his ability to rock with feeling is undeniable. From the moment the opening cut, "Why," explodes from the speakers, it's obvious that Wynn's pop sensibilities have found an energetic partnership that is successful in rekindling the energy of his compositions.

The Wynn/Come hybrid reaches its zenith on "Silence Is Your Only Friend," where Wynn's inflection is clobbered by strong, guitar-driven arrangements. Another future classic is the swaying "The Way You Punish Me," which could have been a B-side from Concrete Blonde's Bloodletting sessions.

Steve Wynn's latest offering is undeniably a giant leap from his previous two releases, even though a few clunkers prevent Melting in the Dark from being his career album. For the faithful, the rumor that the sessions lasted only four days provides hope that a full week of recording next time around will yield all the energy and subtlety that make this artist so endearing. Lauren Somerstein

Pre-Millenium Tension

Tricky ISLAND 314-524 302, 45:35 Sound: C+, Performance: C-

No one is ever going to accuse Tricky of being humble. His peers in the genre-blurring English movement dubbed "trip-hop" (Howie B., Portishead, Massive Attack, et al.) are quick to laud the influence of American

rap on their music. But on his second album of new material, Tricky scoffs at the entire world of hip-hop while presenting a bleak, angry, and nihilistic world view



that makes the violent outlook of gangsta rap seem like kid stuff. What's more, he thinks he's the shit for doing it.

"They used to call me Tricky Kid/I lived the life they wished they did/I lived the life they saw afar/Now they call me superstar," Tricky raps in a mucous-clogged monotone on "Tricky Kid." But the backing tracks throughout Pre-Millenium Tension are droning, claustrophobic, repetitious, and grating-certainly not the stuff of superstars. Where Dr. Dre turns to gania for inspiration to produce lush cocoons of sound and other trip-hoppers embrace psychedelics in transporting listeners to inviting imaginary worlds, Tricky just says yes, gets paranoid and edgy, and drags you along on his own bad trip. And he never even gets around to saying exactly what is bumming him out

Maxinquaye, Tricky's 1995 debut, had similar problems with static grooves and not much happening musically, but critics were seduced by the sexual tension in the interplay between Tricky's rasping and his helper Martine's sensual crooning. Pre-Millenium Tension doesn't even have that going for it: Martine is present on about half the tracks, but she does little to brighten up Tricky's dour mood. These 11 same-sounding sonic pastiches will make you want to keep your distance from Tricky, leaving him to feel foul and evil all Jim DeRogatis on his own.

Soundtracks for the Blind

Swans ATAVISTIC ALP59CD/YG01 Two CDs; 2:21:51 Sound: A-, Performance: B+

Often compared with Sonic Youth, Swans has consistently displayed greater stylistic di-



A N S versity than its downtown N.Y.C. art-noise colleagues without deviating from frontman Michael Gira's singularly bleak vision. This, the band's last release

(supposedly Swans is calling it quits), is no exception. It's an ambitious collage that folds found sounds, tape loops, and studio recordings into a dense aural mélange.

Soundtracks for the Blind eschews conventional verse/chorus/bridge structures, favoring experiments with timbre and juxtaposition instead. The 1-2-3 transition from the disorienting samples of "Her Mouth Is Filled with Honey" into the churning rock repetitions of "Blood Section," followed by the twisted howl of "Hypogirl" (sung by longtime collaborator Jarboe), could prompt a case of whiplash. Testimonies from unspecified individuals, as in the unnerving "Minus Something," offset majestic instrumental interludes of cello, bells, guitar, and keyboards. Often the most captivating elements border on subliminal, such as the fax tones buried in "Red Velvet Corridor" or the organ accents of "I Love You This Much."



Stereo Catalog

Discover the fun, comfortable alternative to those dizzying, frustrating mega-stereo stores. Relax with your new

Crutchfield catalog and find out why Catalog Age magazine calls Crutchfield the "King of Service."

Information you can't find anywhere else

Crutchfield famous.

Discounts on major brands, with loads

of information to

help you shop and

You'll love the detailed product descriptions, color photos, comparison charts and honest specs. All those technical terms are explained in the simple language that's helped make

You won't believe

You'll find

me Theater

and Digital

Systems, too

the selection For over 22 years, we've been a fullservice, factory-

authorized dealer offering discount prices on top name brands including Sony, Kenwood, Pioneer, JVC, Polk, Bose, Infinity, Yamaha and Harman/Kardon.

Fantastic service seven days a week

Get information and advice you just won't find anywhere else — days, nights, even on the weekend!

DON'T WAIT!

Check out our Web site at http://www.crutchfield.com

CIRCLE NO. 8 ON READER SERVICE CARD

AUDIO/FEBRUARY 1997



Soundstream SA244

Orig

Chase Technologies HTS-1 Home Theater Decoder

- Upgrade any stereo system to 5 channel home theater
 Passive design needs no extra amps
- · Decodes all matrix encoded
- Line level outputs for rear and center channels



Chase Technologies RLC-1 Remote Line Controller

- Surround Processor Dolby® Pro Logic decor
 50W/Ch 8 Ω for center
- 20W x 2 8Ω for rear Dolby® 3, Hall & Stadlum modes Programmable remote control

Sonance **S1000** Orig In-wall

Speakers
• Hi-fi speaker
• Patented FlexBar

- bracketing system
 2" Cone, mylar
 edged, damped dust cap tweeter
- propylene cone woofer
- FR: 50-17kHz



Sennheiser HD 580



Balanced MASH 1-bit D/A converter 32X Oversampling

Serial digital outpu





Technics SA-TX50

- THX® Receiver
- 60W/Ch surround
 6 Ch. all discrete Inputs for AC-3
- Video and 3 audio inputs

• 10 DSP modes • Remote control

Altec Lansing AHT-2100 THX Surround Speakers

FACTORY AUTHORIZE

ADS • Advent • Audio Control • Aiwa • AKC Altec Lansing • Audio Quest • Acoustic Research Audio Alchemy • Audio Source • Atlantic Technology • B&K • B&O • Bazooka • BBE Technology • B&K • B&O • Bazooka • BBE
Beyerdynamics • Bellogetti • Brother • Canon
Carver • Cerwin Vega • Celestion • Canton
CodeAlarm • CWD • Denon • Dynamat • Grado
Harmon/Kardon • Hitachi • Infinity • Jamo
JBL • JVC • K40 • Koss • Lexicon • Monitor Audio
Monster Cable • Niles • Panasonic
Pioneer • Panamax • PPI • Proscan • PS Audio
Rane • Rockford Fosgate • Runco
Soundstream • Senneiser • Sherwood • Sharp
Sony • Sonance • Stewart • Tannoy • Target
Technics • Terk • Thorens & More!

SOME BRANDS NOT AVAILABLE MALLOPPER

SOME BRANDS NOT AVAILABLE MAIL ORDER Come See Us On The iMALL at www.Soundcity.com

For Information & Customer Service: 201-263-6060




The cumulative sensation of Soundtracks' disparate elements is akin to eavesdropping on dozens of psychotherapy sessions, hearing seemingly disassociated sets of ideas underpinned with a constant surge of raw feeling. Swans has been criticized for a decade and a half for being a difficult band for listeners to understand, but you don't have to know the details of the emotional impetus behind Gira's music to appreciate its raw Kurt B. Reighley

Diary of a Mod Housewife

Amy Rigby KOCH KOC-CD 7922, 40:15 Sound: B, Performance: B+

"A woman being dragged kicking and screaming into adulthood" is one way that

Amy Rigby describes the "mod housewife," a new variation of the human species and one "trapped somewhere between bohemia and suburbia." On her cathartic



debut, the former Spinane addresses these and other issues, but her songs seem to derive from personal experience as a divorced, single, rock 'n' roll mom.

With a crying catch in her voice, Rigby sings with urgency, and her songs don't hide their influences. "Down Side of Love" is like a long-lost Buddy Holly song, while "The Good Girls" (a skewer job on consumerism) feels like Jay & The Americans. In an angry romp depicting a messy 3 a.m. confrontation, "20 Questions" crosses Dylan's "Outlaw Blues" with "These Boots Are Made for Walking," and "Knapsack," the album's solo acoustic song, is about an unrequited crush on the kid who checks incoming bags in a bookstore.

Throughout, button-cute Rigby is a charming singer who has some endearing, often memorable quirks. Producers Elliot Easton and Gene Holder (both with serious pop expertise from their tenures as members of The Cars and The dB's, respectively) complement Rigby's songs and sensitivities. Diary of a Mod Housewife isn't out to change the world, but it surely helps make it a much more tuneful place to live. Michael Tearson

Dust

Screaming Trees EPIC EK 64178, 44:21 Sound: A-, Performance: A-

It's gotta be frustrating to be a band that cut its eyeteeth in the burgeoning late '80s Seattle scene, only to see its peers—Soundgarden, Nirvana, Pearl Jam-skyrocket to stardom. It's unlikely that being left in the dust inMR. JOHN

Unchained

AMERICAN 9 43097, 43:40 Sound: B, Performance: A

his is one of those to-a-"t" matches that, as they say, is made in heaven: 64-year-old Sun Records iconoclast Johnny Cash moseying into a California studio with Dixie-fried outfit Tom Petty and The Heartbreakers as his backup band. Logically, the Rick Rubin-produced Unchained sessions turned out loose and rollicking. Not exactly a milestone in the classy Cash canon, it's still a solid new entry that relies on camaraderie as much as dusty country classics like "The One Rose," "Kneeling Drunkard's Plea," "I Never Picked Cotton," and the tongue-twisting travelog "I've Been Everywhere." Only one moment smacks of Svengali-ism, the awkward, almost forced cover of Soundgarden's grim "Rusty Cage."

On his previous album, American Recordings, a comeback of sorts, Cash toyed with his tough-guy image a bit,

fluenced the title of Screaming Trees' latest effort, but the band ably expresses the dejection and rage of being ignored and forgotten, striking back with the best record of its career.



Some of Screaming Trees' earlier material tended to tread water, with a musical uncertainty that downplayed its strengths. Dust, by contrast, is filled with

diverse song structures and tight musicianship. Benmont Tench embellishes many of the tracks with evocative keyboard textures, and drummer Barrett Martin provides extra dimension by adding congas, tablas, cello, and even harmonium to the yearning, churning melodies. But it's Mark Lanegan's heartrending baritone that provides real emotional impact here.

Of course, the most passionate vocals in the world mean nothing if every song sounds the same. Screaming Trees have finally realized this and have sprinkled Dust with an assortment of high-octane stompers, psychedelic rockers, country-tinged folk tunes, and Bicraising ballads. "Halo of Ashes" swims and undulates to psychedelic sitar, quivering strings, and tribal drums; "All I Know" opens

NY CASH

singing a lot of dark, acoustic dirges that befit his Man in Black profile. This time, he's more honest and more rooted in the Gospel music and sentiment that deeply colored his impoverished Arkansas childhood. Cash puts his rustling, weathered baritone to work on Josh Haden's open plea to Jesus,



"Spiritual," and Jude Johnstone's metaphor-laden title track.

Tom Petty deftly keeps his own ego in check, even when

Cash is crooning his trademark "Southern Accents." Petty and his band seem grateful just to be in the same room with this legend, and their playing consequently shines. The label is treating its star with similar awe: "CASH," reads the CD cover, in big commanding letters, as if nothing else need be said. But Cash's key to a successful renaissance is his steadfast determination to avoid deification, to keep his music everyman-understandable and down to earth. Tom Lanham

with a hook straight out of "I Am the Walrus" before evolving into a head-bobbing anthem; and "Sworn and Broken" rattles along with buzzing guitars and mellifluous strings that soothe like aloe on a severe sunburn.

Pearl Jam's No Code and Soundgarden's Down on the Upside may have been summer sizzlers, but Dust is the Seattle sleeper hit of the year.

Jon Wiederhorn

We Are Yatsura

Yatsura CHE/PRIMARY RECORDINGS, 61957, 42:42 Sound: B, Performance: B+

Although Yatsura is a Scottish band with a Japanese moniker, its compelling noise pop



far transcends national boundaries. Almost doubling as a twisted soundtrack to these modern times, We Are Yatsura combines anthemic choruses with

clearly audible angst, while pop smarts collide with infectious, guitar-rock riffing. In fact, the album's inspired guitar playing shifts on the fly between catchy and chaotic; creating chaos from order (and vice versa) is second nature to Yatsura. From the raw frenzy of the opening track, "Siamese," to the comparatively soothing tones of "Pachinko," the quartet displays relentless energy and diversity throughout this album.

Not afraid of flaunting influences (which seem to include Big Star and Sonic Youth), Yatsura still maintains a distinctive sound, one that—with guitars that collide, crash, and combine—is never safe or predictable. And simple but quirky lyrics provide a sharp contrast to Yatsura's sonic sophistication. Each successive listen to We Are Yatsura reveals more layers and nuances to the band's captivating aural power, built from an equal combination of dissonant and melodic sound. It's this power that makes We Are Yatsura such an enticing debut.

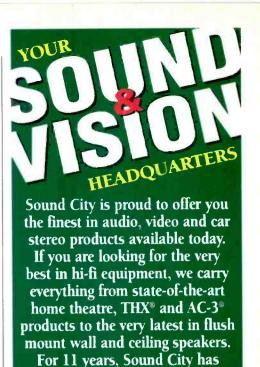
Laura Schlosshart

FAST TRACKS

The Anthology, 1965-1967: Small Faces (DERAM/A&M 31453 3284, two CDs; 1:24:34). Before psychedelia set the stage for "Itchycoo Park," Small Faces were Mods to the hilt, relying on American R&B for inspiration. This set highlights the band's earliest DERAM material, hits like "Sha-La-La-Lae" and "What'cha Gonna Do About It," and presents Small Faces before the paisley influence reared its head. It's also interesting to hear Steve Marriott at this early, confidence-building point of his career.

Blue Guru: Jon Tiven's Ego Trip (Fountainbleu 7007021004, 50:20). You'll recognize Jon Tiven's name from these pages, but he's also an accomplished songwriter and producer who's songs have been recorded by B.B. King, Alex Chilton, and too many others to mention; he has also written with legends like Arthur Alexander, Don Covay, and Sir Mack Rice. Blue Guru showcases Tiven's talent via R&B material that features guest shots from Memphis and Muscle Shoals stalwarts. Of particular note is "Let's Think About It," written with Alexander and featuring his lead vocals. Not to be missed. (Available from Fountainbleu Entertainment, 91-38 114th St., Richmond Hill, N.Y. 11418. M.B.

Blues Singer, 1929-1931: Gene Autry (Columbia/Legacy CK 64987, 63:14). Before he became a singing cowboy, Autry was a top disciple of Jimmie Rodgers' country blues and blue yodels. This set includes 23 early songs, many of them Autry's own and others covering Rodgers. This is fabulous stuff, and the fine notes illuminate the music.



continued to bring the best
selection of over 150 top brands
such as: a/d/s/ • Altec Lansing
Atlantic Technology • Audio Control
Audio Alchemy • B&K • B&O
Carver • Denon • Grado
Harman/Kardon Infinity • JVC
Lexicon • Monitor Audio • Niles
Pioneer • ProScan • Rockford

Fosgate • Soundstream • Sony

Technics and more!



Call 1-800-432-0007
or write to order our FREE catalog
complete with the best selection of
top brand names in Home Audio,
Video and Car Stereo products.
Everything at affordable prices!




45 Indian Lane East Towaco, NJ 07082

1.800.542.7283

Come visit us on the iMALL at www.soundcity.com

JAZZ~BLUES





Flamingo Stéphane Grappelli and Michel Petrucciani DREYFUS JAZZ FDM 36580, 55:11 Sound: A–, Performance: A–

a

t 88 years of age, jazz violinist Stéphane Grappelli keeps going and going and going, seemingly as limber and lyrical as ever.

He became a huge star when he teamed up with guitarist Django Reinhardt in the Quintette du Hot Club de France in 1934, and their on-again/off-again collaboration lasted through the late '40s. Since

then, Grappelli's vast output has been as a leader, with stops along the way for projects with the likes of Duke Ellington, Earl Hines, and Mc-Coy Tyner. These pairings have yielded some of his best work, so it should surprise no one that this new coupling, with pianist and fellow countryman Michel Petrucciani, is such a splendid success.

Flamingo was initiated by Petrucciani: "My aim was to modernize Stéphane's music and prove that he was still young at heart. . . ." Petrucciani later admitted he didn't have to change a thing. From the first instant Grappelli and Petrucciani played to-

gether, they knew it was right. And this "French union" just had to be recorded in Paris, but of course! The two are ably assisted by the great Roy Haynes, a drummer whose light touch leaves plenty of room for the flights of fancy that ignite *Flamingo*. Rounding out the quartet is George Mraz, whose nimble bass fills out the bottom of this amalgam.

Flamingo is yet another collection of jazz standards, but these men treat them as freshly mined gems. They truly make it seem as if they're playing these tunes for the first time. Grappelli's zesty fiddling bounces off Petrucciani's understated comping on "I Got Rhythm." Then the quartet jumps off, and everybody solos, but it's Haynes who drives this baby home. Petrucciani's continuing de-

SONNY ROLLINS

Silver City: A Celebration of 25 Years on Milestone MILESTONE 2MCD 2501 Two CDs; 2:19:17 Sound: B+, Performance: A

axophone Colossus is but one of Sonny Rollins' nicknames, garnered early on as he wrestled dramatically with every song form he manipulated. His physical stance alone is enough to inspire bodybuilding. And for the past 25 years at Milestone Records, Rollins hasn't let up. His playing remains forceful, his tone as commanding as ever. The performance quality of his studio recordings has taken direct hits from critics infatuated with his live concerts. But Rollins is a man of strong convictions. Every recording will someday be seen as a sacred stone, none to be left unturned.

And what better way to get an overview of Rollins' Milestone days

than with a compilation by the man himself? This twodisc set is an excellent mixture of born-again pop tunes, hard-core



original barn-burners, and, of course, his famous variants of calypso. So spontaneous as to be overwhelming, Sonny Rollins is, literally, one of the last true improvisors. James Rozzi

sire to pare down to the essence is evident on his intro to "Misty," and when the band joins in, they're seduced by his gentle spell. The exquisite interplay on "These Foolish Things" and "Sweet Georgia Brown" will have you savoring each scrumptious note.

This is a beautiful, clean-sounding CD. Even more important, you really feel the connection between the musicians. One problem: Petrucciani's piano stretches from speaker to speaker, and his left and right hands can seem a little disjointed.

Nevertheless, Flamingo has that go-for-it, expressive feel that exemplifies what jazz is all about. You realize that these two virtuosos are not just playing with each other, but for each other.

Steve Guttenberg

Big Band

Joe Henderson VERVE 314 533 451, 60:11 Sound: A, Performance: A+

Tenor saxophonist Joe Henderson is part of jazz royalty, right up there with living legends Sonny Rollins, Benny Carter, and Ornette Coleman. His early Blue Note sessions of the '60s (as a leader and as a sideman with such notables as Horace Silver, Kenny Dorham, and Andrew Hill) are timeless gems that have found a new audience some 30 years later



through Blue Note's ambitious reissue program. Henderson's recorded output on Milestone through the '70s further represents his willingness to straddle the inside/outside aesthet-

ic, and it serves as a role model for several of the most adventurous young jazz players today. A reactivated Blue Note coaxed Henderson back into its roster during the '80s, and now Verve has been championing the tenor great throughout the '90s.

With such a profound artist as Henderson-whose luxurious and personal tone, totally distinctive phrasing, and improvisational daring are unparalleled—the question each year for executive producer Richard Seidel becomes one of context. Thus far, Henderson has had great success with a series of composer songbooks (1992's The Music of Billy Strayhorn, 1993's Musings for Miles, and 1995's The Music of Antonio Carlos Jobim), earning three Grammy Awards and winning jazz magazine polls while racking up impressive sales. The latest Verve offering places Henderson in a big band setting. And at last we get to hear some of his own classic compositions, fleshed out for 18 pieces.

With arranging assists from Bob Belden, Slide Hampton, and Michael Philip Mossman, Henderson blows new life into '60s compositions "Isotope" and "Inner Urge" and his oftcovered Latin-flavored ballad "Recordame." Henderson's own ingenious arrangement of Strayhorn's lovely "Chelsea Bridge" is a highlight of this spectacular album. Guest soloists include trumpeters Nicholas Payton and Freddie Hubbard, bassist Christian McBride, and pianist Chick Corea (who toured with Henderson in a quartet back in 1981, as captured on the excellent *Live in Montreux* on Stretch Records). But the star of this show is Joe Henderson, whose gorgeous tone, expressive approach, and irrepressible sense of swing resound with great authority in this dynamic orchestral setting.

Bill Milkowski

Radiant Warmth

Mari Boine
ANTILLES 314 533 520, 64:12
Sound: B+, Performance: B+

With a more inviting climate than ever, the musics of the world have begun to migrate Stateside in ever greater numbers, and the welcoming listener benefits. On *Radiant Warmth*, Mari Boine introduces us to her people in the northernmost reaches of Scandinavia, the Sami, and to their music, yoik. In the past, the

Sami people were too often associated solely with reindeer herding; today, they are an important ethnic group, intent on merging their ancient traditions with a more contemporary way of life. Boine's music, both reverent and eerily modern, is an important part of that merger.



By blending elements of trance ("Feather the World"), jazz ("Katrin Who Smiles"), and rock ("No More") with Sami language vocals and instrumentation,

Boine's yoik sculpts a sound that exalts and transcends tradition. Since her international breakthrough, 1989's *Gula Gula*, Boine has brought this fascinating mélange into world view.

That this woman from the Arctic North calls her recording *Radiant Warmth* is a testament to her passion for her art and her loyalty to her roots. Graced with flutes, ocarina, electric guitars, violins, and melodica—and outlined by Boine's soaring vocal chants—the record is warm and accessible. Quite different, you might say, from the contours of her homeland.

Bob Gulla

Each of these salsa compilations is animated enough to earn its title's exclamation mark. A major difference

between them is that whereas Havana Club contains Cuban tracks dated from 1993 to 1996, mostly credited to bands, Salsa Fresca's tracks, from 1987 to 1993, are from all over (Cuba, Puerto Rico, Colombia, and New York) and mostly credited to singers.

The Rhino set's sound is generally smoother and more romantic. There's plenty of piano push and swinging horn punctuation on Salsa Fresca, plus (especially in Johnny Ray's and Alex Leon's tracks) hefty barrio-gang choruses countering delicate-yet-manly lead-lothario vocals.

It's hard to tell whether the reason is primarily geographical, chronological, or its ensembles' instrumental configurations, but *Havana Club* tends toward speedier polyrhythms and more catchily complex vocal interplay. Vet-

eran virtuoso combos may wander occasionally toward Latin jazz, stirring in mountains of tropical spices. Los Van Van mathematically builds fiesta-chattered syncopation, and Irakere jams out a smoking take on "Feliz Cumpleanos."

Paulo y Su Elite raps through electronic rain and telephone sound effects, and Jose Luis Cortes' pair of contributions has him engaging in call-and-response conversations reminiscent of Bo Diddley and August Darnell. In general, the spoken tracks engage more fully than the sung ones. While rap guys dipping into salsa often come off rigid, salsa guys performing hip-hop make the hybrid

perspire.

Chuck Eddy



Salsa Fresca!

Dance Hits of the '90s

Various Artists

RHINO R2 72195, 72:56

Sound: B+, Performance: A-

Havana Club:

The Fever of Salsa Dance!

Various Artists

MILAN LATINO 35768, 69:39

Sound: B+, Performance: A-



) STORAGE+



SORICÉ SYSTEMS Include... Video, Cassette, LP, Laserdisc and Component Storage Units.

- Our A300 Model shown stores 300 CD's.
- Impeccably crafted in these Prem um Solid Hardwoods: Oak, Walnut, Teak or Cherry
- Adjustable Shelves store any combination of CD's, Videos & Cassettes - ail in One cabinet.
- Adjustable Solid Brass Bookends keep Discs & Tapes upright and in place.
- * Cabinets can be stacked, wall mounted or left free standing.
- Optional Wood or Glass Doors are available.
- Enclosed back provides dast protection.
- ❖ Compact size: 391/2"H x 231/2"W x 71/2"D Cabinet comes assemblec.

PO Box 747-22, Nutley, NJ 07110

Credit Cards, Checks and Money Orders accepted. 30 Day Money Back Guarantee and a Full One Year Warranty on all Models

For FREE Color Literature & Prices on our Full Line of Quality Products

Call: 1-800-432-8005 Fax: 1-201-667-8688

"We'll even design a piece to your exact specifications!" Our CUSTOM design department is fast and affordable. We also offer over 100 stock designs of unequaled quality.



PROTOGO Holds 1000 CDs



The Wave (D Storage



5005 Component Genter Visit your local stocking dealer an browse through our new catalog



The Audio Duster A Must Now only \$19.95

Call us today for your local dealer and a copy of our detailed Newsletter with product photos and specifications...

4147-A Transport St. • Ventura, CA 93003 805/644-2185

Fax: 805/644-0434 . E-mail: billy@billybags.com http://www.billybags.com


The Shelving Shaped By Your Needs,

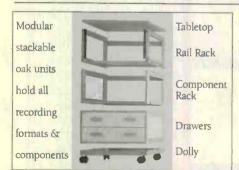
Archetype System® features modular elements that you combine and, as needs change, reconfigure. Shelves are rigid, neoprene isolators damp vibration, and solid steel threaded support posts provide infinite vertical adjustability. Options include acoustic mounting spikes, large-capacity drawer, bookends and section-bridging shelves. In solid hardwood or fiberboard. Call or fax for our free color brochure.

Salamander Designs Ltd.

800.206.5658 Fax: 860.313.0526 Visit our web site: www.mander.com







America's best disc, tape and component storage system


Free mail-order brochure

Per Madsen Design (415) 822-4883 P.O. Box 882464, San Francisco, CA 94188



STORADISC™- See why CD Review picked our Library Series as their "top choice". Fine-furniture quality in a variety of finishes and sizes. Call or write DAVIDSON-WHITEHALL 555 Whitehall Street, Atlanta, GA 30303, 1-800-848-9811





PATENTS PENDING . STARTING @ \$249.00

Credit cards, checks, and money orders accepted. For orders or a free color brochure, call 1-708-331-7355 or fax 1-708-331-2781

> **GEO-TEC DESIGNS** P.O. Box 1402 South Holland, IL 60473

CALIFORNIA

OUR 25 YEARS OF EXPERIENCE DESIGNING QUALITY AUDIO/VIDEO SYSTEMS WILL PROVIDE YOU WITH THE BEST EXPERIENCE IN YOUR OWN HOME.

OFFERING YOU THE BEST VALUE ON OVER 40 QUALITY LINES INCLUDING:

Adcom, Angstrom, Apogee, Atlantic Technology, Audible Illusions, Audiolab, Audioprism, AudioQuest, AudioTruth, Definitive Technology, Denon, Grado, Hitachi, Lexicon, Lovan, Mc Cormack, NAD, NEAR, Paradigm, Parasound, Pioneer, Power Wedge, Rotel, Runco, Stax, Sumiko, Sunfire, Theta, Totem, Toshiba, VAC, Velodyne, XLO, and more!!



(310) 370-8575

1310 Kingsdale Ave. Redondo Beach, Ca. 90278

Tue-Fri 11 am - 7 pm Sat 11 am - 6 pm

CALIFORNIA

system

Call us today and let us make your dreams a total reality!



310 517-1700 310 517-1732 fax

18214 Dalton Avenue, Dept A Gardena, CA 90248 email: rav2000@aol.com

Certified installations (CEDIA, THX) State contractor's license #725552



YOUR LISTENING EXPERIENCE

ILLINOIS

FOR YOUR FREE CATALOG CALL 1 . 8 00 AUDIO-HI (1-800-283-4644)

3021 SANGAMON AVE

MAINE

ILLINOIS

Elac

Encore

Ensemble

Gold Aero

G&D Transforms

Golden String

Golden Tube

SERVING THE CHICAGOLAND AUDIOPHILE

Alon Apogee Audlo Alchemy Audio Electronics Audio Magle Audio Prism

Audlo Note Audioquest Audiovector Bedinl

Block Diamond Rocing Camelot Cary

CEC Chesku Chiro Classic Records Cleor Audio Densen

Discoveru Duntech

TRADE INS WELCOME

Gradient Grado Hooker furniture Infinity Compositions Jolida Joule Electro Kusma lightspeed Lovan Magnum Marigo McCormack Melos Merlin

Mesa Baron Montona Speakers Muse

PS Audio Roomtunes

Sennheiser Sheffield Shure

Solid Steel Sonic Integrity Soto

Usle, IL 60532

Spectron Sunfire Sumphonic Line Synergistic Research TÀD Torget TDL Timbre Toshiba Townshend

Unity Audio Ultrasystems Unison Vampire van den Hul

Von Schweikert Spkrs VPI VTL Whorfedale Wilson Benesch Woodside

Phone: (630) 663-1298 Fax: (630) 663-1198

HOLM AUDIO HOME OF THE BEST Audio - Video - Products

Mobile fidelitu Monitor Audio

NAD Nordost flatline Pink Triangle Pope Music

Runco Solamonder Designs

Signature Audio

Sonoron Cobles 450 Ogden Avenue

Your world class resource for audio and home theater systems.

Acurus ... ADA... Aragon ... Audio Research . Bryston... B&K... Citation... Creek ... Grado ... JM Labs ... Jolida ... Magneplaner ... Magnum Dynalab ... Mark Levinson ... MBL... Meridian... Meadowlark... M&K... NAD... NEAR... Parasound... Proceed... PSB ... Revolver ... Rotel ... SME ... Sota ... Stewart . Sumiko ... Symdex ... Transparent Audio ... Vidikron... and much, much More!

Hi Fi Exchange

Foreside Mall – Route 1 Falmouth, ME 04105

(800) 244-2326

Home of LX Smith signature theaters.

NEW YORK

The Best Values In Hi End Hi-Fi. audio studio

MASSACHUSETTS

Ask About Our 1-Year/100% Trade Up Policy!

Authorized sales and service for: Audible Illusions, Audioquest, B&K, Beyerdynamic, Counterpoint, Dual, Klyne, Maplenoll, Marantz, Mirage, Mission, Monster Cable, Morel, NAD, Nakamichi, Oideion Products, Ortofon, Project, Proton, QUAD, Renaissance Audio, Revox, Sennheiser, SME, Shure, Stax, Straight Wire, Sumiko, Thorens,

414 Harvard St., Brookline, MA 02146 (617) 277-0111 FAX (617) 277-2415

Velodyne, VPI, and many more.

INTERNATIONAL BUSINESS ACCEPTED

NEW YORK

FACTORY AUTHORIZED DE ALERS

ADS • ALPINE • ATLANTIC TECH BOSE • CARVER • DENON • INFINITY KENWOOD • NAKAMICHI ONKYO . SONANCE . SONY ES VELODYNE • YAMAHA' and many we can't print

CAR STEREO

The Sound Approach 6067 Jericho Tpke., Commack, NY 11725

800-368-2

FULL FACTORY WARRANTY

HIGH-END AUDIO... MADE EASIER

Serving the serious music lover since 1985, we have realized that High-End Audio has become a confusing term. Random matching of quality components, will not assure you of a system that can reproduce music. A call or visit to Audio Outlet will. We specialize in products that offer exceptional performance and value.

Give us a call, lets talk music. If you just want to know what we sell, call us and ask, or order a copy of our 96 page catalog. It's only \$4.00.





THE AUDIO OUTLE

S. Moger Ave., Mt. Kisco, NY 10549

914-666-0550 • FAX 914-666-0544

spectacular show rooms in our new, state-of-the-art facility!

HIGH-END AUDIO - VIDEO - HOME THEATER

1100 Easton Road Willow Grove, PA 19090

215-659-8815

Acurus • Anthem • Aragon • Audio Alchemy • Audio Research • B&K • Cal Audio Labs • Dunlavy Audio Labs • Dynaudio • Faroudja • Forté • Grado • Krell • Lexicon • Magnum Dynalab • Mark Levinson • Mirage • Niles Audio • Onkyo • Pioneer Elite • ProAc • Proceed • Sonic Frontiers • Sony • StraightWire • Sumiko • Tara Labs • Threshold • Tice Audio •

Transparent Cable • VPI • Vidikron • Wilson Audio •

AND MANY MORE!

VIRGINIA

THE BEST IN HOME GROWN

With over 20 years of experience in hi-end audio equipment, we proudly inventory the following products:

- Nuad
- Accuphase
- ◆ 0CM
- Magnum
- Cardas
- EDDS

- Sonic Frontiers

- Spendor
- Coda
- Kimber
- ◆ REK
- Acrotec
- Tara Labs
- Von Schweikert • Alon
 - ◆ [rppk

We have a huge assortment of accessories and many more brands to choose from. We also offer a large inventory of used equipment.

Call For Information Toll Free: 1.800.752.4018



616 Plaza, Suite 5, Moneta, VA, 24121 Or Order On Line At:

http://www.hififarm.com

PENNSYLVANIA

WEDELIVER

SPEAKERS & SUBS

AUDIO COMPONENTS



VIDEO

Home Theater Packages




We carry too many products to list. Stop in our showroom at 6533 Roosevelt Blvd. Philadelphia, PA 19049 MON-SAT 10-9 SUN 12-5

or call us for door to door delivery

800-226-6784

http://www.videoplus.audio.com/~VPA email: info@videoplusaudio.com

VERMONT



WISCONSIN

Authorized Dealer For:

- ADCOM
- ALTEC LANSING
- ATLANTIC TECHNOLOGY
- AUDIOCONTROL
- CARVER
- CELESTION
- CLARION
- CWD **GRADO**
- HARMAN KARDON
- JAMO KEF
- · KICKER · LEXICON · MONSTER CABLE
- MTX • NAD
- NAKAMICHI · NILES AUDIO
- · NITTY GRITTY OMNIMOUNT
- · ONKYO PANAMAX
- POLK AUDIO
- · PROAC
- · RECOTON • ROCKFORD FOSGATE · SANUS SYSTEMS

· PSB

- · SONY DSS
- · SONY ES · SONY VIDEO
- . SOUND ANCHORS · SOUNDSTREAM
- · STAX • TARGET
- THORENS

2808 Cahill Road, P.O. Box 224 Marinette, WI 54143 • (715) 735-9002

0-826-0520

TEXAS

AUDIO BY

MAKE US AN OFFER... J WE DELIVER!

Acurus Angstrom Aragon Arcam **AudioQuest** Bryston CAL Audio Citation

Enlightened Audio Denon

Melos Jolida

Mirage Niles Onkyo Parasound Quicksilver Rega Ruark SharpVision

Snell Sonic Frontiers Stand Design

Threshold

FACTORY AUTHORIZED

CALL FOR LINES NOT LISTED

(512) 458-1667

911 W. Anderson Ln. #116 Austin, TX 78757

WISCONSIN

ACHITECTURAL AUDIO FIELD RECORDERS DAT DSS. MINIDISC SONY DST WORLD BAND RADIO CUSTOM INSTALLATION PRO WALKMAN HOME THEATER CARLES 'ATLANTIC TECHNOLOGY NILES AUDIO BANG & OLUFSEN ONKYO CARVER POLK AUDIO CELESTION. * PSB ENERGY " PROAC GRADO * SANUS * HARMAN KARDON SONY DSS * JVC SONYES * KEF SONY VIDEO LEXICON SENNHEISER MONSTER CABLE * TARGET ' THORENS 1-800-906 HI

DEALERS...

The best place to be seen is where people are looking. And each month, both enthusiasts & dealers read AUDIO for information

The AUDIO Dealer Showcase is an ideal forum to reach interested audio/video enthusiasts who are active buyers themselves, and who advise others on stereo and video purchases.

The Dealer Showcase is an exclusive section designed to showcase your advertising in AUDIO.

To place your ads, or for further information call Toll Free:

1-800-445-6066

(9am to 5pm est)

FAX 212-767-5624

PLEASE NOTE: It is impossible for us to verify all of the claims of advertisers, including product availability and existence of warranties. To confirm that an advertiser is authorized to sell a product, we suggest you contact the manufacturer directly. Please review our Tips for Mail Order Purchasers in this section.

AUTHORIZED

AUDIOPHILE & SCHOLAR

UNIVERSITY AUDIO SHOP, MADISON, WI AUDIO RESEARCH, KRELL, Linn, YBA, Aragon, Acurus, B&K, MARTIN LOGAN, VANDERSTEEN, NHT, PARA-DIGM, Spica, Hales, Totem, Von Schweikert, Ariel, Creek, EAD, Micromega, CAL, Golden Tube, Tara, Lexicon. (608)

AUDIO VIDEO SPECIALTIES. Authorized dealer for AMC Arcam · Audio Magic · Conrad-Johnson · Dynaudio · Flac · Grado · Jamo · Janis · Panamax · Platinum · Proton Audio · Sanus · Sonographe · PH: (414) 963-9928. 3801 N. Oakland Ave., Shorewood, WI 53211.

STEREO WORLD IS YOUR DIS-COUNT SOUND SOURCE SUPER DEALS ON: SONY. PYLE, DENON, ADS, CLARION, JVC, HIFONICS, POLK, BLAUPUNKT, PIONEER, SCOSCHE EFX, ORION, AUTO-TEK, CERWIN-VEGA, KITS, BASSBOXES AND MUCH MORE! CALL OR WRITE FOR FREE SALES FLYER. FREE UPS! OUR 8TH YEAR. VISA/MC; COD. P.O. BOX 596, MONROE, NY 10950. (914) 782-6044

FOR SALE

HIFI EXCHANGE. Large selection of quality USED highend components at huge discounts. We buy, sell & trade. Call for inventory list. (718) 423-0400 or visit our showrooms at 251-11 Northern Blvd, Little Neck, NY 11363.

ABARGAIN: STAX SIGN/LAMBDA \$1,350; OMEGA/ SRMT1 \$2,900; PRO/LAMBDA (#1) \$399; IONOVA CRYS-TALL \$200; NOVA/T1S \$1,395; ALL UNUSED (212)

MUSICAL CONCEPTS SIGNATURE

Signatures have arrived! New mods with HyperFast diodes, BlackGate caps and more. Signature updates for all previous mods-now! Adcom, Audio Alchemy, B&K, Dyna(tubes, tool) and Hafler mods! PA-2 frontend board for Hafler amps! Signature CD is ready! Enigma, Epoch CD players and CDT-4 Transport \$795-Highly-rated by *The Audio Adventure*. Marantz, Rotel, Pioneer CD mods. Musical Concepts, 5749 Westwood Dr., St. Charles, MO 63304. (314) 447-0040.

AUDIO CONNECTION NEW JERSEY'S BEST SELECTION

BEST SOUND AT THE SHOW FOR LESS THAN \$50,000! • Wadi

- Vandersteen * B and W
- * Rotel
- Sonic Frontiers
- · Proac · Audible Illusions
- Epos Metaphor
 - Quicksliver
 - No mailorder

- Arcam · Audio Alchemy

• Cary

615 Bloomfield Avenue, Verona, New Jersey 07044 Phone: (201) 239-1799 • Fax: (201) 239-1725

AFFORDABLE JITTER-FREE SOUND! Our Basic Player (\$549) and the Reference One transport (\$649) have made BOUND FOR SOUND'S Components of Merit List. Jitter reducing updates and kits also available. Dealer inquiries welcome. G&D TRANSFORMS, (602) 650-1155. E-mail

STEVE'S CONSIGNMENT

SHOP HI FI FARM AND STEVE'S AUDIO ADVICE NOW OFFERS CONSIGNMENT OPPORTUNITIES FOR THE USED AUDIO MARKET. TOP DOLLAR OFFERED. CALL FOR INFORMATION. NEW EQUIPMENT ALSO. CALL 1-800-752-4018

FREE SHIPPING! PLUS:

FRIENDLY ADVICE! MIRAGE, PS. KEF, PARA-SOUND, KINERGETICS, NAD, AUDIOQUEST, CARV-ER, KIMBER, STRAIGHTWIRE, MORE! READ BROTHERS, 593 KING, CHARLESTON, SC 29403. (803) 723-7276.

TIPS FOR MAIL ORDER **PURCHASERS**

It is impossible for us to verify all of the claims of advertisers, including product availability and existence of warranties. Therefore, the following information is provided for your protection.

- 1. Confirm price and merchandise information with the seller, including brand, model, color or finish, accessories and rebates included in the
- 2. Understand the seller's return and refund-policy, including the allowable return period, who pays the postage for returned merchandise, and whether there is any "restocking" charge.
- 3. Understand the product's warranty. Is there a manufacturer's warranty. and if so, is it from a U.S. or foreign manufacturer? Note that many manufacturers assert that, even if the product comes with a U.S. manufacturers warranty card, if you purchase from an unauthorized dealer, you are not covered by the manufacturer's warranty. If in doubt, contact the manufacturer directly. In addition to, or instead of, the manufacturer's warranty, the seller may offer its own warranty. In either case, what is covered by warranty, how long is the warranty period, where will the product be serviced, what do you have to do, and will the product be repaired or replaced? You may want to receive a copy of the written warranty before placing your order.

4. Keep a copy of all transactions, including cancelled checks, receipts and correspondance. For phone orders, make a note of the order including merchandise ordered, price, order date, expected delivery date and

salesperson's name.

5. If the merchandise is not shipped within the promised time or if no time was promised, 30 days of receipt of the order, you generally have the right to cancel the order and get a refund.

6. Merchandise substitution without your express prior consent is not allowed.

7. If you have a problem with your order or the merchandise, write a letter to the seller with all the pertinent information and keep a copy

8. If you are unable to obtain satisfaction from the seller, contact the consumer protection agency in the seller's state or your local Post Office.

If, after following the above guidelines, you experience a problem with a mail order advertiser that you are unable to resolve, please let us know. WRITE to Susan Ross, Special Marketing, 45th floor, Hachette Filipacchi Magazines, 1633 Broadway, NY, NY 10019. Be sure to include copies of all correspondence.

FOR SALE

FOR TWENTY-FIVE YEARS WE HAVE BEEN THE SOURCE FOR ALL OF YOUR BLANK AUDIO/VIDEO TAPES AND ACCESSORIES, EVEN REEL-TO-REEL TAPES FOR STUDIOS, AT DISCOUNTED PRICES, CATA-LOG AVAILABLE. SOUND INVESTMENT CORPORATION, 3586 PIERCE DRIVE, CHAMBLEE, GA 30341. (800) 659-TAPE (8273), IN GA (770) 458-1679. FAX: (770) 458-0276.

Buy-Sell-Trade

Clean, Tested, Guaranteed High End & Vintage Audio **Since 1979**

Featuring products from: Accuphase, Accurus, AR, Adcom, Air Tight, Altec, Apogee, Aragon, Audio Alchemy, Audio Control, AudioQuest, Audio Research, B&K, B&W, CAL, Cardas, Cary, Classe. conrad-johnson, Counterpoint, Crown, dbx, Dahlquist, Denon, Dunlavy, Duntech, Dynaco, Farichild, Fisher, Golden Tube, HK, Hafler, Heath, Infinity, JBL Jensen, Joseph Audio, KEF, Klipsch, Krell, Levinson, Lexicon, Magnepan, Magnum-Dynalab, Marantz. Martin-Logan, McIntosh, Perreaux, Phase Linear, PS Audio, Proac, Proceed, Quad, Rotel, Rowland, Sequerra, Spectral, SOTA, Soundcraftsman, Sound-Lab. Stax; Sunfire, Tandberg, Tannoy, Theta, Thiel, VAC, VTL, VPI, Vandersteen, Velodyne, Wadia, Western-Electric, Wilson & many more.

AUDIO CLASSICS

FREE condensed catalog! 8AM-5PM ET M-F

607-865-7200

Fax: 607-865-7222

www.audioclassics.com

34 Gardiner Place, Post Office Box 176AAA, Walton, NY 13856

LOWEST DISCOUNT PRICES! ADCOM, ARAGON, B&K, B&O, B&W, BRYSTON, CARVER, CELESTION, CITATION, CLASSE, DEFINITIVE, DENON, DYNAUDIO, H/K, KEF, LUXMAN, MIRAGE, NAKAMICHI, NHT, ONKYO, POLK, SUNFIRE, THIEL, VELODYNE, WADIA, WILSON, AND 38 MORE. INCORPORATED 1964

NORCROSS, INC. (770) 772-7700

HOME THEATER SPECIALISTS!!! 70 premier brands. Alon, Angstrom & Carver to HK/Citation & VMPS. 30 subwoofers!!! Honest Advice. TECH ELECTRONICS (352) 376-8080.

AUDIO BY VAN ALSTINE ΩMEGA III active feedback amplifiers, full function buffered preamplifiers, basic lineheadphone preamplifiers, phase inverters, and parallel processing DACs provide stunning clarity and musicality with economical prices, rugged engineering, and long-term durability! New ultratransparent BIRO LOUDSPEAKERS give \$6000 performance for under \$1600. FET-VALVE hybrid tube DACs, amplifiers, and preamplifiers achieve ultimate faithfulness to the spirit of the music. Active feedback circuits for DYNACO and HAFLER amplifiers set new standards for transparency, dynamic range, and liquidity. Recycle your PAS, PAT-4, PAT-5, and ST-70 with AVA circuits (kit of wired) from \$199 including new cards and precision controls. Free illustrated catalog with reviews. Audio by Van Alstine, 2202 River Hills Drive, Burnsville, MN 55337. (612) 890-3517. Fax: (612) 894-3675, E-mail: avahifi@aol.com

FOR SALE

BUY DIRECT FROM JAPAN AND SAVE \$\$\$! SUPPLIERS OF JAPANESE FAMOUS BRANDED ELECTRONICS. WORLD-WIDE SHIPPING AVAILABLE. RAMSONS CORPO-RATION (JAPAN) LTD. TELEPHONE: 6-271-6185; FAX: 6-271-6183. E-MAIL: ramsons@sun-inet.or.jp

WHOLESALE CONNECTION TO ORDER CALL 1-800-226-2800 http://www.wholesaleconnection.com

| | 11 | VC | 1 |
|-------------------------------------|-------------------------|--|---|
| RX518 | .Call | RX718Call RX818Call | ı |
| SAEX500 SAEX700 | .Call | SAEX900Call SATHX50Call | ١ |
| | KENV | VOOD | ı |
| KRV6080 . KRV7080 . KRV8080 . | .Call .Call .Call | KRV9080 Call KRV990D Call KRX1000 Call | ١ |
| | PION | NEER | ı |
| VSX455 VSX505S VSX604S | Call Call .Call | VSXD704S .Call VSXD903S .Call VSXD3SCall | ١ |
| HAS | MON | KARDON | ı |
| AVR20 | .Call | AVR80Call | ١ |
| | ON | AVR80Call FL8300Call FL8450Call | I |
| TXSV525 TSXV727 | Call Call | DXC220Call DXC320Call THER BRANDS | ١ |
| CALL | OH OI | HEH BRANDS | ı |
| | 70 P | layers VC | 1 |
| XLF152 | .Call | XLM218Call XLM418Call | ١ |
| SLPD887 SLPD1010 | .Call | SLMC400Call SLMC50Call | I |
| | KENV | MOOD | ı |
| DPR4080 . DPR5080 . DPR6080 . | .Call .Call | DPJ1070Call DPJ2070Call | ۱ |
| | PION | VEER | ı |
| PDF605 | .Çall | PDF905Call PDF1005 . Call | ı |
| CALLF | OR OT | HER BRANDS | ı |
| | ape | Decks | ı |
| _ | J١ | VC. | 1 |
| TDW218 TDW318 | | TDW718 Call TDV662 Call | I |
| RSTR252 RSTR373 | .Cail | RSTR575Call | I |
| KXW4080 . | .Call | KXW6080Call | I |
| | Call | NEER CTW704RS Call KYO | I |
| CALL F | .Call OR OT | TARW505 Call | ١ |
| Portable | & Hon | corder ne | ı |
| Portable | & Hon | | - |
| DVC | • No | w Available | 1 |
| DSS - | All Bra | ands Available | ı |
| | | order | ı |
| | J١ | VČ | ı |
| GRAX810 GRAX910 | .Call | GRAX1010 .Call GRVD1Call | |

PANASONIC Call | PVD506

SHARP Call VLE49

KENWOOD

Call DPC861

PANASONIC

PVD406

D242CK

DPC662

CANON

Receivers

| S | alecon | nec | ction.c | om |
|----|----------|-------|---------------|-------|
| Ī | Ho | me \$ | peakers | |
| | | ВС | SE | |
| 1 | | Call | 901 | |
| 1 | | | 701 | |
| 1 | | | 501 | |
| 1 | | | 301 | |
| 1 | 100BK | | 151BK | Call |
| -1 | | | NITY | |
| 1 | | | SM65 | |
| 1 | | | SM85 SM105 | |
| 1 | | | SM105 | |
| 1 | RS2000.5 | | SM155 | |
| 1 | RSVIDEO | | VIDEO1 | |
| 1 | HOVIDEO | | I.C. | Oali |
| 1 | ADATTO | | V802 | Call |
| - | V52si | | | .Call |
| ١ | V52clr | | | Call |
| 1 | Pow | ered | Subwoof | er |
| 1 | INFINITY | | ВИ1 | Call |
| 1 | INFINITY | | BU2 | |

| Powere | a Subwooter |
|-----------|-------------|
| INFINITY | .BU1 Call |
| INFINITY | BU2 Call |
| MTX | |
| KENWOOD . | SW200Call |
| KENWOOD . | |
| B.I.C | |
| B.I.C | |
| AIWA | TSW5Call |
| AIWA | TSW9 Call |
| Mini | Systems |
| | ΔΙΨΔ |

| Milli Systems | | | | | | |
|---------------|-------|----------|-------|--|--|--|
| - | AIWA | | | | | |
| NSXV8000 | .Call | NSXAV800 | .Call | | | |
| NSXV9000 | .Call | NSXAV900 | .Call | | | |
| PIONE | R | PANASO | NIC | | | |
| CCS205 | .Call | SCCH64 | .Call | | | |
| CCS305 | .Call | SCCH94 | .Call | | | |
| JVC | | | | | | |
| UXC30 | .Call | MXD7T | .Call | | | |
| MXD47 | .Call | MXD8T | .Call | | | |
| | Cars | tores | | | | |

| JVC | | | | | |
|----------------|----------------|--|--|--|--|
| KSRT404 Call | KDGS711Call | | | | |
| | KDGS911Call | | | | |
| KDMK78RF .Call | KDMK79RF .Call | | | | |
| PION | NEER | | | | |
| KEHP404 Call | DEH53Call | | | | |
| KEHP505 Call | DEHP625Call | | | | |
| KEHP606Call | DEHP725Call | | | | |
| KEHP808 Call | DEHP825Call | | | | |
| DEH49 Call | DEXP88Call | | | | |
| DEH59Call | CDXFM67Call | | | | |
| | CDXFM128 .Call | | | | |
| KENWOOD | | | | | |
| KRC302 Call | KDC5005 Call | | | | |
| KRC502Call | KDC6005 Call | | | | |
| KRC702Call | KDC7005 Call | | | | |
| KRC802Call | KDC8005 Call | | | | |
| KRC902Call | KDCPS905 ,Call | | | | |
| KDCC604Call | KDCC803Call | | | | |

| Rac | lar D | etectors |
|--------------------------|-------|---------------------|
| 840i 850sti 855sti | .Call | EL 945: |
| | WHIS | TLER 1490SWHCall |
| LRD6199 LRD6399 | | DEN LRD6499 Call |
| FHD0399 | Call | |

| Tel | ephones |
|------------|---------------------------------|
| | SONY |
| SPPQ120Ca | SPPD900 .Call SPPID910 .Call |
| SPPQ25Ca | III SPPID910Call |
| PA | VASONIC |
| KXT9500 Ca | KXT9550Call |
| KXT9520 Ca | KXTC930 Call |
| Las | er Discs |
| PI | ONEER |

S241C ...Call SLSW202 ...Call SLSW404 ...Call CALL FOR OTHER BRANDS .Call CLDD704 ..Call Call for Brands & Mod lels Not Listed 24 HR. FAX (718) 997-6652 P.O.'s Welcome WHOLESALE CONNECTION 63-48 108th St., Forest Hills, NY 11375

.Cali

Call

SONY

High-end audio components. All brands available. The lowest prices. Friendly service and advice. Call today. AUDIO AMERICA (Virginia). 1-540-745-2223.

ONKYO, PIONEER ELITE, many more! Call for our list of Demo's and Trade-ins. CHAMPAGNE AUDIO: (217) 355-8828.

FOR SALE

AUDIO CABLES & MORE



DON'T PAY EXORBITANT PRICES ! FOR TOP QUALITY!

We have equaled the high-priced brands. Sonic equivalents at a fraction of their cost. We demystify wire technology. Ask for literature.

AND MORE! DACS, Anti-Jitter Units, CD Players/Transports, Speaker Stands, Speakers, Home Theater, Prologic, Accessories-& MORE. Call 800-321-2108 24hrs./day for free catalog

LATINTERNATIONAL

Dept. A 317 Provincetown Road Cherry Hill. NJ 08034



THE BEST AUDID & VIDEO EQUIPMENT FROM ALL MAJOR MANUFACTURERS DENON . NAKAMICHI . ONKYO SONY ES . YAMAHA . BOSE . KLIPSCH B+W . VELODYNE . AND MORE!

SPECIALISTS IN HOME THEATRE SYSTEMS & HIGH-END AUDIO

CALL NOW (212) 229-162

145 West 24th Street, New York, NY 10011 All Major Credit Cards Accepted

SAVE 40% ON HIGH-END home speakers, subwoofers, amplifiers. FREE CAT-ALOG, 3021 Sangamon Avenue, Springfield, IL 62702. 1-800-283-4644.

DJ & Nightclub

Sound, Lighting & Video CATALOG

FREE 88-Page Catalog with a huge selection of name brand professional gear for DJ's, Clubs & Musicians all at discount prices!

Call Today 800-672-4268

Mail Order Center: 11711 Monarch St., Garden Grove, CA 92841 Retail Super Store: Music To The Max 14200 Beach Blvd., Westminster, CA 92683 (714) 379-1994



PRO SOUND

STAGE LIGHTING™

LOUDSPEAKERS

LOUDSPEAKER COMPONENT - KITS. Audio Concepts, Dynaudio, Eclipse, Eton, LPG, Vifa, more! Crossover parts, design books & repairs. "MENISCUS". 2575 28th St., S.W.. Dept. A., Wyoming, MI 49509. (616) 534-9121. men-

SOLEN

EUROPEAN SPEAKER DRIVER UNITS CATALOG

AIRBORNE

LA PASSION DU HAUT-PARLEUR

NAUDIO





Scan·speak

seas



SOLEN CROSSOVER COMPONENTS CATALOG

HEPTA-LITZ INDUCTORS PERFECT LAY HEXAGONAL WINDING

STANDARD INDUCTORS PERFECT LAY HEXAGONAL WINDING

FAST CAPACITORS METALLIZED POLYPROPYLENE

SOLEN CROSSOVER & SPEAKER PARTS



SOLEN INC.

4470 Ave. Thibault St-Hubert, QC J3Y 7T9 Canada

Tél.: 514-656-2759 Fax: 514-443-4949

E-mail: solen@quebec.net WWW: http://www.quebec.net/solen/

Catalog US\$8.00 Refundable

LOUDSPEAKERS

CUSTOM ACTIVE ELECTRONIC CROSSOVERS, 6 to 36 dB/Oct. Also Snell, Magnepan versions. DB SYSTEMS, POB 460, RINDGE. NH 03461. (603) 899-5121.



ROTTEN FOAM?

Simply Speakers - Factory Authorized Service - All Brands JBL, Bose, Advent, EPI, CV, AR, Infinity & More!

Worldwide Service - Reconing &

Refoaming. Huge selection of D.I.Y. Foam Kits - We Ship Dally ! Foam Rot Preventative Kits.

CALL TOLL FREE TODAY ! V

1-800-767-4041 = SIMPLY SPEAKERS. MC/VISA/NOVUS/ AMEX. 11203 49TH STREET N., CLEARWATER, FL 34622. E-MAIL: Simplyspkr@AOL.COM. D.I.Y. KITS IN-CLUDE: ILLUSTRATED INSTRUCTIONS, ADHESIVE & TECHNICAL SUPPORT, BEST PRICES / SERVICE / WARRANTY-GUARANTEED!!

B-I-C- HOME THEATER OUT-STANDING PRODUCTS, GREAT VALUES. CALL FOR MORE INFO + LIT. PKG. 1-800-359-0366 - SPEAKER-WORLD

LOUDSPEAKER CABINETS Large selection of excellent quality loudspeaker cabinets for custom builders and dealers. Grenier Cabinets, 189 Jennings Road, Horseheads, N.Y. 14845 (607)594-3838



Speaker Repair & Replacement Parts Nationwide Service Since 1979

1-800-NEW-FOAM = 1-800-639-3626 NA-TIONWIDE SPEAKER REPAIR, PARTS, AND ACCESSORIES. Call us with your speaker problems. VISA/MC/AMEX/DISC. EMAIL NEWFOAM@msn.com



Service, upgrades, trades and new speakers. Factory direct from Ohm Acoustics, 241 Taaffe Place, Brooklyn, NY 11205 (718) 783-1555; FAX (718) 857-2472; email OhmSpeaker@AOL.com



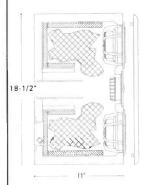


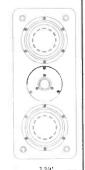
\$499.95 FOR PR. OF JBL

4312CBK STUDIO MONITOR SPKRS! BRAND NEW! USED BY 70% OF ALL RECORDING STUDIOS FOR MIX ING & EVALUATION. 3-WAY WITH 12" WOOFER. 5" MID-RANGE & DOME TWEETER, 100 WATT CAPACITY, MFC LIST \$950/\$1380 WALNUT, JBL PARAGONS \$19.995 HARTSFIELD 085s \$6,999(REPRO)-\$20,000(ORIG)/PR OLYMPUS S8-R\$4,999/PR-L200 \$1.999/PR. 300B AMPLI-FIER KITS \$999! SHIPPED WORLDWIDE. VISA/MC. HAL COX SINCE 1947 (415) 388-5711 FAX: (415) 388-3359 164 TAMALPAIS AVENUE, MILL VALLEY, CA 94941. SAN

GEMINI

DYNAUDIO and MADISOUND introduce a new standard for Loudspeaker Systems. The Gemini has the sound quality of an electrostatic loudspeaker, but has the power handling capability and smaller size available in a dynamic loudspeaker.





Woofer: Dynaudio Esotec 15W75, 3 inch voice coil on a cast frame 5 inch woofer - exceptional power capability and bass clarity.

Tweeter: Dynaudio Esotec D-260 Soft dome with transmission line chambering - smooth clean output even at transients of 1 kilowatt.

Crossover: 6dB — Phase and impedance compensated, Polypropylene capacitors in series circuits give new meaning to transparency in sound reproduction.



Cabinet: MDF up to 1 inch thick! Oak veneers, with grill and clear or black satin finish.

Kit: All parts for home assembly in one evening - If you don't love them, we'll but them back!

Price: Special kit price: \$998 per pair, kits complete with cabinets. GEMINI speakers would be an exceptional value at three times this price.

Note: Minimum impedance 3Ω .



LOUDSPEAKERS

REPAIR FOAM ROT YOURSELF!

- Save S\$\$ with original kit!
 Kits to fit any speaker—Advent, AR, JBL.
- Nils to fit any speaker—Advent, An. 3 Bose, Infinity, EV, etc.
 Surrounds, adhesive & Instructions
 MC/VISA/Discover—no CODs
 Call with make & model for best price
 Phone 24 hrs. 704-697-9001

- or Toll Free 800-747-3692



TRUE SUBWOOFER

With phenomenal true deep bass extending below 20Hz with low distortion at a very affordable price. The HRSW12V will extend the bass of your stereo or video system for that

'air shaking all

around you

effect.



HSU Research HRSW12V

Here's what experts are saying about the HRSW12V:

the Hsu has to be considered an outstanding bargain.*

Robert Deutsch, Stereophile Guide to Home Theater

Vol. 1 No. 2, 1995

"Prodigious bass that shakes the walls"... one heck of a thunder buster.

John E. Johnson, Jr., Secrets of Home Theatre and High Fidelity, May 1995

this woofer achieves a combination of extremely quick speed and gut massaging bass impact that I have seldom experienced from any subwoofer."

Peter Mitchell, Stereophile Vol. 18 No. 1, January 1995

has developed an enviable reputation in its few short years of existence

Thomas J. Norton, Stereophile Guide to Home Theater Vol 1 No. 1, 1995 "Hsu's HRSW12V is a wonderful subwoofer. It's good

nothing less than superlatives, especially given its price for Nousaine, Sound & Image, February March 1995

"The HRSW12V is one of the most potent subwoofers we have used. Sonically, it is all one could wish for, and the price is right." Julian Hirsch, Stereo Review, December 1994

"...all of the non-boomy, stomach-massaging bass energy was coming from a single 12-inch powered subwooler..."

Peter Mitchell, Stereophile Vol. 17 No. 4, April 1994

delivered enough punch to shake the sturdiest shelf..." Brent Butterworth, Video Magazine, April 1994

Send for full details on the 12V and the new 10V.



HSU RESEARCH

14946 Shoemaker Ave. Unit L Santa Fe Springs, CA 90670 1-800-554-0150 (Voice) 1-310-404-3848 (Voice/Fax)

Sold factory direct with a 30 day trial - money back guarantee. 5 year manufacturer's defect warranty.

AUDIOPHILE RECORDS

The #1 source for audiophile LP's & CD's

nalogue Productions, Mobile Fidelity, Reference, Chesky HDCD's, [RCA LSC, Mercury, EMI & Decca originals &

CATALOG \$5 USA, \$10 elsewhere refunded with order. **ACOUSTIC.SOUNDS**

1-800-716-3553

RECORDS

NEEDLES/CARTRIDGES & Belts--Expert Consultations, All Major Brands. One of Largest Stocks in Country including Old/Obsolete Models. NEEDLE EXPRESS. 1-800-982-2620.

LV/CD/RECORD COLLECTOR'S SUPPLIES. Jewel boxes, jackets, sleeves, etc. CABCO-641, BOX 8212, COLUMBUS, OH 43201. (614) 267-8468. JProto 1@AOI.com

HALF MILE VINYL. Large Inventory Quality Preowned LP's cleaned and graded. Send SASE for catalog to Box 98, East Wareham, MA 02538. Call 508-295-2508.

WANTED TO BUY

WANTED: OLD, NEW, USED-MCINTOSH, ALTEC, JBL, MARANTZ, TANNOY, ELECTRO-VOICE, JENSEN, DYNA, FAIRCHILD, FISHER, LINN, LEVINSON, CELLO, KLYNE, SME THORENS, EMT, ORTOFON, TONEARMS, TUBES, WESTERN ELECTRIC, ETC. (713) 728-4343, MAURY CORB. FAX: (713) 723-1301

WANTED: TUBE HI FI, CORNER/HORN SPEAKERS! Altec, Jensen, Marantz, Leak, Quad, McIntosh, Western Flectric, EV, JBL, Tannoy ETC. Sonny (405)737-3312. Fax 3355.

CASH for USED AUDIO & VIDEO EQUIP. BUYING and SELLING by PHONE. CALL for HIGHEST QUOTE. (215) 886-1650 Since 1984. The Stereo Trading Outlet, 320 Old York Road, Jenkintown, PA 19046

MARANTZ & ALL VINTAGE EQUIPMENT, HIGH-END, No. one pays MORE, working or not! N.Y.S.I. (718) 377-7282, 2-6pm, WEFKDAYS

DAVID YO, always paying top for: Tube Marantz, McIntosh, Leak, Quad, Western Electric. Vintage speakers by Western Electric, Tannoy, JBL, Altec, Jensen, EV. Thorens TD-124, Garrand 301. PO Box 80371, San Marino, CA 91118-8371, Telephone: (818) 441-3942,

AUDIO CLASSICS BUYS-SELLS-TRADES-REPAIRS High End Audio Components, CALL for a quote, See our ad at the beginning of the classifieds. AUDIO CLASSICS, LTD., POB 176WB, Walton, NY 13856. Phone: 607-865-7200. 8AM-5PM EST Mon.-Fri., FAX: 607-865-7222

SERVICES

Audio Equipment Built, Repaired, Modified and Restored by Richard Modafferi, independent consultant to Audio Classics, Ltd., inventor, and former Senior Engineer at McIntosh.
AUDIO CLASSICS, LTD. POB 176RTM, Walton, NY 13856 Phone: 607-865-7200 8AM-5PM EST Mon.-Fri., FAX: 607-865-7222

BLANK TAPES

| 1-800-TAPE WORLD or 1-800 245-6000 We'll beat any price! 5.95 SHIPPING • FREE CAT. | | | | | | | |
|--|-------|-------------|------|-----------|------|-------------|------|
| SONY | | MAXEL | | I TDK | 1 | FUJI | |
| DAT-120 | 5.99 | | | D-90 | .79 | SVHS-T120 | 6 49 |
| DAT-124 PRO | 8.99 | XLII-S 90 | 1,99 | SA-90 | 1 49 | HI 8 120 | 5 99 |
| T-120V | | | 2.49 | SAX-90 | 1.99 | 8MM-120 | 3.49 |
| L-750BTHG | 4 49 | ST 120 | 6 99 | SAX-100 | 2 49 | DCC-90 | 6.99 |
| | 7 99 | DAT-124 PRC | 7.99 | T 120 EHG | 2 49 | DR-I-90 | .69 |
| | 5 9 9 | UD35-90 | 8.99 | DAT-120 | 6.49 | JVCST120 | 5.99 |
| MDW-74 | 6.49 | MD74 | 6.99 | CDR-74 | 6.49 | XEII-30 PRO | .99 |
| TAPE WORLD 220 SPRING ST. BUTLER, PA. 16003, FAX. 800-322-8273 OVER 500 DIFFERENT, SAME DAY SHIPPING., M-F, 8-5 | | | | | | 9 | |

PARTS AND ACCESSORIES



in connecting components!

SOUND CONNECTIONS INTERNATIONAL, INC. 203 Flagship Dr.-Lutz, FL USA 33549 PH: 813-948-2707 Fax: 813-948-2907

PARTS AND ACCESSORIES

Premium Grade Parts

Best Prices, Fast Delivery!

Absolutely the best selection of audiophile grade parts at fair prices! Extensive deep in stock inventory featuring these vendors and many more. Free catalog! MIT MULTICAP, INFINICAP, HOVIAND, SOLEN, SCR, REL-CAP, NICHICON MUSE, BLACK GATE, CADDOCK, VISHAY, MILLS, HOLCO, RESISTA, TDK, ALPS, NOBLE, EAR, DEFLEX PANELS, CARDAS, KIMBER, ACROTECH, & pure silver chassis wires, HEXFRED diodes, Solo foil inductors, all types of audio connectors, silver contact toggle & rotary switches, stepped attenuator kits, hospital grade plugs, tubes, tools, IC's, super selection of damping materials & feet. International/overseas orders are especially welcome! Phone (415) 669-7181 or fax (415) 669-7558 for a catalog. Michael Percy, Box 526, Inverness, CA 94937

WELBORNE LABS

200 PAGE CATALOG and DESIGN MANUAL OF HIGH QUALITY AUDIO KITS and SUPPLIES!!!

We've got Vacuum Tube and mosfet Amplifiers, Linestages Phonostages, Active Crossovers, Power Supplies, AC Line Conditioners and many other Audio Kits and Schematics Parts and Supplies

Hovland MusiCaps, Kimber Kaps, MIT MultiCaps, Solen WMA and Wonder InfiniCaps; Caddock, Holco, Mills and wink and wonder infinicaps; Caddock, Holco, Mills and Resista resistors; Golden Dragon, NOS RAM Labs, Sovtek and Svetlana tubes, Cardas, DH Labs, Kimber Kable Neutrik, Vampire and WBT connectors and wire; Alps Noble and stepped volume controls; Enclosures, Books and other Supplies for DIYers. International Orders Welcome. For our Catalog and Manual, send \$12 (US/Canada) \$18 (International) or call (303) 470-6585, fax (303) 791-5783 or e-mail to; wlabs@ix.netcom.com with your Visa/Mastercard.

WELBORNE LABS

P.O. Box 260198, Littleton, CO 80126-0198
Visit our Website for more info: http://www.welbomelabs.com

LASER VIDEO

IMPORT LASERDISCS FROM JAPAN, ABBA TO ZAPPA. FREE CATALOG, LASER EXCHANGE. 39 DODGE ST #294, BEVERLY, MA 01915. (508) 927-0400. WWW.LASEREXCHANGE.COM

CABLE TV

GIANT SALE!!! CABLE TEST CHIPS/ACTIVATORS and DESCRAMBLERS on SALE TODAY!! BEST PRICES and SELECTION!! UNBEATABLE GUARANTEE!! 1-800-449-9189 Anytime.



E-Z CABLE DESCRAMBLER-ANYONE can build in SEVEN STEPS with RADIO SHACK parts. PLANS/KIT FROM \$5.00 plus FREE BONUS!! 1-800-818-9103.



TOLL FREE

-888-430-4301

CABLE TV

CABLE DESCRAMBLERS/CONVERTERS. REPLACE-MENTS FOR ALL MAJOR BRANDS. BEST PRICES! MONEYBACK GUARANTEE! FREE CATALOG. ALLSTAR: 1-800-782-7214







FREE CATALOG - NEW TECHNOLOGY BREAK-THROUGH - T.V. CONVERTERS AND DESCRAMBLERS SAVE \$1000's. CALL NOW - MEGA 1-800-676-6342.

C.D. ELECTRONICS IS NOW SELLING CONVERTERS/DESCRAMBLERS DIRECT TO THE PUBLIC AT WHOLESALE PRICES! 30-DAY TRIAL. QUANTITY DISCOUNTS! 1-800-842-9670.

CABLE DESCRAMBLERS—FM VIDEO COM-MUNICATIONS: 30-DAY TRIAL, 1-YEAR WARRANTY. LOWEST PRICES! C.O.D., VISA, MC, DISCOVER. 1-800-805-8464.

CABLE TV DESCRAMBLERS—We beat all prices...get cable direct! Boxes Guaranteed 2 years!! Professional, Friendly & Quick Service. Order Toll Free: 1-888-595-5456; Ext. 61.

CALL 1(800)-72-BOXES FOR UNBEATABLE PRICES ON CABLE CONVERTERS & DE-SCRAMBLERS. MONEY-BACK GUARANTEE. DEALERS WELCOME. VISA/MASTERCARD/ DISCOVER/C.O.D. QUALITY ENTERTAIN-MENT. WE WILL NOT BE UNDERSOLD!!

HOME THEATER

LCD VIDEO PROJECTORS- GIANT 5' - 25' PICTURES!!!

ULTRA BRIGHT SCREENS!!! UNBEATABLE PRICES!!!

FREE CATALOG!!! POLI-VISION, 187-A CYPRESS.

THROOP, PA 18512-1429 (PH: 717-489-3292).

SATELLITE TV





Reach proven mail order buyers!

They turn to us when they are looking for purchasing information and advise. Advertise your products and services in a low-cost environment that sells.

Millions of your prime prospects can be found in the industry leading titles of *Hachette Filipacchi Magazines, Inc.*

To place a classified ad, simply call *toll-free* and reserve your space today!

1-800-445-6066

(9am - 5pm EST) or FAX: 212-767-5624

AD **INDEX**

| Firm (Reader Service No.) | Page |
|---|--------|
| Adcom (1) | 13 |
| B & K (2) | 9 |
| Bose/Wave Radio | 57 |
| Cambridge SoundWorks (3) | 21 |
| Canary Audio (4) | |
| Carver (5) | 15 |
| Celestion (6) | 17 |
| Centasound (7) | 82 |
| Crutchfield (8) | 83 |
| DMX (9) | 81 |
| EchoStar | 27 |
| Esoteric Audio (10) Cov | er IV |
| Harman International (11) | |
| J & R Music World (12) | 71 |
| JVC Musical Industries (13) Cov | er III |
| Kimber Kable (14) | 79 |
| Klipsch | |
| Krell | |
| Legacy Audio (15) | |
| Mobile Fidelity (16) | |
| Music Interface Technologies (17) Cover | |
| Paradigm (18, 19)11 | & 47 |
| Pioneer | & 29 |
| Polk (20) | |
| Sennheiser (21) | 23 |
| Sound City (22, 23) | |
| Thiel | |
| Toshiba (24) | |
| XLO Electric | 27 |

AUDIO, February 1997, Volume 81, Number 2. AUDIO (ISSN 0004-752X, Dewey Decimal Number 621.381 or 778.5) is published monthly by Hachette Filipacchi Magazines, Inc., a wholly owned subsidiary of Hachette Filipacchi USA, Inc., at 1633 Broadway, New York, N.Y. 10019. Printed in U.S.A. at Dyersburg, Tenn. Distributed by Warner Publisher Services Inc. Periodicals postage paid at New York, N.Y. 10019 and additional mailing offices. One-year subscription rates (12 issues) for U.S. and possessions, \$24.00; Canada, \$33.68 (Canadian Business Number 126018209 RT, IPN Sales Agreement Number 929344); and foreign, \$32.00.

AUDIO® is a registered trademark of Hachette Filipacchi Magazines, Inc. ©1997, Hachette Filipacchi Magazines, Inc. All rights reserved. The Editor assumes no responsibility for manuscripts, photos, or artwork. The Publisher, at his sole discretion, reserves the right to reject any ad copy he deems inappropriate.

Subscription Service: Postmaster, please send change of address to AUDIO, P.O. Box 52548, Boulder, Colo. 80321-2548. Allow eight weeks for change of address. Include both old and new address and a recent address label. If you have a subscription problem, please write to the above address or call 303/604-1464; fax, 303/604-7455. Back Issues: Available for \$6.95 each (\$8.25 Canabatha 12.25 cm.)

Back Issues: Available for \$6.95 each (\$8.25 Canada; \$13.25 other foreign) in U.S. funds. Please add \$1.00 for the Annual Equipment Directory (October issue). Send a check or money order to ISI/AUDIO Magazine, 30 Montgomery St., Jersey City, N.J. 07302, or call 201/451-9420.

AUDIO THE EQUIPMENT AUTHORITY SUBSCRIBER SERVICE

| Place | |
|-------|--|
| label | |
| here | |
| | |
| | |
| | |
| | |
| | |

MOVING? Please give us 8 weeks advance notice. Attach label with your old address, and write in new address below.

RENEWING? Check box below and attach label with corrections marked, if any.

SUBSCRIBING? Check box and fill in coupon. For gift subscriptions attach a separate sheet.

| Send Audio for 1 yea | r at \$24.00 |
|----------------------|--------------|
| ☐ New subscription | □ Renewal |

| ☐ Payment enclosed ☐ Bill me Canadian orders add \$8 per year. Foreign orders add \$8 per year. | |
|---|--|
| NAMÉ | |
| ADDRESS | |
| CITY | |
| STATE | |

1(303) 447-9330 AUDIO

> P.O. Box 52548 BOULDER, CO 80322



DYNACLEAR TWEETER LENS ANTI-DIFFRACTION RINGS

Diffraction, which can make speakers sound less clear and distinct, usually occurs where the tweeter's output meets the edges of the speaker baffle. Dynaclear's Tweeter Lenses are designed to prevent this by absorbing high frequencies before they can travel out from the tweeter to the baffle edges. The rings, which cost \$11.95 per pair, are 1/8 inch thick and 43/8 inches in diameter, with a 1%-inch center hole. They are made of sound-absorbing felt and have adhesive backing.

Tested on speakers that have 34- and 1-inch dome tweeters. the rings did clarify the sound. However, they also changed each speaker's high-frequency response, which is to be expected when part of the total output is absorbed. If engineers incorporate

absorbing rings like Dynaclear's

Tweeter Lenses into an original design, they can compensate for these changes. But when you use these rings with an existing speaker, you may or may not like the result. I suggest you try them out by leaving the



paper over the temporarily

attach them around your tweeters with a glue stick. If you prefer the sound with the Tweeter Lenses, you can then attach them permanently with their adhesive. (Dynaclear: P.O. Box 215, Oradell, N.J. 07649; 718/921-Edward M. Long

For literature, circle No. 120

Monster Cable RF Splitters



After I went suburban a few years ago—and TV sets, VCRs, and accompanying cable drops proliferated through the house—I eventually started to suffer from noisy pictures and recordings. Some of the problems were intermittent and at least partly caused by the deteriorating quality of the cable TV service itself, but I knew that accumulated signal losses through long runs of coax and multiple splitters were the main culprits.

I was about to invest in an RF amplifier or two when I remembered some measurements shown to me by Noel Lee of Monster Cable. He had graphs of signal attenuation versus carrier frequency for a number of ordinary RF splitters and some low-loss models developed by his engineers. The differences were astoundingly large. Hard to believe it was possible to make such a big improvement in something so fundamentally low-tech.

With that in mind, I bought a few of the company's one-in/two-out models and made some strategic substitutions, with gratifying results. Improvements

in picture quality were immediate and obvious. Over the last month, I've replaced every splitter in or outside my house, thereby restoring the original luster to my TV



GRADF: A

reception. Of course, better splitters can't do anything about the cable service's occasional bad hair days, but I wasn't expecting miracles. I used Monster Cable's 2-GHz

splitters designed for satellite feeds, because they were readily available, but I expect the less expensive, 900-MHz, Standard models would work just as well in my application (or for TV or FM antenna feeds). The splitters come with mounting screws, connector caps, and screw-on 75-ohm terminators for unused outputs. Prices: 2-GHz models, \$14.95, \$19.95, and \$24.95 each for two-way, three-way, and four-way splitters, respectively; 900-MHz Standard models, \$9.95, \$10.95, and \$11.95, respectively, and \$19.95 for an eight-way. (Monster Cable: 274 Wartis Way, South San Francisco, Cal. 94080; 415/871-6000.) Michael Riggs

For literature, circle No. 122

WHEATON TRIPLANAR VLTIMATE TONEARM

One of several great state-of-the-art tonearms made in the United States, the Wheaton Triplanar Ultimate is hand-built in small numbers, making it virtually a collector's item. A medium-mass pivoting arm, the Ultimate is well suited to top moving-coil cartridges. Its construction, wiring, and damping are outstanding. It is one of the few arms whose vertical tracking angle (VTA) can be adjusted while a record is playing. Further, the VTA adjustment is GRADE: A calibrated, so you can easily reset it for different records.

The Triplanar arm has been refined over the years, through four major generations. The current iteration is intended to be the final one, hence the name "Ultimate." The major change from the prior version is the use of Discovery cable in the tonearm, and it really does make a difference. The Triplanar arm has always done an excellent job of extracting detail from the grooves, but the Ultimate produces even better bass and dynamics. The arm is available in aluminum or black finish and wired with RCA-jack, RCA-plug, or balanced outputs. Price is \$2,495 to \$2,815, depending on the options. (Wheaton Triplanar: 8 Saddlebrook Court, Silver Spring, Md. 20906; 301/949-8392.) Anthony H. Cordesman

For literature, circle No. 121

JVC Music has applied their advanced XRCD technology to the distinguished AudioQuest Music jazz and blues catalog. The first three of these outstanding reissues combine timeless performances with the highest audio quality available today.



Mighty Sam McClain Give It Up To Love

JVCXR-0012-2

- "The great torch bearer of deep soul."
- Rolling Stone
- "One of the great soul records. Recording of the Month."

- Stereophile

Rhythm & Blues legend Mighty Sam McClain's first release for AQM received every possible accolade including Pulse! Magazine's Blues Album of the Year for 1993.



Bennie Wallace The Old Songs

JVCXR-0013-2

1993 Top Ten Critic's Poll

- Jazz Times

1993 Top Ten Jazz Albums - Los Angeles Times

This set finds tenor sax master Bennie Wallace at the top of his form, putting his indelible stamp on a program of timeless classics. Bennie is joined by Lou Levy, Alvin Queen and Bill Huntington.



Terry Evans Puttin' It Down

JVCXR-0014-2

"You won't just be getting our Recording of the Month; you'll be getting one for the ages."

- Stereophile
- "He is it you see. He is that thing."
- Ry Cooder

Terry Evans has built a career providing back up vocals to some of the biggest names in rock and roots music. Join Terry, Ry Cooder and friends on Puttin' It Down, a journey direct to the center of Terry Evans' soul!

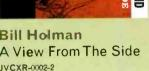
Also available on XRCD:




JVC XRCD Sampler JVCXR-0001-2



Bill Holman A View From The Side JVCXR-0002-2







Ernie Watts Unity JVCXR-0003-2

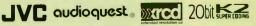


Tiger Okoshi Two Sides To Every Story JVCXR-0004-2


Oscar Castro-Neves Tropical Heart JVCXR-0008-2 Hiroko Pure Heart JVCXR-0009-2 Tom Coster From The Street JVCXR-0010-2 Misha Connected To The Unexpected JVCXR-0011-2

CIRCLE NO. 13 ON READER SERVICE CARD





From The Wall To Your Ears, We Connect It All.



You
Paid
Good
Money
For
Your
System.
Why
Screw
It Up
With
Lousy
Cables?

Get The Best.

OTERICAUDIO USA Group Of Companies

> 44 Pearl Pentecost Road Winder, Georgia 30650

(770) 867-6300

(770) 867-2713 fax



The quality of the confectors and wire [And sand Finnus Hyper Banneo] is districted as Esore in making their own...

Components of Meris Manne for the formation of their Manne for Sound No. 2.96

"Of all the interconnects I snow well, my top choice is a softenic size of 21 series."

Lawrence 5. Johnson

Seriesphile Guide to Home II earen

70 No. 1, No. 1, 1995

9 50

YEOHOLI "ITILI SIA

Company of the second of the s

Audiophile

CIRCLE NO. TO GN READER SERVICE CARD



Esoteric Audio USA and TIFF are registered trademarks of Esoteric Audio USA, inc.