
03 HORIZONS

JULY 1962 40 CENTS

WELCOME TO CB - NEW CB'er BONUS SUBSCRIPTION OFFER INSIDE



CIFIZENS BAND - GENERAL RADIO SERVICE - COMMUNICACIONES PERSONALES

IN THIS ISSUE—

Cover Story—Hidden Transmitter Hunt For CB Radio

Customize Your HE-20 • Trouble Shooting Transmitter Repairs • Build Your Own RF Power Meter • C3 Bow-Tie Antenna • CB In South America • CB At World's Fair



INTERNATIONAL'S EXECUTIVE

eitizens band

Check these outstanding features . . .

Crystal filter for minimizing adjacent channel interference. Built-in calibration circuit

12 position crystal controlled transmit channel selector • Front panel microphone jack • Provision for connecting external speaker and S/meter • Tunable dual conversion superheterodyne receiver covering all 23 channel • Two crystal controlled receive positions • Push-to-talk operation • Three way power supply for 6/12 vdc and 115 vac • Five watts plate input • Certified tolerance ±.005%

• Brown cabinet with brown and silver panel •


Dimensions: 5½" H. x 8½" W. x 9" D.

Complete with 1 transmit crystal, 1 receive crystal, new style ceramic microphone and coil cord \$199.50

Model 100 B Executive Approved For Canada

International's Model 100 B with built-in speech clipper is now fully certified and approved for two way Citizens communication throughout the Dominion of Canada. Visit your dealer today and ask him for a demonstration.

Model 100 B complete with microphone.....\$239.50



The International Model 100 Executive is designed for top performance and dependability. Here is a transceiver to fill the requirements of the most demanding Citizens licensee. Twelve crystal controlled transmit channels, a tunable dual conversion superheterodyne receiver covering all 23 channels, plus two crystal controlled receive positions are only a few of the outstanding features of the Model 100. Highest quality components and rugged construction add up to years of trouble free operation.

model TRANSPAINAR

EXECUTIVE ACCESSORIES . . . External Speaker S/Meter

The perfect companion unit for the Model 100 Executive. High impedance vacuum tube volt meter circuit. Connects to socket on rear of transceiver. S/meter reads in three ranges.

Complete with interconnecting cable \$49.50

Executive Speech Clipper/Filter Amplifier

A microphone amplifier designed to increase modulation . . . limits modulation peaks . . . filter audio frequencies above 2500 cycles. Permits arms-length microphone operation. Power requirements: 12 vac or 12 vdc.

Complete with interconnecting cable \$36.50











12.6 VAC, 2 Ampere Power Unit

Base station power unit for Speech Clipper/ Amplifier. Operates from 115 vac. Provides 12.6 vac at 2 amperes.

Complete with power cord. fuse and switch



OZZIE'S MAIL-BOX

Sir:

Attached is my check for \$10 which I hope will cover airmail of CBH to Japan. As a Technical Consultant to several Japanese manufacturers who are struggling to build CB equipment for the U.S. market, possession of copies of CBH will give me plenty of ammunition to shoot down the 'feather merchants' who hope to make the transistorized handie-talkie into another "six transistor" rat-race item! With your conscientiously assembled publication I will be able to show the Japanese manufacturers that CB'ers are real people, that they are worried about TVI, QRM from mis-handled sets, sloppy techniques and all sorts of problems. Too many of the Americans in Japan to buy gear have stressed price and now the Japanese think CB radios are toys. Your magazine will help me convince them otherwise!

Leonard E. Geisler, AES Tokyo, Japan

Ozzie:

First, let me say that CB Horizons fills a much needed place in the CB world. I'd be lost without its up-to-date articles. I spend 11 of the 12 months on the road and am not able to belong to a club. CBH keeps me up to date in a fine way! I do have one major gripe. I am all in favor of NATCH-9 as a nation-wide monitoring channel. I have it on my license plates even. But I am real sore about the South American or Puerto Rican station on channel 9 which clobbers this channel all along the east coast in the day-time. How do we get rid of this fellow?

H. L. Metcalfe Braintree, Mass.

H. L.:

Ozzie's spies tell him on outfit neor Philodelphio hos a huge ontenno arroy for scatter communications to Puerto Rico on this channel, and the P.R. end of the line has an equally big arroy. While this set-up may or may not be sonctioned by the FCC, it would seem that common courtesy would move the circuit to another channel. I om sure we give it as much trouble as it gives us.

:

Ozzie,

You recently discussed the Raytheon and Ford get together which is going over so well. As a Raytheon Distributor, I think this is a great thing. I have contacted all of the local Ford Dealers and have sold several on allowing me to do their installation work. I have even gone to Chevrolet and sold them on pushing CB radio the same as Ford, on a local basis. Everyone seems happy and I have more business than I can handle!

Jack Frankford Michigan Mobile Radio Detroit, Michigan

Jock:

Enterprising sort, aren't you! Other CB deolers would do well to follow your footsteps and line up some extra business too. In this way we will be able to properly instruct both Ford's dealers and customers on what CB radio is, and of greater importance, what it isn't!

Ozzie

Ozzie:

I would just like to say a few things about your magazine. When I first saw your magazine I thought this was going to be a good magazine for CB'ers. But who wants to read a magazine full of advertisements? Can you cure this?

Leon A. Toole 20Q5100

Leon:

Sure thing! It's simple to cure; just stop accepting advertising. Of course, this would raise your subscription cost to \$11.50 a yeor—and since it would cost the equipment monufocturers something like 12 times as much to tell you obout their product by direct moil, you'd probably olso have to shell out considerably more for your next rig! But if enough of you want it this woy, we con do it. It's up to you all—the CB'ers of America. Whot do the rest of you think?

Oz:

Is it true some states are issuing special license plates for CB radio operators? I see where Wisconsin is one of the states reportedly doing so. True or false?

John Walser Milwaukee, Wisconsin

John:

According to the Rocine, Wisconsin "Heterodyne" publication, T'ain't so! Despite a recent article in a popular magazine to the controry, the State of Wisconsin is not about to license CB'ers with special auto plates. To the best of our knowledge, no state legislature has actually soid "OK" to such a proposal to date. We'd love to hear the full story if some state has officially adopted CB license plates. How about it, fellows?

Dear Sir:

I am not a CB'er yet, but I am going to be. I have been listening on the bond for some time as an SWL. Last Sunday (March 24) I heard several stations from California on skip talking about CB Horizons and some articles you have printed. Naturally, if I am going to be a CB'er I want to have the CB'ers magazine. I listen on a Hallicrafters SX-100 receiver.

Arnold Rodgers Lansing, Michigan

antenna specialists -82 "Black Box"

CB Antenna Amplifier

announcing an entirely new class of citizens band power accessory that gives you . . .

fantastic
new performance
into and out of
your present
CB equipment

Forget everything you know about the "talk and hear power" of your present CB equipment. This remarkable new, self-powered device has changed the standards. HOW? It produces 100% legal power at the antenna, regardless of base station output capability or line loss. (Boosts incoming signal, too.) RESULT: 20 db gain (minimum) received . . . 10 db transmit modulation gain (plus varying carrier gains) from base. THE BENEFIT: Clarity and volume never before possible at both ends. Drastic reduction of inherent mobile noise and interference. It's like having another full turn on your volume controls! P.S. Meets F.C.C. limitations, naturally!

You've got to hear It to believe it. Your nearest citizens band supplier probably is demonstrating the Antenna Specialists brand M-82 "Black Box" right now... or write for specifications to





the antenna specialists co.

12435 Euclid Avenue • Cleveland 6, Obio Export Div., 15 Moore St., New York 4, N.Y.

JULY 1962

VOLUME 2 - NUMBER 7 ORIZON

PUBLISHED MONTHLY BY HORIZONS PUBLICATIONS, INC. POST OFFICE BOX 1557 OKLAHOMA CITY 1, OKLA.

STAFF

BOB COOPER, 12Q2339 Publisher-Editor

JIM KYLE, 10W0901 Technical Editor

JOHN KREJC, 2W4586 CCM Coordinator

BOB BUCKLAND, XM44168 Canadian Editor

PEDRO SEIDEMANN, YY5-PS279 South American Editor

GAR GREENE, 1W4844 Editor-at-Large

Jamie J. Jones Editorial Assistant

Patrick T. Pogue, KEG1062-u2 Business Manager

Stan Searle, KEG1062 Advertising Manager

OFFICES

Advertising-Editorial— 4 NW 7th Street Oklahoma City 2, Okla. CEntral 2-6290

Circulation— P.O. Box 1557 Oklahoma City 1, Okla. CEntral 2-1109 Call Collect

for Advertising Space Reservations Canadian Office— P.O. Box 563 Chatham, Ont. Tel. 519 ELgin 4-3106

ADVERTISING

CB HORIZONS magazine accepts commercial display advertising from bona fide manufacturers, distribu-tors of electronic equipment and associated apparatus. Advertising rate card and coverage data available upon request.

CIRCULATION

CIRCULATION
CB Horizons is now read by more than 70,000 CB radio enthusiasts every month, covering all 50 States, Puerto Rico, U.S. Possessions, Canada, and 18 Central and South American countries where 27 mc transceivers are in use. Detailed circulation breakdown upon request breakdown upon request.

SUBSCRIPTION

Subscription rates in the United States — \$4.00 per year. Single copies 40c each (50c in Canada). Subscriptions outside the U.S.A.

—\$5.00 per year, Subscription
remittances should be made by
bank draft or postal money order,
Airmail subscription available at
\$7.00 per year, U.S.

TABLE OF CONTENTS

FEATURES

CB IN SOUTH AMERICA 36 GRS IN CANADA 37 CB SHOWCASE 38 CBH LAB REPORTS 39 CCM REPORTS 42 GAR'S GABBINGS 52 CBL CARD OF THE MONTH 53 CLASSIFIED 54		
The Ultimote HE-20 Conversion TEST EQUIPMENT FOR CB Build This Power Output Meter ZZALK ABOUT A CROWD! CB at the Ports Show THE FCC IS SMILING IN SEATTLE Citizens Bond Goes to the World's Foir SUPER SMALL BASE STATION ANTENNA CB Bow Tie SPOT TROUBLE BEFORE IT HAPPENS Tronsceiver Trouble Shooting ABOUT THOSE SPANISH SIGNALS CB in South Americo GRS NEWS FROM CANADA First Report from XM44168 10 CODE CONFUSION Now You Know WHO WON WHAT-WHEN? CBH Roffle Report NO MORE NOTARIZATION; \$500. FINES Our Mon in Woshington DEPARTMENTS OZZIE'S MAIL BOX CB IN SOUTH AMERICA GRS IN CANADA CB SHOWCASE CBH LAB REPORTS CCM REPORTS GAR'S GABBINGS CBL CARD OF THE MONTH 554 CLASSIFIED		8
Build This Power Output Meter TALK ABOUT A CROWD! CB at the Ports Show THE FCC IS SMILING IN SEATTLE Citizens Bond Goes to the World's Foir SUPER SMALL BASE STATION ANTENNA CB Bow Tie SPOT TROUBLE BEFORE IT HAPPENS Tronsceiver Trouble Shooting ABOUT THOSE SPANISH SIGNALS CB in South Americo GRS NEWS FROM CANADA First Report from XM44168 10 CODE CONFUSION Now You Know WHO WON WHAT-WHEN? CBH Roffle Report NO MORE NOTARIZATION; \$500. FINES Our Mon in Woshington DEPARTMENTS OZZIE'S MAIL BOX CB IN SOUTH AMERICA GRS IN CANADA GRS IN CANADA CB SHOWCASE CBH LAB REPORTS CCM REPORTS GAR'S GABBINGS CBL CARD OF THE MONTH 554 CLASSIFIED 565		16
CB at the Ports Show 24 THE FCC IS SMILING IN SEATTLE Citizens Bond Goes to the World's Foir 26 SUPER SMALL BASE STATION ANTENNA CB Bow Tie 27 SPOT TROUBLE BEFORE IT HAPPENS Tronsceiver Trouble Shooting 32 ABOUT THOSE SPANISH SIGNALS CB in South Americo 36 GRS NEWS FROM CANADA First Report from XM44168 37 10 CODE CONFUSION Now You Know 43 WHO WON WHAT-WHEN? CBH Roffle Report 48 NO MORE NOTARIZATION; \$500. FINES Our Mon in Woshington 56 DEPARTMENTS OZZIE'S MAIL BOX 47 CB IN SOUTH AMERICA 36 GRS IN CANADA 37 CB SHOWCASE 38 CBH LAB REPORTS 39 CCM REPORTS 47 GAR'S GABBINGS 56 CBL CARD OF THE MONTH 55 CLASSIFIED 54	TEST EQUIPMENT FOR CB Build This Power Output Meter	22
Citizens Bond Goes to the World's Foir 26 SUPER SMALL BASE STATION ANTENNA CB Bow Tie 27 SPOT TROUBLE BEFORE IT HAPPENS Tronsceiver Trouble Shooting 32 ABOUT THOSE SPANISH SIGNALS CB in South Americo 36 GRS NEWS FROM CANADA First Report from XM44168 37 10 CODE CONFUSION Now You Know 43 WHO WON WHAT-WHEN? CBH Roffle Report 48 NO MORE NOTARIZATION; \$500. FINES Our Mon in Woshington 56 DEPARTMENTS OZZIE'S MAIL BOX 48 CB IN SOUTH AMERICA 36 GRS IN CANADA 37 CB SHOWCASE 38 CBH LAB REPORTS 39 CCM REPORTS 42 GAR'S GABBINGS 56 CBL CARD OF THE MONTH 55 CLASSIFIED 56	TALK ABOUT A CROWD! CB at the Ports Show	24
CB Bow Tie 27 SPOT TROUBLE BEFORE IT HAPPENS Tronsceiver Trouble Shooting 32 ABOUT THOSE SPANISH SIGNALS CB in South Americo 36 GRS NEWS FROM CANADA First Report from XM44168 37 10 CODE CONFUSION Now You Know 43 WHO WON WHAT-WHEN? CBH Roffle Report 48 NO MORE NOTARIZATION; \$500. FINES Our Mon in Woshington 56 DEPARTMENTS OZZIE'S MAIL BOX 4 CB IN SOUTH AMERICA 36 GRS IN CANADA 37 CB SHOWCASE 38 CBH LAB REPORTS 39 CCM REPORTS 42 GAR'S GABBINGS 56 CBL CARD OF THE MONTH 55 CLASSIFIED 56	THE FCC IS SMILING IN SEATTLE Citizens Bond Goes to the World's Foir	26
SPOT TROUBLE BEFORE IT HAPPENS Tronsceiver Trouble Shooting 32 ABOUT THOSE SPANISH SIGNALS CB in South Americo 36 GRS NEWS FROM CANADA First Report from XM44168 37 10 CODE CONFUSION Now You Know 43 WHO WON WHAT-WHEN? CBH Roffle Report 48 NO MORE NOTARIZATION; \$500. FINES Our Mon in Woshington 56 DEPARTMENTS OZZIE'S MAIL BOX 4 CB IN SOUTH AMERICA 36 GRS IN CANADA 37 CB SHOWCASE 38 CBH LAB REPORTS 39 CCM REPORTS 42 GAR'S GABBINGS 57 CLASSIFIED 54	CB Bow Tie	27
ABOUT THOSE SPANISH SIGNALS CB in South Americo GRS NEWS FROM CANADA First Report from XM44168 10 CODE CONFUSION Now You Know WHO WON WHAT-WHEN? CBH Roffle Report NO MORE NOTARIZATION; \$500. FINES Our Mon in Woshington DEPARTMENTS OZZIE'S MAIL BOX CB IN SOUTH AMERICA GRS IN CANADA CB SHOWCASE CBH LAB REPORTS CCM REPORTS GAR'S GABBINGS CBL CARD OF THE MONTH 536 CCLASSIFIED 547 CLASSIFIED	SPOT TROUBLE BEFORE IT HAPPENS Tronsceiver Trouble Shooting	32
First Report from XM44168 37 10 CODE CONFUSION Now You Know 43 WHO WON WHAT-WHEN? CBH Roffle Report 48 NO MORE NOTARIZATION; \$500. FINES Our Mon in Woshington 56 DEPARTMENTS OZZIE'S MAIL BOX 4 CB IN SOUTH AMERICA 36 GRS IN CANADA 37 CB SHOWCASE 38 CBH LAB REPORTS 39 CCM REPORTS 42 GAR'S GABBINGS 56 CBL CARD OF THE MONTH 55 CLASSIFIED 54	ABOUT THOSE SPANISH SIGNALS	
Now You Know 43 WHO WON WHAT-WHEN? CBH Roffle Report 48 NO MORE NOTARIZATION; \$500. FINES Our Mon in Woshington 56 DEPARTMENTS OZZIE'S MAIL BOX 4 CB IN SOUTH AMERICA 36 GRS IN CANADA 37 CB SHOWCASE 38 CBH LAB REPORTS 39 CCM REPORTS 42 GAR'S GABBINGS 52 CBL CARD OF THE MONTH 53 CLASSIFIED 54	GRS NEWS FROM CANADA First Report from XM44168	37
CBH Roffle Report 48 NO MORE NOTARIZATION; \$500. FINES Our Mon in Woshington 56 DEPARTMENTS OZZIE'S MAIL BOX 4 CB IN SOUTH AMERICA 36 GRS IN CANADA 37 CB SHOWCASE 38 CBH LAB REPORTS 39 CCM REPORTS 42 GAR'S GABBINGS 52 CBL CARD OF THE MONTH 55 CLASSIFIED 54		43
NO MORE NOTARIZATION; \$500. FINES Our Mon in Woshington 56 DEPARTMENTS OZZIE'S MAIL BOX 4 CB IN SOUTH AMERICA 36 GRS IN CANADA 37 CB SHOWCASE 38 CBH LAB REPORTS 35 CCM REPORTS 42 GAR'S GABBINGS 52 CBL CARD OF THE MONTH 55 CLASSIFIED 54	WHO WON WHAT-WHEN? CBH Roffle Report	48
OZZIE'S MAIL BOX CB IN SOUTH AMERICA GRS IN CANADA CB SHOWCASE CBH LAB REPORTS CCM REPORTS GAR'S GABBINGS CBL CARD OF THE MONTH CLASSIFIED 4 4 5 6 6 6 6 7 7 7 7 7 7 7 7 7	NO MORE NOTARIZATION; \$500. FINES	
CB IN SOUTH AMERICA 36 GRS IN CANADA 37 CB SHOWCASE 38 CBH LAB REPORTS 39 CCM REPORTS 42 GAR'S GABBINGS 52 CBL CARD OF THE MONTH 55 CLASSIFIED 54	DEPARTMENTS	
GRS IN CANADA 37 CB SHOWCASE 38 CBH LAB REPORTS 39 CCM REPORTS 42 GAR'S GABBINGS 52 CBL CARD OF THE MONTH 53 CLASSIFIED 54		4
CB SHOWCASE 38 CBH LAB REPORTS 39 CCM REPORTS 42 GAR'S GABBINGS 52 CBL CARD OF THE MONTH 53 CLASSIFIED 54		
CCM REPORTS 42 GAR'S GABBINGS 52 CBL CARD OF THE MONTH 53 CLASSIFIED 54		-
GAR'S GABBINGS 52 CBL CARD OF THE MONTH 53 CLASSIFIED 54	CBH LAB REPORTS	39
CBL CARD OF THE MONTH 53 CLASSIFIED 54	CCM REPORTS	42
CLASSIFIED	GAR'S GABBINGS	
NEWS FROM FCC, WASHINGTON 56		
	NEWS FROM FCC, WASHINGTON	56

CB HORIZONS (title registered U. S. Post Office) entered as Third Class postage in Oklahoma City, Oklahoma. All copyright and editorial rights reserved by Horizons Publications, 1962.

The entire contents of this magazine are copyrighted by Horizons Publications. No article in this magazine may be reproduced in whole or in part without the written permission of the publishers.

COVER: OOPS—here come the transmitter hunters! Read all about "CB Hidden Transmitter Hunts"-page 8.

FOR POWER OR PORTABILITY... UNCOMPROMISING ENGINEERING WITH



Operates 2500 hours on 1 rechargeable leakproof battery EICO WALKIE-TALKIE MODEL 740: Kit \$54.95. Wired \$79.95. Carrying Case \$3.95.

Complete with rechargeable battery & charger. No license or permit needed . . . no age limit

U.S.-made an original product of EICO research

Size: 71% x 25% x 15%, weighs only 19 oz. . . . fits comfortably in hand, slips easily in jacket pocket.

• Finest U. S.-made nickel-cadmium rechargeable battery provides about 8 hours "on" time with 50% duty-cycle operation on a single charge • Battery can be recharged 300 times, replacing over 1,000 pentight cells (over \$200.00 worth) • Leakproof nickel-cadmium battery is hermetically sealed in plastic — can never cause corrosion damage • Full 100mW input to Final, as permitted by FCC for Unlicensed Citizens Band Operation • Crystal-controlled transmit & receive • Full modern superhet receiver • 9 transistors and 1 diode • Range 1½ miles under average conditions • High quality circuit board, beginner-tested instructions for complete kitbuilding ease and assurance • Make a "network" with 2 or more EICO #740's or with EICO 770 series or with EICO 760 series

NEW VERSATILITY WITH NEW DELUXE 770 SERIES

	Kit	Wired
Model 770†: 117 VAC only	\$79.95	\$109.95
Model 771†: 117 VAC and 6 VDC*	89.95	119.95
Model 772†: 117 VAC and 12 VDC*	89.95	119.95

†U. S. Patent #D-190,970 *Including Posi-Lock Mounting Bracket

"A steal... Better than manufacturing specs... Publisher Cooper reports base-to-mobile contact out to 22 miles consistently, often to 40 miles... Thorough manual is almost a handbook for CB radio."—CB HORIZONS

Front panel selection of one of 3 transmit crystals with continuous receiver tuning over all 23 CB channels, or a fourth transmit crystal with appropriate receiving crystal. Press-to-talk button on microphone; transmit-receive switching accomplished by high-quality relay with minimum capacity between contacts to prevent current leakage at RF frequencies. Superhet receiver with RF stage for high sensitivity & proper signal-to-noise ratio. 1750 KC IF strip for unequalled image rejection & freedom from oscillator "pulling" on strong signals. IF strip prealigned so that only "touchup" alignment without instruments is needed. Current metering jack in series in cathode circuit allows checking of input power to transmitter final and adjusting it to FCC limit. 13-tube performance (4 dual function tubes, 4 single function tubes, plus germanium diode). Adjustable squelch control (in addition to automatic noise limiter). Optimum adjustment to any popular CB antenna assured through use of variable pi network in output. AVC. 3" x 5" oval PM speaker. Supplied complete with 8 tubes & 1 transmit crystal (extra crystals \$3.95 each).



The entire transmitter oscillator circuit and RF final in every ELCo transceiver, kit and wired, is premounted prewired, pretuned, and sealed at the factory (about 3 hours of skilled labor, precision adjustments and testing), complying with FCC regulations (section 19.71, part d). This permits you to build the kit and put it on the air without the supervision of a commercial radiotelephone licensee.



STANDARD 760 SERIES

	Kit	Wired	*Including
Model 760: 117 VAC only	\$59.95	\$89.95	
Model 761: 117 VAC and 6 VDC*	69.95	99.95	Posi-Lock Mounting
Model 762: 117 VAC and 12 VDC*	69.95	99.95	Bracket

Same uncompromising engineering, same care and precision, and largely the same circuitry as in 770 series (above), lacking only multiple-channel transmitting, crystal receiving, and push-to-talk microphone.

BEST BUYS IN SERVICE INSTRUMENTS: everything from Scopes to Probes



DC-5 MC 5" Scope #460. Kit \$79.95 Wired \$129.50. Also available— 5" Push-Pull Scope #425. Kit \$44.95 Wired \$79.95



Oynamic Conductance Tube & Transistor Tester #666 Kit \$69.95 Wired \$109.95 Complete with steel cover & handle EICO, 3300 N. Blvd., L.I.C. 1, N.Y. CB-7

Send Free 32-page catalog & Distributor's name.

| Send Free Schematic of Model

Send new 36-page GUIDEBOOK
TO MI-FI for which I enclose 25¢
for postage & handling.

Name________State_____P

Export Dept., Roburn Agencies Inc., 431 Greenwich St., New York 13, N.Y.

Peak-To-Peak VTVM #232 & †Uni-Probe®. Kit \$29.95 Wired \$49.95 VTVM #221 Kit \$25.95 Wired \$39.95



at. #2,790,051

TV-FM Sweep Generator & Marker #368 Kit \$69.95 Wired \$119.95



Part 15 Hidden Transmitter Hunts

by Donald L. Stoner, 11W1507 Stoner Electronics Alto Lomo, Californio

CB clubs are a bear to keep together. After the usual run of movies from the phone company, talks by distributors and manufacturers of CB equipment and a session of listening to Ivan Loucks on record, many CB club leaders wonder "what do we do now?"

In many of the more progressive clubs an intensive program of CD training, which includes first aid and rescue work, comes to the rescue and the club continues to operate with peak interest. More recently the REACT program has stirred renewed interest in clubs.

But despite the best efforts by the most capable Club leaders, "summer doldrums" almost always catches a club with its attendance down and interest lags.

Here is the solution to that problem! Its not an original idea, but the adaptation to CB radio is brand new and it does have many practical sides.

Its called "The Hidden Transmitter Hunt" and here is how it works.

Following some careful preparations, one or two club members "hide" with a Part 15 transmitter. Then at a pre-set time on a predetermined channel, they begin to transmit for 1 minute out of five, two out of ten or whatever has been agreed upon. At the instant they begin to transmit the other club members, located in their mobiles equipped with Part 19 transceivers start "looking for the hidden transmitter". Using special directional loop antennas, calibrated S meters and more Part 15 transceivers, the "hunters" close in on the hidden transmitter. The hunt requires a great deal of ingenuity. patience and even a little skill. It's good basic training for all club members and a whale of a lot of fun. The first one to find the hidden transmitter is declared the winner (if you work strictly on "first one in is the winner basis") or the winner may be the person who chalks up the lowest mileage on the speedometer while tracing down the elusive Part 15 unit.

A schematic is shown with this article, for a specially designed "Horizons Part 15 Hidden Transmitter". This unit has been put through its paces in Southern California with excellent results up to 3 miles. And it stays within the Part 15 regulations. So where do we go from here? Read on.

Every licensed CB'er should be familar with Part 19 of the FCC Rules and Regulations. Another very important part of these rules, but less well known, is Part 15. This is the section under which low power devices are licensed. Most CB'ers have seen the tiny walkie-talkies for use on the 27 mc. band but few realize that they are in a class by themselves, so to speak. Here's what the FCC says on Part 15 equipment:

- (1) the power input must be less than 100 milliwatts
- (2) the antenna must be less than 5 feet long
- (3) the transmission and all modulation products shall be within the band 26.97 to 27.27.
- (4) any operator . . . who causes harmful interference to an authorized radio service, shall promptly stop operating the device until the harmful interference has been eliminated.

This last section is very important. Part 19 equipment, or any other service in this band has "right of way" over Part 15 equipment. Keep this in mind.

Note that nothing is said about the use for Part 15 equipment. "Hamming it up" is not prohibited, extended transmission periods are not prohibited and call signs are not required. Thus you can see that Part 15 equipment is intended for an entirely different purpose



STONER ELECTRONICS CB "Spoot-Nik", model SE-103. This 27 mc. tone modulated beacon transmitter certified for part 15 of the rules and regulations. It can be used as a signal source for Citizen's Band transmitter hunts. The unit employs a two transistor transmitter and two-transistor chopper/modulator and has a maximum range of approximately three miles. It is custom made to customer requirements and is priced at \$24.95 less crystal.

from Part 19 gear. The only thing they have in common is the frequency sharing. Because of their low power and

short range the stringent regulations connected with higher power Part 19 equipment is not necessary.

The important point is that Part 15 does not specify the application of this low power equipment. Therefore it can be assumed that this type of gear can be used as a signal source for transmitter hunts.

What To Use—Just about any Part 15 transmitter which has been certified to comply with the rules can be used as a signal source. The average transistor unit will have a range of about one-half mile. You can keep up a constant stream of chatter to guide the "hunters" to the "fox".

A unit specifically made for transmitter hunts is also available. The Part 15 unit, called the "CB Horizons Part 15 Hidden Transmitter" is custom-built to specified frequencies by Stoner Electronics and is their Model SE-103. The circuit consists of a two-transistor transmitter and a two-transistor chopper/modulator which insures 100% modulation. Because of the high efficiency circuits and complete modulation, this unit has a range between one and three miles.

What Frequency to Use? You can use any frequency in the regular Citizens Band except Channel 1 (26.965) mc) for this is outside the Part 15 band. If you have a lot of activity in your area, and the possibility of harmful interference exists, it would be wise to use a clear channel frequency. For example, an excellent spot for the transmitter is on 27.260. This frequency is clear of any Part 19 equipment. The transmitter can also be placed on one of the five existing radio control channels or even between the regular CB channels. Part 15 does not specify an exact frequency, only that the carrier and modulation be within the specified band.

How is a hunt run? There are as many answers to this as there are people running them! Regardless of how you do it, always have a set of rules which are clearly understood by everyone. There is always the sorehead who misunderstands and wants to wrap a "Stinger" around your head! Decide whether the transmitter is to be

attached to a car, hidden in a garage,

"up a tree," or what!

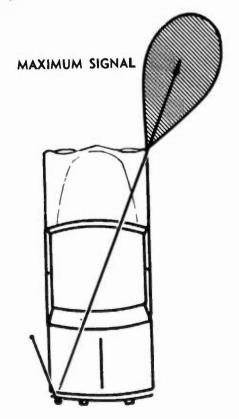
Probably the best way, which provides the most hiding spots (new ones get to be a problem after a while) is to require the transmitter be within 25 feet of a road, street or other passageway suitable for a car. The transmitter should always be hidden on public property! If you want to play safe, you might advise the local authorities that you are going to have a hunt and check the location with them. It could save some embarrassing explanations later!

Also decide if total time determines who wins or if it should be time versus total mileage. The latter rule tends to

discourage speeding.

One thing you cannot do! It is strictly illegal to use your part 19 equipment for communications in connection with the hunt. This is not the intended use for Part 19 equipment.

How Do I Find The Transmitter? Signal strength is the key. As you approach the hidden transmitter the signal strength will build up considerably. This can still be a hit or miss

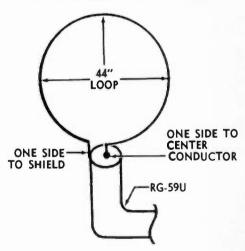


affair, however, without direction finding (d.f.) equipment.

If your CB antenna is mounted at the back of the car, it will produce a noticeable directional effect. If, for example, the whip is on the left rear bumper, the direction of maximum signal will be when the right front fender is pointing at the hidden transmitter. The technique is to drive in a slow circle (use a big parking lot) while your "navigator" adjusts the squelch. When the signal trips at the greatest squelch setting, the front of your car is pointing in the general direction of the hidden transmitter. Off we go! An S-Meter is useful for transmitter hunting too. With other antenna installations a little experimenting will reveal the directional effects of the car. Practice with a known signal until you get this technique down pat. It's the secret of coming in first.

THE DF LOOP

While we are about it let's talk about building a directional loop, or "DF loop". This is a gadget that allows you to peak up the signal in a known direction, thereby giving you a good indication (accurate too!) the direction the Part 15 transmitter is in.



The loop is exactly as it sounds, a loop of wire or copper tubing. The diagram (2) shows what we mean. A piece of copper tubing (1/4 inch O.D. gasoline tubing, available at all auto supply stores) is just fine. It is bent carefully into an exact circle 44 inches

NEXT MONTH in CB HORIZONS MAGAZINE

AUGUST — Our Annual CB Equipment Directory 'The Greatest CB Publication Ever!"

Here it is once again. The Annual CB Horizons August Equipment Directory. A complete guide to every piece of CB equipment on the market today. Complete specifications including tube line-ups, operating voltages, gain, selectivity, sensitivity, number of channels—everything you need to know to evaluate all known_makes_of_CB_transceivers, meters. antennas, audio compressors, crystals, microphones, cables, connectors -vou name it!

Last year's August Directory issue was a complete sell out just days after it was printed. Don't miss out on a copy this year! Use the handy form below to subscribe to CBH today.

*PLUS-In this year's Directory issue

- + Handy reference list to more than 200 CB dealers! A complete break-down of the many dealers who stock the equipment shown in the Directory.
- + Complete One Year Reference Directory to all articles run in CB Horizons. A handy way to find construction articles, operating tips in back issues.

(tear off and airmail today)

	YES-—SIGN ME UP FO	R A SUBSCRIPTION!	
Enclosed is \$4.0 night June 22.	00 for 14 issues of CB Hori	zons. I am moiling this for	m prior to mid-
Enclosed is \$4.0 night June 30.	00 for 13 issues of CB Hori:	zons. I om moiling this for	m prior to mid-
Enclosed is \$4.0	00 for 12 issues of CB Horiz	ons. I am moiling this for	n ofter July 1.
Name		CB Call	***************************************
Address			
Town/city	odne mije dojio dog v nejetop v nekos sveniki dožid nimi v v n n v v nijeskicio v	Zone State	

Airmail today to: CB Horizons Magazine P.O. Box 1557 Oklahoma City 1, Oklahoma

BELOW-3 Handy Order Blanks

to

Stock Your CB Reference Library from Horizons.

(tear off and airmail today)

* 1962 ANNUAL CALL-BOOK/DIRECTORY—The Standard Reference Manual to Class-D Radio.

276 jam-packed pages, loaded with data you need to know. Over 2,000 monitoring channels, 500 CB clubs, 16 page Equipment Directory, 80,000 CB'ers listed. Our stock is almost gone—hurry!

.... YES—send me post-paid to my door the 1962 CB Call-Book. I am enclosing \$3.95. Address __ City/Town ___ Zone_____State____ Airmail today to: CB Call-Book/Handbook P.O. Box 1557 Oklahoma City 1, Oklahoma * 1 year (12 months) of CB Horizons ★ 1 year (12 months) of CB Horizons Coll-Book/Directory
— ONLY \$7. PER YEAR — . . . YES---sign me up for twice-monthly news from CB Horizons, including CB Horizons Magazine and the Monthly CB Call-Book/Directory. \$7. enclosed. NOTE-Your twice-monthly subscription will stort with the August CB Horizons, July CB Coll-Book if moiled prior to July 1, 1962. Name _____CB Call____ Address _____ Town/City _____ Zone ___ State ____ Airmail today to: CB Horizons Ck here if P.O. Box 1557 CBH renewol . Oklahoma City 1, Oklahoma * 1 year (12 months) CB Call-Book/Directory ONLY ... YES-sign me up for 1 year to the CB Horizons Call-Book/Directory. \$4. enclosed. Name _____CB Call____

Airmail today to:
Call-Book/Directory
P.O. Box 1557
Oklahoma City 1, Oklahoma

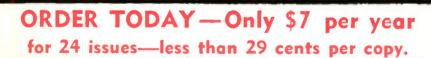
Town/City ______ Zone ____ State____

Address _

CB HORIZONS TWICE MONTI



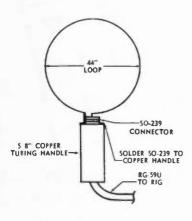
How about that? Vital news of CB radio now available to you twice each month—24 times per year, from CB Horizons! Now you can have exclusive CB Horizons news, features and reports every 15 days direct from CB Horizons' offices in Washington, D.C., Oklahoma City, California, Canada and South America!



- ★ You receive CB Horizons around the 15th of each month
- ★ You receive CB Horizons Call-Book/Directory (monthly) around the 30th of each month
- ★ You save \$3.80 over newsstand prices
- ★ Fresher news—more accurate news
- ★ The complete Horizons staff of

- nearly 100 writers and reporters to keep you alert, informed and active
- ★ Horizons offers you in a single package everything necessary to keep your CB radio installation up-to-date, active and on-the-air. No need to throw money away for duplication of material when you can get the complete 100% picture from CB Horizons

long (from end of straight tubing to end of straight tubing). The ends of the tubing are flattened for about 1/2 inch in a plane perpendicular to the radius. Number 28 holes are 1/4 inch from the ends of the flattened tubing and the loop is attached to an SO-239 coax recepticle as shown in diagram three. One end of the loop is attached to the outer conductor on the SO-239 while the other end is attached to the center conductor lug on the loop.



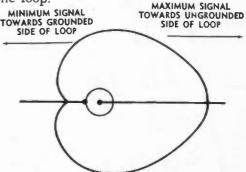
Approximately 70 inches of RG-59U coax is connected to the SO-239 and the loose end of the RG-59U is fitted with the proper plug to mate to your Part 19 transceiver. This is used for receiving only! Do not hit the transmit button with the loop connected, or you will quickly flatten your final tube!

A suitable handle for the DF loop may be constructed from 5/8 inch brass or copper tubing 10 inches in length. This can be soldered to the SO-239 base with some care.

USING THE LOOP

The loop is hand held out the window of the car by the "navigator" (NOTE: One CB'er acts as navigator, running the CB set-watching the S-meter and handling the loop-while the driver keeps his mind on driving!) a few inches above the top of the car. With the loop held out the window of the car the receiver is tuned to the hidden transmitter frequency. It may be necessary to use the regular mobile whip until you get within a mile of the Part 15 transmitter under some condi-

tions. Rotate the loop and observe the variations in signal strength either by ear or on the receiver S-meter if you have one. Maximum signal always comes in the plane of the loop, in the direction of the ungrounded end of the loop (see diagram 2A). Minimum signal is in the same plane but in the reverse direction, the grounded end of the loop.




When the received signal is weak, use the direction of maximum signal to track down the Part 15 transmitter. When you get close to the hidden transmitter and the received signal is strong, use the minimum null (grounded side) as your indicator for a peak in signal direction.

Results have shown the signal received by the loop to be 25 percent of the signal received by a standard whip. This means you will have to get down to a mile with your car whip before breaking up the directional loop for the final tracing down of the Part 15 transmitter.

A Part 15 transceiver is also a handy gadget to have along on the home-stretch of the "foxhunt". When you hold the transceiver out in front of you, with the cabinet about waist-high, a pronounced directional effect can be noted. As you hold the unit in front and turn, the signal will come and go. The signal should be the strongest when you are looking in the direction of the hidden transmitter. Practice this technique with a known 10-20 signal to find the best directional effect. As you get closer to the hidden transmitter you can telescope the antenna as required to attenuate the signal. Use the weakest signal you can hear. This will make the signal peak much more no-

(Continued-Page 20)



THE ANTENNA IS 50% OF YOUR MOBILE SYSTEM: make sure of optimum performance with the all-new Stinger Model ST-27. Provides a sleek-look-of-quality package for automotive, aircraft, and marine applications!

Proven best of its type available today, Stinger's latest mobile whip answers: WHAT'S NEW? Installation: now much easier than ever, done entirely from the outside surface! No need to drop headliners! Mount: highly polished, hand-polished chrome finish. Engineering: new electromechanical features that provide easy mounting, better performance (up to 3-db system gain for greater range; improved signal-to-noise ratio). WHAT'S OLD? Install less than 30 inches, for vehicle rooftop mounting without damage to or from overhang structures. Theory: still a design based on the rf, inductive, transformer-coupled, high-gain theory . . . for higher transmission efficiency, extra-high-gain reception, and relatively equal transceiving characteristics in all directions. Guarantee: still with a money-back performance guarantee.

YOU CAN'T GO WRONG...If you're designed for you. Request Bulletin a demonstration today! Calibration La Puente, Calif.

in mobile, Class D, 27-mc operation, the Stinger ST-27 is SM-101, or see your franchised Stinger distributor for Standards' Stinger Products, Box 2315, City of Industries,



The ULTIMATE HE-20

- JIM KYLE, 10W0901 -

Last month, you may have noticed in the back of the magazine a reader

survey card.

The returns poured in—and we were slightly surprised (and greatly gratified) to find that "Project Custom" which we had been working on for six months was the hottest single subject in CB radio!

"Project Custom", in case you hadn't guessed, refers to the customization of Lafayette's popular HE-20 series of

transceivers.

At this point, a slight comment might not be out of order. While rigs from many other manufacturers offer more features than do the HE-20 family, this little rig packs a powerful punch! Don't underestimate it . . . and with the modifications described here, it easily justifies the label "the most advanced rig on the air today."

We converted the HE-20A; now, of course, the HE-20B is the current model. The modifications described here will also work with the HE-20B, but it's possible that the step-by-step de-

tails might differ a bit.

The biggest single problem in doing this modification job, frankly, was to find points which could stand improvement. Power output was already up with the best of them, and transmitter audio was also excellent. This left only the receiver and the metering circuits (plus the power supply) as areas where modifications might be profitable.

We started in the receiver—and that's where we came up with the biggest

single improvement.

As shipped from the plant, the HE-20 has a series-shunt noise limiter circuit. While it's as effective as most standard ANL circuits around these days, it doesn't do much for really bad ignition noise. Since we knew of not just one but two unconventional ANL circuits

not in use by any manufacturer, we decided to modify this region first.

For a time, we considered using a "rate-of-change" limiter (first described in this country in the April, 1961, issue of 73 Magazine by CBH Tech Ed Kyle) but after running some tests comparing the R/C limiter to a Japanese circuit, we found that the Japanese design (called the Makino circuit after its designer) offered vastly improved performance with a much simpler circuit. So we used it—and this is the first widely-read description in this country of the Makino circuit!

To install the Makino limiter, first take the HE-20 chassis out of the case by removing the screws on bottom and at the top of the front panel. Place it

on the workbench upside down.

Next, locate the socket for tube V5 (the 6T8). Remove all connections from pins 1, 2, and 3 of this socket. Remove 1-meg resistor R4 (brown-black-green color code) from the set and place it aside to use later. Remove the green wire from terminal 1 of IF transformer T3 (the other end of this wire did go to pin 1 of the tube). Also remove the green wire from Pin 2 to C4, and throw away. Disconnect the lead from 470K (yellow-purple-yellow) which connects to capacitor C4. Finally, clip out 220K resistors R2 and R3 (red-red-yellow) and place them gently in your junkbox.

At this point, you have ripped out the complete detector-ANL circuit; let's put it back in the Makino circuit.

First, connect the "plus" or cathode end of the 1N34 diode (which originally went to pin 3) to terminal 1 of T3 and solder.

Next, connect the free end of R5 to ground. Connect the free end of the diode to the ungrounded end of C4 (this is the place where R4 and R5



BROWNING COMPACT GIVES YOU MORE M.P.D.

(Miles Per Dollar)

Designed for use with Browning's R-2700-A, the Compact gets your signals "there" without any "extras". You get full 100% modulation; full 5 watts input; the same R.F. lineup as Browning's popular S-NINE and 23/S-NINE; push-to-talk microphone; front panel switching of 10 channels plus an auxiliary socket for seldom-used crystals. Buy now—take advantage of Browning's combination price. The new Compact transmitter makes possible a low cost base station that provides greater signal strength for new dimensions in CB performance.

Here are just a few of the many top-quality features found in a Browning Compact!

PI-network circuitry for maximum transfer of energy to antenna.

crystal-controlled transmitting channels.

Transmitter comes with cables to plug into R-2700-A receiver, ready to go on the air.

"On the Air" indicator.

Cabinet styling matches R-2700-A receiver.

OTHER BROWNING CB UNITS:

R-2700-A—Base station receiver

S-NINE—Base station transmitter

MOBILAIRE—Mobile transceiver

WRITE:

SEND FOR YOUR NEW BROWNING ALL-PRODUCTS CB CATALOG TODAY.



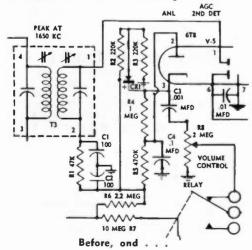
BROWNING LABORATORIES, INC. Dept. H 100 Union Avenue, Laconia, N.H.

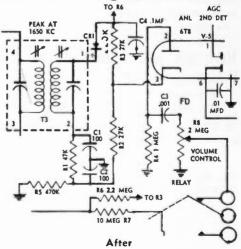


Locoting Ports To Be Rewired

originally were connected). Connect a new 27K resistor from this same terminal to pin 3 of the tube socket, and another 27K resistor from pin 3 to the

junction of R1, R5, R6, and C2. At the same time, before soldering, remove R6 from this terminal and connect it instead to the ungrounded end of C4.








Oealers: A limited number of Authorized Hallicrafters Oealerships are available in some territories, See your Hallicrafters distributor, representative, or write to: The Hallicrafters Co., 4401 W. Fifth Ave., Chicago 24, III.

Now, connect R4 (the 1-meg resistor put aside earlier) from pin 2 of the tube socket to ground, and connect the free end of C3 to pin 2 also and solder. The conversion is completed.



Ports After Chonges

Before the change, we found an "S-5" noise level in the test Rambler wagon with the engine running. After the change, the noise level did not change with the engine on or off (although a few faint clicks will still get through) and we copied signals which weren't strong enough to deflect the meter needle at all-they were now perfect

With the noise limiter cleaned up, we went to work adding the "frills." The first of these was a crystal spot-

ting switch.

If you use only the "fixed" receive positions, this won't help you muchbut if you're like us, you occasionally have need to contact someone who is not on your own channel. Then, a spotting switch makes it easy to find your own frequency come standby time, or to check for other users.

To make this modification, first decide where on the front panel you want to put the switch. We put it just to the the right of the tuning knob—but this space, on the HE-20B, is used by the

squelch control.

When you decide where, drill a ¼inch hole through the panel at the right place and mount a Lafayette no. SW-76 miniature switch in this hole.

Now, go under the chassis and locate the socket for tube V7 (the 6AW8). Connected to pin 2 of this socket is a

47K resistor (yellow-purple-orange). The other end of this resistor connects to a .001 mf capacitor, to a 56K resistor (green-blue-orange), and (through a length of hookup wire) to the transmitreceive relay and other circuitry.

Disconnect this resistor where it connects to the other components but leave it connected to pin 2. Run a wire from the now-free end of this resistor to the center terminal (on one side) of the new switch. Run a wire from one outside terminal of the switch back to the other components where the resistor was originally connected, and another wire from the other outside terminal to any convenient ground connection on the chassis.

Now, in one position, the unit will operate just as always before. With the switch in the other position, the transmitter oscillator will put out a marker signal (which won't reach the air) so you can find your channel with the receiver.

And there you have it! The ultimate transceiver with everything you could possibly want on your HE-20 series transceiver, courtesy of the CBH Lab and technical staff. 10-7

HIDDEN TRANSMITTER

(Cantinued fram Page 14) ticeable. With strong signals, the a.v.c. in the receiver tries to smooth out the variations in strength.

Other Uses—CB transmitter hunts are a whale of a lot of fun! They can be the glue that sticks your club together and the magnet that draws new members. Put a lot of work into organizing the hunt so that it runs

smoothly. The word will get around. There is another equally important use for the transmitter hunt. Each town has their "nonconformist" who insists on generating blank carriers, whistling and coughing to create deliberate interference, etc. After a few transmitter hunts you will be able to pin these "clowns" down in very short order! The fact that you are preparing to intercept them, discourages all but the real "weirdies."

That's the CB hunt story. Let's hope you have a ball and "tally-ho".

MARK Static Sheath*

Eliminates Noisy Precipitation Static*...Improves Signal-to-Noise Ratio Affords up to 20 db Operating Gain . . . Increases Receiver Sensitivity Extends Intelligible Coverage. Easiest to install.

INCREASE COVERAGE

MARK IT SUPER BEACON FIXED STATION ANTENNA with exclusive Static Sheath*

Design advantages of the new MARK II now make it possible to step up the efficiency of your CB operation, and maintain clearer communication over greater distances. 19 feet overall, the omni-directional MARK II makes fullest use of the 20-foot legal length limit. Requires no radials or skirts. Provides 1 db gain over ground plane antennas. Employs a full half-wave radiator voltage fed through a special launcher-matcher cable section for excellent impedance match over the entire citizens band. Low angle radiation insures utmost efficiency and maximum contact with mobile units.

Improved mechanical features and extra-rugged base support pipe add to its reliability. Simplified clamp mounting makes installation easy.

*Precipitation Static is caused by charged particles in the air impinging in a continuous stream on metal antenna radiator surfaces. It is revealed by a continuous hissing background noise. The patented Mark Static Sheath' is a tough, durable, dielectric plastic covering that acts as an electrical insulator and eliminates static interference caused by the precipitation effect.

MARK HW HELIWHIP®* MOBILE and MARINE ANTENNAS Top-Loaded, 50-Ohm Load . . . with Static Sheath *

Shortened mechanical structure and other Mark features bring new efficiency. new compactness, new convenience to CB communication. Molded Fiberglas, with Static Sheath. Designed to replace lengthy stainless steel whips. Far superior to whip and loading-coil combinations. Can be located on upper portion of vehicle such as trunk lid, cowl, fender or hood to obtain proper ground plane. Single-hole mounting. 18', 3', 4' and 6' mobile models. Heliwhip Marine Antenna (6' long) eliminates need for metal ground plane.

See Your B & K Distributor or Write for Catalog HW19-CB

*U.S. Pat. 2,966,679 U.S. Process Pat. 2,938,210



MARK HELIWHIP®*

Another Fine Product Line by

B&K MANUFACTURING CO.

Dept. CB-5, 1801 W. Belle Plaine Chicago 13, Illinois



Power Output Meter

- STAFF -

One of the simplest, yet most useful, items of test equipment for any CB operator is a power-output meter.

With such a meter, you can tell instantly if your transmitter is working properly with good efficiency—and also whether the modulator is doing its job right!

Best of all, the meter can be built for less than \$10, in just a couple of

hours.

Basically, a power-output meter consists of a dummy load which looks to the transmitter just like a good antenna, plus an RF voltmeter which measures the voltage across the "antenna". Since power is proportional to voltage in any given circuit, the voltmeter can be calibrated directly in watts.

To use the CBH power meter, simply disconnect your antenna lead from the rig and connect the power meter to the transmitter in its place. Turn the transmitter on, and read power output in watts directly from the scale.

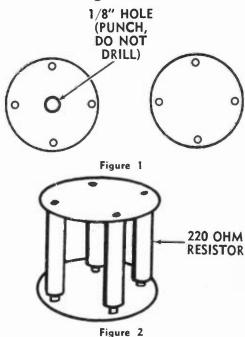
Electrically, the power meter is exceptionally simple. Mechanically, it re-

quires a bit of care.

In the first place, ordinary resistors have quite a bit of inductance associated with them (that's the nature of the beasties)—and this inductance must be eliminated.

To do this, we make the dummy load part of the meter from four 220-ohm 2-watt composition resistors mounted between two discs of metal . . . The tops of two tin cans may be used; this material takes solder well and is easy to cut, as well as being easily obtainable anywhere.

Make the discs one inch in diameter, and punch four holes in each disc as shown in Figure 1. Then thread the leads from one end of each resistor through the holes in one of the discs. drawing the resistor up to 1/16 inch from the metal, and solder. Cut off the excess lead. Now repeat the operation with the other disc and the remaining leads; the finished unit should appear as shown in Figure 2.




At this point, cut and drill the box for the meter and the input connector as shown in Figure 3. Mount the input

connector in its hole, and attach the dummy load assembly with a sheetmetal screw through hole A. Mount a 3-terminal tie point strip with a 6-32

machine screw at hole B.

Now comes the tricky part; if you want a direct-reading scale, make a photo copy of the meter face shown in Figure 4. Now disassemble your meter —CAREFUL, those tiny screws get away pretty easily!-and remove the existing scale plate. Be very cautious



COURIER MOBILAB?



write for free brochure

\$189.50

Slightly higher west of Rockies

This is the new Courier 1 mobile electronics center . . . a traveling CB communications laboratory available for your inspection, use and education at rallies, shows, clinics, meetings and special events. We cordially invite you to drop us a line, telling us when your club or association is having a big event and we'll try to be on hand with the mobile lab. You'll find it to be a carefully designed, precision engineered rolling CB center that will help solve any CB problems. It's also our way of helping you prove to yourself that the Courier 1 is, by far, the one outstanding transceiver available anywhere! Here are some of the "Mobilab's" features:

- Equipped with 3 Courier 1 CB units,
 3 antennae, audio amplifiers, Variac, scopes,
 meters, microphones, P.A. System, etc.
- Checks and measures any unit from any source for modulation, power output, DC current, standing wave ratio.

electronics communications, inc. 325 no. macquesten pkwy, mt. vernon, n. y.

Scoop From Horizons!

CB AT THE Parts

- Staff -

Every year, in the month of May, the Electronics industry puts on its best bib and tucker and heads for the Windy City (Chicago). The annual May Ports Show usually brings out some 500-750 manufacturers who take booth space to show-off their new equipment for the coming 12 month period. The show is principally for distributors of electronics gear, CB not excepted, and distributors were there by the thousands! The manufacturers were out to introduce (and take orders for) their new gear, the distributors were there to see what "other brands" have to offer and perhaps form a new affiliation or two towards stocking new or better equipment for their area.

CB Horizons was on hand to take secret photos and con secret information from manufacturers and engineers, about the newest of the new gear. Our report follows.

Much of the equipment we saw or heard about will not be on the market for several months. In many cases manufacturers brought engineering proto-types or lab mock-ups of their new gear because production line runs are not scheduled to start until late summer or early fall. So don't run down and badger your poor dealer for this new gear just because you see it in print here. It moy be some months away yet!

NEW TRANSCEIVERS

The Hommarlund Monufocturing Co., 53 West 23rd Street, New York 10, N.Y., was on hand with a very novel approach to 23 channel operation. Called the Hommerlund CB-23, this transceiver is a dual conversion superhet receiver, has squelch, S-meter, personal listening headphone jack, and vernier tuning control for fine tuning of the receiver. Using a unique approach to crystal control, every channel (23 in all) is at your fingertips on a directly read window dial that allows you to read in large numerals only the channel you are switched to. It will operate on both 117 vac and 12 vdc. Tentative release date is late summer or early fall. No photo is immediately available but the rig is swell looking

Webster Monufocturing, 317 Roebling Road, South San Francisco, California has a beautiful new design that stopped the show in their wing of the exhibit area. The model "440" is under the Bandspanner label (same as used on Webster's high quality CB antennas) and offers the following features: 10 crystal controlled transmit or receive channels, with tunable receiver; dual conversion receiver with 12 vdc or 115 vac operation; automatic noise limiter, automatic volume control, squelch, S-meter (which also indicates antenna current and modulation percentage). The rig really should be shown in color.



The sideboard finish is polished walnut and the front ponel is polished aluminum in soft blue and oranges. As Webster's Jim Ryan said, "here is a rig that even the most exacting wife can't say 'get that piece of radio gear out or here!' about." This is a late summer item.

Vocaline Company of America, Old Saybrook, Connecticut has a new tunable transceiver which covers all 23 on receive and five fixed transmit/receive channels. A sixth position on the front panel crystal switch includes a crystal



socket on the front panel for "quick-change" of your transmit channel without disturbing the innards of the transceiver. This unit has the same fantastic squelch (85 db of squelch range!) that the PT-27 unit does.

Codre Industries Corp., 20 Valley Street, Endicott, New York captured the attention of distributors with their new 2 watt portable hand held transceiver. The C-75 unit is two channel, crystal controlled, all transistorized, with novel plug-in module board construction. We saw a very impressive demonstration of the unit's ability to peg field strength meters of the same range as 5 wott transceivers (using identical whip antennos). The engineer behind the project told us a new method of exact matching the transmitter to the self enclosed telescoping whip makes for a very high transmitter efficency. The surprise is the price—\$109.50! Hold on though, this is a late summer availability item. Write Joe Gibbs anyhow for the full pre-release scoop.

Cadre also showed a new two-way Radio-Pak (model 500-1) for the Cadre 500 series transceivers. This Radio-Pak houses six volt nickle-cadium batteries for up to 8 hours of emergency

operation, and includes a telescoping whip, corrying handle and convenient mounting accessories. The unit, with Model 500 5 watt transceiver, weighs in at less than 10 pounds. Price is \$53.95 with botteries.

The Sonor Rodio Corporotion, 73 Wortman Avenue, Brooklyn 7, New York disployed their new 5 watt dial conversion rig complete with S-meter and illuminated ponel. The new unit is in an oluminum case making for lightweight carrying, and includes a push-button crystol spotting switch and low-poss filter for TVI. A very attractive rig with the usual fine Sonor quality for \$229.50.

ANTENNAS

The Tenno Monufocturing Compony, 7580 Gorfield Blvd., Cleveland 25, Ohio has come up with a mobile CB ontenno product that we have been advocating for some time. This is a completely automatic motor driven CB mobile ontenno that roises and lowers from a switch inside the car! Just flip the switch and the top loaded antenna extends to 55 inches. Flip the switch the other way and you have a whip only 9½ inches long! This antenna mounts at any convenient antenna location including the front bumper where the standard auto antenna mounts. The small motor operates from 12 volts, or in other words, your car's electrical system.

You can get the straight dope on this new product by writing to Don Blech at Tenna

Company.

Shokespeore (Columbio Products Compony, RFD 3, Columbio, S.C.) has a very snazzy looking top-loaded WONDEROD whip at just \$5.75. The all fiberglass ontenna is four feet long, lean looking, rugged and built to resist every known form of antenna destruction. Its screw in base mounts into all standard springs or mounts and is designed for either replacement applications or new installations. Write to J. Hilton Parsons at Columbia about this one.

ACCESSORIES

Three new accessories were available and each stole the show completely. Fartunately for us,

none are competitive!

E. F. Johnson Compony, Waseca, Minnesota brought aut their new selective calling system. As the photo shows, this unit mounts along side the Messanger (or ony tronsceiver) and performs as follows: With the Tone Alert connected in, your own transceiver stays completely quiet until your own units call you. Your own units also have one, and when the proper switch is thrown the transmitter on the other end of the line puts out special code signals which turn on your receiver squelch allowing you to hear the station calling. If you aren't on hand to answer your unit's call a neon bulb on the tone alert lights and stays lit until you answer the call. Very ingenious! This is the present-day ultimate onswer to skip interference and the annoying chitchat of the band when you only want to be contacted by your own units. Complete silence except your own units! Several coded calls are available to prevent more than one system from using the same code in the same region. The Tone Alert will cost you \$59.95, and is available for both 115vac/6vdc and 115vac/12 vdc. Write to Art Taylor at Johnson about this one.

Antenno Specialists drew a huge crowd to see their fantastic 'Black-Box' antenna Power Booster. This godget mounts right at your antenna with the feedline from your transceiver going up to it, through it, and then on to the antenna (any antenna-ground plane, beam, etc.). Inside the antenna mounting portion of the unit are four tubes that make up for the loss in your feedline by boosting your transmitter power 10 db, and on receive boosting the received signal 20 db! In other words, on transmit we have a




AS/P Block Box and Milt Friedberg

new final amplifier which mounts at the antenna so you won't lose ony of that preciaus 3.5 watts out put before feeding the antenna. On receive we have a signal preamplifier which boosts the signal at the antenna, before it is made weaker by the coax feedline on the way to your transceiver-receiver. Net result? Greatly improved efficency all the way around. Price is \$79.95 and the model M-82 should be available at your AS/P dealer soon after you read this.

TELco (Topetone Electronics Lobs, Inc.) 99 Elm Street, West Newton 65, Massachusetts has an equally fascinating accessory. Its called the



TELco Citizens Bond Chonnel Monitor. As the sketch shows, this unit uses a cathode ray tube (Continued—Page 55)



Ever hear of "PICON"? That's "Washingtonese" for a phrase from the Communications Act—"public interest, convenience, or necessity"—which lists the three points which must be considered before any radio license of any sort can be granted by the FCC.

Maybe you hadn't heard of PICON

Maybe you hadn't heard of PICON before, but the gang in Washington State CB Association (Seattle, Wash.) are serving it to the best of their ability

this summer!

It started on April 15, and continues through the next six months, these CB'ers are monitoring Channel 9, 24 hours a day, to help handle traffic in conjunction with the Seattle World's Fair, Century 21.

The association, composed of members of the CB Minutemen (Seattle), the Capital CB'ers (Olympia), and the Evergreen Area CB Association (Everett), is one of the largest organized CB networks in the nation.

If you are planning to visit the Fair, it might be a good idea to drop a line to the WSCBA, P.O. Box 6206, Seattle 88, for a list of monitoring stations and other information. They'll be happy to hear from you!



Some of the CB Minutemen and Evergreen Area CB Association members responsible for World's Fair CB Manitoring. L to R, 14W2109, 14W-1491, 14W1246, 14Q1181, 14W1016.



CB'er Jack Hudsan, 14Q0283, Vice President af Capital CB'ers, Olympia, Washington.

CB BOW TIE

- STAFF -

If you are an apartment dwelling CB'er, or you live in an area where any outside antenna, even the standard ground plane or vertical half wave, cause neighbors to point at your house with scorn and mutter "there's the thing that messes up my televison," you have problems!

If you aren't causing TVI, but the neighbors still accuse you of deviltry because of your antenna, here is just the ticket for you. The Bow-Tie loaded dipole antenna is designed to look like a TV antenna (at least the standard TV viewer won't know the difference) and it is in fact constructed from a standard TV antenna of a type familiar to every suburbanite.

The Bow-Tie is a 'loaded' antenna. In other words it is not full size. In fact it is far from full size. To make up for its 'shortened condition' the antenna is coil loaded at the center. Except for the loading coil, it may be considered to be a standard dipole, with one minor modification. Its fan elements tend to broadband it, thereby giving you a flatter (lower) SWR across the 23 CB channels.

CONSTRUCTION

The parts list for the Bow-Tie CB antenna is listed below. The total cost will be under \$5.00, with the major expense being the standard conical TV antenna. It should not cost you over \$3.50, and the odds are very good you can buy it for considerably less or get it free from the junk pile of a local TV shop. In the absence of a conical antenna, you can build your own fan shaped elements from scrap aluminum.

Diagram 1 shows the actual electrical design of the CB Bow-Tie. Note this is not a folded dipole antenna but actually a standard dipole, with a loading coil in the center. The antenna is coupled to the coaxial feedline with three turns of no. 14 plastic covered wire. Be certain you use insulation covered wire here—bare wire will short out to the B & W link, causing some pretty severe problems!

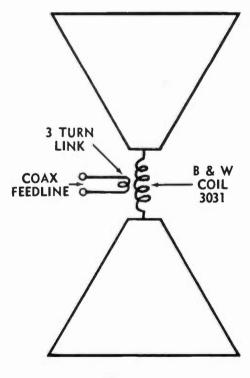


Diagram 1

FIRST

Cut the rear element (reflector) from the conical boom. If your particular conical happens to have triple elements

THE MAC-67 "GUT-R MOUNT"

NOW! A Retractable CB Antenna Mount Designed for Optimum Gain & Coverage



This new precision-built mobile antenna mount from McCullough-Aero Corp. enables you to achieve maximum gain and coverage with a car roof level antenna—WITHOUT DRILLING HOLES IN YOUR CAR TOP! The "GUT-R MOUNT" positively locks antenna in position; won't dip even at high speed! Collapses and locks down . . . for camplete versatility. The "GUT-R MOUNT" attaches easily and quickly to your car's rain gutter. Any standard 3/6" 24-thread whip mounts on the "GUT-R MOUNT" in just seconds. All steel and aluminum construction, ruggedly built to take a tremendous beating! For better mobile coverage with a roof-top antenna—get the new "GUIT-R MOUNT".

from McCullough-Aero Corp. Just \$9.95 pastpaid, or send \$2.00 and your "GUT-R MOUNT" will be shipped C.O.D. (Clip coupon on page 44.)

- RETRACTABLE—at a touch of your hand. Enables you to have your car washed or put in garage without removing antenna.
- RUGGED—sturdily built of steel and aluminum to give you years of service. Supports torque and whip of a 102" steel antenna.
- POSITIVE LOCK—won't allow antenna to slip back while driving. Only releases when you disengage it.
- NATURAL PLANE—car top is a natural plane which will increase antenna efficiency.
- □ ADAPTABLE—fits any standard whip with ³/₈-24 thread.

NO OTHER MOUNT CAN MEET THESE SPECIFICATIONS!

DEALER INQUIRIES INVITED

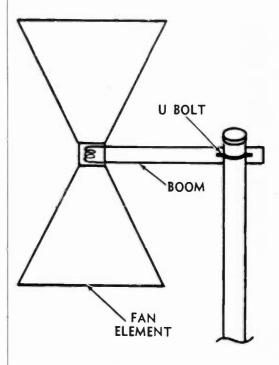
McCULLOUGH E CORP.

ELECTRONICS

DIVISION

TO ORDER USE COUPON—\
ON PAGE 44 ———

on each side on the "fan", remove the center element. Now re-drill the boom for the U-Clamp on the conical two inches down from the end from which you have removed the TV reflector element, so the holes line up as shown in figure 2. You will be rotating the boom 90 degrees, as shown, so as to vertically polarize the fan elements as figure 2 shows. The boom, as you know, is drilled so as to mount the antenna in the horizontal pattern. This you have just changed.




Diogram 2

With the boom re-drilled for vertical mounting, and the center element removed from the front of the "fan" we are ready to go to work on the dipole itself. Measure out 48 inches from the inner side of the mount. Chop off the four elements at this point on each, with a hack saw. Now flatten the outer

Bow-Tie Ports List

- 1-standard TV conical antenna
- 1—Barker and Williamson no. 3013 miniductor coil (12 turns no. 16, 1 inch diameter, 3 inches long)
- 2—ceramic stand-off insulators, 1 inch high
- 1—2 terminal tie point miscellaneous hook-up wire

end of the cut elements for 1 inch. From the discarded aluminum elements cut two 30 inch pieces and fashion them to form the ends of the Bow-Tie as shown electrically in figure 1. Flatten the ends for 1 inch on each 30 inch piece (a vise is recommended for flattening the aluminum). Drill the 30 inch pieces and the ends of the 48 inch fan elements for a size of machine screws you have on hand. 6-32 is recommended. Mount the 30 inch end elements to the 48 inch fans with these screws.



Close up-coil mounting

Now mount the two 1-inch stand-off insulators 3 inches apart on the insulating board. The Miniductor coil is mounted on these insulators as photo 2 shows. One end of the Miniductor is connected to one of the antenna sections with a short length of bare no. 12 or 14 wire. Drill and mount a machine screw through the end of the antenna element. Form a loop with the short piece of no. 12 or 14 wire and hook it under the metal screw assuring a good electrical connection between the end of the Miniductor coil and the fan element. The second side of the antenna element is connected to a like piece of wire, mounted under a machine screw mounted in turn on the inside edge of the fan element, and then tapped up on the coil approximately ½ turn from the insulator.

(Continued—Page 51)

Enjoy A New Standard Of Performance With The MILEAGE MAKER,JR. ANTENNA By



Creative Products, Inc.



ADVANCED MATERIALS AND PROVEN TECHNIQUES BOOST CB PERFORMANCE

As a companion to the sensational Mileage Maker antenna, Creative Products, Inc., introduces the Mileage Maker, Jr. This new, shorter (54") antenna offers many important benefits.

The Mileage Maker, Jr., is a center loaded fiberglass antenna produced by a patented process. It features a continuous fiber, solid rod, construction for maximum strength and high stiffness to weight ratio.

The fiberglass — embedded conductor design assures protection from precipitation static.

The Mileage Maker, Jr., is a mechanically superior antenna with efficiency increased to a new high . . . resulting in exceptional clarity and distance. To enjoy better CB performance, order the Mileage Maker, Jr., today.

See your Dealer for the CPI line

CREATIVE PRODUCTS INC.

6944 Plainfield Rd. Cinn. 36, O. Ph. SY 1...0030 Distributorships available in same greas





THE EV //4 Inside Story

Take a look inside the new E-V Model 714 mobile microphone. Neat...simple...rugged. Built to last a lifetime of hard knocks!

Protected by an unbreakable Cycolac* plastic case that feels comfortable in either hand and at any temperature. Inside, a tough ceramic element that's *T.M. Borg Warner

always ready to give you smooth, peakfree sound that adds to your effective power. Just touch the switch. (A switch that easily survives over half-a-million on-off cycles of testing!)

There's 35 years of microphone engineering leadership inside this new microphone. That's why we can tell you

that the 714 is better than any other CB microphone . . . and prove it!

Prove the quality of the 714 on your own rig! Take advantage of the free demonstration now being offered by your E-V distributor. Find out for yourself what just \$9.90 (suggested net) will buy... complete satisfaction!

ELECTRO-VOICE, INC., Commercial Products Division, Dept. 622CB, Buchanan, Michigan

Electro Voice

Your nearby E-V distributor will put an E-V Model 714 in your hands for a FREE demonstration. Visit him today!



ARKANSAS Little Rock—Carlton-Bates Company, 1210 East 6th St.

CALIFORNIA

CALIFORNIA
Beriteley—Focific Rodio Supply, 2801 Shattuck
Berteley—Pocific Rodio Supply, 2801 Shattuck
Berteley—Electronic City, Inc., 4001 West Burbank Blvd.
Garden Grave—Giant Electronics, 13225 Morbor Blvd.
Los Angeles—Rodio Product Soles, Inc., 1501 S. Hill St.
Oakland—Brill Electronics, 610 East 10th Street
Orongevole—Stroyer Electronics, 9353 Greenback Ln.
Socromento—Zackii, 1020 14th Street
San Jose—Peninsulo Electronic Supply, Inc., 656 S. 1st St.
Van Nuys—Valley Electronic Supply, 17647 Sherman

CONNECTICUT
Bridgeport, Inc., 2465 Main St.
Hartford—Hatry of Hartford, 100 High Street
New Hoven—Hatry of New Hoven, Inc., 36 Howe Street
New Hoven—Radio Shock, Inc., 230 Grown Street
New London—Aikens Electronic Supplies, 531 Brood St.
Stamford—Radio Shock Corp., High Ridge Rad
West Hartford—Radio Shock Corp., 39 South Main St.

FLORIDA

FLORIDA
Jacksonville — Hoyt High Fidelity Center, 3582 St. Johns
Miami.— East Coast Electronics, Inc., 1900 NW Miami Ct.
Miami.— Electronic Wholesolers, Inc., 9390 NW 27th Av.
Miami.— Walder Electronic Distributor, 1801 NE 2nd Av.
Miami.— Walder Electronic Distributor, 1801 NE 2nd Av.
Sarasota — Hess Sound & Electronic, 1015 General
Spaotz Blvd., Bradenton-Sorasota Airport
Tampa—Leader Elect. Dist. Inc., 3411 S. Dale Mabry
Winter Park — Martin Electronics, Inc., 1220 Oronge Av.

ILLINOIS

RLINOIS

Benton—Lompley Radio Company, 452 E. Church St.
Chompoign—Electronic Parts Co., 905 Neil St., South
Champoign—Vork Radio & Television, 200 E. University
Chicago—Allied Rodio Corp., 100 N. Western Ave.
Chicago—Allied Volce & Vision, 921 North Rush Street
Chicago—Evergreen Allied Hif Filer, 2025 West 95th
Chicago—Newark Electronics Corp., 223 W. Madison
Chicago—Newark Electronics, Inc., 1145 Malsted
Chicago—Newark Electronics, 18 E. Proirie St.
Evanston—Allied Mif Fi Stores, 602 Davis Street
Konkake—York Radio & Television, 222 E. Maple
Maline—Lofgren Distributing Co., 1202 Fourth Avenue
Oak Park—Allied Voice & Vision, 7055 W. North Ave.
Oak Park—Melvin Electronics, Inc., 541 W. Madison St.
Peoria—Klaus Radio & Electric Co., 403 East Lake
Rockford—J & M. Radio & TV Supply, 1133 Roitrad
Springfield—York Radio & Television, 350 N. Walnut
INDIANA

INDIANA Kakoma— George's Electronic Supplies, 320 W. Superior Marian—Mabile Radio Supply Co., 507 N. Washington

IOWA
Burlington—Union Supply Co., Inc., 231 South Third
Council Bluffs—World Radio Lab., 3415 W. Broadway
Davenpart—TCR Distributors, 1205 E. River Drive
Des Moines—Mid-State Dist., Co., 1201 Grand Avenue
Des Moines—Radio Trade Supply Co., 1224 Grand Avenue
Lowa City—Waadburn Sound Service, 218 East College
Sioux City—Molstad Distributing Co., Inc., 208 4th St.

Wichito-Radio Supply Ca., 115 Laura

Alexandria—Central Radio Supply Co., Inc., 601 N. 3rd Lafayette—Ralph's of Lafayette, Inc., 3004 Cameron New Orleans—Radio Ports, 1112 Magazine Street

Bangor—Radio Service Laboratory, 23-25 Palm Street Portland—Cammercial Distributors, 50 Diamond Street Partland—Radio Service Laboratory, 1004 Cangress St.

MASSACHUSETTS

MASSACHUSETTS
Boston—DeMambro Radio, 1095 Cammanwealth Ave.
Boston—Lafayette Radio Corp., 110 Federal Street
Boston—Radio Shack Corp., 167 Washington Street
Boston—Radio Shack Corp., 730 Commanwealth Ave.
Braintree—Radio Shack Corp., South Shore Plazo
Foll River—E. A Ross and Company, 341 Columbio St.
Lawrence—Alco Electronics, 31 Wolcott Avenue
North Adams—Electronic Supply Center, 32 River Street
Randolph—Graham Radio Inc., 1103 North Main St.
Reading—Graham Radio Inc., 505 Main Street
Saugus—Radio Shack Corp., R.R. 1, NE Shapping Ctr.
Tewksbury—Coswell's Electronics, Main Street

MARYLAND

-Standard Electronics, 301 Snow Hill Road

MICHIGAN

MICHIGAN
East Lansing—Tope Recording Ind., 1101 E. Grand River
Grand Rapids—Bursma Radio Supply, 870 Grandville
Grand Rapids—Radio Ports, Inc., 5425. Division Avenue
Grand Rapids—Warren Radio Co., 24 Lagan St., SW
Holland—Bursma Radio Supply, 491 Chicago Drive
Kalamazao—Bursma Radio Supply Campany
Kalamazao—Warren Radio Co., 1710 S. Westmedge
Muskegan—Bursma Radio Supply, 773 Apple Street
Muskegan—Electronic Distributors, Inc., 1845 Peck St.

Jackson—Cabell Electric Company, 422 South Porish Jockson—Swon Distributing Co., Inc., 342 N. Gallatin St.

Konsas City—Burstein-Applebee Co., 1012 McGee St. St. Louis—Interstate Ind. Electronics, 8406 Olive St. Rd. Usuis—Tam Brown Radio Co., 3924 Washington Blvd. St. Louis—Van Sickle Radio-Electronics, 1113 Pine St.

NEW HAMPSHIRE

Concord—Evans Radio, Inc., P.O. Box 312
Manchester—Radio Service Lab., 670 Chestnut Street

NEW JERSEY
Little Silver—Coast Electronics Dist, Inc., 50 Birch Ave.
Mountainside—Federated Purchaser, Inc., 1021 US 22
New Brunswick—William Radio, 265 Woodbridge Ave.
Paramus—Lafayette Electronics Carp., 182 Route 17
Union City—Nidisco, Inc., 2812 Hudson Blvd.

NEW YORK

NEW YORK
Albany—Seiden Sound, Inc., 335 Central Avenue
Flushing—Stuart Electronic Dist., Inc., 79-12 Parsons Blvd
Jamaica—Lofogetle Rodio, 165-08 Liberty Avenue
Kingston—Greylock Electronic Dist., Albany Ave. Ext.
Middletown—Certified Electronics, Wickham Ave., Ext.
New York—Airex Rodio Corp., 85 Cortlandt Street
New York—Bruno-New York, Parth Div., 460 W., 34th
New York—Harrison Rodio Corp., 225 Greenwich St.
New York—Harrison Rodio Corp., 225 Greenwich St.
New York—Harrison Rodio Corp., 225 Greenwich St. Watertown-Watertown Electronics, Inc., 680 Mill St.

Chorlotte— World Electronics, Inc., 1415 S. Tryon St. Greensboro—Southeastern Radio 404 N. Eugene St. Raleigh—Southeastern Radio, 414 Hillsboro

OHIO

OHIO
Akron—Olson Electronics, 69 West Stote
Cincinnot!—Coston Rodlo & Television, 2345 Ferguson
Cincinnot!—Holub and Hagg Co., 1400-02 Sycamore
Cleveland—Broodway Electric, 6207-09 Broodway, 5E
Cleveland—Broodway Electric, 6207-09 Broodway, 5E
Cleveland—Superior Electronic, 5403 Prospect Ave.
Cleveland—Superior Electronic, 5403 Prospect Ave.
Cleveland—Forneas Electronic, 5401 Frospect St.
Mansfield—For Radlo Parts Co., 537 Park Avenue E.
Marion—Servex Electronic, 224 N. Prospect St.
Toleda—Lifetime Electronics, 1501-05 Adoms St.
Washington, C. N.—Hutch & Son, 839 Columbus

OKLAHOMA Tulsa—Radio.

-Radio, Inc., 1000 South Main Street

Albany—Oregon Hom Sales, 410 West First Avenue

PENNSYLVANIA

PENNSYLVANIA
Altoono TV Supply Inc., 1720-22 Union Ave.
Frie—Warren Radia, Inc., 1313 Peach Street
Greensburg—General Electronic Dist, Inc., 210 Jamison
Kitlanning—Barrons Radio Supply, 1st. 422 & 28 W.
Philadelphia—Raymond Radio Co., 913 Arch Street
Philadelphia—Raymond Rosen & Co., Porkside at 51st.
Pithburgh—Hall Radio Labs, 770 Washington Road
Pithburgh—Radio Parts Co., Inc., 6401 Penn Avenue
Pithburgh—Tydings Company, 933 Liberty Avenue
State College—Alva Electronic Dist, Inc., 1035. Pugh St.
Wilkes-Barre—Communication Eng. Corp., 41 Franklin

RHODE ISLAND

Cronston-Radio Shack Corp., 1301 Reservoir Ave.

SOUTH CAROLINA

Columbia - Dixle Radio Supply Co., Inc., 1628 Laurel St. TENNESSEE

Memphis-Glenn Allen Company, Inc., 1148 Union Ave. TEXAS

Dallas—Crabtree's Wholesale Electronics, 2608 Ross Lubback—R & R Electronic Supply Co., 1607 Ave. "C Texarkano—McCulach Wholesale TV, 1222 Main St.

VERMONT

VEKMONI
Bennington—North Radio Ca., 124 N. Bennington Rd.
Burlington—Radio Service Laboratory, 703 Pine Street
Burlington—Vermont Appliance Ca., 44 Lakeside Ave.
Rutiand—Rutland Auto Supply Ca., 138 State Street
White River Junction—Electronic Supply Inc.

VIRGINIA

VIRUNIA
Arlington—Key Electronics, 100 South Wayne Street
Danville—Wamack Radio Supply Co., Inc., 513 Wilson
Hampton—Buckroe Electronics, Inc., 815 Buckroe Street
Narfolk—Radio Supply Co., Inc., 711 Granby St.
Roanake—McKnight Electronics, 405 Shenandooh, NW

WASHINGTON

Kennewick—Columbia Electric, 406 North Fruitland Spakone—Northwest Electronics, Inc., 730 E. 1st Ave.

WEST VIRGINIA Wheeling - General Bectronics Dist., Inc., 735 Main St.

WISCONSIN

WISCONSIN
Monitowac — Manitowac Electric, 1801 Marshall
Milwaukee — A & F Electro Mart, 1616 S. 81st Street
Milwaukee — Allied Radio, 5314 N. Part Washington Rd.
Milwaukee — Amateur Electronic, 3832 W. Lisban Ave.
Milwaukee — Radio Ports Co., Inc., 1314 N. 7th St.
Sheboygan — J. J. Koepsell Co., S. 9th at Commerce
West Allis — Marsh Radio Supply Co., 6047 W. Beloit

TRANSCEIVER TROUBLE SHOOTING

- Part One -

"Roger, Unit 2, I'll take care of that as so . . ." and the transmitter goes dead.

Has this happened to you yet? If it hasn't, it probably will one of these days. Like all other complex equipment, CB radio transceivers are subject to troubles—and these troubles usually obey Murphy's law.

Murphy's law, in case you haven't heard of it, goes something like this: "If anything can go wrong, it will."

If you happen to live in a large city, equipment troubles can be taken care of rapidly (for a fee, that is) simply by calling the friendly service shop. But what can you do if you live far from a serviceman—or if you don't like the idea of paying that fee?

Fortunately, you can perform much of the maintenance on your equipment yourself, at home, with only the simplest of test equipment. Only two adjustments on any set require a 2nd-class license to perform—the rest may

be done by anyone.

The two adjustments you cannot make are (1) any adjustment of the oscillator stage of the transmitter, and (2) any adjustment of the output stage of the transmitter if the unit is connected to the antenna. If the unit us connected to a dummy load instead of to the antenna, you can adjust the output stage.

Even with the rig connected to the antenna, though, you can legally make any adjustment on the receiver, any adjustment in the transmitter audio section, or any adjustment to the antenna itself—and these three areas account for a large percentage of service

calls.

If you really want to go first class in doing your own maintenance, you'll need a modest amount of test equipment. Specifically, you'll need a vacuum-tube voltometer (VTVM), a tube tester, and a power-indicating dummy load (such as the Cesco Transicheck).

However, for minimum maintenance at home, the only real essential is a voltmeter. A VTVM is to be preferred, but an inexpensive volt-ohm-milliammeter (VOM) will do the trick most of the time. Such instruments are available for as little as \$7.95, while VTVM prices (for kits) starts about \$25. You can do your tube testing at the drugstore or supermarket with a slight loss in accuracy, and you can use a No. 47 pilot-lamp bulb (fitted with the proper connector at the base) as your power-indicating dummy load.

Maintenance actually divides into two broad classifications: these are preventive maintenance, which is for the purpose of catching trouble before it happens, and corrective maintenance,

You may have noticed a line on the entry card for our gigantic giveaway which asks "What article would you like to see in CBH?" Maybe you've wondered just what that line is for.

Here's your answer. We study that entry on every incoming card, to keep up with just exactly what YOU want to see in these pages.

This article covers the subject most requested last month; considering that all of you asked for articles on something like 65 different specific subjects, we found it amazing that more than 7 percent of you all wanted an article on do-it-your-self maintenance techniques!

So here it is—the exact description of what you can and cannot do legally in the way of keeping your own gear up, and just how to do it. Keep telling us what you want—and we'll keep giving it

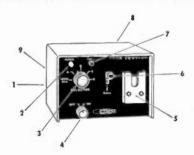
to you!

ozzie

Tirst new concept in citizen's band equipment in two years! ... Heathkit 4-Position Selective-Call kit



an exclusive with
Heath, this inexpensive
unit converts your
CB station from
"party line" confusion
to "private line" calling
convenience



FEATURES

(1) squelch time-delay control, (2) power indicator, (3) tone selector switch (4 tones pius "monitor ail" position), (4) tone squelch "delea" switch for normal operation (5) "illit-deperate" microphone bracket, (6) "call" lever (7) "call" indicator, (8) external alarm contacts to signal received call, (9) input and output level controls.

Here's welcome news for the serious user of Citizen's Band two-way radio. Heath's new Selective-Call Kit with tone squelch makes it possible for you to enjoy the calm of a CB station that is completely silent, yet ever alert for a personal call . . . makes it possible for you to call your choice of four specific units in your system at the touch of a button.

Using a unique new method, Heath's Selective-Call Kit features an exclusive 4-position rotary selected resonant-reed relay which responds only to calls transmitted by similarly equipped units using the same tone frequency. Upon receipt of the proper tone, your unit will automatically "come to life" permitting you to hear the call letters transmitted . . . you reply by merely lifting the microphone and acknowledging. At all other times, your station is peacefully quiet, allowing you to perform your job without one ear "cocked", for this unit does your listening for you.

To call another unit, just select the correct one of four tone frequencies, press the lever, and the called station will be waiting for you. Nothing could be simpler or more convenient. A "defeat" switch allows normal transceiver operation at any time. Equip all your CB units now with this economical new advance in communication ease . . . instructions included for installation with most popular CB transceivers using PTT.

Kit GD-162A (AC), no money down, \$5 mo. \$33.95; Kit GD-162D (DC) \$37.95







GW-31 Low Cost "Walkle-Talkle" from \$24.95



GW-21 Superhet, "Walkie-Talkie" from \$44,95



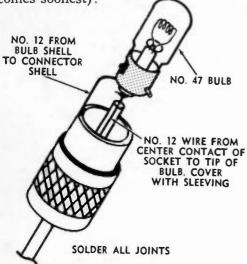
BENTON HARBOR 46, MICHIGAN

Ordering Instructions: Fill out the order blank, include chaepes for paceings according to weights shown. Espress orders shipped elivery charges collect. All prices F. O. B. Benton Harbor, Miles A. 20% deposit is required on all C.O.D. orders. Prices subject to change without notice. Dealer and capott prices slightly higher.

Name			
Address	-		
City	Zone	State	

which is fixing trouble after it occurs.

For the average CB rig, preventive maintenance consists of four major items. These four things should be done at regular 30-day intervals, or every 50 hours of operation (whichever comes soonest).



Number one on the list is the testing of all tubes. It's really best to keep a record on all the tubes in each set, listing the date the tube was installed, the date of each test, and the tubetester reading at each test. Enter the tube-tester reading as the number to which the needle points, rather than as "good" or "bad", to get any benefit from the log. Then you can tell when the tube is about ready to give up and die.

This trick for forecasting tube failure is best explained by an example. Suppose you have a 6AQ5 power output tube. When first tested, it read "75" on the meter. At the next test, it read "72". Next time, the reading was still "72". For the next four or five tests, the reading stays between 70 and 75. However, at the last test the reading has dropped to "50." Even though the "50" reading is still well in the "Good" part of the scale, this tube is about ready to give up.

In other words, the key thing to look for in the tube test log is a *sudden* change in reading for the same tube, rather than the actual reading itself. Such a sudden change indicates the tube is near the end of its useful life.

Second item on the preventive-maintenance list is realignment of the receiver IF transformers and RF stages. This *must* be done whenever a tube is changed, and should be done at the same intervals as tube-testing to keep receiver sensitivity high.

Realignment is thought by many to be a tricky process; however, if you follow a standardized procedure it's as simple as one, two, three. The only essential equipment is an "alignment tool" which fits the tuning slugs of your receiver. This can be purchased at any wholesale parts house serving the servicing trade, and usually costs less than a dollar. Meters and signal generators help, but quite a passable alignment can be done by ear alone.

The starting point for realignment or alignment touchup is the last IF transformer. This is usually marked "T3" or "T4" on the tube location chart for your set. Insert the alignment tool and slowly turn the slug for maximum noise from the speaker. The volume control should be wide open and the set tuned to an unused channel. Most sets have two adjustments in each IF transformer; one is with the tool all the way in, the other with the tool barely inserted. Touch up these adjustments alternately, first one and then the other, until no more improvement is possible.

Then move one stage toward the antenna, to the IF transformer with the next lower number, and perform the same pair of adjustments here.

When the middle transformer is tuned, move to the first IF transformer and repeat the same two adjustments on it.

Now turn the volume down and tune to a channel in common use in your area. If you're lucky, you may find a weak signal. Tune it in for maximum signal strength, then touch up the adjustments of the RF amplifier stage (you'll have to check the schematic for your set to identify these) for the loudest possible signal. If your set has an S-meter, its reading can be used instead of trusting your ear; tune for highest reading.

In this process, be careful NOT to touch the oscillator tuning slugs. Ad(Continued—Page 41)

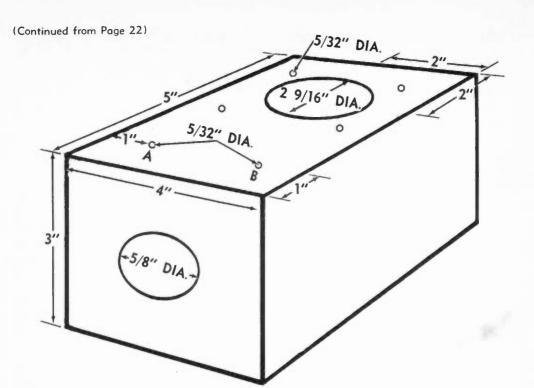


Figure 3

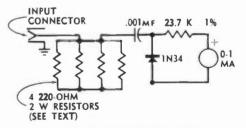
not to bend the pointer during this part of the operation. With the plate removed, attach your photocopy of Figure 4 to the old plate using rubber cement. Then replace the plate and reassemble the meter.



Figure 4

If you want to avoid all this, you can leave the meter alone and use the graph of Figure 5 to convert meter readings to watts. To do this, enter the graph at the bottom with the meter indication and go up until you reach the heavy line. Then go straight across to the left to find the output power in watts.

Either way, the next step is to mount the meter in its hole; all that remains is a simple bit of wiring. Using copper braid stripped from a short chunk of RG/58 coax, connect the center terminal of the input connector to the ungrounded plate of the dummy load assembly. Also connect one lead of the .001 mf capacitor to this plate. The other lead of the capacitor goes to one terminal of the tie strip. From this same tie strip terminal,



Power Meter Schemotic

connect one lead of the 23.7 K 1-percent resistor, and the cathode lead (from the end with W wide bar) of the 1N34 diode.

Connect the other lead of the diode to the metal case, and the other end of the resistor to the "+" terminal of

(Continued-Poge 55)



CB in SOUTH AMERICA

by
Pedro Seidemonn
YY5-P5279
Corocos, Venezuelo

You're tuning across the band one summer evening and you hear a sharp carrier flop onto channel 15.

"Allo-allo, YY Cinco Pepe Pepe dos

siete nuevo, combio-combio."

What would your first impression be? Just another Puerto Rican CB station you say? Perhaps you would guess it to be a South American ham using 11 meters (11 meters used to be a ham band you know, even here in the United States and Canada). Many nations of the world still use 11 meters for hamband operation.

Chances are you would guess wrong, unless you said "There's a South

American CB'er!"

CB in South America you exclaim! Where? Why? What rigs do they use?

Are they like us?

The answers to these and many other questions will start here in CB Horizons soon, monthly, as Caracas, Venezuela CB'er Pedro Seidemann, YY5-PS279 begins his reports to the CB'ers of "Norte Americano".

BIG-Very Big in S. A.

CB'er Pedro came to the attention of CB Horizons when he wrote some months ago "Please send me a copy of your magazine on CB radio. I recently overheard a CB'er in Denver, Colorado talking about it and I would like to see a copy."

From that request for a sample copy of CB Horizons came a flow of correspondence that culminated some weeks ago when Pedro Seidemann, YY5-PS279 agreed to establish a South American news and circulation bureau

for CBH.

Pedro reports in his initial column. "CB radio is used mostly by private

citizens who generally have one unit at home and one mobile unit in the car. Caracas is a city of frequent traffic jams, and there are also many areas of the city where telephone service doesn't exist. CB radio is very popular here and throughout many South American countries, including Argentina, Brazil, Costa Rica, Panama, Equador, Peru and Mexico.

"Power is limited to 5 watts, as in the United States but this is about



Pedro, YY5-PS279


the only regulation generally obeyed because to run more power would bring down complaints from other forms of

two-way radio.

"Actually, we are allowed, in practice use of all 23 channels. Three exceptions are channels 5, 11 and 17 which are reserved for Government use. They are only occasionally heard in use however.

"Not too long ago a committee was formed among the 700 CB'ers here in Caracas to investigate establishing a

(Continued-Page 46)



As reported previously in CB Horizons the Canadian version of 11 meter Citizens operation moved into full action on April 2 of this year. The vigor and enthusiasm with which Canadians have adopted the new general purpose radio band has far exceeded the expectations of almost all early forecasters. Having had their appetites wetted by the American CB band for nearly three years, a number of small business types were ready at the starting gate to put two-way G.R.S. radio to work for them when the flag went down. At press time the total number of new licenses granted exceeds 2,000 by a healthy margin. Over 250 stations have been granted licenses in the Toronto area alone.

Your reporter has traveled the length of Canada from Vancouver to the east coast since the opening of the 11 meter G.R.S. service (over 16,000 miles!) and everywhere we stopped to talk the band up to radio equipment distributors and dealers we were met with open arms.

In recent days, mobiling from our Ontario home east towards Ottawa we have found all 19 G.R.S. channels in a state of near constant activity by any number of businesses. One of the first industry groups to rush out and install G.R.S. equipment were the radio-tv service shops and dealers. As in the U.S., they found it to be a very valuable aid in cutting down maintenance call time and keeping track of personnel. In many large towns dealers occupy one specific (agreed upon) channel so that they can shuffle needed parts and components back and forth between

service trucks without delays after hours.

The most recent "finders" of the G.R.S. have been the laundry delivery firms. Literally hundreds have learned of G.R.S. radio in recent weeks and most are installing G.R.S. radios to route delivery and pick-up vans.

All dealers and distributors of electronics equipment, who stocked G.R.S. equipment from the opening day, report substantially increased sales volume. All in all, everyone seems happy with the fact that the G.R.S. is with us at last.

The following firms have Department of Transport approval (DOT approval is mandatory if a firm is going to sell two-way GRS radios in Canada):

E. F. Johnson Radio Corporation of America Gonset Hollicrafters International Crystal Koor Roytheon Sonor Doystrom-Heath (kit) Allied Rodio-Knight (kit) International Communications Corp. Tronswove Electronics Chisholme Industries Fonnon Electric Wellstronics Havokowo Electric Compony Komotsu Electronics Too Musen Company

It should be noted that the last three entries, Japanese manufacturers, have been granted DOT approval of their equipment, but will be selling in Canada under Canadian nameplates after they have cemented sales arrangements with the proper Canadian companies.

-XM44168---



NEW CB PRODUCTS OF THE MONTH

First on the new product deck this month is a system of noise elimination for mobile operations, that should appeal to even the perfectionist.

The Hollet Compony, 5910 Bowcroft, Los Angeles 16, California is showing their new Signal Sover ignition system. This system, as shown in the photo, replaces your existing ignition system from start to finish. It is designed with one thought in mind — the suppression of ignition noise. Each Signal Sover system is designed and manufactured to fit specific engine ignition components and lead lengths as specified by the orig-



inal manufacturer of your car. This is a mechanical system of ignition noise suppression which makes use of absolute shielding, by-passing and filtering wherever noise can originate or rodiate in your cor's ignition system. Hallet hos been in the business since 1918, so they really know what noise is all about! Prices vary from \$56.25 for six cylinder engines to \$64.90 in eight cylinder systems in lot buys. Write for full details.

International Communications Corporation, Sonta Monico, Colifornia is on the summertime bandwagon with a 9 transistor-one diode-one thermistor hand carried 100 milliwott tronsceiver. Two controls are avoilable, press-to-talk and volume/on-off. Among the features is a Hi-Impoct cose for rugged knocking about. Supplied to operate on channel 14, requiring a 9 volt battery, the range is 1 mile in city streets, up to 5

miles over level land and woter.

Lofoyette Rodio Electronics, 111 Jericho Turnpike, Syosset, Long Island, New York has introduced a line of CB antennas to complete their product line-up in the 27 megacycle field. Three

new antennas are available from Lafayette, one for each of three applications.

Model HE-57W, priced at \$6.95, is a 48 inch continuously loaded fiberglass whip, designed for auto cowl or rear deck mounting.

The HE-63WX is a Colinear Ground Plane. with an overall height of 20 feet. Heavy duty construction is used throughout, according to Lafayette, Radials are 9 feet long.

Model HE-64WX, designated the Lafayette "Super-Beam" is a vertical 3 element beam antenna. Forward gain is 9 db, with a 25 db front-to-back ratio. Units may be stacked vertically or horizontally for an additional 3 db gain. The 2 inch OD boom is 8 feet long, and the longest elements are 16.5 feet in length,

Heothkit, Benton Harbor, Michigan, has officially announced their new single channel low-cost CB transceiver which was shown for the first time at the NCRL show in Chicago in March. Dubbed the GW-12, Heath's new unit features a superheterodyne receiver, built in squelch and



noise limiter and mobile or fixed operation. This is a kit unit, and Heath reports assembly is straight forward, circuit layout simple to follow. The kit is complete with microphone and crystals for one channel. Styling is two-tone brown. The AC only model is \$39.95; AC and DC model is \$44.95.

The Antenno Specialists Company, Cleveland, Ohio has a reolly snazzy marine mobile model (M-71) 27 megacycle antenna just in time for the booting seoson. The M-71 is a complete antenno system, including support tube and universal mounting loy down assembly, 15 feet of cooxial cable terminoting in a standard PL-259 connector. See your neorest AS/P dealer about yours.

Bainbridge Rodio, 2649 Bainbridge Avenue, New York 58, New York has a new duol conversion adopter for crowded CB areas, especially in metropolitan regions. Sets with poor selectivity can pick up strong cleor signals now, even though strong local stations are operating on adjocent channels. The Dual Conversion adapter does not cancel out any functions of the transceiver, rather it adds to the versotility of the station. The unit is now available for the Lafayette HE-15, 15A, 20, 20A; Dewald TR-800, TR-910; Olson RA-395, 449; RCA Mark VII and the Eico Model 770, 771, 772. Prices vary from \$14.95 to \$15.50.

Webster Monufacturing Compony, 317 Roebling Road, South San Francisco, California chose the May Chicago Parts Show to show-off a new fixed station ½ wave antenno for base operation, and a new "Hole-in-One" antenna mount for mobile use.

The Webster VC-2 CB Antenna is a one half wave radiator instead of the usual quarter wave. This antenna requires neither ground plane nor screen. The radiator is fibregloss encased at the top and anodized aluminum at the bottom in a corrosion-resistant gold finish for the base station.

The new Webster "Hole-in-One" auto antenna mount needs only a single 1-1/16 inch hole in-



stead of the usual four holes. The H-210 mount, with heavy chrome-plated ball, is available immediately.

A new compression amplifier has recently been introduced by the Demco Electronics, Inc. of Bristol, Indiana. The Demco Power Modulator gives you "more than twice the talk-power", automatically regulated to 100% modulation, according to the manufacturer. A front panel IN and OUT switch allows bypassing of the compression amplifier for short range communications. Amplifier gain is regulated by the other front panel control. Installation is completely external in most sets with the unit being simply tied into the microphone line. All necessary hordware for the quick-and-easy hook-up is included. Dual power supply for either 12 VDC or 110 VAC adapts the Demco Power Modulator to both base station and mobile use. Complete details may be obtained from DEMCO ELECTRONICS, INC., RR No. 1, Bristol, Indiana. NEW LITERATURE

Browning Laborotories, 100 Union Avenue, Laconia, New Hampshire has a new pocket of reading material on their Model 23/S-Nine transmitter that will send you to the nearest mailbox with check in hand. Write to Arthur Winslow (Call him Art for short) and ask for the six page 2-color brochure.

Moster Mobile Mounts, 4125 Jefferson Blvd., Los Angeles 16, California has a special deol for CB Horizons readers. Master Mobile has what may be the most complete line of auto body mounts, springs and mounting accessories available today. Ta show you what they have available, including a complete line of fixed station antennas (beams, ground planes—you name it) and a line of mobile whips, Master Mobile asks that you direct o postcard or letter to the attention of Mr. S. Perlstein, Sales Manager. Tell him you want the great antenna catalogue you read about in CB Horizons.

The CBH Lab Reports . . .

WE TEST

- * KELTNER PART 15 UNIT
- # GUT-R-MOUNT
- **AUTO-PATCH**

KELTNER HT-2 HAND HELD TRANSCEIVER

Mention hand-held transceiver (you can't call them walkie talkies anymore, Motorola has a patent on this phrase, and you can't call them handie-talkies because Lafayette has this phrase under patent) and most of us immediately think of a factory in Japan presided over by a war-lord type fellow cracking the whip above a production line manned by kimono clad Japanese girls.

Tain't so, McGee. At least not in Englewood, Colorado. Up in the Colorado Rockies, Keltner Electronics (1045) W. Hampden) is producing one of the smallest hand-held transceivers you will find in or out of Japan. Four transistors are housed in a case slightly larger than the mythical pack of cigarettes. The tough hard plastic case houses reliable communications from .5 to 1 mile even in obstructed downtown traffic and tall buildings. The unit is single channel, with the speaker doubling as a microphone on transmit. Despite the simplicity of the circuit, the HT-2 shows amazing sensitivity. Investigating we found a double tuned input circuit in the receiver and matched loading in the final output from the transistor final. No attempt was made to measure the output of the transmitter, but it would appear to be 40-50 milliwatts. The telescoping antenna proved an effective method of cutting down overload when working

two hand-held units close together. Simply telescope the rod down a short distance and thereby decouple the antenna from the receiver and transmitter circuits.

A single inexpensive mercury cell powers the unit, and as noted earlier, its exceedingly small size makes up for some other disadvantages such as lack of 100 mw output and more advanced circuitry.

Price per unit is \$59.95 from the manufacturer or through a number of newly established dealers. For the handiest of 'secret Part 15 communications,' the HT-2 is recommended by the CBH lab crew.

GUT-R-MOUNT

For several months now you may have noticed an ad somewhere in here about a device called a "GUT-R-MOUNT" and you may have wondered just what it is.

So did we—so we tested it.

This gadget is an ingenious springloaded pivoting affair designed to hold an antenna in the highly-desirable rooftop position, without marring the outside of the auto, and at the same time allows the antenna to fold down so you can get the car in the garage.


If you've tried much mobile work, you have probably already found out that any antenna put on top of the car outperforms any antenna mounted on the rear bumper—and this is the great advantage of the Gut-R-Mount.

With it, you can put most anything—even a 9-foot whip if you like—up in that excellent rooftop position, and still fold the antenna back (it takes about 4 seconds) for parking, low trees,

The Gut-R-Mount is sturdy, and by its spring-loaded positive-detent design can't let the antenna fold down accidentally even at 70 MPH down the freeway. The only fault we could find is the \$9.95 price—it seems way too low for such a useful gadget!

THE AUTO-PATCH

Not too far back, we printed an article on building your own "phone patch." Now, the fellow who wrote that article is marketing a similar unit—the Stoner "Auto-Patch".



The new Seco SIGNAL FILTER eliminates ignition equipment interference, steep wave front "hash" and background noise. It's the smallest, most rugged noise limiter and controllable squelch on the market. A dual high mu triode

- Increases reception range—in many cases up to several times.
- Produces effective quieting operation without audio distortion—even on very weak signals.
- Filters out noises from your own and passing vehicles without costly suppression installations.
- Make listening easier—increased intelligibility reduces fatigue.
- Defies vibration, shock, dust and dirt—encapsulated electronic circuit assembly.
- Adapts to most CB transceivers using tubes all AM superheterodyne receivers with 6 or 12 volts AC or DC and 150 volts "B" power supply—mobile as well as base stations.

The new Seco SIGNAL FILTER eliminates igni- and dual diode circuit electronically clips noise tion equipment interference, steep wave front pulses out of your signal.

Simple installation instructions with easy-tofollow two-color schematics included with each SIGNAL FILTER.

See your electronic supply dealer—or if he doesn't have the Signal Filter, send in the coupon below.

SECO ELECTRONICS, INC 1207 S. Clover Drive, Minneap	
Please send (Qty)	SIGNAL FILTERS postpaid
check money order for is enclased.	\$(\$15.88 ea.)
NAME	
ADDRESS	
CITY	STATE

We tried one out, and it does everything claimed for it. All you do is hook the Auto-Patch to your telephone lines as described in the printed instructions, and connect its two phono-connector jacks to the mike connector and speaker of your transceiver—also as described.

Then, your transceiver extends the phone lines right on out to your car, boat, airplane, or what have you.

The instructions Don supplies with the patch are clear and complete—the only tricky thing is knowing how to keep the volume set right. The best way to do this is to call a buddy on the air and another on the landline, and adjust the patch's volume control until the radio voice is just a little bit softer than your own, through the telephone. This will insure that you don't feed too much signal to the phone lines and cause complaints.

In case you hadn't guessed—we like it!

TROUBLE SHOOTING (Continued from Page 34) justment of these can throw your dial calibration so far off you won't even know which way you went out of the band!

The third preventive-maintenance item consists of coating all switch contacts with "Lubriplate" or similar switch-contact preservative, to prevent corrosion and arcing. At the same time, apply "Quietrol" or a similar volume-control cleaner to the volume and squelch controls. Full directions for applying these chemicals are printed on the containers they come in.

The fourth and final item on the preventive-maintenance check list applies only to those sets with crystal-controlled receiving channels. On these, the crystal frequency trimmer (present on some sets but not on all) should be adjusted for center-channel tuning. This adjustment is made in the same way that the RF stage is aligned, using a weak on-channel signal, except that

(Continued—Page 45)

CB'ers/Amateurs...speak further





AUDIO COMPRESSOR AMPLIFIER

\$34.75

Increases copying range
Boosts total average modulation
Improves audio quality
Cuts through QRM/QRN
Fits all popular CB sets
Installs mobile or base

write for specific data sheet.

communications, inc.

33 Danbury Road Wilton, Connecticut

CITIZENS COMMUNICATIONS Reports

CALLING ALL ACTIVE CB'ERS

CALLING ALL ACTIVE CB'ERS

Citizens Communications Reports is a space set aside each month by CBH far the exclusive use af local and regional CB'ers around the nation. In each af the 24 call districts CB'ers are appointed to serve as "CCM's" or "ACCM's". These appointed CB'ers are reporters for CBH, gathering news from CB clubs and activities in their regions. Make it a point to bring up the matter of representing your club's activities with a monthly club report to your CCM or ACCM, at your next club meeting. meeting.

meeting.

If you don't see news from your CALL-DISTRICT or locale in print, drop JOHN F. KREJC, 2W4586, 40 LANZA AVE., GARFIELD, NEW JERSEY, COMMUNICATIONS COORDINATOR, a line and apply for an CCM or ACCM appointment to your district.

Areas still open, 7th Call Area, 12th Call Area, 13th Call Area, 16th Call Area, 21st Call Area and 23-24.

New appointments this month include Fern Fechner, 14Q1295 of Cashere, Wash. ACCM., Gary Goss Hiller, Pa., ACCM., 20th Call Area. The 19th Call Area has been divided Into Northern and Southern divisions, because of the vast area it covers. The CCM for Southern division is Donald J. Cuker, 19W8972, 24600 Joy Road 75N, Detroit 39, Michigan. All clubs in the Southern area are urged to contact Don.

WHAT'S GOING ON
The 1962 Annual Tri-State Pony Jamboree will be held August 9, 10, 11 at the National Horse Grounds, Tonawanda, New York. For full details contact Barb Urban, 2000619, 209 Fletcher St., Tonawando, N. Y. FIRST CALL AREA: Seth B. Paull, 701 Hope St., Bristol, R. I.

Nantucket Island CB Club president Jack Gardner, 1Q2148. The club had a CD drill on April 23rd when

1Q2198. The club had a CD drill on April 23rd when the object was to locate an automobile somewhere within the Nantucket city limits.

The Norwald Citizens Band Ass'n held its Second Annual Giant Eye Ball QSO, on June 17 at Cove Marina on Calf Pasture Road, East Norwalk, Conn., which was a success.

Ronnie Balogh, 1W8788 recently saw a rowboat with two fishermen capsize. Ronnie and his CB equipment were instrumental in getting police to make the rescue saving two lives.

Naragansett Bay Citizens Band Radio Club with president Francis Turano—1W5389, monitors channel in and their emergency channel is 1.

The Waterville Area CB'ers held their meeting at the Depositor's Trust Company Club room in Winslow. President—Richard Willette, 1Q5141.

SECOND CALL AREA: CCM Donald Lehr, 2W3911, 39 West Blvd., East Rockaway, N. Y. ACCM—John F.

West Blvd., East Rockaway, N. Y. ACCM—John F. Krejc, 2W4586.

Bert Endress, 2W9623, State of New Jersey Governor Of MCEU, Pres. of North Jersey Chapter of MCEU, announces 3 new chapters being added to the North Jersey area. North Jersey and Bergen County Chapters are forming bowling teams under the direction of Stan Horowitz, 2W2478.

In Dumont, its The North Jersey C.B. Club. Pres. is Nat Brussel, 202903.

Bergen County Chapter of MCEU, Pres. Mel Londner, 203150.

*Executive Coordinator, John Krejc, 2W4586, 40 Lonzo Ave., Gorfield New Jersey.

Late Flash—Warren Strydio, 206423, new Pres. at Wayne Chapter of The National 11 Meter League, Inc.

The recent jamboree held in Bethpage, L. I. by The Nassau CB Club was a huge success for all involved Nassau CB Club was a huge success for an invalveu in this project. This was the club's second annual affair and involved one heck of a lot of work for the jamboree committee and the rest of the club members. Present were CB'ers from all over New York, New Jamboree committee and the rest of the club members. Present were CB'ers from all over New York, New Jersey, Conn., Pa., and even CBH roving reporter Gar Green from Laconia, N. H. Nassau CB Pres. Len Pottruck, 2W3048, and the many busy members of this active club should be congratulated for the effort put forth to promote this affair. The end result of the jamboree was a whole new association of friends and neighbors who attend these get-togethers and help to further the comradeship of CB to those who know little af its actual operation. little of its actual operation.

During the jamboree many valuable prizes were given to visitors. Prizes were mikes, test equipment, various parts, a full CB set and many others. A really successful affair.

The following report is from the ACCM from the First area while on vacction in the Second area. The Bay Shore Radio Club News, N. J. South shore club channels are 13-14. Pres. is Howard P. Wilson, 201596, with 109 members. 205282, Donald Homan 2Q1596, with 109 members. 2Q5282, Donald Homan was given a surprise party before leaving for Texas. This was planned by Art Kneller, 2Q4712. Herb Newhouse came to the rescue of a fellow club member 2Q5760, Stanley Sllwz, a disabled vet, with a flat tire at the Monmouth County Alrport. Area Monitoring channels are 9 and 11.

Any other clubs in the two areas who are not getting any mention here, remember this column is for you as well as your neighbors. If you have any news, drop a line to John Kreic or myself at the above address. We will make it our business to make your

dress. We will make it our business to make you

THIRD CALL AREA: CCM Chester Zubrzycki, 2724 W. Third Avenue, Chester, Pa. ACCM's Pending.
Looking to hear more from the Lycoming CB Radio Club & Pres. Bob Shearer.

The Delaware CB Association, aldest of CB groups in the Delaware River Valley was organized in 1959. Its motto Is—Service Thru Unity. Close cooperation with federal, state, local and civic groups are continually maintained. Pres. is Bob Bryant, 3Q0804. Monthly meetings are held the last Thurs. of each month at the Officers Club, New Castle County Air Base, Wilmington, Route 13, Delaware.

SIXTH CALL AREA: CCM Don W. Sonford, 603944.

SIXTH CALL AREA: CCM Don W. Sonford, 603944, Box 304, Northport, Alobama; ACCM—Ken Chambliss,

604462.

The Dale Hollow Citizens Radio Club, named after one of the largest lakes in the area with headquarters in Byrdstown, Tenn., Glenn Poore, Pres.

Central Savannah River Radio Club, located in Evans,

Central Savannah River Radia Club, located in Evans, Georgia, doing CB and CD work.

Letter from the Channel Eleven "Tube Popers", af Royston, Ga., advises that Terrell D. Craven is prexy, Roy Wilburn veep, with Harrison Barton serving as secretary-treasurer. Their communications director is Buel Rice. The club boasts of 11 members and having

its growing pains.

The CB Club at Decatur, Alabama got off to a flying start last month. They met March 29 at the Clty Hall and adopted their constitution. Your CCM had the pleasure of being their guest, along with Thomas

(Continued—Page 44)

10 CODE CONFUSION

PAT DELVIN, 10W3088 STILLWATER, OKLAHOMA

The problem of a wide variety of 10-codes and 11-codes has been a thorn in the side of C.B. communicators since its origination.

As it is now with several sets af codes in existence, should an emergency arise, and some one calls 10-24 he may get help or he may wind up with directions to the nearest rest room. It is obvious that C.B. needs a standard 10-code. It could mean the difference between life and death

The code outlined here is almost identical to that used by police departments across the nation. They, long ago, recognized the need for a common "language" to speed traffic. Obviously C.B. would have no use for some of the 10 signals used by the police departments so these may be left open for special C.B. messages such as "where is a good matel," etc. But it is our purpose here only to standardize those signals which can be applied to C.B. and help speed communications.

The following list olong with a brief explanation of their uses:

- 10-1 Receiving Poorly (copy so poor that message con't be understood)
- 10-2 Receiving Well (This may be accomponied by a "s" meter reading if ovailable)
- 10-4 OK, Affirmative, Yes
- 10-5 Reloy (used when one station needs the assistance of an intermediate stotion to get the message through. Also, the assistance of a 3rd porty may be enlisted to toke a message)
- 10-6 Busy (operator is unoble to talk at this time)
- 10-7 Out of Service (used when a unit is turning off the equipment)
- 10-8 In Service (given when a unit is turned on)
- 10-9 Repeat (used when message was not understood for some reason)
- 10-10 Through with channel—subject to call (means about the some as clear)
- 10-12 Visitors or officials present (Business concerns use this to mean "the boss is here")
- 10-13 Request rood and weather information (used when a unit is in stronge territory and needs directions, rood condition, or weather forecasts)
- 10-19 Come by this station (used when the bose unit wants a mobil to report in)
- 10-20 Location
- 10-21 Call by telephone (usually followed by o phone number)
- 10-22 Disregard (forget it, never mind)
- 10-23 Stand by
- 10-24 HELP (used only in actual emergency when the unit is in donger or needs help)

- 10-30 Controry to rules and regulations (used when someone is vialating a rule ar F.C.C. low)
- 10-33 Emergency troffic (used when a unit needs on ambulance or palice)
- 10-35 Confidential information (this traffic cannot be transmitted over the air)
- 10-36 Correct time
- 10-37 Identify yourself (by nome and F.C.C. call)
- 10-41 Change to channel (used to clear the calling channel or avoid cross channeling)
- 10-50 No colls or messages for you (answer to 10-69)
- 10-69 Hove 1 hod ony colls? (used when a unit hos been out of service for awhile)
- 10-97 I have arrived at my destination
 10-98 Finished with assignment (used wh
- 10-98 Finished with assignment (used when a unit is through with a mission or service coll)

As is obvious there are mony unused 10 signals which can be adopted to local meanings. A good example of this is the code 10-45, 10-46 which mean "out for coffee" and "out for a meal." These are commonly used in Northeastern Oklahomo.

There are some other police signals which would be helpful for C.B'ers to know also, such as signal 11, how are my signals?, which is answered by 10-1 or 10-2.

This 10 code is crisp and clearly understood even under noisy conditions. I believe it is the solution to all of our code confusion.

10-7

ALL NEW! — Here is the CB Radio that everyone is talking about. We are receiving the finest comments from users that we have ever heard.



COMPANIOR

- Unique front panel transmitter crystal socket in addition to regular channels
 Pre-set automatic noise
- Pre-set automatic noise limiter
 Superior squelch circuit
 Two antenna connectors to
- match any standard antenna
 Pre-tuned and crystal controlled for simple operation



STODE 50

DEALER INQUIRIES
INVITED

PEARCE-SIMPSON has designed the COMPANION with you in mind! Easiest to operate — dependable performance—beautiful appearance. The COMPANION is ready for your conversation now.



See your authorized COM-PANION dealer or write to PEARCE-SIMPSON for Full Color Brochure with complete information.

INCREASE FIELD STRENGTH 50%

With the Remarkable New "Mobil-Plane" MP-1

This remarkable new attachment for CB mobile antennas is guaranteed by antennas is guaranteed by the manufacturer to increase relative field strength by 50-100 percent (model MP-1 or "in excess of 100 percent with the MP-6." CBH lab tests on the MP-1 showed an 85% increase in relative fled strength.) on the MP-1 85% increase field strength.)

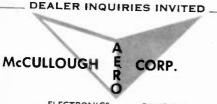
Make your mobile unit the loudest on the band! Hear more stations, work greater mobile to mobile distance! This easily installed capac-This easily installed capacity hat requires no cutting or trimming. Use field strength meter to position, and then lock down the holding screws. Silps over existing whip, complete instructions pravided. Available to fit all 102-inch whips, or with adapter sleeves for fiberglas and small diameter non-standard whips. Avoilable with blue or black anodized aluminum hub (model MP-1) or nickel plated hub (model MP-6).



THE ORIGINAL AND ONLY MOBIL-PLANE

See the new "GUT-R MOUNT" shown on page 28.

McCULLOUGH-AERO CORP. 5615 CENTINELLA BLVD. CULVER CITY, CALIFORNIA Rush me "Gut-R Mount", \$9.95 Enclosed. Rush me "Mobil-Plane" MP-1, \$5.95 Enclosed. Rush "Mobil-Plane" MP-6, \$7.95 Enclosed. My antenna is (specify if not 102" std. dlam. stainless steel whip) ☐ Ship C.O.D. items checked above, \$2.00 ea. encl. (Callf. residents include 4% sales tax) NAME. **ADDRESS** STATE



ELECTRONICS

DIVISION

5615 CENTINELLA BLVD. - PH. EX 8-6293

CULVER CITY, CALIFORNIA

Weaver, 6Q1722, and Bruce Dunn, KDB0748/2, also from Tuscaloosa. We expected to have the names of their officers by this time, but so far, we haven't. The Marshall County Club at Guntersville is now active, but no word on officers or activities. More on these two clubs next issue.

two clubs next issue.

The Tuscaloosa County Chapter of REACT, Radio Emergency Citizens Teams, is really rolling in the Tuscaloosa area. So far they have assisted in a drowning, forest fire, lost child, and are training now with the Fire and Police Departments.

REACT monitors Channel 11 on a 24 hour a day basis, and has signs on all highways to that effect. The Black Warrior CB club located in Tuscaloosa.

EIGHTH CALL AREA. CCM Rolph M. Lord, 8W1494, 4834 Crown Avenue, Boton Rouge, Lo.
Harold and Pauline Olive, along with this reporter, are interested in holding a state CB convention in the near future. If you are interested and would attend

near future. If you are Interested and would attend such a meeting, drop me a line at the address heading up this column. Come on all you clubs and put Ralph on your mailing list. This is for your benefit.

NINTH CALL AREA: CCM John Hudson, 9Q0026, 235 Englewood, San Antonio, Texas.

The club Lucy and Richard Suter organized in Houston is now going strong. It is called the Eleven Meter CB'ers Social Club. Pres. is Chuck Farmer, 9W-2279, Vice Pres., Al Pruett, 9W0769, Sec., Betty Pettis, KED0267. They have 31 paid up families as members. members.

embers. Greater Dallas Citizens Band Club, Pres. Dick John-on, boasts a membership of over 250. The group

ston, boasts a membership of over 250. The group monitors ch. 11. TENTH CALL AREA: CCM—Bob Johnson, 10W4389, 4300 Rector Ave., Fort Worth, Texas. ACCM—James Abney, Jr., 10Q2516.

Midstate Minutemen, aided and were praised by the F.A.A., when they directed the Air Show held in Still-water, Okla. Weather watch In Tornado Alley Is ch. 15. Pres. of the group is Ken Smith, 10Q2629. The Caddo CB Club of Marshall, Texas will hold its Bar-B-Que, July 29th. Cost will be \$1.00 per head and \$.50 for kiddies. Lots of free prizes and eats. If you are in the area, why not plan to attend. I would like to thank all of the CB clubs and 10th area CB'ers for their fine reports. Keep-em coming.

SEVENTEENTH CALL AREA: CCM Lawrence J. Woods,

SEVENTEENTH CALL AREA: CCM Lawrence J. Woods, 17W5910, 1735 Michigan Dr., Evansdale, Iowa; ACCM —Pete Davis, 1702669, Jim Laversee, 17W3361. Citlzens radlo club of Wichlta, Kansas, Pres. Harold

Citizens radio club of Wichlta, Kansas, Pres. Harold J. Tanquary.

The Tri-State area of Missouri, Okla., and Kansas have combined and observed their 2nd anniversary in Feb. Club activities with the Civil Defense in Joplin, Mo. with their own license, 17W4300, with a base station in CD. Hdqs., plus a mobile unit which ties in ham, police, hi-way patrol, sheriff dept. as well as CB. This group has taken First Aid courses so they will be ready to help in any emergency. Area ch. are 9, 11 and 22.

EIGHTEENTH CALL AREA: CCM—Rolph E. Combs, 1881711, 202 Bolivar St., Owensboro, Ky. ACCM'S—Bob D. Cooper, 18A7297, Anno Hitchcock, 18W7805, Thomas F. Gillians, 18A1868.

MIlwaukee Citizens Radio Club of Wisconsin, Prexy

George Rehse, 18W4380.

Mllwaukee Citizens Radio Club of Wisconsin, Prexy George Rehse, 18W4380.

The CB Pioneers Radio Club Inc, has set up a monitoring project in Elkhart. The club monitors for violators of Part 19. The Pioneers had their "Spring-Spree" on May 20th. Any club that would like to exchange news, they may do so by writing to The C.B. Pioneers, P.O. Box 113 Dept. N, Elkhart, Indiana.

The Mich-iana C-B'ers are printing their own news, if you are Interested in receiving a copy, write to Michiana C-B'ers, 230 Service Ct., South Bend, Indiana.

The Kentucky & Indiana Citizens Band Radio League, held its meeting at the Rudd Coffee Shop with 63 members present. The club now has 119 members and growing. A number of its members attended the Perry County CB club meeting and offered its help. The club prints its KICB news, and copy will be sent on request to any club. Address mall to Ralph E. Combs CCM 18th Area.

NINETEENTH CALL AREA: CCM Carl Wesser, Jr., 19W-6285, P.O. Box "V", Presque Isle, Michigan.

The 11 O-M Club of Toledo, Ohio, had their first annual "Recognition-Appreciation and Installation of New Officers" Rally. This rally was a 'frlendshlp' sort of party—planned as an informal pot-luck picnic supper—with every C-B'er in the area invited.

TWENTIETH CALL AREA: CCM—Jack Marshall, Box KIC1572.

The Niagara Frontier Cltizens Band Club, located

at 209 Fletcher St., Tonawanda, N. Y., boasts a membership of 200. Pres. of the group is Paul Urban, 20W5056. Monitoring channel 22. Editor of their club newspaper is David Essrow, 20Q0619.

Thanks, to all the CB'ers in the Sunbury, Penna. area far their assistance in locating the stolen car of the Cambell's, 20Q2881. Fine job. Sunbury officials commended the work of the Citizens Band Network, which consisted of 40 units. The Sullivan Trail Chapter of MCEU of Elmira, N. Y. held its regular meeting May, 15. A Certificate of Completion was presented to the members who took the course in Radiological. A Red Cross First Aid course is open ta all members at the Red Cross Chapter House, on Wednesdays at 7:30 pm.

Congratulations to those operators who set up the

Congratulations to those operators who set up the emergency alert on May 1st channel 2. The weather reports coming in were not so good, and an all out stand-by alert was an excellent ideo. It goes to show how the CB'ers cauld work if needed.

TROUBLE SHOOTING (Continued from Page 41) you adjust the crystal trimmer rather than the RF tuning slug.

Be careful, when you do this, that you don't adjust the transmitter crystal trimmer by mistake. Adjustment of the transmitter crystal trimmer will throw you off-frequency—and off-frequency operation is the greatest single cause of FCC citations!

In the transmitter, the only preventive maintenance you should attempt is regular testing of the tubes and tuning

(Continued—Page 47)

GEODE INDUSTRIES KHA 2436 Your CB HEADQUARTERS

By Ameco 20 db gain 13.95 Nuvistor Preamps Mark Mobile Heliwhips 4-6 ft, 7.20 UB-27 Ground Plane By Hi-Por 16.95

Mark II Super Beacon Mounting Kit for attaching to mosts... .11.50

Cesco 52-T Transicheck New! 24.95

Spacephone MK II No license—No age limit!..

Hand-held Transceiver 32.35 Pair, just 59.50

Globe Star Transceiver New! 159.95

FREE WITH ANY ORDER . . . RADIO DISTRICT CHART. Shows both "K" calls and numeral calls, plus "10 Signals" chart. Printed on either card stock for Base Station or "Kleen Stick" for Mobile Units. (Specify when requesting.)


24-PAGE BROCHL

Latest in CB equipment, Ameco, Cadre, DeWald, Polytronics, Turner, Hy-Gain...Many others! Polytronics,

DISTRIBUTORS OF QUALITY CB EQUIPMENT

106 WEST MAIN - NEW LONDON, IOWA

"ENGINEERED FOR THE PERFECTIONIST!"



TR-70 Citizen's Band Mabile Unit

The TR-70 Citizen's Bond Rodiophone — Here's o mobile that will really get out, Copy your stations from locations that you never thought possible. Extended range and fewer "dead spats" ore now yours with the best mobile on the morket.

Be free from adjacent channel interference and have four watts of undistanted audio at your fingertips as well as 3.5 watts MINIMUM output. This mobile combines TRAM base station performance with mobile compactness.

TR-70 MOBILE Citizen's Band Radia

- 17 Tube Performance
- □ 6 Crystal Controlled Transmit and Receive Channels
- * Manual Tuning of All 23 Channels
- * Dual Superheterodyne Receiver
- Pi Network & Harmonic Trap
- · Adjustable Squelch
- Series Gated Noise Limiter
- * Transistorized Power Supply
- ⇒ 6 or 12 Volt Input

FOR MORE DETAILED INFORMATION AND SPECIFICATIONS, WRITE TO



LECTRONICS 0 BOX 187. WINNESQUAM.

DOUBLE Your Talk-Power

With The New

Demco Power Modulator



- TRUE Compression Amplifier
- Automatically regulated to 100% modulation
- Switch in front for IN and OUT operation
- Dual power supply-12 VDC or 110 VAC
- One control operation
- · No internal installation of wiring
- More than DOUBLES your TALK-POWER!
- 19 ga. steel case for rugged mobile use
- Black wrinkle finish hood; satin chrome front and back panels.

Just 49.95

DEMCO ELECTRONICS, Inc.

BRISTOL, INDIANA

CB's GONE WILD **OVER THE** \$14.95 **AUTO-PATCH** BUT . . .



LOOK WHAT'S NEW!



BREAKS THE PRICE BARRIER

- It's a Compressor
- It's a Clipper
- · It's a Preamp
- It's a Mod. Ind.
 It's Transistorized
- It Fits Any Rig



The Ram that drives your signal home. Be "top dog" on your channel!






Box 7388 Alta Loma, Calif.

CB IN SOUTH AMERICA

(Continued from Page 36)

club. The committee recommended that instead of forming a separate club right away, we should join the local 'hams' as a branch of their club. This will be called the "11 Meter Section of the Venezuelan Radio Club". A calling channel has been set up for emergency calls. This is channel 4.

"In our country YY stands for Venezuela, 5 for Caracas, The PS in my call are my initials. 279 is my 'serial number'. Base and mobile units have separate numbers, so I also hold the call letters YY5-PS278. This will probably be changed by new regulations as we have asked for call letters similar to those used by U.S. CB'ers.



Pedro's CBL Card

"Speaking of change, our Ministry of Communications is studying "Communicaciones Personales" (as CB radio is officially known here) with an eye towards establishing some enforcement measures. The Venezuelan Radio Club (the amateur group) has asked that we have greater controls. The present rules are so strict that if they were followed closely, we could not use our radios at all. But the rules have no enforcement provisions so we are able to use them to good advantage, presently. Incidentally, private businesses cannot use "Communicaciones Personales" as it is limited to personal use only. Businesses must use FM two-way radio. operating in the VHF range.

"U.S. stations come in very loud sometimes. I have collected CBL cards from Colorado, California, Rhode Island, New Jersey, Massachusetts and Iowa.

"There are only a few types of equipment available here. Johnson gear is very popular, and others in use include Eico, Heathkit, RCA and Lafayette. There are many Japanese walkie-talkies here too.

"Ground plane antennas are popular at base stations, whips on mobiles.

"I use a Heathkit GW10 and ground plane antenna. I have a whip on my car and change the GW10 from car to base as many American CB'ers do. There are becoming so many CB'ers in Caracas that some people think we belong to police! Our big whips on our cars apparently have many people wondering what it is all about!

"Everyday dozens of new stations come on the air. CB radio is very popular here, and the fact that we talk to Costa Rica, Argentina and other countries so frequently apparently is attracting more interest."

So goes the first report from Caracas CB'er Pedro Seidemann, YY5-PS279.

TROUBLE SHOOTING (Continued from Page 45) of the transmitter output into a dummy load.

Tubes should be tested in the same manner described for receiver tubes. To tune the transmitter output, connect the dummy load and adjust the transmitter output-stage controls (check the schematic to identify them) for maximum output. If your unit is properly designed, it will be impossible to adjust for illegal operation through this procedure.

However, just to be safe, you should measure the plate voltage applied to the RF output tube, and the total current drawn by this tube after adjustment. Multiply the voltage by the current in milliamperes, divide by 1000, and check the result. It's your power input in watts. If it's less than 5.0, you're legal. If it's less than 4.0, you still have troubles—but they're of such a nature that you should consult a licensed technician!

(Continued-Page 56)

NOW YOU CAN LEAVE THE



TRANSICHECK

Model CB-52-T

IN LINE CONTINUOUSLY WITHOUT POWER LOSS!

The new Thruline Transicheck is a patented development by CESCO employing a miniature coaxial cylindrical unit utilizing mutual inductance and capacity coupling between linear conductors for conducting tests on Citizen Band transceivers operating in the 26 and 27 mc. Bands.



Design Patent 11029052

ccurat	elv	chec	ks	VSWR
 CCUIUI	CIT	Cilec	V2	4 7 44 V

- Can be ordered special calibrated to 25 & 50 watts.
- Sensitive Field Strength Meter
- ☐ No power limitations
- Continuous guard on transmitting conditions
- Helps you tune your antenna for maximum results
- ☐ Shows any defect in antenna
- ☐ Usable as an overmodulation indicator

A CB BEST BUY!

\$2495

NEI

See your CB Distributor or Write for catalog on Thruline and other CB products.

CONTINENTAL ELECTRONICS & SOUND CO.

6151 Dayton Liberty Road DAYTON 18, OHIO

CBH RAFFLE REPORT

Our Raffle department has been negligent of late in reporting to our readers who the lucky CB'ers have been in the past three Giveaways.

So here we go. First we go back to February winners.

FIRST PRIZE: CB Dream Station #1 (Polycomm II-G, Elenco Power Gainer, Antenna Specialists Magnum-27, Lafayette Phone Patch)—Tommy J. Carson (CB call pending), Little Rock, Ark.

SECOND PRIZE: Turner 350C mike -Ron Brewer, 19Q5360, Hamilton,

Ohio.

THIRD PRIZE: #1: Antenna Specialists M-74 antenna—Roy Steele, 15W 0572, Arvada, Colo.

THIRD PRIZE #2: Vanguard RF Amplifier—John P. Arata, 1Q4565,

Winthrop, Me.

THIRD PRIZE #3: Holstrom SK-3 Preselector—Stanley Colligan, 16Q24-21. Wild Rose, Wisc.

FOURTH PRIZE #1: OZCO "Snoozer" squelch — H. Wanczyk, 1W9997,

Glastonbury, Conn.

FOURTH PRIZE #2: 100 CBL cards
—Bert Quillen, 14W1003, Kennewick,
Wash.

FOURTH PRIZES #3: 5 CB log

books from Elanem Co.

1. Joe G. Moseley, 18QA1658, La Center, Ky.

2. Earl C. Manier, 18Q8610, Ft. Wayne, Ind.

- 3. David F. Orr, 6Q4257, Birmingham, Ala.
- 4. Charles F. Byrum, 7W3356, Boynton Beach, Fla.
- 5. C. Robert Pedersen, 17W0789, Cedar Falls, Iowa.

In the March issues giveaway we had an Indiana man coming out with the first prize.

FIRST PRIZE: Knightkit C-27 transceiver—Clarence M. Alsman, 18Q9440,

Indianapolis, Indiana.

SECOND PRIZE: Lafayette TM-58 SWR bridge and meter—Tohn H. Wallis, KFC 0262, Stockton, California.

THIRD PRIZE: Turner 350C mike— Thurman E. Anderson, KCI0063, Kinston, N. C.

THIRD PRIZE #2: Bainbridge Dual Conversion Adaptor—Ron Coles, KHA-1054, Lindenhurst, Illinois.

THIRD PRIZE #3: Vanguard RF preamplifier—Allen B. Clark, 5W2109, Clifton Forge, Virginia.

FOURTH PRIZES:

- (1) Ozco Snoozer—Herman Harsey, 7Q1127
- (2) Cesco Generator Filter—V. E. Reed, 9Q0931
- (3) 5 Elenham Log Books—Harold Timmer, 19Q9680
- (4) Bartlett Auto Noise Filter—Harold Terry, 15W2292
- (5) 5 Crystals from Texas Crystals W. A. Willis, 5W0391 Ray Lindsay, 13Q0095 Jerry Mackenzie, 19Q0147 Tom Bourret, 12W2006 George Threlkel, 6Q5823

The May giveaway was one for the books! Dream Station Number Two was the prize, and it included a Browning 23/S-9 transmitter and Browning R-2700A Base Station receiver. First prize winner was a gent from Chicago. Needless to say, he is a mighty happy fellow these days!

FIRST PRIZE: Browning Base Station—Sam Folsom, 18Q7644, Chicago, Illinois.

SECOND PRIZE: SMEA Power Mike—Robert D. Jones, 20Q1672, Uniontown, Pennsylvania.

THIRD PRIZE: Cush Craft CG-11 Ground Plane—Frank Traynor, 4W-2240, Annapolis, Maryland.

FOURTH PRIZE: Vanguard RF preamplifier—Jack P. Parkinson, 19Q2663, Springfield, Ohio.

FIFTH PRIZE: Turner 350C Mike—Hayden Beardslee, Inc., KHG1637, Cassopolis, Michigan.

SIXTH PRIZE: 5 Crystals from Texas Crystals—five winners.

Gale Taylor, 17Q1045 H. Garvin, 19Q0357 James F. McDonald, 12W2080 Thomas E. Knox, Jr., 17Q4017 J. A. Belmar, KHG2219

FREE

CATALOG

... your buying guide for precision radio crystals and quality electronic equipment...

- Amateur Crystals
- Commercial Crystals
- Citizens Band Crystals
- Oscillators
- Converters
- Transmitters
 Transistor Subassemblies
 - Power Supplies
 - Citizens Band Transceivers

Citizens Band Antennas / Accessories

AMATEURS . EXPERIMENTERS . CITIZENS LICENSEES

	Mail today for your FREE copy of International's 1962 complete catalog. International Crystol Mfg. Co., Inc. 18 North Lee, Oklohoma City, Oklo. Please rush FREE 1962 International Catalog. NAME.
1962 CATALOG	ADDRESSZONESTATE

Nome	Coll Le	tters
Address		
Town/City		State
Deor CB Horizons:		
l am a subscriber (If at newsstand-spec	buy of newsstand	
I om interested in (y	es or no) CB news obout clubs, gotherings	, instructions for
better operating	News from FCC and Washington	Tronsceiver-ontenno
repoirs modi	ficotions	
Other		A
CD 11		7 ()

CB Horizons Annual Interest Survey-Return Today!

CB HORIZONS EDITORIAL DEPARTMENT

Place Stamp

Here

International Crystal Manufacturing North

Co., Inc.

Oklahoma

City,

Okla.

(TEAR THIS CARD OUT AND PLACE IT ON YOUR MOBILE UNIT'S SUN VISOR)

POPULAR CB 10-CODES

10-1	Receiving	poorly
------	-----------	--------

COURTESY OF INTERNATIONAL CRYSTAL MFG. CO.

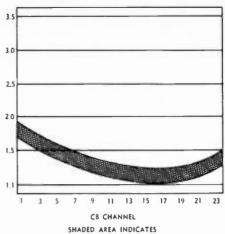
STAMP HERE CB BOW TIE-(Continued from Page 29)

Now we are in the final stages of construction. Take a 4 inch length of no. 14 plastic covered wire and form a three turn link wound around the center of the B & W Miniductor coil as photo 2 shows. Bring the leads on each end of the no. 14 wire link out through the back side of the insulator board to a two-terminal tie-strip mounted there. Solder one side to each of the two terminals, in turn soldering the shield on your RG-8/U coax to one side and the center conductor of the RG-8/U to the second side.

In order to maintain the center position of the no. 14 wire link on the Miniductor coil, take a few drops of good grade rubber cement and make your connections secure.

TUNE-UP

Because there will be some variations in every system, a method of tuning for minimum SWR (standing wave ratio) is suggested. Two factors will determine the match to your antenna. The position of the link and the number of turns in the link, and, the position of the tap on the Miniductor. It is suggested that prior to coating the antenna with Krylon, an SWR meter which indicates both forward power and reflected power be inserted into the coaxial feedline at the transmitter. First try sliding the tap on the Miniductor coil back towards the insulator. It may be necessary to go all the way to the insulator itself to obtain best SWR. When you get the lowest SWR (reflected power) reading, solder the tap wire into place.



ACCEPTABLE SWR

Chart I

Now try reducing the number of turns in the link to two turns. As a last resort to bring SWR down, increase it to four.

None of this will be necessary if your SWR comes within the acceptance levels shown in chart number 1. This chart was worked up from two "CB Bow-Tie Antennas" constructed at the Horizons lab. These SWR values are read thusly. The standing wave ratio is read vertically in the left hand column. The frequency (CB channels) on which the reading was made is shown along the bottom on the horizontal line.

DON'T MISS AUGUST DIRECTORY ISSUE CB HORIZONS



GAR'S GABBINGS

Gar Greene, 1W4844 CBH Roving Reporter

In my travels in the fascinating world of CB, I have run across many inland waterways which are subject to the growing craze of "weekend boating". Nowadays it's not the least bit uncommon to see a boat rolling down the highways firmly attached to a car full of vacationers. We all are familiar with the Ship-to-Shore radio used on the ocean which has become a necessity for salt-water yachtsmen. But this has been found to be an expensive proposition for the small boat enthusiast. The answer? You guessed it! CB!!

The Loret Boating Club, Inc., for example, is a very active outfit based at beautiful Chickamauga Lake in Harrison, Tennessee. Approximately 100% of the membership use CB for their activities, and most of all, for safety purposes. Many boating and water ski clubs use CB for co-ordinating boat parades, water shows, and most effectively, in water ski relay races. In my home state of New Hampshire, the N. H. Dept. of Safety endorses and recommends the use of channel 13 for a marine monitoring and emergency channel on our many inland lakes. This is obviously an application of CB which

could save lives, property, and valuable time in case of an emergency.

I'd like to leave the water and return to "terra firma" right about now. In the Boston (Mass.) area there is an organization forming under the title of the "New England CB Council" which will represent the entire six-state area with the purpose of promoting and protecting CB in New England. This group will be comprised of officers from all N.E. clubs wishing to participate.

I recently attended two club meetings in the Greater Boston area. The first being the Cape Cod Bay Citizen Band Club which is made up of about 60 active members. The club publishes its own paper each month, which, incidentally, is one of the finest club papers I've seen to date. The meeting I attended had a great number of guests and CB'ers from other areas and other clubs

Another club I would like to mention is The Greater Boston 11-Meter Association of Newton, Mass. Headed by Chairman Gordon Wilk, 1W8814, this newly-formed club is growing by leaps and bounds. Incidentally, while I'm discussing the Eastern part of the country, the Pioneer Valley Five Watters had a very successful field day on May 27th in Springfield, Mass., and the Monadonock CB Club of Mass. and N.H. had a fun-filled Dinner Dance recently with well over 200 people in attendance. More news! CB'ers can look forward to an exciting day on June 17th at the "Second Giant Eyeball QSO" in Norwalk, Conn. I attended the first one and was greatly impressed with the interest and attendance.

TRANSMITTER BOOST! RECEIVER BOOST!

The ELENCO POWER GAINER Audio Compression Amplifier provides more Talk Power for your CB Transmitter. It also gives you 20 db Audio Goin in the Receiver! Performs as a Volume Compression Amplifier for the CB Receiver . . ALL IN ONE UNIT! Only 3 connections to rig; pre-wired quick disconnect plug and socket supplied.

PG-1 for 110 Volt Operation PG-12 for 12 Volt Operation All Models \$ PG-6 for 6 Volt Operation

ONLY

Order Direct from Factory or See Your Local CB Dealer.



* Simple to Connect **★** Instruction Book Included ★ For Mobile

or Base

Direct Dial 219-563-4536

ELECTRONIC ENGINEERING CO. – WABASH, IND.



This month's "Best CBL Card" probably hits home with everyone who has ever heard an overpowering signal from a mobile down the street or the guy across town who has just installed a brand new beam.

Fred Abbott, KIC0128, Watertown, New York tells the entire story with the clever cartoon shown on his card and the simple caption 'WOW—what a

signal!'



KIC0128's CBL card is a very simple black on white which proves that you don't need a barrage of colors to catch the eye of our CBL Contest Judges.

For his winning card Fred receives a six month extension to his CB Ho-

rizons subscription.

The card shown below doesn't win any prizes but we thought we'd show



you the length some guys go to in trying to influence our judges! 18Q8866 picked up the front cover from the CB Horizons CB Call-Book/Directory

(Continued-Page 55)



Citizen Band Class "D" Crystals

CITIZEN BAND CLASS "D" CRYSTALS
3rd overtone — .005% tolerance — to
meet all FCC requirements. Hermetically
senied HCO/U holders. ½" pin spacing.
.050 pins. (Add 15e per crystal for .093
pins).

All 22 megacycle frequencies in stock: 26.965, 26.975, 26.985, 27.005, 27.015, 27.025, 27.035, 27.055, 27.065, 27.075, 27.085, 27.105, 27.115, 27.125, 27.135, 27.165, 27.175, 27.185, 27.205, 27.215, 27.225, 27.225, 27.225, 27.225 matched crystal sets for ALL CB units (Specify equipment make and model numbers)

RADIO CONTROL CRYSTALS

In HC6/U HOLDERS—SIX FREQUENCIES
In stock for immediate delivery (frequencies listed in megacycles): tolerance .005°6. ½6° pin papacing.
.050 pin diameter. (.093 pins available, add 13c per crystal.) Specify frequency desired.
26.995, 27.045, 27.095, 27.145, 225.
(add 36 per crystal for postage-handling)

ENGINEERING SAMPLES and small quantities for now made at either Chicago or Fort Myers plants with 24 hour service. IN CHICAGO, PHONE GLadstone 3-3555

IF YOUR PARTS DEALER DOESN'T STOCK Texas Crystals,

RUSH YOUR ORDER NOW TO YTEXAS CRYSTAL

1000 Crystal Drive, Fort Myers, Florida Phone WE 6-2100

FOR SHIPMENT VIA FIRST CLASS MAIL AT NO EXTRA COST ATTACH THIS ADVT. TO YOUR ORDER!





Only 11/2"x 21/2"x 4

"NOISTOP" ELIMINATES IGNITION INTER-FERENCE CAUSED BY NEARBY CARS AND

TRUCKS...boosts range and performance by letting you hear signals normally lost due to ignition interference!

Thousands in use by CB'ers throughout the country! Prevents receiver Jamming from trucks, cars, outboard motors, or other nearby source of pulse-type electrical noise! No need to suppress \$1695 NET your car-ideal for base station use. Completely wired, tested and guaranteed. Installs in 20 minutes

EICO 761, 762 ELMAC CD-5 GENERAL MC-4 GLOBE CB-100, 200 GONSET G-12, 14 HALLICRAFTERS CB-2, 3 HEATHKIT GW-10 INTL. CRYSTAL 50, 100 JOHNSON "Messenger"

DETAILED INSTRUCTIONS FOR: KAAR TR-32 KNIGHT C-27 LAFAYETTE HE-15A,20-A POLYCOMM PC-2 RAYTHEON TWR-1 R. C. A. MARK VII UTICA MC-27 VOCALINE ED-27M WEBSTER 4-11

See your distributor, or write to BUSINESS RADIO CO. INC.

P. O. Box 5652 . Mpls. 17, Minn

CLASSIFIED

Rates for classifieds are 10c per word for advertising which, in our opinion, is obviously of a non-commercial nature. A charge of 25c per word is made to all commercial advertisers or business organizations. We do not bill for advertising in CLASSIFIEDS, nor can we acknowledge receipt of copy sent in. Full remittance MUST accompany all orders. NOTE: The products and services odvertised in this section are not guaranteed by the publisher of CB HORIZONS. Closing date for the August Issue of CB HORIZONS is June 20 in Oklahoma City.

NEED CB QSL CARDS? Fast service, 200 for \$5. postpaid. Send 25¢ for samples and 50¢ coupon. McCartney's, Freedom, Indiano.

FREE SAMPLES—CB QSL CARDS \$2.50 per 100 in 3 colors, Postpaid, Garth Printing Company, Box 51, Jutland, N. J.

CB QSL CARDS—Call Letter D-Cals, send 25¢ for largest selection of glossy multi-color samples. Handy 10 Code included free. Dick Stauffer, 19QA0625, 1996 NM-18, Gladwin, Michigan

CB-QSL CARDS — **BROWNIE-W3CJI/3W1974** 3110C Lehigh, Allentown, Pennsylvania. Catalogue with samples, 25¢

CBL-CARDS Rainbo calls, colorful, space age, comic. Samples 25¢ (deductable) C. Fritz, Box 1684, Scottsdale, Arizona

CB WPE QSL CARDS finest quality, multicolor. 10¢ for samples. Radio Press, Box 24A, Pittstown, N. J.

CB QSL CARDS 2 colors glossy 100 for \$2.50. Samples, 10¢. Ramsbottam Print Shop, Box 237A, Kirksville, Mo.

CITIZEN BAND QSLS: Religious and regular. Somples $25\,\text{¢}$. Sokkers, W8DED PRINT, Holland, Michigan

LAFAYETTE HE-15, HE-15A, Dewold TR-800 plug in crystal receiver converter. No Wiring. No more stotion hunting. Always tuned to your channel. Switches from tune to crystal receive in three positions. \$10.95 with one crystal. Specify channel. F. Abate, P.O. Box 206, Pompton Lakes, N. J.

CALL SIGNS: 3" by 9" for automobile, postpaid \$1.00. Disploy your number. Western Mass. Electronics, P.O. Box 225, Great Barrington, Mass.

CB TIMERS—be courteous, use our five minute sand type timers with plus or minus 15 seconds accuracy. $3\frac{1}{2}$ inches high in red and white trim. 89 cents, cash, check, or money order. Timers, P: O. Box 425, Abilene, Texas.

SIGNAL METER SM-39S—S meter intended for any CB transceiver employing AVC system. Uses one 6C4 tube in Wheotstone Bridge circuit. Only 4 connections required. Illuminated scale. Calibrated S units 1-9 and in db to 30 over. \$9.95 postpoid. TP Electronics, 14104 East Lambert Rood, Whittier, California

CB'ERS DUAL CONVERSION ADAPTER kit-all parts, schematic, pictorial. Hear only the channel you tune. For HE-15, A; TR-800, 910-etc. \$14.95. With Tubes, \$16.95. Fore HE-20, A; Mark VII; 770, 1, 2 \$15.50. With tubes, \$17.50. NOW AVAILABLE for GW-10, \$15.75. With tubes \$17.75, or \$5. deposit plus COD. Bainbridge Radio, 2649 Boinbridge Avenue, New York 58, New York.

CB PHONE PATCH—Have telephone capabilities in your car! Citizens Band phone patches complete with instructions. Wired and Tested, \$14.50 plus postage. Weight-4 pds. Send for free catalogue on other items. Gateway Sales Company Dept. H-7, 6150 Delmar Street, St. Louis 12, Missouri

CB CLUB MEMBERS—We sell our CB testing equipment at special discount prices to clubs! Write for details today! H & L Electronics, P.O. Box 125, Medford, Oregon

NUVISTOR PLUG IN! For the utmost sensitivity and lowest noise, replace that noisy pentode RF tube with our Nuvistor Plug-In. \$17.95. Give make, model of transceiver and tube number being replaced. Literature available, free. Raytronics, P.O. Box 938, Battle Creek, Michigan

FREE LITERATURE—Ozco "1-10'er" antenna coupler allows the use of any CB mobile antenna for both CB and broadcost radio—even at the same time! Guaranteed unsurpassed! Only \$5.95 postpaid. Ozco, Canaan 3, Connecticut

DENVER AREA—International Crystal, Osborne, Sonar and others. Extra powerful Walkie Talkies, and shock mounted units for Jeeps, industry, etc. Mountain Radio, 509 Colorado Building AC 2-0362

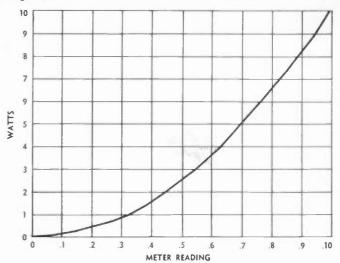
MODULATION BOOSTER—Its new! Its terrific. As much as DOUBLES your transmit and receive range with no violation of FCC power requirements. Compact, easy to install, with instructions. New \$14.95. Dealers write: ROKO Products, Inc. Box 3766, Baltimore 17, Maryland

ANTENNA SWITCH—Operate one CB on two antennos or two CBs on one antenna. Attractive stoinless steel. Takes PL-259 plugs. Net \$7.95. ROKO Products, Inc. Box 3766, Baltimore 17, Maryland.

TONE SIGNALS—new kind, unlike Q-Bird or T-Coll. Complete with instructions only \$3.95 eoch. Ideal Enterprises, Box E, Wessington, South Dakoto

CB DEALERS-DISTRIBUTORS—Do you handle CB Horizons on your newsstand or counter? How about the monthly CB Call-Book or Annual Call-Book/Handbook? There are no better ways of attracting CB'ers to your display area or shop. Contact P. T. Pogue, Business Manoger, CB Horizons, P.O. Box 1557, Oklahoma City 1, Oklahoma today for your handsome set of free attractive window display posters for CB rodio.

Power Meter calibration curve. To use this chart, locate the meter reading along the bottom scale. Read straight up from this point until you meet the curve. Then read straight to the left; the figure on the vertical scale will be the output power in watts. Normal readings for a transceiver in good condition will range from 1 1/2 to 3 1/2 watts; lower readings indicate trouble.



the meter. Connect the other meter lead to the case at the same point the diode is connected, and your wiring is finished.

The only thing remaining to complete the unit is to make up a jumper cord from a foot or so of RG/58-A with a coax connector on one end to fit your rig and on the other end to fit the power meter. Be sure, though, that you put the power meter box back together firmly with the sheet-metal screws supplied—otherwise, it can radiate enough power to interfere with other operators within a 2-to 3-block radius.

Normal output power of most current CB rigs is about 3 watts. When modulated with a steady tone, the power should rise to between 5 and 6 watts. If the power falls, or if the increase is less than this, you have

modulator problems. If you get less than 2½ watts indicated output, you have an inefficient final. If you get more than 4 watts out, you're running illegal power!

PARTS SHOW—(Continued from Page 25) (TV picture tube to you) imprinted with a horizontal line, with the CB channel numbers 1-22. Through special circuitry the unit visually displays all of the signals on the band! When there is a signal on channel 5, a white blip line shows up above the channel 5 marking on the tube face. And so on right down the dial. You can see exactly which channels are in use at all times by simply taking a quick glance at the Channel Monitor. The Model 881 is ready to plug in, operates from 115 vac, needs no connections in the transceiver at all, works with any transceiver or receiver, and merely requires that you hook through it with standard coax connectors just as you work insert a SWR meter in the line. Model 881-M is available for mobile. Flood Mr. T. H. Lanman at TELco with mail about this one!

CBL CARD—(Continued from page 53) monthly supplement, in true-to-life red and black! That's the spirit of two-way communications—the CB'ers Ozzie— Richard Cary freely lifted from our art department. Sorry Dick . . . better luck next time!

Ozzie

PARTS LIST

220-ohm, 2-watt composition resistors (wire-wound units will not work)


23.7 K ohm, 1/2-watt, 1% tolerance carbon-film resistor (Lafayette radio part no. 3RS-26-23.7K)

.001 mf disc ceramic capacitor

1N34 crystal diode

- 0-1 MA milliammeter (Lafayette Radio part no. TM-60)
- chassis box (Lafayette Radio part no. MC-363)
- 1 Coaxial connector (Lafayette Radio part no. HE-781)
- 3-terminal tie-point strip feet RG/58-A coax cable
- male coax connectors (see text)

SPACE RAIDER ANTENNA PRICE Page 45 of the June CB Horizons carried a 1/4 page advertisement from the Space Raider Compony, 1076 East Walnut Street, Pasadena, Colifornia. Object of the advertisement was a series of Space Raider ontennas for CB, including a six element cross polarized beam which gives both horizontal and vertical plane signals. The price of this antenna, model CB-11-PD, was omitted. It is \$85.00.



D. C. FLASHES!!

By REX HOLMES, 24W2424

Two major changes in the Communications Act—the law which gives the FCC its power over all civilian radio users—have been signed into law.

One of the changes gives the FCC authority to levy "small" fines against certain rule violators; the other ends the necessity for notarization of license application forms. Both were made at FCC request, and were immediately put into effect by the Commission although formal rules changes have not yet been processed.

Since notarization of applications is no longer required, you can just ignore that part of the license form (but be sure to sign it in the space provided anyhow). That's the major effect of

this law change.

The "small fines" provision, though, may be of more effect to you—that is, if you don't follow the rules of Part 19.

This change allows the FCC to levy fines of from \$100 to \$500 for "willful or repeated" violation of its regulations in 12 specific cases.

The conditions under which such fines may be imposed are:

- (1) Operation without a proper license;
- (2) Failure to identify a station "at the time and in the manner" set forth in FCC rules:
 - (3) Transmission of a false call sign;
- (4) Use of an unauthorized frequency;

(5) Improper communications on a distress or calling frequency (not applicable to CB);

(6) Interference with a distress call;

(7) Failure to attenuate spurious emissions (harmonics) to the extent required;

(8) Operation with too much power;(9) Unauthorized communications;

(10) Unauthorized type of emission (use of FM or CW on CB would fall into this group);

(11) Unauthorized type of equipment (homebrew transmitters without crystal control would fit here); and

(12) Failure to respond to official

Commission communications.

And just in case anyone should feel that it's worth \$500 to break the rules, the new law specifically provides that these fines may be levied in addition to any other penalty provided by law.

To make the fines stick, the FCC must cite an offender within 90 days of the alleged offense, and must prove that the violation was either willful or re-

peated.

Most of the key violations apply only to the licensee of the station involved, but those dealing with station identification, and with distress and calling frequencies, apply also to the person operating the station.

TROUBLE SHOOTING (Continued from Page 47)
Corrective maintenance—fixing it up after it goes dead—is another thing entirely. Space doesn't permit a full description this month—and an abbreviated description would be more con-

viated description would be more confusing than none at all. So the detailed techniques of corrective maintenance will be described completely in our next issue, with "yes-or-no" charts pointing the way to the most likely causes of any troubles that might show up. In the meantime, remember this old army slogan: "Preventive maintenance means fine performance!"

— jk — HOW MUCH FOR "NO HOLES"?

Good Question! In May in the ad for McCullough-Aero Corporation's new "GUT-R-MOUNT" we gave the correct price of \$9.95 and then accidentally listed an incorrect price in the coupon. We goofed! \$9.95 is the correct price of this new collapsible antenna mount . . . which attaches at car roof level—with No Holes in Your Cor Top!

TRADE IN YOUR OLD RIG NOW!

During Tommy's Trade-In Bonanza

Get the NEW Utica TC II



Or Johnson Viking, ECI Courier, Kaar, Tel-Rad or other fine set.

20% BONUS TRADE-IN ALLOWANCE

Send in the coupon below before July 15th and Tommy Hoshall will give you 20% above the actual market value of your old set . . . in trade on the new CB rig of your choice!

YOU JUST CAN'T BEAT THIS FABULOUS DEAL!

When CITIZEN BAND TWO-WAY RADIO CO. receives your coupon—stating the make and condition of your present set, and the model you'd like to "trade-up" to—Tommy will immediately send you his special trade-in offer on your set. It's really easy to take advantage af this special affer. Yau simply ship us your old beat-up rig, with your check ar money arder for the balance . . . presta! You're on the air with a brand new transceiver!

Don't delay. Clip the coupon and mall it today. You'll be amazed at the high trade-in allowance Tommy will offer you (a big 20% bonus) on that old moth-eaten rig of yours!!

FREE BROCHURE

Lists complete line of CB Equipment

Dealers: Write for special policies & prices

Citizen Band Twa-Way Radia Ca. 4007 N. Pennsylvania — Oklahama City, Okla.

would lil	ke to tr	ade it	in on c	NEW	
			_Condi	tian of my	old rig:
☐ Good	☐ Still	warks	□ Nat	so good	
Name					
Address					

now available!

Smea POW-R-MIKE



Model Now Only \$3995

- . FOR USE WITH CB TRANSCEIVERS
- . SELF-CONTAINED 110 V. POWER SUPPLY
- . SELF-CONTAINED CERAMIC MICROPHONE
- INCREASES TALK POWER WITH NO INCREASE IN CARRIER STRENGTH
- . INDIVIDUALLY TESTED-GUARANTEED
- . MOBILE MODEL AVAILABLE SOON!

See your local CB Dealer or Write Direct to:

Smea Engineering

TIPTON, INDIANA

Here it is! The NEW

DAVIS 5W4



4 Watts Out!

Precision Engineered to give you 4 watts. 100 MW switch on back panel for use under Part 15 until CB license is received.

Input: 5 watts—Output: 4 watts—Selectivity: 45 db down 10 kc—Sensitivity: .5 mv at 6 db signal to noise—Squelch: Opens at .5 mv, noise balanced With 1 set will not open on noise of Xtals. \$199.50

Dealer Inquiries Solicited

DAVIS Manufacturing Co.

2072 LA JOLLA DR.-STOCKTON, CALIF.-HO 5-1718

LAFAYETTE is America's Citizens Band Headquarters



Construction

NO LICENSES TESTS OR AGE LIMITS

● Completely Wired—Ready to Operate ● Fully Transistorized— 10 Transistors plus 1 Oiode ● Uses Inexpensive Penlight Batteries ● No License, Tests or Age Limits ● Comes with Leather Carrying Case, Earphone, Antenna, Batteries and Crystals

As simple and easy to use as the telephone—and twice as handy. Receives and transmits up to 2 miles under average conditions. Weighs only 18-oz. and slips into your pocket. Push-to-talk button operates built-in speaker as sensitive microphone.

LAFAYETTE HE-15B CITIZENS BAND TRANSCEIVER



Only No Money Down

Superheterodyne receiver now with 8 crystal controlled transmitting positions.

- Effective Full-wave variable noise limiter Front panel RF jack Ceramic temperature free microphone

- Improved selectivity and power output Complete with Transmitting crystal for channel 9

LAFAYETTE

ALL-IN-ONE CITIZENS BAND MOBILE ANTENNA

LAFAYETTE

The Scoop Buy for Citizens Band Mobiles

HE-800WX

● Chrome Swivel Base ● Stain-less Steel Spring ● 1021/2" Stain-less Steel Whip for Optimum 11-Meter Performance

Chrome swivel ball mount base de-signed for mounting on any surface. Stainless steel spring holds rod in property adjusted position.

TRANSISTORIZED FIELD STRENGTH **METER TM-16A**

 Permits Easy Tune-Up For Maximum Transmitter Output • Earphone Jack To Monitor Audio • Tul Input 2.53 57 MC Tuned

Ideal for use with Ham, Citizens Band or other transmitters within its frequency range. Tunes Transmitter and antenna to maximum RF output. Big 200 μA meter. Powered by 1.5 V μA met

New! LAFAYETTE HE-200 CITIZENS BAND TRANSCEIVER



Now With 8 Crystal Controlled Transmit Positions and 8 Crystal **Controlled Receive Positions**

Only No Money Down

- 4 Tube performance Tuneable over all 23 channels
- Adiustable Squelch Effective series gate noise limiter
- Built-in power supply for 110V AC or 12V DC.
 Complete with matched Crystals for channel 9

AFAYETTE RADI

SEND FOR LAFAYETTE'S **NEW SUMMER CATALOG**

LAFAYETTE RADIO DEPT, CBG-2 P.O. BOX 10 SYOSSET, L. I., N. Y.

Send Free Summer Catalog Supplement featuring the full line of Lafayette C. B. Equipment.

enclosed for Stock No. Name

Address... Zone ___State.



WHIP Both AM & CB

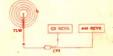
Eliminate the locat of whips on your car . . use one whip to receive both AM and Citizens Band . . . utilize the ideal whip location on your automobile without drilling additional holes.

The Hy-Gain Citizens and Coapler is an unique isolating network flowing the dise of any Citizens Band antenna for Coapler framplession and reception, as well as AM recognion the supplied with SO-239 receptacle for CB antenno, 2-foot lead with motive type plug or your broadcost rodio, and atomotive transceiver

One of the Gain Top Loaded Whips makes an ideal substitution for your present AM whip. Re-cive with CB and AM broadcast by utilizing the CPR Coupler.

whe complete story on the Hy-Goin Top Looded Thips and unique Coupler, ask your local Hy-Goin distributor.

CITIZENS BAND COUPLER



TLW-M: with chrome-plated, single hole, top mounting body mount.

TLWT-M: identical to TWL-M but in three sections for telescoping down to 28".

TLW: with standard, 3/8"x24 threaded base stud for use with adaptive mounts.

TLWT: identical to the TLW but in three sections for telescoping down to 28"



antenna products **DEPT. 267** LINCOLN, NEBR.



OKIO CIA' OKIO Permit No. 7

d I A 9

U. S. POSTAGE BULK RATE

OKLAHOMA CITY, OKLAHOMA P. O. BOX 1557

CB HOBIZONS