
VICTOREEN THE STATES

A Major International Supplier



Victoreen, Inc. is a major international supplier of high value, high voltage resistors, custom resistor networks, high voltage regulating diodes, high voltage spark gaps, Geiger-Mueller tubes; microprocessor-based nuclear instrumentation; and radiation monitoring systems.

For over 60 years, Victoreen has provided the electronics marketplace with high quality, cost effective solutions to special application problems. Historically, Victoreen's niche was in high voltage electronics and high value resistive products. The addition of standard resistive products and custom precision resistive networks to the product line has augmented Victoreen's position within the electronics field.

All these products are marketed through a network of sales and service representatives in more than 60 nations around the world.

Victoreen's family of radiation detection instruments is designed expressly for use in medical, health physics, and non-destructive testing applications. Many of our medical instruments are specified for safety and quality assurance programs to help certify the accuracy of therapeutic radiological equipment. We have also integrated advanced electronics into the design of sophisticated systems capable of sensing, monitoring, and precisely calculating the amount of radiation in the environment. Microprocessor based plant process and area radiation monitors collect and assimilate wide ranges of radiation levels in all parts of a nuclear power plant and other nuclear facilities. In addition, online, real time computer based data acquisition systems collect and consolidate data and display it in meaningful form on color-graphic cathode ray tubes. With these monitoring systems, plant operators can quickly ascertain radiation levels to ensure safe operations.

The Nuclear Associates Division of Victoreen markets a wide range of high technology equipment and accessories for the nuclear, medical, and health physics industry.

This catalog outlines the capabilities of Victoreen tube products. For more information on these, or help with other Victoreen products, please contact us.

TABLE OF CONTENTS

SPARK GAPS

Glass Bottle, SGSP 4	ļ.
Ceramic, SGC 5	5
COROTRON TUBES	
Application Notes	7
Specifications, Ratings,	
and Definitions 9)
GV1A 11	
GV3A 12	?
GV3A High Temperature 13	3
GV3S 14	1
GV3S High Temperature 15	5
GV4S	5
GV5A, GV5B 17	7
GV6A 18	3
M42D, M45C 19)
E.I.A. Registered Tubes 20)

GM COUNTER TUBE

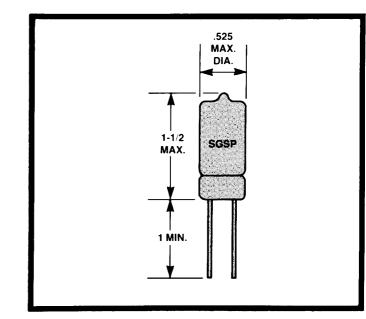
1 <i>B85</i>																	22)
		-			-			•	-				-	-	-	-		

Please call or write: **VICTOREEN, INC.** 6000 Cochran Road Cleveland, Ohio 44139-3395 U.S.A. (216) 248-9300 FAX: (216) 248-9301 TWX: (810) 421-8287 Customer Service Bulletin Board: (216) 248-9043

SPARK GAPS

GLASS BOTTLE SPARK GAPS

- Rugged glass construction capable of handling up to ten times the energy of "button" gaps
- Firing voltage range 150 to 5,000 volts
- Ideal for ignition and over-voltage protection
- PC board or socket mountable

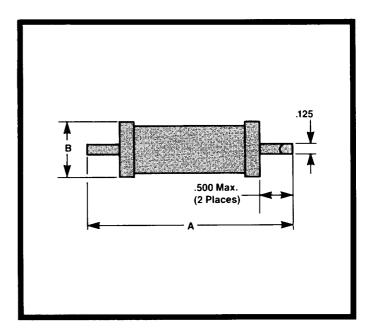


ТҮР	ICAL DATA FOR	COMMON T	YPES OF SP	ARK GAPS
Туре	Nominal DC Firing Volt. ± 10%	Firing V 1V/ μs Rise	oltage at 100V/ μs Rise	Energy Dissipation Capability*
SGSP 1000	1,000	1,200	2,000	65 Joules
SGSP 2500	2,500	3,100	4,200	65 Joules
SGSP 5000	5,000	7,000	8,500	65 Joules

*This is the maximum energy for a single pulse situation. Contact Victoreen's Application Engineering Department for pulse life information for lower energy/pulse applications.

CERAMIC SPARK GAPS

- Energy discharge capability up to 70% better than similar glass spark gaps
- Firing voltage from 1 KV to 35 KV
- Ideal for ignition or over-voltage protection



	TYPICAL DATA FOR COMMON TYPES OF SPARK GAPS										
	D.C. Firing ¹			Dimension	s (Inches)						
Туре	Voltage Range	Tol.	Max. Energy/ ² Pulse	A	В						
SGCA SGCB SGCC	1,000 - 12,000 12,000 - 20,000 20,000 - 35,000	± 10% ± 10% ± 10%	100 Joules 100 Joules 100 Joules	1.930 Ref. 2.180 Ref. 2.680 Ref.	.562 Ref. .562 Ref. .562 Ref.						

NOTES:

- 1) D.C. is defined as a ramp rate of less than 5 volts/microsecond. A typical firing time of 1 microsecond or less could result in some overshoot, depending on the ramp rate of the pulse.
- 2) This is the maximum energy for a single pulse situation. Contact Victoreen's Application Engineering Department for pulse life information for lower energy/pulse applications.

COROTRON TUBES

Application Notes

A High Voltage Equivalent of the Zener Diode

The Victoreen HV Regulator is a high-voltage, lowcurrent device operating in the corona mode of discharge. The same techniques employed in the application of zeners to the design of low-voltage power supplies can be used with the Victoreen HV Regulator to design high-voltage supplies.

Transistors and Zeners can be used to design some very excellent low voltage power supplies, but their virtues diminish when the designer attempts to use them at high voltages.

The Victoreen HV Regulator provides the high voltage equivalent of the Zener diode. It is a miniature or microminiature gas tube operating in the corona mode of discharge. Its characteristics more nearly resemble those of the Zener than they do those of the well-known glow discharge tubes.

It may readily be seen that the Victoreen HV Regulator is a high-voltage, low-current device; while the Zener is a high-current, low-voltage component.

The slope of the regulation curve for both the Victoreen HV Regulator and the Zener is positive, so each may be considered as a d.c. voltage in series with a resistor. In the case of the Zener, the d.c. voltage is the voltage at the Zener knee, while for the Victoreen HV Regulator, it is the voltage at which gaseous conduction begins. In both cases, the value of the series resistor is the value of the dynamic resistance of the device ($\Delta E/\Delta I$).

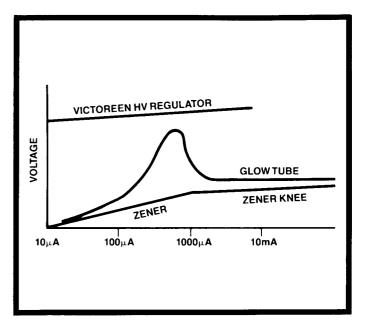
AVAILABLE VOLTAGE

Zeners are available in any voltage from a few volts to 50 or more, although the best characteristics are exhibited by those in the range of 6 volts to 12 volts where good temperature compensation is possible. Victoreen HV Regulators are available in any desired nominal voltage from 350 volts to 30,000 volts. Like Zeners, the Victoreen HV Regulators may be used in series stacks to increase the total voltage.

Temperature: The Victoreen HV Regulator is less susceptible to temperature variations than its solid state counterpart, being operable from -65° C to $+125^{\circ}$ C with some models being capable of operation to 200° C.

CURRENT RANGE

Originally Zeners were designed in fairly low power units but more recently, much greater current capabilities are available. However, since the Zener is useful as either a regulator or a reference only at currents above the Zener knee, the minimum current is determined by the location of the knee. This knee generally occurs above 1 ma. Popular low power Zeners have a test point of 10 ma. This is usually selected as the point at which temperature compensation can best be affected. If Zeners are stacked for higher vol-



tage operation this 10 ma current results in considerable power being dissipated in the reference circuit. Many types of Victoreen HV Regulators operate at currents as low as 5 ua, making them economical as a high voltage reference, but restricting their usefulness to low power applications when employed as a shunt regulator. The "minimum current" listing for a Zener diode indicates the value of the current at the Zener knee and the device is useless below this region. The "minimum current" of the Victoreen HV Regulators is the value of current below which noise may be generated. It may however, be used at currents below this minimum listing if adequate by-passing is employed to filter the noise.

MINIMUM CURRENT

It is important to use low currents in reference circuits because the error signal is developed across a resistor in series with the reference element. The value of the minimum current required for the reference element determines the maximum resistance value of this series resistor. The anticipated percentage swing in error voltage will then determine the required percentage swing in reference current.

There is a maximum current rating for both the Victoreen HV Regulator and the Zener. This is usually established by the limit of the tolerable dissipation value. Exceeding the maximum current rating for a Zener, even as a result of transients or other short duration phenomena, may permanently damage the Zener, but there is an additional rating for the Victoreen HV Regulator known as "Peak Current."

Victoreen, Inc., 6000 Cochran Road, Cleveland, Ohio 44139 U.S.A.

Transients and other low duty cycle phenomena may safely cause currents to approach this value and even exceeding this value generally produces no permanent damage to the Victoreen HV Regulator.

Use of Shunt Capacity: Like the Zener and unlike the glow tube, shunt capacity may be used across the Victoreen HV Regulator to reduce the a.c. impedance of the circuit without encountering relaxation oscillation. Negative resistance, a prerequisite of relaxation oscillation, is completely absent in the Victoreen HV Regulator.

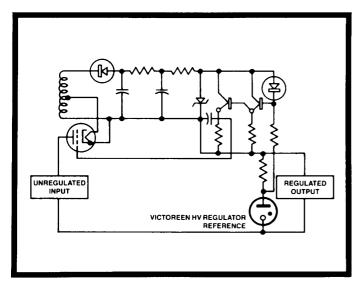
Radiation Damage: Unlike solid state devices, the Victoreen HV Regulator is not damaged by alpha, beta, gamma or neutron radiation. They have been tested in flux values as high as 7×10^{14} neutrons per square centimeter per second with no permanent damage.

APPLICATIONS OF THE VICTOREEN HV REG-

ULATOR: These circuits illustrate a few of the many applications for which the Victoreen HV Regulator is suited.

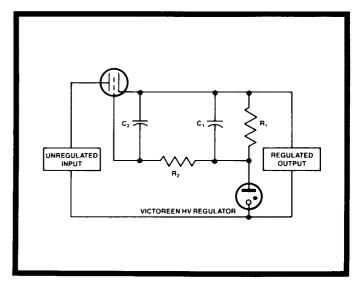
SIMPLE SHUNT REGULATORS: Best stabilization is accomplished by using a high value for the series resistor. This is adequate for power supplies for photo-multiplier tubes or CRT's – particularly where beam intensity is not modulated.

THE CASCADED SHUNT REGULATOR provides a "stiff" power supply since the first Victoreen HV Regulator stabilizes the variable input voltage, while the second regulates against variation due to variable output load currents.



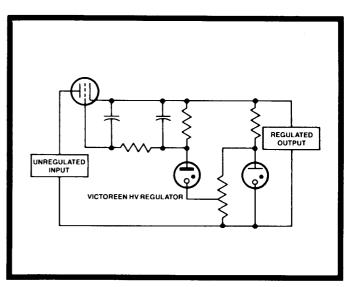
FOR UNUSUALLY EXACTING REQUIREMENTS:

If the basic series regulator circuit previously described does not supply sufficient regulation, it may be enhanced by the addition of a transistorized d.c. amplifier which uses the error voltage as its input and whose output becomes the grid voltage to control the pass tube.



AS A REFERENCE TO A SERIES PASS TUBE:

Fundamentally a cathode follower, this circuit is used where requirements are too stringent for a simple shunt regulator. Reference current should be as low as possible, limited by the maximum resistance R_1 , that the grid circuit of the pass tube can tolerate. Pi network filters out any noise generated by the Victoreen HV Regulator in this region and enhances the regulation.



AS A POWER SUPPLY FOR TWT'S OR BWO'S:

When the voltage must be adjustable over a small range to meet the precise needs of a TWT or BWO this configuration may be used. The reference tube is connected to the center arm of a pot across a well-regulated portion of the output voltage divider. Output voltage now becomes the reference voltage, plus the bias voltage, plus the error signal.

Victoreen, Inc., 6000 Cochran Road, Cleveland, Ohio 44139 U.S.A.

Specifications, Ratings and Definitions

When the Victoreen HV Regulator is connected in a circuit as illustrated in Fig. 1 with the supply voltage being variable from a low value to a high value, and the current through the circuit is monitored while the voltage drop across the Victoreen HV Regulator is measured, and the volt-ampere relations is plotted for various volts and amperes that occur as the supply voltage is raised, we find a plot, similar to that illustrated in Fig. 2.

It will be noted that no current flows until the breakdown voltage for the Victoreen HV Regulator has been attained. Further increase in the supply voltage causes only a slight rise in corona voltage with a large rise in circuit current, and the difference between the supply voltage and the Victoreen HV Regulator voltage then appears across the series resistor.

From this information, it may be seen that the equivalent circuit for a Victoreen HV Regulator is that of Fig. 3. It consists of a dc voltage equal to the breakdown voltage of the Victoreen HV Regulator in series with a resistor whose value is equal to the slope of the regulation curve $\Delta E/\Delta I$.

VOLTAGE REGULATION

This is generally considered to be the ability of the circuit to maintain a constant voltage output when load current varies, assuming a constant input voltage. The voltage regulation of any Victoreen HV Regulator circuit is inversely proportional to the dynamic resistance of the Victoreen HV Regulator $\Delta E/\Delta I$.

VOLTAGE STABILIZATION

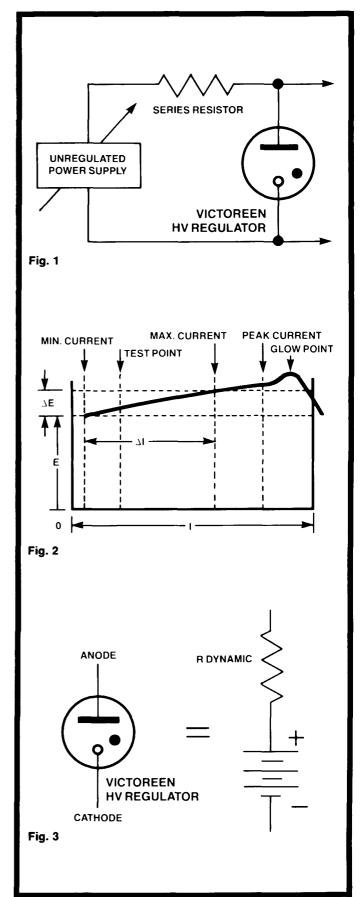
This is generally considered to be the ability of the circuit to maintain a constant output voltage when the load current is constant and the input voltage is varied.

It can be seen that the designer has little control over the voltage regulation once he has selected the Victoreen HV Regulator he is going to use since that determines the dynamic resistance of the supply. However, he has full control over voltage stabilization. It can be seen that the voltage stabilization is the result of the ratio of the series resistor to the dynamic resistance of the Victoreen HV Regulator, and therefore, maximum stabilization occurs when the largest practical series resistance is employed.

The terms discovered on the individual data sheets are explained as follows:

TUBE NOMENCLATURE

Tube nomenclature is intended to be descriptive of the tube. "GV" stands for glass voltage regulator, while "M" refers to a metal regulator. The next number, such as 3, 5, etc. indicate the diameter of the Victoreen HV Regulator and is taken from the T nomenclature, commonly used in glass manufacturing and vacuum tube nomenclature. The T number stands for the number of 1/8" in diameter. Thus a



Victoreen, Inc., 6000 Cochran Road, Cleveland, Ohio 44139 U.S.A.

T3 tube has a diameter of 3/8". The following number is the nominal operating voltage.

NOMINAL OPERATING VOLTAGE

Since the tube has a positive slope to its regulation characteristics, the nominal voltage must be measured at some predetermined test point. This test point is selected as an appropriate quiescent condition for typical circuits in which this particular tube type has been employed.

TOLERANCE

This is the value by which the voltage for the specific tube type may vary from its nominal value at the test point.

MINIMUM CURRENT

This is that value of current below which noise may be encountered unless the Victoreen HV Regulator is bypassed by a small value of capacitance and above which quiet operation may be expected.

MAXIMUM CURRENT

This is the highest value of current at which the tube may safely be operated in a steady state condition without affecting the life of the tube.

PEAK CURRENT

Peak current is that value of current to which transients or other low duty cycle phenomena may cause current excursions without introducing malfunctions.

GLOW POINT

Glow point is that value of current at which the mode of discharge shifts from the corona mode to the glow mode. This value of current should never be permitted to occur since it will cause the output voltage of the power supply to drop to an excessively low value and cause currents through the tube to reach dangerous magnitudes. It can be seen that since the slope of the regulation curve of the Victoreen HV Regulator is positive, there is no danger from relaxation oscillation provided that the glow point is never exceeded even for a fraction of a microsecond.

REGULATION

Regulation is assumed to be the change in operating voltage as the current through the tube is increased from its minimum value to its maximum value. Since this total excursion is rarely, if ever encountered in a well designed circuit, the output voltage of the supply will always be held to a lower value than that listed in the column headed "REGULATION". Since the regulation curve is linear, one may readily compute the change in voltage to be anticipated for any fractional value of the previously mentioned current excursion.

DYNAMIC RESISTANCE

Dynamic Resistance is another way of expressing the slope of the regulation curve. R dynamics = $\Delta E/\Delta I$.

TEMPERATURE DEPENDENCE

Temperature dependence indicates the change in operating voltage to be anticipated when a change in ambient temperature is encountered. From the individual regulation curves shown for the individual tube types one can see that this temperature dependence is minimal at low currents and becomes greater at higher currents. It is, therefore, recommended that all circuits be designed to provide the lowest practical value of regulating currents.

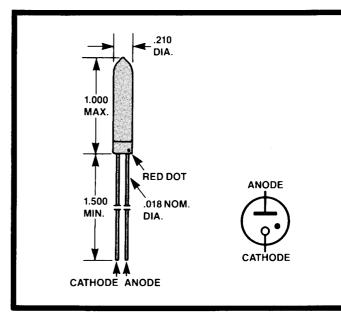
For additional information concerning the Victoreen HV Regulators or for design assistance in their application, you are invited to consult our Applications Engineering Department.

ALTITUDE RATING

The various altitude ratings shown on the individual Victoreen HV Regulator data sheets represent the arc-over path in free air for that voltage. Altitude limitations may be disregarded if the Victoreen HV Regulators are applied in sealed or potted power supplies.

COROTRON GV1A Tubes

- Current capabilities to 100ua
- Designed for use as shunt regulator and reference voltages in satellite applications and other high voltage power supplies where the ultimate in miniaturization is paramount
- Shock: 100g- 11 ms per Mil. Std. 202C method 202B
- Vibration: 10-55 cps- 10 g
- Maximum Temperature Coefficient: .009%/°C to + 125° C



HI-Voltage Regulating Diode

These Victoreen HV Regulators are available in any desired nominal voltage $\pm 2.5\%$ from 350 volts to 2000 volts at the customary test point of 25ua. All characteristics such as maximum and minimum currents, regulation, etc., may be interpolated from the table below.

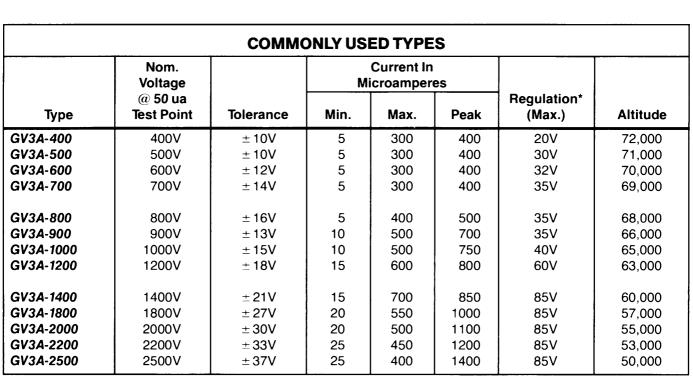
		СОММ	ONLY US	ED TYPE	S		
	Nom. Voltage		м	Current In icroamper			
Туре	@ 25 ua Test Point	Tolerance	Min.	Max.	Peak	Regulation* (Max.)	Altitude
GV1A-350	350V	± 10V	5	100	200	4V	Unlimited
GV1A-700	700V	± 12V	5	100	125	10V	if diodes
GV1A-950	950V	± 15V	5	100	200	10V	are potted
GV1A-1000	1000V	± 15V	5	100	200	10V	to prevent
							external
GV1A-1250	1250V	± 19V	10	100	250	10V	arc-over
GV1A-1650	1650V	± 25V	20	100	300	15V	between
GV1A-1800	1800V	±28V	25	100	350	18V	leads
GV1A-2000	2000V	± 30V	25	100	350	18V	

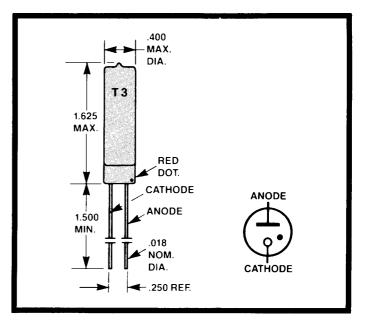
COROTRON GV3A Tubes

- · Low operating current
- Regulation of the order of 10 volts per 100
 micro-amps
- Designed to regulate high voltage power supplies for portable radiation detection instruments and photo-multiplier tubes, as D.C. coupling elements and for other high voltage-low current applications
- Shock: 100g- 11 ms per Mil. Std. 202C method 202B
- Vibration: 10-55 cps-10g

HI-Voltage Regulating Diode

These Victoreen HV Regulators are available in any desired nominal voltage $\pm 2.5\%$ from 400 volts to 2500 volts at the customary test point of 50ua. All characteristics such as maximum and minimum currents, regulation, etc., may be interpolated from the table below.



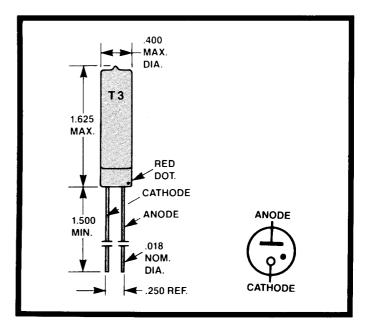


COROTRON GV3A High Temperature

- Operate to 150°C
- Low operating current
- Shock: 100g 11 ms per MIL. STD. 202C, Test Method 202B
- Vibration: 10-55 CPS-10g

HI-Voltage Regulating Diode

These tubes are specifically designed and processed for operation at extremely high temperatures. The suffix "H" following the voltage designation in the tube type number identifies it as a tube designed for operation up to 150°C. Temperature dependence has been reduced to a minimum. The change in operating voltage over the ambient temperature range of minus 65°C to plus 150°C varies from approximately 1% of specified voltage for lowest nominal voltage (400 volts) to approximately 2% for the highest available nominal voltage (2500 volts). Of course, this assumes operation at the standard test point of 50 microamperes. At lower currents the temperature dependence is less while at higher currents it is greater. In addition, these tubes will withstand 100G-11ms shock and vibration of 10G over 10 -55 cps.



		СОМ	MONLY	JSED TY	PES		
	Nom. Voltage			Current In icroamper		Regulation*	Approx. Voltage Change
Туре	@ 50 ua Test Point	Tolerance	Min.	Max.	Peak	(Max.) At 25°C	From - 65°C To + 150°C @ 25 ua
GV3A-400H	400V	± 10V	5	270	350	20V	4.0V
GV3A-500H	500V	± 10V	5	270	350	30V	6.0V
GV3A-600H	600V	± 12V	5	270	350	32V	7.0V
GV3A-700H	700∨	± 14V	5	270	350	35V	11.0V
GV3A-800H	800V	± 16V	5	350	450	35V	14.0V
GV3A-900H	900V	± 13V	10	450	550	35V	16.0V
GV3A-1000H	1000V	± 15V	10	450	650	40V	18.0V
GV3A-1200H	1200V	± 18V	15	450	750	60V	22.0V
GV3A-1400H	1400V	±21V	15	410	750	85V	26.0V
GV3A-1800H	1800V	±27V	20	390	850	85V	32.0V
GV3A-2000H	2000V	± 30V	20	350	950	85V	40.0V

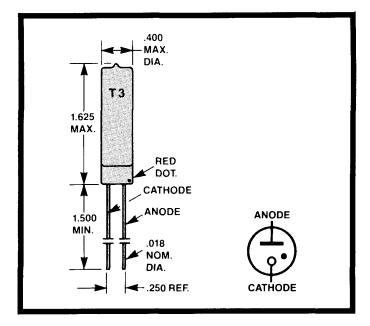
COROTRON GV3S Tubes

- Ruggedized HV Regulator
- Designed to withstand shock 2000G .4ms
- Vibration: 10-2000 CPS 10g
- Regulation Range: 400 to 3000 Volts

HI-Voltage Regulating Diode

The GV3S is a premium ruggedized Victoreen HV Regulator primarily designed to withstand shocks as high as 2000G for 0.4 milliseconds followed by a drag phase of 750 G for 15 milliseconds and vibration of 10-2000 cycles at 10 G. Its small size and extreme ruggedness make it ideal for missile applications and mobile ground equipment. These Victoreen HV Regulators will start with practically no over-shoot even with ramp rates of 100,000V/sec.

They are available in any desired nominal voltage \pm 1-1/2% from 400 volts to 3000 volts at the test point of 50ua. Characteristics such as minimum and maximum current, regulation and altitude can be interpolated from the following table.



		сомма	ONLY USE	ED TYPE	S		
	Nom. Voltage			Current In icroamper			
Туре	@ 50 ua Test Point	Tolerance	Min. Max. Peak		Peak	Regulation* (Max.)	Altitude In Feet
GV3S-400	400V	± 10V	10	250	300	14V	72,000
GV3S-600	600V	± 10V	10	300	350	17V	70,000
GV3S-800	800V	± 12V	10	450	600	21V	68,000
GV3S-1000	1000V	± 15V	10	500	750	25V	65,000
GV3S-1200	1200V	± 18V	15	600	750	25V	63,000
GV3S-1500	1500V	± 23V	15	650	750	30V	60,000
GV3S-1800	1800V	± 27V	20	550	850	50V	57,000
GV3S-2000	2000V	± 30V	20	500	950	65V	55,000
GV3S-2200	2200V	± 33V	30	450	1000	65V	53,000
GV3S-2400	2400V	± 36V	30	410	1200	65V	51,000
GV3S-2600	2600V	± 39V	30	380	1200	65V	49,000
GV3S-2800	2800V	± 42V	35	350	1200	65V	47,000
GV3S-3000	3000V	± 45V	35	330	1200	65V	45,000

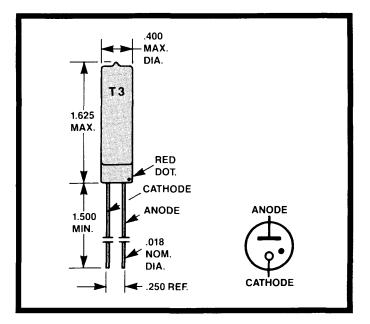
COROTRON GV3S High Temperature

- Ideal for Petroleum well logging
- Operate to withstand shock 2000G .4ms
- Vibration: 10-2000 CPS-10g
- Regulation Range: 400 to 3000 Volts
- Operate to 200°C

HI-Voltage Regulating Diode

The GV3S series whose voltage designation is followed by the suffix "H" is designed for operation up to 200°C, and is available in voltages from 400 volts to 3000 volts. In addition, these tubes are capable of withstanding shocks as high as 2000G for 0.4 milli-seconds followed by a drag phase of 750G for 15 milli-seconds and vibration of 10-2000 cycles at 10G. The temperature dependence of these tubes has been minimized. The total change in operating voltage over the ambient temperature range minus 65°C to plus 200°C varies from approximately 1% of specified voltage for the lowest nominal voltage to approximately 2% for the highest nominal voltage when operated at standard test point. At lower currents the temperature dependence is less while at higher currents it is greater.

While these tubes were primarily designed for use in the petroleum well logging industry, they have found many other applications, both military, and commercialindustrial.



		COM	MONLY L	ISED TY	PES			
	Nom. Voltage		м	Current In icroamper		Regulation*	Approx. Voltage Change	
Туре	@ 50 ua Test Point	Tolerance	Min.	Max.	Peak	(Max.) At 25°C	From -65°C To +150°C @ 25 ua	
GV3S-400H	400V	± 10V	10	250	300	14V	10V	
GV3S-600H	600V	± 10V	10	270	300	17V	12V	
GV3S-800H	800V	± 12V	10	400	450	21V	20V	
GV3S-1000H	1000V	± 15V	10	450	550	25V	25V	
GV3S-1200H	1200V	± 18V	15	550	650	27V	27V	
GV3S-1500H	1500V	±23V	15	600	700	30V	30V	
GV3S-1800H	1800V	±27V	20	500	750	50V	32V	
GV3S-2000H	2000V	± 30V	20	450	850	65V	40V	
GV3S-2200H	2200V	± 33V	25	400	900	65V	50V	
GV3S-2400H	2400V	±36V	25	350	1000	65V	60V	
GV3S-2600H	2600V	± 39V	25	350	1000	65V	65V	
GV3S-2800H	2800V	± 42V	25	350	1000	65V	65V	
GV3S-3000H	3000V	±45V	25	300	1000	65V	65V	

*This regulation is the change in voltage over useful range of current from MIN. to MAX. Victoreen, Inc., 6000 Cochran Road, Cleveland, Ohio 44139 U.S.A.

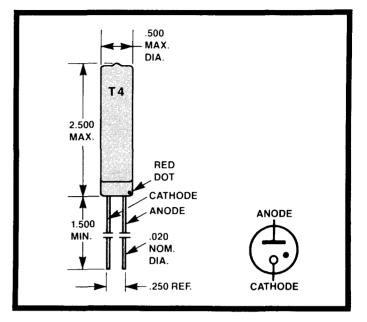
COROTRON GV4S Tubes

- Ruggedized HV Regulator
- Shock: 2000G -2ms
- Regulation Range: 400 to 3500 Volts

HI-Voltage Regulating Diode

The GV4S is a premium ruggedized Victoreen HV Regulator primarily intended for military applications which involve extreme environmental conditions. Electrically the GV4S line of tubes resembles the GV5A & GV5B Series. It is designed to take shock of 2000 G for 2.0 milli-second impact phase and 500 G drag phase, while withstanding vibration as high as .036" double amplitude from 10 to 2000 cycles or 10 G's. Being smaller in size than the commercial GV5 Series it is particularly suitable for missile applications and airborne installations where space is at a premium.

These Victoreen HV Regulators are available in any desired nominal voltage $\pm 1-1/2\%$ from 400 volts to 3500 volts at the customary test point of 100 ua. All characteristics such as maximum and minimum currents, regulations, etc., may be interpolated from the table.



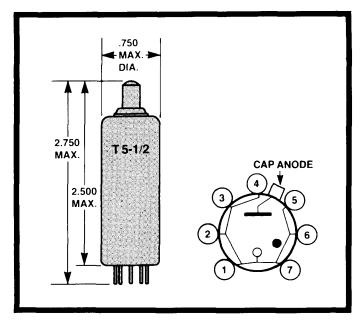
	· · · · · · · · · · · · · · · · · · ·	СОММО	ONLY US	ED TYPE	S		
	Nom. Voltage		м	Current In icroamper			
Туре	@ 100 ua Test Point	Tolerance	Min.	Max.	Peak	Regulation* (Max.)	Altitude (Feet)
GV4S-400	400V	± 12V	10	200	300	8V	72,000
GV4S-600	600V	± 12V	10	300	350	14V	70,000
GV4S-800	800V	± 12V	10	375	500	18V	68,000
GV4S-1000	1000V	± 15V	10	500	600	22V	65,000
GV4S-1200	1200V	± 18V	15	600	750	28V	65,000
GV4S-1600	1600V	± 24V	20	800	1100	45V	60,000
GV4S-2000	2000V	± 30V	20	1000	1300	85V	55,000
GV4S-2400	2400V	$\pm 36V$	25	1000	1500	100V	50,000
GV4S-2600	2600V	± 39V	30	950	1600	100V	50,000
GV4S-2800	2800V	± 42V	30	900	1700	100V	47,000
GV4S-3000	3000V	± 45V	30	850	1750	100V	45,000
GV4S-3200	3200V	± 48V	35	750	1900	100V	42,000
GV4S-3500	3500V	± 58V	35	750	1900	100V	40,000

COROTRON GV5A, GV5B Tubes

- · Current capabilities to 1 ma
- Regulation of the order of 5.0 volts per 100 microamps
- Designed to regulate the high voltage power supplies for oscilloscopes, Cathoderay tubes etc., and to provide reference voltages
- Shock: 100g- 11ms per Mil. Std. 202C method 202B
- Vibration: 10 -55 cps- 10g

HI-Voltage Regulating Diode

These Victoreen HV Regulators are available in any desired nominal voltage $\pm 2.5\%$ from 400 volts to 3500 volts at the customary test point of 100ua. All characteristics such as maximum and minimum currents, regulation, etc., may be interpolated from the table below.



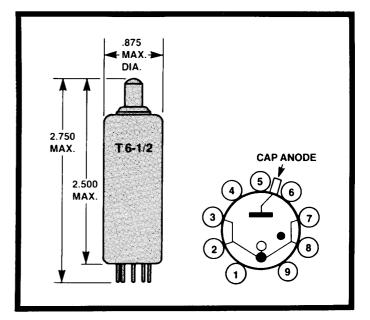
		Соммс	ONLY US	ED TYPE	S		
	Nom. Voltage			Current In			
Туре	@ 100 ua Test Point	Tolerance	Min.	Max.	Peak	Regulation* (Max.)	Altitude (Feet)
GV5B-400	400V	± 10V	10	400	600	18V	70,000
GV5B-700	700V	± 17V	10	450	600	40V	70,000
GV5B-900	900V	±22V	10	550	750	50V	70,000
GV5A-1000	1000V	±25V	10	650	800	20V	70,000
GV5A-1200	1200V	± 30V	15	700	800	28V	70,000
GV5A-1600	1600V	\pm 40V	20	800	950	42V	70,000
GV5A-2000	2000V	± 50V	20	1000	1300	62V	70,000
GV5A-2400	2400∨	\pm 60V	25	1000	1700	65V	70,000
GV5A-2600	2600V	±65V	30	950	1800	60V	70,000
GV5A-2800	2800V	± 70V	30	900	1800	55V	70,000
GV5A-3000	3000V	± 75V	30	850	1800	50V	70,000
GV5A-3200	3200V	±80V	35	800	1800	40V	70,000
GV5A-3500	3500V	±90V	35	700	1800	30V	70,000

COROTRON GV6A Tubes

- Current capabilities to 2 ma
- Regulation of the order of 5.0 volts per 100 microamps
- Designed for use in Klystron and traveling wave tube power supplies, radar systems with multiple display tubes, etc
- Shock: 100g 11 ms. per Mil. Std. 202C, Method 202B
- Vibration: 10-500 cps 10g

HI-Voltage Regulating Diode

These Victoreen HV Regulators are available in any desired nominal voltage $\pm 2.5\%$ from 400 volts to 3500 volts at the customary test point of 500ua. All characteristics such as maximum and minimum currents, regulations, etc., may be interpolated from the table.



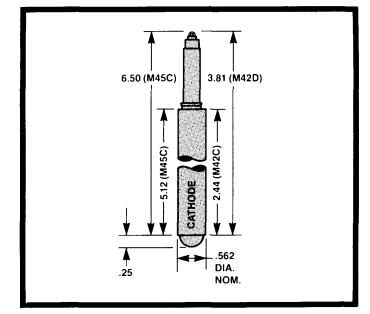
		СОММС	ONLY US		ES		
	Nom. Voltage		м	Current In icroamper			
Туре	@ 500 ua Test Point	Tolerance	Min.	Max.	Peak	Regulation* (Max.)	Altitude (Feet)
GV6A-400	400V	± 10V	50	1000	1100	25V	70,000
GV6A-600	600V	± 15V	50	750	900	30V	70,000
GV6A-800	800V	± 20V	50	1000	1100	40V	70,000
GV6A-1000	1000V	±25V	50	1000	1100	40V	70,000
GV6A-1200	1200V	± 30V	50	1200	1300	45V	70,000
GV6A-1400	1400V	± 35V	50	1600	1900	70V	70,000
GV6A-1600	1600V	±40V	50	1800	2100	95V	70,000
GV6A-1800	1800V	±45V	50	2000	2400	105V	70,000
GV6A-2000	2000V	± 50V	50	2000	2700	115V	70,000
GV6A-2200	2200V	± 55V	50	1800	2700	115V	70,000
GV6A-2400	2400V	±60V	50	1600	2900	115V	70,000
GV6A-2600	2600V	±65V	50	1500	2900	120V	70,000
GV6A-3000	3000V	±75V	50	1300	2900	110V	70,000

COROTRON M42D, M45C Tubes

- Current to 1 mA
- Rugged Fail Safe
- Voltages 6 to 12kV
- Metal Envelope
- Designed for High Voltage, Compact Power Supplies. Extremely Applicable for Military Equipment
- Shock: 100g, Mil. Std. 202C, Method 202B
- Vibration: 10g, 10-500 cps

HI-Voltage Regulating Diode

These Victoreen HV Regulators are available in any desired nominal voltage 6kV to 12kV at the customary test point of 300ua. All characteristics such as maximum and minimum currents, regulations, etc., may be interpolated from the table.



COMMONLY USED TYPES											
	Nom. Voltage		м	Current In icroamper							
Туре	@ 300 ua Test Point	Tolerance	Min.	Max.	Peak	Regulation* (Max.)	Altitude (Feet)				
M42D-6	6kV	± 300V	25	1000	1500	550V	25,000				
M42D-8	8kV	± 300V	25	1000	1500	650V	25,000				
M42D-10	10kV	± 300V	25	1000	1500	750V	25,000				
M42D-12	12kV	± 300V	25	1000	1500	850V	25,000				
M45C-8	8kV	± 300V	25	1000	1500	300V	25,000				
M45C-10	10kV	± 300V	25	1000	1500	400V	25,000				
M45C·12	12kV	± 300V	25	1000	1500	500V	25,000				

E.I.A. REGISTERED

HI-Voltage Regulating Diode

The Victoreen diodes listed below have been E.I.A. registered to facilitate design, acceptance and procurement by the military. For some of the earlier registration numbers, improved performance may be anticipated either by our current production of E.I.A. registered tubes or by use of the cross-referenced commercial type. The Victoreen diodes which are glass encased (T-3, T-4, T-5 and T-6 types) are capable of operation from -65° C to $+125^{\circ}$ C, even though the appropriate specification may demand operation over a more limited temperature range.

The utmost in physical durability is offered in the metalshelled diodes (8069, 8206 and 6392). These Victoreen diodes are entirely of metal and ceramic construction with welded and high-temperature brazed seams, these diodes are capable of withstanding shock and vibration of a high magnitude.

Additional physical, environmental and electrical information for the above Victoreen diodes may be found on the data sheet listing the particular commercial equivalent.

TYPES E.I.A. REGISTERED								
		Test		Current In Microamperes				For Environmental And Physical Characteristics
Туре	Nom. Voltage	Point (ua)	Tolerance	Min.	Max.	Peak	Regulation* (Max.)	Refer To Tube Listed Below
5841∆	900	25	± 18V	5	100	150	18V	GV3A-900
5950	700	25	± 15V	5	100	150	14V	GV3A-700
6119	2000	25	± 100V	15	100	150	40V	GV3A-2000
6143	1200	25	±24V	10	100	150	24V	GV3A-1200
8469	400	50	± 10V	5	300	400	20V	GV3A-400
7859	1750	100	±35V	20	800	1100	65V	GV4S-1750
7894	3000	100	± 60V	30	850	1800	100V	GV4S-3000
8089	1600	100	± 32V	20	800	1100	65V	GV4S-1600
8256	3500	100	±70V	35	700	1900	100V	GV4S-3500
8257	1200	100	±24V	15	600	750	30V	GV4S-1200
5962	700	25	± 18V	2	55		15V	GV5B-700
7160	4000	100	±80V	40	500	900	120V	GV5C-4000
7161	3500	50	±70V	35	500	1800	105V	GV5A-3500
7162	2500	250	± 50V	25	500	1800	75V	GV5A-2500
7286	2710	500	±75V	30	750	1500	60V	GV5A-2710
8514	1000	100	±25V	10	650	800	20V	GV5A-1000
8515	1600	100	±40V	20	800	950	42V	GV5A-1600
8615	1400	100	±30V	10	500	750	30V	GV5A-1400
8797	900	100	±22V	10	550	750	50V	GV5B-900
8090	3500	500	±75V	50	1000	1500	100V	GV6A-3500
8091	4000	100	±125V	50	600	1000	50V	GV6C-4000
8612	6000	100	±175V	50	500	900	55V	GV6C-6000
8069	8000	300	±200V	25	1000	1500	650V	M42D-8
8206	12000	300	±200V	25	1000	1500	500V	M45C-12
6392	18000	500	±300V	50	1000	1500	1100V	M108-18

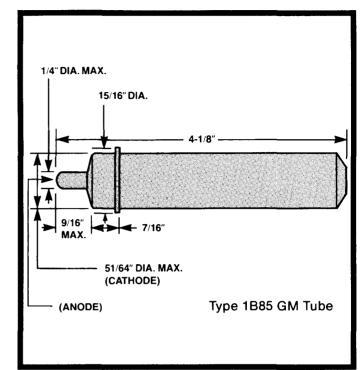
*This regulation is the change in voltage over useful range of current from MIN. to MAX.

 $\Delta NOTE$: Has three leads; two for cathode, one center lead for anode.

GM COUNTER TUBES

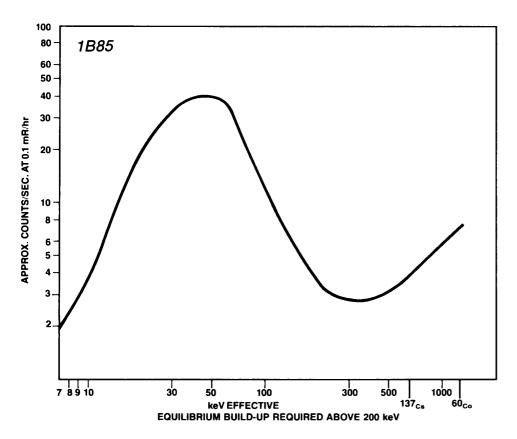
GM COUNTER Tubes

- Aluminum walled and organically, selfquenched
- Ideal general purpose beta-gamma counters.
- High sensitivity, reliability and ruggedness inherent to tube design and construction.
- Suited to survey meters, area monitors, plus several other laboratory radiation measurement applications
- Bismuth coated screen in 6306 enhances gamma response from 30 to 1000 KeV



HIGH SENSITIVITY GM TUBES								
CHARACTERISTI	1B85							
Operating Voltage	(Min)	850 Volts						
	(Max)	950 Volts						
Ambient Temperature	(Min)	−30 °C						
	(Max)	75 ℃						
Relative Humidity	(Max)	95 %						
Beta Energy	(Min)	160 keV						
Threshold Voltage*	(Max)	800 Volts						
Plateau Length*	(Min)	200 Volts						
Plateau Slope*		5%/100 Volts						
		(V _o = 800 To 1000V)						
Recovery Time	100 μSec.							
Background ($V_o = 900V$	40 C/M							
Life (At 6000 C/M, $V_0 =$	10 ⁸ Counts							
Life Test End Point, Slo	10%/100 Volts							
		(V _o = 850 To 950 V)						
Active Length	2.75 Inches							
Wall (Aluminum)	30 mg/cm ²							
Screen (Copper)								
Plating (Bismuth)								
Electrode Capacitance	2 μμ <i>f</i>							
Quench		Organic						
*New Tubes								

1B85 RESPONSE CURVE



Advanced Technology Working for People and the Environment



Corporate Headquarters: VICTOREEN, INC. 6000 Cochran Road Cleveland, Ohio 44139-3395 U.S.A. VOICE (216) 248-9300 FAX 216-248-9301 TWX 810-421-8287 CUSTOMER SERVICE BULLETIN BOARD (216) 248-9043

Offices:

NUCLEAR ASSOCIATES

Division of VICTOREEN, INC. 100 Voice Road Carle Place, New York 11514-1593 (516) 741-6360 FAX 516-741-5414

VICTOREEN de MEXICO S.A. de C.V.

CP171 Norte 5 15-18 Matamoros, Tamps. Mexico

VICTOREEN GmbH

a subsidiary of VICTOREEN, INC. USA Menzel Str. 22 8000 Munchen 80 West Germany Phone: 0049-89-9828145 FAX: 0049-89-9810162