
COMMUNICATIONS

Official trade journal of the Society of Cable Television Engineers

CABLE'S



Assessing designs and limitations
Alternatives created with fiber
Getting the most from DFB lasers

055

9990-S91SS

DICIL

199 <u>ЯЭАМЯОЭЭМ: 88866</u> 2 им <u>10</u>89 2 им 1089

TNI

EO BOX Eked e

August 1993

There Are Three New Ways To Provide Your Customers With Better Service

Sencore's "CHANNELIZERS" are designed to pinpoint RF video problems and performance test any RF Distribution System faster and more accurately than ever before.

Inspect (SL750I)

Monitor (SL750M)

And ...



Call 1-800-SENCORE Ext. 604 Today!

Reader Service Number 2

(736 - 2673)

Sencore Introduces The New "Tech Choice" Line Of CATV Instruments Featuring:

- Automatic measurements of both the audio and video carriers on all cable channels (FCC, HRC, IRC) including UHF. Simply enter the channel or frequency and the reading is displayed on the easy-to-read LCD display. (SL750A Only)
- Exclusive "on-channel" tests for C/N and HUM. No need to tune off-channel or remove modulation to make these important tests parameters. Gives you the reading you need when you need it.
- Simultaneously monitor the RF level of both your high and low pilot, with an exclusive pilot test. Makes all your system balancing a snap.

Best of all, Sencore's "CHANNELIZERS" are designed to stand up to everyday field use. The rugged light-weight cases protect your instrument from all types of conditions.

To find out more on how the "CHANNELIZERS" will make a difference in your testing, troubleshooting, and system maintenance call **1-800-SENCORE**, and talk with your Area Sales Representative about putting a unit in your hands and finding out for yourself.

3200 Sencore Drive, Sioux Falls, SD 57107 Direct:(605) 339-0100 Fax: (605) 339-0317

The Perfect Marriage of LIGHT and AIR.

UNEQUALLED FOR FIBER-TO-FEEDER TRANSMISSION

C².650

- TIME PROVEN COAXIAL PRODUCT
 - LOWEST ATTENUATION
- FULL ALUMINUM WALL THICKNESS
- EXCELLENT HANDLING PROPERTIES
- FULLY BONDED . . . MOISTURE AND SUCKOUT RESISTANT

Whenever fiber optic cable is to meet coaxial feeder, the airdielectric design of .650 MC^2 assures the most advantageous match. Produced since 1985, .650 MC^2 is the only coaxial available today that has the diameter and handling ease of a feeder cable, with the electrical performance of a trunk cable.

Foam-core coaxials cannot achieve the attenuation of .650 MC^2 without increasing cable diameter and sacrificing full aluminum wall thickness. They simply cannot compete with the time-honored capabilities and economies of .650 MC^2 .

MC² Feeds The Future

Call or write for free sample and brochure: Trilogy Communications, Inc., 2910 Highway 80 East, Pearl, MS 39208 (601) 932-4461 Fax (601) 939-6637



Reader Service Number 4

CONTENTS

Departments

Editor's Letter	6
News	10
SCTE News	18

Back to Basics 67 Headend equipment alignment procedures. Articles by Sammons' S. Kim Svetich and Columbia Cable of Washington's Gino Caira.

Ad Index	81
Business/Classifieds	93
Bookshelf	99
Calendar	100

102 **President's Message SCTE President Bill Riker** highlights the 1993 Membership Directory and Year book.

Cover

4

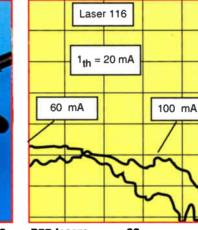
Art by Brad Hamilton.



٩


Back to Basics 67







DFB lasers 28



PMD effects

AUGUST 1993

Features

CATV bandwidth 20 Assessing this as a practical approach to system design. By Gino Caira of Gillett Lehman & Associates.

PMD effects 24 Their effect on optical transmission is explained by AT&T's James Refi. Thomas Darcie, Arthur Judy and Craig Poole.

DFB lasers 28 Trends in output power and bandwidth of 1.310 nm DFB lasers for AM video are described by Hank Blavelt, P.C. Chen, Israel Ury, Nadav Bar-Chaim of Ortel.


New fiber technology 34 Grea Cole of ESP Inc. considers the alternatives.

EMI and CATV ops 38 American Radio Relay League's Ed Hare offers solutions in Part 2 of this article.

NCTA wrap-up 42 George Lawton details technology at the confab and how "television will never be the same." The Walter Group's Paul Judge reviews the show from the telco side of the fence.

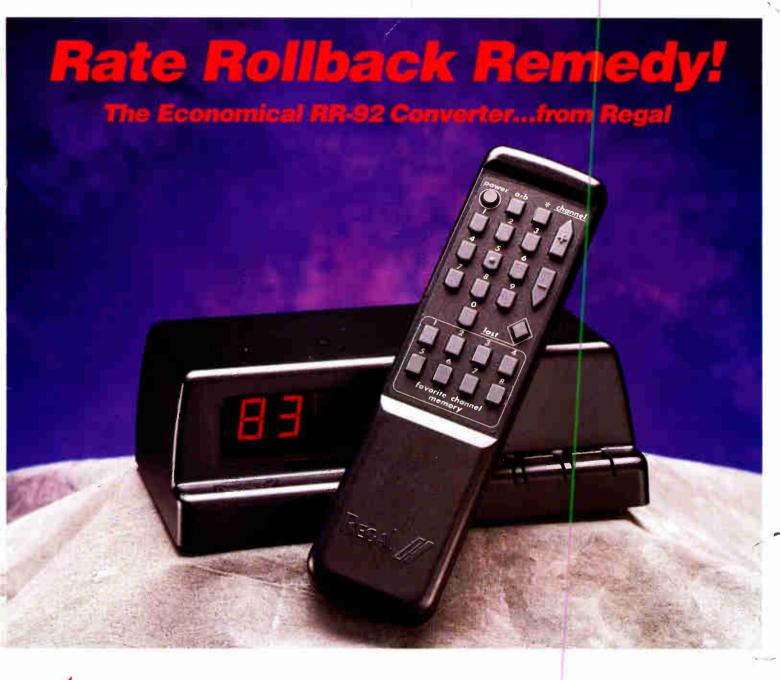
CT Daily wrap 76 New products from the NCTA Show covered in the CT Daily.

©1993 by Phillips Business Information Inc., a subsidiary of Phillips Publishing International Inc. All rights reserved. Contents may not be reproduced without permission. Communications Technology¹⁶ (ISSN 0884-2272) is published monthly by CT Publications, a division of Phillips Business Information Inc., 1900 Grant St., Suite 720, Denver, CO 80203, (303) 839-1565, August 1993, Volume 10, Number 6. Office of publication is 1900 Grant St., Suite 720, Denver, CO 80203. Second class postage paid at Denver, CO, and additional mailing offices. POSTMASTER: Send address changes to Communications Technology, 1900 Grant St., Suite 720, Denver, CO 80203.



Reader Service Number 6

4 AUGUST 1993 COMMUNICATIONS TECHNOLOGY



Are rate rollbacks and network expansion putting pressure on your bottom line? Regal's economical RR-92 converter and CRP-10 remote control can help ease the pain. The smallest full-bandwidth converter in the industry, RR-92 features:

- New slimline remote control design with user-friendly buttons.
- 83-channel capability to accommodate future channel expansion.
- Industry exclusive 5-year warranty.


- Parental control function that restricts access to discretionary channels.
- Regal quality and reliability that provides years of trouble-free service.

We'll even throw in the batteries!

Take the pressure off *jour* bottom line. Call Regal today at 1-800-36-REGAL or contact your local ANTEC Communication Services sales representative.



Reader Service Number 8



IS YOUR HEADEND PROTECTED?

Guarantees protection from lightning and utility power switching surges to your headend.

×.

8



Fail Safe Protection 🖌 Warranty Assurance Program State of the Art Technology

Voltage Control Systems Inc. Charlotte, NC 704-523-7270

Editorial Director, Toni I. Barnett Executive Editor, Wayne H. Lasley Managing Editor, Laura K. Hamilton Associate Editor, Shelley L. Olig Editorial Assistant, Eric Butterfield Senior Technical Editor, Ronald J. Hranac East Coast Correspondent, Lawrence W. Lockwood West Coast Correspondent, George Lawton

Publisher, Paul B. Levine Associate Publisher, Charles M. Castellani Account Executives, Patricia McCollum Barbara Allen Miller Linda Sommer Classified Sales Manager, Mike Elmer Production Director, Marla Sullivan

Art Director, Brad Hamilton Artist, James Watts Circulation Manager, Mary Sharkey Production/Traffic Manager, Mary Felker Production/Traffic Assistant, Mike Ellis

Controller, Kenneth W. Edwards Jr. Executive Assistant, Cindy Tandy Administrative Assistant, Maureen McDonald

General Manager, Harry C. Gerhart

CT Publications A division of Phillips Business Information Inc. 1900 Grant St., Suite 720, Derver, CO 80203 (303) 839-1565 Fax (303) 839-1564

Advisory Board

Paul Barth, Tele-Communications Inc. Austin Coryell, Time Warner Cable Richard Covell, Texscan Corp. Len Ecker, The Len Ecker Corp. James Farmer, Electronic System Products Inc. Robert Luff, Scientific-Atlanta Inc. Robert Luff, Scientific-Atlanta Inc. Tom Osterman, Comm/net Systems Inc. Dan Pike, Prime Cable William Riker, Society of Cable Television Engineers Cifford Schrock, CableBus Systems Corp. Michael Smith, Adelphia Cable A.H. Sonnenschein, Consultant Raleigh B. Stelle III, Philips Broadband Networks David L, Willis, CATV Consultant Doug Wolfe, Coming Inc. Doug Wolfe, Coming Inc.

SCTE Board of Directors

At-Large Directors Wendell Bailey, NCTA Tom Elliot, TCI/CableLabs Wendell Woody, ANTEC

Regional Directors Steve Allen (Region 1), Jones Intercable Pam Nobles (Region 2), Jones Intercable Norrie Bush (Region 3), Columbia Cable Bill Arnold (Region 4), Texas Cable TV Association Jennifer Hays (Region 5), Digital Cable Radio Bernhier nays (hegion 5), bigha Cablevision Goup Terry Bush (Region 7), Trilithic Inc.
 Jack Trower (Region 8), WEHCO Video Inc.
 Hugh McCarley (Region 9), Cox Cable Communications Michael Smith (Region 10), Adelphia Cable
 Bernie Czarnecki (Region 11), Cablemasters Corp. Walt Ciciora (Region 12), Time Warner Cable

Corporate Offices

Phillips Business Information Inc. 1201 Seven Locks Road, Suite 300, Potomac, (301) 340-1520 Fax (301) 340-0542 C MD 20854

> David J. Durham, Group Publisher Thomas C. Thompson, President Phillips Business Information Inc. Thomas L. Phillips, President Phillips Publishing International Inc



Reader Service Number 16 COMMUNICATIONS TECHNOLOGY AUGUST 1993



We've done what nobody else has. Become the *first* fiber optic cable manufacturer who's earned ISO 9001 Registration from Bellcore Quality Registration Services in the *first* attempt.

We knew we made quality products. We have for more than 100 years. Pirelli customers knew it too. But now, with ISO 9001 Registration, the entire international communications market recognizes the significance. And, the world's talking.



PIRELLI CABLES NORTH AMERICA — COMMUNICATIONS DIVISION 700 Industrial Drive • Lexington, South Carolina, USA 29072-3799 (803) 951-4800 • FAX (803) 957-4628 13340 • 76th Avenue • Surrey, British Columbia, Canada V3W 2W1 (604) 591-3311 • FAX (604) 591-9874 WT

Not only about Pirelli—but what this registration means for business. For effective communication, the world depends on quality fiber optic cable. Without it, you risk

system interruption or failure.

Plus with Pirelli, you can tap into world markets that might have been inaccessible before. With the knowledge that Pirelli cable *exceeds* both domestic and international standards.

Call 1-800-669-0808. Because whatever the language—quality talks.





Cable involved in new EBS test

DENVER - From June 27-30, Denver hosted a test of various proposed technologies for the new emergency broadcast system (EBS). The tests were under the direction of Dr. Helena Mitchell of the Federal Communications Commission's EBS department. The tests were with the cooperation of various local TV and radio broadcasters. Tele-Communications Inc.'s Mile Hi headend, the State Emergency Operations Center, the National Weather Service, and various hardware vendors. Local amateur radio operators provided critical communications between the sites to help in test coordination.

The purpose of the exercise was to test various transmission methods and hardware in the timely delivery of emergency messages. Colorado was chosen because of its terrain and the difficulty of transmitting signals over this terrain. In-band and out-of-band signaling was tested. The primary signaling systems tested were the radio data service (RDS) and the National Weather Service's WRSAME system.

Initial results indicated that all technologies tested worked, with a few minor correctable bugs and that all of the technologies may have a place in the new EBS in various applications. — Steve Johnson, Time Warner Cable

TW/TCI team for advanced systems

Time Warner and Tele-Communications Inc. agreed to create a joint venture to pursue the development and implementation of compatible products that will function in an "open architecture" environment. The joint venture will invest in the development of selected hardware and software elements of interactive broadband networks. ered by the agreement are servers, network architecture and operating system software, set-top hardware design including microprocessor elements, set-top operating system software and user interface.

CableLabs selects lab for TV/VCR tuner tests

BOULDER, CO — Cable Television Laboratories selected the Carl T. Jones Corp. of Springfield, VA, to help establish test procedures that could be used to ascertain interference susceptibility of TV sets and videocassette recorders and to examine other performance parameters of tuners located in those devices.

The test procedures would address TV set and VCR susceptibility to direct pick-up interference (DPU), and to their ability to accept multichannel NTSC signals without producing video and audio distortions. Cable-Labs will share the information generated with its cable operator members,

Among the network elements cov-

If You Want to Learn About It, Just Do It!

At the Time Warner Cable National Training Center, your employees will learn new job skills and technologies by **doing** them, not by just reading about them or watching a videotape.

We Specialize in HANDS-ON Training!

Our state-of-the-art laboratories include a complete operating headend, fiberoptic links, advanced test equipment and operating amplifier cascades, and field experienced instructors, all designed to enhance the learning experience for your staff.

CALL US TODAY

for information about the numerous courses and seminars we offer, many of which can be taught at your location, and be sure to ask about our

10% Discount for National SCTE Members

(303) 753-9711

2180 South Hudson Street Denver, CO 80222





Broadcasters are beginning to sell more of their VBI (vertical blanking interval) space to data providers. Cable operators not wishing to pass this data without a contract with the provider will want to begin blanking it now before subscribers begin to rely on it. ESP's TG-100 provides a low cost way to remove data or other VBI signals. It does not require rack space, and is designed to fit almost anywhere in the headend. Besides its main use as a tool for removing data, it can be used to remove noise in the VBI if needed during FCC testing. The output is clamped, allowing stable video display on any dc coupled oscilloscope.

Single quanity price is \$250.00 plus handling. Call or fax today for a free data sheet.



Electronic System Products, Inc. 1000 Holcomb Woods Parkway, Suite 342 Rosewell, GA 30076 (404) 552-9355, fax (404) 552-9442

Reader Service Number 19

10 AUGUST 1993 COMMUNICATIONS TECHNOLOGY

Reader Service Number 18

Light up your fiber with the best broadcast quality video possible.

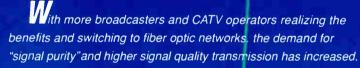
SATELLITE RECEIVER NODEL DIR-657

POWER

SIGNAL STRENGTH

VIDEOCIPHER' II PLUS COMMERCIAL DESCRAMELER EDU

DX



DX sheds a new light on high performance for today's cable operators with the new DIR-657 integrated receiver/ descambler. With a long list of features, including RS-250B broadcast quality performance and optional RS-232C interface for remote operation, the new DIR-657 outshines all other satellite receivers in delivering the sharpest video and soundest audio signals possible.

For more information write to DX Communications Inc., 10 Skyline Drive, Hawthorne, NY, 10532 or call (914) 347-4040.



Outdo the Or

Sure, the 8600^{x™} Home Communications Terminal meets every important domestic and international digital compression standard, but why settle for standard?

Outguess compression.

The real issue in digital compression isn't the standard, it's your migration path. With the 8600^x product line you can convert to digital whenever you're ready. In the meantime, whichever 8600^x you choose is packed with features for analog or digital systems. That means you can grab the 8600^x now, enjoy its added revenue generating power, and upgrade with a digital docking station latereffectively extending the life of your investment. Or, go straight to digital and buy the 8600[×]D[™] digital communications terminal. Either way you're assured of compatibility (regardless of the compression standard) and you escape the "buy now or else" syndrome. With the compression issue taken care of, just look at how the 8600^x outdoes the ordinary digital.

Outprogram paper guides.

Paper guides and other TV listings are great but they can't help you change the channel or program a VCR. The 8600^x solves that problem by giving you access to virtually any EPG. Viewers can easily navigate through cable's ever increasing number of channels and programming. And, with the VCR Commander[™] option, viewers can set their VCR to record programs automatically.



Now you can offer an even smarter way to get on-line and interactive services like video games, educational programs, catalog order-



ing, financial services...virtually any PC-like service imaginable. How? With mail-out, slide-in Genius[™] cards and AROS[™] downloadable software. They add processing power, permit security upgrades and install new applications in the 8600[×] with no truck rolls.

Outsmash video rental stores.

With the 8600^x NMOD capability, movies can start every 5 to 15 minutes and virtually all subscribers need to do is pop the corn. No drive to the video store, no late penalty, no

dinary Digital.



tape to rewind, no membership card, no hassle. You're free to offer a complete on-screen schedule of new releases. old favorites, plus sports, comedy and music. It even has pause, rewind and fast-forward functions similar to a VCR.

Outdeliver air couriers.

Forget overnight delivery. The 8600^x gives you instantaneous delivery of important messages to an entire system or to an individual household. Use the group

messaging makes a terrific greeting service and welcome screen. Subscribers can even check account status. Outstanding



messaging feature for announcements,

a source of added revenue. Individual

promotions and billboard advertising-

To find out more about how the 8600^x Home Communications Terminal outdoes the ordinary digital or analog box, call 800-722-2009 or a Scientific-Atlanta rep.

4386 PARK DRIVE, NORCROSS, GA 30093

Scientific

Atlanta

See us at the Eastern Show, Booth # 229. See us at the Great Lakes Show, Booth # 539. Reader Service Number 24.

Reader Service Number 25 BRING YOUR CHANNELS INTO VIEW

Clear reception, program variety and reliable service are what your customers demand. It's what Microwave Filter Co. can help you deliver with its complete lines of interference, elimination and signal processing filters. The following are just some areas where we can help:


HEADEND FILTERS Sharp Notch Filters for reinsertion without loss to adjacent channels.


Bandpass Filters with varying selectivity for all VHF/UHF channels.


TVRO Terrestrial Interference Filters.

SUBSCRIBER TRAPS Negative, Positive and Tiering. 100% product inspection. Next day delivery.

CUSTOM FILTERS Built and delivered fast for one application or large program requirements.





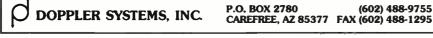




6743 KINNE STHEET EAST SYRACUSE, NY 13057 800°448°1666 / 315°437°3953 FAX 315°463°1467



New Technology (patented) converts any VHF or UHF FM receiver into a sensitive Doppler shift radio direction finder. Simply plug into receiver's antenna and external speaker jacks. Models available with computer interface, synthesized speech, fixed site or mobile - 50 MHz to 1 GHz. Call or write for details.



COMMUNICATIONS TECHNOLOGY

watts per link), high speed fiber-optic data modules, compatible with the ANSI X3T9.3 fiber channel standard data rate of 531 Mbps.

 Scientific-Atlanta delivered the first of its new Model D9700 DS-3 interface to Vyvx and IDB Communications Group. The units that provides an option for the entertainment industry to deliver programming to cable headend over fiber circuits and new business opportunities for telephone companies and alternative carriers.

✓ Jerry Conn Associates and Alcoa Fujikura Ltd. made an agreement to have JCA represent Alcoa Fujikura's complete line of fiber-optic cable, fusion splicers and accessories. Jerry Conn will offer this new line over a 24state area encompassing the eastern United States.

Compression Labs announced that EDS has placed a \$17.9 million order for its SpectrumSaver compressed digital video satellite broadcast system. EDS plans to take delivery of the systems during the next nine months. The companies reported they will initiate "the unprecedented delivery of guest room movies by using CLI's SpectrumSaver broadcast system to create an information and entertainment highway."

 Hughes Communications Inc. and IDB Broadcast announced a long-term transponder lease agreement on Hughes' Galaxy 1-R satellite. IDB Broadcast will market full-time digitally compressed capacity on cable-dedicated Galaxy 1-R to cable programmers.

• The full implementation of North America's first high power direct broadcast satellite (DBS) system has been "assured," reports GM Hughes. A contract between DirecTv Inc., a unit of GM Hughes Electronics, and commercial launch provider Arianespace has been signed. The contract calls for an Ariane 4 rocket to lift the second DirecTv DBS satellite into orbit for service in the summer of 1994.

• Twelve months in prison, restitution to the U.S. government and reimbursement to Jerrold Communications for investigative costs is what a cable pirate landed recently. Peter Greenwood sold cable descramblers in the southern portions of New Jersey and Philadelphia area through his company, United Technology. He pleaded guilty to one felony count of assisting in the interception of satellite cable programming.

			Contractor and the second	and the later of the later of the	
DIGITAL IMPULSE N MODEL INR			AUTO PROCESS CESS ON 6 CC OT	Adoptive Proces	Digital sing
cription: video's Digital Impulse Noise Redu- ignal processing system that esse ion-type impulse noise from NTSC etecting and correcting satellite or f y appears as "sparkers" or streaks ing threshold in FM links). The s d alone tape dropout compensator	entially removes all el Color signals. It is als FM link threshold nois (it is, in effect, a me ystem may also be	lectrical or o effective e that nor- ans of ex- used as a	Return L Output:NTSC co Return to Frequency Resp Non Linearity: - Differential Phase Differential Gain. K Factor with 2T System Delay: 1 Power Requirem Coorating Termo	mposite color ss > 40dB mposite color ss > 35dB onse: ±.5dB tc % e: <1° plus qui <1° plus qui	antizing effects
Back Guarantee!	DENVER 800-525- 303-779-	8386	ATLANTA <mark>800-962-59</mark> 404-368-89	56 28 FAX	ST. LOUIS 800-821-680 314-429-240
	TERIZ				
	MEMBERSHIP APPI				
Make check payable to SCTE. Mail to:		IDIVIDUAL @ \$4		ISTAINING submitted	-
Make check payable to SCTE. Mail to: SCTE 669 Exton Commons	MEMBERSHIP APPI APPLYING FOR: IN Please print or type informati	IDIVIDUAL @ \$4 on. Data will be us	ed exactly as it is	submitted	here.
Make check payable to SCTE. Mail to: SCTE 669 Exton Commons Exton, PA 19341 I hereby apply for membership in the Society of Cable Television Engineers, Inc.,	MEMBERSHIP APPI APPLYING FOR: IN Please print or type informati MR. MRS. IN NAME: First FMPL OVER:	IDIVIDUAL @ \$4 on. Data will be us MS. TITLE: Initial Last	ed exactly as it is	s submitted Include /	here.
Make check payable to SCTE. Mail to: SCTE 669 Exton Commons Exton, PA 19341 I hereby apply for membership in the Society of Cable Television Engineers, Inc., and agree to abide by its bylaws. Addditional member material will be mail to me	MEMBERSHIP APPI APPLYING FOR: IN Please print or type informati MR. MRS. IN NAME: First FMPL OVER:	IDIVIDUAL @ \$4 on. Data will be us MS. TITLE:	ed exactly as it is TEL.* FAX`#	s submitted Include /	here. Area Code
Make check payable to SCTE. Mail to: SCTE 669 Exton Commons Exton, PA 19341 I hereby apply for membership in the Society of Cable Television Engineers, Inc., and agree to abide by its bylaws. Addditional	MEMBERSHIP APPI APPLYING FOR: IN Please print or type informati MR. MRS. IN NAME: First EMPLOYER: C	IDIVIDUAL @ \$- on. Data will be us MS. TITLE: Initial Last company Name Street/PO	ed exactly as it is TEL.* FAX`* City	s submitted Include / Include / State	Area Code
Make check payable to SCTE. Mail to: SCTE 669 Exton Commons Exton, PA 19341 I hereby apply for membership in the Society of Cable Television Engineers, Inc., and agree to abide by its bylaws. Additional member material will be mail to me within 45 days. Payment in the U.S. funds is enclosed. I understand dues are billed annually.	MEMBERSHIP APPI APPLYING FOR: IN Please print or type informati MR. MRS. IN NAME:	IDIVIDUAL @ \$- on. Data will be us MS. TITLE: Initial Last company Name Street/PO Street/PO	ed exactly as it is TEL.* FAX`* City 	s submitted i Include / Include / State State	here. Area Code
Make check payable to SCTE. Mail to: SCTE 669 Exton Commons Exton, PA 19341 I hereby apply for membership in the Society of Cable Television Engineers, Inc., and agree to abide by its bylaws. Addditional member material will be mail to me within 45 days. Payment in the U.S. funds is enclosed. I understand dues are billed annually.	MEMBERSHIP APPI APPLYING FOR: IN Please print or type informati MR. MRS. IN NAME:	IDIVIDUAL @ \$- on, Data will be us MS. TITLE: Initial Last company Name Street/PO Street/PO close full payment of	ed exactly as it is TEL.# FAX # City City City city	Include / Include / Include / State State DATE_ terCard/Visa	Area Code Area Code Zip Zip a shown below.

uctible. Consult your local IRS office	MASTERCARD NO.:	
tax advisor.	VISA NO.:	
	SIGNATURE FOR CHARGE AUTHORITY:	
Application without payment will be ret	urned, applications from outside U.S., enclose additional \$20 (U.S.) to cover mailing expenses.	
I am also an SCTE Installer Mer	mber, My Member Number is #	
*** SPONSORING CHAPTER OR	MEETING GROUP:	СТ

8/93

SCTE INSTALLER PROGRAM INFORMATION REQUEST CARD

or your

The SCTE Installer Certification Program was created to establish minimum skill requirements for CATV installers and installer/technicians. Participants in the program must successfully complete practical examinations in the areas of cable preparation and meter reading, as well as a written examination on general installation practice. The program is being administered by local SCTE chapters and meeting groups under the guidance of SCTE national headquarters. All candidates for certification in the program are recognized as SCTE members at the Installer level, and receive a copy of the SCTE Installer Manual.

SCTE	® The Society of Cable Television Engineers "Serving the Broadband Industry's Technical Community"	CT 8/93 Mail to: SCTE 669 Exton Commons, Exton, PA 19341
Address	FAX ()	
	formation and an application for the SCTE Installer Program	ı.
mstanci manual.		

Name	
Company	
City	State Zip
Phone	
Fax	




6940 South Holly, Suite 200 Englewood, CO 80112

> Place Stamp Here



Place Stamp Here





The world's first 500 channel laser has arrived.

Harness the power of a star...Jerrold's STARFIRE™750 laser is now available for your network. 500 channels!

The STARFIRE 750 provides a 750 MHz passband allowing, for example, up to 60 analog channels...with 500 more channels using 10:1 DigiCable™ video compression.

Like its STARFIRE predecessors, the 750 provides superior picture quality and analog performance — even with the added digital loading. All on one fiber.

Combining the advantages of bandwidth expansion, digital compression and STARBURST architecture, the STARFIRE 750 is ready when you are. Once in place, it helps make an easy transition to an analog/digital channel line-up. It's the next generation of lasers.

Only Jerrold could introduce a 500 channel laser designed exclusively for cable TV. And we're not stopping there. We help you prepare for tomorrow by working with you today. For more information, please call 1 800 523-6678 (in the U.S.), 215-674-4800 (outside the U.S.), or fax 215-956-6497 (anywhere).



Reader Service Number 17

See us at the Eastern Show, Booth # 855. See us at the Great Lakes Show, Booth # 721. Reader Service Number 44.




A COURSE IN APPLICATIONS FOR CATV Sept. 14-16 / Charlotte, NC & October 5-7 / Anaheim, CA

C-COR offers a comprehensive 3-day seminar on fiber optics and its applications in CATV. The course is geared toward system engineers, system managers, chief technicians and anyone interested in the use of fiber for CATV-like applications.

For more information call **800-233-2267** ext. 4422.

60 Decibel Road / State College, PA 16801

"All of the giants have declared their commitment to it through their projects, and when these projects are rolling, television will never be the same again."



gramming. Video will no longer be a stream of frames tied together. It will require a mesh of computer programming to make it easy for the user to access. This mesh, called an applications program interface (API) in computerese, will let programmers turn frames of video into shopping catalogs and other virtual worlds.

Random access will completely redefine the way programming is created. Malone explained, "The real issue is going to be how to attract people to the program. No longer will two or three shows stand behind 60 *Minutes* as the locomotive. Programming will have to stand on its own."

TCI will be in a powerful position to take over random access from the telcos. It plans to offer 500 channels of video to every subscriber on its network. Five hundred channels divided by 500 homes, means that each subscriber will get his or her own channel. This means that each subscriber will be able get the kind of information they want when they want it.

US West is the first telco to dive into video random access in a big way. It recently invested about \$2.4 billion in Time Warner. Biondi said, "You are going to need very large capital expenditures. It is not only access to technology but skills. People see a lot of logic in coming together." The two of them could bring randomly accessed video to most of the country by leveraging their existing infrastructures.

Random access is coming fast and it will take cable from a \$20 billion industry into the hundred billions, or even trillions. All of the giants have declared their commitment to it through their projects, and when these projects are rolling, television will never be the same again. **CT**

For Cable Operators Who Like To Make Some Money Now And Then.

EXPAND REVENUE TODAY

Pioneer's new BA-9000 addressable

converter is designed to immediately increase your profit potential. Our field-proven Near-Video-On-Demand capability provides you with increased pay-per-view revenue opportunities. Plus, Pioneer's Icon-Driven On-Screen Menuing makes the system extraordinarily userfriendly. And our Advanced Digital Scrambling ensures you a secure revenue stream.

EXPAND REVENUE TOMORROW

The BA-9000 also opens up new avenues of profit potential. The Expansion Port means that it's future-ready, making it capable of accommodating evolving multimedia applications. With Backwards Compatibility, the BA-9000 delivers the flexibility to replace converters gradually, avoiding large capital outlays. For more information, call Pioneer. It's the best investment you can make today-for tomorrow.



1993 Pioneer New Media Technologies, Inc., Business Systems Division, 600 E. Crescent Ave., Upper Saddle River, N.J. 07458-1827 (201) 327-6400

Health and Safety. You Need Them for Life.




Like virtually every industry, working in cable television presents potential dangers and even lifethreatening conditions. New legislation under the Office of Safety and Health Act (OSHA) places the responsibility on employers to provide a workplace that protects its employees' safety, health and welfare. The consequences of non-compliance with these regulations could result in fines or even imprisonment.

To help systems and other industry operations in ensuring safe conditions for their personnel, SCTE has just published a new edition of its *Health and Safety Manual*. Extensively revised to be as current and accurate as possible, this manual will make employees safety conscious and aware of the hazards that exist in the day-to-day performance of their jobs, how to eliminate these hazards and the prevention of accidents caused by those hazards. Although much of the material is aimed at technicians in the field, there are also sections geared towards office personnel.

This quality publication includes five books, focusing on general safety information, general practices, field and plant safety, vehicle safety and emergency medical care. Three years in the making, these durable, high-quality books include detailed illustrations and are packaged in a striking color binder that will stand out on any bookshelf.

So don't delay. Order your copy today. Not only may it save you money or keep you out of jail, but it



TO ORDER: All orders must be prepaid. Shipping and handling costs are included in the Continental U.S. All prices are in U.S. dollars. SCTE accepts MasterCard and Visa. NO CASH REFUNDS. MAIL TO: SCTE, 669 Exton Commons. Exton, PA 19341 or FAX with credit card information to: (215) 363-5898.

Ship to: (Name):		
Address (NO P.O. BOXES):		
Phone: ()	Date:	

Please send me _____ copies of the SCTE Health and Safety Manual at \$190 each.

A check or money order for the appropriate amount shown above and made payable to the Society of Cable Television
Engineers is attached.

I wish to pay by credit card (please check one)
MasterCard UISA Acc

Signature for Credit Card:

Account Number: _

____ Card Expires:___/_



REPLACEMENT EQUALIZERS FOR QUALITY RF SERVICES, JERROLD, TEXSCAN / SYLVANIA PATHMAKER AND RCA

EQUALIZER FOR JERROLD JLX

♦ NEW ◆ ◆ ◆ QLX ◆ ◆ NEW ◆ ◆ (350, 450 AND 550 MHz)

> Available in 2 dB Cable Equivalent Increments 0 to 30 dB Fixed Values

6.75

600 MHz NOW AVAILABLE FROM QRF PRODUCTION DEPARTMENT

QEP Trunk Equalizers (Replaces SEP to Jerrold) IST 20 and SJ Chassis Compatible - Available in creative free way - 4 s and 5 to TL - 5 thru 11 dB L - 10 thru 16 dB H - 16 thrus 22 dB St - 18 thrus 15 dB (300 through 450 MHz Bandwedths)

\$15.00 ea. all values.

QEE Line Extender Equalizar (Replaces SEE by Jerrold

270 MHz, 300 MHz, 330 MHz, 350 MHz, 400 MHz \$5.00 ea. 450 MHz - \$6.00 ea. 550 MHz \$7.00 ea. 600 MHz - \$8.00 ea.

Value: 6 dB, 12 dB, 18 dB, 24 dB

QEP-ADP FIXED VALUE ADAPTER ALLOWS QLX TO REPLACE SEP'S QEP-ADP \$7.00 PLUS QLX \$6.75 --- TOTAL \$13.75



SXP PADS \$1.75

PATHMAKER EQUALIZERS \$10.00 EA.

WAILABLE IN THE FOLLOWING BANDWIDTHS 300MHz, 330MHz, 400MHz, 450 MHz

NOMINAL VALUES 4dB, 7dB 10dB 13dB 16dB 19dB

♦ RCA EQUALIZERS ♦ Available in 300MHz, 330MHz and ♦ NEW ♦ 360MHz \$6.50

(800) 327-9767



JXP PADS \$2.90 10 to 20 dB in 1 dB steps)

+ + + NEW + + +







QUALITY RF SERVICES, INC. 850 PARK WAY JUPITER, FL 33477



FOR SCIENTIFIC ATLANTA EQUIPMENT

SXP-T TOPS \$1.75

PATHMAKER PADS \$4.50 EA. 0 to 6dB 9, 12 AND 15dB

RCA PADS (Single value 0 to 2008 in 1 dB steps) \$4.00

> (407) 747-4998 FAX (407) 744-4618

Reader Service Number 47

the operator will pay a huge premium for extra fiber, construction and high-gain actives as compared with the operator who originally designed the system with future expansion in mind.

• A system that is designed at 550 MHz with the proper spacing and amount of fiber to allow for an easy upgrade to 750 MHz will cost approximately 10% more for the initial build. However, expansion from 550 MHz to 750 MHz will be relatively painless.

Conclusions

With the advent of such services

"Limiting the number of homes per fiber node is at least as important as (if not more important than) increasing system bandwidth."

as VOD and telephony-over-cable, and the continuing development of



compression and multiplexing technologies, limiting the number of homes per fiber node is at least as important as (if not more important than) increasing system bandwidth.

Relative to system design, decision makers can regard a 550 MHz, fiber-to-the-service area (2,000 or fewer homes per node) architecture as a starting point for deliberation. From there, the most important decision is whether or not to consider 750 MHz. If 750 MHz is considered, the operator can either build a 550 MHz system that is spaced for 750 MHz or the operator can build a 750 MHz system in the first place (which will cost about 10% more than a 550 MHz system spaced for 750 MHz). This decision must take into account both company finances and community demographics. For operators building a system today, it is important to keep the following in mind:


• Depending on the number of channels currently being used for conventional programming services, and taking into account local demographics, many system operators will find that there is no need to plan for a system capacity beyond 550 MHz. Many systems will be able to provide a full slate of conventional as well as interactive programming within that 550 MHz.

• If the operator knows that the system will expand to 750 MHz at some point during its life, it may be more economical to build at 750 MHz in the first place. Otherwise, the operator pays for a full set of 550 MHz electronics now, and has to scrap the entire lot for 750 MHz gear in a few years. In a case such as this, an immediate 750 MHz build will actually end up being less expensive than the 550 MHz build. While this point may sound obvious, it is often overlooked.

A 1 GHz architecture may make sense for those systems involved in pioneering the development of new technologies, but 1 GHz is far too impractical for the overwhelming majority of cable systems. The cost premium for the 1 GHz system cannot be readily justified. (In fact, in most cases it is currently more economical to build a dual 550 MHz plant than it is to build a single 1 GHz plant). Today's cable operators will find much reward, both now and in the future, in limiting their current bandwidth planning to no greater than 550/750 MHz. СТ

See us at the Great Lakes Show, Booth # 331. Reader Service Number 50.

BROADBAND INNOVATIONS



he life blood of any cable operator is

cus omer satisfaction.One part of that is supplying the programming choices that customers want, and that means being able to add more channels when you want. Broadband Microwave systems from Hughes AML can upgrade your channelized system and let you carry 80 analog channels and virtually hundreds of digital channels all in one simple, easy to maintain rack space. Hughes systems are transparent to digital schemes like 64 QAM and 16 VSB, so they also fit in the architecture of the future.

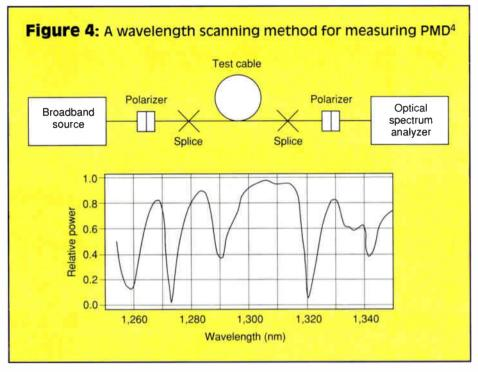
When it comes to simplicity, reliability, and channel capacity, go with the company that has 25 years of experience in meeting the needs of the Cable Television Industry, go with Hughes AML.

TELEPHONE: 1-800-663-7902 FAX: (204) 949-5458

HUGHES

Reader Service Number 51

BROADBAND MICROWAVE SOLUTIONS FOR TODAY AND TOMORROW



Polarization mode dispersion (Continued from page 26)

(Continued from page 26)

national Electrotechnical Commission (IEC) have plans to study this topic.

Meanwhile, TIA/EIA FO-6.6.5 is considering an AT&T proposal that uses a wavelength scanning method.³ Figure 4 shows an implementation of the test.⁴

The optical output from a broad-

band light source, such as a lamp or LED, passes through a polarizer that launches light having a fixed state of linear polarization into the test fiber. The output from the test fiber passes through another polarizer and into an optical spectrum analyzer. Because the state of polarization of the light before the second polarizer changes with wavelength, the amount of optical power reaching the spectrum analyzer fluctuates with wavelength. The number of peaks - or valleys -(n), occurring between the start λ_1 and stop λ_2 wavelengths in the oscillatory trace on the spectrum analyzer can be used to calculate the fiber's PMD by the relation:

$$PMD = \frac{kn\lambda_1\lambda_2}{(\lambda_2 - \lambda_1)c} \quad (1)$$

where k is a mode coupling factor $(k \le 1)$ whose value depends on the amount of optical power mixing between the two modes.

Fewer peaks and valleys mean lower PMD. The PMD obtained using the wavelength scanning technique is an average of the instantaneous differential modal delays. Slight perturbations on the fiber can change



54 AUGUST 1993 COMMUNICATIONS TECHNOLOGY

the instantaneous delay through several mechanisms, one of which is mode coupling.

Mode coupling

The low intrinsic birefringence of single-mode fibers makes them sensitive to mild external influences. Slight perturbations arising from temperature, wind or vibration, change the instantaneous mechanical state of the fiber, and this causes power in one polarization mode to couple into the other. So, instead of two distinct pulses arriving at the fiber's end as in Figure 1B, a multitude of pulses arrive at slightly different times on each axis. Their superposition results in pulse spreading.

Mode coupling can alter the instantaneous differential modal delay with time, and causes it to vary with wavelength. Measuring the same fiber over and over again produces many instantaneous delays, and these have a Maxwellian statistical distribution. The average of all possible delays is the fiber's PMD. If a finite number of delays is measured, then their average is an estimate of the true PMD and has an inherent "Because the PMD of single-mode fibers arises from a delicate interplay between internal stresses, geometry and external forces, the PMD of a cabled fiber cannot be predicted from a knowledge of only one causal mechanism."

variability. The PMD computed using Equation 1 is an estimate of the fiber's true PMD. The measurement accuracy can be improved by making $\lambda_2 \ \lambda_1$ large enough so that n>>1. Values of n ranging from 3 to 20 are typical.

PMD and fiber length

All things being equal, the longer a fiber's length, the higher its PMD. So, it is helpful to know how PMD scales with fiber length, and how the PMD of several individual fibers combine when they are joined together.

• Length scaling. For cabled fibers at least 1 kilometer long, the random mode coupling of power between the two polarization modes produces a statistical length scaling. PMD does not double if the fiber length doubles nor does it half when the fiber length halves. Instead, PMD scales as the square root of length. To obtain a normalized value of PMD that can be used as a figure of merit for comparing the PMD quality of different fibers, the measured PMD in ps is divided by the square root of the fiber's length in kilometers (km) and reported in the units of ps/\sqrt{km} . For example, if 1 ps of PMD is measured on a fiber 6 km long, the normalized PMD is $1/\sqrt{6} = 0.4 \text{ ps}/\sqrt{\text{km}}$.

• Concatenation. When fibers are joined together during installation, the total PMD is approximately the square root of the sum of the squares

Sadelco's New 1 GHz Calibrators Portable, ±1/4 dB Flatness, 4.5-1000 MHz



Ideal

for Calibrating Signal Level Meters and all CATV Equipment.

- Expanded Freq. Range SC600: 4.5-600 MHz SC1000: 4.5-1000 MHz
- □ Increased Noise Output Level: +20 dB
- Precision Rotary Attenuator
- Horizontal/Vertical Sync Pulse Simulation

Made in the USA by: **Sadeico**, **inc.** 75 West Forest Avenue, Englewood, New Jersey 07631 | Tel: 201-569-3323 Fax: 201-569-6285

Reader Service Number 54 COMMUNICATIONS TECHNOLOGY

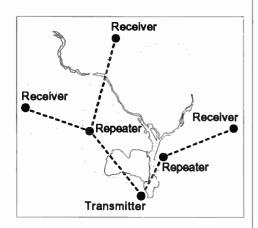
SOLUTIONS

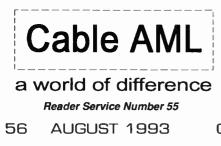
Cable AML is a different kind of company. We don't simply sell AML microwave hardware, we work hard to provide the best possible solution for your particular problem.

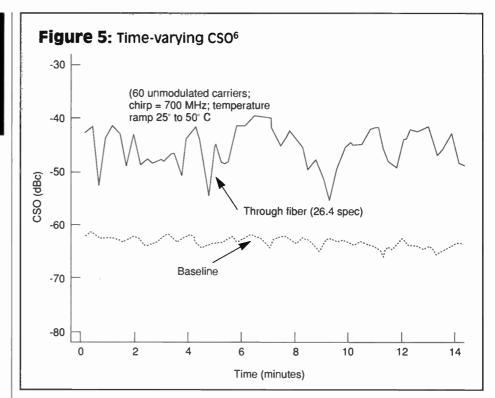
Our team of experienced design professionals at Cable AML offers a variety of hardware options, allowing you to chose the one best suited to your needs.

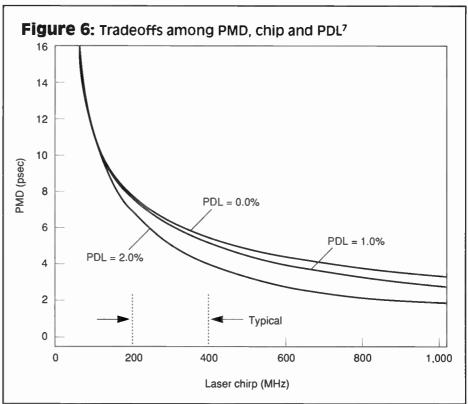
So whether you want to transmit 8 or 80 channels, AM or FM, upstream or down, Cable AML can help you pull it all together.

Call us today with your microwave system application at: (702) 363-5660, Fax: (702) 363-2960 and see what Cable AML can do for you.









of the PMDs of each fiber. Termed root sum of squares addition, the computation is expressed mathematically as:

$$\mathsf{PMD}_{\mathsf{total}}(\mathsf{ps}) = \left[\sum_{i=1}^{\mathsf{N}} \mathsf{PMD}_{i}^{2}(\mathsf{ps})\right]^{0.5} \quad (2)$$

where PMD_i is the PMD in ps of each constituent fiber. For example, three

COMMUNICATIONS TECHNOLOGY

fibers having PMDs of 1, 0.5 and 4 ps will have a total concatenated PMD of:

$$\sqrt{1^2 + 0.5^2 + 4^2} = 4.2 \, \text{ps}$$

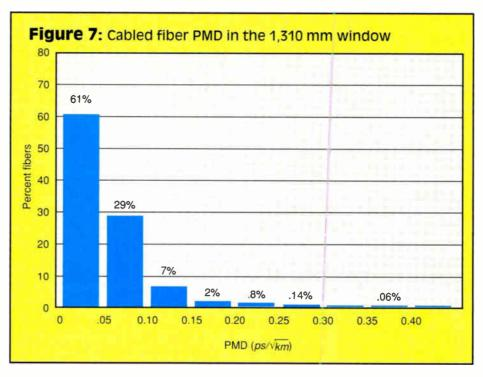
Effect of PMD on transmission

The effect of PMD on digital and analog transmission systems has re-

ceived much study. In digital systems, PMD causes a pulse broadening similar to chromatic dispersion, while in analog AM systems, PMD causes distortions. In both instances, the time-varying character of the instantaneous modal delay produces time-varying effects.

• Digital systems. PMD in digital systems can lead to pulse broadening and intersymbol interference. Unlike chromatic dispersion, the timevarying modal delays leads to a random fading of the baseband signal analogous to multipath fading in radio systems.⁵ Consequently, PMD effects must be characterized statistically and one can derive the probability of exceeding the "margin" of a digital system as a function of PMD level. Specifically, for a chirpless laser, theory predicts that a margin of 1 dB will be met with 99.994% probability if the total PMD is less than one one-seventh the bit period. This equates to 141 ps at a 1 Gb/s transmission speed. Studies have shown that chirped sources can require PMD levels about half that for chirp-free sources. Higher-order dispersion effects arise from time variations in the differential modal delays and polarization states of the component pulses over the spectral width of the source.

• Analog AM systems. PMD can contribute to composite second order (CSO) distortion in AM vestigial sideband systems.^{6.7} Figure 5 shows what can happen when several parameters combine in an extreme scenario.⁶

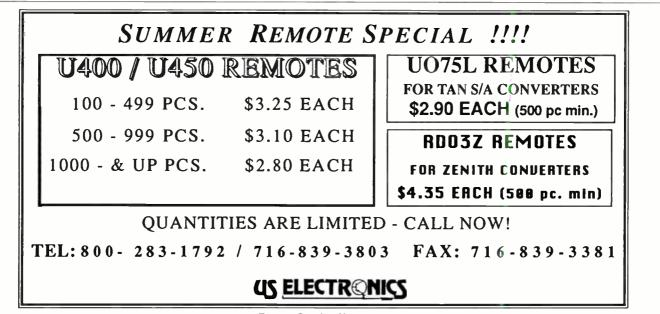


In a laboratory experiment, 60 unmodulated carriers were used to directly modulate a high chirp 1,310 nm DFB (distributed feedback) laser. With the laser connected directly to the receiver, CSO remained stable over a 14-minute interval. This performance changed dramatically when a deliberately chosen fiber having high PMD and a device having high polarization dependent loss (PDL) were inserted into the transmission path. As the fiber temperature increased from 25 to 50° C, the average CSO not only degraded, but also fluctuated with time.

In the experiment, laser chirp and

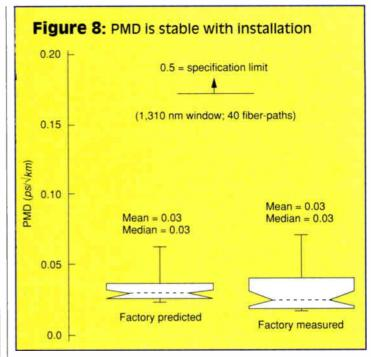
PDL were introduced to encourage the CSO degradation. PMD alone does not impair CSO. Laser chirp is needed too, and PDL exacerbates the problem.

• Laser chirp. Laser chirp is the unintended modulation of a laser's wavelength when its optical intensity is modulated. With DFB lasers, the wavelength change is several thousandths of a nanometer. Laser manufacturers prefer to convert this wavelength change to a frequency change expressed in the units of MHz. Typical direct modulated DFB lasers have chirp levels ranging from 200 to 400 MHz per video channel. Externally





Reader Service Number 57



modulated lasers on the other hand have negligible chirp.

• Polarization-dependent loss. PDL is a variation in the optical loss of a fiber-path or device when the state of polarization of the light launched into it changes. PDL can occur in splices, connectors, optical couplers, wavelength division multiplexers, optical isolators and packaged photodetectors. To minimize time-varying system impairments, the magnitude of the PDL after a high PMD fiber-path should be zero. Optical couplers and photodetectors typically have higher PDL levels than splices. So, couplers with PDLs higher than 2% should be avoided near the receiver.

Designing an AM system for PMD

• System requirements. Just as the optical loss and chromatic dispersion of a fiber path need to be known when designing transmission systems, so too do PMD, laser chirp and sometimes PDL. Figure 6 on page 56 shows the tradeoffs among chirp, PDL, and PMD for a 60-channel AM system having an average CSO of -70 dBc.⁷ The graph shows that if chirp doesn't exceed 400 MHz and the total PDL doesn't exceed 2%, the fiber path should theoretically have a total PMD of less than 4 ps. The comparable value for an 80-channel system is 2 ps. These stringent PMD levels can be readily met with fibers in today's commercially available cable.

• Cabled fiber PMD. The first reports of extensive PMD data on fibers in completed cables suggested that measurement refinements were necessary to improve the ability to measure small values of PMD.⁸ Recent results confirm this.

Figure 7 on page 57 shows data on 1790 fibers in AT&T Lightpack LXE cables. The fibers were of the conventional, depressed-clad design manufactured using the MCVD process. The median of 0.04 confirms the earlier, more limited data on these types of fiber, and is lower than values reported by others.^{9,10}

The cabled PMD data from Figure 7 was used to statistically compute the total PMD of a 30 km long route

COMMUNICATIONS TECHNOLOGY

"Today's fibers have PMD levels low enough for expected future AM and digital systems and these low levels remain stable with installation."

comprised of six 5-km long cable reels. Rarely does the total PMD exceed 0.5 ps, more than enough to meet the theoretical 4 ps required for a 60-channel system, and the 2 ps required for an 80-channel system.

• Stability of PMD with installation. The validity of using factory-measured PMD data to design optical transmission systems was verified by comparing the factory-measured PMD to field-measured PMD in a real-life application. Factory-measured PMD data on fibers in 13 cables were used in Equation 2 on page 56 to compute the expected PMD of 40 spliced fiber paths (ranging from 5.5 to 20 km long) serving 10 optical nodes in a field installation. The PMD of the 40 installed fiber-paths was measured and compared to the predictions.

Figure 8 shows two boxplots. (A boxplot is a method for comparing sets of data. The horizontal dashed line inside the box represents the median value of the data. The box contains 50% of the data values with the remaining values outside the box. Twenty-five percent of the values lie between the lower edge of the box and the end of the lower whisker, and the other 25% lie above the upper edge of the box and the upper whisker. The notches on the box represent a 95% statistical confidence interval on the median.)

The first boxplot shows the normalized PMD (in the units of ps/\sqrt{km}) for the 40 installed fiber paths predicted from the factory data, and the second boxplot shows the PMD actually measured in the field. A comparison of the two boxes shows that the median values of PMD did not change from factory to field. The slightly larger variability in the field data compared to the factory data can be attributed to the limited measurement capability of the field test set. This produced a larger quantization of the measured PMD values and hence the larger spread.

This aside, the field data shows that the factory measured PMD did not change because of installation. Furthermore, the maximum field measured PMD value of 0.07 ps/ \sqrt{km} is comfortably within the factory specification limit of 0.50 ps/ \sqrt{km} .

Conclusions

With the continuing trend toward longer fiber paths operating at higher digital speeds and at increasing channel loads, PMD has become as important as optical loss and chromatic dispersion when designing optical transmission systems. In digital systems, PMD increases pulse spreading and produces a time-varying bit error rate. In AM systems, PMD may cause time-varying distortion.

Adaptive optical equalization of PMD has been shown

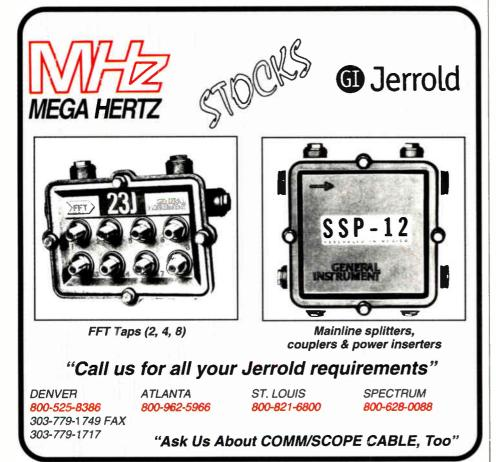


Reader Service Number 58

Thinking About Tiering Because Of The Cable Bill?

Call The Tier Trap Specialist!





to improve the bit error rate performance of digital systems¹¹ and has the potential for improving the CSO performance of AM systems. However, the only practical method now available for overcoming PMD limitations in AM systems is to use low chirp lasers.

Today's fibers have PMD levels low enough for expected future AM and digital systems and these low levels remain stable with installation. **CT**

References

¹ I. P. Kaminow, "Polarization in Optical Fibers," *IEEE Journal of Quantum Electronics*, Volume QE-17, pages 15-21, 1981.

² Ashish M. Vengsarkar, A.H. Moesle, L.G. Cohen and W.L. Mammel, "Polarization Mode Dispersion in Dispersion-Shifted Fibers: an Exact Analysis," Optical Fiber Communication (OFC) Conference, paper ThJ7, February 1993.

³ W. B. Gardner, "Polarization Mode Dispersion," *Lightwave*, March 1993.

⁴ "Polarization Mode Dispersion Measurement for Single-Mode Optical Fibers by Wavelength Scanning," FOTP-113, submitted to TIA/EIA Jan. 26, 1993.

⁵ C.D. Poole, R. W. Tkach, A. R. Chraplyvy and D. A Fishman, "Fading in Lightwave Systems Due to Polarization-Mode Dispersion," Photonics Technology Letters, Volume 3, pages 68-70, 1991.

⁶ T.E. Darcie and C.D. Poole, "Polarization-Induced Performance Variables," *Communications Engineering and Design*, May 1992.

⁷ C.D. Poole and T.E. Darcie, "Nonlinear Distortion Related to Polarization-mode Dispersion in Analog Lightwave Systems," Conference on Lasers and Electro-Optics — CLEO, May 1993.

⁸ A.F. Judy, J.B. Haber, W.B. Gardner, W.T. Greene, A.J. Ritger and K.L. Walker, "PMD Characterization of Production Cables for Evolving Lightwave Systems," OFC, paper PD20, February 1993.

⁹ N. Gisin, et. al., OFC paper Wk5, February 1992.

¹⁰ C. DeAngelis, et. al, *Journal of Lightwave Technology*, Volume 10, no. 5, page 552, May 1992.

¹¹ J.H. Winters, Z. Haas, M.A. Santoro and A.H. Gnauck, "Optical Equalization of Polarization Dispersion," *SPIE's OE/FIBERS*, September 1992.

Reader Service Number 60



That's the bottom line.

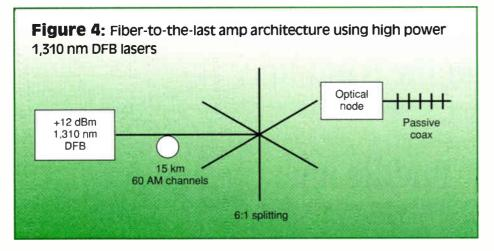
AOFR, quality you can depend on. From engineering to superior manufacturing, AOFR couplers deliver fieldproven fiber optic technology for unmatched reliability and trouble-free performance.

With today's increasing worldwide demand for highquality fiber optic couplers and splitters, AOFR has made a long-term commitment to meeting all your fiber optic application needs for today and tomorrow.

As a subsidiary of BHP Limited, a multi-billion dollar international corporation, AOFR has the strength and financial resources necessary to continue its support of the fiber optic industry. From start to finish, AOFR has the right coupler at the right price to meet your specific fiber optic requirements. AOFR will be here to support you with on-time delivery, technical support and service before and after the sale. That's our bottom line commitment to you. Call us today for information on our complete line of coupler products. AOFR, 800 E. Campbell Rd., Suite 108

Richardson, Texas 75081 214/644-1394 FAX 214/480-9278

Making Connections Worldwide



1.310 nm DFB lasers

(Continued from page 32)

C/N of 50 dB, fiber losses of 0.4 dB/km and 1 dB loss margins are assumed. A receiver noise of 7 pA/Hz1/2 and typical values of laser interferometric noise are assumed. Eightychannel links are assumed to operate at 3.5%/channel and 60-channel links are assumed to operate at 4%/channel This allows for margin from the clipping limit to add digital channels. If a laser output power of +12 dBm is

assumed, then a 20 km link with 60 channels can have a 4:1 split assuming a 7 dB loss for the splitter. A 15 km 60-channel link can have 6:1 splitting and a 10 km 80-channel link can have 8:1 splitting.

In FTLA architectures, more of the system distortion budget also would typically be allocated to the fiber link compared to more conventional fiberto-the-feeder (FTF) networks. This improves the yield and therefore the cost of high power DFB lasers for FTLA.

Another application of high power

DFB lasers is as an intermediate step toward a network with dedicated lasers for groups of about 500 homes. Such an architecture is shown in Figure 5, with all of the splitting done at the headend. In this case, higher performance levels of FTF networks are generally required of the fiber links. This reduces the amount of optical splitting compared to FTLA, but still allows the transmitter to initially be shared by several optical nodes. At the time of a future upgrade, additional lasers can be added at the headend until there is a dedicated laser for each receiver. No changes are reguired to the network beyond the headend.

Summary

DFB laser technology is rapidly evolving to meet the needs of future CATV networks. Two of the main areas of advancement are in the area of bandwidth expansion and optical power improvement. Because of the high inherent dynamic range and 3 dB bandwidths of DFB lasers, no device improvements are required to add digital or other lower dynamic range channels to an AM laser. The



Formerly Cable TV Services

Reader Service Number 62 COMMUNICATIONS TECHNOLOGY only requirements are improvements in the bandwidths of the RF electronics associated with a laser transmitter. High power DFB lasers allow for cost-effective solutions for network architectures with fiber penetration to optical nodes serving smaller blocks of homes than current architectures. This can be used to build networks that are better able to provide for anticipated future services as well as for services not yet contemplated. **CT**

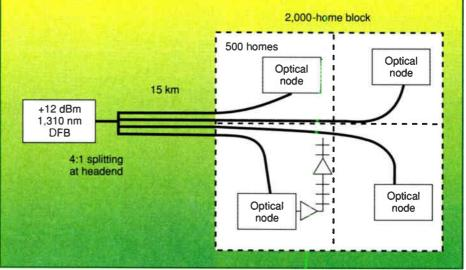
References

¹ "Analysis of the Carrier Induced FM Response of DFB Lasers: Theoretical and Experimental Case Studies," P. Vankwickelgerge, F. Buytaert, A. Franchois, R. Baets, P. Kuindersma and C. Fredriksz, *IEEE J. Quantum Electron.*, Volume QE-5, pages 2,239-2,254, 1989.

² "Multichannel Intermodulation Distortion in High Speed GalnAsP Lasers," P. Iannone and T.E. Darcie, *Electron. Lett.*, Volume 23, pages 1,361-1,362, 1987.

³ "Optimum Laser Chirp Range for AM Video Transmission," H. Blauvelt, P. C. Chen, N. Kwong and I. Ury, *Technical Digest Cable '92*, pages 79-85, 1992.
 ⁴ "A High Speed InGaAsP/InP DFB

Figure 5: Using high power 1,310 nm DFB lasers as an interim step to fiber rich narrowcast architectures



Laser with an AirBridge Contact Configuration," T. R. Chen, P. C. Chen, C. Gee and N. Bar-Chaim, *IEEE Photon. Tech. Lett.*, Volume 25, pages 776-777, 1989.

⁵ "Fundamental Limit on Number of Channels in SCM Lightwave CATV System," A.A.M. Saleh, *Electron. Lett.*, Volume 25, pages 776-777, 1989.

⁶ "Practical TV Channel Capacity of Lightwave Multichannel AM SCM Systems Limited by the Threshold Nonlinearity of Laser Diodes," C.J. Chung and I. Jacobs, *IEEE Photon. Tech. Lett.*, Volume 4, pages 289-292, 1992.



Reader Service Number 62 COMMUNICATIONS TECHNOLOGY

Figure 4



Electromagnetic interference

(Continued from page 40)

quency (HF) operation (signals below 30 MHz), the solution to the problem may be as simple as the installation of a differential-mode, high-pass filter in the cable that feeds the set-top converter. Figure 3 on page 40 shows one way to do this. Even if this filter



doesn't cure the interference, leave it in place, at least for the time being.

Time to get down to brass tacks

There are a number of cable channels that can be affected by cable system ingress. These channels make use of over-the-air frequencies that are allocated to other services, often located immediately adjacent to amateur, business or pager frequencies. The table on page 38 lists the frequencies for a standard system with no offsets. Many systems use offsets, or one of the other channel schemes.

If the interference results to Ch. E,

With Our New ALC... The Most Important Feature Is What You Don't Hear



With the all new Channelmatic Audio Level Control, ALC 3001A, it's not what you hear, but what you don't hear that makes the difference. For instance, you won't hear those often disturbing audio level changes which can occur when you switch from network to a local insertion and back to network again. You also won't hear noise and distortion caused by other manufacturers' poor quality level control devices.

SPECIAL FEATURES: > LOW COST

LSI technology allows for two audio channels per module providing economical packaging at less than \$270.00 per channel.

> COMPACT SIZE

Because headend space is always at a premium, the ALC was designed for minimum size with the maximum performance. It can provide up to 24 discrete channels of audio level control in one 2 rack unit chassis.

> 16 USER ADJUSTABLE ATTACK AND RECOVERY TIMES

Whether fast or slow, customize your ALC response to meet the characteristics of the network on which it is being used. For music, set slow attack/slow recovery. For news, set fast attack/fast recovery.

BROADCAST SPECS

Built to broadcast industry standards with front panel VU meters that provide quick, easy visual performance evaluation.

Call today and find out how you can enjoy not hearing problems with the new ALC 3001A.

1-800-766-7171, ext. 2252 **CHANNELMATIC** Revolutionizing television automation 821 Tavern Road • Dept 2-252 • Alpine, CA 91901

Reader Service Number 64 COMMUNICATIONS TECHNOLOGY Ch. J or Chs. UU through YY from amateur VHF operation, it will not be possible to filter the undesired signal from inside the cable without affecting the desired TV signal as well. All is not lost however. Sometimes the TV receiver, VCR or set-top converter will exhibit a strong response to the common-mode signal present on the outside (shield) of the cable, or to a lesser extent the common-mode or differential-mode RF signals that may be present on the AC electrical system wiring. After all leaks have been repaired, it may be possible to do something about these signals.

The common-mode filter

ť

i.

ŀ

The common-mode filter or choke may be one of the best-kept secrets in the Western world. Ingress problems that are not caused by cable leakage are usually the result of the common-mode response of the TV receiver, the VCR or the set-top converter. This common-mode response usually can be cured with the use of a common-mode choke.

The simple cable TV installation shown in Figure 4 is virtually bulletproof. The placements of the cable and AC line common-mode filters have been chosen to minimize the amount of undesired common-mode energy reaching the set-top converter. Two different cable commonmode filters are shown in Figure 5. Do not substitute unsuitable ferrite materials for those specified in the description. As an example, it might be possible to scrounge some ferrite from an old TV set's deflection voke, but the ferrite material used was designed to perform at 15.75 kHz. It may, or may not, work well at the frequency of the radio station.

Common-mode filters for coaxial cable should be installed as close as possible to the cable input connector of the set-top converter, TV receiver or VCR. In extreme cases, it may be necessary to install a common-mode choke at each end of all interconnecting cables (VCR to TV set, for example) in the system.

AC line filtering

• AC line common-mode choke. The undesired signal also can be coupled into the subscriber's equipment through the AC power lines. These lines can function as antennas. The signal that is induced into AC power lines can be either com-

If you think this is simple ... try this. **Riser-Bond's Model 1220 MTDR Cable Fault Locator.** O Automatic and manual cursor placement Simple keypad operation O Detailed waveform printouts



mon- or differential-mode. Install a common-mode choke on the AC line cord of the TV set, as close as possible to the point where the cord enters the set. This choke should be made by wrapping 10 to 20 turns of the AC line cord through the ferrite toroid (or onto a ferrite rod). This will reduce any common-mode signal that has been picked up by the AC lines.

• The AC line differential-mode filter. If the AC line common-mode choke doesn't help, add a differentialmode AC line filter. The is the type of AC line filter commonly sold by electrical supply companies. (They also are sometimes called "brute force" AC line filters.) This filter should be installed as close as possible to the point where the AC line cord enters the TV set.

These "standard" cures will probably take care of 90% of the interference problems that plague your subscribers. But that other 10% can be the most difficult to pin down. Part 3 of this series discusses some of the more advanced troubleshooting techniques and cures, and lists several sources of help. **CT**

COMMUNICATIONS TECHNOLOGY

Fiber-optic technologies

(Continued from page 36)

It uses more fiber, and that leads to increased implementation cost.

Direct vs. external modulation

Direct modulation of a distributed feedback laser is accomplished by adding the bias current with the modulating signal, as shown in Figure 2 (page 36). At present, most fiber systems used for transport of AM-VSB in CATV applications use this method of modulation for a variety of reasons. Directly modulated DFB lasers have proven to be a capable and reliable set of products. A large number of these links are in the field and there have not been any major problems reported. The performance of this technology has steadily increased over the years and will continue to improve. As stated earlier, DFB vendors are researching several areas to improve 1,310 nm laser's performance. Also, techniques such as predistortion are being developed and refined to improve the link's performance.

External modulation, on the other hand, uses two different elements to accomplish the modulation. First, a laser (most commonly a Nd:YAG) is run in CW mode. This optical signal is then applied to an electro-optical modulator, typically a LiNbO₃ modulator. The benefit of this approach is the laser can be optimized for output power, beam quality, spectral characteristics and RIN, while the modulator can be optimized for optical loss, bandwidth and frequency response.⁴ The modulators are inherently nonlinear. This has required the development of linearizing techniques.

There are two different techniques to accomplish linearization, optical feedforward and RF predistortion. Optical feedforward is accomplished by splitting off a part of the main optical signal, converting it back to RF and comparing it to the original electrical signal. The error signal that is derived from these two signals is then modulated through a DFB laser and coupled into the fiber.5 As an alternative, RF predistortion is similar to other predistortion applications discussed earlier. The circuit creates distortion out of phase with the main signal's distortion. The distortions cancel when the two signals are recombined.⁴ Both of these techniques have been reported to suppress the unwanted distortion to levels that are acceptable for CATV applications.

Conclusion

Many alternatives are to be considered when deciding how to use fiber optics in today's CATV system. Operating wavelength and modulation technique are two decisions that must be made. Links operating at 1,310 nm have demonstrated their ability to deliver high-quality video, while 1,550 nm technology has its own advantages of reach and amplification. Likewise, direct modulation has proven to be a reliable method of modulating the source. However, external modulation has "Direct modulation has proven to be a reliable method of modulating the source. However, external modulation has found its niche in higher power applications."

found its niche in higher power applications. **CT**

References


¹ H. Blauvelt, P.C. Chen, J. Paslaski, I. Ury and N. Bar-Chaim, "Trends in Output Power and Bandwidth of 1,310 nm DFB Lasers for AM Video," NCTA Technical Papers 1993, pp 385-390.

² Gary Lyons, "AM Fiber Supertrunking: A Performance and Economic Evaluation," proceedings from Fiber Optics Plus 1992, pp 37-50.

³ Douglas E. Wolfe and Don Frymyer, "The Use of Dispersion-Shifted Fiber for Cable TV Applications," 1992 NCTA Technical Papers, pp 49-54.

⁴ Israel M. Levi, Moshe Nazarathy and Josef Berger, "External Modulation System for AM Fiber CATV Transport," proceedings from Fiber Optics Plus 1992, pp 51-62.

⁵ Robert J. Plastow, "80-Channel AM-VSB CATV Transmitters Utilizing External Modulation and Feedforward Error Correction," LEOS 1992 Summer Topical Meeting Digest, pp 10-11.



Reader Service Number 66

COMMUNICATIONS TECHNOLOGY

The training and educational supplement to Communications Technology magazine.

BA

Table of Contents Headend preventive maintenance 68 Advice from Sammons' S. Kim Svetich. Path calculations 70 : [] : [] [] Norrie Bush of Columbia Cable of Washington makes 3111:" them easy. : III : E

BACK TO BASICS/COMMUNICATIONS TECHNOLOGY

AUGUST 1993 69

headend equipment

COMMUNICATIONS TECHNOLOGY AUGUST 1993 81

10

Industry's First: Ortel's 16 mW Laser

Ortel Corp. introduced the 3620 Series of CATV lasers and board assemblies offering up to 16 mW of output power. This series is a complete fiber-optic transmitter subassembly designed to meet the needs of OEM manufacturers of CATV fiber-optic transmission products. The series is available in 600 MHz (Models 3620B and 3620D) and 860 MHz (Model 3620C) versions for U.S. and international frequency plans.

The higher output power supplied by the 3620 allows the signal to be transmitted over longer distances, or it can be split into multiple receivers with higher performance, or a combination of both. The products include a high performance DFB laser and an RF predistorter board. To maintain laser temperature and bias control, the board must be used in conjunction with DC circuits that can be supplied by the company.

The lasers are specifically designed for AM distribution. Internally the laser modules have an optical isolator, TE cooler, monitor photodiode and thermistor. They operate at 1.310 nm over single-mode fiber. These products are completely tested for CNR, CTB and CSO performance with multicarrier test signals. **Reader service** #165

Interface With Interface Report And Generator Software At H-P

Hewlett-Packard displayed its new HP 85916A PC interface and report generator software. It is designed for storage of CATV system measurements and provides full measurement configuration, data collection, trend analysis and report generation capabilities. No programming is required.

When used with an H-P CATV analyzer, the software enhances the user's ability to monitor and maintain cable TV systems by providing the ability to store and analyze test data from multiple test sites. The software provides easy set-up and scheduling screens for immediate and timed measurements. The program includes a standard test plan with the option to easily create a custom plan by selecting channels and available test options. To conveniently sort and organize test data, multiple test sites are entered into the software's file menu. Once the test site files have been created, the appropriate CATV system and test site can be selected for measurement. When CATV system monitor data is generated, it is automatically stored in the appropriate file. The stored data can be reviewed on a PC in either tabular

New Standard Product From Pirelli: 100 kpsi Cabled Single-Mode Fiber

Pirelli Cable Corp. expanded its fiber product line with the new 100 kpsi cable single-mode fiber. Until now, fibers have been subjected to a minimum 50 kpsi proof testing level, which has been the industry standard requirement.

The increased testing load adds

Siecor Enhances Fiber Access Tool

Siecor Corp. announced enhancements to its optical fiber access tool that simplify midspan access of fibers in loose tube cables. Design modifications make it easier to enter buffer tubes to safely access optical fibers for splicing for system rearrangement or upgrade. The hand tool accommodates most commonly used buffer tube sizes.

The tool clamps over a buffer tube. As the tool is pulled along the tube, two offset blades slit the tube without damaging the fibers inside. Fibers can then be spliced without disturbing working traffic on other fibers within the tube. **Reader service #176**

format, or X-Y graph format that includes user-defined limits.

Measurement results from the HP 85916A data base can be converted to FCC proof-of-performance reports and plotted in graphical or tabular format. Data also can be exported to programs such as Lotus 1-2-3 and dBase IV for further analysis. Reader service #162

assurances to the end user that low stress "flaws" will be screened out during the fiber making process. This becomes increasingly important over the "last mile" of the network, where fiber handling is expected to increase. Reader service #164



11

Electroline Says New Broadband Addressable System Cuts Operating Costs

The upgraded multi-tier security (MTS) was highlighted by Electroline Equipment Inc. It is designed for multiple dwelling unit and resort housing applications, offers flexible signal control (12 premium channels, plus on-off control of a basic and expanded basic tier) and rapid payback on invested capital, according to the company. Electroline reports this is done by automating the process of activating and disconnecting service in buildings where access is a problem: by eliminating truck rolls in downtown areas where parking is difficult: by getting customers on-line an extra three to four days earlier; and by avoiding annual audits of lock boxes.

The upgraded MTS features operating bandwidth of 862 MHz and control of up to 12 channels over a 600 MHz range. In addition, the MTS now features addressable control of jamming frequencies, on a remote basis, from the headend. The MTS is available in four jamming frequency ranges: 120 to 195 MHz (Chs. 14-22, 7-10); 175 to 280 MHz (Chs. 7-13, 23-33); 250 to 400 MHz (Chs. 29-53); and 400 to 600 MHz (Chs. 54-86).

The system uses an interdiction signal consisting of both horizontal and vertical synchronization jamming pulses, with the level of the jamming signal varied continuously. Standard carrier frequencies are 53 MHz, 73 MHz and 118 MHz. Other frequencies are available on request. **Reader** service #158

New "Simple And Affordable" Fiber Identifier At Siecor

The CheckPoint fiber identifier was unveiled by Siecor. It is said to be a simple, self-contained installation and maintenance tool that safely detects the fiber path and transmission direction without disrupting service.

The identifier can show which fibers are carrying live traffic, a 2 KHz pulsed signal, or no signal at all, utilizing a nondestructive macrobend technique that does not interrupt normal service or compromise fiber integrity. This is especially useful for identifying specific fibers prior to splicing installation, branching, rerouting or live cutovers. The handheld unit can be use on virtually all single-mode fibers including 250 micrometer acrylate coated. 900 micrometer tight-buffered, 3 mm jacketed and ribbon fibers.

The product can be used in conjunction with a laser source such as Siecor's OS-210 optical source that is capable of transmitting a 2 kHz pulsed light signal. Once the laser source is connected to the fiber, a CheckPoint unit can identify, at any point along the fiber, which fiber is carrying the 2 KHz signal. This pulsed signal effectively distinguishes a fiber from other traffic-carrying or dark fibers. Designed for field use, the unit is constructed of a rugged metal housing and has the widest operating temperature available at -10° C to $+50^{\circ}$ C. The sensitivity provided by the CheckPoint fiber identifier is -30 dBm/-35 dBm at 1.310/1.550 nm. It operates using a 9 volt alkaline battery. **Reader service #157**

TV/COM Demos MPEG-2 Compliant Compression System

TV/COM International featured an MPEG-2 compliant digital compression demonstration. Using the company's Compression NetWORKS system. TV/COM is transmitting 10 channels simultaneously over GTE Spacenet's GSTAR 2 satellite transponder. Variable bit rates ranging from 1.15 Mbps to 5 Mbps, and resolutions ranging from 352x240 to 480x480, were shown in the 10-video sequence.

A highlight of the demonstration was the system's variable rate transport layer showing 60 Mbps time division multiplexed (TDM) and 2 Mbps single channel per carrier (SCPC) signals operating on the same transponder. The center frequency of the digitized transmissions were operating within 22 MHz of each other with no interference. **Reader service #163**





Introducing The New UNIWAND "BIG EASY" Remote

FCC Testing With Trilithic

Trilithic's new NCC-1701 provides a simple, cost-effective solution to in-channel response testing. When connected to the input of a modulator, it produces a flat, continuous sweep at channel frequency that can be measured by any spectrum analyzer.

When viewed on a spectrum analyzer equipped with digital storage, the unit sweeps out a block of frequencies extending from ± 0.5 MHz from the carrier to the limits of the channel's video passband. The full video spectrum can be seen, not just a few "multiburst" frequencies, allowing narrow notches and even traps to be measured.

Specifications include 0.5-5 MHz frequency range: 0.2-2.0 V peak-topeak RF output level; switch-settable DC offset for all-positive, all-negative or DC-centered RF output; inband harmonics and spurious at least 30 dB below output amplitude; outof-band harmonics and spurious at least 45 dB below output amplitude; 115 VAC.

Also on display was the new NC-1 tricorder multiple battery charger. It

ALS Does Its Fiber/Coax Homeworx

American Lightwave Systems featured its new Homeworx hybrid fiber/coax system for deployment of VSB/AM and digital video, plus advanced telephony systems that are primarily for provisioning of 64 Kb/s to DS1 to each coax telephone subscriber, for providing advanced future services that require digital bandwidth beyond a DSO. **Reader service #166** charges up to four tricorder NCB-1 battery packs simultaneously. Separate charging circuits for each battery ensure the fastest possible charge, aecording to the company. The unit can be powered by a single tricorder power cube (not included) or connected to 13 VDC vehicle power. Reader service #156 (NCC-1701), #155 (battery charger)

12

Amps, Generators, Demodulators At Blonder-Tongue

Blonder-Tongue Laboratories Inc. showed a family of rackmounted hybrid distribution amplifiers. The RMDA is a low profile (1.75-inch), full-featured, rackmount amplifier. It was designed specifically for signal distribution systems requiring the low distortion characteristics only available using hybrid CATV integrated circuits. These amplifiers are useful in systems that use a "cable drop" as a signal source or as the first stage of amplification in the headend of a cable system. The unit is available in two gain versions (30 dB and 50 dB) and two frequency ranges (50-450 MHz and 50-550 MH_z).

Also, the unit is available with one or two hybrid amplifier gain blocks. The use of two hybrid modules with interstage controls provides superior noise performance over the entire range of the gain and slope controls. The single hybrid units provide the same output capability at a modest price. In Cable AML Rolls Out New CARS Band Receivers

New from Cable AML was a full line of microwave CARS band receivers with several upgradable options to optimize the receiver to any given application. Five receivers make up the product line, all sharing a two-piece design. This consists of a small microwave downconverter connected by cables to a VHF unit.

According to the company, the receiver design vields maximum flexibility since the downconverter can be mounted directly behind the antenna feed. The two-piece design also is said to result in better system performance and reduced overall system cost because both of the external LNAs and waveguide at the receive end can be eliminated. Operating in the CARS band (12.7 to 13.25 GHz) these receivers are compatible with all Cable AML microwave equipment as well as most other CARS systems. They are available in several options with different noise figures and VHF and/or microwave AGC. Reader service #159

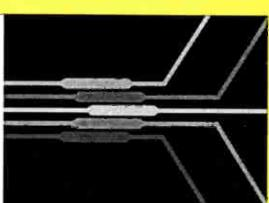
addition, 30 dB gain versions are available with power doubling hybrids. This allows an increase in output level capability of 3 dB, thereby increasing the reach. The combination of these two architectures in the RMDA family results in models with a variety of performance features to satisfy simple or stringent applications. **Reader ser**vice #154

The only Multimedia System with **1/4 million subscribers**



The Videoway services viewer consults, inquires and plays with the system 13 hours per week:

Video Games	5.5 hours
Videotex	2.5 hours
Interactive TV	5.0 hours



For more information, please contact Pierre Hébert: (514) 281-1232, Montréaf, Québec, Canada

| | | |

 |
 | | I | | | | oday
 | A. Ar | e you a memb
SCTE (Socie | per of 2
 | 8 Sales | | | F. What is you |
 |
|--|--|---
--
--
--	--	--	---
---	---	--	
--	---	---	--
--			
Augus	it 1993	GH1	

 |
 | | | to 4 | 13-6 | 37-4 | 343
 | Ca | ble Televisior | nty of 29
 | 9 Marke
0 Other | ung
(piease specity) | | cable equip
expenditure
85 up to \$50,000 | s?
 |
| roc | 855 } | your | o <mark>n at r</mark> i
reques

 | ť.
 | | | | | |
 | 01
02 | gineers)?
yes
no | E
 |). Do you | plan to
/upgrade y | our | 66 \$50,001 to \$
67 \$100,001 to \$
68 \$250,001 to \$ | 00,000
250,000
500,000
 |
| | | | e/continue

 |
 | | | | | logy. [|] No
 | cal | ease check th
tegory that be | est 3
 | system | ths | | 69\$500,001 to 9
70 over \$1,000,0 | 1,000,000
01
 |
| ime_
le | | |

 |
 | | | | | |
 | pri | scribes your f
mary busines
ease check o | 111111115 3
15 3
15 31
15 31
 | 2 1 year
3 2 year
4 5 year | 5 | | G. In the next
what cable |
 |
| mpa | ny | |

 |
 | | | | | |
 | Cab
03 | le TV Systems Op
Independent Ca | erations
 | | •
next 12 mo | onths, | surement e | ulpment
to buy?
 |
| res | s | |

 |
 | - | | | 7 | |
 | 04. | System
MSO (two or mo | ve Cable
 | what c
do you | able equip
plan to bu | ment v? | 71 Fiber Optics 72 Oscillators | est
 |
| 10 | | |

 |
 | _State
Fax | | | Zip | |
 | 05 | TV Systems)
Cable TV Contracto | or 3
 | 5 Amplif
6 Anteni | าอร | | 73 Service Moni
74 Signal Level
75 Spectrum An | Vieters
 |
| atu | re | | Signature and

 |
 | | | (| Date | |
 | 06 | Cable TV Program
SMATV or OBS Op
MOS, STV or LPTV | erator
 | Distrib | RF Distribution
ution Electronic
Passive Equipr | s | 76 Sweep Teste
77 CATV RF Te | r
 |
| | | (| Signature and

 | date requi
 | red by U.S | S. Postal S | Service) | | |
 | | Microwave or Telep
Company | phone 3
 | includi
9 Cable | ing Cable
Tools | | H. What is you | r annual
 |
| _ | | | Numbe

 | rs fo
 | r Fre | e In | forn | natio | n |
 | 10 | Commercial TV Bro
Cable TV Compone | oadcaster 4
ent 4
 | 0 Comp
1. Comp | ression/Digital E
uter Equicment | Equip | cable test a
ment equip | nent
 |
| | 27
28 | | 79 105
80 106

 | 131
132
 | 157
158 | 183
184 | 209
210 | 235
236 | 261
262 | 287
288
 | 12. | Manufacturer
Cable TV Investor | 4
 | 2 Conne
3 Conve
4 Contro | rters | | expenditure
78 up to \$50,000
79 \$50,001 to \$ |)
 |
| | 29
30 | 56 | 81 107
82 108

 | 133
134
 | 159
160 | 185
186
187 | 211
212
213 | 237
238
239 | 263
264
265 | 289
290
291
 | | Financial Institution
Consultant
Law Firm or Govt. A | 4:
AGROCY A
 | 5 Descri
6 Eiber- | amblers
Ontic Cable | | 80 \$100,001 to
81 \$250,001 to | 250,000
 |
| | 31
32
33 | 58 | 83 109
84 110
85 111

 | 135
136
137
 | 161
162
163 | 187
188
189 | 213
214
125 | 239
240
241 | 265
266
267 | 292
293
 | 15 | Program Producer | or Oistrib. 4
 | 7 Fiber-
8 Heade | Optic Electronic
and Equipment | s | 82 \$500,001 to 383 over \$1,000,0 | \$1,000,000
 |
| | 34
35 | 60
61 | 86 112
87 113

 | 138
139
 | 164
165 | 190
191 | 216
217 | 242
243 | 268
269 | 294
295
 | 17 | Educational 1V Sta
School or Library | 1800 4
 | 9 Intera | tive Software ing Protection | | I. In the next | 2 months,
 |
| | 30
31
32
33
34
35
36
37
38 | 62
63 | 88 114
89 115

 | 140
141
 | 166
167 | 192
193 | 218
219 | 244
245 | 270
271 | 296
927
 | | Other (please speci | ify) 5
 | 1 MMOS | S Transmission
wave Equipmen | at i l | what cable a
you plan to b | uv?
 |
| | 38
39
40 | 65 | 90 116
91 117
92 118

 | 142
143
144
 | 168
169
170 | 194
195
196 | 220
221
222 | 246
247
248 | 272
273
274 | 298
299
300
 | | ease check th
tegory that be | he 5
 | 3 Other
4 Recei
5 Remo | Security Equipr
vers and Modul | ators | 84. Consulting/Bi
85. Contracting
(Construction | Services
 |
| | 40
41
42 | 67 | 92 118
93 119
94 120

 | 144
145
146
 | 170
171
172 | 196
197
198 | 223
224 | 249 | 275
275
276 | 301
302
 | de
titi | scribes your | job 5
 5
 | 6 Salety
7. Satelli | r Equipment
te Equipment | | 86 Technical Se
Engineering | rvices/
Design
 |
| | 43
44 | 69
70 | 95 121
96 122

 | 147
148
 | 173
174 | 199
200 | 225
226 | 250
251
252 | 277
278 | 303
304
 | 19 | Corporate Manager | nent 5
 | i8 Splitte | rs
riber/A 5dressal | ble | J. What is you | rannual
 |
| 4 | 5 | 71
72 | 97 123
98 124

 | 149
150
 | 175
176 | 201
202 | 227
228 | 253
254 | 279
280 | 305
306
 | 21.
Tec | Management
Programming
hnical/Engineering | g 6
 | Securi
30 Telepi | ity Equipment
hone/PCS Equi | pment | cable servic
expenditure
87up to \$50,00 | :05
5?
 |
| - 4 | 8 | 74 | 99 125
100 126
101 127

 | 151
152
153
 | 177
178
179 | 203
204
205 | 229
230
231 | 255
256
257 | 281
282
283 | 307
308
309
 | 22. | Vice President | 6
 | 1 Power
2 Vehicl | r Suppls. (Batte
les
Ciphers
/ Radio | nes, eïc.) | 87 up to \$50,00
88 \$50,001 to \$
89 \$100,001 to | 100,000
 |
| 48 | | 13 |

 |
 | 112 | | - U U U | | |
 | 0.4 | 1100000 | 0
 | 10 41040 | Cipricia | | |
 |
| | 50
51 | 76
77 | 102 128
103 129
104 130

 | 154
155
156
 | 180
181
182 | 206
207
208 | 232
233
234 | 258
259
260 | 284
285
286 | 310
311
312
 | 24.
25.
26.
27. | Manager
Engineer
Technician
Installer | 1
 | | | 1 | 90\$250,001 to
91\$500,001 to
92over \$1,000, | \$500,000
\$1,000,000
001
 |
| | 50
51
52 | 76
77
78 | 103 129
104 130

 | 155
156
 | 181
182 | 207
208 | 233
234 | 259
260 | 285
286 | 310
311
312
 | 25.
26.
27. | Engineer
Technician
Installer |
 | | | ،
معر هه ه | 91 \$500,001 to
92 over \$1,000, | \$1,000,000
001
 |
| | 50
51
52
OM | | 103 129

 | 155
156
 | 181
182
 | 207
208 | 233
234
 | 259
260
urn | 285
286
 | 310
311
312
 | 25.
26.
27. | Technician
Installer | Infor
 | mati | on • F | 'ree | 91 \$500,001 to
92 over \$1,000,
Subscri | ption
 |
| 19 | 50
51
52
COM
EC | 76
77
78 | 103 129
104 130

 |
 | INS
G | 207
208
F | 233
234
Ret
Mail
to 4 | 259
260
urn
or F
13-6 | 285
286
thi
(ax to
(37-4 | 310
311
312
S Ca
oday
343
 | 25.
26.
27.
ard f(| - Engineer
- Technician
- Installer
Or Free
• you a memia
• SCTE (Soci4
bbie Televisio | Infor
 | 28 Sales
29 Marki
30 Other | on • F | ' ree | 91. \$500,001 to
92. over \$1,000,
Subscri
F. What is you
cable equily
expenditur
55. UP 1550.00 | ption
ption
r annual
ment
s?
 |
| 21 | 50
51
52
COM
EC
st 1993
infor | 76
77
78
IMU
GH2
rmati | 103 129
104 130
INICA
NOI

 | 155
156
TIO
 | INS
G | 207
208
F | 233
234
Ret
Mail
to 4 | 259
260
urn
or F
13-6 | 285
286
thi
(ax to
(37-4 | 310
311
312
S Ca
oday
343
 | 25.
26.
27.
ard f(| Edgineer Technican Installer Or Free you a memil SCTE (Social ScTE (Social | Infor
ber of
ety of
n | 28 Sales
29 Marka
30 Other

D. Do you | on • F
 | ' ree | 91 | ption
ption
ption
ption
ption
ption
 |
| | 50
51
52
COM
EC
st 1993
infor
ess (| 76
77
78
IMU
GH2
GH2
your | 103 129
104 130

 | 155
156
TIO
I ght
ight
 | mus | 207
208
Y
I
t be | 233
234
Ret
Mail
to 4
con | 259
260
or F
13-6 | 285
286
thi
ax to
37-4 | 310
311
312
S Ca
oday
343
 | 25.
26.
27.
ard fe
b. A. Ar
th
Ca
En
01.
02.
B. Ph | Edgineer Technican Installer Or Free you a memil SCTE (Social ScTE (Social | Infor
ber of 22
ety of 3
n t | matic 28. Sales 29. Market 30. Other | on •
F
eting
(please specify
plan to
Vup grade y
i fiz: | ' ree | 91 | ET cool,000
ption
r annual
ment
as?
0
100,000
\$250,000
\$500,000
 |
| | 50
51
52
COM
EC
St 1993
Infor
:ess 1
, I wish | 76
77
78
IMU
GH2
GH2
rmati
your
to receiv | INICA
NICA
NOI
NICA

 | ight
to recei
 | 181
182
NS
G
mus | 207
208
F
1
t be | 233
234
Ret
Mail
to 4
com | 259
260
or F
13-6
nplet | 285
286
thi
(ax to
(37-4
ted t | 310
311
312
S Ca
oday
343
o
 | 25.
26.
27.
ard f (
ard f (| - Engineer
- Technician
- Installer
or Free
o you a memi
o SCTE (Social
bio Televisio
gineers)?
yes
no
cos check ti
tegory that b
scribes your | ber of 2
ety of 3
n 1
he
est 1
firm's 3 | 28 Sales
29 Marki
30 Other
D. Do you
rebuild
system
31 6 mor
22 1 yea | on • F
 | ' ree | 91 | ption
ption
ption
ption
ption
ption
ption
ption
ption
ption
ption |
| | 50
51
52
52
52
52
52
52
52
52
52
52
52
52
52 | 76
77
78
IMU
GH2
GH2
rmati
your
to receiv |

 | ight
ito recei
 | 181
182
NS
G
mus
ive Con | 207
208
F
L be | 233
234
Ret
Mail
to 4
com | 259
260
or F
13-6
nplet | 285
286
thi
(ax to
(37-4
ted t | 310
311
312
S Ca
oday
343
o
 | 25.
26.
27.
ard f(
) A. Ar Ar
Ca
En
01.
02.
B. Pi
Ca
de
pr
(p) | Edgineer
Technician
Installer
or Free
o you a momi
o SCTE (Social
bio Television
gineers)?
yes
no
o asso check til
iscribes your
integory that b
iscribes your
imary businee:
ieaso check to | he
est
firm's
ss
only 1):
 | 28 Sales
29 Marki
30 Other

D. Do you
rebuild
system
31 6 mor | on • F
sting
(please specify
plan to
//up grade y
ths
r
rs | ' ree | 91. \$500,001 to
92. over \$1,000,
Subscri
F. What Is you
cable equip
expenditur
65. up to \$50,00
66. \$50,001 to
68. \$250,001 to
68. \$250,001 to
69. \$500,001 to
60. In the next | ti 000,000 total
 |
| | 50
51
52
1993
1993
mfor
958
9
wish | GH2 |

 | ight
to recei
 | 181
182
NS
G
mus
ive Con | 207
208
F
L be | 233
234
Ret
Mail
to 4
con | 259
260
or F
13-6
nplet | 285
286
thi
(ax to
(37-4
ted t | 310
311
312
S Ca
oday
343
o
□ No
 | 25.
26.
27.
ard f(
) A. Ar
th
Ca
01.
02.
02.
03.
(P)
Ca
03.
(P)
Ca
03.
(Ca
03.
(Ca
03.
(Ca
03.
(Ca
03.
(Ca
03.
(Ca
04.
(Ca
04.
(Ca
05.
(Ca
05.
(Ca
05.
(Ca
05.
(Ca
05.
(Ca
05.
(Ca
05.
(Ca
05.
(Ca
05.
(Ca
05.
(Ca
05.
(Ca
05.
(Ca
05.
(Ca
05.
(Ca
05.
(Ca
05.
(Ca
05.
(Ca
05.
(Ca
05.
(Ca
05.
(Ca
05.
(Ca
05.
(Ca
05.
(Ca
05.
(Ca
05.
(Ca
05.
(Ca
05.
(Ca
05.
(Ca
05.
(Ca
05.
(Ca
05.
(Ca
05.
(Ca
05.
(Ca
05.
(Ca
05.
(Ca
05.
(Ca
05.
(Ca
05.
(Ca
05.
(Ca
05.
(Ca
05.
(Ca
05.
(Ca
05.
(Ca
05.
(Ca
05.
(Ca
05.
(Ca
05.
(Ca
05.
(Ca
05.
(Ca
05.
(Ca
05.
(Ca
05.
(Ca
05.
(Ca
05.
(Ca
05.
(Ca
05.
(Ca
05.
(Ca
05.
(Ca
05.
(Ca
05.
(Ca
05.
(Ca
05.
(Ca
05.
(Ca
05.
(Ca
05.
(Ca
05.
(Ca
05.
(Ca
05.
(Ca
05.
(Ca
05.
(Ca
05.
(Ca
05.
(Ca
05.
(Ca
05.
(Ca
05.
(Ca
05.
(Ca
05.
(Ca
05.
(Ca
05.
(Ca
05.
(Ca
05.
(Ca
05.
(Ca
05.
(Ca
05.
(Ca
05.
(Ca
05.
(Ca
05.
(Ca
05.
(Ca
05.
(Ca
05.
(Ca
05.
(Ca
05.
(Ca
05.
(Ca
05.
(Ca
05.
(Ca
05.
(Ca
05.
(Ca
05.
(Ca
05.
(Ca
05.))
(Ca
05.
(Ca
05.
(Ca
05.))
(Ca
05.
(Ca
05.))
(Ca
05.
(Ca
05.))
(Ca
05.
(Ca
05.))
(Ca
05.
(Ca
(Ca
05.))
(Ca
05.))
(Ca
05.
(Ca
05.))
(Ca
05.))
(Ca
05.
(Ca
05.))
(Ca
05.))
(Ca
05.))
(Ca
05.
(Ca
05.))
(Ca
05.
(Ca
05.))
(Ca
05.
(Ca
05.))
(Ca
05.
(Ca
05.))
(Ca
05.
(Ca
05.))
(Ca
05.))
(Ca
05.))
(Ca
05.))
(Ca
05.))
(Ca
05.))
(Ca
05.))
(Ca
05.))
(Ca
05.))
(Ca
05.))
(Ca
05.))
(Ca
05.))
(Ca
05.))
(Ca
05.))
(Ca
05.))
(Ca
05.))
(Ca
05.))
(Ca
05.))
(Ca
05.))
(Ca
05.))
(Ca
05.))
(Ca
05.))
(Ca
05.))
(Ca
05.))
(Ca
05.))
(Ca
05.))
(Ca
05.))
(Ca
05.))
(Ca
05.))
(Ca
05.))
(Ca
05.))
(Ca
05.))
(Ca
05.))
(Ca
05.))
(Ca
05.)))
(Ca
05.)))
(Ca
05.)))
(Ca
05.)))
(Ca
05.)))
(Ca
05.)))
(Ca
05.)))
(Ca
05.)))
(Ca
05.))))
(Ca
05.))))
(Ca
05.))))
(Ca
05.)))))
(Ca
05.)))))))))))))))))))))))))))))))))))) | - Engineer
- Technician
- Installer
DF Free
• you a memi
• SCTE (Socid
ble Televisio
gineers)?
yes
no
• ase check til
tegory that b
scribes your
inay busices
oble TV Systems Op
- Independent CE
System | he
est a
firm's
ss
ponly 1):
perations
able TV
 | 28. Sales 29. Marka 30. Other | on • F
sting
(please specify
plan to
//up grade y
ths
r
rs | / TEE | 91. \$500,001 to
92. over \$1,000,
Subscri
F. What Is you
cable equil
expenditur
65. up to \$50,00
66. \$50,001 to
67. \$100,001 to
68. \$250,001 to
69. \$500,001 to
69. \$500,001 to
60. over \$1,000.
G. In the next
what cable
surement a
do you plar
71. Fiber Opics | I,000,000 D01 D00 D00
S500,000 S500,000 S500,000 S500,000 S10,000,000 D01 12 months test & mot quipment te buy? |
| st
i | 50
51
52
00M
EC
1993
1993
1 wish | GH2 |

 | ight
to recei
 | 181
182
NS
G
mus
ive Con | 207
208
F
L be | 233
234
Ret
Mail
to 4
con | 259
260
or F
13-6
nplet
Techno
Zip | 285
286
thi
ax to
37-4
ted t | 310
311
312
S Ca
oday
343
o
 | 25.
26.
27.
ard f
ard f
ard f
b
b
b
c
a
c
a
c
a
c
a
c
a
c
a
c
a
c
a
c
a
c
a
c
a
c
a
c
a
c
a
c
a
c
a
c
a
c
a
c
a
c
a
c
a
c
a
c
a
c
a
c
a
c
a
c
a
c
a
c
b
c
b
c
c
c
c
c
c
c
c
c
c | - Legneer
- Technician
- Installer
Dr Free
• you a memi
• SCTE (Social
bite Television
ingineers)?
yes
no
• asso check til
tegory that b
• scribes your
Imary businets
• joint Systems Op
- Independent Ca
System
- MSO (two ormun
TV Systemet) | he
est affrm's able TV in a concentrations able TV is able to the total sector of tota | 28. Sales 29. Market 30. Other rebuild system 31. 6 mor 32. 1 yea 33. 2 yea 34. 5 yea 54. 5 yea 34. 5 yea 35. Ampli | on • F
please specify
plan
to
/up grade y
in:
this
r
rs
rs
so
able equip
plan to buf
fers | onths, | 91. \$500,001 to
92. over \$1,000,
Subscri
F. What is you
cable equip
expenditur
65. up to \$50,001 to
66. \$50,001 to
67. \$100,001 to
68. \$250,001 to
68. \$250,001 to
69. \$500,001 to
70. over \$1,000,
G. In the next
what cable
surement e
do you plar
71. Fiber Opics
72. Oscitators
73. Service Mor | ti 000,000 to 1 to buy? Test
 |
| C = 1
ir
ir
ir
is_ | 50
51
52
1993
1993
1993
1993 | GH2 |

 | ight
to recei
 | 181
182
NS
G
mus
ive Con | 207
208
F
L be | 233
234
Ret
Mail
to 4
con | 259
260
or F
13-6
nplet
Techno
Zip | 285
286
thi
ax to
37-4
ted t | 310
311
312
S Ca
oday
343
o
 | 25.
26.
27.
ard f
ard f
ard f
b
b
b
c
a
c
a
c
a
c
a
c
a
c
a
c
a
c
a
c
a
c
a
c
a
c
a
c
a
c
a
c
a
c
a
c
a
c
a
c
a
c
a
c
a
c
a
c
a
c
a
c
a
c
a
c
a
c
a
c
b
c
b
c
c
c
c
c
c
c
c
c
c | | Infor
ber of 2
ety of 2
n 3
he
est of 3
firm's 3
ss
only 1): 3
sbe TV 1
ore Cable
for 0
Naturoff
 | 28. Sales 29. Marki 30. Other D. Do you rebuild system 31. 6 mor 32. 1 yea 33. 2 yea 34. 5 yea what c do you 36. Ampli 36. Ampli 37. | on • F
sting
(please specify
plan to
//up grade y
th:
r
rs
ss
next 12 mm
fers
plan to
buffers
rasble equip
plan to
buffers
ress
ress
ress
ress
ress
ress
ress
ress
ress
ress
ress
ress
ress
ress
ress
ress
ress
ress
ress
ress
ress
ress
ress
ress
ress
ress
ress
ress
ress
ress
ress
ress
ress
ress
ress
ress
ress
ress
ress
ress
ress
ress
ress
ress
ress
ress
ress
ress
ress
ress
ress
ress
ress
ress
ress
ress
ress
ress
ress
ress
ress
ress
ress
ress
ress
ress
ress
ress
ress
ress
ress
ress
ress
ress
ress
ress
ress
ress
ress
ress
ress
ress
ress
ress
ress
ress
ress
ress
ress
ress
ress
ress
ress
ress
ress
ress
ress
ress
ress
ress
ress
ress
ress
ress
ress
ress
ress
ress
ress
ress
ress
ress
ress
ress
ress
ress
ress
ress
ress
ress
ress
ress
ress
ress
ress
ress
ress
ress
ress
ress
ress
ress
ress
ress
ress
ress
ress
ress
ress
ress
ress
ress
ress
ress
ress
ress
ress
ress
ress
ress
ress
ress
ress
ress
ress
ress
ress
ress
ress
ress
ress
ress
ress
ress
ress
ress
ress
ress
ress
ress
ress
ress
ress
ress
ress
ress
ress
ress
ress
ress
ress
ress
ress
ress
ress
ress
ress
ress
ress
ress
ress
ress
ress
ress
ress
ress
ress
ress
ress
ress
ress
ress
ress
ress
ress
ress
ress
ress
ress
ress
ress
ress
ress
ress
ress
ress
ress
ress
ress
ress
ress
ress
ress
ress
ress
ress
ress
ress
ress
ress
ress
ress
ress
ress
ress
ress
ress
ress
ress
ress
ress
ress
ress
ress
ress
ress
ress
ress
ress
ress
ress
ress
ress
ress
ress
ress
ress
ress
ress
ress
ress
ress
ress
ress
ress
ress
ress
ress
ress
ress
ress
ress
ress
ress
ress
ress
ress
ress
ress
ress
ress
ress
ress
ress
ress
ress
ress
ress
ress
ress
ress
ress
ress
ress
ress
ress
ress
ress
ress
ress
ress
ress
ress
ress
ress
ress
ress
ress
ress
ress
ress
ress
ress
ress
ress
ress
ress
ress | your
ponths, prment
yy? | 91. \$\$00,001 to
92. over \$1,000,
Subscri
F. What is you
cable equip
expenditur
65. up to \$50,000 to
66. \$\$50,001 to
66. \$\$50,001 to
68. \$\$250,001 to
68. \$\$250,001 to
69. \$\$100,001 to
69. \$\$100,001 to
60. \$\$50,000 to
70. over \$1,000,
G. In the next
what cable
surement e
de you plar
71. Fiber Opics
72. Service Mor
73. Service Mor
74. \$\$gnal Level |
st.000,000
ption
ption
ment
s?
0
100,000
\$250,000
\$500,000
\$500,000
\$1,000,000
001
12 months
test & mei
quipment
to buy?
Test
litors
Meters
halvzers |
| st
i | 50
51
52
000
1993
1993
1 wish | 76
77
78
IMU
GH2
rmati
your
to receiv |

 | ight
to recei
 | IBI
IB2
INS
G
INS
INS
INS
INS
INS
INS
INS
INS
INS
INS | 207
208
F
L be | 233
234
Ret(
Mail
to 4
con
ations | 259
260
Or F
13-6
nplet
Techno
Zip
Date | 285
286
thi
ax to
37-4
ted t | 310
311
312
S Ca
oday
343
o
 | 25.
26.
27.
ard f (
ard f (| - Eqnieer
- Technician
- Installer
OF Free
e you a memil
e SCTE (Societ
ble Televisio
gineers)?
yes
no
ease check ti
tegory that b
scribes your
Imary busines
lease check sour
Imary busines
lease check to
NS (two orm:
TV Systems Op
- Independent Ca
System
- NSO (two orm:
TV Systems)
. cable TV Program
. SMATV or OBS Op
. MOS STV or 10T | Infor
ber of 2
ety of 2
in 3
he est 3
firm's 4
firm's 4
f | | on • F
sting
(please specify
plan to
Vup grade y
i lin:
r
r
r
r
s
next 12 me
plan to bu
fiers
plan to bu
fiers
fiers
fiers
fiers
fiers
fiers
fiers
fiers
fiers
fiers
fiers
fiers
fiers
fiers
fiers
fiers
fiers
fiers
fiers
fiers
fiers
fiers
fiers
fiers
fiers
fiers
fiers
fiers
fiers
fiers
fiers
fiers
fiers
fiers
fiers
fiers
fiers
fiers
fiers
fiers
fiers
fiers
fiers
fiers
fiers
fiers
fiers
fiers
fiers
fiers
fiers
fiers
fiers
fiers
fiers
fiers
fiers
fiers
fiers
fiers
fiers
fiers
fiers
fiers
fiers
fiers
fiers
fiers
fiers
fiers
fiers
fiers
fiers
fiers
fiers
fiers
fiers
fiers
fiers
fiers
fiers
fiers
fiers
fiers
fiers
fiers
fiers
fiers
fiers
fiers
fiers
fiers
fiers
fiers
fiers
fiers
fiers
fiers
fiers
fiers
fiers
fiers
fiers
fiers
fiers
fiers
fiers
fiers
fiers
fiers
fiers
fiers
fiers
fiers
fiers
fiers
fiers
fiers
fiers
fiers
fiers
fiers
fiers
fiers
fiers
fiers
fiers
fiers
fiers
fiers
fiers
fiers
fiers
fiers
fiers
fiers
fiers
fiers
fiers
fiers
fiers
fiers
fiers
fiers
fiers
fiers
fiers
fiers
fiers
fiers
fiers
fiers
fiers
fiers
fiers
fiers
fiers
fiers
fiers
fiers
fiers
fiers
fiers
fiers
fiers
fiers
fiers
fiers
fiers
fiers
fiers
fiers
fiers
fiers
fiers
fiers
fiers
fiers
fiers
fiers
fiers
fiers
fiers
fiers
fiers
fiers
fiers
fiers
fiers
fiers
fiers
fiers
fiers
fiers
fiers
fiers
fiers
fiers
fiers
fiers
fiers
fiers
fiers
fiers
fier | onths,
 | 91. \$500,001 to
92. over \$1,000,
Subscri
F. What Is you
cable equil
expenditur
65. up to \$50,00
66. \$50,001 to
67. \$250,001 to
68. \$250,001 to
69. \$500,001 to
70. over \$1,000,
G. In the next
what cable
surement e
de you plar
71. Fiber Optics
72. Oscitlators
73. Service Mor
4. Size State | st.000,000
ption
ption
ment
s?
0
100,000
\$250,000
\$500,000
\$500,000
\$1,000,000
001
12 months
test & mei
quipment
to buy?
Test
litors
Meters
halvzers |
| | 50
51
52
52
52
52
52
52
52
52
52
52
52
52
52 | GH2 |

 | ight
it.
date requ
 | 181
182
NS
G
we Con
Stat
Fax | 207
208
F
L be
mmunic | 233
234
Ret(
Mail
to 4
con
ations | 259
260
or F
13-6
nplet
Techno
Zip
Date | 285
286
thi
ax tr
37-4
ted t | 310
311
312
S Ca
oday
343
o
 | 25.
26.
27.
27.
27.
27.
27.
27.
27.
27.
27.
27 | | he
est of
sty of
n 3
he
est 3
firm's
ss
only 1):
berations
able TV 1
ore Cable
tor
Network 3
perator
V Operator
phone
 | | on • F
sting
(please specify
plan to
Vup grade y
i lin:
r
r
r
r
r
r
r
s
next 12 me
able equip
plan to but
hers
unas
/ FF Distribution
bution Electroni
/ Passive Equip
ing Cable
b Torke | ponths,
poment
ay? | 91 | I 000,000
T annual
r
annual
rment
b?
10,000
\$500,000
\$500,000
\$500,000
\$500,000
12 months
test & me
quipment
to buy?
Test
litors
Meters
halvzers
Pr
st Equipment
tr annual
tr annual
tr annual
tr annual |
| | 50
51
52
COM
ECC
st 1993
infor
sess
, I wish
s
ure
Ci | 76
77
78
IMU
GH2
rmati
your
to receiv | INICA
INICA
INICA
INICA
INICA
INICA
INICA
INICA
INICA
INICA

 | 155
156
TIO
O
ight
it.
to recei
date requi
 | 181
182
NSG
we Cor
Stat
Fax | 207
208
F
F
L be
nmunic
e
S. Postal
Be Im
183 | 233
234
Ret(
Mail
to 4
con
ations
Service) | 259
260
or F
13-6
nplet
Techno
Zip
Date
235 | 285
286
thi
ax tr
37-4
ted t
blogy. [
 | 310
311
312
S C:
oday
343
o
No
287
 | 25.
26.
27.
27.
27.
27.
27.
27.
27.
27.
27.
27 | | he
est of
sty of
n 3
he
est 3
firm's
ss
only 1):
berations
able TV 1
ore Cable
tor
Network 3
perator
V Operator
phone
 | | on • F
sting
(please specify
plan to
Vup grade y
i lin:
r
r
r
r
r
r
r
s
next 12 me
able equip
plan to but
hers
unas
/ FF Distribution
bution Electroni
frastive Equip
ing Cable
b Torke | ponths,
poment
ay? | 91. \$500,001 to
92. over \$1,000,
Subscri
F. What is you
cable equi-
expenditur
65. up to \$50,001 to
66. \$50,001 to
67. \$100,001 to
68. \$250,001 to
69. \$500,001 to
70. over \$1,000
G. In the next
what cable
surement equi-
73. Sevice Mor
74. \$gnal Level
75. \$pecturn A.
57. CATV AF To
H. What is you
cable test i
ment equi-
expenditur. | I 000,000
D01
Ption
r
annual
ment
ss?
0
100,000
2500,000
5500,000
5500,000
5500,000
12 menths
test & mei
quipment
to buy?
Test
Meters
halyzers
r
st Equipment
te measure-
ment
ss? |
| | 50
51
52
COM
ECC
st 1993
infor
ess
, I wish
ure
27
28 | 76
77
78
IMU
GH2
rmati
your
to receiv | 103 129
104 130
INICA
INICA
INICA
INICA
INICA
INICA
INICA
INICA
INICA
INICA
INICA
INICA
INICA
INICA
INICA
INICA
INICA
INICA
INICA
INICA
INICA
INICA
INICA
INICA
INICA
INICA
INICA
INICA
INICA
INICA
INICA
INICA
INICA
INICA
INICA
INICA
INICA
INICA
INICA
INICA
INICA
INICA
INICA
INICA
INICA
INICA
INICA
INICA
INICA
INICA
INICA
INICA
INICA
INICA
INICA
INICA
INICA
INICA
INICA
INICA
INICA
INICA
INICA
INICA
INICA
INICA
INICA
INICA
INICA
INICA
INICA
INICA
INICA
INICA
INICA
INICA
INICA
INICA
INICA
INICA
INICA
INICA
INICA
INICA
INICA
INICA
INICA
INICA
INICA
INICA
INICA
INICA
INICA
INICA
INICA
INICA
INICA
INICA
INICA
INICA
INICA
INICA
INICA
INICA
INICA
INICA
INICA
INICA
INICA
INICA
INICA
INICA
INICA
INICA
INICA
INICA
INICA
INICA
INICA
INICA
INICA
INICA
INICA
INICA
INICA
INICA
INICA
INICA
INICA
INICA
INICA
INICA
INICA
INICA
INICA
INICA
INICA
INICA
INICA
INICA
INICA
INICA
INICA
INICA
INICA
INICA
INICA
INICA
INICA
INICA
INICA
INICA
INICA
INICA
INICA
INICA
INICA
INICA
INICA
INICA
INICA
INICA
INICA
INICA
INICA
INICA
INICA
INICA
INICA
INICA
INICA
INICA
INICA
INICA
INICA
INICA
INICA
INICA
INICA
INICA
INICA
INICA
INICA
INICA
INICA
INICA
INICA
INICA
INICA
INICA
INICA
INICA
INICA
INICA
INICA
INICA
INICA
INICA
INICA
INICA
INICA
INICA
INICA
INICA
INICA
INICA
INICA
INICA
INICA
INICA
INICA
INICA
INICA
INICA
INICA
INICA
INICA
INICA
INICA
INICA
INICA
INICA
INICA
INICA
INICA
INICA
INICA
INICA
INICA
INICA
INICA
INICA
INICA
INICA
INICA
INICA
INICA
INICA
INICA
INICA
INICA
INICA
INICA
INICA
INICA
INICA
INICA
INICA
INICA
INICA
INICA
INICA
INICA
INICA
INICA
INICA
INICA
INICA
INICA
INICA
INICA
INICA
INICA
INICA
INICA
INICA
INICA
INICA
INICA
INICA
INICA
INICA
INICA
INICA
INICA
INICA
INICA
INICA
INICA
INICA
INICA
INICA
INICA
INICA
INICA
INICA
INICA
INICA
INICA
INICA
INICA
INICA
INICA
INICA
INICA
INICA
INICA
INICA
INICA
INICA
INICA
INICA
INICA
INICA
INICA
INICA
INICA
INICA
INICA
INICA
INICA
INICA
INICA
INICA
INICA
INICA
INICA
INICA
INICA
INICA
INICA
INICA
INICA
INICA
INICA
INICA
INICA
INICA
INICA
INICA
INICA
INICA
INICA
INICA
INICA
INICA
INICA
INICA
IN

 | 155
156

 | 181
182
NS
G
we Cor
Stat
Fax
ive Cor
Stat
Fax | 207
208
F
F
L be
nmunic
e
 | 233
234
Ret(
Mail
to 4
con
ations
Service)
Service) | 259
260
or F
13-6
nplet
Techno
Zip
Date
236
236
237 | 285
286
thi
ax tr
37-4
ced t
b
<i>b</i>
<i>b</i>
<i>b</i>
<i>c</i>
c
c
c
c
c
c
c
c
c
c | 310
311
312
S Ca
oday
343
o
□ No
□ No
287
288
289
 | 25.
26.
27.
27.
27.
27.
27.
27.
27.
27.
27.
27 | Edgineer Technician Installer Installer Installer SCTE (Social SoctE (Social SoctE (Social SoctE (Social Socte (Social Soctes)? yes no sase check t1 tegory that b socribes your Imary businese lease check t0 Independent Ce Soster MSO (two or min TV Systems) MOS, STV contract Cable TV Compon MANU or OBS O MOS, STV or LPT Microwave or Tele Company Cable TV Compon Manufacturer Cable TV Investor Financial Institution Consident | Infor
ber of
ety of
a
sty of
a
firm's
ss
berations
able TV
i
berations
able TV
i
ore Cable
for
i
Network
perator
v
Operator
phone
i
phone
i
n
betwork
perator
phone
i
phone
i
perator
phone
i
phone
i
perator
phone
i
phone
i
perator
phone
i
phone
i
perator
phone
i
phone
i
perator
phone
i
perator
phone
i
perator
phone
i
perator
phone
i
perator
phone
i
perator
phone
i
perator
phone
i
perator
phone
i
perator
phone
i
perator
phone
i
perator
perator
phone
i
perator
phone
i
perator
phone
i
perator
phone
i
perator
phone
i
perator
phone
i
perator
perator
phone
i
perator
phone
i
perator
perator
phone
i
perator
perator
perator
phone
i
perator
perator
perator
perator
perator
perator
perator
perator
perator
perator
perator
perator
perator
perator
perator
perator
perator
perator
perator
perator
perator
perator
perator
perator
perator
perator
perator
perator
perator
perator
perator
perator
perator
perator
perator
perator
perator
perator
perator
perator
perator
perator
perator
perator
perator
perator
perator
perator
perator
perator
perator
perator
perator
perator
perator
perator
perator
perator
perator
perator
perator
perator
perator
perator
perator
perator
perator
perator
perator
perator
perator
perator
perator
perator
perator
perator
perator
perator
perator
perator
perator
perator
perator
perator
perator
perator
perator
perator
perator
perator
perator
perator
perator
perator
perator
perator
perator
perator
perator
perator
perator
perator
perator
perator
perator
perator
perator
perator
perator
perator
perator
perator
perator
perator
perator
perator
perator
perator
perator
perator
perator
perator
perator
perator
perator
perator
perator
perator
perator
perator
perator
perator
perator
perator
perator
perator
perator
perator
perator
perator
perator
perator
perator
perator
perator
perator
perator
perator
perator
perator
perator
perator
perator
perator
perator
perator
perator
perator
perator
perator
perator
perator
perator
perator
perator
perator
perator
perator
perator
perator
perator
perator
perator
perator
perator
perator
perator | | on • F
sting
(please specify
plan to
Vup grade y
in:
r
r
r
r
r
r
r
r
s
next 12 me
hers
next 12 me
hers
next 12 me
hers
plan to but
hers
nable equip
plan to but
hers
nable could
plan to but
hers
r
r
s
s
r
r
s
s
next 12 me
to s
to s
r
s
s
s
next 12 me
to s
to s | ponths,
porths,
present
present
present
present
present
present
present
present
present
present
present
present
present
present
present
present
present
present
present
present
present
present
present
present
present
present
present
present
present
present
present
present
present
present
present
present
present
present
present
present
present
present
present
present
present
present
present
present
present
present
present
present
present
present
present
present
present
present
present
present
present
present
present
present
present
present
present
present
present
present
present
present
present
present
present
present
present
present
present
present
present
present
present
present
present
present
present
present
present
present
present
present
present
present
present
present
present
present
present
present
present
present
present
present
present
present
present
present
present
present
present
present
present
present
present
present
present
present
present
present
present
present
present
present
present
present
present
present
present
present
present
present
present
present
present
present
present
present
present
present
present
present
present
present
present
present
present
present
present
present
present
present
present
present
present
present
present
present
present
present
present
present
present
present
present
present
present
present
present
present
present
present
present
present
present
present
present
present
present
present
present
present
present
present
present
present
present
present
present
present
present
present
present
present
present
present
present
present
present
present
present
present
present
present
present
present
present
present
present
present
present
present
present
present
present
present
present
present
present
present
present
present
present
present
present
present
present
present
present
present
present
present
present
present
present
present
present
present
present
present
present
present
present
present
present
present
present
present
present
present
present
present
present
presen | 91. \$500,001 to
92. over \$1,000,
Subscri
F. What is you
cable equil
expenditur
65. up to \$50,00
66. \$50,001 to
68. \$250,001 to
69. \$50,001 to
69. \$50,001 to
69. \$50,001 to
69. \$50,001 to
70. over \$1,000.
G. In the next
what cable
surement equip
71. Spectura A.
72. \$90,001 to
73. \$90,000 to
74. \$90,000 to
75. \$90,000 to
77. CATV RF To
H. What is you
cable test
ment equip
expenditur
78. up to \$50,001 to
80. \$100,000 to
\$0. \$10 | In the second se |
| | 50
51
52
COM
ECC
st 1993
infor
ess
, I wish
ure
27
28 | 76
77
78
IMU
GH2
rmati
your
to receiv
to receiv | 103 129 104 130 INICA 100 INICA 109

 | 155
156
TIO
Ight
it.
to recei
date require
date require
for for
131
132
133
134
 | 181
182
NSS
We Corr
State
Fax
State
Fax
Fax
Fax
157
158
159
161 | 207
208
F
I
I
I
I
I
I
I
I
I
I
I
I
I
I
I
I
I
I | 233
234
Ret(
Mail
to 4
con
sations
Service)
Nforr
200
210
211
212
213 | 259
260
or F
13-6
nplet
Techno
Zip
Date
236
236 | 285
286
thi
ax to
37-4
ted t
bology. [
 | 310
311
312
S Ca
oday
343
o
No
No
287
288
 | 25.
26.
27.
A. Ar
th
Ca
02.
B. Pi
Ca
03.
04.
05.
06.
07.
09.
10.
11.
12.
13.
14. | Legineer Technician Installer Technician Installer SCTE (Social Social Social | Infor
ber of
ety of
aty | Bales 28. Sales 29. Marki 30. Other D. Do you rebuild rebuild system 31. 6 mor 32. 1 yea 33. 2 yea what c what c do you Go you 36. Anter 37. Catk 38. Catk 40. Comy 41. Comy 42. Contu 43. Contu 44. Contu 45. Desc | on • F
sting
(please specify
plan to
Vup grade y
in:
r
r
r
r
r
r
r
r
r
r
r
r
r | ponths,
pree
your
ponths,
preent
y?
f
cs
ment
Equip.
 | 91 | I compare the second s |
| | 50
51
52
COM
ECC
st 1993
infor
ess
, I wish
ure
27
28 | 76
77
78
IMU
GH2
rmati
your
to receiv | 103 129
104 130
INICA
INICA
INICA
INICA
INICA
INICA
INICA
INICA
INICA
INICA
INICA
INICA
INICA
INICA
INICA
INICA
INICA
INICA
INICA
INICA
INICA
INICA
INICA
INICA
INICA
INICA
INICA
INICA
INICA
INICA
INICA
INICA
INICA
INICA
INICA
INICA
INICA
INICA
INICA
INICA
INICA
INICA
INICA
INICA
INICA
INICA
INICA
INICA
INICA
INICA
INICA
INICA
INICA
INICA
INICA
INICA
INICA
INICA
INICA
INICA
INICA
INICA
INICA
INICA
INICA
INICA
INICA
INICA
INICA
INICA
INICA
INICA
INICA
INICA
INICA
INICA
INICA
INICA
INICA
INICA
INICA
INICA
INICA
INICA
INICA
INICA
INICA
INICA
INICA
INICA
INICA
INICA
INICA
INICA
INICA
INICA
INICA
INICA
INICA
INICA
INICA
INICA
INICA
INICA
INICA
INICA
INICA
INICA
INICA
INICA
INICA
INICA
INICA
INICA
INICA
INICA
INICA
INICA
INICA
INICA
INICA
INICA
INICA
INICA
INICA
INICA
INICA
INICA
INICA
INICA
INICA
INICA
INICA
INICA
INICA
INICA
INICA
INICA
INICA
INICA
INICA
INICA
INICA
INICA
INICA
INICA
INICA
INICA
INICA
INICA
INICA
INICA
INICA
INICA
INICA
INICA
INICA
INICA
INICA
INICA
INICA
INICA
INICA
INICA
INICA
INICA
INICA
INICA
INICA
INICA
INICA
INICA
INICA
INICA
INICA
INICA
INICA
INICA
INICA
INICA
INICA
INICA
INICA
INICA
INICA
INICA
INICA
INICA
INICA
INICA
INICA
INICA
INICA
INICA
INICA
INICA
INICA
INICA
INICA
INICA
INICA
INICA
INICA
INICA
INICA
INICA
INICA
INICA
INICA
INICA
INICA
INICA
INICA
INICA
INICA
INICA
INICA
INICA
INICA
INICA
INICA
INICA
INICA
INICA
INICA
INICA
INICA
INICA
INICA
INICA
INICA
INICA
INICA
INICA
INICA
INICA
INICA
INICA
INICA
INICA
INICA
INICA
INICA
INICA
INICA
INICA
INICA
INICA
INICA
INICA
INICA
INICA
INICA
INICA
INICA
INICA
INICA
INICA
INICA
INICA
INICA
INICA
INICA
INICA
INICA
INICA
INICA
INICA
INICA
INICA
INICA
INICA
INICA
INICA
INICA
INICA
INICA
INICA
INICA
INICA
INICA
INICA
INICA
INICA
INICA
INICA
INICA
INICA
INICA
INICA
INICA
INICA
INICA
INICA
INICA
INICA
INICA
INICA
INICA
INICA
INICA
INICA
INICA
INICA
INICA
INICA
INICA
INICA
INICA
INICA
INICA
INICA
INICA
INICA
INICA
INICA
INICA
INICA
INICA
INICA
INICA
INICA
INICA
INICA
INICA
INICA
INICA
INICA
INICA
INICA
INICA
INICA
INICA
INICA
INICA
INICA
INICA
INICA
IN

 | 155
156
TIO
156
ight
it.
to recei
date requi
 | 181
182
NSS
We Corr
we Corr
Stat
Fax
ired by U. | 207
208
F
L be
mmunic.
e
S. Postal
Be In
183
184
185
186
187 | 233
234
Ret(
Mail
to 4
con
eations
Service)
Service)
15
10
210
210
211
212 | 259
260
or F
13-6
nplet
Techno
Zip
Date
236
236
237
238
239 | 285
286
thi
ax tr
37-4
ted t
b
<i>b</i>
<i>b</i>
<i>b</i>
<i>c</i>
c
<i>c</i>
<i>c</i>
<i>c</i>
<i>c</i>
<i>c</i>
<i>c</i>
<i>c</i>
<i>c</i>
<i>c</i>
<i>c</i> | 310
311
312
S C:
oday
343
o
□ No
□ No
287
289
290
291
292
293
294
 | 25.
26.
27.
27.
27.
27.
27.
27.
27.
27.
27.
27 | Legineer Technician Installer Installer | Infor
ber of 2
ety of 2
in 3
he
best 3
firm's 3
ss
bely 1; 3
bertions
able TV 1
ore Cable
for 1
Network 5
penator 4
for 2
bertions
able TV 1
n Network 5
penator 4
for 0
noadcaster 4
ent 4
firm 4
for 0
n, Broker, 4
Agency 7
or Distrib. 4
Y | matil 28. Sales 29. Marka 30. Other D. Do you rebuild rebuild system 31. 6 mor 32. 1 yea 33. 2 yea 34. 5 yea 35. Ampli 36. Antri 37. Distrii 38. Cable 40. Comu 41. Comit 42. Comu 43. Contu 44. Contu 45. Head 46. Fiber 48. Head | on • F
sting
(please specify
plan to
//up grade
y
in:
ths
r
r
s
next 12 me
sble equip
plan to but
fers
nast
plan to but
fers
nast
plan to but
fers
nast
plan to but
fers
nast
plan to but
fers
substitution
Electronic
plan to but
fers
substitution
Electronic
cons
erters
substitution
Electronic
cons
erters
substitution
Electronic
enters
substitution
Electronic
enters
substitution
Electronic
enters
substitution
Electronic
enters
substitution
Electronic
enters
substitution
Electronic
enters
substitution
Electronic
enters
substitution
Electronic
enters
substitution
Electronic
enters
substitution
Electronic
enters
substitution
Electronic
enters
substitution
Electronic
enters
substitution
Electronic
enters
substitution
Electronic
enters
substitution
Electronic
enters
substitution
enters
substitution
enters
substitution
enters
substitution
enters
substitution
enters
substitution
enters
substitution
enters
substitution
enters
substitution
enters
substitution
enters
enters
enters
enters
enters
enters
enters
enters
enters
enters
enters
enters
enters
enters
enters
enters
enters
enters
enters
enters
enters
enters
enters
enters
enters
enters
enters
enters
enters
enters
enters
enters
enters
enters
enters
enters
enters
enters
enters
enters
enters
enters
enters
enters
enters
enters
enters
enters
enters
enters
enters
enters
enters
enters
enters
enters
enters
enters
enters
enters
enters
enters
enters
enters
enters
enters
enters
enters
enters
enters
enters
enters
enters
enters
enters
enters
enters
enters | your
ponths,
poment
y?
n/
cs
ment
Equip.
t | 91. \$\$00,001 to
92. over \$1,000,
Subscri
F. What is you
cable equip
expenditur
65. Up to \$50,00
66. \$\$50,001 to
67. \$100,001 to
68. \$250,001 to
68. \$250,001 to
69. \$\$0,001 to
70. over \$1,000,
G. In the next
what cable
surement e
de you plar
71. Fiber Opics
72. Oscitators
72. Oscitators
73. Oscitators
74. \$ignal Level
5. \$pectum Al
75. \$exture Mor
74. \$ignal Level
5. \$weep Test
77. CATV RF To
H. What is you
cable test
ment equip
expenditur
78. Up to \$50,00
79. \$50,001 to
80. \$100,001 to
82. \$500,001 to
83. over \$1,000 |
st.000,000
ption
ption
ption
ption
ption
ption
ption
ption
ption
ption
ption
ption
ption
ption
ption
ption
ption
ption
ption
ption
ption
ption
ption
ption
ption
ption
ption
ption
ption
ption
ption
ption
ption
ption
ption
ption
ption
ption
ption
ption
ption
ption
ption
ption
ption
ption
ption
ption
ption
ption
ption
ption
ption
ption
ption
ption
ption
ption
ption
ption
ption
ption
ption
ption
ption
ption
ption
ption
ption
ption
ption
ption
ption
ption
ption
ption
ption
ption
ption
ption
ption
ption
ption
ption
ption
ption
ption
ption
ption
ption
ption
ption
ption
ption
ption
ption
ption
ption
ption
ption
ption
ption
ption
ption
ption
ption
ption
ption
ption
ption
ption
ption
ption
ption
ption
ption
ption
ption
ption
ption
ption
ption
ption
ption
ption
ption
ption
ption
ption
ption
ption
ption
ption
ption
ption
ption
ption
ption
ption
ption
ption
ption
ption
ption
ption
ption
ption
ption
ption
ption
ption
ption
ption
ption
ption
ption
ption
ption
ption
ption
ption
ption
ption
ption
ption
ption
ption
ption
ption
ption
ption
ption
ption
ption
ption
ption
ption
ption
ption
ption
ption
ption
ption
ption
ption
ption
ption
ption
ption
ption
ption
ption
ption
ption
ption
ption
ption
ption
ption
ption
ption
ption
ption
ption
ption
ption
ption
ption
ption
ption
ption
ption
ption
ption
ption
ption
ption
ption
ption
ption
ption
ption
ption
ption
ption
ption
ption
ption
ption
ption
ption
ption
ption
ption
ption
ption
ption
ption
ption
ption
ption
ption
ption
ption
ption
ption
ption
ption
ption
ption
ption
ption
ption
ption
ption
ption
ption
ption
ption
ption
ption
ption
ption
ption
ption
ption
ption
ption
ption
ption
ption
ption
ption
ption
ption
ption
ption
ption
ption
ption
ption
ption
ption
ption
ption
ption
ption
ption
ption
ption
ptio |
| | 50
51
52
COM
ECC
st 1993
infor
ess 1
, I wish
s
ure
27
28
29
30
31
32
33
34
35
36 | 76
77
78
GH2
GH2
mati
your
to receiv
to receiv
53
64
55
56
55
56
57
58
60
61
62 | 103 129 104 130 INICA 100 INICA 100 INICA 100 80 100 84 110 86 112 87 113 88 114

 | 155
156
IIIO
Ight
ight
it.
to recei
date requi
date requi
131
132
133
134
135
136
137
138
137
138
137
 | 181
182
NSS
WE Corr
ive Corr
Statt
Fax
ived by U.
Fr
159
159
159
161
162
163
164
166 | 207
208
F
F
L be
mmunic
e
S. Postal
Be In
183
184
185
186
187
188
189
190
191
192 | 233
234
Ret(
Mail
to 4
con
sations
sations
'Service)
1
Service)
1
Service)
1
Service)
1
1
2
10
2
10
2
10
2
10
2
10
2
10
2
10 | 259
260
Or F
013-6
013-6
013-6
013-6
013-6
013-6
013-6
013-6
013-6
013-6
013-6
013-6
013-6
013-6
013-6
013-6
013-6
013-6
013-6
013-6
013-6
013-6
013-6
013-6
013-6
013-6
013-6
013-6
013-6
013-6
013-6
013-6
013-6
013-6
013-6
013-6
013-6
013-6
013-6
013-6
013-6
013-6
013-6
013-6
013-6
013-6
013-6
013-6
013-6
013-6
013-6
013-6
013-6
013-6
013-6
013-6
013-6
013-6
013-6
013-6
013-6
013-6
013-6
013-6
013-6
013-6
013-6
013-6
013-6
013-6
013-6
013-6
013-6
013-6
013-6
013-6
013-6
013-6
013-6
013-6
013-6
013-6
013-6
013-6
013-6
013-6
013-6
013-6
013-6
013-6
013-6
013-6
013-6
013-6
013-6
013-6
013-6
013-6
013-6
013-6
013-6
013-6
013-6
013-6
013-6
013-6
013-6
013-6
013-6
013-6
013-6
013-6
013-6
013-6
013-6
013-6
013-6
013-6
013-6
013-6
013-6
013-6
013-6
013-6
013-6
013-6
013-6
013-6
013-6
013-6
013-6
013-6
013-6
013-6
013-6
013-6
013-6
013-6
013-6
013-6
013-6
013-6
013-6
013-6
013-6
013-6
013-6
013-6
013-6
013-6
013-6
013-6
013-6
013-6
013-6
013-6
013-6
013-6
013-6
013-6
013-6
013-6
013-6
013-6
013-6
013-6
013-6
013-6
013-6
013-6
013-6
013-6
013-6
013-6
013-6
013-6
010-100-10000000000000000000000000000 | 285
286
thi
ax to
37-4
ted t
ted t
ted t
cology. [
261
263
263
265
266
269
263
265
265
265
265
265
267
270 | 310
311
312
S C:
oday
343
o
□ No
□ No
□ No
287
288
289
290
291
292
293
294
295
296
 | 25.
26.
27.
27.
27.
27.
27.
27.
27.
27.
27.
27 | Legineer Technician Installer Technician Installer Installer SCTE (Socid SocTE (Socid Socid SoctE (Socid Socid Socid Socie (Socid Socie (Socie (Socid Socie (Socie (Socid Socie (Socie (Socid Socie (Socie | Infor
ber of 2
ety of 2
an 3
he est 3
firm's 3
ss 3
berations able TV 1
berations able TV 1
ore Cable 1
tor Cabl | Sales 28. Sales 29. Marki 30. Other D. Do you rebuild rebuild system 31. 6 mor 32. 1 yea 33. 2 yea 34. 5 yea 35. Anter 36. Anter 37. CATY 9. Cable 40. Comr 41. Comp 42. Comr 43. Comy 44. Cont 45. Desc 46. Fiber 47. Fiber 48. Head 49. Head | on • F
sting
(please specify
plan to
Vup grade y
in:
r
r
r
r
r
r
r
r
r
r
r
r
r
 | ree
//
/our
onths,
oment
y?
cs
ment
Equip. | 91. \$\$00,001 to
92. over \$1,000,
92. over \$1,000,
Subscri
F. What is you
cable equip
expenditur
65. up to \$50,001
66. \$\$00,001 to
67. \$100,001 to
68. \$\$250,001 to
69. \$\$00,001 to
70. over \$1,000,
G. In the next
what cable
do you plar
71. Fiber Opics
73. Service Mor
74. \$ignal Level
75. Spectrum Al
76. Sweep Test
77. CATV RF To
H. What is you
cable test i
ment equip
rant to \$50,001 to
80. \$100,001 to
83. over \$1,000
1. In the next
what cable | st.000,000
ption
ption
ption
ption
ption
ption
ption
ption
ption
ption
ption
ption
ption
ption
ption
ption
ption
ption
ption
ption
ption
ption
ption
ption
ption
ption
ption
ption
ption
ption
ption
ption
ption
ption
ption
ption
ption
ption
ption
ption
ption
ption
ption
ption
ption
ption
ption
ption
ption
ption
ption
ption
ption
ption
ption
ption
ption
ption
ption
ption
ption
ption
ption
ption
ption
ption
ption
ption
ption
ption
ption
ption
ption
ption
ption
ption
ption
ption
ption
ption
ption
ption
ption
ption
ption
ption
ption
ption
ption
ption
ption
ption
ption
ption
ption
ption
ption
ption
ption
ption
ption
ption
ption
ption
ption
ption
ption
ption
ption
ption
ption
ption
ption
ption
ption
ption
ption
ption
ption
ption
ption
ption
ption
ption
ption
ption
ption
ption
ption
ption
ption
ption
ption
ption
ption
ption
ption
ption
ption
ption
ption
ption
ption
ption
ption
ption
ption
ption
ption
ption
ption
ption
ption
ption
ption
ption
ption
ption
ption
ption
ption
ption
ption
ption
ption
ption
ption
ption
ption
ption
ption
ption
ption
ption
ption
ption
ption
ption
ption
ption
ption
ption
ption
ption
ption
ption
ption
ption
ption
ption
ption
ption
ption
ption
ption
ption
ption
ption
ption
ption
ption
ption
ption
ption
ption
ption
ption
ption
ption
ption
ption
ption
ption
ption
ption
ption
ption
ption
ption
ption
ption
ption
ption
ption
ption
ption
ption
ption
ption
ption
ption
ption
ption
ption
ption
ption
ption
ption
ption
ption
ption
ption
ption
ption
ption
ption
ption
ption
ption
ption
ption
ption
ption
ption
ption
ption
ption
ption
ption
ption
ption
ption
ption
ption
ption
ption
ption
ption
ption
ption
ption
ption
ption
ption
ption
ption
ption
ption
ption
ption
ption
ption
ption
ption
ption
ption
ption
ption
ption
ption
ptio |
| | 50
51
52
52
52
52
52
51
52
51
52
52
51
52
52
52
52
52
52
52
52
52
52
52
52
52 | 76
77
78
IMU
GH2
rmati
your
to receiv
to receiv
53
64
55
55
55
56
57
58
59
60
61
62
63
64 | (Signature and
NUCA
NICA
NOI
NICA
NOI
Son at r
reques
re/continue
(Signature and
Numbe
79 105
80 106
81 107
82 108
83 109
84 110
85 111
86 112
87 113
88 114
89 115

 | 155
156
IIO
Ight
ight
it .
to recei
date required
cate required
131
132
133
134
135
136
137
138
139
140
141
142
 | 181
182
NS
G
we Con
Stat
Fax
ired by U.
Stat
Fax
159
160
161
163
164
163
164
165
166
167 | 207
208
F
F
T be
nmunic
e
S. Postal
e
E
E
I
183
184
185
186
187
188
189
190
191
192
193 | 233
234
Ret(
Mail
to 4
con
eations
Service)
Service)
210
211
212
213
214
219
210
210
211
212
213
214
219
210
210
210
211
212
213
214
214
214
214
214
214
214
214
214
214 | 259
260
Or F
13-6
nplet
Techno
Zip
Date
236
236
237
238
239
241
242
243
244
244
245 | 285
286
thi
ax t
iax t
i
iax t
i
iax t
i
iax t
i
iax t
i
iax t
i
iax t
i
iax t
i
iax t
i
iax t
i
i
iax t
i
i
i
i
i
i
i
i
i
i | 310
311
312
S C:
oday
343
o
No
No
287
288
2890
291
292
293
294
295
296
927
298
 | 25.
26.
27.
ard f
ard f
a | Edgineer Technician Installer Installer Installer Installer SCTE (Socie Socie (Socie (Socie Socie (Socie (Socie Socie (Socie | Infor
ber of
ety of
aty of
aty of
a
firm's
ss
she to
berations
able TV
ore Cable
tor
to Cable
tor
to Cable
tor
to Operator
phone
to adcaster
thent
aton,
Broker,
Agency
ation,
aton,
aton,
aton,
aton,
aton,
aton,
aton,
aton,
aton,
aton,
aton,
aton,
aton,
aton,
aton,
aton,
aton,
aton,
aton,
aton,
aton,
aton,
aton,
aton,
aton,
aton,
aton,
aton,
aton,
aton,
aton,
aton,
aton,
aton,
aton,
aton,
aton,
aton,
aton,
aton,
aton,
aton,
aton,
aton,
aton,
aton,
aton,
aton,
aton,
aton,
aton,
aton,
aton,
aton,
aton,
aton,
aton,
aton,
aton,
aton,
aton,
aton,
aton,
aton,
aton,
aton,
aton,
aton,
aton,
aton,
aton,
aton,
aton,
aton,
aton,
aton,
aton,
aton,
aton,
aton,
aton,
aton,
aton,
aton,
aton,
aton,
aton,
aton,
aton,
aton,
aton,
aton,
aton,
aton,
aton,
aton,
aton,
aton,
aton,
aton,
aton,
aton,
aton,
aton,
aton,
aton,
aton,
aton,
aton,
aton,
aton,
aton,
aton,
aton,
aton,
aton,
aton,
aton,
aton,
aton,
aton,
aton,
aton,
aton,
aton,
aton,
aton,
aton,
aton,
aton,
aton,
aton,
aton,
aton,
aton,
aton,
aton,
aton,
aton,
aton,
aton,
aton,
aton,
aton,
aton,
aton,
aton,
aton,
aton,
aton,
aton,
aton,
aton,
aton,
aton,
aton,
aton,
aton,
aton,
aton,
aton,
aton,
aton,
aton,
aton,
aton,
aton,
aton,
aton,
aton,
aton,
aton,
aton,
aton,
aton,
aton,
aton,
aton,
aton,
aton,
aton,
aton,
aton,
aton,
aton,
aton,
aton,
aton,
aton,
aton,
aton,
aton,
aton,
aton,
aton,
aton,
aton,
aton,
aton,
aton,
aton,
aton,
aton,
aton,
aton,
aton,
aton,
aton,
aton,
aton,
aton,
aton,
aton,
aton,
aton,
aton,
aton,
aton,
aton,
aton,
aton,
aton,
aton,
aton,
aton,
aton,
aton,
aton,
aton,
aton,
aton,
aton,
aton,
aton,
aton,
aton,
aton,
aton,
aton,
aton,
aton,
aton,
aton,
aton,
aton,
aton,
aton,
aton,
aton,
aton,
aton,
aton,
aton,
aton,
aton,
aton,
aton,
aton,
aton,
aton,
aton,
aton,
aton,
aton,
aton,
aton,
aton,
aton,
aton,
aton,
aton,
aton,
aton,
aton,
aton,
aton,
aton,
aton,
aton,
aton,
aton,
aton,
aton,
aton,
aton,
aton,
aton,
aton,
aton,
aton,
aton,
aton,
aton,
aton,
aton,
aton,
aton,
aton,
aton,
aton,
aton,
aton,
aton,
aton,
aton,
aton,
aton,
aton,
aton,
aton,
aton,
aton, | matil 28. Sales 29. Marki 30. Other D. Do you rebuild rebuild system 31. 6 mor 32. 1 yea 34. 5 yea 34. 5 yea 36. Ampli 36. Ampli 38. CATM 38. CATM 39. Cable 40. Comy 41. Comy 42. Cont 43. Contul 44. Fiber 45. Desc 46. Fiber 51. Mkre 52. Micro 53. Other | on • F
sting
(please specify
plan to
/up grade y
in:
r
r
r
s
next 12 mm
able equip
plan to but
fers
inas
/ PF Distribution
bution Electroni
/ Passive Equipment
ectors
erters
optic Cable
-Optic Software
S Transmission
wave Equipment
cdive Software
S contry Equip | ree
//
/our
ponths,
prent
y?
n/
cs
ment
Equip.
t
I
Equip.
 | 91. \$\$00,001 to
92. over \$1,000,
92. over \$1,000,
Subscri
F. What is you
cable equi
expenditur
65. up to \$\$0,001 to
66. \$\$0,001 to
67. \$100,001 to
68. \$250,001 to
69. \$500,001 to
69. \$500,001 to
70. over \$1,000,
G. In the next
what cable
surement edup
expenditur;
71. CATV RF 10.
H. What is you
cable test i
rment equip
expenditur;
78. up to \$\$0,001 to
80. \$100,001 to
80. \$100,001 to
81. \$250,001 to
80. \$100,001 to
81. \$250,001 to
82. \$00,001 to
83. over \$1,000
I. In the next
what cable
you plan to
84. Consulting/E | st.000,000
ption
ption
ption
ption
ption
ption
ption
ption
ption
ption
ption
ption
ption
ption
ption
ption
ption
ption
ption
ption
ption
ption
ption
ption
ption
ption
ption
ption
ption
ption
ption
ption
ption
ption
ption
ption
ption
ption
ption
ption
ption
ption
ption
ption
ption
ption
ption
ption
ption
ption
ption
ption
ption
ption
ption
ption
ption
ption
ption
ption
ption
ption
ption
ption
ption
ption
ption
ption
ption
ption
ption
ption
ption
ption
ption
ption
ption
ption
ption
ption
ption
ption
ption
ption
ption
ption
ption
ption
ption
ption
ption
ption
ption
ption
ption
ption
ption
ption
ption
ption
ption
ption
ption
ption
ption
ption
ption
ption
ption
ption
ption
ption
ption
ption
ption
ption
ption
ption
ption
ption
ption
ption
ption
ption
ption
ption
ption
ption
ption
ption
ption
ption
ption
ption
ption
ption
ption
ption
ption
ption
ption
ption
ption
ption
ption
ption
ption
ption
ption
ption
ption
ption
ption
ption
ption
ption
ption
ption
ption
ption
ption
ption
ption
ption
ption
ption
ption
ption
ption
ption
ption
ption
ption
ption
ption
ption
ption
ption
ption
ption
ption
ption
ption
ption
ption
ption
ption
ption
ption
ption
ption
ption
ption
ption
ption
ption
ption
ption
ption
ption
ption
ption
ption
ption
ption
ption
ption
ption
ption
ption
ption
ption
ption
ption
ption
ption
ption
ption
ption
ption
ption
ption
ption
ption
ption
ption
ption
ption
ption
ption
ption
ption
ption
ption
ption
ption
ption
ption
ption
ption
ption
ption
ption
ption
ption
ption
ption
ption
ption
ption
ption
ption
ption
ption
ption
ption
ption
ption
ption
ption
ption
ption
ption
ption
ption
ption
ption
ption
ption
ption
ption
ption
ption
ption
ption
ption
ption
ption
ption
ption
ption
ption
ption
ption
ption
ption
ption
ption
ption
ption
ptio |
| | 50
51
52
52
52
52
52
52
52
52
52
52
52
52
52 | 76
77
78
IMU
GH2
GH2
rmati
your
to receiv
to receiv
to receiv
53
64
55
56
57
58
59
60
61
62
63
64
65
55
58
59
60
61
62
63
64
65
55 | 103 129 104 130 INICA 100 INIT 110 INIT 111 INIT 111 INIT 111 INIT 111 INIT 111 INIT 111 INIT 1110 INIT

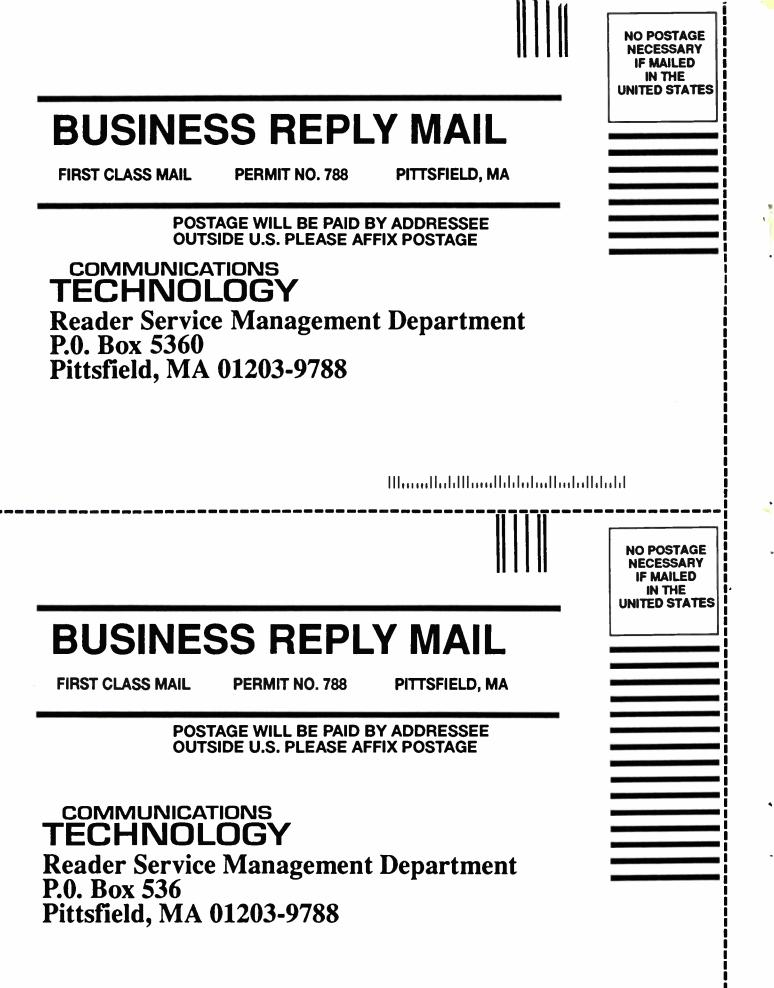
 | 155
156
IIIO
IIIO
III
III
132
133
134
136
136
136
137
138
139
140
141
142
143
 | 181
182
NS
G
we Cor
Stat
Fax
55
160
161
162
163
164
165
166
166
167
186
167
186 | 207
208
F
F
T be
nmunic
e
S. Postal
Be In
183
184
185
186
187
188
189
190
191
192
193
194
195 | 233
234
Ret
Mail
to 4
con
ations
ations
Service
Service
Con
Con
Con
Con
Con
Con
Con
Con
Con
Con
Con
Con
Con
Con
Con
Con
Con
Con
Con
Con
Con
Con
Con
Con
Con
Con
Con
Con
Con
Con
Con
Con
Con
Con
Con
Con
Con
Con
Con
Con
Con
Con
Con
Con
Con
Con
Con
Con
Con
Con
Con
Con
Con
Con
Con
Con
Con
Con
Con
Con
Con
Con
Con
Con
Con
Con
Con
Con
Con
Con
Con
Con
Con
Con
Con
Con
Con
Con
Con
Con
Con
Con
Con
Con
Con
Con
Con
Con
Con
Con
Con
Con
Con
Con
Con
Con
Con
Con
Con
Con
Con
Con
Con
Con
Con
Con
Con
Con
Con
Con
Con
Con
Con
Con
Con
Con
Con
Con
Con
Con
Con
Con
Con
Con
Con
Con
Con
Con
Con
Con
Con
Con
Con
Con
Con
Con
Con
Con
Con
Con
Con
Con
Con
Con
Con
Con
Con
Con
Con
Con
Con
Con
Con
Con
Con
Con
Con
Con
Con
Con
Con
Con
Con
Con
Con
Con
Con
Con
Con
Con
Con
Con
Con
Con
Con
Con
Con
Con
Con
Con
Con
Con
Con
Con
Con
Con
Con
Con
Con
Con
Con
Con
Con
Con
Con
Con
Con
Con
Con
Con
Con
Con
Con
Con
Con
Con
Con
Con
Con
Con
Con
Con
Con
Con
Con
Con
Con
Con
Con
Con
Con
Con
Con
Con
Con
Con
Con
Con
Con
Con
Con
Con
Con
Con
Con
Con
Con
Con
Con
Con
Con
Con
Con
Con
Con
Con
Con
Con
Con
Con
Con
Con
Con
Con
Con
Con
Con
Con
Con
Con
Con
Con
Con
Con
Con
Con
Con
Con
Con
Con
Con
Con
Con
Con
Con
Con
Con
Con
Con
Con
Con
Con | 259
260
Or F
13-6
nple1
Techno
Zip
Date
236
236
237
238
239
240
241
242
243
244
243
244
243
244
243
244
243
244
243
244
243
244
243
244
243
244
243
244
243
244
243
246
247 | 285
286
thi
ax t
i37-4
ied t
ied t
ied t
i
261
262
266
267
266
267
266
267
266
267
270
271
272
273 | 310
311
312
S Ci
oday
343
o
No
□ No
□ No
287
288
290
291
292
293
294
295
296
297
298
299
300
 | 25.
26.
27.
27.
27.
27.
27.
27.
27.
27 | Edgineer Technician Installer Installer | Infor
ber of
ety of
aty of
aty of
aty of
aty of
aty of
atty of | matil 28. Sales 29. Markid 30. Other D. Do you rebuild rebuild System 31. 6 mor 32. 1 yea 33. 2 yea 34. 5 yea 35. Ampli 36. Anter 37. Cable 38. CATM 39. Cable 40. Comp 42. Com 43. Comy 44. Com 45. Desc 46. Fiber 47. Fiber 51. Mkire 52. Wirre 53. Other 54. Reco | on • F
sting
(please specify
plan to
/up grade y
ins
r
s
next 12 ma
able equip
plan to but
fers
mass
/ RF Distribution
viction Electroni
/ Passive Equipment
extors
order Software
enter Software
enter Software
ing Cable
- Optic Electroni
enter Software
enters
optic Cable
- Optic Software
software Equipment
extive Software
S Security Equip
ivers and Modul
next | ree
//
/our
ponths,
prent
y?
n/
cs
ment
Equip.
t
I
Equip.
 | 91 | st.000,000
ption
ption
ption
ption
ption
ption
ption
ption
ption
ption
ption
ption
ption
ption
ption
ption
ption
ption
ption
ption
ption
ption
ption
ption
ption
ption
ption
ption
ption
ption
ption
ption
ption
ption
ption
ption
ption
ption
ption
ption
ption
ption
ption
ption
ption
ption
ption
ption
ption
ption
ption
ption
ption
ption
ption
ption
ption
ption
ption
ption
ption
ption
ption
ption
ption
ption
ption
ption
ption
ption
ption
ption
ption
ption
ption
ption
ption
ption
ption
ption
ption
ption
ption
ption
ption
ption
ption
ption
ption
ption
ption
ption
ption
ption
ption
ption
ption
ption
ption
ption
ption
ption
ption
ption
ption
ption
ption
ption
ption
ption
ption
ption
ption
ption
ption
ption
ption
ption
ption
ption
ption
ption
ption
ption
ption
ption
ption
ption
ption
ption
ption
ption
ption
ption
ption
ption
ption
ption
ption
ption
ption
ption
ption
ption
ption
ption
ption
ption
ption
ption
ption
ption
ption
ption
ption
ption
ption
ption
ption
ption
ption
ption
ption
ption
ption
ption
ption
ption
ption
ption
ption
ption
ption
ption
ption
ption
ption
ption
ption
ption
ption
ption
ption
ption
ption
ption
ption
ption
ption
ption
ption
ption
ption
ption
ption
ption
ption
ption
ption
ption
ption
ption
ption
ption
ption
ption
ption
ption
ption
ption
ption
ption
ption
ption
ption
ption
ption
ption
ption
ption
ption
ption
ption
ption
ption
ption
ption
ption
ption
ption
ption
ption
ption
ption
ption
ption
ption
ption
ption
ption
ption
ption
ption
ption
ption
ption
ption
ption
ption
ption
ption
ption
ption
ption
ption
ption
ption
ption
ption
ption
ption
ption
ption
ption
ption
ption
ption
ption
ption
ption
ption
ption
ption
ption
ption
ption
ption
ption
ption
ption
ption
ption
ption
ption
ption
ption
ption
ption
ption
ption
ptio |
| Control Contro | 50
51
52
1993
nfor
85
27
28
29
30
31
32
23
33
34
35
33
33
34
41
42 | 76
77
78
IMU
GH2
rmati
your
to receiv
to receiv
to receiv
55
56
55
64
55
56
61
62
63
64
55
56
66
67
68 | 103 129 104 130 INICA 100 INIT 100 INIT 111 INIT 111 INIT 111 INIT 111 INIT 111 INIT 111 INIT 1110 INIT

 | 155
156
Ight
ight
it .
to recei
date required
fg
131
132
133
134
136
137
138
139
141
141
142
143
144
144
1445 | 181
182
NSS
we Con
state
ive Con
State
Fax
157
159
160
161
162
164
165
166
167
166
167
1860
170
171 | 207
208
F
F
E
E
E
E
E
E
E
E
E
E
E
E
E
E
E
E
E | 233
234
Ret
Mail
to 4
con
ations
<i>service</i>
)
forr
209
210
211
212
216
216
216
217
218
216
216
217
212
214
216
217
218
214
216
217
218
214
216
217
218
214
216
216
216
216
216
216
216
216
216
216 | 259
260
Or F
13-6
or F
13-6
or F
213-6
or F
213-6
or F
213-6
or F
23-6
237
238
239
240
241
242
243
244
245
245
246
247
248
249
250 | 285
286
thi
ax t(
337-4
ted t
ted t
ted t
ted t
261
263
264
265
266
267
263
264
265
266
267
270
271
275
276 | 310
311
312
S C:
oday
343
o
No
□ No
□ No
□ No
□ No
□ No
□ 287
289
290
291
292
293
294
295
296
296
296
297
298
300
301
302 | 25.
26.
27.
27.
27.
27.
27.
27.
27.
27
 | Edgineer Technician Installer Technician Installer Installer Installer Or Free you a memile SCTE (Socid Societ | Infor
ber of
ety of
aty of
a
firm's
ss
borly 1):
berations
able TV
ore Cable
tor
v Operator
phone
roadcaster
phone
or Distrib.
y
ation,
city)
best
job | matie 28. Sales 29. Marki 30. Other D. Do you rebuild rebuild system 31. 6 mor 32. 1 yea 33. 2 yea 34. 5 yea 35. Ampli 36. Anter 37. Cath 38. CAT 40. Comy 41. Comy 42. Cont 43. Coty 44. Fiber 45. Desc 46. Fiber 47. Fiber 51. MMD 52. Mort 53. Other 54. Reco- 55. Rem 54. Reco- 55. Safet | on • F
sting
(please specify
plan to
Vup grade y
in:
r
r
r
r
r
r
r
r
r
r
r
r
r
 | ree
//
/our
onths,
prent
y?
//
cs
ment
t
cs
t
Equip.
t
Equip.
t
Equip. | 91. \$\$00,001 to
92. over \$1,000,
92. over \$1,000,
Subscri
F. What is you
cable equip
expenditur
65. up to \$50,001 to
66. \$\$00,001 to
67. \$100,001 to
68. \$\$500,001 to
70. over \$1,000,
G. In the next
what cable
surement e
do you plar
71. Fiber Opics
73. Service Move
74. Signal Level
5. Spectum Al
76. Sweep Test
77. CATV RF To
1. What is you
cable test i
ment equip
expenditur
78. up to \$50,001 to
80. \$100,001 to
83. over \$1,000
1. In the next
what cable
you plan to
84. Consulting/E | st.000,000
ption
ption
ption
ption
ption
ption
ption
ption
ption
ption
ption
ption
ption
ption
ption
ption
ption
ption
ption
ption
ption
ption
ption
ption
ption
ption
ption
ption
ption
ption
ption
ption
ption
ption
ption
ption
ption
ption
ption
ption
ption
ption
ption
ption
ption
ption
ption
ption
ption
ption
ption
ption
ption
ption
ption
ption
ption
ption
ption
ption
ption
ption
ption
ption
ption
ption
ption
ption
ption
ption
ption
ption
ption
ption
ption
ption
ption
ption
ption
ption
ption
ption
ption
ption
ption
ption
ption
ption
ption
ption
ption
ption
ption
ption
ption
ption
ption
ption
ption
ption
ption
ption
ption
ption
ption
ption
ption
ption
ption
ption
ption
ption
ption
ption
ption
ption
ption
ption
ption
ption
ption
ption
ption
ption
ption
ption
ption
ption
ption
ption
ption
ption
ption
ption
ption
ption
ption
ption
ption
ption
ption
ption
ption
ption
ption
ption
ption
ption
ption
ption
ption
ption
ption
ption
ption
ption
ption
ption
ption
ption
ption
ption
ption
ption
ption
ption
ption
ption
ption
ption
ption
ption
ption
ption
ption
ption
ption
ption
ption
ption
ption
ption
ption
ption
ption
ption
ption
ption
ption
ption
ption
ption
ption
ption
ption
ption
ption
ption
ption
ption
ption
ption
ption
ption
ption
ption
ption
ption
ption
ption
ption
ption
ption
ption
ption
ption
ption
ption
ption
ption
ption
ption
ption
ption
ption
ption
ption
ption
ption
ption
ption
ption
ption
ption
ption
ption
ption
ption
ption
ption
ption
ption
ption
ption
ption
ption
ption
ption
ption
ption
ption
ption
ption
ption
ption
ption
ption
ption
ption
ption
ption
ption
ption
ption
ption
ption
ption
ption
ption
ption
ption
ption
ption
ption
ption
ption
ption
ption
ption
ption
ption
ption
ption
ption
ption
ption
ption
ption
ption
ption
ptio |
| 49
50
51
52
52
52
52
52
52
52
52
52
52
52
52
52 | | 76
77
78
IMU
GH2
rmati
your
to receiv
to receiv
53
64
55
56
55
56
57
58
59
60
61
62
63
64
65
66
67 | 103 129 104 130 INICA 100 INICA 110 INICA 110 INICA 110 INICA 110 INICA 111 INICA

 | 155
156

 | 181
182
NS
G
we Cor
Stat
Fax
157
159
160
161
162
163
165
166
165
166
167
170
171
171
173
173 | 207
208
F
F
F
E
E
E
E
E
E
E
E
E
E
E
E
E
E
E
E | 233
234
Ret
Mail
to 4
con
ations
ations
Service
Service
Con
Con
Con
Con
Con
Con
Con
Con
Con
Con
Con
Con
Con
Con
Con
Con
Con
Con
Con
Con
Con
Con
Con
Con
Con
Con
Con
Con
Con
Con
Con
Con
Con
Con
Con
Con
Con
Con
Con
Con
Con
Con
Con
Con
Con
Con
Con
Con
Con
Con
Con
Con
Con
Con
Con
Con
Con
Con
Con
Con
Con
Con
Con
Con
Con
Con
Con
Con
Con
Con
Con
Con
Con
Con
Con
Con
Con
Con
Con
Con
Con
Con
Con
Con
Con
Con
Con
Con
Con
Con
Con
Con
Con
Con
Con
Con
Con
Con
Con
Con
Con
Con
Con
Con
Con
Con
Con
Con
Con
Con
Con
Con
Con
Con
Con
Con
Con
Con
Con
Con
Con
Con
Con
Con
Con
Con
Con
Con
Con
Con
Con
Con
Con
Con
Con
Con
Con
Con
Con
Con
Con
Con
Con
Con
Con
Con
Con
Con
Con
Con
Con
Con
Con
Con
Con
Con
Con
Con
Con
Con
Con
Con
Con
Con
Con
Con
Con
Con
Con
Con
Con
Con
Con
Con
Con
Con
Con
Con
Con
Con
Con
Con
Con
Con
Con
Con
Con
Con
Con
Con
Con
Con
Con
Con
Con
Con
Con
Con
Con
Con
Con
Con
Con
Con
Con
Con
Con
Con
Con
Con
Con
Con
Con
Con
Con
Con
Con
Con
Con
Con
Con
Con
Con
Con
Con
Con
Con
Con
Con
Con
Con
Con
Con
Con
Con
Con
Con
Con
Con
Con
Con
Con
Con
Con
Con
Con
Con
Con
Con
Con
Con
Con
Con
Con
Con
Con
Con
Con
Con
Con
Con
Con
Con
Con
Con
Con
Con
Con
Con
Con
Con
Con
Con
Con
Con
Con
Con
Con
Con
Con
Con
Con | 259
260
or F
13-6
nplet
Techno
Zip
Date
236
236
237
238
239
240
241
245
240
241
245
246
245
246
245
248
249
251
252
253 | 285
286
thi
ax tr
37-4
cont
cont
261
263
264
266
267
266
267
268
268
269
270
271
272
273
273
274
277
277
277
277
277
277
277
277
277 | 310
311
312
S C:
oday
343
o
No
□ No
□ No
287
289
290
291
292
293
294
295
296
296
297
298
299
291
292
293
294
295
296
295
296
297
298
299
300
301
302
303
304
305
 | 25.
26.
27.
27.
27.
27.
27.
27.
27.
27 | Edgineer Technician Installer Installer | Infor
ber of
ety of
aty of
a
firm's
ss
only 1):
perations
able TV
ore Cable
for
v Operator
phone
to
v Operator
to
v Operator
phone
to
v Operator
to
v Operator
to
to
v Oper | Bales 28. Sales 29. Marki 30. Other D. Do you rebuild rebuild system 31. 6 mor 32. 1 yea 33. 2 yea what c do you what c do you 36. Antier 37. CATV 38. CATV 39. Com 40. Com 41. Com 42. Com 43. Com 44. Conture 45. Desc 46. Fiber 47. Fiber 51. MMD 52. Merce 53. Other 54. Rece 55. Rem 58. Split 59. Suites | on • F
sting
(please specify
plan to
Vup grade y
in:
r
r
r
r
r
r
r
r
r
r
r
r
r | <pre>precevent
//
/our
ponths,
prent
y?
//
cs
ment
f
cs
f
f
cs
f
f
cs
f
f
cs
f
f
cs
f
f
f
cs
f
f
f
cs
f
f
f
f</pre>
 | 91 | st.000,000
ption
ption
ption
ption
ption
ption
ption
ption
ption
ption
ption
ption
ption
ption
ption
ption
ption
ption
ption
ption
ption
ption
ption
ption
ption
ption
ption
ption
ption
ption
ption
ption
ption
ption
ption
ption
ption
ption
ption
ption
ption
ption
ption
ption
ption
ption
ption
ption
ption
ption
ption
ption
ption
ption
ption
ption
ption
ption
ption
ption
ption
ption
ption
ption
ption
ption
ption
ption
ption
ption
ption
ption
ption
ption
ption
ption
ption
ption
ption
ption
ption
ption
ption
ption
ption
ption
ption
ption
ption
ption
ption
ption
ption
ption
ption
ption
ption
ption
ption
ption
ption
ption
ption
ption
ption
ption
ption
ption
ption
ption
ption
ption
ption
ption
ption
ption
ption
ption
ption
ption
ption
ption
ption
ption
ption
ption
ption
ption
ption
ption
ption
ption
ption
ption
ption
ption
ption
ption
ption
ption
ption
ption
ption
ption
ption
ption
ption
ption
ption
ption
ption
ption
ption
ption
ption
ption
ption
ption
ption
ption
ption
ption
ption
ption
ption
ption
ption
ption
ption
ption
ption
ption
ption
ption
ption
ption
ption
ption
ption
ption
ption
ption
ption
ption
ption
ption
ption
ption
ption
ption
ption
ption
ption
ption
ption
ption
ption
ption
ption
ption
ption
ption
ption
ption
ption
ption
ption
ption
ption
ption
ption
ption
ption
ption
ption
ption
ption
ption
ption
ption
ption
ption
ption
ption
ption
ption
ption
ption
ption
ption
ption
ption
ption
ption
ption
ption
ption
ption
ption
ption
ption
ption
ption
ption
ption
ption
ption
ption
ption
ption
ption
ption
ption
ption
ption
ption
ption
ption
ption
ption
ption
ption
ption
ption
ption
ption
ption
ption
ption
ption
ption
ption
ption
ption
ption
ption
ption
ption
ption
ption
ption
ption
ption
ption
ption
ption
ption
ption
ption
ption
ptio |
| 49
50
51
52
CONCEC
CONCEC
Solution
Solution
Solution
Solution
Solution
Solution
Solution
Solution
Solution
Solution
Solution
Solution
Solution
Solution
Solution
Solution
Solution
Solution
Solution
Solution
Solution
Solution
Solution
Solution
Solution
Solution
Solution
Solution
Solution
Solution
Solution
Solution
Solution
Solution
Solution
Solution
Solution
Solution
Solution
Solution
Solution
Solution
Solution
Solution
Solution
Solution
Solution
Solution
Solution
Solution
Solution
Solution
Solution
Solution
Solution
Solution
Solution
Solution
Solution
Solution
Solution
Solution
Solution
Solution
Solution
Solution
Solution
Solution
Solution
Solution
Solution
Solution
Solution
Solution
Solution
Solution
Solution
Solution
Solution
Solution
Solution
Solution
Solution
Solution
Solution
Solution
Solution
Solution
Solution
Solution
Solution
Solution
Solution
Solution
Solution
Solution
Solution
Solution
Solution
Solution
Solution
Solution
Solution
Solution
Solution
Solution
Solution
Solution
Solution
Solution
Solution
Solution
Solution
Solution
Solution
Solution
Solution
Solution
Solution
Solution
Solution
Solution
Solution
Solution
Solution
Solution
Solution
Solution
Solution
Solution
Solution
Solution
Solution
Solution
Solution
Solution
Solution
Solution
Solution
Solution
Solution
Solution
Solution
Solution
Solution
Solution
Solution
Solution
Solution
Solution
Solution
Solution
Solution
Solution
Solution
Solution
Solution
Solution
Solution
Solution
Solution
Solution
Solution
Solution
Solution
Solution
Solution
Solution
Solution
Solution
Solution
Solution
Solution
Solution
Solution
Solution
Solution
Solution
Solution
Solution
Solution
Solution
Solution
Solution
Solution
Solution
Solution
Solution
Solution
Solution
Solution
Solution
Solution
Solution
Solution
Solution
Solution
Solution
Solution
Solution
Solution
Solution
Solution
Solution
Solution
Solution
Solution
Solution
Solution
Solution
Solution
Solution
Solution
Solution
Solution
Solution
Solution
Solution
Solution
Solution
Solution
Solution
Solution
Solution
Solu | | 76
77
78
GH2
GH2
mati
your
to receiv
to receiv
to receiv
53
64
55
56
60
61
62
63
64
65
66
67
68
69
70
71
72
73 | 103 129 104 130 INICA 100 Init 100 <td>155
156
IIIO
Ight
ight
it.
to recei
date requi
date requi
131
132
133
134
135
136
137
138
139
140
141
143
144
145
146
147
148
149
150</td> <td>181
182
MUS
MUS
MUS
I
I
I
I
I
I
I
I</td> <td>207
208
F
t be
mmunicc
t be
mmunicc
e
S. Postal
183
184
185
186
187
188
189
190
191
192
193
194
195
196
197
197
198
199
197
198
199
200
201
202
203</td> <td>233
234
Ret
Mail
to
4
con
con
con
con
con
con
con
con
con
con
con
con
con
con
con
con
con
con
con
con
con
con
con
con
con
con
con
con
con
con
con
con
con
con
con
con
con
con
con
con
con
con
con
con
con
con
con
con
con
con
con
con
con
con
con
con
con
con
con
con
con
con
con
con
con
con
con
con
con
con
con
con
con
con
con
con
con
con
con
con
con
con
con
con
con
con
con
con
con
con
con
con
con
con
con
con
con
con
con
con
con
con
con
con
con
con
con
con
con
con
con
con
con
con
con
con
con
con
con
con
con
con
con
con
con
con
con
con
con
con
con
con
con
con
con
con
con
con
con
con
con
con
con
con
con
con
con
con
con
con
con
con
con
con
con
con
con
con
con
con
con
con
con
con
con
con
con
con
con
con
con
con
con
con
con
con
con
con
con
con
con
con
con
con
con
con
con
con
con
con
con
con
con
con
con
con
con
con
con
con
con
con
con
con
con
con
con
con
con
con
con
con
con
con
con
con
con
con
con
con
con
con
con
con
con
con
con
con
con
con
con
con
con
con
con
con
con
con
con
con
con
con
con
con
con
con
con
con
con
con
con
con
con
con
con
con
con
con
con
con
con
con
con
con
con
con
con
con
con
con
con
con
con
con
con
con
con
con
con
con
con
con
con
con
con
con
con
co</td> <td>259
260
UITN
or F
13-6
nplet
Techno
Zip
Date
236
237
238
239
240
241
242
243
244
245
246
237
238
239
241
242
243
244
245
246
247
248
247
248
247
255</td> <td>285
286
thi
ax t
ax t
ax t
a
ax t
a
a
ax t
a
a
a
a
a
a
a
a
a
a
a
a
a
a
a
a
a
a
a</td> <td>310
311
312
S C:
oday
343
o
No
□ No
□ No
□</td> <td>25.
26.
27.
27.
27.
27.
27.
27.
27.
27</td> <td>Engineer Technician Installer Technician Installer Installer Or Free you a memile SCTE (Socid Socie (Socie Socie (Socie (Socie Socie (Socie (Socie Socie (Socie (Socie</td> <td>Infor
ber of 2
ety of 2
in 3
he est 3
ss 3
below 1
berations
able TV 1
ore Cable
for 0
core Cable
for 1
Network 2
perations
able TV 1
n Network 2
perator 2
v Operator 2
phone 7
roadcaster 4
ent 4
he est 3
ss 3
ore Cable 4
for 0
n, Broker, 4
Agency 7
or Distrib. 4
y adon, 4
distributed able 4
for 1
he est 3
ss 3
ore Cable 4
for 0
so 2
ss 3
for 0
ss 4
for 0
for 0
ss 4
for 0
for 0
for 0
ss 5
for 0
for 0
f</td> <td>matil 28. Saless 29. Marka 20. Other rebuild System 31. 6 mor 32. 1 yea 33. 2 yea 34. 5 yea 35. Ampli 36. Anthe 37. Distin 38. Cathr 39. Cable 41. Com 42. Connu 43. Const 44. Contu 45. Head 46. Fiber 51. Midre 52. Micro 53. Other 54. Reco 55. Rem 56. Safet 58. Splitt 59. Secu 60. Telep</td> <td>on • F
sting
(please specify
plan to
//up grade y
in:
ths
r
rs
mext 12 me
able equip
plan to but
fers
mas
next 12 me
able equip
plan to but
fers
mas
plan to but
fers
mas
plan to but
fers
mas
rs
state equip
plan to but
fers
mas
rs
rs
rs
state equip
plan to but
fers
mas
rs
rs
rs
rs
rs
rs
rs
rs
rs
r</td> <td>ponths,
preed
your
ponths,
prment
y?
cs
ment
ft
cs
t
cs
t
cs
t
cs
t
cs
t
cs
t
cs
t
t
cs
t
t
cs
t
t
cs
t
t
cs
t
t
cs
t
t
cs
t
t
cs
t
t
cs
t
t
cs
t
t
cs
t
t
cs
t
t
cs
t
t
cs
t
t
cs
t
cs
t
cs
t
cs
t
cs
t
cs
t
cs
t
cs
t
cs
t
cs
t
cs
t
cs
t
cs
t
cs
t
cs
t
cs
t
cs
t
cs
t
cs
t
cs
t
cs
t
cs
t
cs
t
cs
t
cs
t
cs
t
cs
t
cs
t
cs
t
cs
t
cs
t
cs
t
cs
t
cs
t
cs
t
cs
t
cs
t
cs
t
cs
t
cs
t
cs
t
cs
t
cs
t
cs
t
cs
t
cs
t
cs
t
cs
t
cs
t
cs
t
cs
t
cs
t
cs
t
cs
t
cs
t
cs
t
cs
t
cs
t
cs
t
cs
t
cs
t
cs
t
cs
t
cs
t
cs
t
cs
t
cs
t
cs
t
cs
t
cs
t
cs
t
cs
t
cs
t
cs
t
cs
t
cs
t
cs
t
cs
t
cs
t
cs
t
cs
t
cs
t
cs
t
cs
t
cs
t
cs
t
cs
t
cs
t
cs
t
cs
t
cs
t
cs
t
cs
t
cs
t
cs
t
cs
t
cs
t
cs
t
cs
t
cs
t
cs
t
cs
t
cs
t
cs
t
cs
t
cs
t
cs
t
cs
t
cs
t
cs
t
cs
t
cs
t
cs
t
cs
t
cs
t
cs
t
cs
t
cs
t
cs
t
cs
t
cs
t
cs
t
cs
t
cs
t
cs
t
cs
t
cs
t
cs
cs
t
cs
t
cs
t
cs
cs
t
cs
t
cs
t
cs
cs
t
cs
cs
cs
cs
cs
t
cs
cs
cs
cs
cs
cs
cs
cs
cs
cs
cs
cs
cs</td> <td>91. SS00,001 to
92. over \$1,000,
92. over \$1,000,
92. over \$1,000,
92. over \$1,000,
92. over \$1,000,
93. over \$1,000,
94. SS00,001 to
95. SS00,001 to</td> <td>st.000,000
ption
ption
ption
ption
ption
ption
ption
ption
ption
ption
ption
ption
ption
ption
ption
ption
ption
ption
ption
ption
ption
ption
ption
ption
ption
ption
ption
ption
ption
ption
ption
ption
ption
ption
ption
ption
ption
ption
ption
ption
ption
ption
ption
ption
ption
ption
ption
ption
ption
ption
ption
ption
ption
ption
ption
ption
ption
ption
ption
ption
ption
ption
ption
ption
ption
ption
ption
ption
ption
ption
ption
ption
ption
ption
ption
ption
ption
ption
ption
ption
ption
ption
ption
ption
ption
ption
ption
ption
ption
ption
ption
ption
ption
ption
ption
ption
ption
ption
ption
ption
ption
ption
ption
ption
ption
ption
ption
ption
ption
ption
ption
ption
ption
ption
ption
ption
ption
ption
ption
ption
ption
ption
ption
ption
ption
ption
ption
ption
ption
ption
ption
ption
ption
ption
ption
ption
ption
ption
ption
ption
ption
ption
ption
ption
ption
ption
ption
ption
ption
ption
ption
ption
ption
ption
ption
ption
ption
ption
ption
ption
ption
ption
ption
ption
ption
ption
ption
ption
ption
ption
ption
ption
ption
ption
ption
ption
ption
ption
ption
ption
ption
ption
ption
ption
ption
ption
ption
ption
ption
ption
ption
ption
ption
ption
ption
ption
ption
ption
ption
ption
ption
ption
ption
ption
ption
ption
ption
ption
ption
ption
ption
ption
ption
ption
ption
ption
ption
ption
ption
ption
ption
ption
ption
ption
ption
ption
ption
ption
ption
ption
ption
ption
ption
ption
ption
ption
ption
ption
ption
ption
ption
ption
ption
ption
ption
ption
ption
ption
ption
ption
ption
ption
ption
ption
ption
ption
ption
ption
ption
ption
ption
ption
ption
ption
ption
ption
ption
ption
ption
ption
ption
ption
ption
ption
ption
ption
ption
ption
ption
ption
ption
ption
ption
ption
ption
ption
ption
ption
ption
ption
ptio</td> | 155
156
IIIO
Ight
ight
it .
to recei
date requi
date requi
131
132
133
134
135
136
137
138
139
140
141
143
144
145
146
147
148
149
150 | 181
182
MUS
MUS
MUS
I
I
I
I
I
I
I
I | 207
208
F
t be
mmunicc
t be
mmunicc
e
S . Postal
183
184
185
186
187
188
189
190
191
192
193
194
195
196
197
197
198
199
197
198
199
200
201
202
203 | 233
234
Ret
Mail
to
4
con
con
con
con
con
con
con
con
con
con
con
con
con
con
con
con
con
con
con
con
con
con
con
con
con
con
con
con
con
con
con
con
con
con
con
con
con
con
con
con
con
con
con
con
con
con
con
con
con
con
con
con
con
con
con
con
con
con
con
con
con
con
con
con
con
con
con
con
con
con
con
con
con
con
con
con
con
con
con
con
con
con
con
con
con
con
con
con
con
con
con
con
con
con
con
con
con
con
con
con
con
con
con
con
con
con
con
con
con
con
con
con
con
con
con
con
con
con
con
con
con
con
con
con
con
con
con
con
con
con
con
con
con
con
con
con
con
con
con
con
con
con
con
con
con
con
con
con
con
con
con
con
con
con
con
con
con
con
con
con
con
con
con
con
con
con
con
con
con
con
con
con
con
con
con
con
con
con
con
con
con
con
con
con
con
con
con
con
con
con
con
con
con
con
con
con
con
con
con
con
con
con
con
con
con
con
con
con
con
con
con
con
con
con
con
con
con
con
con
con
con
con
con
con
con
con
con
con
con
con
con
con
con
con
con
con
con
con
con
con
con
con
con
con
con
con
con
con
con
con
con
con
con
con
con
con
con
con
con
con
con
con
con
con
con
con
con
con
con
con
con
con
con
con
con
con
con
con
con
con
con
con
con
con
con
con
con
co | 259
260
UITN
or F
13-6
nplet
Techno
Zip
Date
236
237
238
239
240
241
242
243
244
245
246
237
238
239
241
242
243
244
245
246
247
248
247
248
247
255 | 285
286
thi
ax t
ax t
ax t
a
ax t
a
a
ax t
a
a
a
a
a
a
a
a
a
a
a
a
a
a
a
a
a
a
a | 310
311
312
S C:
oday
343
o
No
□ No
□ | 25.
26.
27.
27.
27.
27.
27.
27.
27.
27 | Engineer Technician Installer Technician Installer Installer Or Free you a memile SCTE (Socid Socie (Socie Socie (Socie (Socie Socie (Socie (Socie Socie (Socie | Infor
ber of 2
ety of 2
in 3
he est 3
ss 3
below 1
berations
able TV 1
ore Cable
for 0
core Cable
for 1
Network 2
perations
able TV 1
n Network 2
perator 2
v Operator 2
phone 7
roadcaster 4
ent 4
he est 3
ss 3
ore Cable 4
for 0
n, Broker, 4
Agency 7
or Distrib. 4
y adon, 4
distributed able 4
for 1
he est 3
ss 3
ore Cable 4
for 0
so 2
ss 3
for 0
ss 4
for 0
for 0
ss 4
for 0
for 0
for 0
ss 5
for 0
for 0
f | matil 28. Saless 29. Marka 20. Other rebuild System 31. 6 mor 32. 1 yea 33. 2 yea 34. 5 yea 35. Ampli 36. Anthe 37. Distin 38. Cathr 39. Cable 41. Com 42. Connu 43. Const 44. Contu 45. Head 46. Fiber 51. Midre 52. Micro 53. Other 54. Reco 55. Rem 56. Safet 58. Splitt 59. Secu 60. Telep | on • F
sting
(please specify
plan to
//up grade y
in:
ths
r
rs
mext 12 me
able equip
plan to but
fers
mas
next 12 me
able equip
plan to but
fers
mas
plan to but
fers
mas
plan to but
fers
mas
rs
state equip
plan to but
fers
mas
rs
rs
rs
state equip
plan to but
fers
mas
rs
rs
rs
rs
rs
rs
rs
rs
rs
r | ponths,
preed
your
ponths,
prment
y?
cs
ment
ft
cs
t
cs
t
cs
t
cs
t
cs
t
cs
t
cs
t
t
cs
t
t
cs
t
t
cs
t
t
cs
t
t
cs
t
t
cs
t
t
cs
t
t
cs
t
t
cs
t
t
cs
t
t
cs
t
t
cs
t
t
cs
t
t
cs
t
cs
t
cs
t
cs
t
cs
t
cs
t
cs
t
cs
t
cs
t
cs
t
cs
t
cs
t
cs
t
cs
t
cs
t
cs
t
cs
t
cs
t
cs
t
cs
t
cs
t
cs
t
cs
t
cs
t
cs
t
cs
t
cs
t
cs
t
cs
t
cs
t
cs
t
cs
t
cs
t
cs
t
cs
t
cs
t
cs
t
cs
t
cs
t
cs
t
cs
t
cs
t
cs
t
cs
t
cs
t
cs
t
cs
t
cs
t
cs
t
cs
t
cs
t
cs
t
cs
t
cs
t
cs
t
cs
t
cs
t
cs
t
cs
t
cs
t
cs
t
cs
t
cs
t
cs
t
cs
t
cs
t
cs
t
cs
t
cs
t
cs
t
cs
t
cs
t
cs
t
cs
t
cs
t
cs
t
cs
t
cs
t
cs
t
cs
t
cs
t
cs
t
cs
t
cs
t
cs
t
cs
t
cs
t
cs
t
cs
t
cs
t
cs
t
cs
t
cs
t
cs
t
cs
t
cs
t
cs
t
cs
t
cs
t
cs
t
cs
t
cs
t
cs
t
cs
t
cs
t
cs
t
cs
t
cs
t
cs
t
cs
t
cs
t
cs
t
cs
t
cs
t
cs
t
cs
t
cs
t
cs
t
cs
t
cs
t
cs
t
cs
t
cs
t
cs
t
cs
t
cs
t
cs
t
cs
cs
t
cs
t
cs
t
cs
cs
t
cs
t
cs
t
cs
cs
t
cs
cs
cs
cs
cs
t
cs
cs
cs
cs
cs
cs
cs
cs
cs
cs
cs
cs
cs | 91. SS00,001 to
92. over \$1,000,
92. over \$1,000,
92. over \$1,000,
92. over \$1,000,
92. over \$1,000,
93. over \$1,000,
94. SS00,001 to
95. SS00,001 to | st.000,000
ption
ption
ption
ption
ption
ption
ption
ption
ption
ption
ption
ption
ption
ption
ption
ption
ption
ption
ption
ption
ption
ption
ption
ption
ption
ption
ption
ption
ption
ption
ption
ption
ption
ption
ption
ption
ption
ption
ption
ption
ption
ption
ption
ption
ption
ption
ption
ption
ption
ption
ption
ption
ption
ption
ption
ption
ption
ption
ption
ption
ption
ption
ption
ption
ption
ption
ption
ption
ption
ption
ption
ption
ption
ption
ption
ption
ption
ption
ption
ption
ption
ption
ption
ption
ption
ption
ption
ption
ption
ption
ption
ption
ption
ption
ption
ption
ption
ption
ption
ption
ption
ption
ption
ption
ption
ption
ption
ption
ption
ption
ption
ption
ption
ption
ption
ption
ption
ption
ption
ption
ption
ption
ption
ption
ption
ption
ption
ption
ption
ption
ption
ption
ption
ption
ption
ption
ption
ption
ption
ption
ption
ption
ption
ption
ption
ption
ption
ption
ption
ption
ption
ption
ption
ption
ption
ption
ption
ption
ption
ption
ption
ption
ption
ption
ption
ption
ption
ption
ption
ption
ption
ption
ption
ption
ption
ption
ption
ption
ption
ption
ption
ption
ption
ption
ption
ption
ption
ption
ption
ption
ption
ption
ption
ption
ption
ption
ption
ption
ption
ption
ption
ption
ption
ption
ption
ption
ption
ption
ption
ption
ption
ption
ption
ption
ption
ption
ption
ption
ption
ption
ption
ption
ption
ption
ption
ption
ption
ption
ption
ption
ption
ption
ption
ption
ption
ption
ption
ption
ption
ption
ption
ption
ption
ption
ption
ption
ption
ption
ption
ption
ption
ption
ption
ption
ption
ption
ption
ption
ption
ption
ption
ption
ption
ption
ption
ption
ption
ption
ption
ption
ption
ption
ption
ption
ption
ption
ption
ption
ption
ption
ption
ption
ption
ption
ption
ption
ption
ption
ption
ption
ptio |
| 49
50
51
52
CONEC
CONEC
CONEC
CONEC
CONEC
CONEC
CONEC
CONEC
CONEC
CONEC
CONEC
CONEC
CONEC
CONEC
CONEC
CONEC
CONEC
CONEC
CONEC
CONEC
CONEC
CONEC
CONEC
CONEC
CONEC
CONEC
CONEC
CONEC
CONEC
CONEC
CONEC
CONEC
CONEC
CONEC
CONEC
CONEC
CONEC
CONEC
CONEC
CONEC
CONEC
CONEC
CONEC
CONEC
CONEC
CONEC
CONEC
CONEC
CONEC
CONEC
CONEC
CONEC
CONEC
CONEC
CONEC
CONEC
CONEC
CONEC
CONEC
CONEC
CONEC
CONEC
CONEC
CONEC
CONEC
CONEC
CONEC
CONEC
CONEC
CONEC
CONEC
CONEC
CONEC
CONEC
CONEC
CONEC
CONEC
CONEC
CONEC
CONEC
CONEC
CONEC
CONEC
CONEC
CONEC
CONEC
CONEC
CONEC
CONEC
CONEC
CONEC
CONEC
CONEC
CONEC
CONEC
CONEC
CONEC
CONEC
CONEC
CONEC
CONEC
CONEC
CONEC
CONEC
CONEC
CONEC
CONEC
CONEC
CONEC
CONEC
CONEC
CONEC
CONEC
CONEC
CONEC
CONEC
CONEC
CONEC
CONEC
CONEC
CONEC
CONEC
CONEC
CONEC
CONEC
CONEC
CONEC
CONEC
CONEC
CONEC
CONEC
CONEC
CONEC
CONEC
CONEC
CONEC
CONEC
CONEC
CONEC
CONEC
CONEC
CONEC
CONEC
CONEC
CONEC
CONEC
CONEC
CONEC
CONEC
CONEC
CONEC
CONEC
CONEC
CONEC
CONEC
CONEC
CONEC
CONEC
CONEC
CONEC
CONEC
CONEC
CONEC
CONEC
CONEC
CONEC
CONEC
CONEC
CONEC
CONEC
CONEC
CONEC
CONEC
CONEC
CONEC
CONEC
CONEC
CONEC
CONEC
CONEC
CONEC
CONEC
CONEC
CONEC
CONEC
CONEC
CONEC
CONEC
CONEC
CONEC
CONEC
CONEC
CONEC
CONEC
CONEC
CONEC
CONEC
CONEC
CONEC
CONEC
CONEC
CONEC
CONEC
CONEC
CONEC
CONEC
CONEC
CONEC
CONEC
CONEC
CONEC
CONEC
CONEC
CONEC
CONEC
CONEC
CONEC
CONEC
CONEC
CONEC
CONEC
CONEC
CONEC
CONEC
CONEC
CONEC
CONEC
CONEC
CONEC
CONEC
CONEC
CONEC
CONEC
CONEC
CONEC
CONEC
CONEC
CONEC
CONEC
CONEC
CONEC
CONEC
CONEC
CONEC
CONEC
CONEC
CONEC
CONEC
CONEC
CONEC
CONEC
CONEC
CONEC
CONEC
C | 3
h | 76
77
78
GH2
GH2
imuu
to receiv
to receiv
53
64
55
56
55
56
57
58
59
60
61
62
63
64
65
56
67
68
69
70
71
72
73
74
75 | (Signature and
Number
(Signature and
Number
79 105
80 106
81 107
82 108
83 109
84 110
85 111
86 112
97 123
81 14
89 115
90 116
91 117
92 118
83 119
94 120
93 121
93 121
93 121
93 121
94 120

 | 155
156
IIO
ight
it .
to recei
date required
cale required
cale required
 | 181
182
NSG
we Con
Stati
Fax
ired by U.
Stati
Fax
159
160
161
163
164
165
166
167
171
172
173
174
176 | 207
208
F
F
T be
nmunic
e
S. Postal
e
E
E
I
I
I
I
I
I
I
I
I
I
I
I
I
I
I
I
I | 233
234
Ret
Mail
to
4
conn
abions
Service
Service
Output
Conn
Conn
Conn
Conn
Conn
Conn
Conn
Conn
Conn
Conn
Conn
Conn
Conn
Conn
Conn
Conn
Conn
Conn
Conn
Conn
Conn
Conn
Conn
Conn
Conn
Conn
Conn
Conn
Conn
Conn
Conn
Conn
Conn
Conn
Conn
Conn
Conn
Conn
Conn
Conn
Conn
Conn
Conn
Conn
Conn
Conn
Conn
Conn
Conn
Conn
Conn
Conn
Conn
Conn
Conn
Conn
Conn
Conn
Conn
Conn
Conn
Conn
Conn
Conn
Conn
Conn
Conn
Conn
Conn
Conn
Conn
Conn
Conn
Conn
Conn
Conn
Conn
Conn
Conn
Conn
Conn
Conn
Conn
Conn
Conn
Conn
Conn
Conn
Conn
Conn
Conn
Conn
Conn
Conn
Conn
Conn
Conn
Conn
Conn
Conn
Conn
Conn
Conn
Conn
Conn
Conn
Conn
Conn
Conn
Conn
Conn
Conn
Conn
Conn
Conn
Conn
Conn
Conn
Conn
Conn
Conn
Conn
Conn
Conn
Conn
Conn
Conn
Conn
Conn
Conn
Conn
Conn
Conn
Conn
Conn
Conn
Conn
Conn
Conn
Conn
Conn
Conn
Conn
Conn
Conn
Conn
Conn
Conn
Conn
Conn
Conn
Conn
Conn
Conn
Conn
Conn
Conn
Conn
Conn
Conn
Conn
Conn
Conn
Conn
Conn
Conn
Conn
Conn
Conn
Conn
Conn
Conn
Conn
Conn
Conn
Conn
Conn
Conn
Conn
Conn
Conn
Conn
Conn
Conn
Conn
Conn
Conn
Conn
Conn
Conn
Conn
Conn
Conn
Conn
Conn
Conn
Conn
Conn
Conn
Conn
Conn
Conn
Conn
Conn
Conn
Conn
Conn
Conn
Conn
Conn
Conn
Conn
Conn
Conn
Conn
Conn
Conn
Conn
Conn
Conn
Conn
Conn
Conn
Conn
Conn
Conn
Conn
Conn
Conn
Conn
Conn
Conn
Conn
Conn
Conn
Conn
Conn
Conn
Conn
Conn
Conn
Conn
Conn
Conn
Conn
Conn | 259
260
or F
13-6
nplet
Techno
Zip
Date
236
236
237
238
239
240
241
242
243
244
244
245
246
247
248
244
244
245
244
245
244
245
246
247
248
249
250 | 285
286
thi
ax t
iax t
i
iax t
i
i
iax t
i
i
i
i
i
i
i
i
i
i | 310
311
312
S C:
oday
343
o
No
□ No
□ No
287
288
290
291
292
293
294
295
296
299
300
301
302
303
304
305 | 25.
26.
27.
27.
27.
27.
27.
27.
27.
27
 | Edgineer Technician Installer Installer | Infor
ber of 2
ety of 2
in 3
he
est of 2
in 3
he
est 3
ss
only 1): 3
ss
only 1): 3
berations
able TV 1
ore Cable
for 0
ore Cable
for 0
v Operator 2
phone 7
roadcaster 4
ent 4
he
n, Broker, 4
Agency 4
or Distrib. 7
y ation, 6
dity) 1
he
best 1
job 1
ment 1
he | Bales 28. Sales 29. Marki 30. Other D. Do you rebuild rebuild Sales 30. Other 31. 6 mor 32. 1 yea 33. 2 yea what c what c do you Go you 36. Anter 37. CATV 38. CATV 38. CATV 38. Com 40. Com 41. Com 42. Com 43. Com 44. Fiber 50. Light 51. MMD 52. More 53. Other 54. Recr 55. Satel 56. Satel 57. Satel 58. Secu 59. Satel 59. Sec | on • F
sting
(please specify
plan to
//up grade y
init:
ths
r
rs
ss
next 12 me
splan to but
fers
next 12 me
splan to but
fers
nas
next 12 me
plan to but
fers
nas
next 12 me
splan to but
fers
nas
splan to but
fers
next 12 me
splan to but
fers
coller
the faujament
the faujament
splan to but
fers
newave Equipment
splan to but
fers
newave Equipment
the faujament
the fauj | ponths,
preed
your
ponths,
prment
y?
cs
ment
ft
cs
t
cs
t
cs
t
cs
t
cs
t
cs
t
cs
t
t
cs
t
t
cs
t
t
cs
t
t
cs
t
t
cs
t
t
cs
t
t
cs
t
t
cs
t
t
cs
t
t
cs
t
t
cs
t
t
cs
t
t
cs
t
t
cs
t
cs
t
cs
t
cs
t
cs
t
cs
t
cs
t
cs
t
cs
t
cs
t
cs
t
cs
t
cs
t
cs
t
cs
t
cs
t
cs
t
cs
t
cs
t
cs
t
cs
t
cs
t
cs
t
cs
t
cs
t
cs
t
cs
t
cs
t
cs
t
cs
t
cs
t
cs
t
cs
t
cs
t
cs
t
cs
t
cs
t
cs
t
cs
t
cs
t
cs
t
cs
t
cs
t
cs
t
cs
t
cs
t
cs
t
cs
t
cs
t
cs
t
cs
t
cs
t
cs
t
cs
t
cs
t
cs
t
cs
t
cs
t
cs
t
cs
t
cs
t
cs
t
cs
t
cs
t
cs
t
cs
t
cs
t
cs
t
cs
t
cs
t
cs
t
cs
t
cs
t
cs
t
cs
t
cs
t
cs
t
cs
t
cs
t
cs
t
cs
t
cs
t
cs
t
cs
t
cs
t
cs
t
cs
t
cs
t
cs
t
cs
t
cs
t
cs
t
cs
t
cs
t
cs
t
cs
t
cs
t
cs
t
cs
t
cs
t
cs
t
cs
t
cs
t
cs
t
cs
t
cs
t
cs
t
cs
t
cs
t
cs
t
cs
t
cs
t
cs
t
cs
t
cs
t
cs
t
cs
t
cs
t
cs
t
cs
t
cs
t
cs
t
cs
t
cs
t
cs
t
cs
t
cs
t
cs
cs
t
cs
t
cs
t
cs
cs
t
cs
t
cs
t
cs
cs
t
cs
cs
cs
cs
cs
t
cs
cs
cs
cs
cs
cs
cs
cs
cs
cs
cs
cs
cs
 | 91. SS00,001 to
92. over \$1,000,
92. over \$1,000,
92. over \$1,000,
92. over \$1,000,
92. over \$1,000,
93. over \$1,000,
64. S\$0,001 to
65. up to \$50,001 to
66. S\$0,001 to
68. S250,001 to
69. S\$00,001 to
69. S\$00,001 to
69. over \$1,000,
70. over \$1,000,
70. over \$1,000,
71. Fiber Opics
72. Oscitators
72. Spectum A,
73. Signal Level
75. Spectum A,
74. Signal Level
75. Spectum A,
76. Swee Test
77. CATV RF 10.
14. What is you
cable test i
ment equip
expenditur.
78. up to \$50,001 to
80. \$100,001 to
81. over \$1,000
14. In the next
what cable
you plan to
84. Consulting/6
85. Contracting
85. Contracti | st.000,000
ption
ption
ption
ption
ption
ption
ption
ption
ption
ption
ption
ption
ption
ption
ption
ption
ption
ption
ption
ption
ption
ption
ption
ption
ption
ption
ption
ption
ption
ption
ption
ption
ption
ption
ption
ption
ption
ption
ption
ption
ption
ption
ption
ption
ption
ption
ption
ption
ption
ption
ption
ption
ption
ption
ption
ption
ption
ption
ption
ption
ption
ption
ption
ption
ption
ption
ption
ption
ption
ption
ption
ption
ption
ption
ption
ption
ption
ption
ption
ption
ption
ption
ption
ption
ption
ption
ption
ption
ption
ption
ption
ption
ption
ption
ption
ption
ption
ption
ption
ption
ption
ption
ption
ption
ption
ption
ption
ption
ption
ption
ption
ption
ption
ption
ption
ption
ption
ption
ption
ption
ption
ption
ption
ption
ption
ption
ption
ption
ption
ption
ption
ption
ption
ption
ption
ption
ption
ption
ption
ption
ption
ption
ption
ption
ption
ption
ption
ption
ption
ption
ption
ption
ption
ption
ption
ption
ption
ption
ption
ption
ption
ption
ption
ption
ption
ption
ption
ption
ption
ption
ption
ption
ption
ption
ption
ption
ption
ption
ption
ption
ption
ption
ption
ption
ption
ption
ption
ption
ption
ption
ption
ption
ption
ption
ption
ption
ption
ption
ption
ption
ption
ption
ption
ption
ption
ption
ption
ption
ption
ption
ption
ption
ption
ption
ption
ption
ption
ption
ption
ption
ption
ption
ption
ption
ption
ption
ption
ption
ption
ption
ption
ption
ption
ption
ption
ption
ption
ption
ption
ption
ption
ption
ption
ption
ption
ption
ption
ption
ption
ption
ption
ption
ption
ption
ption
ption
ption
ption
ption
ption
ption
ption
ption
ption
ption
ption
ption
ption
ption
ption
ption
ption
ption
ption
ption
ption
ption
ption
ption
ption
ption
ption
ption
ption
ption
ption
ption
ption
ption
ption
ptio |



Որուսիրիկիսոսիրիսիսիսիսիսին

S-A Introduces Optical Fiber Receiver

Scientific-Atlanta introduced an "all in one" optical receiver that fits into the lid of the company's System Amplifier II (SA II), combining to offer a full-featured fiber feeder amplifier for fiber-tothe-serving-area architecture applications. Current SA II users can easily deploy the receiver as they push fiber deeper into their systems.

Advantages of the receiver include: 1.5 GHz bandwidth platform: simplified bandwidth expansion using the SA II's reversible signal flow feature; platform for advanced system monitoring, reverse video and wave division multiplexing; dual fiber cable inputs to accommodate RF switching of redundant fiber routes: modular construction permits easy troubleshooting and upgrading; simplified maintenance through separate optics and RF sections; individual module LED displays to alert technicians to any problems during field checkouts; and capability to interface with personal communications networks. Cable operators will have the option to purchase the SA II and new receiver as a complete station or add the receiver to an existing SA II.

Also, new services were demonstrated on the Model 8600^X home communications terminal. Included in the demo was an electronic programming guide (EPG) from TV Guide On Screen that shows its "flip, browse and menu" modes for all listings by channel or by category: and United Video's Prevue Express EPG, formerly known as TV Trakker.

The 8600^x terminal will accept and display program data from virtually any EPG supplier. With its bit-mapped graphics and optional downloadable software, the unit is the only available platform that can support a variety of EPG services, according to the company.

At the heart of the terminal is Motorola's 68HC11 microprocessor that powers all of the terminal's new features including not only EPG and virtual channels, but on-screen menus, bit-mapped graphics, downloadable software and an advanced messaging capability.

Motorola's 68HC05 SC21 secure microprocessor, which is normally used in smart card applications, is being used by S-A to provide exceptional protection for these new interactive and premium services. Renewable security is provided through the Genius card system, which can utilize the SC21 should the need arise.

Other new features of the 8600^x include expanded pay-per-view for near movie-on-demand; easy VCR programming with the optional VCR Commander controller; on-screen menus and graphics with several type sizes and fonts; downloadable software to upgrade the unit with new feature sets and as new services are developed; and upgradability through Genius cards to add memory to support interactive games and other services. **Reader service #152 (receiver),#151 (8600^x)**

Prodigy Links Interactive Content Producers And Cable Operators

Prodigy Services announced it will open its distributed interactive delivery network to third parties and become a national link between local cable operators and producers of interactive programs, products and services for cable TV viewers.

Prodigy said it expects the rapid growth of its home-computer-services business to continue and now intends to broaden its delivery strategy to include cable, with its even larger installed base of cable TV homes.

Such services (both in stand-alone products and as a supplement to existing video programs) are the most feasible way to let cable TV viewers "talk back" to content producers. Prodigy already has the infrastructure in place to make that happen, having made the multimillion dollar investment to build a highly sophisticated, distributed national interactive network. At its center is the nation's largest consumer information transaction processing facility, responding to interactive commands more than 35 million times a day.

Prodigy's network can just as easily deliver interactive services to cable TV customers, without the need for cable companies, program networks or producers to make heavy capital investments and invent their own networks.

In addition to offering network services, Prodigy also is developing interactive TV services. A prototype of these services, designed to work on the advanced new digital set-top converter box from Jerrold/General Instrument, was demonstrated.

Prodigy is encouraging other providers of interactive programming to develop their own content and deliver it through Prodigy's existing infrastructure.

The combination of Prodigy-devel-

New From



- DigiStore Parallel Processing Compression digital video system.
- DynaGen PC-based automated character and graphics channels.

oped and third-party-developed content on Prodigy's network is expected to provide the critical mass of applications to drive consumer demand.

With interactive TV, viewers could supplement video programming with ondemand information overlays. For exam-

Pirelli Intros Stranded Loose Tube Riser Cable

Pirelli Cable Corp. highlighted its new stranded loose tube riser cable that is said to save space and offer greater compatibility with outside plant fiber products. It is available in two to 96 fiber counts and the cables' colored fibers are protected in buffer tubes rather than being individually tight buffered in a 900 µm coating. The stranded loose tube riser cable design takes up less space than traditional riser cable designs.

Organize And Manage Your Fiber With Siecor

Siecor Corp.'s modular Fiber Organization System Fiber Distribution Frame (FOS FDF) allows users to design a flexible fiber-optic cabling system in a cable TV system headend that expands easily as upgrades and rearrangements are required.

The FOS FDF is a complete, modular system to be used as an interface between outdoor and equipment cables in a fiber-optic system. It can be used in either a cross-connect or an interconnect capacity for single-mode cable systems.

The components of the FOS FDF include the universal 12-fiber module, the 72-fiber connector housing, and the 24fiber connector housing, all of which can be used interchangeably within the system.

The universal 12-fiber module serves as the building block component of the system, ensuring maximum flexibility. The modules can be preinstalled in the 24-fiber and 72-fiber housings with the ple, while watching a baseball game, a viewer could use his remote control to pull up a batter's lifetime average against the pitcher. Or, he could check the price of stock he's been following — and even buy the stock — without leaving the game in progress. Reader service #149

-1 - 1

Termination procedures with these stranded loose tube riser cables are compatible with typical outside plant fiberoptic procedures. Users can simplify splicing and cable termination because the same hardware and methods can be utilized. This streamlines fiber storage and management and saves time and retraining cost often associated with many new product introductions. **Reader service #153**

company's interconnect sleeves and/or cable assemblies or cable stubs.

The versatility of the system results from its modular design that allows connector and splice housings to be interchanged. Housings can be stored in a rack for optimum modularity and provide for splicing of connectorized assemblies to outside plant cables. field connectorization of cables, or the use of preconnectorized jumpers. Bend radius controls not only aid in fiber inanagement but also provide protection for jumpers, even when accessing connectors or attenuators.

The system meets Bellcore specifications for cables, connectors, jumpers and fiber distribution frames.

The company also highlighted its fiber distribution center product line, including enhancements to improve the ease-of-use and installation of these fiber management cabinets in optical cable systems.


Intervision Shows Computer Video Conferencing

Intervision Systems demonstrated its InVision video conferencing for Windows, in the Digital Equipment Corp. booth, Using Ethernet bridging hardware form LANcity, the demonstration is designed to show cable TV executives how they can expand their current profits by supporting corporate customers with wide area computer network and computerized video and audio conferencing services over standard CATV cabling.

"Combining the full-motion video and audio features of InVision with the cabling advantages of CATV will bring new, cost-effective connectivity options to corporate users seeking a campus-wide conferencing solution," said James Geddes, president of Inter-Vision Systems. "By using the pre-installed cable TV infrastructure, it will be easy for corporate customers to create an inexpensive, campuswide computer network without having to lay cable from building to building. And InVision will make it possible for executives to set up face-to-face meeting without ever having to leave their office. With this demonstration, we intend to dramatically show the cable industry how cable TV and computer technology can come together to meet the needs of corporate customers." Reader service #150

New top and bottom knockouts permit easy routing of fibers and cables between units without the use of removable panels. This will improve the ability to set up and reconfigure fiber management systems.

Edge grommets for entry and exit ports protect fiber bend radius and cush-



ion the fibers as they route through the ports. Entering the cabinet is simplified with new squeeze latches that are selfaligning when closed. The latches also are available on the rear of the unit for easy access to the current screws that hold the unit in place. Hemmed edges provide better structural rigidity for a more rugged design with improved aesthetics.

These new features, developed in response to customer comments, remain compatible with FDC units already in use. 15

The company's fiber distribution center product family includes connector module housings, splice module housings. FDC units and jumper storage housings. At the heart of the product family are connector panels preloaded with interconnect sleeves and prewired connector modules to customer specification. These building blocks attach to connector housings with snap-on fasteners.

Fiber distribution centers support both interconnect and cross-connect functions between outside plant, riser and horizontal distribution cables and the opto-electronic equipment. They are designed for use in every area of premises distribution as defined by the EIA/TIA-568 Commercial Building Wiring Standard.

The company's interconnect hardware is part of the Universal Transport System for structured fiber-optic cabling. Reader service #148 (FOS FDF), #147 (fiber distribution)

AT&T Introduces Video Server Offering Video-On-Demand, Emerging Info

AT&T introduced a full-motion video storage and retrieval system that will enable local telephone companies, cable companies and other network service providers to offer pay-per-view and video-on-demand entertainment programming.

These capabilities will be available in the first release, with initial availability scheduled for mid-1994.

As the video and multimedia market evolves, the system's capabilities will be enhanced to operate within networks that provide highly interactive services such as multimedia education and reference materials, video games and advanced video telephony.

AT&T's interactive video server is a network element that stores video programs and permits viewers to individually select titles they want to see, at whatever times they want to see them. It is the latest in a series of AT&T products. including the GCNS-2000 ATM switch that will help service providers enhance their networks to provide interactive broadband services.

In its initial application providing enhanced pay-per-view services, viewers will be able to select from first-run movies or other high-demand titles that will play continuously throughout the day, with starting times as often as every five or 10 minutes.

Viewers also will be able to select movies and other video programming in a video-on-demand mode, where the server will individually retrieve and play the title at the viewer's request with VCR-like features such as pause, rewind and fast-forward.

The video server reflects AT&T's commitment to be an end-to-end provider of visual and multimedia communications systems for local exchange telephone companies, cable TV compa-

nies and other service providers, using a variety of media. For example, AT&T last year announced digital compression technology that enables service providers to deliver several hundred programming channels to viewers over cable distribution systems.

Based on AT&T's experience with switching and transmission equipment, the company's interactive video server will work in concert with billing and maintenance systems.

The modular architecture of AT&T's interactive video server will accommodate any number of advanced storage and processor options to meet differing customer needs, including magnetic and optical disk arrays along with state-ofthe-art semiconductor storage devices. The modular architecture also will support numerous industry-standard interfaces, which makes it easier for application developers to create and implement new interactive video services.

Participating in the development with AT&T Network Systems is NCR Corp. whose recently announced Telecom Solutions and Integration Group is contributing to the server's architectural design.

The server will initially be situated in or near a service provider's headend, satellite uplink center, or central office, where video programs are distributed to viewers. As viewer demand and the variety of services expands, it can be deployed in a network of servers, headends and central offices, interconnected by broadband asynchronous transfer mode (ATM) switches and SONET transmission systems. **Reader service #145**

Plex Looks Toward Future With NovaVision

Plex Communications Group showed NovaVision from Novaplex. a new personal communication/information system offering an array of "futuristic" products for the cable TV industry. Two NovaVision products are now available to cable operators: the Personal Communications Terminal (PCT) and the Studio.

The PCT is a full-featured CATV converter configured as a programmable, addressable or interactive subscriber device. Its proprietary programmable logic circuits provide multivendor compatibility with most existing cable systems, allowing subscriber ownership of top-of-the-line cable equipment while providing built-in signal security and undiminished revenue flow. The unit can function as a basic converter, programmable converter-descrambler, addressable converter-descrambler or interactive converter-descrambler. The PCT can be configured for complete compatibility with Hamlin, Jerrold, Pioneer. Regency, Scientific-Atlanta, Sylvania and RCA systems.

The Studio is an open-ended device utilizing proprietary software to provide nearly limitless capabilities for the home user. It is designed as a plug-and-play add-on companion to the PCT. It features a backlit LCD display and ports for a printer. CD ROM drive, personal computer and a number of other popular consumer electronic devices that will interface with cable's new "500-channel super information highway" format.

Together, the PCT and Studio software and port configurations will allow users to order pay-per-view events at the touch of a button. Users also may send, receive and store fax transmissions, set up messaging networks through existing



COAST CATV SUPPLY

IN STOCK **NEW & REFURBISHED** Amps, LE's, Taps, Splitters **Connectors & Headends** ALL BRANDS 270 TO 550 MHz Call for updated price list

AMERICAN Larres SO

We Buy - Wanted: ALL BRANDS YOUR USED OR EXCESS EQUIPMENT Fax your used/excess list (USA) 714-272-2360 Fax: 714-272-3032

Radio Equipment 2-Wav

Discount prices on new and used 2-way radio equipment.

Call us for your radio needs. AVS Communications

1-3167 :: () () 47



Complete Cable Equipment Repair Facility 1-800-551-0096

\$58.50 Processor • Modulator

 Satellite Receiver Complete Repairs

Call for Complete Price List *Includes UPS return ground shipping and minor parts FAX (402) 365-7228

'Prairie Dog" **Boring Equipment** Please call for specifications brochure on full line of earth boring machines UNDERGROUND EQUIPMENT & SUPPLY



Trucks, Lashers &

Construction Tools

The Manlift & Lasher specialists since 1981 BUY · SELL · LEASE SHIPPED WORLDWIDE Lashers rebuilt in one week **Call For Price List**

Aerial Equipment Service Co. 7351 Hazard Avenue, Unit B Westminster, CA 92683 USA Phone: 714-895-4863 Fax: 714-893-6986

Westchester Associates, Inc.

Quality Repair For All Brands

Headend Equipment. Full 6 Month Warranty

Call 1-800-852-2173

FOR SALE USED & SUBPLUS CATV EQUIPMENT

Houston, TX • USA Ph: (713) 448-8445 • Fax: (713) 448-0600

USED & SURPLUS CATV EQUIPMENT	US \$
Used Taps Assorted Brands	0.70
Surplus Taps Assorted Brands	1.93
Line Extenders SLE/SLR 300/330 MHz	27.00
Couplers & Splitters (Surplus)	1.93
Used SJAS 301 Trunk Amplifiers	83.00

Converters DRZ-3 W/Remote ANY QUANTITIES YOU NEED!

POWERTECK Corp. (Service and Distribution for Latin America) Hablamos Español US Tel: (305) 593-7418 Fax: (305) 593-7419



G.I. VideoCipher II - \$299	Standard 24 PC $-$ \$225
Mag. 5-330 Trunk - \$299	SA 330 Trunk – \$199
Jerrold SJ Trunk 301- \$199	^N Syl/Tex 2000 Trunk - \$199
Jerrold SJ Trunk 400- \$299	Jerrold JLE-400 - \$85
Magnavox 5LE330 – 5 85	S Jerrold SJ 450 Trunk- \$435
I SA SIIMIINE 450 Trnk- \$435	Jerrold CIV Mod – \$550
SA 8525 w/Remote - S 25	Hamlin CRX - \$ 12
$I Pioneer BC_2002/2 = S1.99$	C Tocom 5503-A - \$ 40
Assorted Taps – \$1.50	C-Cor 450 LE NEW - \$175
MINIMUM QUANTITIES APPLY-CA	ALL FOR COMPLETE INVENTORY LIST
	(215) 630-0320
	800-WT ARENA
SERVICES, IN	FAX 630-8202
	WE SELL! SINCE 1982
ALL TYPES OF EQUIPME	ENT NEEDED - FAX LIST

21.00

PRESIDENT'S MESSAGE

1993 Membership Directory and Yearbook

By Bill Riker

President, Society of Cable Television Engineers

S ince the end of the Society of Cable Television Engineers' most successful Cable-Tec Expo to date, the staff at national headquarters has been enthusiastically working on its next major project, that of producing the 1993 *Membership Directory and Yearbook.* This project has been especially exciting this year as it is the first issue to be done completely inhouse. Each department is contributing to what we believe will be the finest yearbook published by the Society to date:

The Membership Services department has been responsible for supplying the entire member listing (over 11,000), including final proofreading. This department also has gathered all the information concerning SCTE subcommittee members and scholarship recipients.

Chapter Development supplied the complete chapter and meeting group listing, including officers, as well as providing logos for each group.

The Certification department was responsible for verifying all certified installers, technicians and engineers, and submitting photos of the different types of certificates.

Special Projects conducted the ad sales campaign, coordinating the different sizes, types and placement of each advertisement, confirming sales of ad space with many of the industry's top manufacturers and suppliers, and keeping track of all copy and artwork received.

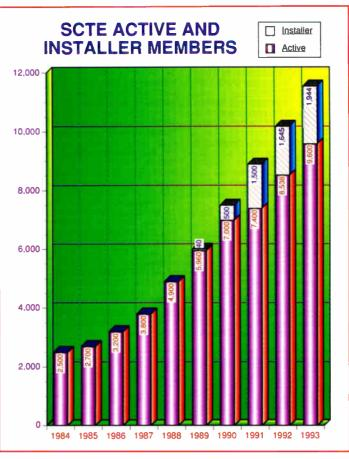
Editorial and Promotion has been directly supervising each facet of the project, compiling all the information submitted from the other departments, scanning to merge text with photos and laying it out for final publication.

A year of firsts

It has been an exciting learning experience for our staff and a time of "firsts" for the directory. For the first time, the entire "Year in Photos" section will be printed in full color. Due to improvements in desktop publishing software, we have gained a growing expertise in working with color and page design. The cover will be a full color collage depicting 1992-93 Society happenings. Also for the first time. our membership will be listed geographically in addition to alphabetically. It is our hope that this will enable our members to contact others who live in the same area in order to exchange information and ideas.

Along with our "firsts," our publishing capabilities have allowed us to also improve

upon what we have done in the past. At each stage of compilation, SCTE Manager of Editorial and Promotion Howard Whitman learned more about just how much we could and could not do with the technology we had at present. The first priority was to upgrade our equipment. At the onset of the project. Howard was working with a black and white handheld scanner. To save time as well as to give us a sharper image when working with company and chapter logos, we purchased a flatbed color scanner. You also will notice a new slant on the SCTE logo in this year's directory, which gives it an improved, bolder look. Entering massive membership files, which have increased as shown on the chart accompanying this article, became quite a challenge using the existing memory of the computer system at hand, and we had to upgrade that as well, increasing the memory by in-



stalling SIMMs chips to provide greater computing power as well as speed.

We have always felt that the *Membership Directory and Yearbook* has been one of the Society's most important membership offerings. Indeed, in a poll conducted earlier this year, 99% of our members rated the directory as an important benefit. This publication allows us a look back on the past year's achievements and serves as a database for communication opportunities between members and companies in our industry.

When we decided to take on the task of an in-house publication, our intent was to make it the best issue we could offer as an important member benefit. Next month the 1993 Membership Directory and Yearbook will be mailed out to over 11,000 SCTE members. We hope you enjoy our efforts.

Ahead of the pack!

Go beyond status monitoring and Automate Technical Compliance Testing with one complete package.

You can eliminate the time consuming methods required to conduct compliance tests the old-fashioned, manual way. With Cheetah[™] Automated Remote Testing system you get accurate, reliable, printable documentation at the push of a button.

Cheetah[™] System is the only Automated Remote Testing system that allows you to document and perform the majority of the required measurements.

Plus... Cheetah[™] provides you with continuous system monitoring for quality control. You can watch developing trends and target problem areas before they get out of control. You get measurement versatility with industry-setting-standards of accurate and consistent information that will keep your systems on-line, all the time.



Spectrum Graph

- Automated 24 Hour Testing
- Adjacent Channel Ratios
- Video and Aural Amplitudes
- · Peak to Valley

Distortion Graph

- Composite Triple Beat
- Composite Second Order
- Carrier to Noise
- Aggregate Hum

Frequency Display

- Graphic or Tabular Printouts/Displays
- Trend Analysis
- Programmable Specifications
- Video to Aural Frequency Seperation

Reader Service Number 87



After reviewing all the FACTS, you'll see that Cheetah[™] is the real work of *ftK*/Call: (813) 756-6000 for a personal quote to fill your systems technical compliance testing requirements today.

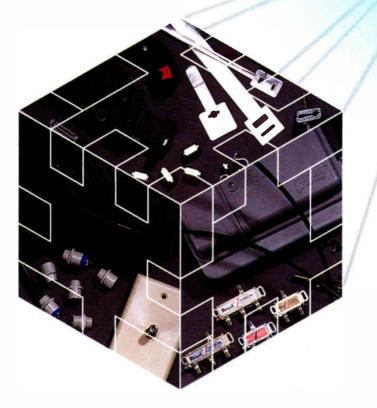


SUPERIOR ELECTRONICS GROUP, INC.

6432 Parkland Drive, Sarasota, Florida 34243 Telephone (813) 756-6000 Fax (813) 758-3800



The Integrated Drop System



Your drop is more than just parts – it's a system. ANTEC Communication Services offers a new way to approach the drop – as a complete system. The Integrated Drop System (IDS)th consists of individual products, engineered as a system, and tested to ensure component compatibility.

Backed with training, technical support, standardized installation procedures, and other value-added benefits, the IDS approach ensures consistency in your drops. IDS enhances the performance of your cable network, and substantially reduces trouble calls. The industry's first drop system, IDS increases

the quality of your service today, and prepares you for the future of your network.

From now on, when you think drop – *think system*. And when you think system – *think IDS*.

Learn how the Integrated Drop System can benefit your network – call the ANTEC Communication Services office nearest you.



ANTEC Communication Services Headquarters • Rolling Meadows, Illinois (708) (37-5777

Atlanta, Georgia (10) 1810-7901 • (800) 242-1181 • Chicago, Illinois (708) 350-7788 • (800) 544-5508 • Dallas, Texas (214) 446-2288 • (800) 231-5006 Denver, Colorado (303) 740-8949 • (800) 841-1531 • Iron Mountain, Michigan (906) 774-4111 • (800) 624-8358 • Montreal, Quebec (514) 636-1421 • (800) 561-9710 Santa Ana, California (714) 757-1630 • (800) 854-0435 • Seattle, Washington (206) 838-9552 • (800) 438-9290 • Toronto, Ontario (116) 507-6226 • (800) 665-1482 Vancouver, British Columbia (604) 276-9366 • (800) 665-2929 • Wharton, New Jersey (201) 328-0980 • (800) 631-9603