



com's IC-2SRA handheld brings the world to you. Its multi-band reception, two-meter operation and perfect blend of features expands your field of operation.

The wideband IC-2SRA simultaneously listens to two frequencies within 25-905MHz and provides continuous coverage of AM, FM and Wide-FM modes. Pocket beep, tone squelch and subaudible tones are built-in so hearing your favorite FM broadcast while waiting for a call on two-meters is easy. You can even listen to one band while talking on the other!

Available in both a two-meter and 440MHz version, the versatile IC-2SRA and IC-4SRA give you full operation on the two-meter and 440MHz amateur bands. Features include: a sleek design that fits comfortably in your hand, up to five watts output with four adjustable power levels, three tuning systems, five programmable frequency monitoring systems including priority watch, 96 total memories, a battery saver and DTMF pad for memory channel autopatching... these handhelds are loaded with powerful functions.

Icom...expanding the boundaries of technology to bring the world closer to you. See the complete line of Icom handhelds at your authorized Icom dealer.

IC-4SRA
Handheld
Transceiver

IC-2SAT
Handheld
Transceiver

IC-2SAT
Handheld
Transceiver

ICOM

CORPORATE HEADQUARTERS: ICOM America, Inc. 2380-116th Ave. N.E., Bellevue, WA 98004
CUSTOMER SERVICE HOTLINE (206) 454-7619
CUSTOMER SERVICE CENTERS
18102 Skypark South, Ste. 52-B, Irvine, CA 92714
1777 Phoenix Parkway, Suite 201, Atlanta, GA 30349
3071 - #5 Road, Unit 9, Richmond, B.C. V6X 2T4 Canada 2380-116th Ave. N.E., Bellevue, WA 98004
All stated specifications are subject to change without notice or obligation. All ICO radios significantly exceed FCC regulations limiting spurious emissions. 2SRA791

CIRCLE 179 ON READER SERVICE CAR

DUAL BAND GAIN WITHOUT PAIN

GET DUAL BAND PERFORMANCE WITH ON-GLASS CONVENIENCE.

Larsen® Antennas announces a breakthrough in dual band on-glass antenna design. The Kūlglass™ KG 2/70 enables simultaneous use of the 2 meter and 70 centimeter bands without sacraficing gain—and without drilling a hole in your car.

The KG 2/70 operates as a half-wave on VHF and a collinear on UHF. It requires no ground plane yet achieves 2.5 dBd gain on 2 meters and 4.5 dBd on 70 centimeters. The antenna is factory tuned to provide ample bandwidth at 1.5:1 VSWR.

For top performance and long life, this dual band antenna is constructed of a durable black polyurethane coated whip and polycarbonate housing.

For more details on the KG 2/70 and our No Nonsense one year warranty, contact your favorite amateur dealer or the Larsen factory. In the U.S., 1-800-426-1656; in Canada, 1-800-663-6734.

You have everything to gain.




Larsen is a registered trademark of Larsen Electronics, Inc., U.S.A. Külglass Antenna Series U.S. Patent #4,764,773

1991 IS A DIAMOND YEAR SOPHISTICATED ANTENNAS FOR THE NEW DECADE.

BASE/REPEATER ANTENNAS







X series

X-500HNA DUAL-BAND REPEATER VERSION

X-500NA **DUAL-BAND REPEATER VERSION**

DUAL-BAND REPEATER VERSION X-200A

X-50A DUAL-BAND REPEATER VERSION

PART #	FREQ	GAIN(dB)	PWR(W)	LENGTH(FT)	CONNECTOR	WIND RATING	ELEMENT PHASING
X-500HNA	2m/70cm	8.3/11.7	200	17.2	N	90	2m:3-5/8λ,70cm:8-5/8λ
X-500NA	2m/70cm	8.3/11.7	200	17.2	N	90	2m:3-5/8\(\lambda\),70cm:8-5/8\(\lambda\)
X-200A	2m/70cm	6.0/8.0	200	8.3	UHF	112.5	2m:2-5/8λ,70cm:4-5/8λ
X-50A	2m/70cm	4.5/7.2	200	5.6	UHF	135	2m:6/8λ,70cm:3-5/8λ

U series VHF/UHF MULTIBAND

U-5000A

PA	RT#	FREQ	GAIN(dB)	PWR(W)	LENGTH(FT)	CONNECTOR	WIND RATING	ELEMENT PHASING
U-S	300A	70cm/23cm	8.6/13.2	150	8.3	N	110	70cm:4-5/8λ, 23cm:10-5/8λ
U-	5000A	2m/70cm /23cm	4.5/8.3 /11.7	150	6.0	N	135	2m:6/8λ,70cm:3-5/8λ, 23cm:7-5/8λ

F series VHF/UHF MONOBAND

F-23A


•							
PART#	FREQ	GAIN(dB)	PWR(W)	LENGTH(FT)	CONNECTOR	WIND RATING	ELEMENT PHASING
DP-GH62	6m	6.0	200	21.0	UHF	78	2-5/8λ
F-22A	2m	6.7	200	10.5	UHF	112	2-7/8λ
F-23A	2m	7.8	200	15.0	UHF	90	3-5/8λ
F-142A	1 1/4m	5.5	200	6.0	UHF	110	2-5/8λ
F-718A	70cm	11.5	250	15.0	N	90	18-1/2λ
F-1230A	23cm	13.5	100	10.5	N	90	25-1/2λ

FEATURES

- WIDE-BAND performance
- VSWR 1.5:1(nom.)
- Factory adjusted, no tuning required
- Weatherproof
- Stainless steel radials & hardware
- UPS shippable

- *F-718L:420~430MHz,F-718J:430~440MHz - Rugged fiberglass radome(DP-GH62 thick-wall aluminum)
- Wind speed ratings in excess of 90MPH





THE TEAM

PUBLISHER/EDITOR Wayne Green W2NSD/1

ASSOCIATE PUBLISHER David Cassidy N1GPH

MANAGING EDITOR Bill Brown WB8ELK

PRODUCTION EDITOR

Hope Currier

SENIOR EDITOR Linda Reneau KA1UKM

ASSOCIATE EDITOR Joyce Sawtelle

CONTRIBUTING EDITORS

Mike Bryce WB8VGE David Cowhig WA1LBP Michael Geier KB1UM Jim Gray W1XU/7 Chuck Houghton WB6IGP Arnie Johnson N1BAC Dr. Marc Leavey WA3AJR Andy MacAllister WA5ZIB Joe Moell KOOV Bill Pasternak WA6ITF Carole Perry WB2MGP

ADVERTISING SALES REPRESENTATIVES

Dan Harper Louise O'Sullivan

ADVERTISING COORDINATOR Sue Colbert

1-603-525-4201 1-800-225-5083 FAX (603) 525-4423

PRODUCTION MANAGER William Heydolph

ART DIRECTOR

Alice Scofield

TYPESETTING/PAGINATION

Linda Drew **Ruth Benedict** Steve Jewett

GRAPHIC SERVICES

Dale Williams Theresa Verville

GRAPHICS PHOTOGRAPHER Dan Croteau

WGE PUBLISHING INC.

CHIEF FINANCIAL OFFICER Tim Pelkey

CIRCULATION MANAGER Harvey Chandler

CIRCULATION COORDINATOR Viki Van Valen To subscribe: 1-800-289-0388

Editorial Offices WGE Center

Forest Road, Hancock NH 03449 603-525-4201, FAX (603) 525-4423

Subscription Services 1-800-289-0388

Colorado/Foreign Subscribers call 1-303-447-9330

Wayne Green Enterprises is a division of International Data Group.

Reprints: The first copy of an article \$3.00 (each additional copy-\$1.50). Write to 73 Amateur Radio Magazine, WGE Center, Forest Road, Hancock, NH 03449.

73 Amateur **DECEMBER 1991** Issue #375 Radio Today **TABLE OF CONTENTS**

FEATURES

10 The Simple TX TX

The perfect companion for the SupeRX receiver! WA6IVC

22 Project INSPIRE:

A Space Shuttle Experiment

Build a simple receiver to explore the wonders of the 60,000 meter band! KG6EK

36 The QUAG-V

A high performance and wide bandwidth antenna for VHF and UHF. WB3AYW

42 Computerized Tuning for Ramsey Receiver Kits It doesn't have to be expensive.

. N8KDD 50 Not Just Another Island

Weekend DXpedition activates the Walrus Islands...... NL7KH

Power Supply Revisited

66 The "Cheap and Simple"

Improved regulation for a classic power supply. . . . WA9VLK/G0NBZ

REVIEWS

18 The Ramsey 2 Meter Transceiver Kit

Build your own high-quality FM rig the easy way. K1BQT

20 The BayCom Packet System Run packet without a TNC. WA3USG

29 ZD Engineering Hardline **Matching Transformers**

A great way to use all of that cheap CATV cable! WB9RRT

32 The Yaesu FT-990

A fully-equipped transceiver for the everyday ham. WA4BLC

46 ICOM IC-2SRA 2 Meter HT and Scanner

A full-feature 2 meter handheld with a separate wideband receiver.

Cover: A "pre-construction" view of the Ramsey

FTR-146 2 meter transceiver kit. Cover design: David Cassidy Cover photo: Larry Dunn



74 Above and Beyond

80 Ad Index

82 Ask Kaboom

58 ATV

92 Barter 'n' Buy

70 Dealer Directory

17 Feedback Index

53 Ham Help

72 Hams with Class

62 Hamsats

60 Homing In

8 Letters

4 Never Say Die 77 New Products

93 Propagation

69 QRP

7 QRX

88 Random Output

70 RTTY Loop

54 73 International

76 Special Events


94 Uncle Wayne's Bookshelf

59 Updates

Due to space limitations, the 1991 Annual Index will appear in the January 1992 issue.

FEEDBACK... FEEDBACK!

You'll notice a feedback number at the beginning of each article and column. We'd like you to rate what you read so that we can print what types of things you like best. And then we will draw one Feedback card each month for a free subscription to 73.



Build a TX TX . . . see page 10.



Editorial Offices

WGE Center Hancock NH 03449 phone: 603-525-4201

Advertising Offices WGE Center

Hancock NH 03449 phone: 800-225-5083

Circulation Offices WGE Center Hancock NH 03449 phone: 603-525-4201

Manuscripts Contributions in the form of manuscripts with drawings and/or photographs are welcome and will be considered for possible publication. We can assume no responsibility for loss or damage to any material. Please enclose a stamped, self-addressed envelope with each submission. Payment for the use of any unsolicited material will be made upon publication. A premium will be paid for accepted articles that have been submitted electronically (CompuServe ppn 70310,775 or MCI Mail "WGEPUB" or GEnie address "MAG73") or on disk as an IBM-compatible ASCII file. You can also contact us at the 73 BBS at (603) 525-4438, 300 or 1200 baud, 8 data bits, no parity, one stop bit. All contributions should be directed to the 73 editorial offices. "How to Write for 73" guidelines are available upon request. US citizens must include their social security number with submitted manuscripts.


73 Amateur Radio Today (ISSN 1052-2522) is published monthly by WGE Publishing, Inc., WGE Center, Forest Road, Hancock, New Hampshire 03449. Entire contents @ 1991 by WGE Publishing, Inc. No part of this publication may be reproduced without written permission from the publisher. For Subscription Services write 73 Amateur Radio Today, PO Box 58866, Boulder, CO 80322-8866, or call 1-800-289-0388. In CO call 1-303-447-9330. The subscription rate is: one year \$24.97; two years \$39.97. Additional postage for Canada is \$7.00 and for other foreign countries, \$19.00 surface and \$37.00 airmail per year. All foreign orders must be accompanied by payment is US funds. Second class postage paid at Hancock, New Hampshire, and at additional mailing offices. Canadian second class mail registration number 9566. Canadian GST Registration #125393314. Microfilm Edition-University Microfilm, Ann Arbor, MI 48106. Postmaster: send address changes to 73 Amateur Radio Today, PO Box 58866, Boulder, CO 80322-8866.

Audit Bureau of Circulations (ABC) membership applied for.

Contract: Help wanted-Elves with amateur licenses needed for 'round-the-world DXpedition on December 24th. Write to K. Kringle, Box 1, North Pole.

NEVER SAY DIE

Wayne Green W2NSD/1



Aspen '92

Anybody who has to be told twice about the Aspen Ham Colloquium in order to get him to decide to go, probably shouldn't go anyway. We don't need any wishy-washy namby-pambies clogging up the works.

The ham business is in trouble and action is needed. Yes, I said ham business. Any of you commie fellow travelers who still believe that socialism is better than capitalism have your head so far up your . . . er . . . armpit, that you need some fresh air. Non-profit? That's the ticket to bureaucracy and lousy service.

As I pointed out last month, it's this non-profit baloney which has so badly screwed up our postal "service" and our educational "system." The sooner we take these public projects private, the sooner we'll start getting some productivity. Just look at the terrible mess our non-profit ARRL has made of our hobby! They destroyed the American ham industry 25 years ago, from the manufacturers down to most of our ham stores. Now they're non-profiting away in Newington while technology is squeezing us out of our frequencies. I'll take for-profit and the merciless marketplace every time for efficiency.

When we use the capitalist system we vote every day with our dollars. And this works for every range of products, from Rolex right on down to Timex. They both keep just as good time, one's just flashier than the other. Private schools can provide better educations than public for every economic level. Once we changed to public schools in the last century our literacy rate dropped and it's never come back up to what it was.

The 16th Annual Winter Ham Colloquium will be in Aspen February 1–8th. Gonna be there, skis and HT in hand? We'll save a chair at our table for you.

Doing Something

Not everyone is sitting on their...
er...laurels. I see in EDN that Bob
KØDYH is starting a science club in
Wichita to stir kids' imaginations.
Where are the experimenters?
"They're all around us, just waiting for
the opportunity to grow," says Bob.

He's lined up mentors to help the kids learn about aviation, electronics, amateur radio, computers, photography, astronomy, and so on. The local Lions Club will help finance National Science Fair projects.

Good idea...so how about getting something similar started in your area? Or perhaps as an activity of your ham club?

I remember, way before I discovered amateur radio, I had a great interest in science. I read everything I could get on rockets and space travel when I was around seven years old. I'd have loved a club like that. When I was eight I got a huge chemistry (Chemcraft) set for Christmas. My grandfather even built a workbench to go with it. I had a ball with the chemistry set and built my first radios on that same workbench when I was 14.

How about it? Our kids need all the encouragement they can get. Or would you rather see them dragging their untied shoelaces around the malls, with nothing much to do but cruise? If I ever develop any job openings for experienced cruisers I'll be able to fill them a thousand times over.

Radio Therapy

A chap in New Jersey has discovered a way to ease pains, such as those from arthritis, with low frequency audio modulated radio frequencies. Since he wants to put the device on the market, he's not given any details. He says it also works on horses with pulled tendons and other pains. I'll try to find out more.

Scientists have been gently zapping cats with 2m RF, modulated at the brain frequencies in the 3-15 Hz range. The field strengths used are on a par with what we normally experience when we use our HTs. Even at these low powers the results with the test group have been markedly different from the control group.

No, they have no inkling so far as to how brains demodulate the 2m energy or why the resulting low frequencies have such a powerful effect on the performance and reinforcement of behavioral patterns of the animals. These experiments are certainly going to get me to use remote mikes with my HTs from now on . . . particularly if any sub-audible tones are being used.

This work shows how much we have to learn about the brain... and about the effect of electromagnetic fields on cells. It's interesting that many of these

experiments are well within the resources of the average amateur, the only stumbling block being a lack of curiosity.

Electricity has been gaining ground in medicine in recent years. It's used now to help the healing of bones and soft tissue, in many cases healing bones which have been broken for many years. Transcutaneous electrical nerve stimulation (TENS) is used to reduce chronic pain. Electroacupuncture is helping the treatment of heroin and cocaine addition. . . it even helps smoking withdrawal and jet lag, and improves learning and memory.

My thanks to Dr. Adey K6UI, a leading researcher in this field, and to the newsletter of the American Institute of Stress for the above data.

DXpeditioning

As I was reading a short item in Chod's The DX Bulletin about a group going to Albania, it got my juices up. Lordy, what fun that'd be! Gee, I wish some of these DXpedition groups would remember poor ol' Uncle Wayne when they're deciding who they want with 'em.

Well that's my reaction...what's yours? Do you get the urge when you read about DXpeditions? Do you say, "Dammit, that sure would be fun!"? Or has a defective gene or irresponsible parental upbringing grounded you? Or perhaps you feel family responsibilities have permanently clipped your wings?

I don't care how busy I am or how important work is, if I get invited on a really good DXpedition, I'll have my bags packed in minutes. Should I bring along my cute little ICOM 735? How about some antennas? What else do we need? My passport is at the ready!

No, I'm probably not the fastest operator in the world... though I think I am and am willing to tackle the pile-ups from the DX end with anyone who wants to challenge me. I'll work those piles, right on down to the mobiles and QRP, and I'll still rack up contacts faster than anybody else with my system. I'll even try not to get testy when the Goliath Big Gun DXers insist on not waiting their turn. Aha, but will they ever get a QSL? Heh, heh. Unk Wayne is merciless with bullies.

So this group is headed for Albania and monumental pile-ups...and I'm sitting in New Hampshire writing this damned editorial, watching the first hints of red in the sky over Crotched Mountain as the sun starts working its way up. My barefoot 735 is sitting at my elbow, waiting... patiently waiting, perhaps hoping to be packed away for use in some fascinating spot.

Sure, travel is expensive. Well, it isn't anywhere near as expensive as it seems if you do some planning. Like getting an airline credit card and racking up as many free miles as you can. I use it as much as possible for company expenses, so I've got enough free miles saved up to circle the earth a few times.

Clothes? Heck, there aren't any dress codes for most DXpeditions. Oh, you don't want to look like a homeless person. Some plain old Banana Republic stuff will do fine. That's what I wear most of the time anyway.

You're probably not going to be DXing from a country with a Hyatt hotel...unless you're heading to Sabah,
where I recommend the Kinabalu Hyatt. Great spot to visit...particularly if
you'd like to do some diving too. The
diving there is almost beyond description in terms of excitement. And one
more thing, you don't even have to
bring a rig...the local hams couldn't
be more friendly, so they'll like nothing
more than to let you sit at their rigs and
work about 10,000 Japanese for them
...plus maybe 5,000 Indonesians...
if you'll handle the QSLs!

My first DXpedition was back in 1958 when six of us went to Navassa. We first planned on Clipperton. I still have the FO8AS call I got for that trip... finally got to use it in 1966 when I visited Tahiti, where I used FO8AA's station.

I got the call KC4AF for Navassa and we had one heck of an adventure. I've got to tell you about that sometime. We went through a hurricane and almost crashed on a reef getting there. Then we came that close to getting killed when we stopped at Haiti. You'll love the part where I have to dive in shark-infested waters to retrieve some dropped antenna elements.

That's part of the excitement of DXpeditioning. You're going to rare spots and you don't know what's going to happen. Sure, it can be dangerous, but that's part of the excitement.

Other DXpeditions can be luxurious...like the time I operated for a couple of weeks from King Hussein's summer palace. It doesn't get any more luxurious than that...complete with a king for company on a ham-toham basis.

Of course the burning of the American Library in Amman the day before I got there and the stoning of our embassy made walking about downtown not particularly wise. Another American ham ignored the warnings and managed to get beaten up by a couple PLO soldiers. But then he was Jewish, took pictures of the soldiers, and his wife was wearing a miniskirt...three very big no-nos in Jordan at the time.

I can't understand why you haven't gone on a DXpedition yet. It's fun and Continued on page 84

Compact Champion! Optional accessories: 41 memories. All channels

TH-27A/47A

2 m and 70 cm Super Compact HTs

Here is a great new addition to Kenwood's HT family - the all new TH-27A for 2 meters and TH-47A for 70 cm! Super compact and beautifully designed, these pocketsized twins give you full-size performance.

 Large capacity NiCd battery pack supplied. The standard battery pack is 7.2 volts, 700 mAh, providing extended transmit time with 2.5 watts. (TH-47A: 1.5 W.)

 Extended receive coverage. TH-27A: 118-165 MHz; TH-47A: 438-449,995 MHz. TX on Amateur bands only, (TH-27A modifiable for MARS/CAP. Permits required. Specifications guaranteed for Amateur bands only.)

 Multi-function scanning. Band and memory channels can be scanned, with time operated or carrier operated scan stop.

 Frequency step selectable for quick QSY. Choose from 5, 10, 12.5, 15, 20, or 25 kHz steps.

 Built-in digital clock with programmable timer.

 Dual Tone Squeich System (DTSS). Compatible with the TH-26AT Series and the TM-941A Triple bander, as well as other Kenwood series transceivers, this selective calling system uses standard DTMF to open squelch.

 Five watts output when operated with PB-14 battery pack or 13.8 volts.

 T-Alert for quiet monitoring. Tone Alert beeps when squelch is opened.

 Auto battery saver, auto power off function, and economy power mode extends battery life.

 DTMF memory. The DTMF memory function can be used as an auto-dialer. All characters from the 16-key pad can be stored, allowing repeater control codes to be stored!

store receive and transmit separately for "odd split."

> DC direct in operation. Allows external DC to be used (7.2 - 16 volts). When external power is used, the batteries are being charged. (PB-13 only.)

BC-14: Wall charger for PB-13, 14

BC-15: Rapid charger for PB-13, 14

• BH-6: Swivel mount • BT-8: Six cell AA Alkaline battery case • HMC-2: Headset with VOX and PTT . PB-13: 7.2 V, 700 mAh NiCd pack • PB-14: 12 V, 300 mAh NiCd pack . PG-3F: DC cable with filter and cigarette lighter plug • PG-2W: DC cable SC-30: Soft case
 SMC-31: Standard

speaker mic SMC-32: Compact speaker mic SMC-33: Compact speaker mic with controls WR-2: Water

resistant bag.

KENWOOD

 Automatic offset selection (TH-27A).

 Direct keyboard frequency entry. The rotary dial can also be used to select memory, frequency, frequency step, CTCSS, and scan direction.

CTCSS encode/decode built-in.

 Supplied accessories: Rubber flex antenna, battery pack, wall charger, belt hook, wrist strap, dust caps.

KENWOOD U.S.A. CORPORATION COMMUNICATIONS & TEST EQUIPMENT GROUP P.O. BOX 22745, 2201 E. Dominguez Street Long Beach, CA 90801-5745 KENWOOD ELECTRONICS CANADA INC. P.O. BOX 1075, 959 Gana Court

... pacesetter in Amateur Radio

Mississauga, Ontario, Canada L4T 4C2

Specifications and features are subject to change without notice or obligation.

MORE

Complete service manuals are available for all Kenwood transceivers and most accessories.

KENWOOD)

The only transceiver that could replace our best seller

The TS-450S.

Kenwood's goal is to always offer our customers the most sophisticated achievements in technology. So, when it came time to enhance our best selling TS-440S transceiver, we didn't hesitate.

The resulting TS-450S and TS-690S transceivers offer a combination of versatility, flexibility, sensitivity, and selectivity unparalleled in their price range.

The TS-450S offers competition class reception and 100 W transmission capabilities on all nine Amateur bands in SSB, CW, FM, and FSK modes, with 40 W on AM. The TS-690S also offers 50 W on six meters.

For amazingly clear reception, Advanced Intercept Point (AIP), greatly improves the receiver's dynamic range to an incredible 108 dB. An optional Digital Signal Processor, DSP-100, offers even further sound clarity by tailoring the incoming and outgoing audio passband signals.

You'll find the TS-450S and TS-690S provide truly outstanding sensitivity over the entire band. Innovative "triple conversion" also assures superior stability and accuracy, particularly above 24.5 MHz, for improved DXing.

Other refinements include: convenient split frequency operation, advanced filter functions, optional automatic antenna tuner, and 100 memory channels with flexible scanning selections.

Accessories include: PS-33 20.5A power supply, PS-53 22.5A heavy duty power supply, SP-23 external speaker, AT-450 internal automatic antenna tuner.

AT-300 external automatic antenna tuner, DSP-100 digital signal processor unit, VS-2 voice synthesizer, SO-2 TXCO, MB-430 mobile mount, PG-2X DC cable, TU-8 CTCSS encoder, YG-455C-1 500Hz CW filter for 455kHz IF, YG-455CN-1 250Hz CW narrow filter for 455kHz IF, YK-88S-1 2.4kHz SSB filter for 8.83MHz IF, YK-88SN-1 1.8kHz SSB filter for 8.83MHz IF, YK-88CN-1 500Hz CW filter for 8.83MHz IF, YK-88CN-1 270Hz CW filter for 8.83MHz IF, YK-88CN-1 270Hz CW filter for 8.83MHz IF, YK-88CN-1 500Hz CW filter for 8.83MHz IF, YK-88CN-1 500Hz CW filter for 8.83MHz IF, YK-88CN-1 500Hz CW filter for 455kHz IF

KENWOOD U.S.A. CORPORATION COMMUNICATIONS & TEST EQUIPMENT GROUP P.O. BOX 22745, 2201 E. Dominguez Street Long Beach, CA 90801-5745 KENWOOD ELECTRONICS CANADA INC. P.O. BOX 1075, 959 Gana Court Mississauga, Ontario, Canada L4T 4C2



QRX.

Albania Success

The International Amateur Radio Union (IARU) team of operators/instructors returned in early October from a successful operation in Albania. The ZA1A team was given the honor of establishing amateur radio in Albania and training 12 Albanian students to carry that seed further. During the expedition over 71,000 contacts were made. Thanks to the ZA1A project, Albania is no longer a rare DX country and will continue to be active. On October 8, the ARRL DXCC desk approved the ZA1A operation for DXCC credit. The NCDXF is aiming for the shortest ever turnaround in QSLing for any major DXpedition. They started shipping out cards as of October 26. The QSL address is NCDXF, P.O. Box 1, Los Altos CA 94023. Please include two SAE/ SASEs. TNX Erkki "Eric" Heikkinen OH2BBF, Martti Laine OH2BH and Yaesu USA.

Business on the Bands?

FCC Rule 97.113, "Prohibited Transmissions," could be changed to permit "personal business" communications, including ordering pizza by autopatch. At the recent ARRL National Convention held in Saginaw, Michigan, FCC Private Radio Bureau Chief Ralph Haller N4RH startled listeners with this proposal, which he says was in response to numerous requests from the ham community to broaden the range of amateur communications. The Commission indicated that it was open to the filing of a request for a rules change that would address certain aspects of quasi-commercial use of amateur radio spectra by hams. Among the possible changes would be: allowing hams to conduct personal and club business over amateur radio; increasing access to amateur radio for local government activities and nonprofit organizations; permitting greater latitude in the gathering and dissemination of news, even for the media, by hams through amateur radio; and permitting payments to educators who operate amateur radio stations for educational purposes. The proposal would also permit hams to retransmit other radio services, such as the Voice of America, WWV, and NOAA bulletins.

Says Haller, "As frequency managers, we feel overly bureaucratic when we have to tell you that you must not use your unused Amateur Service frequencies for non-amateur purposes. After all, the real anti-exploitation rules are those rooted in your respect for the principles for which your frequencies are made available to you, and by your good judgment." [Unused Amateur Service frequencies?] When traditional uses of the amateur bands are insufficient to "completely occupy all available amateur spectrum," amateurs

should be allowed to use "inactive" frequencies for these almost-commercial operations. This would be on a secondary, noninterfering basis with all other amateur radio communications. These secondary communications would be limited to areas falling under FCC jurisdiction, and where international regulations do not take precedence. The question is: What are the implications of this proposal, and if such a proposal were accepted, how might it change amateur radio? TNX W5YI Report, Vol. 13, Issue #20, Westlink Report, No. 611, and others.

Museum Station W4BFB

On Saturday, November 2, the Amateur Radio Education Center at Discovery Place, Charlotte's Science Museum, North Carolina, opened its doors. Opening on the same day were an OMNIMAX Theatre and America's largest Spitz Space Voyager Planetarium.

Station W4BFB, under the direction of the Mecklenburg Amateur Radio Society, invites and encourages all licensed hams to use this fine equipment.

The Science Museums of Charlotte accept tax deductible contributions for the purchase of more radio equipment and station supplies. Contributions also enable them to conduct radio license classes. With a contribution of \$100, your QSL card is permanently sealed in plastic and mounted on a wooden panel inside the station for all to see.

For more information, write Science Museums of Charlotte, Inc., 301 North Tryon Street, Charlotte NC 28202 or call (704) 372-6261.

Ham Arrested for Owning Ham Gear

Eric Dobrowansky KA2YKC has been indicted by a New Jersey grand jury on charges of having amateur radio gear in his car that can receive police dispatch channels, which violates New Jersey Statute A2A 124-4. The police channels are adjacent to the 2 meter band. Dobrowansky was arrested late last year by the Cranford police while trying to assist that department in its hunt for a jammer of its police radio communications. His mobile ICOM IC-901 transceiver receives on the frequencies of 136-174 MHz.

The indictment angered the New Jersey amateur radio community. New Jersey hams were already involved in a major political battle to overturn the 30-year-old law under which KA2YKC was charged. The replacement measure, New Jersey Assembly Bill A-3044, or the "Mendelsohn Law" after ARRL Hudson Division Director Stephen Mendelsohn WA2DHF who has been spearheading its passage, would make possession of mobile scanners a criminal offense only if the device was used in

conjunction with the commission of a crime.

While hams in the community are deciding what to do, or have perhaps already engaged in doing some of the ideas they have thought of (picketing the P.D.? getting on "Inside Edition"? forming a motorcade equipped with banned gear and driving around town?), Eric Dobrowansky KA2YKC has refused a court plea bargain that would have permitted him to enter a no-contest plea. Instead, he has elected to demand a jury trial. He is represented by ARRL Volunteer Counsel John Norton N2IOB. If convicted, Dobrowansky faces up to a year in jail and several thousand dollars in fines, or both. TNX Westlink Report, Number 610.

Let's Talk Radio

A growing number of TVRO (satellite dish) listeners have been tuning in and discovering a very intriguing audio subcarrier. This audio show is called Let's Talk Radio, and operates every weeknight from 6 p.m. Eastern till past 2 a.m. (9 a.m. till 2 a.m. on weekends). It features live call-in discussions about amateur radio, TVRO, and shortwave listening, along with a wide array of regular talk show hosts covering just about any topic (usually between 9 p.m. and midnight). Operated by Jim Bass of Syracuse, New York, the listening audience covers most of North America! You can tune into the show by looking at Spacenet 3, channel 21 (S3-21). You'll probably see a scrambled picture, so just turn off or unhook your videocipher unit, tune into the 6.2 MHz audio subcarrier, and join in the fun.

In addition, Jim has an HF receiver at his home which he uses to uplink various amateur radio nets to the satellite subcarrier. Currently he uplinks the ATV net every Tuesday night at 9-10 p.m., various swap nets (usually between 8-9 p.m.), and the weekend TVRO HF net. Anyone who would like more information, or who would like Jim to uplink your net or special activity, should contact Jim Bass, c/o Let's Talk Radio, P.O. Box 254, Syracuse NY 13215. Or call him at (315) 673-3752.

Tropical Hamboree

Every ham is encouraged to bring a young nonham to the Youth Forum on Sunday, February 9, at the Tropical Hamboree in Miami. Carole Perry WB2MGP, famous teacher of amateur radio to young people and conductor of the Youth Forum, also needs good speakers and presenters under 18 years of age. Write Carole at P.O. Box 131646, Staten Island NY 10313-0006. (If necessary, you may call Carole at 718/983-1416.) For information on the Hamboree, write Chairman Evelyn Gauzens W4WYR, 2780 NW 3rd St., Miami FL 33125.

LETTERS

From the Hamshack

Orville Gulseth W5PGG, Minnetonka MN I was thinking about sending a subscription to 73 to my grandson, who is nearly 13 years old and just getting started in ham radio. (This is the third generation of hams in the Gulseth family.) Then after I saw the picture of WK3N's QSL card on page 87 of the September 1991 issue of 73, I decided not to. That spoiled an otherwise very good issue.

Orv, in a few months your grandson will discover girls all by himself and we'll get the subscription from him. You must have a great time censoring all his newspapers and magazines and keeping him away from the TV. Imagine what would happen if he ever saw Murphy Brown! ... Wayne

W.E. Beckman WA9JIE, Buffalo IL I have a problem I haven't been able to resolve and am now requesting the help of the amateur fraternity. It's the computerized equipment in my Lincoln Town car that puts out millions of harmonics, and makes a royal mess on my 10 meter HR-2600 transceiver. I haven't dared try my Icom 730.

Remedial steps included good grounding of the equipment to chassis, running RG-8/U coax directly from the car battery into the transceiver with ground strap to coax shield near both the battery and rig. No success. I have put ferrite beads on all power and speaker leads inside the rig. Still no success. (Ran out of beads and could not do the mike leads.)

With the computer chip becoming more and more prevalent in our society, more problems are going to arise. Hopefully some of the hams out there have found a tried and true way of getting rid of all this chirping in their mobile rigs and would like to pass that information on. I'd hate to have to build a Faraday cage around the darn thing; I'm hoping to find an easier solution through my fellow amateurs.

Wolfie, my Toyota Previa van is marvelously silent and handles better than the Lincoln. That's one way to cure all that hash....Wayne

Mark Cronenwett KA7ULD/6, Santa Clara CA After being inactive for several years, I am very happy to see that you are still around. Your editorials are the very first part that I read then and now. I can see that things must not have changed much.

Your editorial in the September issue was great. The part about clubs was excellent. I remember when I joined the local club in Montana. At 17, I was the youngest member; the next closest was about to retire. I didn't like it much after a while.

I have no problem with heights and climbing towers, and I am also very helpful by nature. So I found myself doing a lot of tower work for all of the members of the club who suddenly found they couldn't do it for themselves.

Now I am debating about joining a club or not. I have noticed on the local repeaters that no one will talk to you if you don't belong to the club or group. I originally stopped because I was getting harassed for being a pirate station. Fortunately, that hasn't started again.

Mark, what did you get in return for climbing towers for the geriatrics, a hearty handshake? If they make it worthwhile in some way, no problem. You don't owe 'em free work. Same thing with a club... if it's fun, then join. It's that simple. If it isn't fun, forget 'em. And if they don't want you on their repeater, put your own on, and don't let 'em use it. No, better, send me their calls and I'll print 'em in my new Ham Hall of Shame.... Wayne.

Kevin KD4CNH, Key West FL I can't begin to tell you how much I enjoy your editorial in 73. I think you speak for the majority of us new and future hams. I love the part about the fogies. It reminds me of the "I had to walk five miles to school, uphill both ways, always three feet of snow on the ground," saying. I'm an avionics technician for the Navy, and agree with you when you say most don't know what they are talking about. I just believe if you can't say good things about a person, don't say anything. If you're ever talking Florida, give me a call on 10 meters. The 2510 is always scanning! And I love to talk; but make sure you have some time to spare!

Kev, baby, if you don't have anything good to say about a person, write an editorial.... Wayne

Robert Dickson N4UBK Mr. Green, if it was not for your efforts, I would have been "out of there" a long time ago. Did you know that 73 Magazine is the only ham publication in the military bookstore on Ramstein AFB, Germany? I read only 73, beam [?] and Funk Amateur, which are excellent mags, but if I had to pick one, it would be your 73. Keep up the hard work.

Don Norman AF8B, Elyria OH The nocode Technician license is changing amateur radio rapidly. Although a recent *QST* analysis says that 90% of new exams are for no-code, it doesn't fit my experience. Seems more like 40% of total exams to me.

Almost all no-code Techs that I have met are working on the code, and I have had two pass their 13 wpm in VE sessions I've worked.

If the hobby is to grow, we need more VE sessions. No matter where a session is held, candidates appear. I have assisted in three sessions in Gilmer County, West Virginia, and no session has had less than 10 candidates.

I suggest 73 magazine do some material on 6 meters. This was a lot of fun in the late fifties. Suppose a 6 meter rig like the Uniden 2510/2600 were available. Seems like a natural for the no-code people.

Norm, ol' boy, I've been hoping that the last ham on 6m would write something for Radio Fun so we'd get more activity there. It's a wonderful band.... Wayne

NM You [Wayne] inquired in your note how I had been received on the air. This is hard to quantify. I can say that nobody has been openly hostile to me; I've head a number of derogatory remarks about us "codeless Techs" voiced on the air among some of

the "old-timers." They don't think we can operate correctly. Believe me: All the nonsense and bad procedure isn't just on 20 meters! I don't think most of these know-italls could pass a test on the FCC regulations, much less Morse code! All of my QSOs have been on 2 meters so far, and I'd say the "friendly vs. unfriendly" has been about 50-50. As I say, nobody has been openly hostile, but I've been given the brush-off more than once. I find that the other "codeless Techs" are always eager to find a friendly voice. I might add that while this part of the country is sparsely populated, we've got a lot of 2 meter repeaters available for use on the surrounding mountain tops and a couple of linked systems, one that stretches from Texas to California. The result is that I hear a surprising amount of activity in the "scan" mode.

As far as reception in other areas, that hasn't been extremely warm either. I don't have any close friends among the local amateur community, but a lot of them know me on sight and now know I am licensed. Nobody has invited me to a meeting of the local club. I went to the local hamfest a few weeks ago and mostly all who would talk to me were selling something. I did run into a guy I took the examination with and he seemed to be glad to have someone to hold a conversation with.

There was one notable exception. I walked up to the ARRL booth and introduced myself to the section manager, Joe
Knight W5PDY. He extended to me what I
thought was a heartfelt welcome to amateur radio. (I've heard Joe on the air a lot,
on 2 meters, and running the net on HF,
and I think he is a genuinely nice guy.) I
guess the ARRL isn't all bad, but we knew
that anyway.

In general, I think a lot of these oldtimers don't realize the value to the hobby a lot of us "codeless Techs" could be. Just think of the repeaters, satellites, and other high overhead goodies our money could help finance. Your magazine might become as thick as the Japanese ham magazine you mentioned in one of your editorials. To give you a little bit of my technical background: I've operated my own two-way radio shop, ran a telephone construction company, consulted for AT&T Long Lines and Mountain Bell in the common carrier microwave area. I engineered and built a lot of the private and industrial microwave systems in the southwest. I've done a lot of broadcast engineering work, including building an FM station from the ground up in El Paso, Texas. I've had, along with all this, extensive experience in the data communications field.

No, not everybody has had the background that I have had, but just think of the computer hobbyists out there who could add their knowledge to the pool.

As far as operating on the ham bands, right now I'm confined to 2 meters. My next step is to get involved with packet. I've got an IBM compatible computer already, so all I need is a TNC. I don't know about ATV; I don't have anything worth looking at, and nobody would want to look at me! I would like to explore the microwave region and use the amateur satellites, having had a lot of experience in those areas. I've got mixed feelings about trying HF. Look at the people you have to associate with down there! I'm glad we of the sub-human species have people like you out there beating the drum for us.

Ed Libera, Jr., WT1W, Palmer MA I have been licensed for one year now, having attained the Extra class license in just under seven months.

I read 73 every month, and I find that between the articles and columns, spiced with just enough advertisements, your magazine is a very good buy for \$2.95. I don't want to subscribe, however, because I like to visit the YL who runs the local newsstand.

Your editorials, I find, do illustrate some of the nonsense that I have already observed in my new-found hobby. It's an ugly thing, the fact that some hams have been operating for so many years in the same modes, on the same bands, talking to the same people about the same things. Just listen to 75 meters AM, you'll find some don't even acknowledge the existence of SSB. Then you have the politicians, schizophrenics, drunks and dopers. Why does such an enjoyable hobby attract such weirdos?

I know people who spend all their air time on either 2 meter packet or windbag repeater rag-chewing, always talking about the same things. I get sick of being told that if I buy UHF and microwave equipment I won't have anyone to talk to. Then you get these guys who hear new operators on local repeaters and yell at them rather than trying to coach them.

I have been nominated for vice president of our local club, and will probably be elected. All the older members want someone younger (I'm 33) to have a place in club management. I am sworn to get new members and educate new hams, and to get these guys to talking about things besides "my dog's cataract operation."

Kathleen Smith VE3WKW, London, Ontario I look forward to getting your magazine every month at the newsstand. I love your editorials. I find that there is a general lack of enthusiasm with our local hams when it comes to newcomers or interested prospects, so you are correct. Not much of a surprise!

I am a newcomer to the radio hobby, but it seems to me that with an army of retired hams locally, there could be some effort to push our hobby a bit and lend a hand to newcomers.


At my radio class there were only two used rigs for sale, and no accessories at all. No dealers showed up to show off new equipment or even drop off catalogs. I think that a list of used equipment could have been compiled from the local repeater or from the local ham club.

I expected a visit from the president of the local radio club to round up new members, but this opportunity was missed as well. I must admit that some members of the 2 meter club showed up and were well received, so someone is doing some thinking.

One suggestion I would make is that amateur radio students could be paired with older, more experienced hams to help them find and get their stations running. Not to mention a chance to pass on all that knowledge before it is lost to the Silent Key Patroll

I am temporarily inactive due to an illness and financial setback that forced me to liquidate my station, but as soon as I am able, I will be back on the air. The questions still stand, though: What kind of old rig is dependable, who do I buy it from, and how do I keep it running? Better yet, who will take the time to explain?

The MM-3 Morse Machine is...



ithout a doubt, the MM-3 Morse Machine from AEA is the ultimate keyer. Whether

The Ultimate Keyer!

no better memory keyer available.

ust look at these memory keyer features:

- 20 "soft-partitioned" memories (8K standard, expandable to 32K).
- Complete adjustability of your Morse signal dot & dash length, letter & word spacing, and more.
- Straight, Bug, Iambic, and Curtis A&B™ keying modes so you can use the MM-3 just like you've used other keyers in the past.
- Enter commands via the keypad or from a computer through the MM-3's serial port (optional).
- Automatic serial number generation and insertion.
- Paddle reverse command to accommodate different types of paddles.
- Common command list on the front panel for quick and easy operation.
- Real-time or automatic memory spacing.

you're a contester, DX chaser or ragchewer, there is In addition to these features, the MM-3 is also a ■ full-fledged Morse trainer with four training modes:

- DX Contest Simulator practice realistic CW contesting without going on the air!
- QSO Simulator practice realistic rag-chews without going on the air. Great tune-up for license class upgrades.
- Random four-letter word generation with increasing speed.
- Random letter generation.

/ ith a computer, you can check your copy or V download a specialized training session into the MM-3's memory!

hese are only some of the best features of the MM-3.

o find out more, see your AEA Authorized Dealer or call the AEA InfoLine at 1-800-432-7388.



P.O. Box C2160/2006 196th St. S.W. . Lynnwood, WA 98036-0918 Tech Support (206) 775-7373 • Office (206) 774-5554 • CompuServe ID 76702, 1013

All stated specifications are subject to change without notice or obligation © Copyright 1991 by Advanced Electronic Applications, Inc. All Rights Reserved.

The Simple TX TX

The perfect companion for the SupeRX receiver!

by Bruce O. Williams WA6IVC

Per ver since I introduced the Simple Super per ver since I introduced the Simple Super per ver years looking for a companion transmitter at every hamfest I attend. The transmitter must have 2-3 watts output, provide reasonable performance and cost, and be suitable for portable or backpacking use with the Super X. It must also be able to operate on any band from 80 to 20 meters. And now it exists—the Simple Texas Transmitter (TX TX). It produces 1.5-2.5 watts on any one of four bands, is simple to build, and can be put on the air in about two hours.

After developing the Simple TX TX, I have a real sense of accomplishment. It only oscillates where it should, and it's not a particularly exotic design. It uses a basic oscillator/ driver/amplifier scheme. There are a couple of improvements over the classic circuits, but by and large, it is a perfectly straightforward application of several proven circuits. Refer to Figure 1 for the schematic. Q1 is a bipolartransistor Pierce crystal oscillator. A tuned output is desirable in a crystal oscillator to maximize power output and reduce harmonics. However, in the Simple TX TX, unlike most circuits, the resonant circuit, T1, is in the emitter of the transistor. This provides the necessary stability and purity of the signal I wanted.

I tried the microminiature 10.7 MHz IF transformer in the collector circuit initially, and attempted to take the oscillator output from the secondary of the transformer, but discovered that the output of the oscillator was too low, requiring an additional stage to drive the final amplifier. With the resonant circuit in the emitter, the output of the oscillator, taken at the collector, is about 4 Vpp, and it does not exhibit the distorted sine wave that many crystal oscillators do.

The oscillator collector voltage is regulated at 5 volts by U1, a subminiature 78L05 voltage regulator rated at 100 mA. Since the collector current of Q1 is only about 10 mA, there is little stress on the regulator. Keying is accomplished by controlling the 12 volt input to the regulator via Q4. This arrangement creates a smooth keying characteristic, without clicks or other problems.

Q2 is a conventional buffer/driver. The 2N2222A is capable of driving the final amplifier to about 1.5 watts with 12.0 volts, and over 2.0 watts with a 13.5 volt supply. Q2 is

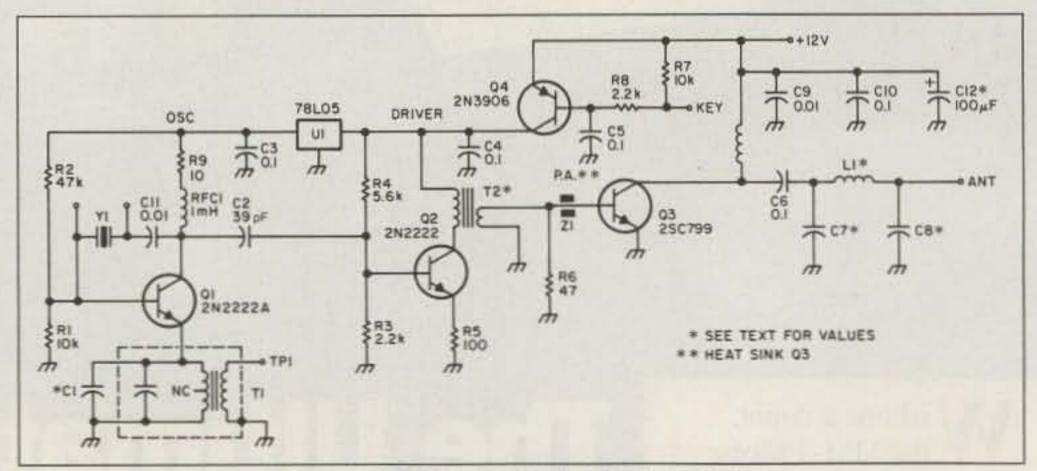


Figure 1. Schematic for the Simple TX TX.

keyed with the oscillator by Q4. T2 is a wideband balun transformer that drives a conventional class C final amplifier, Q3. Because of the nearly pure sine wave output of the oscillator, the output from the PA is clean and free from distortion.

The simple output filter (L1, C7 and C8) attenuates harmonics, but provides no impedance matching. It is taken directly from the ARRL's Solid State Design, a book by Wes Hayward W7ZOI and Doug DeMaw W1FB (1986). Because the output power is less than 5 watts, this filter provides sufficient filtering to meet FCC spectral purity requirements.

There are several good bipolar amplifiers available that could be used for Q3. The 2SC799 is

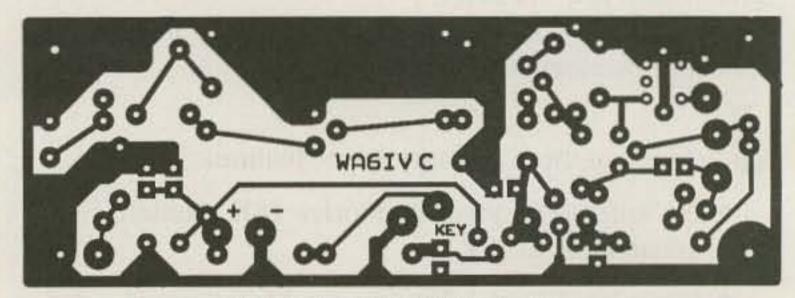


Figure 2. The PCB foil pattern.

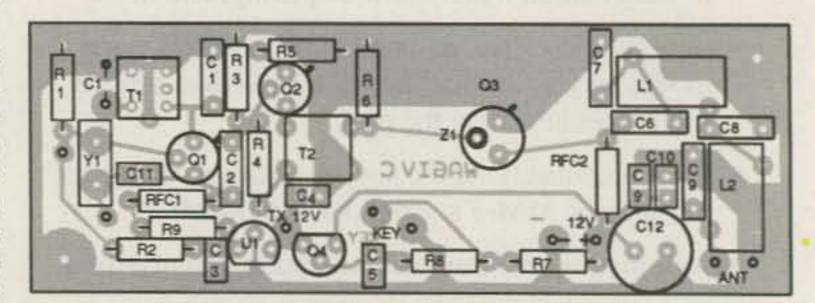


Figure 3. Parts layout for the Simple TX TX.




Photo. The simple TX TX.

MFJ SWR Analyzers

MODEL MFJ-297

BAND SELECT

MFJ's innovative new SWR Analyzer™ gives you a complete picture of your antenna SWR over an entire band — without a transmitter, SWR meter or any other equipment!

All you do is plug your antenna into the coax connector, set your SWR Analyzer™ to the frequency you want and read your SWR.

Setting up and trimming your antenna: Super simple and super accurate

You can instantly find your antenna's true resonant frequency right at your feedline -- that's something a noise bridge just can't do.

You can monitor SWR changes as you adjust your beam or vertical — you'll know right away which way to adjust it.

You can shorten or lengthen your dipole and see the effect immediately.

The MFJ SWR AnalyzerTM is battery operated and handheld size so you can take it right to your antenna. It makes it sooooo easy to work on your antenna until it's just the way you want it.

Create your perfect multi-band antenna

You can instantly check multi-band dipoles and trap verticals to see if the low SWR points are where you want them and adjust your antenna until they're right.

Mobile Antennas made easy

You'll find the perfect adjustment for your mobile whip in seconds by actually seeing the SWR as you pull the whip in and out without transmitting.

You can easily find the ideal place on the car for your mobile antenna by checking different spots with the SWR AnalyzerTM.

All kinds of uses

You can see how the SWR varies over your entire band and quickly find your usable 2:1 SWR bandwidth.

You can see your SWR change as you drive under an overpass and see how mobile whip flutter affects SWR.

You can see what happens as you swing your beam toward the power line or away from your tower.

You can see how rain or snow affects your beam.

You can tune up your antenna tuner

You can check the SWR of the input to

your linear amplifier.

You'll find all kinds of uses for this totally

self-contained handheld unit that'll revolu-

tionize how SWR is measured.

Super Value: Several Instruments in One

You get a super value because several instruments are combined into a single portable handheld unit.

It has a low distortion RF generator that covers 10-160 meters, an SWR bridge that gives forward and reflected components and a computing circuit that automatically computes the SWR and displays it on the meter.

Everything is automatic. All you do is set

MFJ-207 \$ 95 the frequency and read SWR. It also has a frequency counter output so you can connect a frequency counter for precise digital readout.

Use 9 volt battery or 110 VAC with MFJ-1312, \$12.95. 7½" x 2½" x2½".

The best way ever to measure SWR

Here's the best way ever to measure SWR

. . . so get yours today!

MFJ VHF SWR Analyzer™

MFJ-208

If you operate 2 meters this MFJ-208 VHF SWR Analyzer™ helps get your antennas in tip-top shape. Just plug in the coax to find the SWR of any antenna from 142-156 MHz. Use 9 volt battery or 110 VAC with MFJ-1312, \$12.95.

NEW . . . Two Models for Commercial Radio!!

MFJ-217 covers 30-50 MHz; MFJ-218 covers 150-170 MHz. These are only \$149.95 each.

MFJ 600 MHz 10 Digit LCD Frequency Counter

A perfect companion for MFJ's SWR Analyzer™

\$189°5

FREEZE STATE OF COOL STATE OF STATE OF

Add this handy
MFJ-346 frequency
counter to your station and get high accuracy frequency
measurements to 600
MHz with 10 digit
precision. It's also

compatible with the MFJ SWR Analyzers and Antenna Bridge. Large quarter-inch LCD digits make reading easy. These high contrast LCD digits don't wash out in bright sunlight like LEDs do — they're actually easier to read the brighter the light.

Four gate times let you select the resolution you need -- selecting a 1 second gate time gives you 1 Hz resolution. Has high accuracy 1 ppm 10 MHz crystal time base with adjustable calibration.

Uses high speed ASIC and custom LCD technology. 3-7/8 x 1-3/8 x 5-1/4 inches. Uses 9 volt battery or 110 VAC with optional MFJ-1312B, \$12.95.

MFJ-247 SWR

MFJ's newest SWR Analyzer™
has built-in 10 digit LCD frequency
counter -- makes reading SWR easier
than ever.

New! MFJ-247



\$189°5

You can use the new MFJ-247 as an SWR Analyzer™, as a sensitive high accuracy 150 MHz frequency counter and as a signal generator.

It has high contrast LCD digits that don't wash out in bright

Analyzer™ with LCD frequency counter

sunlight like LEDs do - they're actually easier to read the brighter the light.

Reading SWR is automatic. All you do is plug in your antenna, set your MFJ SWR AnalyzerTM to the frequency you want and read your SWR — it couldn't be easier!

The MFJ-247 is battery operated and handheld size so you can take it right to your antenna and work on it until it's just the way you want it. Reads SWR 160-10 Meters.

You can instantly find your antenna's true resonant frequency right at your feedline — that's something a noise bridge just can't do.

You can monitor how SWR changes as you adjust your beam or vertical -- you'll know right away which way to adjust it.

You can shorten or lengthen your dipole and see the effect immediately.

You'll find all kinds of uses for this totally self-contained handheld unit that has revolutionized how SWR is measured.

Has separate BNC input connector for use as high accuracy frequency counter. Counter has 1 ppm 10 MHz crystal time base; .01, .1, 1, 10 second gate times; .1 Hz resolution. Uses 6 AA cells or 110 VAC with MFJ-1312, \$12.95. 4 x 1¾ x 7½ inches.

Nearest Dealer/Orders: 800-647-1800 Technical Help: 800-647-TECH(8324) FAX: (601) 323-6551



Add \$5 each shipping/handling; © 1991 MFJ

CIRCLE 86 ON READER SERVICE CARD

T2 Values					
Band	Primary	Secondary			
80m	5 T No. 28 enam.	1 T No. 24 enam.			
40m	5 T No. 28 enam.	1 T No. 24 enam.			
30m	4 T No. 28 enam.	1 T No. 24 enam.			
20m	3 T No. 28 enam.	1 T No. 24 enam.			

Output Filter Values					
Band	C7, C8	L1			
80m	750 pF	21 T No. 24 on T-50-2			
40m	470 pF	14 T No. 24 on T-50-2			
30m	300 pF	12 T No. 24 on T-50-2			
20m	210 pF	12 T No. 22 on T-50-6			

readily available at low cost. It was commonly used as an output amplifier in CB rigs, and is capable of up to about 4 watts. Of course, the 2N3866, 2N4895, RCA 4013, or any of several other TO-5 configured transistors can be used. The MRF 472 and MRF 476 are also usable with a slight change in pinout.

The Simple TX TX design is very forgiving. You can substitute parts of different values for almost any of the components shown. The only critical parts are the 10.7 MHz transformer, T1, and the output filter components. I tried several different values for RFC1 and RFC2, and the effect on performance was minimal.

Construction

I built the Simple TX TX prototypes using printed stripboard (see the table for sources of parts). This product is easy to use, and not expensive. So-called "ugly construction," or what Zack Lau KH6CP/1 now calls "ground plane" construction, is another option. I personally have never had much luck with this approach, but I know of many home-brewers who do very well using this technique. However, a printed circuit board is available at a reasonable price (see the table). Figure 2 shows the etching pattern for the circuit board, and Figure 3 shows component placement. You can get a complete circuit board kit from MXM Industries. I recommend using the available printed circuit board, since it speeds construction and makes it difficult to "garf" up the circuit.

Start your construction by installing the power supply capacitors and keying circuit components, and the 5 volt regulator, U1. Don't make the mistake of attempting to complete the entire transmitter before testing the individual circuits. Build one stage and check it out before going to the next. Troubleshooting the entire transmitter will drive you nuts, and there is a strong likelihood that you will damage some of the components in the process! After assembling the regulator and keying circuit, make sure that the output of U1 is approximately 5 volts (typically 5.02 volts), and that the keying circuit operates properly. Only after this crucial step should you continue.

Install the components of the oscillator (R1, R2, R8, T1, C1, RFC1, Q1, C2) and verify that the oscillator is operational before continuing to the buffer/driver, Q2. Tune T1

for the best sounding signal, not necessarily the signal with the most output. Check that when the oscillator is keyed there are no key clicks or other anomalies during keying. You can

monitor the output of the oscillator on a ham band or general coverage receiver. If you have a frequency counter or oscilloscope, a small piece of component lead can be soldered into the board at TP1 to allow confirmation of the proper signal. Don't be surprised if the frequency of oscillation is a little above the frequency indicated on the crystal (1-2 kHz). It's easy to tune the output of the oscillator to the frequency you desire later.

Extra Adjustment for 20 Meters

T1 is a microminiature (7mm) 10.7 MHz IF transformer. To make the transformer resonant on the particular band of interest, a padding capacitor must be added across the 3-pin primary. Different values for capacitor C1 for operation on the 80, 40, 30, and 20 meter bands, respectively, is given in the parts list.

Although the value for the padding capaci-

tor is shown as 27 pF for 20 meter operation, some modification to T1 is also required. There is a small ceramic capacitor mounted in the base of the transformer. This capacitor must be *carefully* removed before you install the transformer on the circuit board.

Carefully break the capacitor in half, using a very small, sharp X-ACTO® knife, and pull the two halves out. Do not try to pull the halves from the transformer base. First, carefully cut the leads connected to the halves, then remove the halves.

Check continuity between the two outboard pins on the 3-pin side of the transformer. If there is no continuity, the transformer must be replaced. With this capacitor removed, T1 will be resonant at 20 meters with the addition of the 27 pF capacitor as C1.

The value of 39 pF for C2 limits the output of the Simple TX TX to about 1.5 watts with a 12 volt supply. If you wish to increase or decrease the output, some experimentation with C2 will be required. I found that if the value of C2 is as high as 100 pF, both Q2 and the output transistor will exhibit extreme heating, and shortly destruct! I found that the usable upper-limit value is about 51 pF.

Winding T2

T2 is a broadband transformer wound on a

	Parts List	
C1 C2 C3,4,5,10 C6 C7,8 C9,11 C12 D1 Q1,2 Q3	20m, 27 pF; 30m, 18 pF; 40m, 51 pF; 80m, 330 pF 39 pF 0.1 μF, 50V 0.1 μF, 200V 470 pF 0.01 μF, 50V 100 μF, 35V 36V zener diode 2N2222A 2SC799 or equi.	silver mica or polystyrene silver mica or polystyrene monolithic monolithic silver mica monolithic electrolytic 1N4754 or equi.
Q4 R1,7	2N3906 10k, 1/4W	carbon
R2 R3,8	47k, 1/4W 2.2k, 1/4W	carbon
R4 R5 R6	5.6k, 1/4W 100 ohm, 1/4W 47 ohm, 1/4W	carbon carbon
R9 RFC1	10 ohm, 1/4W 1 mH	carbon RF choke
RFC2 T1 T2 U1	47 μH 10.7 MHz microminiature IF transformer wideband balun core 78L05, 5V	RF choke Mouser 42IF222 or 42IF223 BN-43-2402 regulator
Y1 Z1	HC-18 crystal, 32 pF parallel FB-43-201	select for frequency ferrite bead

Printed stripboard may be ordered from Dick Smith Electronics/American Electronics, P.O. Box 468, Greenwood IN 46142. (800) 872–1373.

Transformers are available from Mouser Electronics, 2401 Hwy. 287 North, Mansfield TX 76063. Tel. (817) 483-4422; (800) 346-6873.

For transistors and balun cores, you may contact Danny Stevig KA7QJY, P.O. Box 7970, Jackson WY 83001. Tel. (307) 739–1634, evenings.

A drilled and plated circuit board is available from FAR Circuits (N9ATW), 18N640 Field Court, Dundee IL 60118. Price \$4.50 plus \$1.50 S&H.

You may also obtain a complete circuit board kit, which includes all board-mounted components and a crystal on the QRP calling frequency for the selected band, from the author at MXM Industries, Rt. 1 Box 156C, Smithville TX 78957. Tel. (512) 237–3906. Price for the complete kit with crystal is \$32.95 plus \$4.00 S&H. Texas residents add sales tax.

A complete transmitter/receiver kit on a single board (uses the SupeRX receiver) is available for \$79.95 + \$4 shipping.

TWO NEW MODELS

ULTRA HIGH SENSITIVITY

FIND FREQUENCIES FAST LOCATE RF SOURCES CALIBRATE EQUIPMENT. ANTENNAS, CIRCUITS

 2 INCH LED BAR GRAPH BRIGHT RED DISPLAY SHOWS THE RELATIVE RF SIGNAL STRENGTH OF INPUT SIGNAL (NO BACK LIGHT REQUIRED)

- SWITCH SELECTABLE DOT OR BAR GRAPH
- ALL MODELS COMPATIBLE WITH MFJ ANT ANALYZER
- 9-12 VDC AUTO-POLARITY POWER INPUT - WILL ACCEPT DC POWER PLUG CENTER NEG. OR POS.
- WHILE CHARGING NI-CAD BATTERIES- COUNTER CAN BE USED OR SWITCHED OFF
- StarCab™ **ALUMINUM CABINET**

ALL PRICES INCLUDE FACTORY **INSTALLED NI-CADs &** 110VAC ADP/CHARGER



BAR GRAPH - COUNTERS

TWO NEW MODELS 1-1500 MHZ & 1-3200 MHZ

- 3-5 HOUR PORTABLE OPERATION WITH STANDARD FACTORY **INSTALLED NI-CAD"s**
- 3 GATE TIMES
- 1PPM TCXO TIMEBASE
- DISPLAY HOLD SWITCH WITH INDICATOR
- FULL YEAR LIMITED WARRANTY
- BRIGHT RED LED DIGITS (NO BACK LIGHT REQ'D)
- DESIGNED & 100% ASSEMBLED IN USA

MODEL 15-BG 1 MHZ - 1.5 GHZ. . . . \$220.

MODEL 35-BG 1 MHZ - 3.2 GHZ. . . . \$265.

FREQUENCY COUNTER



1-500

RANGE - MHZ

MAX INPUT + 15 dBm







\$250.

#2500 10HZ - 2.4GHZ \$210.

FREE CARYING CASE & TELESCOPING ANTENNA WITH PURCHASE OF MODEL 35-BG, 15-BG OR 3500 FREE CARRYING CASE WITH PURCHASE OF MODEL 1500HS OR 2500



ANTENNAS

#CC-90

#TA-90 Telescoping BNC antenna . . . 12.00 #TA-90-L Telescoping-elbow BNC 15.00 #RD-150 150 MHZ Rubber Duck BNC. . . 16.00 #RD-2750 27 & 50 MHZ 11" RD-BNC 28.00 #RD-450 450 MHZ Rubber Duck-BNC. . . 18.00 #RD-800 800 MHZ Rubber Duck-BNC. . . . 29.00 **MISC**

#DC-690 12VDC Auto adaptor/charger . . . 9.00

Black vinyl zipper carry case . .12.00

PROBES

#LP-22 Probe, Low Pass/Audio. \$22.00 use with 2500 & 3500. Attenuates RF noise. #P-110 Probe, freq counter or. . . . 39.00 scope use, 1X, 10X. 200 MHZ scope use. **BNC INTERFACE CABLE** #BNC-18 18" 50 Ohm cable. . male BNC ea. end #BNC-RCA Adaptor,2.00

F-BNC to M-PHONO

ORDERS & INFORMATION 305-561-2211

ORDERS ONLY - TOLL FREE 800-638-8050



TERMS: Shipping-handling charges for Florida add \$4 + tax, US & Canada add 5% (\$4 min, \$10 max), all others add 15% of total. COD fee \$4. Payment by VISA, MC, DISCOVER, COD for CASH or M.O. Prices & specifications subject to change without notice or obligation.



STARTEK INTERNATIONAL INC

398 NE 38th ST., FT. LAUDERDALE, FL 33334 PHONE (305) 561-2211 FAX (305) 561-9133

CIRCLE 247 ON READER SERVICE CARD



BN-43-2402 binocular balun core. I start winding T2 by putting the secondary 1-turn winding on first-1 turn of #24 enameled wire for operation on the 80, 40, 30, and 20 meter bands-then I wind the primary over the secondary.

The turns ratio for the primary winding varies with the particular band. For 80 and 40 meters, it's 5 turns of #28 enameled wire; for 30 meters, it's 4 turns of #28 enameled wire; and for 20 meters, it's 3 turns of #28 enameled wire.

The primary leads should come out of one end of the core, and the secondary leads out of the other end of the core. The balun core is extremely small, and the holes through the core are also small. If you have to use larger size wire, you may have problems getting all the turns on. You can use a larger balun core, of course, but some experimentation with turns and turn-ratios will be required. If you don't have a binocular type of core, a broadband toroidal transformer can be substituted. Solid State Design gives information for using toroidal cores as broadband transformers.

Output Filter

The final power amplifier, Q3, is a straightforward configuration which you may recognize as about standard for most QRP transmitters. The value of RFC2 is not very critical. I have tried values from 15 μH to 1 mH with little effect on performance. I found that the 1 mH value reduces the output a little, just because of the additional resistance of the winding in the higher value. Values from 25 to 100 µH will work fine. D1 is a 36 volt zener diode that protects Q3 from damage in the event an antenna is not connected when the transmitter is keyed.

Testing and Operation

If you have followed my suggestions about assembling each stage separately, by the time you finish construction, the transmitter will be ready to use. A few preliminary tests are a good idea, however. NEVER test the transmitter without a dummy load (of at least a 5 watt rating). If you don't have a suitable dummy load, you can construct one by placing three 150 ohm, 2 watt resistors in parallel, or by using any number of combinations. Although I have a 10-1000 watt dummy load, I generally use a small, calibrated SWR/

wattmeter with a home-built dummy load. I find that my commercial dummy load/ wattmeter is poorly calibrated at low power levels, showing less than a watt when the actual power is over 1 watt. One sure way to get a good estimate of output power is with an oscilloscope.

It is essential, even at low power levels, to use a heat sink on the final amplifier. In fact, it may be a good idea to put a heat sink on Q2, since it does carry a heavy burden in this design. Although during tune-up the final amplifier may seem to be running cool, when it is mounted in a cabinet, the circulation of the cooling air may be impaired. In the same vein, be sure to install a ferrite bead, Z1, on the base lead of the final amplifier.

It is possible to VXO the crystal a little by placing a capacitance across it. Don't expect too much of a shift, however. Maybe just 2-3 kHz. Remember that the tuning capacitor must be isolated from ground. I use a DPDT switch with a center OFF position, and connect the two center connections across the crystal. In the center OFF position, no capacitance appears across the crystal, and the frequency will be whatever the crystal generates. I placed two capacitors across the other two poles, so that if the switch is in one position, that capacitor controls the frequency, and if it's in the other position, the second capacitor controls the frequency. If you can't get the frequency where you want it with a fixed capacitor, there is room on the switch to mount a small variable capacitor to fine-tune it.

Good luck with your Simple TX TX! The project is so simple that you should not experience any major difficulties. If the darned thing doesn't operate right off, check your wiring for solder bridges, and see that the components are in the right place. With the Simple SupeRX, no problems have been reported to me apart from two isolated part failures not the fault of the design. If you think you have a problem that I might be able to help you with, or if you just want to talk about it, please do not hesitate to write or even call.

You may contact Bruce O. Williams WA6IVC at MXM Industries, Rt. 1 Box 156C, Smithville TX 78957. Please enclose an SASE.

GO WITH THE WORLD LEADER IN LOGGING SOFTWARE!

The WB2OPA LogMaster

HF Logging System for PC Compatibles

- QSY and Send DX Spots From DX PacketCluster Window.
- Kenwood, Icom, and Yaesu Rigs Supported.
- ♦ Import K1EA CT (Or Any Other Format Upon Request).
- Auto "Needs" Indicator As You Enter Log Information.
- Used By The Gordon West Radio School.
- Featured At The W5MIR Space Exhibit.
- Simple To Operate, Full Featured, and Very Powerful.
- ♦ 30 Day Money Back Guarantee.

\$69.95 Complete,

Demo Disk \$5.00 (Refundable With Purchase)

Sensible Solutions

P.O. Box 474, Middletown, NJ 07748, U.S.A, Tel: 1-800-538-0001 Outside Of U.S. And Canada: (908) 495-5066

VISA And MasterCard Accepted "Professional Software For The Radio Amateur, - The Difference Is Clear To See"

European Distributor: L.E. Reimers Box 213, S-261 23 Landskrona, Sweden Tel: 0418-13926

Heterodyne Headache #21.335


Get fast relief with a Magic | Notch



Magically removes all heterodynes caused by tuners, carriers, CW, computer RFI and other similar QRM!

Why listen to carriers? The MagicNotch filter:

- · is fully automatic. No tuning is necessary.
- · easily installs between the rig andan external speaker or headphones.
- · can be left on all the time while operating
- · shows filter operation with its 2 color
- allows you to work an s4 SSB signal under a 20 over 9 carrier.
- requires 12 VDC—usually available from the accessory jack on your rig.



UPS shipping included CA residents please add sales tax

P O Box 194 T · Ben Lomond CA 95005 · (408) 335-9120

CIRCLE 55 ON READER SERVICE CARD

RF EXCITED LASERS

Use your ham experience to enter a new and exciting field!

Experiment with eight or more watts of laser power to cut, weld, engrave and solder a wide variety of materials including, plastics, wood and anodized aluminum. Communicate or image in the far infrared.

With Synrad's 8 to 10 Watt output laser tubes, available for only \$700, we make it easy for you to start your own laser business.

These CO₂ laser tubes, energized by 100 Watts of 45 MHz RF are the same type of lasers used by industrial plants and the military. Synrad will supply the circuit diagrams and instructions to build the simple oscillator required or you can purchase all the parts from us you need to build the laser.

With thousands of Synrad lasers currently being used for marking, soldering, engraving, machining, and laser surgery, we manufacture more CO₂ lasers than any other company in the world. We've got lasers with powers up to 240 Watts.

Isn't it about time you used your ham know-how to start your own state-of-the-art business? Call or send for details.

STOCK ITEM



VISA AND COMPOSITE ACCEPTED

CALL FOR MORE DETAILS



(206) 483-6100 FAX (206) 485-4882

11816 North Creek Pkwy. N., Suite 103, Bothell, WA 98011-8205

CIRCLE 221 ON READER SERVICE CARD

Enjoy NEVER CLIMBING YOUR TOWER AGAIN

Are you too scared or too old to climb? Never climb again with this tower and elevator tram system. Voyager towers are 13 and 18 inch triangular structures stackable to any height in 7 1/2', 8 3/4' or 10' section lengths. Easy to install hinge base, walk up erection. Next plumb tower with leveling bolts in base. Mount rotor and large heavy beams on Hazer tram and with one hand winch to top of tower for normal operating position. Safety lock system operates while raising or lowering. At last a cheap, convenient and safe way to install and maintain your beam. This is a deluxe tower system that you can enjoy today.

SPECIAL TOWER PACKAGE: 50 ft. high by 18" face tower kit, concrete footing section, hinged base, HAZER kit, Phillystran guy wires, turnbuckles, earth screw anchors, 10' mast, thrust bearing, tool kit, ground rod and clamp, rated at 15 sq. ft. antenna load @ 100 MPH, \$1974.95.

50' by 13" wide tower, same pkg as above HAZER 2 for Rohn 25-hwy duty alum 12 sq ft wind ld HAZER 3 for Rohn 25-std alum 8 sq ft wind load HAZER 4 for Rohn 25-hwy galv sti 16 sq ft wind id TB-25 Ball thrust bearing, 21/1" max mast dia.

232.95 303.95 74.95

HAZER VHIB Transit System for Robil 45, 22 sq ft wind load. (AZER VIHI) Transt System for Ronn 55, 22 sq ft wind load

860.00

Satisfaction guaranteed. Call today and order by Visa, M/C or mail check. Immediate delivery.

Glen Martin Engineering, Inc. Dept. A

RR 3, Box 322, Boonville, MO 65233

816-882-2734

GLEN MARTIN ENGINEERING CIRCLE 72 ON READER SERVICE CARD

WEFAX To The Max



PC GOES/WEFAX 3.0 \$250

PC GOES/WEFAX 3.0 is a professional fax reception system for the IBM PC. It includes an AM/FM demodulator, software, cassette tutorial and 325 page manaul. Check this partial list of our advanced features:

Res. up to 1280x800x256 APT Lat/Lon. Grids Unattended Operation Orbital Predcition Colorization Zoom, Pan, Rotation Contrast Control Tuning Oscilloscope

Frame Looping PCX & GIF Export Grayscale Printing Infrared Analysis Photometry/Histograms Variable IOC & LPM

PC HF Facsimile 5.0 is a complete shortwave FSK fax system for the IBM PC. It includes an FSK Demodulator, software, 250 page manual and tutorial cassette. Call or write for a complete catalog of products.

Software Systems Consulting 615 S. El Camino Real, San Clemente, CA 92672 Tel:(714)498-5784 Fax:(714)498-0568

CIRCLE 250 ON READER SERVICE CARD

Townsend Electronics

RIG SAVER

- · Allows you to safely mount your hand-held or mobile radio where you can see the controls.
- Vinyl coated adapter, plate protects your radio.
- SlimLine \$24.95. Heavy Duty \$29.95 + \$3.00 S & H.
- · Adaptable to nearly any vehicle or station use.
- Mounts on ANY single flat surface.



1-219-839-5203

P.O. Box 415 Pierceton, IN 46562

CIRCLE 299 ON READER SERVICE CARD

1691 MHz Weather Satellite System

1691 MHz GaAs FFT Pre-ampl

model TS-1691-P.Amp	\$175
1691 MHz Receiver model TS-1691-Recvr	\$450
Decoder Board & Software model TS-VGA-SAT3	\$300
Decoder Board & Software model TS-VGA-SAT4	\$399
Low Loss (microwave) Coaxial Cable with connectors. model 1691-coax ass'y	(65 ft) \$55
1691 MHz Loop-Yagi Antenna model 1691-LY(N)	\$97
1691 MHz Loop-Yagi Extension model 1691-LY-XTN	\$80

Demonstration Disc (IBM-PC VGA compatible) of signals recorded from WX-SAT system.

Shipping: FOB Concord, Mass. Prices subject to change without notice.







SPECTRUM INTERNATIONAL, INC. Post Office Box 1084, Dept. S Concord, Mass. 01742, U.S.A. Phone: (508) 263-2145 Fax: (508) 263-7008

CIRCLE 183 ON READER SERVICE CARD

BEAM INDICATOR



- * BRIGHT LED INDICATORS WITH 5" RESOLUTION
- * ADJUSTABLE BEAM WIDTH AND LONG PATH INDICATION
- * CUSTOM GREAT CIRCLE MAP ON YOUR QTH
- . DECORATIVE 16" x 16" x 1" FRAME

See your beam's coverage on a custom Great Circle Map with a simple rotator connection.

\$189.95*

GREAT CIRCLE MAPS

Four color maps centered on your QTH

Laminated 22" or 16" Framed 16"

Framed 21"

\$35.00* \$59.95* \$74.95*

*S & H included (continental U.S.) CA Residents please add 7.25% sales tax

Call or write for more information.

VECTOR CONTROL SYSTEMS



1655 N. Mountain Ave., Suite 104-45 Upland, CA 91786 • (714) 985-6250



CIRCLE 78 ON READER SERVICE CARD

ZD ENGINEERING PRESENTS *** THE CATV *** HARDLINE MATCHING TRANSFORMER

The ZD Engineering quarter-wave matching transformer is designed to provide an accurate and broadbanded impedance match between very low loss 75 Ohm CATV hardline and a 50 Ohm load. In addition it provides a reliable and inexpensive method of attaching type N or SO-239 connectors.

Matching transformers are built for the following frequencies.

144 MHz. 222MHz. 440 MHz. 903 MHz. and 1296 MHz. Units below 200 MHz are built with type N or SO-239 connectors while all others are built with type N only.

Units are built to fit 1/2, 3/4 and 7/8 inch hardline.

Custom built transformers and 2-port power dividers are available for any frequency between 50 MHz and 1.3 GHz. as are units built to fit other sizes of hardline. When ordering, please include a 4 inch section of your hardline and specify the design frequency and connector type you need.

Price for 144 MHz units is \$29.95 per pair plus \$5.00 shipping. UPS, 222 MHz, 440 MHz, 903 MHz, and 1296 MHz units are \$27.95 per pair plus \$5.00 shipping UPS. Ohio Res. add 5.5% sales tax. Custom built prices on request.

ZD ENGINEERING

Paul H. Darwactor W87D 605 Balsley Avenue, Findlay, Ohio 45840 PHONE 419-424-8765

Contact Advertisers Easily Use your Reader Service Card



Let's Talk Radio 7 days a week 6pm to 12 pm on Spacenet-3, Transponder 21.

COMMUNICATIONS

280 Tiffany Avenue

Jamestown, New York 14701

9:00 am - 5:30 pm weekdays

Weekends and evenings by appointment.

Western New York's finest amatuar radio dealer. PH. (716) 664-6345

(800) 752-8813 for orders only

CIRCLE 14 ON READER SERVICE CARD

GET MUGGED

Personalize a ceramic mug with: Your Name and Callsign

A Photograph A Signature A Message A Logo

These ceramic mugs are premium white, 11 oz., dishwasher safe and FDA tested for your safety.

AZ Residents add 5% Sales Tax Allow 2 weeks for delivery

EZ Ventures

(Elio/WB7ESQ) 2001 W. Wetmore Road Tucson, AZ 85705 (602)888-6675

CIRCLE 32 ON READER SERVICE CARD

QUICK, EASY, & COMPACT

Flash cards *NOVICE thru EXTRA* theory Key words underlined. Over 1600 sets in use! For beginner, OMs, XYLs & kids.

TECHNICIAN \$10.95 GENERAL ADVANCED \$15.95 EXTRA \$14.45 Shipping 1 - \$ 3.00 2 or more -\$ 4.00 **CLUB DISCOUNTS**

NOVICE

Order Today! from

VIS STUDY CARDS

P.O. BOX 16646 HATTIESBURG, MS 39404 CIRCLE 104 ON READER SERVICE CARD

Multiband AntennaPacks

EmergencyPacks contain QRV All Band kink-proof wx-sealed multi-band Dipole-V-Sloper antenna. 70' coax feedline, Quick Launch system, rotproof dacron support braid. 40 p Tech Manual. Complete. Ready for Action. One person installs in 15 minutes. Infopack \$1

Fastest Antennas in the West Box 50062-S, Provo, UT 84605 Emergency Pack 80-10 59Q9 40-10 5899. AM \$105 & H.

Antennas West (801) 373-8425

CIRCLE 90 ON READER SERVICE CARD

FEEDBACK

In our continuing effort to present the best in amateur radio features and columns, we recognize the need to go directly to the source-you, the reader. Articles and columns are assigned feedback numbers, which appear on each article/column and are also listed here. These numbers correspond to those on the feedback card opposite this page. On the card, please check the box which honestly represents your opinion of each article or column.

Do we really read the feedback cards? You bet! The results are tabulated each month, and the editors take a good, hard look at what you do and don't like. To show our appreciation, we draw one feedback card each month and award the lucky winner a free one-year subscription (or extension) to 73.

To save on postage, why not fill out the Product Report card and the Feedback card and put them in an envelope? Toss in a damning or praising letter to the editor while you're at it. You can also enter your QSL in our QSL of the Month contest. All for the low, low price of 29 cents!

Feedback# Title

- 1 Never Say Die
- 2 QRX
- 3 Letters
- 4 The Simple TX TX
- Review: Ramsey 2m Transceiver Kit
- Review: Baycom Packet System
- 7 Project INSPIRE: A Space Shuttle
- Experiment 8 Review: ZD Engineering Hardline
- Matching Transformers
- Review: Yaesu FT-990
- The QUAG-V
- 11 Computerized Tuning for Ramsey Receiver Kits
- Review: ICOM IC-2SRA
- Not Just Another Island
- Ham Help
- 73 International
- ATV 16
- Updates
- Hams with Class
- Hamsats
- "Cheap and Simple" Power Supply
- QRP 21
- RTTY Loop
- **Dealer Directory**
- Homing In
- Above and Beyond
- Special Events
- **New Products**
- Ask Kaboom
- Random Output
- Barter 'n' Buy
- Propagation

NEW!

DJ-560T Twinband

- CTCSS Encode/Decode Built-in RX: 130-173.995 MHz 400-519.995 MHz
- TX: VHF-UHF Amateur Bands
- Feature Packed

Best twin band value!

"Handies"

DJ-120T+DJ-160T & 460T+DJ-200T *NEW* DJ-560T Twin Band *NEW*

1-800-666-0908



DR-110T 2M Mobile

- 45 Watt Mini Size
- CTCSS Encode/Decode Built-In
- Modifiable for Cap & Mars Great Value/Packet Favorite

Mobiles

DR-110T & 410T•DR-112T (NEW) *DR-510T*DR-570T*DR-590T (NEW)


LOW DISCOUNT PRICES - FULL LINE OF ACCESSORIES

LENTINI COMMUNICATIONS

21 Garfield St., Newington, CT 06111

New equipment pricing and orders 1-800-666-0908 Out of State. Tech questions, used gear, info 203-666-6227

We carry most major brands. Hours: Mon-Fri. 10-6 Sat. 10-4







WE SHIP UPS C.O.D.s WELCOME

CIRCLE 234 ON READER SERVICE CARD

48 HOUR SHIPPING

ELENCO & HITACHI PRODUCTS AT DISCOUNT PRICES

TO ORDER CALL TOLL FREE 1-800-292-7711

Hitachi RSO Series

(Portable Real-time Digital Storage Os	cilloscopes)
VC-6023 - 20MHz, 20MS/s	\$1,695
VC-6024 - 50MHz, 20MS/s	\$1,995
VC-6025 - 50MHz, 20MS/s	\$2,195
VC-6045 - 100MHz, 40MS/s	\$2,995
VC-6145 - 100MHz, 100MS/s	\$4,495
RSO's from Hitachi feature roll mode, av	eraging, save

memory, smoothing, interpolation, pretriggering, cursor measurements. These scopes enable more accurate, simplier observation of complex waveforms, in addition to such functions as hardcopy via a plotter interface and waveform transfer via the RS-232C interface. Enjoy the comfort of analog and the power to digital.

25MHz Elenco Oscilloscope

\$349 S-1325

 Dual Trace 1mV Sensitivity * 6" CRT X-Y Operation TV Sync

SPECIAL BUY V-212 - 20MHz Scope \$425

Hitachi Portable Scopes DC to 50MHz, 2-Channel, DC offset function, Alternate magnifier function

V-525 - CRT Readout, Cursor Meas.	5995
V-523 - Delayed Sweep	\$975
V-522 - Basic Model	\$875
V-422 - 40MHz	\$775
V-223 - 20MHz delayed sweep	\$695
V-222 - 20MHz deluxe	\$625

PRICE BREAKTHRU

20MHz Digital Storage Oscilloscope

- Anaiog/Digital Scope 2K word per channel memory
- 10MS/s sampling rate . State-of-art technology
- · Includes probes

\$795

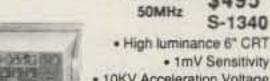
DS203

HITACHI COMPACT SERIES SCOPES

This senes provides many new functions such as CRT Reacout, Cursor measurements (V-1065/1065A/665A), Frequency Ctr. (V-1085), Sweeptime Autoranging, Delayed sweep and Tripper Lock using a 6-inch CRT. You don't feel the compactness in terms of performance and operation.

-660 - 60MHz, Dual Trace	\$1,149
-665A - 60MHz, DT, w/cursor	\$1,345
1060 - 100MHz, Dual Trace	\$1,395
1065A - 100MHz, DT, w/cursor	\$1,649
1085 - 100MHz, QT, w/cursor	\$1,995
1100A - 100MHz, Quad Trace	\$2,195
1150 - 150MHz Quart Trace	\$2.695

Elenco 40MHz Dual Trace




 17ns Rise Time X-Y Operation

 (2) 1x, 10x Probes included All scopes include probes, schematics, operators manual and 3 year (2 yrs for Elenco scopes) world wide warranty on parts & labor. Many accessories available for all Hitachi scopes. Call or write for complete specifications on these and many other fine oscilloscopes. 1x, 10x Scope Probes: P-1 65MHz \$19.95, P-2 100MHz \$26.95

B + K TEST EQUIPMENT

All Models Available

Call for special price



\$58.95 9 Ranges 1pf-20,000utd .5% basic accy. Zero control w/ Case Big 1" Display

CM-1550B

Digital Capacitance Meter









Big 1" Display

Capacitance & Transistor Tester \$55 CM-1500B Reads Volts, Ohms

Current, Capacitors, Transistors and Fluke 87 Diodes / with case Call for special price

MULTIMETERS All Models Available Fluke 70-II ___ \$65 Fluke 77-II __ \$145 Fluke 79-II ___ \$169

\$269

FLUKE


Soldering Station Temperature Controlled SL-30 \$99







Four-Function Frequency Counters F-100 120MH F-1000 1.2GH





Color Convergence Generator

High Current Power Supply

Oscillator, 8 digit LED display



Triggered Sweep Calibrated Voltage Input Single Channel deal for audio work


ACCESSORIES

CELLULAR

TELEPHONE

Available for most phones Call or write for details

Quad Power Supply XP-580



\$59.95 2-20V @ 2A 5V @ 3A

-5V @ .5A

12V @ 1A

Fully regulated and short circuit protected



Fully regulated, Short circuit protected with 2 limit control, 3 separate supplies

#9600

\$28.95

Function Generator

wave from 1Hz to 1MHz

Wide Band Signal

AM or FM capability

Generators

0-20V@ 1A 0-20V @ 1A XP-660 with Analog Meters \$195

XP-765 Radio Kit \$269 with Training Course Model AM/FM 108 \$26.95

AM/FM Transistor

14 Transistors + 5 Diodes

Makes a great school project

SG-250

\$79.95

Kit \$59.95

XP-800

S295

Digital

Finest in the industry

RF & Video output

10 rock steady patterns



True RMS 4 1/2 Digit Multimeter M-7000 \$135 05% DC Accuracy .1% Resistance with Freq. Counter

and Deluxe Case

CALL

GF-8016 Function Generator with Freq. Counter

Learn to Build and Program

Computers with this Kit

Includes: All Parts, Assembly and Lesson Manual

Starting from scratch you build a complete system. Our

Micre-Master trainer teaches you to write into RAMs.

ROMs and run a 8085 microprocessor, which uses

WE WILL NOT BE UNDERSOLD!

IL Res., 7.5% Tax FAX: 708-520-0085

similar machine language as IBM PC


UPS Shipping: 48 States 5%

(\$3 Min \$10 Max) Shipping



\$249 Sine, Square, Triangle Purse, Ramp, .2 to 2MHz Freq Counter 1 - 10MHz int/Ext operation

Provides sine, triangle, square GF-8015 without Freq. Meter \$179



\$129.00

SG-9000 \$129 RF Freq 100K-450MHz AM Modulation of TKHz Variable RF output SG-9500 w/ Digital Display & 150 MHz built-in Counter \$249



Volt/Amp Meters Fully regulated, 0-122VAC @ 2A, 0-40VAC @ 10A or 0-30VDC @ 10A, Fully variable, Short circuit protected.

STANDARD **AMATEUR RADIOS**

Now available - The worlds finest amateur radios. Unsurpassed quality and features make STANDARD the worlds most popular line of amateur

Mini Deluxe HTs: C168A 2 meter

CALL C468A 450MHz

Twin Band HTs C228A 2M/220MHz CALL

C528A 2M/440MHz Twin Band Mobile C5608DA 2M/440MHz

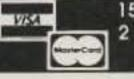
We also have many accessories for these radios and most heath radios. Call for details.

15 Day Money Back Guarantee 2 Year Warranty Props Subject to Change

CIRCLE 184 ON READER SERVICE CARD

WRITE FOR FREE CATALOG

1245 Rosewood, Deerfield, H. 60015 (800) 292-7711 (708) 541-0710



The Ramsey 2 Meter Transceiver Kit

Build your own high-quality FM rig the easy way.

Ramsey Electronics 793 Canning Parkway Victor NY 14564 (718) 924-4560 Price Class: FTR-146, \$150; FTR-C (cabinet), \$25; add \$10 S&H, plus \$4.50 for COD.

hen Ramsey Electronics first advertised the FTR-146 2 meter transceiver kit, the promise of a synthesized VHF radio for \$149 was just too attractive to pass up. My only fear was that a project this inexpensive might be difficult to construct-or not work very well. Fortunately, these fears proved unfounded.

Features

The FTR-146 is a six-channel diode-programmable PLL-synthesized FM transceiver, covering 144.000 to 147.995 MHz. "Diodeprogrammable synthesis" means that you select six of your favorite operating frequencies and program them into the radio when you build it. Programming is done by installing diodes in a binary matrix, a procedure that is much easier than it sounds. Transmit offsets for +600 kHz, -600 kHz, and simplex are also programmed in by installing diodes. Ramsey conveniently provides a 12-position switch with the kit, so you can add up to six additional channels by expanding upon their diode matrix.

FTR-146 RF output is rated at 4-6 watts, which is plenty of signal for base or close-in mobile operation. Since the radio draws only 1.5 amps on transmit, nearly any inexpensive CB-type supply will provide enough power.

Although amenities like a signal strength meter, microphone, and built-in speaker aren't provided with the FTR-146 kit, it have-like PIN-diode T/R switching and a DIN-type TNC jack on the rear panel. An onboard jumper selects squelched speaker-level audio or unsquelched discriminator-level audio for your TNC. For an additional \$24.95, Ramsey offers an attractive 9" x 6" x 1.5" cabinet with silk-screened front and rear panels, and matching knobs. I found plenty of room inside this enclosure to install a homebrew channel expansion board and a 3" speaker.

Constructing the Kit

With any kit, the dividing line between success and frustration usually depends on two key factors: the integrity of the circuit board, and the clarity of the instructions. A poorly designed board or a confusing manual can turn even the simplest kit into a nightmare Happily, I found the FTR-146's CADdesigned two-sided PC board an absolute pleasure to construct. Part locations are silkscreened on the component side, and there's plenty of space for everything to fit. You won't need the dexterity of a brain surgeon to make it look professional. The same CAD program that generated the board layout was used to produce striking 11" x 17" multicolored parts placement and schematic diagrams for the manual. Credit goes to project designer Tom Hodge WA2YTM for some fine computer work.

has over 100 pages of information and diagrams to guide you through construction, complete with check-listed steps, mini-schematics, and parts placement figures for every stage. Even the parts list is cross-referenced to the installation steps in the manual! The instructions are not only detailed, they're educational as well. By the time I completed the project I had learned a great deal about how synthesized transceivers work.

For the most part, you won't need special tools to complete this project. However, if you make a mistake, you may need a vacuum-type desoldering tool (or a roll of Solderwick™) to remove parts from the radio's double-sided, plated-through, PC board. Radio Shack's desoldering iron (#64-2060) is inexpensive at \$8.49, and does this job well. Also, tune-up requires nonmetallic tuning wands, including one with an insulated metal tip like the GC-8608 (Radio Shack Tuning Wand Set #64-2230). Finally, some of the air-wound inductors are formed on a 3/8-inch 18-TPI bolt. If you don't have one on hand, this could mean an unscheduled trip to the hardware store.

Improvements

I really enjoyed building the radio. But, before I'm accused of working for Ramsey's ad department, I'll confess to at least ONE aspect of the kit that I don't like. The solid-copper bell wire supplied for point-to-point

> wiring of controls and switches was hard to handle-and easy to break. I threw it away and made a color-coded harness from flexible stranded wire.

More significantly, I had to solve a couple of technical snags to get my rig on the air. Initially, the radio's squelch circuit wouldn't function properly, due to a defective IC. Ramsey helped me find the problem and promptly mailed a new chip.



Photo A. Completed FTR-146, front panel.

Photo B. Completed FTR-146, rear panel.



Photo C. The kit comes with a high-quality PC board, all components and excellent documentation.




Photo D. The assembled FTR-146 transceiver board.

The second snag was a bit more complex. The radio's synthesizer IC tunes in 10 kHz steps. When a +5 kHz frequency change is needed for 15 kHz channel spacing, the loading on each mixer oscillator crystal is switched by diodes to "pull" that oscillator in frequency (recall the +5 kHz switch on your old synthesized HT). Unfortunately, I couldn't make two of the four oscillators in my radio pull far enough to hit both frequencies. I traced the problem to out-of-tolerance crystals. Once again, Ramsey helped me diagnose the problem, and promptly shipped the items I needed.

Getting on the Air

Aside from the crystal problem, alignment was straightforward. You'll need a frequency counter to set each oscillator on frequency, and an RF power meter to peak the transmitter. You'll also need a weak signal source to align the receiver. Lacking an expensive FM service generator, I terminated the antenna jack with a 47 ohm resistor and used a short scrap of wire to pick up a local repeater. Any signal weak enough to produce audible background noise will suffice.

During construction, you'll wind many of the radio's air-wound inductors by hand-a somewhat imprecise science. During tune-up, you may need to "tweak" some of these by compressing or stretching the windings (tweaking may be needed to bring a coil's associated trimmer capacitor in-range, or to optimize a circuit using a fixed capacitor). Once aligned, my radio delivered 4.5 watts into a 50 ohm load and approximated the receiver sensitivity of my ICOM HT. I later measured receiver sensitivity at a respectable 0.4 µV on an FM service monitor.

The FTR-146 microphone circuit was designed to work with an ICOM-type speaker mike, and employs "load-sensing" to activate the transmitter (there's no separate PTT line). If you opt to use a replacement-type mobile mike, you'll need to wire the PTT switch in series with the mike cartridge in order to key the radio. When I first tested my microphone, I got reports of a loud hum on the audio. I quickly discovered the cause to be stray RF pickup-a consequence of running

the rig without a case into a rubber duck antenna. Connecting an external antenna cured the hum.

There are as many ways to package the FTR-146 as there are ways to use it. I keep mine next to our telephone, serving as base station for our "multi-ham" household. For this task, I installed a three-inch speaker in the Ramsey cabinet. This provides plenty of volume to hear calls while you're in another part of the house. More extensive customizing is possible-including sophisticated channel switching schemes, and even a digital display. Toward this end, manual writer Dan Onley has established a user's group and newsletter for FTR builders in order to share customizing schemes and circuit upgrades.

The Bottom Line

The Ramsey FTR-146 kit is a fine value from several standpoints. First, it's instructional. After building it I find synthesized radios less mysterious, and I'm more confident when tackling repairs on other radios.

Second, the FTR-146 is the right tool for the job. I don't really NEED a 50-watt radio with 100-channel scanning to hit the local repeater. The FTR-146 does this flawlessly, and people say that the Ramsey transmitter audio sounds superior to my other rigs!

Finally, for the serious packeteer, the FTR-146 may be a sensible radio to dedicate to online data communication. Hook it onto your TNC or modem and save your other rig for voice contacts.

Evolution

By the time you read this review, an enhanced version of the FTR-146 (the FX-146) will be available for \$169. According to Ramsey designer Tom Hodge, this FM transceiver is now on the bench and headed for production soon. This new radio uses a more sophisticated synthesizer chip which expands receiver coverage to 20 MHz, provides a programmable offset, and facilitates producing 220 and 440 MHz versions of the radio. The new synthesizer also provides 5 kHz steps, eliminating the need to shift mixer frequencies. Other changes include a simplified receiver circuit using a more advanced IC. According to Hodge, receiver changes will provide tighter IF filtering, improved image rejection, an RSSI meter output, and enough extra board space to include a 12-channel diode matrix.

OK, so you are nervous around hot soldering irons and you have fat fingers. Should you tackle one of these kits? I say YES! Through the FTR-146, Ramsey Electronics has clearly demonstrated the ability to engineer and produce a good radio that's easy to build. And, they've shown that they can support it with first-class documentation. If my experience with the FTR-146 is any indicator, construction of the FX-146 kit should be a snap as well! I like my radio a lot, and I suspect that Ramsey transceivers are going to be with us for a long time to come. 73

Contact Rick Littlefield K1BQT at 109A McDaniel Shore Drive, Barrington NH 03825.

73 Review

by Dick Goodman WA3USG

The BayCom Packet System

Run packet without a TNC.

A & A Engineering 2521 W. LaPalma #K Anaheim CA 92801

Telephone: (714) 952–2114, FAX: (714) 952–3280 Price class: Blank board, \$13; complete kit, \$60; assembled and tested board, \$90.


ver the course of the last seven years packet radio has developed into amateur radio's fastest growing mode. The computer hackers love it, some operators find it useful for obtaining the latest information on a variety of subjects from ham radio to amateur astronomy, and other operators find that packet is not their "cup of tea." One thing stands incontestable, however: Packet has

become prevalent in virtually all aspects of our hobby. Visit any reasonably large city, tune around 144.91–145.09 MHz, and the sound of various packet networks will greet you. Tune the HF bands near the domain of what used to be our primary digital mode (RTTY), and again the sound of 300 baud packet bursts will be heard. Virtually all of the new amateur satellites use packet as the communications medium. Most importantly, packet has given the amateur community visibility and recognition by advancing the state of the art in digital communications.

One of the main reasons for packet radio's skyrocketing popularity is its ease of implementation. Only a few years ago getting on packet meant building a terminal node controller (TNC) from a kit and interfacing it to one of the many then nonstandard computers. To those with computer expertise, this was a challenge that was eagerly anticipated. To others with a curiosity about this new mode, but who were somewhat less endowed with "computer smarts," this challenge turned into a fiasco.

Differences in standards, such as TTL vs. RS-232, resulted in damaged equipment and hurt pride. Luckily, the manufacturers of packet systems took note. Soon, factory-built TNCs were on the market with documentation that made computer and radio interfacing less of an arduous task. Each year, as the state of the art progressed, the TNCs became more capable. As of this writing, most TNCs are effectively multimode controllers that offer a diverse mix of digital modes from packet to SSTV in a single turnkey package. "Plug and play" has become the watchword.

With the present simplicity of packet radio, I found it puzzling that it wasn't being used in portable applications or public service more frequently. In October of 1989 I put together a portable packet system. It consisted of an old 2 meter handie talkie, a standard packet TNC,



The A & A Engineering modem for the BayCom packet program.

a Tandy LT-1400 laptop computer, and all necessary cabling. I packed all this into my attache case and headed into the wilderness for my first QRP, portable packet operation (actually the "wilderness" was a hotel room on a business trip).

Upon arrival, I set everything up and found some problems. Packet requires virtually full quieting signals with no interference. The HT with its rubber ducky antenna had to be moved a considerable distance from the TNC to avoid RFI. Even using an external antenna, I couldn't move it far enough from the TNC in the confines of the hotel room to eliminate all RFI. RF from the HT would also get into the TNC, sometimes causing it to lock up. Finally, it seemed that interconnecting the TNC to the computer really enhanced the RFI problems. I used shielded cable, ferrite forms, and all the suggested solutions, to no avail. It seemed that portable packet required a "fixed" antenna located at least 30 feet from the TNC and computer.

Get Rid of the TNC!

Commodore 64 users have a system of "TNC-less" packet, known as DigiCom>64, which has been in existence for several years.

The function of the TNC has been implemented in the Commodore's software. Even through this eliminates the TNC from the RFI equation, another problem is presented. The Commodore 64 and its separate disk drive was originally designed for 120 VAC operation. It can be modified for 12 VDC operation and through use of A & A's DigiCart)64 cartridge the disk drive can be eliminated. However, the "64" still requires an external monitor, generally a TV set. Operators have used this system successfully in portable packet radio, but if there was a way to do the same thing with the IBM-compatible laptop then portable operation is a whole lot easier.

Enter the BayCom TNC-Less Packet System!

Florian Radher DL8MBT and Johannes Kneip DG3RBU of Regensburg, Munich, Germany have developed a program to allow most IBM compatibles to run packet radio without a TNC. Their system really consists of two parts: a shareware program called "BayCom," and a

simple modem. The program is available from several sources, including A & A Engineering and many telephone BBS systems, such as CompuServe. Although you can completely home-brew a modem, a new kit which includes HF packet is available from A & A Engineering.

The A & A Engineering Modem

The A & A modem uses the 7910 "World Modem Chip," and is quite easy to build. It came with a high-quality printed circuit board and all the components, and took a total of just two hours to build. It is quite small (approximately 1.5" x 2.5"). Connectors are supplied to interface with the computer (DB9) and the radio (5-pin DIN).

Another nice feature is movable jumpers that allow the push-to-talk (PTT) configuration to be switched from the standard "grounded pin" to various "handie talkie" systems. By simply moving two jumpers and changing a cable, either conventional FM radios or HTs may be used. The PTT function is performed via a relay on the modem board.



The terminal screen for the BayCom packet program. Three window area display transmitted packets, received packets and monitored packets.

The only adjustment on the modem is the transmit audio level. The modem draws about 100 mA from a 12 VDC input. A & A includes a small 12 VDC wall type plug-in power supply with the modem. I found that the 5-volt regulator (7805) ran quite warm. I added a small heat sink on the regulator to keep it cooler.

The only other control on the modem is a switch that selects normal VHF operation, enhanced VHF operation, or HF packet operation. On VHF FM I noticed no difference between the "normal" or "enhanced" mode-both worked quite well. It should be noted that the modem effectively has an "audio" DCD.

Whenever the squelch is broken (by noise as well as by bona fide packets) the DCD light comes on. This causes no problem on FM packet, but on HF SSB noise and static crashes will generate a false DCD. A very nice feature of this modem is its capability to function on HF packet. It's helpful to use an external tuning indicator on HF since the DCD LED on the modem is responsive to any audio. I paralleled the BayCom modem with my AEA PM-1 packet modem (which has a tuning indicator). HF operation with the BayCom system is possible, but any noise or QRM on the frequency degrades its performance. This problem is typical with every HF packet system, however. Finally the A & A modem incorporates a 45 second 'watchdog timer' to prevent QRMing the frequency if there is a malfunction or problem with the computer or modem.

The Program (BayCom Version 1.2)

The Terminal/TNC emulation program is superb! There is a configuration file called "BAYCOM.INI" that must be initialized with your parameters (e.g.: COM port number, callsign, CTEXT, TXD, etc). Most parameters will be instantly recognizable to those with experience in conventional TNCs. Screen colors and screen layout may be modified. Up to nine simultaneous connect channels are supported.

Once the configuration file is set up and the program is booted, the terminal screen will be displayed. This screen consists of three sections: a transmit window, a receive window, and a monitor window. The transmit (or top) window holds data from the keyboard or the file that is to be sent. The receive (or center) window displays data from the station that you are connected to. The monitor (or lower) window displays both transmit and received data, along with the status of the packet, or any system requests (e.g.: connect request) as well as all packet activity on the frequency. The size of each of these windows may be changed to make that window the predominant one. By using the appropriate function key, the cursor may be placed in any window and the window contents scrolled back a number of lines (scroll back buffer size specified in BAYCOM.INI).

Since the computer is essentially the TNC, many parameters not available with conventional packet systems are displayed. The upper window status line contains the operational mode, callsign with SSID, present port

state (disconnected, info transfer, frame reject, waiting acknowledge, reject sent).

Another very useful parameter that is displayed is the number of outstanding unacknowledged packets, along with the maximum number allowed. This is valuable information to have on a busy channel. Once the number of outstanding packets reaches the maximum allowed, an automatic disconnect will take place. Monitoring these parameters will flag you to stop generating additional packets until some of the outstanding ones are acknowledged.

Other displayed parameters are memory buffer sizes, Frack time, channel number, connected callsign, time from your system clock, and Com port number.

There is an excellent help screen available via one keystroke. The program has a selfconnect mode that can be used without a modem. Issuing a connect request to your own callsign will cause BayCom to connect to yourself. Many aspects of the program may then be tested, exercised, and practiced. Going back and forth between the program and the help screen will help you become an "experienced user" in a matter of an hour or so.

BayCom has the capability to transfer both ASCII and binary files (binary to other Bay-Com systems). It offers extensive file handling utilities in the form of its diverse command set. Files may be created and edited offline without leaving the BayCom program. Most TNC monitoring functions are supported (e.g. Monitor Heard), as well as functions such as digipeating. Even the connect and disconnect sequences are enhanced with "spiffy" sound effects. For a pure packet terminal program, this is the best that I have ever seen . . . and you don't need a TNC! On an even more positive note, I could detect NO RFI FROM THIS SYSTEM in my radio!

Suggested Improvements

The only real problem that I could find was with the documentation. This consists of an ASCII file on the BayCom system disk. Simply copied to the printer, it generates a complete 49-page users' manual with a table of contents and index. While it contains a wealth of information, its translation from German is, at times, confusing.

Some of the result and error messages generated by BayCom are in German, although these will be changed to English in the near future. While this causes no problems, it is a bit startling. Finally, the modem section in the users' manual is apparently written for a different modem than the one provided in kit form by A & A Engineering. However, if you do purchase the A & A kit, it is "plug and play." The documentation provided by A & A is quite good and it identifies all necessary pin-outs to get both the computer and radio interfaced correctly.

In Summary

BayCom is an absolutely superb system! It is simple to learn and use. It is second to none for portable operations, and should be quite useful in public service and emergency communications. 73

RF POWER TRANSISTORS

We stock a full line of Motorola, Toshiba & Mitsubishi parts for amateur, marine, and business radio servicing



Partial Listing of Popular Transistors in Stock

	BFR96	5 2.75	MRF1946	\$15.00	2SC2509MP \$24.60
	CD2664A	24.00	PT6619	19.75	
	Set 4 Matched	110.00	PT9847		
	ECG340	3.40	RF120	21.90	2SC2630 24.25
	MRF134	16.00	SD1229	12.00	
	MRF136	21.00	SD1272	12.00	2SC2641 17.70
	MRF137	24.00	SD1278-1	15.75	2SC2642 28.25
	MRF138	35.00	SD1407	29.90	2SC2694 46.75
	MRF150	68.75	SD1428	34.00	2SC2695 31.75
	MRF171	34.50	SD1429-3	37.70	
	MRF172	60.00	SRF2072	13.75	2SC2783 59.85
	MRF174				
	MRF207 MRF208	4.75	SRF3775	14.75	
				18.50	
	MRF212		2N1522	LACE AND ADDRESS OF THE PARTY O	
	MRF224		3001100000000		
	MRF237		2N3771	2.95	
	MRF238		2N3866	1.25	
	MRF239		-C11/10/AC-0	100000000000000000000000000000000000000	100 DOMESTIC 117 DO
	MRF240, A	Control of the Contro			
	MRF245		(anyther)		The state of the s
	MRF247		2N5179	1.25	
	MRF248	35.00	2N5589	0.0075.007.000	CONTRACTOR OF THE PROPERTY OF THE PARTY OF T
	MRF261	120 6440 1200	2N5591	14.50	CONTRACTOR PROPERTY AND ADDRESS.
	MRF262	13.00	2N5641	17.90	U309 & U310 1.75
	MRF264	14.00	2N5642	18.90	2N4416 & J310 1.50
	MRF309	79.75	TO LOTE DISTRICT	20.90	
	MRF314			44 100 00 00 00 00	THE RESIDENCE OF THE PROPERTY OF THE PARTY O
	MRF317		2N5945	12.00	for numbers not listed)
		64.25	2N5946		SAU4 440 LIN 49.50
Н	MRF412 MRF421		2N6080		
ij	77707 - 1P-1	24.00		100000000000000000000000000000000000000	
Н	MRF422		DL9242/21/21		SAV12 144 HT 27.50
	MRF422MP MRF433	12.75	2N6097 2SB754	20.00	SAV15 222 59.75
П	MRF450		2SC730		SAV17144 50W 68.50 M47704L M H 49.90
u	MRF453	16.00	2SC1307		M57710A 38.70
ı	MRF454	15.50	2SC1729	The second second second	M57719N 49.95
ı	MRF454A	17.00	2SC1945	30 P. J. S.	M57726 144 67.75
ı	MRF455		2SC1946, A		
1	MRF455A		2SC1947		M57729 440 69.95
1	MRF458	20.00	2SC1955	9.00	M57729H 72.95
1	MRF475	6.75	2SC1957		M57732L 35.70
1	MRF476	4.00	2SC1969		M57737 144 57.75
1	MRF477			4.80	M57739C CEL 53.25
1		15.00	2SC2028	1.95	M57741L M H 59.00
1	MRF485MF	23.75	2SC2029	3.50	M57745 LIN 89.95
1	MRF492	16.75	2SC2075	1.75	M57759 17.50
1	MRF497	18.75	2SC2094	21.80	M57762 1296 76.60
1	MRF515	3.00	2SC2097	28.00	M57764 806 74.00
1	MRF555	3.50	2SC2097MP	62.00	M57788M 104.85
1	MRF557	5.50	2SC2099	29.50	M57796H MA 35.70
ı	MRF559	2.25	2SC2166C	1.90	M57797 MA 35.70
	MRF607	2.50	2SC2221	8.25	M67705L M 42.90
1	MRF629	4.50	2SC2237	8.40	M67727 144LIN 109.95
1	I ITOMORNOUS TEST	3.75		CONTRACTOR OF THE PARTY OF THE	M67728 440 LIN 119.95
	MRF641	75/04/73/75 H	2SC2289	2007	M67742 109.85
1		23.00	2SC2290		MHW591 42.00
1		26.00	2SC2290MP	11 7 77 2 TO STORY	MHW592 44.75
1	MRF648	31.00			MHW710-1,2,3 63.00
1			2SC2379		MHW820-1 83.00
	MRF846	44.00	2SC2509	10.85	MHW820-2 92.00

TRANSMITTING TUBE SPECIALS

PENTA LABS	EIMAC
572B * \$59.95	8874 \$324.75
811A * 12.95	8875 409.95
813 36.80	8930 MIL 288.00
833A 79.95	3CX800A7 329.95
833C 89.95	3CX1200A7 424.50
5894 42.95	3CX1200D7 444.50
6146B ' 12.95	3CX1500A7 624.50
3-500Z 99.95	3CX3000A7 694.50
4CX250B 74.75	4CX250B 98.80
4CX350A 149.50	4CX350A 199.50
4CX1000A7 369.95	4X500A 399.95
4CX1500B 465.50	3-500Z 142.95
4CX5000A 730.00	4-400C 159.95
	572B

MATCHED & SELECTED TUBE & TRANSISTOR FINALS IN STOCK Tube Socket Caps avail. Eimac Penta 1 yr. lim. wty. Prices availability subject to change without notice.


Foreign Small Packet Air 10 oz. postal \$5.50 UPS Ship Hand. 1 lb. Cont. U.S. VISA MC or prepaid \$3.50 C.O.D. ORDERS add \$3.75 QUANTITY PRICING AVAILABLE NEXT DAY UPS DELIVERY AVAILABLE MINIMUM ORDER \$20 ORDERS RECEIVED BY 1:30 PST ARE SHIPPED UPS SAME DAY * EXPORT * O.E.M. * SERVICE • R&D • AMATEUR

ORDERS ONLY > (800) 854-1927

✓ NO TECHNICAL

 MAIN ORDER LINE - INFORMATION
 CUSTOMER SERVICE - TECHNICAL 619) 744-0700

FAX 619-744-1943



1320 Grand Avenue

San Marcos, CA 92069

Project Inspire: A VLF Space Shuttle Experiment

Build a simple receiver to explore the wonders of the 60,000 meter band!

by Jim Ericson KG6EK

ired of hearing the same old stuff on your radio? Do you tend to think of 160 meters as the "bottom of the band"? This article will discuss both man-made and natural radio activity between 100 Hz and 10 kHz, the absolute bottom end of the VLF (Very Low Frequency) spectrum. If we call 5 kHz the center of the band, we're talking about a 60,000 meter wavelength! I will describe a simple and inexpensive (under \$40) VLF receiver design, and present some ideas on how you can participate with space scientists in scientific data gathering involving VLF propagation (and possibly share some

of your ham radio expertise with U.S. high school students and other experimenters) during a March 1992 space shuttle experiment. Letters inviting participation in the listening experiment have already gone out to 10,000 high school physics classes in the U.S., and both amateurs and private experimenters are also being invited to participate.

A Quick History

The story begins in World War I Europe, where both sides used telephones for trench communications. Soon the vacuum tube came along, opening the way for high gain amplification. Each side began intercepting "leakage" from the other's telephone communications by using amplifiers connected to widely separated ground rods. Electronic Counter Measures were born! Evidently this system worked quite well most of the time, but now and then strange falling notes filled the monitors' headsets, sounding like phantom shells passing overhead.

German scientist H. Barkhausen was assigned to fix this interference problem. He was unsuccessful, but he became intrigued by the mystery. He and other researchers picked at it for years, and by the late 1920s there was general agreement that lightning was responsible for these "whistlers." But it was not




Photo A. The RS-4 VLF receiver layout, using perfboard construction technique. (Photo by Mike Mideke WB6EER.)

until the 1950s that the exact mechanism was found.

As researchers learned, lightning is an enormous spark discharge which produces a broad spectrum of radio energy in which all frequencies appear at once, from hundreds of hertz through hundreds of MHz. However, scientists discovered that a large percentage of lightning's effective radio energy is concentrated in the 1 to 20 kHz region, loosely defined as VLF.

VLF Punches Through the Ionosphere!

VLF static bursts caused by lightning propagate with great efficiency in the waveguide formed by the earth's surface and the lower regions of the ionosphere. Mostly it sounds just like the static you hear on an AM radio receiver. But if you listen closely, you'll sometimes find that somewhere below 10 kHz the static crackles become liquid 'pings' or 'whistles'...brief musical notes.

Today, the mechanism for this effect is well understood. Radio signals propagating through a non-vacuum medium become dispersed. This means that the higher frequencies travel a little faster than the lower frequencies. A lightning burst starts out as all frequencies at once and propagation in the earth-ionosphere waveguide effectively spreads the frequency components to produce audible ''pings'' at the lowest frequencies. By measuring this dispersion, investigators can calculate just how far the signals have traveled.

Early investigators were puzzled by the fact that nobody could find signal paths on earth that were anywhere near long enough to account for the huge amount of dispersion heard in long whistles. Eventually, new techniques including spectrum analysis helped to unravel the mysteries of whistlers. L.R.O. Storey of Cambridge University and R.A. Hel-


liwell of Stanford University were among the widespread group which developed a new view of the earth's near-space environment, opening up the field of magnetospheric physics. As it turned out, the long dispersive whistler paths were ducts in the magnetospheric plasma which extend between the Northern and the Southern Hemispheres. These ducts (sort of like the lines you see when you sprinkle iron fillings over a bar magnet) arch to a maximum distance of several earth radii, far beyond the boundaries of our ionosphere. This explains why some whistlers have a duration of several seconds when heard here on earth.

The Antarctic Antenna Farm

In the 1950s, researchers discovered that CW transmissions from military VLF stations sometimes triggered whistler-like events. In the 1960s, they chose Antarctica as a perfect spot for controlled whistler research. Plenty of room to put up a 40 kilometer (26 mile) VLF dipole transmitting antenna, mile-thick ice (a nice insulator to keep the antenna off the "ground," and almost no interference from AC power!

A powerful transmitter was built at Siple Station, Antarctica. In the 1970s and '80s, transmissions from Siple generated a variety

RAMSEY ELECTRONICS



COM-3 \$279500

2 WAY RADIO **SERVICE MONITOR**

OM-3, the world's most popular low-cost service monior. For shops big or small, the COM-3 delivers advanced apabilities for a fantatic price-and our new lease proram allows you to own a COM-3 for less than \$3,00 a day. eatures *Direct entry keyboard with programmable nemory *Audio & transmitter frequency counter *LED bar raph frequency/error deviation display •0.1-10.000 μV utput levels *High receive sensitivity, less than 5 µV 100 kHz to 999.9995 MHz *Continuous frequency coverge *Transmit protection, up to 100 watts *CTS tone ncoder, 1 kHz and external modulation.



SYNTHESIZED SIGNAL GENERATOR

Finally, a low-cost lab quality signal generator-a true alternative to the \$7,000 generators. The RSG-10 is a hard working, but easy to use generator ideal for the lab as well as for production test. Lease it for less than \$3.00 a day. Features *100 kHz to 999 MHz *100 Hz resolution to 500 MHz, 200 Hz above +- 130 to +10 dBm output range *0.1 dB output resolution *AM and FM modulation *20 programmable memories *Output selection in volts, dB, dBm with instant conversion between units *RF output reverse power protected *LED display of all parameters-no analog guesswork!

FREQUENCY COUNT

T-70 7 DIGIT 525 MHz

CT-90 9 DIGIT 600 MHz

CT-125 9 DIGIT 1.2 GHz



onic test gear for over 10 years and is recognized for s lab quality products at breakthrough prices. All of ur counters carry a full one-year warranty on parts

nd labor. We take great pride in being the largest nanufacturer of low-cost counters in the entire

J.S.A. Compare specifications. Our counters are fulleatured, from audio to UHF, with FET high mpedance input, proper wave shaping circuitry, and lurable high quality epoxy glass plated-thru PC

oard construction. All units are 100% manufactured

the U.S.A. All counters feature 1.0 ppm accuracy.





NEW CT-250 2.5 GHZ

ACCESSORIES FOR COUNTERS

Telescopic ship antenna-BNC plug, WA-10 \$	11.95	
High impedance probe, light loading, HP-1 \$	16.95	
Low-pass probe, audio use, LP-1 \$1	16.95	
Direct probe, general purpose use, DC-1	16.95	
Tilt bail, elevates counter for easy viewing, TB-70 \$	9.95	
Rechargeable internal battery pack, BP-4 \$	9.95	
CT-90 oven timebase, 0.1 ppm accuracy, OV-1	59.95	

ALL COUNTERS ARE FULLY WIRED & TESTED

MODEL	FREQ. RANGE	SENSITIVITY	DIGITS	RESOLUTION	PRICE
CT-50	20 Hz-600 MHz	<25 mV to 500 MHz	8	1 Hz, 10 Hz	\$189.95
CT-70	20 Hz-550 MHz	<50 mV to 150 MHz	7	1 Hz, 10 Hz, 100 Hz	\$139.95
CT-90	10 Hz-600 MHz	< 10 mV to 150 MHz < 150 mV to 600 MHz	9	0.1 Hz, 10 Hz, 100 Hz	\$169.95
CT-125	10 Hz-1.25 GHz	< 25mV to 50 MHz < 15 mV to 500 MHz < 100 mV to 1 GHz	9	0.1 Hz, 1 Hz, 10 Hz	\$189.95
CT-250	10 Hz-2.5 GHz typically 3.0 GHz	< 25 mV to 50 MHz < 10 mV to 1 GHz < 50 mV to 2.5 GHz	9	0.1 Hz, 1 Hz, 10 Hz	\$239.95
PS10B Prescaler	10 MHz-1.5 GHz, divide by 1000	<50 mV	Convert to 1.5 GI	your existing counter	\$89.95



ICROWAVE

TRUSION ALARM

real microwave Doppler

ensor that will detect a hu-

an as far as 10 feet away.

perates on 1.3 GHz, and is

ot affected by heat, light, or

brations. Drives up to 100

A output, normally open or

osed, runs on 12 VDC. omplete kit MD-3 . \$16.95

ONE DECODER

complete tone decoder

a single PC board. Fea-

res: 400-5000 Hz ad-

stable range via 20-turn

st, voltage regulation, 567

. Useful for touch-tone

urst detection, FSK, etc.

an also be used as a sta-

e tone encoder. Runs on

omplete kit, TD-1 \$5.95

shocking kit! Blink-

ig LED attracts vic-

ms to pick up inno-

ent-looking can-

ou watch the fun!

deal for office desks,

arties, nosey know-

S-4 kit \$9.95

to 12 volts.

-alls!

ICKLE STIK

SPEED RADAR \$89.95 complete kit

ew low-cost microwave Doppler idar kit "clocks" cars, planes, boats, orses, bikes or any large moving obct. Operates at 2.6 GHz with up to '4 mile range. LED digital readout splays speed in miles per hour, kiloeters per hour or feet per second! arphone output allows for listening to ctual doppler shift. Uses two 1-lb cofe cans for antenna (not included) nd runs on 12 VDC. Easy to build-I microwave circuitry is PC stripline. it includes delivery. ABS plastic case ith speedy graphics for a professionlook. A very useful and full-of-fun kit.

BROADBAND PREAMP



PACKET RADIO

radio interface. Uses famous

German Digicom software. Fea-

tures EXAR IC chip set for reli-

able operation-runs HF or

VHF tones. Includes FREE disk

software. PC board, all neces-

sary parts and full documenta-

Complete kit, PC-1 \$49.95

Boost those weak signals to your scanner, TV, shortwave radio or frequency counter. Flat 25 dB gain, 1 to 1000 MHz. 3 dB NF. BNC connectors. Runs on 12 VDC or 110 VAC.

PR-2, wired, includes AC adapter \$59.95

2M POWER AMP

Easy to build power amp has 8 times power gain, 1W in, 8W out, 2W in, 16W out, 5W is for 40W out. Same amp as featured in many ham magazine articles. Complete with all parts, less case and T-R relay.

PA-1, 40W pwr amp kit \$29.95 TR-1, RF sensed T-R relay kit \$8.95

FM WIRELESS MIKE KITS



FM-3 SHOWN

Pick the unit that's right for you. All units transmit stable signal in 88-108 MHz FM band up to 300' except for hi power FM-4 that goes up to 1/2

FM-1, basic unit \$ 5.95 FM-2, as above but with added mike preamp \$7.95 FM-4, long range, high power with

very sensitive audio section, picks up voices 10' away \$14.95 FM-3, complete unit includes case, battery, switch, antenna, and built-in condensor mike. Excellent fidelity, very small, kit \$16.95

FM-3WT, as above, but fully wired SMC, miniature sensitive mike cartridge for FM-1, 2, 4 \$ 2.95

LO NOISE PREAMPS Commodore C64/128 packet

Make that reciever come ALIVE! Small size for easy installation with Hi-Q tuned input for peak performance. Excellent gain and noise figure-guaranteed to improve reception! Specify band: 2M-PR-10, 220 MHz-PR-20, 440 MHz-PR-40. Each kit \$17.95

Complete kit, MM-5 \$24.95 Case + knob set, CMM-5 \$12.95

TELEPHONE

TRANSMITTER

Mini-sized with profes-

sional performance.

Self-powered from

phone line, transmits

in FM broadcast band

easily anywhere on

phone line or inside

Full-fledged superhet,

microvolt sensitivity,

IC detector and 10.7

MHz IF. Tunes Std.

FM broadcast band as

well as large portions

on each end. Ideal for

"bug" receiver, hob-

by experiments or

FR-1 kit \$14.95

even as FM radio!

phone!

FM RADIO

VOICE ACTIVATED

Voice activated

switch kit provides

switched output with

current capability up

to 100 mA. Can drive

relays, lights, LED, or

even a tape recorder

motor. Runs on 9

COMMUNICATORS

Transmits audio over

infrared beam up to

30'-use simple lens-

es to go up to 1/4 mile!

Hum free, uses 30 kHz

carrier. Great for wire-

less earphones or un-

Transmitter + receiv-

er set, LB56 ... \$19.95

detectable "bug."

\$6.95

SWITCH

VDC.

VS-1 kit.

LIGHT BEAM

Neat kit that will produce 25 differ-

ent classical and popular tunes,

plus 3 doorchime sounds. Lots of

fun for doorbells, shop, or store en-

trances, car hom, music boxes, etc.

Runs on 9V battery or wall trans-

former. Excellent speaker volume

and adjustable tempo and pitch.

Add our case set for a handsome

MUSIC MACHINE

NEW

SPEAKER PHONE

Talk on the phone hands-free, great to put in shop or shack, press the button to answer-no actual phone needed. Works same as commercial units. Talk from anywhere in room, phone up to 14 mile. Installs line powered—no battery needed. Super for family and conference calls or buy two for hands-free intercom! Add our case set for a pro

PB-1 kit \$14.95 SP-1 \$29.95

ohm speaker.

BN-9 kit \$5.95

Case-CSP \$12.95

SUPER SLEUTH A super sensitive amplifier which will pick up a pin drop at 15 feet! Great for monitoring baby's room or as general purpose amplifier. Full 2W rms output. Runs on 6 to 15 volts, uses 8-45

BROADBAND PREAMP

Very popular sensitive all-purpose preamp, ideal for scanner, TVs, VHF/UHF rigs, counters. Lo noise, 20 dB gain, 100 kHz-1 GHz, 9V-12 VDC operation.

SA-7 kit \$14.95

FANTASTIC 2M FM TRANSCEIVER receiver and EASY assembly. Why pay more for a secondhand old rig when you can make your own for less. Have some fun with your own truly AMERICAN-MADE FM rig! This kit comes com-

SYNTHESIZED-NO CRYSTALS TO BUY! Ramsey breaks the price barrier on 2 meter rigs! Here's the ideal rig for field days, hamfests, vacations, second cars and packet (it even has dedicated packet connections). Six expandable diodeprogrammed channels, 5W RF output, sensitive dual conversion

> professional factory look. FTR-146 kit \$149.95

plete except for the case, mike and speaker-ICOM or equal

speaker-mikes plug right in. Add our own beautiful case set for a

2 MTR & 220 BOOSTER AMP

Here's a great booster for any 2 meter or 220 MHz hand-held unit. These power boosters deliver over 30 watts of output, allowing you to hit the repeater's full quieting while the low noise preamp remarkably improves reception. Ramsey Electronics has sold thousands of 2 meter amp kits, but now we offer completely wired and tested 2 meter, as well as 220 MHz, units. Both have all the features of the high-priced boosters at a fraction of the cost.

PA-10 2 MTR POWER BOOSTER (10 X power gain) PA-20 220 MHz POWER BOOSTER (8 X power gain) Fully wired & tested

QRP TRANSMITTERS HAM RECEIVERS

20, 30, 40, 80M **CW TRANSMITTERS**

some finished look.



20, 30, 40, 80M **All Mode RECEIVERS**

Build your own mini ham station. Sensitive all-mode

AM, CW, SSB receivers use direct conversion design

with NE602 IC as featured in QST and ARRL hand-

books. Very sensitive varactor tuned over entire band.

Plenty of speaker volume. Runs on 9V battery. Very

EASY to build, lots of fun and educational-ideal for

beginner or old pro. New 30-page manual. Add the case

(Specify band: HR-20, HR-30, HR-40, HR-80)

Matching case & knob set, CHR \$12.95

2, 6, 10 MTR, 220

FM RECEIVERS

set for well-fitted professional look.

Join the fun on QRP! Thousands of these mini-rigs have been sold and tons of DX contacts have been made. Imagine working Eastern Europe with a \$30 transmitter-that's ham radio at its best! These CW rigs are ideal mates to the receivers at right. They have two-position variable crystal control (one popular QRP XTAL included), one watt output and built-in antenna switch. Runs on 12VDC. Add our matching case and knob set for a hand-

Your choice of bands \$29.95 (Specify band: QRP-20, 30, 40 or 80) Matching case & knob set, CORP \$12.95

E-Z KEY CMOS KEYER

Send perfect CW within an hour of receiving this kit! Easy-to-build kit has sidetone oscillator, speed control and keys most any transmitter. Runs for months on a 9V battery. 28-page manual gives ideas on making your own key for extra savings. Add our matching case set for complete station look.

Matching case knob set, CCW \$12.95

ACTIVE ANTENNA

Cramped for space? Get longwire performance with this desktop antenna. Properly designed unit has dual HF and VHF circuitry and built-in whip antenna, as well as external jack. RF gain control and 9V operation makes unit ideal for SWLs, traveling hams or scanner buffs who need hotter reception. The matching case and knob set gives the unit a hundred dollar look!

Matching case & knob set, CAA \$12.95

SPEECH SCRAMBLER

Communicate in total privacy over phone or radio. Kit features full duplex operation using frequency inversion. Both mike and speaker or line in/out connections. Easy hookup to any radio, and telephone use requires no direct connection! Easy to build 2 IC circuit. Can also be used to descramble many 2-way radio signals. Finish your kit off with the handsome case & knob set.

Matching case & knob set, CSS\$12.95

SHORTWAVE RECEIVER



Fantastic receiver that captures the world with just a 12" antenna! Can receive any 2 MHz portion from 4-11 MHz. True superhet has smooth varactor tuning, AGC, RF gain control, plenty of speaker volume and runs on a 9V battery. Fascinating Scout, school or club project provides hours of fun for even the most serious DXer. For the car, consider our shortwave converter. Two switchable bands (in 3-22 MHz range), each 1 MHz wide-tunable on your car radio dial. Add some interest to your drive home!

Shortwave receiver kit, SRI \$27.95 Matching case set for SRI, CSR\$12.95 Matching case set for SCI,CSC \$12.95

TERMS: Satisfaction guaranteed, examine for 10 days. If not pleased, return in original form for refund. •Add 7% (up to a maximum of \$10) for shipping, handling and insurance, *For foreign orders add 15% for surface mail. . COD (USA only), add \$4.50. •Orders under \$20. add \$3.00. •NY residents, add 7% sales tax. +90-day parts warranty on kits. +1-year parts & labor warranty on wired



tuning, dual conversion with ceramic IF filters, AFC, adjustable squelch and plenty of speaker volume. Runs on 9V battery and performance that rivals the big rigs! For a

complete finished pro look, add our matching case and knob set with screened graphics. FM communications receiver kit\$29.95 Specify band: FR 146 (2m), FR6 (6m), FR10 (10m), FR-

Keep an ear on the local repeater gang, monitor the cops,

check out the weather or just plain listen around. These

sensitive superhet receivers are just the ticket. They tune

any 5 MHz portion of the band and have smooth varactor

220 (220 MHz) Matching case & knob set, CFR\$12.95

FM STEREO TRANSMITTER

Run your own stereo FM station! Transmit a stable signal in the standard FM broadcast band throughout the house, dorm or neighborhood. Connects easily to line outputs on CD player, tape decks, etc. Runs on 9V battery, has internal whip antenna and external antenna jack. Add our case set for a "station" look!

AIRCRAFT RCVR



Hear exciting aircraft communications—pick up planes up to 100 miles away! Receives 110-136 MHz AM air band, smooth varactor tuning superhet with AGC, ceramic filter, adjustable squelch, excellent sensitivity and lots of speaker volume. Runs on 9V battery. Great for air shows or just hanging around the airport! New 30-page manual details pilot talk, too. Add case set for "pro"

Matching case set, CAR \$12.95

PHONE ORDERS CALL

716-924-4560 FAX 716-924-4555

RAMSEY ELECTRONICS, INC. 793 Canning Parkway, Victor, NY 14564

of magnetospheric signals which were recorded by a monitoring station at the magnetic conjugate region near Roberval, Quebec, and by a variety of satellite monitors. These experiments have advanced scientists' understanding of the ionosphere and magnetosphere while suggesting many subjects for further research.

The Need for More Ears

Until recently, VLF research was carried out using only a handful of listening stations manned by the government and a few universities. In 1989, high school and amateur listening participation was invited in a joint NASA/Soviet experiment involving the Soviet satellite ACTIVE. The Soviet satellite attempted artificial stimulation of the magnetosphere by passing large 10.5 kHz currents through a 20-meter-diameter loop antenna. Unfortunately, the loop apparently deployed in a twisted configuration, and the SWR was very high. Several months of monitoring by NASA, Soviet observers, and dozens of private experimenters in the U.S. failed to produce any copy. These joint experiments were nonetheless successful in that they provided the first occasion for participation by amateurs and high school groups. The possibilities of a

large network of coordinated monitors

had never before been explored.

INSPIRE 1992

INSPIRE stands for Interactive NASA Space Physics Ionosphere Experiments. The private industry sponsors who, at this time, are coordinating with NASA include TRW Systems and Micro Power Systems in California, and MESA Art and Printing in Arizona. In March 1992, NASA plans to launch the space shuttle (STS-45) with the first mission in a series of 10 flights called ATLAS (ATmospheric Laboratory for Applications and Science). [Ed. Note: STS-45 will also be the next SAREX flight.] One of the ATLAS investigations is called SEPAC (Space Experiments with Particle ACcelerators), which is an experiment involving the earth's atmosphere, ionosphere, and magnetosphere. The 7 kW SEPAC accelerator (see Photo A) will emit a beam of electrons modulated by a series of audio tones from 50 Hz to 7 kHz. A unique feature of the transmitter is that it does not directly utilize a metallic antenna. The modulated electron beam projected into space will become its own "virtual" antenna!

SEPAC will use coordinated high school and amateur experimenter teams to listen and tape record the radio waves. The locations where the transmissions can be detected will define the "footprint" of the signal, an impossible task without a large number of participants.

How to Hear Audio Frequency "Radio" Waves

Radio signals in the VLF region occur at frequencies ranging from a few hundred hertz to something above 10 kHz. These frequencies are readily accessible to human hearing but, even so, they are not directly audible. Why? Because they are electromagnetic events which do not produce the mechanical vibrations in the air that our ears need to detect them as sound.

In order to hear these waves, we must convert their electromagnetic activity to acoustical vibration. Conversion is done with a transducer—a simple amplifier connected to a loudspeaker or headphones—that uses the electrical energy to move air molecules to produce an audible sound.

Building a Practical VLF Receiver

It is fortunate that very simple and inexpensive circuits can be used to hear and record




Photo B. The "business end" of the SEPAC Electron Beam Generator. The 7.5 kW electron beam is emitted from the cone at the top. The base (measuring about two feet on a side) is a large heat sink. Peripheral drivers and associated electronics are in a separate module. This experimental package will be mounted on a pallet in the cargo bay of the shuttle. (Photo courtesy of TRW.)

both natural and man-made VLF signals. Beginners can build them; it is not necessary to understand the theory of operation in order to make equipment that works very well.

The receiver described here has been dubbed the RS-4 by its designer, amateur experimenter Michael Mideke WB6EER. The identical design (in kit form) will be constructed and used by the participating high school physics classes. All essential components are listed in the current Radio Shack catalog.

The receiver uses a FET input stage to transform the extremely high impedance of a short (1 to 10 foot) antenna to a more practical value.

A low-pass filter rolls off frequencies above 7 kHz in order to prevent overloading from high power OMEGA radio-navigational signals at 10.2 kHz and above. The active highpass filter (controlled by SW-1) significantly rolls off frequencies below 1 kHz, helping to reduce the hum from 60 Hz power line harmonics. A ferrite bead (Amidon FB901-43, available from Amidon Associates, 12033 Otsego Street, North Hollywood CA 91607) in the FET gate circuit helps prevent overloading by radar and TV. Resistor R1 should be shorted via SW-3 when using an antenna longer than about 30 feet. A switch and jack are included to allow the operator to use a microphone for insertion of time marks and commentary while recording.

Note that the receiver uses a jack instead of a conventional power switch. Inserting a shorted plug into the power jack completes the battery negative circuit, applying power to the unit. This approach prevents accidental turn-on of the receiver while it is being transported. (There is nothing more frustrating than pulling the receiver out of your knapsack to discover that it has gotten turned on and the battery is dead!) [Ed. Note:

You can use an SPST switch in place of the jack if you so desire.]

The layout of the circuit board is not particularly critical (see the accompanying photo for suggested layout using perfboard construction). Try to keep "output stuff" as far as possible from the antenna input. Component values aren't critical either, but try to keep the 11k and 22k resistors associated with U1-A within 5% or so. Since Radio Shack doesn't supply 11k resistors, you can parallel two 22k units, or series-connect a 10k with a 1k.

When all components (including jacks and switches) are soldered in place, it is a good idea to double-check the wiring and do some preliminary tests before mounting the board in the enclosure. The first check is to remove U1 and connect the 9V battery to the circuit, in series with a milliammeter. It should read about 0.5 mA. If the meter indicates much more, or no current at all, something is wrong. Go back and check your work.

The second test is to disconnect the power and insert U-1 in its socket (check for proper orientation). When you reconnect the battery, current consumption

should be 3 to 6 mA. If it is, chances are good that everything is OK.

When the receiver is completed, raise the whip antenna a few inches and attach a ground (or several feet of wire if no ground is handy). Listen with Walkman-type headphones or a monitor amplifier, and verify that you have hum and noise. Touching the small antenna, or even moving your hand near it should increase the hum intensity. Switching the high-pass filter in and out should make a noticeable change in the sound of the output. The series antenna resistor will make little difference, whether it's in or out.

WE SHIP WORLDWIDE

EIGCTIONICS COSP. WORLD WIDE AMATEUR RADIO SINCE 1950

Your one source for all Radio Equipment!



Santa Kitty says, "Seasons Greetings To All"

KITTY SAYS: WE ARE NOW OPEN 7 DAYS A WEEK. Saturday & Sunday 10 to 5 P.M.

Monday-Friday 9 to 6:00 PM Come to Barry's for the best buys in town



PDRSI

ONV Safety belts-in stock

YAESU

FT-767GX, FT-757GXII, FT-747GX, FT-990, FRG-8800, FT-736R, FT-1000D, FT-5200, FT-2400, FT-470

YAESU ICOM FT-23R/26/76 IC2/3/4SAT FT411E-811-911 IC02AT/2SRA FTH-2008/7008 IC2/4GAT/24AT IC-A20/U16

+:+

IC-H16/U16

DAIWA

DIGITAL

WATT

METERS

Landmobile HT's ICOM: U16, H16, V100, U400 MAXON, MOTOROLA, YAESU: FTH 2008/7008 UNIDEN, REGENCY, KING, MARINE ICOM: M7, M56, M700 AVIATION ICOM: A20 H.T., TAD

ICOM IC-R71A, 751A, 781, 229H, R-7000, IC-765, IC-726, 3220H, 735, IC-901, IC725. IC-2410A/2500A, R-1, R-72, R-100

For the best buys in town call:

212-925-7000

Los Precios Mas Bajos en Nueva York

WE SHIP WORLDWIDE!



CES

Simplex Autopatch SDI-50 Will Patch FM Transceiver To Your Telephone. Great For Telephone Calls From mobile To Base. Simple To use. SDI-50, SSI-68.

Connect Systems (CSI) PRIVATE PATCH V, Duplex 8200,

TUNERS STOCKED: NYE MBV-A 3 Kilowatt Tuner



Covercraft/Coaxseal Stocked

SHORTWAVE RECEIVERS STOCKED

JRC NRD-525. JST135,

NRD-535 COMET ANTENNAS

STOCKED

A STATE OF THE PARTY OF

4.00 TO 10 T

Stocked & serviced, HEIL EQUIPMENT IN STOCK

Media Mentors— Amateur Radio Course

call for great prices!

Gov't, 2-way, etc.

Radios for Business.

DRAKE



Hy-Gain Towers will be shipped direct to you FREE of shipping cost.

IIX Towers, Antennas, Mobile Radio mounts stocked. Call.

AMERITRON AUTHORIZED DEALER

KENWOOD



ANTENNAS A-S, AES, Cushcraft, Hy-Gain, Hustler, KLM, METZ, Urban, MODUBLOX, TONNA, Butternut,

TS450S/AT, R-5000, TS-850S, TM 241A/ 441A, TR-751A, Kenwood Service Repair, TH225A, TM-631A, TS140S, TS690S, RZ-1, TS-790A, TS950SD, TH-77A, TH27/47A, TM-941A, TM-741A.

AMPLIFIERS STOCKED: RF Concepts Mirage TE Systems

MARINE RADIOS ICOM M7, M11, M56, M700TY, M800 **AVIATION PORTABLE ICOM A-21** KING KX-99

Budwig ANT. Products FLUKE 77, 83, 85, 87 Multimeters

GEOCHRON

World Time Indicators

VoCom/Mirage/Alinco VoCom/Mirage/TE SYSTEMS Amplifiers & 5/8 \ HT Gain Computer Interfaces Stocked: MFJ-1270B. Antennas IN STOCK

G&G ELECTRONICS ART1. Air Disk, SWL, Morse Coach

Professional Soldering Station 48 Watts \$79

MHz), Isoloop.

Philips DC-777

Alpha Delta **Products** Stocked **AEA** Isopoles (144, 220, 440 **EIMAC** 3-500Z 12BY7A & 6146B

BIRD TWattmeters & Elements In Stock



IC-W2A

Publications

MFJ-1274, MFJ-1224, AEA

W/FAX, DRSI PRODUCTS

3000—wide range scanners

AOR-AR900, 1000, 2500, 2800,

Wide selection of SW & Amateur

PK-88, MFJ-1278T, PK-232 MBX

572B, 6JS6C

MAIL ALL ORDERS TO: BARRY ELECTRONICS CORP., 512 BROADWAY, NEW YORK CITY, NY 10012 (FOUR BLOCKS NORTH OF CANAL ST., BETWEEN SPRING AND BROOME ST.)

COMPLETE REPAIR LAB ON PREMISES

BARRY INTERNATIONAL TELEX 12-7670

Monday-Friday 9 A.M to 6:00 P.M. Saturday & Sunday 10 A.M. to 5 P.M. (Free Parking)

"Prince St. Station". IND-"F" Train-Bwy Station"

COMMERCIAL RADIOS STOCKED: ICOM, Motorola. MAXON, Standard, Yaesu. We serve municipalities, businesses, Civil Defense, etc. Portables. mobiles, bases, repeaters...

> ALL SALES FINAL

We Stock: AEA, ARRL, Alinco, Ameco, Ameritron, Antenna Specialists, Astatic, Astron, B&K, B&W, Belden, Bencher, Bird, Butternut, CDE, CES, Cushcraft, Daiwa, Eimac, Henry, Heil, Hustler, Hy-Gain, Icom, KLM, Kantronics, Larsen, MJF, Mirage, Nye, Palomar, RF Products, Saxton, Shure, Tempo, Ten-Tec, TUBES, Yaesu, Vibroplex, Duplexers, Repeaters, Scanners, Radio Publications, Uniden, Kenwood, Maxon, RFC.

WE NOW STOCK COMMERCIAL COMMUNICATIONS SYSTEMS HAM DEALER INQUIRES INVITED PHONE IN YOUR ORDER & BE REIMBURSED

COMMERCIAL RADIOS stocked & serviced on premises. Amateur Radio Courses Given On Our Premises, Call Export Orders Shipped Immediately, TELEX 12-7670

Technical help offered upon purchase

FAX: 212-925-7001

CIRCLE 41 ON READER SERVICE CARD

FT-470

Kantronics

DVR 2.2

KAM, KPC II,

KPC IV, Data Engine,

MOTOROLA RADIUS
COMMERCIAL RADIOS TH-77A

Panasonic

COMMERCIAL & HAM REPEATERS STOCKED.

WRITE FOR QUOTES

MOTOROLA AUTHORIZED DEALER KACHINA COMMUNICATIONS DEALER

AUTHORIZED

SONY

DEALER

DIGITAL FREQUENCY COUNTERS OPTOELECTRONICS model 1300 H/A, 0-1300MHz 2300, 2210 H, 0-2200 MHz, 2600H, UTC-3000

> Long-range Wireless Telephone for export in stock

BENCHER PADDLES BALUNS, LOW PASS FILTERS IN STOCK

MIRAGE AMPLIFIERS **ASTRON POWER SUPPLIES**

Belden Wire & Cable, Int'l Wire **OPTO KEYERS STOCKED**

New TEN-TEC

PARAGON, OMNIV

LARGEST STOCKING HAM DEALER **New York City's**

"Aqui Se Habia Espanol"

IRT/LEX-"Spring St. Station". Subways: BMT-

Bus: Broadway #6 to Spring St. Path-9th St./6th Ave. Station.

Using the Receiver

Even though high-pass filtering is incorporated in the receiver design, it is not a cure-all for the pervasive hum radiated by the AC power lines that dominate our modern civilization. To get reasonable reception of VLF signals, you're going to need to find a site which is at least 500 meters from AC power lines. You'll also need some kind of ground or counterpoise. Usually a simple one-foot nail or spike provides enough grounding to prevent squeals in the receiver. The chassis of an automobile (engine off!) also works nicely. Try the little Radio Shack whip antenna if you are in the open, and maybe a 20to 50-foot wire if you're in the woods. You will hear some AC line hum, but if you've picked the right site you'll also hear clicks, pops and, with some patience, some whistlers!

Alternatives to Building RS-4 from Scratch

The volunteer nonprofit INSPIRE organization is offering the RS-4 receiver in kit form to the high schools, and the same deal is available to radio amateurs and private experimenters. At \$49.95 postpaid (plus \$4.12 sales tax in CA), the kit includes:

- All components, enclosure, etched PC board, and detailed assembly instructions.
- The Beginner's Guide to Whistler Hunting, by Michael Mideke WB6EER, a 23-page history of VLF, including tips and advice on observing, describing, and recording natural and manmade signals at very low frequencies.
- A 60-minute narrated cassette tape by Mideke which samples the incredible variety of sounds that can be heard in the VLF range. Included are notes describing the audio segments, and sample spectograms of some of the signals.
- Instructional materials designed to assist you in working with high school students to mutually

learn more about natural radio and the ATLAS-SEPAC INSPIRE mission.

 You will also receive updates by mail about SEPAC operation schedules, and the status of the mission.

To order an INSPIRE kit, send a check made out to INSPIRE to: Bill Pine, Science Department, Chaffey High School, 1245 N. Euclid Avenue, Ontario CA 91762. If you need a receipt, or have any questions, please include an SASE. If you just want the blank PC board, it's available for \$7.

If you decide to build the RS-4 as described in this article, but don't anticipate direct project participation, you may still want to get a copy of the Mideke booklet and audio tape. The Guide is \$6 postpaid in the U.S. (plus 83¢ sales tax in CA), \$12.50 outside North America. Write Michael Mideke at P.O. Box 123, San Simeon CA 93452-0123.

For those not interested in construction but who would like to experiment with a receiver, Conversion Research has a new VLF pocket receiver available completely assembled for \$48 postpaid in the U.S. (plus \$3.96 sales tax in CA). The circuit is not exactly the same as the RS-4, but it is fully effective, includes a 33-inch telescoping whip antenna and a battery, and is housed in a sturdy diecast aluminum enclosure with an on/off

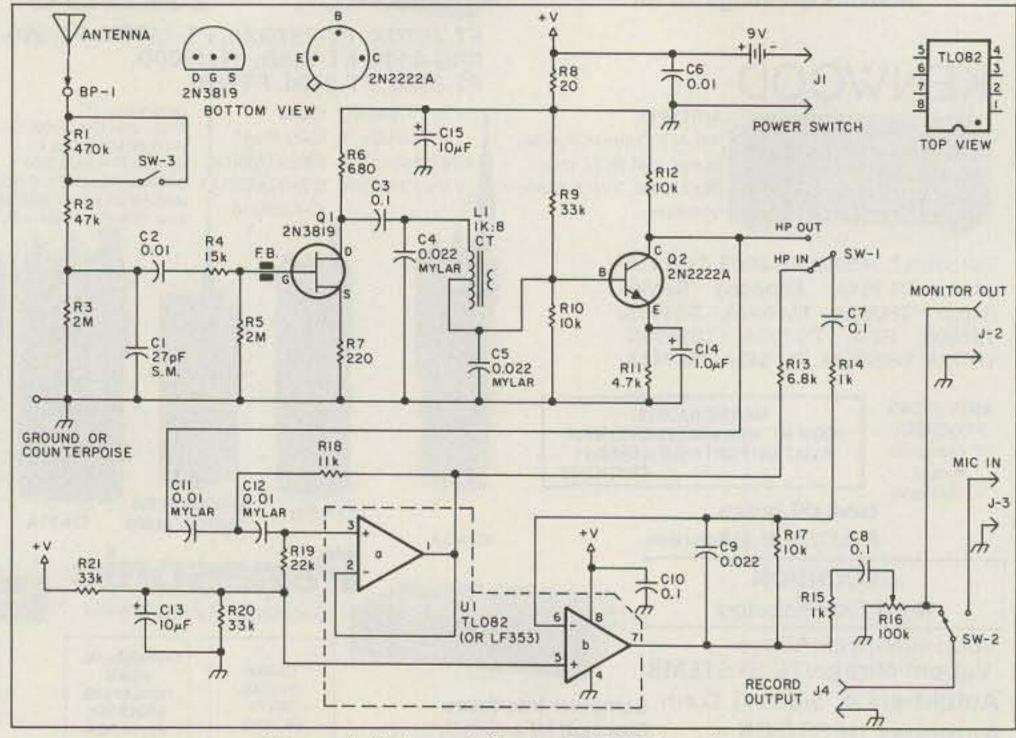


Figure 1. Schematic for the RS4 VLF receiver.

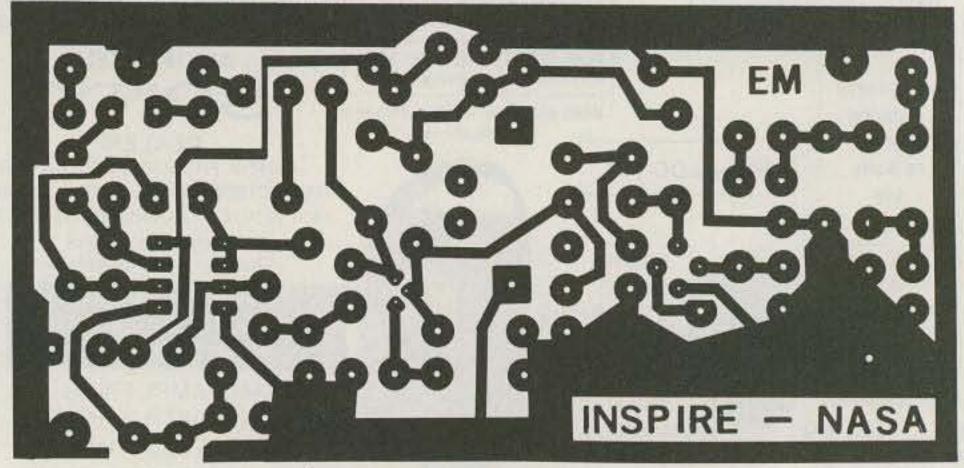


Figure 2. PC board foil pattern for the receiver.

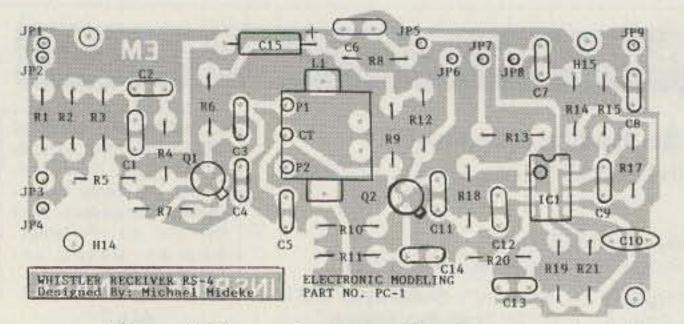


Figure 3. Parts placement diagram.

Why buy a TNC? PC HF FAX + PC SWL \$119

SPECIAL COMBINATION OFFER

For a limited time, if you order PC HF FAX \$99 (see our other ad in this issue), you can add PC SWL for only \$20 instead of our regular low price of \$99.00.

PC SWL contains the hardware, software, instructions and frequency lists needed to allow you to receive a vast variety of digital broadcasts transmitted over shortwave radio. All you need is any IBM PC or compatible computer and an SSB shortwave receiver. The product consists of:

Demodulator Digital Signal Processing Software 80 Page Tutorial Reference Manual World Press Frequency List

Tutorial Audio Cassette with Samples
PC SWL automatically decodes Morse code, Radio
Teletype, FEC (forward error correcting code), SELCAL
(selective calling transmissions), and NAVTEX.

PC SWL lets you tune in on world press services with up to the minute news, meteorological broadcasts, ham radio operators, coastal shore stations, aviation telex and much more digital action on the shortwave bands. Find all the utility station action you have been missing. PC SWL software uses the processor in your PC to do the work, why pay for another expensive box when a simple interface and your PC and do the job?

ADVANCED FEATURES:
Tuning Oscilloscope
Digital Waveform Presentations
Auto Calibration and Code Recognition
Continuously Tunable Filter Frequencies
Variable Shift
Adjustable CW Filter Sensitivity
Unattended Capture and Printing

Software Systems Consulting 615 S. El Camino Real, San Clemente, CA 92672 Tel:(714)498-5784 Fax:(714)498-0568

CIRCLE 244 ON READER SERVICE CARD

Emergency Operations Center

has expanded to our new two acre facility and World Headquarters. Because of our growth, CEI is now your one stop source for emergency response equipment. When you have a command, control or communications need, essential emergency supplies can be rushed to you by CEI. As always, for over twenty three years, we're ready, willing and able to help. For 1992, we're introducing new products from Uniden, Shinwa, Cobra, Ranger Communications, Grundig, Sangean, Magnavox, Icom and RELM.

NEW! Shinwa SR001-B

List price \$799.95/CE price \$479.95/SPECIAL Continuous coverage from 25.000 through 999.995 MHz. If you're looking for an excellent synthesized scanner designed for mobile surveillance use, the new Shinwa SR001 scanner offers features never before offered at such a low price. When you purchase this wide band scanner from CEI, you'll get a free infrared wireless remote control that allows you to control your scanner from over 20 feet away. Selectable frequency steps of 5.0/10.0/12.5/20.0/25.0/ 50.0 or 100.0 KHz. are available. Dual antenna inputs terminating in an "N-type" and "BNC" connectors are included. Other features include 200 memory channels grouped in 10 banks of 20 channels, easy to read multi color LCD display, lithium battery for memory back-up, 35 channel per second high speed scanning, priority, timer and even an alarm to alert you to transmissions on your choice of one special frequency. We even include a mobile mounting bracket. The SR001 can be used for base station use with the purchase of the ACS-B 12 volt DC power supply for only \$34.95 each. A great sounding external speaker #SPE-B Bearcat 200XLT-B is available for only \$24.95.

SHINWA POCKET PAGERS

The fire department hazardous materials response teams and police department SWAT crews that need reliable radio alerting systems, stake their lives on Shinwa. We offer a two-tone pocket pager with monitor feature and even a voice storage option at an affordable price. To order, we need your paging frequency as well as tone reed frequencies. For other configurations or two-way radio information, please fax us your specifications to 313-663-8888 or phone 313-996-8888.

NEW! ICOM ICR1-B

List price \$799.95/CE price \$519.95/SPECIAL Continuous coverage from 100 kHz through 1.300 GHz. The ICOM ICR1 keeps you in touch with the world when you're on the go. The palm-size ICR1 is equipped with AM, FM and wide-FM modes to fully answer your monitoring needs. With 100 memory channels and a dual frequency selection system, you get a top-class communications receiver. Not only can you program scan searches only for signals within a specified frequency range, it's also possible to write frequencies of received stations automatically into memory. In addition, unwanted frequencies can be skipped. Order ICBC72-B battery rapid charger for \$99.95 and a BP84-B 1,000 ma. battery pack for \$74.95.

NEW! ICOM ICR100-B

List price \$799.95/CE price \$579.95/SPECIAL Continuous coverage from 100 kHz. through 1856 Mhz. Now you can bring a wider world of broadcasting, VHF air and marine bands, emergency services and many more communications into your vehicle. Icom's advanced ICR100 fully covers all the stations worth hearing with up to 100 memory channels and a multitude of features.

COMMUNICATIONS SCANNERS/CB/RADAR LELECTRONICS INC.

PHO310E-B Uniden 40 Cn. Ponable/Mobile CB \$/2.95
PRO330E-B Uniden 40 Ch. Remote mount CB\$99.95
GRANT-B Uniden 40 channel SSB CB mobile\$152.95
WASHINGTON-B Uniden 40 Ch. SSB CB base \$229.95
PC122-B Uniden 40 channel SSB CB mobile \$113.95
PC66A-B Uniden 40 channel CB Mobile\$78.95
PRO510XL-B Uniden 40 channel CB Mobile\$39.95
PRO520XL-B Uniden 40 channel CB Mobile\$54.95
PRO535E-B Uniden 40 channel CB Mobile\$69.95
PRO538W-B Uniden 40 ch. weather CB Mobile \$78.95
PRO810E-B Uniden 40 channel SSB CB Base \$174.95
UNUDEN DADAD DETECTORS

UNIDEN RADAR DETECTORS

RD3000ZX-B Uniden 3 band suction mount radar \$119.95
RD2400ZX-B Uniden 3 band radar detector\$109.95
RD80-B Uniden 2 band radar detector\$64.95
CARD-B 2 band credit card size radar detector\$89.95
RD3XL-B Uniden 3 band radar detector\$109.95
RD9XL-B Uniden "micro" size radar detector\$69.95
RD27-B Uniden visor mount radar detector\$39.95

19 PLUS-B Cobra CB radio	\$36.95
18RV-B Cobra CB radio	
41PLUS-B Cobra CB radio	
70LTD-B Cobra remote mount CB radio	
19LTD-B Cobra Classic series CB radio	
21LTD-B Cobra Classic series CB radio	
25LTD-B Cobra Classic series CB radio	
29LTD-B Cobra Classic series CB radio	
146GTL-B Cobra AM/SSB CB radio	
148GTL-B Cobra AM/SSB CB radio	
90LTD-B Cobra Base station	
142GTL-B Cobra AM/SSB Base station	
2000GTL-B Cobra Deluxe AM/SSB Base station	\$379.95

COBRA RADAR DETECTORS

RD3163-B	Cobra 3 band	radar detector	\$109.95
RD3175-B	Cobra 3 band	radar detector	\$129.95
RD3173-B	Cobra 3 band	radar detector	\$139.95
RD3183-B	Cobra 3 band	radar detector	\$139.95

List price \$509.95/CE price \$239.95/SPECIAL 12 Band, 200 Channel, Handheld, Search, Limit, Hold, Priority, Lockout Frequency range: 29-54, 118-174, 406-512, 806-956 MHz.

Excludes 823.9875-849.0125 and 868.9875-894.0125 MHz. The Bearcat 200XLT sets a new standard for handheld scanners in performance and dependability. This full featured unit has 200 programmable channels with 10 scanning banks and 12 band coverage. If you want a very similar model without the 800 MHz. band and 100 channels, order the BC100XLT-B for only \$179.95. Includes antenna, carrying case belt loop, ni-cad battery pack, AC adapter and earphone. Order your scanner from CEI today.

Bearcat 800XLT-B

List price \$549.95/CE price \$239.95/SPECIAL 12-band, 40 Channel, Nothing excluded in the 800 MHz. band. Bands: 29-54, 116-174, 406-512, 806-956 Mhz. If you do not need the 800 MHz. band, order the Bearcat

Magnavox_® Satellite Phone

210XLT-B for the special CEI price of \$139.95.

CE price \$48,880.00/Special order - allow 45 days for delivery. When war broke out in Iraq, you heard all the action because CNN had a satellite telephone. When a disaster such as an earthquake or a hurricane strikes your community and communications are disrupted, you can depend on instant reliable communications, just like CNN did using your Magnavox MagnaPhone. Inmarsat communication satellites are in geostationary orbit along the equator. They beam two-way voice and data transmissions between your satellite phone and fixed earth stations. In most instances, telephone calls are dialed directly once you have selected the satellite serving your location. No matter where you are on the planet, the MagnaPhone automatically selects the Land Earth Station (LES) nearest the destination called. This makes placing a call as easy as using a standard telephone. Dual ID numbers permit a separate inmarsat telephone number to be used to route calls to one of the external telephone ports which could be used for a fax machine or a computer data line. For telephone, telex, fax and data communications anywhere in the world, the new MX2020P MagnaPhone is the most compact Inmarsat-A, Class 1 terminal available today. Like a cellular phone, airtime will be billed to your account. The new MagnaPhone weighs just 47 lbs (21 kg), including the antenna. Add the optional ruggedized case (only \$950.00) and it can travel as airline baggage on commercial carriers. When you arrive at your destination, installation can be done in less than five minutes. For more information call our Emergency Operations Center at 313-996-8888.

RELM UC202-B 2 Watt transceiver on 154.57 MHz. \$114.95 RELM RH256NB-B 25 Watt VHF transceiver\$299.95 RCI2950-B Ranger Comm. 25 Watt 10 Meter xcevr. \$234.95 MR8100-B Uniden surveillance scanner . CALL FOR PRICE BC55XLT-B Bearcat 10 channel scanner\$114.95 AD100-B Plug in wall charger for BC55XLT14.95 PS001-B Cigarette lighter cable for BC55XLT\$14.95 VC001-B Carrying case for BC55XLT.....\$14.95 BC70XLT-B Bearcat 20 channel scanner\$139.95 BP70-B Ni-Cad battery pack for BC70XLT scanner .. \$39.95 BC142XL-B Bearcat 10 channel 10 band scanner \$84.95 BC147XLT-B Bearcat 16 channel 10 band scanner .. \$94.95 BC172XL-B Bearcat 20 channel 11 band scanner .. \$124.95 BC177XLT-B Bearcat 16 channel 11 band scanner \$129.95 BC590XLT-B Bearcat 100 channel 11 band scanner\$194.95 BC760XLT-B Bearcat 100 channel 12 band scanner\$254.95 BC002-B CTCSS tone board for BC590/760XLT \$54.95 BC003-B Switch assembly for BC590/760XLT\$22.95 BC855XLT-B Bearcat 50 channel 12 band scanner \$174.95 BC560XLT-B Bearcat 16 channel 10 band scanner .. \$94.95 BP205-B Ni-Cad battery pack for BC200/100XLT \$39.95 TRAVELLER2-B Grundig shortwave receiver \$84.95 COSMOPOLIT-B Grundig shortwave receiver \$179.95 SATELLIT500-B Grundig shortwave receiver\$499.95 SATELLIT650-B Grundig shortwave receiver\$849.95 ATS800-B Sangean shortwave receiver\$89.95 ATS803-B Sangean shortwave receiver\$159.95 74102-B Midland emergency weather receiver\$34.95 77116-B Midland CB with VHF weather & antenna ... \$66.95 77118-B Midland CB mobile with VHF weather \$62.95 77913-B Midland CB portable with VHF weather \$79.95 76300-B Midland CB base station\$92.95 NPD-B Uniden National Police Directory\$19.95 FBE-B Frequency Directory for Eastern U.S.A. \$14.95 FBW-B Frequency Directory for Western U.S.A. \$14.95 RFD1-B MI, IL, IN, KY, OH, WI Frequency Directory . \$14.95 RFD2-B CT, ME, MA, NH, RI, VT Directory\$14.95 RFD3-B DE, DC, MD, NJ, NY, PA, VA, WV Directory \$14.95 RFD4 AL, AR, FL, GA, LA, MS, NC, PR, SC, TN, VI.\$14.95 RFD5 AK, ID, IA, MN, MT, NE, ND, OR, SD, WA, WY\$14.95 RFD6 CA, NV, UT, AZ, HI, GU Frequency Directory . \$14.95 RFD7-B CO, KS, MO, NM, OK, TX Freq. Directory ... \$14.95 PWB-B Passport to World Band Radio\$16.95 ASD-B Airplane Scanner Directory\$14.95 TSG-B "Top Secret" Registry of U.S. Govt. Freq. \$16.95 TTC-B Tune in on Telephone Calls\$14.95 CBH-B Big CB Handbook/AM/FM/Freeband\$14.95 TIC-B Techniques for Intercepting Communications .. \$14.95 EEC-B Embassy & Espionage Communications \$14.95 SMHV1-B Scanner Modification Handbook/Volume 1 \$18.95 SMHV2-B Scanner Modification Handbook/Volume 2 \$18.95 LIN-B Latest Intelligence by James E. Tunnell\$17.95 A60-B Magnet mount mobile scanner antenna\$39.95 A70-B Base station scanner antenna\$39.95 USAMM-B Mag mount VHF ant, w/ 12' cable\$39.95 USAK-B 3/4" hole mount VHF antenna w/ 12' cable .. \$34.95 Add \$5.00 shipping for all accessories ordered at the same time. Add \$15.00 shipping per radio and \$6.00 per antenna.

BUY WITH CONFIDENCE

Michigan residents please add 4% sales tax or supply your tax I.D. number. Written purchase orders are accepted from approved government agencies and most well rated firms at a 10% surcharge for net 10 billing. All sales are subject to availability, acceptance and verification. Prices, terms and specifications are subject to change without notice. All prices are in U.S. dollars. Out of stock items will be placed on backorder automatically or equivalent product substituted unless CEI is instructed differently. Shipments are F.O.B. CEI warehouse in Ann Arbor. Michigan. No COD's. Not responsible for typographical errors.

Mail orders to: Communications Electronics, Box 1045, Ann Arbor, Michigan 48106 U.S.A. Add \$15.00 per radio for U. P.S. ground shipping and handling in the continental U.S.A. For Canada, Puerto Rico, Hawaii, Alaska, or APO/ FPO delivery, shipping charges are two times continental U.S. rates. If you have a Discover, Visa, American Express or MasterCard, you may call and place a credit card order. 5% surcharge for billing to American Express. For credit card orders, call toll-free in the U.S. Dial 800- USA-SCAN. For information call 313-996-8888 FAX anytime, dial 313-663-8888. Order from Communications Electronics today. Scanner Distribution Center™ and CEI logos are trademarks of Communications Electronics Inc.


Sale dates 12/2/91 through 5/31/92 AD #121591-B Copyright @ 1992 Communications Electronics Inc.

For more information call 1-313-996-8888

Communications Electronics Inc. **Emergency Operations Center**

P.O. Box 1045, Ann Arbor, Michigan 48106-1045 U.S.A. For orders call 313-996-8888 or FAX 313-663-8888

MICROWAVE TRANSVERTERS



SHF 1240 Complete Transverter

SHF SYSTEMS No tune linear transverters and transverter kits for 902, 1269, 1296, 2304, 2400, 3456 MHz. All use 2m i.f.g13.8V. Kits include mixer and L.O. P.C. boards, xtal and all components. Built units include I.F./D.C. switchboard, connectors and compact low profile housing. Other frequency options in amateur band available.

SHF 900K	902-906 MHz	50mW	Kit \$139	Built \$265
SHF 1240K	1296-1300 MHz	10mW	Kit \$149	Built \$265
SHF 1269K	1268-1272 Oscar Mode L	10mW	Kit \$140	Built \$255
SHF 2304K	2304-2308 MHz	10mW	Kit \$205	Built \$325
SHF 2401K	2400 MHz Mode S rcv C	onv	Kit \$155	Built \$255
SHF 3456K	3456-3460 MHz	10mW	Kit \$205	Built \$325
SHFLOK	540-580 MHz L.O.	50mW	Kit \$ 66	- a special

DOWN EAST MICROWAVE

VISA

Bill Olson, W3HQT Box 2310, RR1 Troy, ME 04987

(207) 948-3741 FAX: (207) 948-5157

MICROWAVE AMPLIFIERS from DOWN EAST MICROWAVE

Linear Power Amps

for SSB, ATV, FM, 902—1296—2304—3456MHz 2304 PA 10mW in 5W out 1240-1300 MHz 2318 PAM 0.5W in 18W out 1240-1300 MHz

2004171	TOTTIAN III DAN OUT	1540-1900 MILTS	Φ14U
2318 PAM	0.5W in 18W out	1240-1300 MHz	\$215
2335 PA	10W in 35W out	1240-1300 MHz	\$325
2340 PA	1W in 35W out	1240-1300 MHz	\$355
2370 PA	5W in 70W out	1240-1300 MHz	\$695
3318 PA	1W in 20W out	902-928 MHz	\$275
3335 PA	14W in 40W out	902-928 MHz	\$335
1302 PA	10mW in 3.0W out	2304 MHz	\$400
901 IPA	10mW in 1W out	3456 MHz	Write or Call
T/R Switchin	g available, all 13.8 VD	C	

Low Noise Preamps & preamp kits—432, 902, 1296, 1691, 2304, 2401, 3456 MHz, 5.7 and 10 GHz.

Preamp kits fo	r 2304-10	GHz		Write o	r Call
4017LNAK	preamp	kit	400-1700 MHz	.6 dB	\$ 40
1691LNAWP	preamp	1 dB NF	1691 MHZ mast mounted	13.8V	\$140
13LNA	The second second second		2300-2400 MHz	13.8V	\$130
23LNA	100 Per 100 Pe		1296 MHz	13.8V	\$ 95
33LNA			902 MHz	13.8V	\$ 95

CALL OR WRITE FOR MORE INFORMATION

_ DOWN EAST MICROWAVE




VISA

Bill Olson, W3HQT Box 2310, RR1 Troy, ME 04987 MasterCord

(207) 948-3741 FAX: (207) 948-5157

MICROWAVE ANTENNAS



Loop Yagis, Power Dividers, Stacking Frames, Complete Array of 902, 910, 1269, 1296, 1691, 2304, 2401, 3456 MHz. For Tropo, EME, Weak Signal, OSCAR, ATV, Repeaters, WEFAX, Commercial point to point. Available in kit form or assembled and tested.

3333LYK	33el	loop Yagi Kit	902 MHz	18.5 dBi	\$ 95.00
2345LYK	45el	loop Yagi Kit	1296 MHz	21 dBi	\$ 95.00
2445LYK	45el	loop Yagi Kit	1269 MHz	21 dBi	\$ 95.00
1844LY	44el	loop Yagi (assem.)	1691 MHz	21 dBi	\$105.00
2355LYK	55el	Superlooper Kit	1296 MHz	22 dBi	\$108.00
1345 LYK	45el	loop Yagi Kit	2304 MHz	21 dBi	\$ 79.00
945LYK	45el	loop Yagi Kit	3456 MHz	21 dBi	\$ 79.00
Other	mod	els available. (Call or write	e for cata	alog.

DOWN EAST MICROWAVE

Bill Olson, W3HQT Box 2310, RR1 Troy, ME 04987 (207) 948-3741

FAX: (207) 948-5157

MosterCord

switch, audio gain control, and a 3.5mm jack for stereo earphones. Order from Conversion Research (Frank Cathell K3YAZ), P.O. Box 535, Descanso CA 91916.

Project INSPIRE offers an opportunity for amateurs to be involved in a truly significant research project. To make it fully effective, we amateurs need to bridge the gap between the NASA shuttle experiment and local high schools. Pick up the phone and connect with the physics teacher at your neighborhood high school. If he (or she) hasn't heard about INSPIRE, have them send an SASE to Bill Pine for information. Offer to help students build the kit, and maybe give some advice and assistance in searching out a remote and radio-quiet listening site for the March 1992 mission. Good hunting on 60,000 meters! 73

Contact Jim Ericson KG6EK at 226 Charles Street, Sunnyvale CA 94086-6063.

Parts List

Resistors: Except for R-16, 1/4W metal film 5% units are preferred.

R1	470k
R2	47k
R3	2 Megohm
R4	15k
R5	2 Megohm
R6	680Ω
R7	220Ω
R8	20Ω
R9	33k
R10	10k
R11	4.7k
R12	10k
R13	6.8k
R14, R15	1k
R16	100k, audio taper
R17	10k
R18	11k
R19	22k
R20, R21	33k

Capacitors: 16 volt or higher.

C1	27 pF dipped silver mica
C2	0.01 μF ceramic or mylar
C3	0.10 μF ceramic or mylar
C4, C5	0.022 μF mylar
C6	0.01 μF ceramic or mylar
C7, C8	0.10 μF ceramic or mylar
C9	0.022 μF ceramic or mylar
C10	0.10 μF ceramic or mylar
C11, C12	0.01 μF mylar
C13	10 μF aluminum or tantalum
C14	1.0 μF aluminum or tantalum
	The second secon

Active Devices

 Q1
 2N3819 or similar

 Q2
 2N2222A or similar

 U1
 TL082, LF353 or similar

Inductor

L1

C15

1k c.t. to 8Ω miniature output transformer RS# 273-1380, Mouser 42KMO14, or similar

10 μF aluminum or tantalum

Miscellaneous

Ferrite bead Amidon FB901-43 or similar BP1,2 Binding posts 3.5mm mono jacks J1, J3 J2, J4 RCA-type "phono" jacks One 8-pin IC socket One 3.5mm plug for power switch Perfboard RS# 276-150 Enclosure 5-1/4" x 3" x 2-1/8" 9V alkaline recommended. Battery External supply up to 12V can also be used. Battery clip DC Electronics #1290 is good. SW1, SW2 Miniature SPDT toggles SW3 Toggle or slide OK. Whip antenna RS# 270-1408 or similar Monitor amplifier RS# 277-1008

NOTE: See text for kit availability.

73 Review

by Larry R. Antonuk WB9RRT

ZD Engineering Hardline Matching Transformers

ZD Engineering 605 Balsley Avenue Findlay OH 45840 Tel. (419) 424–8765.

Price Class: \$28-\$30 per pair (available for any band between 144 and 1296 MHz). Other frequencies can be specially ordered—call for price quote. Two-port power divider—\$40 including companion transformer.

A great way to use all of that cheap CATV cable!

am radio operators, in general, are a resourceful bunch. Most hams have some experience with making something out of nothing, and just about every amateur product advertised makes you say, "Why didn't I think of that??" The RF hardline matching transformers manufactured by ZD Engineering are just such an item. Not only do these matching transformers allow the use of very cheap CATV coax for ham radio, they also perform environmental and social services as well.

What's So Good About Hardline?

If you're new to ham radio, all of this interest in hardline may be somewhat confusing. After all, why deal with big holes in the wall and stiff, uncooperative cable, when a piece of RG-8 or RG-58 does the same job? The answer is cable loss.

Cable loss refers to the amount of power that is lost on the trip from the transmitter to the antenna. It varies from cable to cable. A percentage of your transmitter power is used up on the way to the antenna due to cable resistance and other factors. This "missing" power is turned into heat which dissipates along the cable rather than being radiated from the antenna.

As you might guess, cable loss increases as the cable gets smaller, and as the frequency gets higher. It also increases as the VSWR increases, which means that you lose even more power in the coax if the antenna isn't properly matched. Loss isn't much of a problem on the HF bands, but on VHF and above, it's a real concern.

For Example . . .

Consider a 2 meter transmitter feeding an antenna on a tower, with a coaxial cable length of 100 feet. An average loss factor for 100 feet of RG-8/U at 146 MHz might be 3.5 dB. A 100 ft. piece of 7/8" hardline has a loss factor of about 0.6 dB—a difference of almost 3 dB. What this means in terms of performance is that the same difference in radiated signal can be realized by either doubling your transmitter power—or by switching to hardline. (While different varieties of cable have




Photo A. 440 MHz Matching Transformer attached to 7/8" line, shown next to 440 MHz power divider.




Photo B. 440 MHz Matching Transformer terminated in a 50 ohm dummy load.



Photo C. 7/8" line prepared for installation of matching transformer and power divider.

different loss factors, the values presented here represent reasonable averages.)

If hardline is such great stuff, why isn't everyone using it? As usual, the answer is money! Prices vary, but a good estimate of communications grade hardline, in amateur quantities, is right around "several bucks a foot." Yikes! Not only that, but even if you can get the line for free, the connector prices are prohibitive.

As luck would have it, there is one source of free (or nearly free) hardline. The type of cable used for main runs by CATV companies turns out to be a very high grade of hardline, and it comes in 1/2", 3/4", and 7/8" inch sizes. These cables typically run for miles, and a "short end" to a cable company is often anything less than 500 feet. These "short ends" are often available for the asking—nice long sections of low-loss hardline—just haul them away. But there is one problem—it's 75 ohm impedance cable. And then, you still need to buy those expensive connectors.

The Solution

Fully aware of all of the above facts, the folks at ZD Engineering put two and two together and came up with six. The ZD Engineering Hardline Matching Transformers allow the use of standard CATV hardline for communications use. Each adapter consists of an appropriate connector (UHF or N) and a quarter-wave matching section that mounts on the end of the hardline.

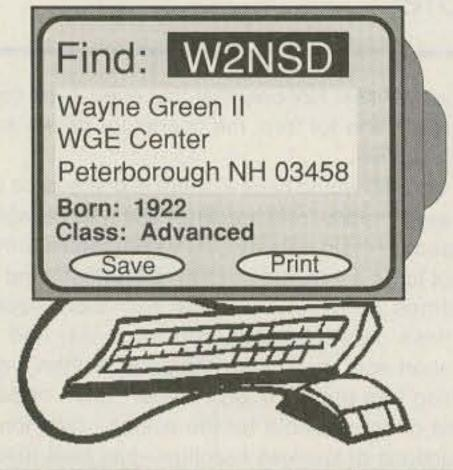
A pair of matching transformers turns a piece of hardline into a flat 50 ohm transmission line (for only \$30). It may seem like magic, but the ZD Adapter impedance transformer trick is based on straightforward transmission line theory. One characteristic of a quarterwave section of transmission line is that it has the ability to match two unequal impedances provided that the impedance of the quarterwave matching section is of a specific value. The value happens to be the square root of the

Typical Attenuation	Figures for
1/2" CATV Ha	ardline
Frequency (MHz)	dB/100 ft.
5	0.16
30	0.40
55	0.54
150	0.90
220	1.11
425	1.57





Throw away your magnifying glass...



HamBase TM database software

- Contains over 500,000 US calls.
- · Instantly retrieves to screen or file.
- · PC and Macintosh versions.
- · Runs with or without a hard disk.
- Edits and prints address labels.
- Exports data to ASCII format.
- * WHamBase for Windows users.
- * HBPopup TSR pops up with user selectable hotkeys. Transfers name and address to keyboard buffer.
- Demo disk \$5 (refundable with order) or download demo from CompuServe: GO HAMNET (library 12)

Macintosh 800K disks 79.95
PC 1.44 Meg 3.5" disks 79.95
PC 1.2 Meg 5.25" disks 69.95
WHamBase (program only) 19.95
HBPopup (program only) 19.95
UPS Shipping included.

1992 Version will ship January 15. Credit cards will be billed on ship date.

CA residents please add sales tax.

j•Com





P O Box 194 T · Ben Lomond · CA 95005 (408) 335-9120 · FAX 335-9121

CIRCLE 270 ON READER SERVICE CARD

product of the two values to be matched—in our case, 50 and 75 ohms.

The value of the matching section therefore needs to be 61.2 ohms. The ZD Hardline Adapter is simply a quarter-wavelength line, built to the size necessary to produce a 61.2 ohm impedance. The line is then machined to allow mounting to the desired size of hardline, and a connector is silver-soldered to the other end. Although straightforward in design, the adapters provide a feature that makes installation a snap, and prevents a problem that's often experienced with lines of this type.

One of the main difficulties experienced with long runs of CATV hardline has to do with the amount of expansion and contraction that the copper-coated aluminum center conductor undergoes with changes in temperature. Expansion can cause the center conductor to move within the coax, stressing the connections. In extreme cases, the contraction of the center conductor will be so great that it will recede back into the dielectric by several inches.

The ZD Hardline Transformers eliminate this problem by providing a receptacle that's machined to allow the insertion of several inches of center conductor (in the 146 MHz version, the center conductor could be left up to two feet long). This extra length of conductor means that the connection will be making contact regardless of thermal expansion or physical movement.

The coax is simply slid into the adapter, and the inner receptacle holds the center conductor firmly in place. The outer conductor of the adapter is then clamped to the shield of the coax, holding the whole assembly in place. No soldering, threading, or special tools. The ZD Adapters come with explicit installation instructions, and a small amount of anti-oxidizing compound is included in the hardware package.

Transformers are available for 144 MHz, 222 MHz, 440 MHz, 903 MHz, and 1296 MHz. In addition, straight connectors (with no matching section) are available, as are power dividers.

But Do They Work?

The proof of the pudding is in the transmitting, and in this case the ZD Transformers worked just as expected. A series of tests was run using both 7/8" and 1/2" line, at power levels of 10 and 100 watts.

In all cases the measured loss was exactly what was expected from the coax itself—the transformers introduced negligible, if any, additional loss. (See the Table for typical hardline loss figures.) In addition, the transformers produced an absolute flat match into a 50 ohm dummy load. (Due to their high quality construction, the quarter-wave sections probably have a lower loss factor than the cable itself.)

Installation Tips

At this point, it may seem like the ZD Transformers are almost too good to be true. There are a couple of slight limitations that should be noted. First, the physical construction of the adapters could allow water to infiltrate under the outer cable jacket if proper waterproofing methods aren't taken. This can obviously be

prevented by the careful use of Coax Seal™. The instructions that come along with the ZD Transformers state that you should wrap Coax Seal so that it overlaps two inches on each side of the junction of the transformer and the hardline. You should make sure the clamp is covered completely by sealant as well.

Second, the length of the adapter is rather long compared to the length of the section of coax that the adapter clamps onto, especially in the 2 meter version. This means that any movement of the adapter will be felt at the cable junction with a fair amount of leverage.

The adapters and the cable should be physically secured to a solid structure (the tower leg or, if indoors, a wall) to keep them from moving, and flexible coax jumpers should make the final connections to the antenna or transmitter. This is common practice in the commercial radio field, but may be something new to some amateurs.

Obviously, these two points are a minor trade-off in order to obtain a piece of low-loss line, but they should be carefully addressed. (The loss factor of hardline increases dramatically if the line is filled with water!)

Saving the Earth

Skeptical by nature, the author decided to check out the claims of all this low cost hard-line available at cable TV companies. Obviously, the true value of a product like the ZD Transformer is directly related to how cheaply one can get the hardline. After calls to three cable companies in the area, it was clear that the term "low cost hardline" was something of a misnomer.

More correctly, it should be called "Free—how much do you want?" or perhaps, "We'll give you a few bucks to haul it away" hardline. Environmental awareness, landfill problems, and recycling have finally caught up with the CATV companies. Those "short ends" we were discussing earlier have to go someplace, and the landfill doesn't want to deal with them.

Aluminum scrap collectors used to burn the jacket off and salvage the metal, but burning the cable produces toxic gases—no longer an option. In most cases the short ends and old replaced cable are thrown in a pile, and someone who specializes in scrap cable comes by once a year—and *charges* to haul it away.

One CATV manager proudly told of a deal he worked with a scrap dealer concerning a run of existing cable that was being replaced. After a day on the phone, he finally found someone who would come and get the TWELVE MILES of old 7/8" cable and haul it away in exchange for the aluminum value—a real coup.

Obviously, the cable companies want to get rid of this stuff. Not only are you going to set yourself up with a very low loss antenna line system, saving a load of money in the bargain, you're also doing the Earth a favor. And the social implications? Just think how happy things will be around the house—once you tell the XYL how you saved a thousand dollars on hardline by using ZD Matching Transformers, and then only spent five hundred dollars on a new rig.

Now why didn't I think of that?



MODEL VS-50M

ASTRON POWER SUPPLIES

. HEAVY DUTY . HIGH QUALITY . RUGGED . RELIABLE .

SPECIAL FEATURES

MODEL

SL-11A

- SOLID STATE ELECTRONICALLY REGULATED
- FOLD-BACK CURRENT LIMITING Protects Power Supply from excessive current & continuous shorted output
- CROWBAR OVER VOLTAGE PROTECTION on all Models except RS-3A, RS-4A, RS-5A, RS-4L, RS-5L
- MAINTAIN REGULATION & LOW RIPPLE at low line input Voltage

Colors

Gray Black

- . HEAVY DUTY HEAT SINK . CHASSIS MOUNT FUSE
- THREE CONDUCTOR POWER CORD except for RS-3A
 ONE YEAR WARRANTY MADE IN U.S.A.

LOW PROFILE POWER SUPPLY

 All units available in 220 VAC input voltage (except for SL-11A)

Size (IN)

 $H \times W \times D$

23/4 x 75/4 x 93/4

Shipping Wt. (lbs.)

. RIPPLE Less than 5mv peak to peak (full load &

OUTPUT VOLTAGE: 13.8 VDC ± 0.05 volts

PERFORMANCE SPECIFICATIONS

(Internally Adjustable: 11-15 VDC)

INPUT VOLTAGE: 105-125 VAC

low line)

ICS*

(Amps)




RS-L SERIES



	10.000						***		E H A I IO A J H	17.0	
Ī	MODEL	No.		Cont	inuo (Am		ICS* (Amps)	William	Size (IN) H × W × D	Shipp Wt. (1	oing (bs.)
	POWER	SUPPLIES	WITH	BUILT	IN	CIG	ARETTE	LIGHTER	RECEPTACLE	111 117 117	20126
	RS-4L				3		4		3½ x 6½ x 7¼	6	
	RS-5L				4		5		31/2 x 61/8 x 71/4	7	

Continuous

Duty (Amps)




RM SERIES

RS-A SERIES


MODEL RM-35M

1	 19" RACK MOUNT POWER 	A STATE OF THE PERSON AND THE PERSON	122	2017 2002	and the second second
	MODEL	Continuous Duty (Amps)	ICS* (Amps)	Size (IN) H × W × D	Shipping Wt. (lbs.)
1	RM-12A	9	12	$5\frac{1}{4} \times 19 \times 8\frac{1}{4}$	16
ı	RM-35A	25	35	51/4 × 19 × 121/2	38
1	RM-50A	37	50	5¼ × 19 × 12½	50
ł	RM-60A	50	55	$7 \times 19 \times 12 \frac{1}{2}$	60
1	 Separate Volt and Amp Meters 	107.75			
1	RM-12M	9	12	$5\% \times 19 \times 8\%$	16
ı	RM-35M	25	35	5¼ × 19 × 12½	38
1	RM-50M	37	50	51/4 × 19 × 121/2	50
ı	RM-60M	50	55	7 × 19 × 12 ½	60



MODEL RS-7A

			10.00	390.00	PARTICIPATE CONTRACTOR	
	Col	lors	Continuous	ICS.	Size (IN)	Shipping
MODEL	Gray	Black	Duty (Amps)	(Amps)	$H \times W \times D$	Wt. (lbs.)
RS-3A			2.5	3	$3 \times 4\% \times 5\%$	4
RS-4A			3	4	$3\% \times 6\% \times 9$	5
RS-5A			4	5	$3\frac{1}{2} \times 6\frac{1}{8} \times 7\frac{1}{4}$	7
RS-7A			5	7	3¾ × 6½ × 9	9
RS-7B			5	7	$4 \times 7\frac{1}{2} \times 10^{3}$	10
RS-10A			7.5	10	$4 \times 7\frac{1}{2} \times 10\frac{3}{4}$	11
RS-12A			9	12	$4\frac{1}{2} \times 8 \times 9$	13
RS-12B			9	12	$4 \times 7\frac{1}{2} \times 10\frac{3}{4}$	13
RS-20A			16	20	5 × 9 × 10½	18
RS-35A			25	35	5 × 11 × 11	27
RS-50A			37	50	6 × 13¾ × 11	46





MODEL • Switchable volt and Amp meter	Duty (Amps)	(Amps)	Size (IN) H × W × D	Shipping Wt. (lbs.)
RS-12M	9	12	4½ × 8 × 9	13
 Separate volt and Amp meters RS-20M 	16	20	5 × 9 × 10½	18
RS-35M	25	35	5 × 11 × 11	27
RS-50M	37	50	6 × 13% × 11	46


VS-M AND VRM-M SERIES



MODEL VS-35M

Separate Volt and Amp Meters	 Output Voltage 	adjustable from	2-15 volts •	Current limit adjustable	from 1.5	amps
to Full Load						

	Continuous	S	ICS*	Size (IN)	Shipping
MODEL	Duty (Amps 13.8VDC @10VD		(Amps) @13.8V	H × W × D	Wt. (lbs.)
VS-12M	9 5	2	12	41/2 × 8 × 9	13
VS-20M	16 9	4	20	5 × 9 × 10½	20
VS-35M	25 15	7	35	5 × 11 × 11	20 29
VS-50M	37 22	10	50	6 × 13% × 11	46
· Variable rack mount power	supplies				
VRM-35M	25 15	7	35	5¼ × 19 × 12½	38
VRM-50M	37 22	10	50	5¼ × 19 × 12½	50





· Built in speaker

	Co	lors	Continuous	ICS*	Size (IN)	Shipping
MODEL	Gray	Black	Duty (Amps)	Amps	$H \times W \times D$	Wt. (lbs.)
RS-7S			5	7	$4 \times 7\% \times 10\%$	10
RS-10S			7.5	10	$4 \times 7\frac{1}{2} \times 10\frac{3}{4}$	12
RS-12S			9	12	$4\frac{1}{2} \times 8 \times 9$	13
RS-20S			16	20	5 × 9 × 10½	18

73 Review

by Bill Clarke WA4BLC

The Yaesu FT-990

A fully-equipped transceiver for the everyday ham.

Yaesu USA 17210 Edwards Road Cerritos CA 90701 (213) 404–2700 Price Class: \$2,400

he FT-990 is advertised as incorporating many of the features found on the FT-1000, yet leaving out some that most hams would seldom use. The result is a fully-equipped transceiver somewhat more affordable than the FT-1000, and more applicable to the typical ham. (See the sidebar for a list of some of the FT-990's features.)



The Yaesu FT-990 HF transceiver.

Operating

Getting the FT-990 on the air was straightforward and took just a few minutes. Only two things are required to operate the rig: AC power and an antenna. This is a complete HF ham station in a single box.

If you are just entering the microprocessor rig era you may find the large number of controls rather formidable, but don't be daunted. The FT-990 is really a very simple rig to operate and the dexterity it offers will be warming to any operator. Most functions are selected via microprocessor control buttons, in contrast to the old wafer switches of yesteryear with their thump-and-bump knobs.

Frequency selection is done with the main tuning knob, which has a very heavy, yet smooth feel. Actually, this can be said for all the controls on the front panel. They operate smoothly and are good-looking. Keypad selection of frequency is simple (except for adding a leading zero below 10 MHz) and, after the memories have been set, selection can be made directly from the memories. There are 90 memories, all tunable and scannable. Of course, there are two VFOs. The frequency readout is excellent and the display also monitors mode, memory number, VFO in use, tuning speed, and clarifier offset (RIT).

The automatic antenna tuner does its work quickly, even when not operating from one of its 39 memories. Typically, it only takes a few seconds. The received audio is a little mushy, to my ears, when all controls are open or centered, but slight adjustments to the DIGITAL FILTER and SHIFT controls make it real sharp (more about these features later). My transmitted audio got many unsolicited reports of "audio really sounds good," which is notable be-

cause I was using the hand-mike that came with the rig.

Overall, it is the quality and action of the FT-990's controls that impressed me the most.

Receive Performance

My antenna system is designed to instantly switch from one rig to another, and can be set to parallel rigs on the same feedline. This provides a means to compare performance. During the review process, I operated only in SSB, FM, AM, and CW modes, even though the FT-990 is built with internal interfaces for digital modes (RTTY, packet, AMTOR). I was very pleased with the general receiving capabilities of the FT-990 and I feel it will meet most needs. I still think that the FT-1000 has what I feel to be the ultimate receiver, but it is, after all, more expensive than the FT-990.

The rig I tested had the 2 kHz SSB and 250 Hz filters installed. I found that for signal separation, using these optional filters gave a distinct edge. Overall, the receiver is very tight and does not appear to suffer overloading problems caused by nearby strong signals.

Features and Comments

The Digital SCF filtering is super! I cannot say enough good about this feature. I used it often and was very pleased with its power and ease of operation. The filter consists of two controls that limit the audio bandwidth of the received signal. One cuts out the highs and the other the lows. Both are infinitely selectable and have very steep skirts. This filter is a real plus that isn't even found on the FT-1000.

The SHIFT (IF passband) control is great to use, smoother and broader (easier to tune) than most other rigs. Although the NOTCH FILTER works like it should, I've found that there are some tremendous automatic notch filters in the add-on market. It'd sure be great to see this kind of noth filter available in commercial rigs.

The RF FSP speech processor is unique in

that it has a provision for shifting your transmit frequency. It is most effective during pile-ups. The slightly higher-sounding audio really cuts through. Just don't use it on 75 and 40 for local work. You won't be liked very much. This feature can be cloned by operating split, using two VFOs, or by using RIT. But, I doubt if you would consistently be as good sounding or as effective as the FT-990.

If you have never used a rig with an automatic antenna tuner, treat yourself to it sometime. I used multiband wire and vertical antennas for most of my HF work and found the 990's automatic tuner to be perfect for fast QSY. It tuned everything I normally use, with no problems. It did balk at working with my linear amplifier, so in those situations I turned the tuner off.

There is a nice feel to the tuning knob and all the controls are of excellent quality both visually and functionally.

The front feet on the rig are far nicer than the typical wire bails found on most rigs. They drop out of the case bottom, are round, and large in diameter. They are also non-slip!

For the CW operator, a built-in iambic memory keyer with dot/dash memory and selectable weight is standard. The keyer can even be set to simulate a bug. The BFO frequency is adjustable, and a SPOT button allows for precise tuning. A 500 Hz CW filter is standard with 250 Hz optional.

Each of the 90 memories stores frequency, mode, bandwidth, and clarifier (RIT) settings. They are scannable, perhaps nice for keeping track of activity on favorite nets or for FM.

The DVS-2 digital voice recorder (optional device) is basically a solid-state tape recorder.

Terminate your Search for a Handi-CounterTM. We're going to blow you away with this offer! *\$100. off our full range Model 2810.

*Limited time only, no discounts and no trade ins. Made in the U.S.A.

This Offer Can't Last! Reg. Price, \$259

Don't Wait,

Full range -10Hz to 3GHz.

LCD display (daylight visibility).

 True state-of-the-art technology with the high speed ASIC.

NiCads & Charger included.

 Ultra-high sensitivity. 4 gate times.

 Extruded metal case. Compatible with MFJ207.

Suggested options

TA100S: Telescoping Whip Antenna......\$ 12. Vinyl Carry Case.....\$ 14. CC30

BL10: LED Backlight.....\$ 15.

BL28: El Backlight for use in roomlight and low light.....\$ 45.

Bargraph Signal Level Indicator.....\$100. **BG28**:

TCXO 30: Precision ±0.2ppm 20 to 40°C temp. compensated time base...........\$100.

Handi-Counter™ Model 3000, \$375. and Bench Model 8030, \$579. Both offer frequency, period, ratio and time

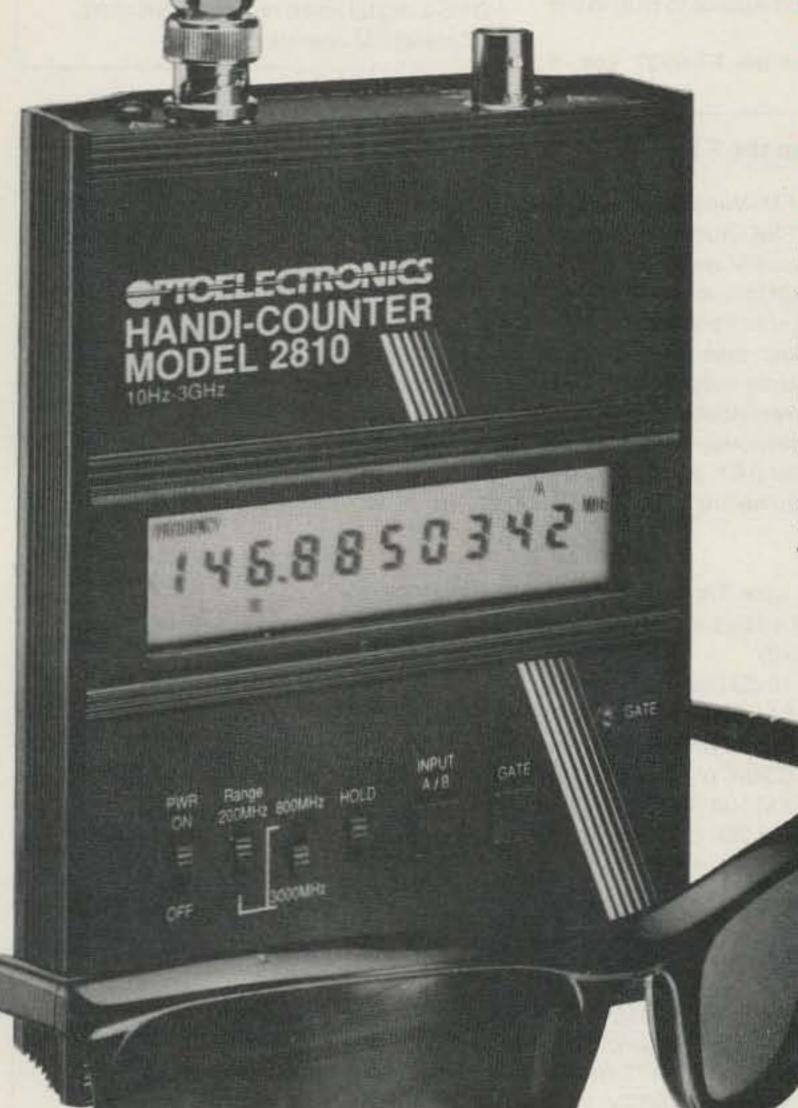


interval.

Call for free catalog - Factory Direct Order Line: 5821 NE 14th Ave. • Ft. Lauderdale, FL 33334 1-800-327-5912 5% Ship/Handling (Max. \$10) U.S. & Canada. 15% outside continental U.S.A.

FL (305)771-2050 • FAX (305)771-2052

CIRCLE 28 ON READER SERVICE CARD



Visa and Master Card accepted.

It is convenient for calling CQ and, with the four short message sections, can be set up to XMIT most of a contest contact. Recording off-the-air is a good feature for repeating missed calls and contact numbers. In addition, as many hams really do wonder what they sound like on the air, particularly when making mike and/or audio changes to their stations, being able to play back on the air is a great feature.

Yaesu does not recommend long transmissions at full power on the FT-990 when operating digital modes. They suggest operating at half power.

The Manual

The manual for the FT-990 includes an excellent tutorial to get you going and does a good job of explaining the function of each control. It is a must-read booklet, as it contains instructions for customizing the transceiver for your own operation (power-up selections). I found the manual lacked some specifications (no stated dynamic range).

Customizing the FT-990

You can customize some of the operations of the FT-990 to suit your particular desires by

instructing the rig how to come on when powered up (turned on).

Power-up selection choices are made by holding specified keys/buttons while switching the FT-990 from "off" to "on," and by using DIP switches. Once selected, these choices will be included every time the rig is turned on (until you change them). Some power-up selections are: method of frequency display (offsets for different modes), beeper on/off and pitch, 10 Hz readout, CW pitch, and sidetone volume. This capability makes it easy to turn the 990 into your radio.

Recommendations

At a suggested list price of \$2,399 you will be getting a high-grade transceiver loaded with bells and whistles, internal power supply, automatic antenna tuner, and digital SCF audio filtering. The rig is also ready for any current digital mode.

Putting these prices into perspective, the FT-990 isn't such a case of sticker shock after all. All you need for general operation is a single all-band antenna such as a G5RV or Windom, a feedline, and a place to plug in the FT-990.

Would I recommend the FT-990? Yes, it

offers the features most hams are looking for.
Its controls are smooth and very effective, particularly the digital SCF audio filter and shift tuning. And, let's face it, the rig does look pretty darn good!

Some Features of the FT-990

Keypad direct frequency entry Passband shift 90 memories Automatic antenna tuner Dual digital SCF (switched capacitance filter) audio filter Noise blanker RF FSP (frequency-shifted speech processor) All-mode squelch Notch filter (manual) lambic memory keyer Selectable BFO offset Spotting button Key jacks on front and rear panels Dedicated interfaces for RTTY, AMTOR, and packet Internal switching AC power supply DVS-2 digital voice recorder (optional)

10 meter FM operation

SPECIFICATIONS (as taken from the FT-990 Operating Manual)

General RCVR Coverage: 100 kHz-30 MHz XMIT coverage 1.8- 2.0 MHz 160 3.5- 4.0 MHz 7.0- 7.5 MHz 30 10.0-10.5 MHz 20 14.0-14.5 MHz 17 18.0-18.5 MHz 15 21.0-21.5 MHz 12 24.5-25.0 MHz 10 28.0-29.7 MHz Frequency Stability <10ppm (-10 to +50 degrees C) < 0.5 ppm (w/TCXO-2 option) On FM: < 200 Hz Emission modes LSB/USB-CW-FSK-AM-FM (J3E-A1A-J1D-J2D-A3E-F3E) Basic frequency steps 10 Hz LSB/USB-CW-FSK(J1D) 100 Hz AM-FM-FSK(J2D) Antenna Impedance: 16.5–150 Ω (50 Ω nominal) Power requirements Voltage: 110-117 or 200-234 VAC 50/60 Hz Amperage: 60 VA on RX/470 VA on TX Dimensions (WHD) 14.3" x 5" x 14.4" Weight: 28.6 lbs. Transmitter Power output 100W (adjustable) (25W on AM) Duty cycle 100% (50% FM & RTTY) Modulation types

FM-Variable reactance FSK-Audio frequency shift keying Maximun FM deviation: ±2.5 kHz FSK shift frequencies: 170/425/850 Hz Packet shift frequencies: 200/1000 Hz Harmonic radiation: < 50 dB below peak output SSB carrier suppression: < 40 dB below peak output Undesired sideband suppression: < 50 dB below peak output Audio response: < -6 dB (400-2600 Hz on SSB) 3rd order IMD: > -36 dB (100 W PEP at 14.2 MHz) Microphone impedance: 500-600 Ω Receiver Circuit type: Triple-conversion superheterodyne IF frequencies: 47.21/10.94/.455 MHz Sensitivity $10 \, dB \, S/N, \, 0 \, dB = 1 \, \mu V$ SSB/CW 100-500 kHz < 1 μV SSB/CW 0.5-1.8 MHz < 2 µV SSB/CW 1.8-30 MHz < 0.25 μV AM 100-250 kHz $< 10 \,\mu\text{V}$ AM 250-500 kHz < 2 μV AM $0.5-1.8 \text{ MHz} < 4 \,\mu\text{V}$ AM 1.8-30 MHz $< 1 \,\mu\text{V}$ FM 29 MHz for 12 dB SINAD < 0.5 μV Selectivity 6.0 kHzAM Wide: 6 kHz, -6 dB; 15kHz, -60 dB 2.4 kHzSSB/AM/CW/RTTY/Packet: 2.2 kHz, -6 dB;4.0 kHz, -60 dB 2.0 kHzSSB/CW/RTTY/Packet: 1.8 kHz, -6 dB; 3.6 kHz, -60 dB

500~HzCW/RTTY/Packet:~500~Hz,~-6~dB;~1.8~kHz~Hz,~-60~dB 250~HzCW/RTTY:~240~Hz,~-6~dB;~700~Hz,~-60~dB Squelch~sensitivity $1.8-30~MHz~(CW,SSB,AM):~<2~\mu V$ $28-30~MHz~(FM):~<0.32~\mu V$ IF~rejection:~>80~dB~(1.8-30~MHz) Image~rejection:~>80~dB~(1.8-30~MHz) $IF~shift:~\pm1.2~kHz$


Maximun Audio output: 2W into 4 Ω load w/ < 10% THD Audio output impedance: 4–8 Ω

SSB-Balanced filtered carrier

AM-Low-level (early stage)

- BayCom Modem -

Low Cost Packet for PC / Clones



Features: Software-based PACKET that makes your computer emulate a TNC. Modem connects from serial port to RIG. Watchdog timer & reed relay PTT standard. Operates from 12VDC@ 100ma, wall power supply included. Uses crystal controlled 7910 chip, VHF and HF. Lock & TX LED indicators. Free copy of Version 1.20 software included.

Complete Kit Only \$59.95 Assembled & Tested \$89.95

CA Residents add 7.75% sales tax. S&H: \$5.00 (insured). Foreign orders add 20%. For more info or price list; send legal size SASE (52¢) to:



SP

RON

AME

ALPHA-DELT

STRON


MODEL

A&A Engineering



2521 W. LaPalma #K • Anaheim, CA 92801 • 714-952-2114

CIRCLE 109 ON READER SERVICE CARD



world famous UHF, VHF, HF 2, 3, 4, and 6 element quads •All-fiberglass construction•Rugged engineering•All weather•Highly directional •Excellent F/8 •Packet powerhouse •Tool-free assembly •1 year replacement warranty •VISA or Mastercard welcome •Custom orders. Alabama Amateur Electronics•3164 Cahaba Heights Road•B'ham, AL 35243

205 967-6122

CIRCLE 253 ON READER SERVICE CARD

Silent Solar Power

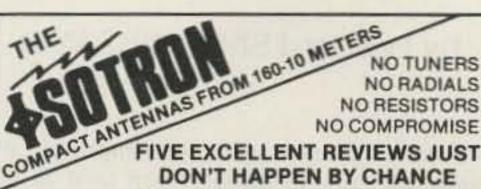


The \$319.95 Bullet-Tested QRV Solar Power Supply keeps your repeater on the air 'round the clock or powers your 100w HF station 60 hrs a month. Control circuit speeds charge, protects gel cells & scaled batteries. Fully assembled, QRV, portable, Easily expanded.

Add \$10 S&H | lafo \$1 | Antennas West |

(801)373-8425 | Box 50062 Provo UT 84605

CIRCLE 236 ON READER SERVICE CARD



DON'T HAPPEN BY CHANCE CALL US FOR A FREE CATALOG. See review in Oct. 73, 1984 Sept. 73, 1985 March 73, 1986

BILAL 137 Mar Florissant

BILAL COMPANY 137 Manchester Drive

Florissant, Colorado 80816 (719) 687-0650

CIRCLE 42 ON READER SERVICE CARD

Say you saw it in 73!

SURVEILLANCE

COUNTERSURVEILLANCE Electronic Devices Catalog...\$5.00

Miniature Surveillance Transmitter Kits.. \$39.95_{ppd}.

Voice Changers, Scramblers, Vehicle Tracking, Bug & Phone Tap Detectors. Books, Videos, & much more!

CALL IDENTIFIER displays callers phone number, stores phone number with date & time of call...\$69.95ppd.

BDB RO. Box 337, Buffalo, NY 14226 (716) 691-3476

All Aluminum

Chassis Kits Rack Shelves
Cabinet Kits Rack Equipme

Rack Equipment Cabinets

Assembled Cabinets Slope Box Kits

Antenna Grounding Kits
Tower Mounted Box Kits

UHF & VHF Antenna Power Divider Kits

Other enclosures

Small sheets Aluminum and Brass

Byers Chassis Kits

Charles Byers K3IWK 5120 Harmony Grove Road, Dover, PA 17315 Phone 717-292-4901

Between 6PM and 9:30PM EST, Eves.

CIRCLE 222 ON READER SERVICE CARD

The Best Value

READY-TO-GO-Pre-assembled & pre-tuned • RUGGED - Stainless steel & lightwt • DEPENDABLE - Water & corrosion-proof • PROVEN DESIGN-

PACKET RADIO . REPEATERS . PORTABLE

From ARRL Handbook, highest qlty. materials and workmanship.

Only \$29.95 Free shipping (cont. USA)

Money back guarantee.

Specify MAX146,

NWOOD.

LARSEN • MFJ • MIRAGE/KLM • RF CONCEPTS •

TEN-TEC • YAE

ഗ

MAX System TM

CK-MO-MC-VISA Accepted (MA add 5% sales tax)

Send payment to: Cellular Security Group, 4 Gerring Rd., Gloucester, MA 01930 Or charge by phone: (508) 281-8892

. B & W . BENCHER . BUTTERNUT . CUSHCRAFT . DIAMOND . HUSTLER . HYGAIN . ICOM . KANTRONICS .

Michigan

Radio Noness

ORDERS IN-STATE SERVICE FAX SERVICE

1-800-TRU-HAMM 1-313-771-4711

1-313-771-4712

1-313-771-6546

23040 Schoenherr, Warren, MI 48089 OPEN MON-FRI 10-6, SAT 10-4, SUN CLOSED

TERMS:

Prices Do Not Include Shipping.
Price and Availability Subject to
Change Without Notice
Most Orders Shipped The Same Day

WANTED: QUALITY USED GEAR, CASH OR TRADE

VISA







DESCRIPTION LIST OURS 2M 5W SCANNG DEL 399.95 CALL 2M 2-5W MICRO 40ME 419.95 CALL 70CM 2-5W MICRO 429.95 CALL COD's Welcome (\$4.00 + shipping)

THE PERSON NAMED IN COLUMN TWO IS NOT THE PERSON NAMED IN COLUMN TWO IS NAMED IN COLUMN TW	Scholage, Clock	LIG1.	Ouns
TH-225A	2M 5W SCANNG DEL	399.95	CALL
TH-27A	2M 2-5W MICRO 40ME	419.95	CALL
TH-47A	70CM 2-5W MICRO	429.95	CALL
TH-415	70CM 2W SCANNG DEL	419.95	CALL
TH-77A	2M/70CM DEL DUAL 8	599.95	CALL
MOBILE VHF/UH	(F		
MODEL	DESCRIPTION	LIST	OURS
TM-241A	2M 45W PROG MIC	469.95	CALL
TM-331A	220MHZ 25W PROG MIC	469.95	CALL
TM-441A	440MHZ 25W PROG MIC	479.95	CALL
TM-631A	2M/220MHZ DUAL BAND	749.95	LMTD CALL
TM-791A	2M/70CM/? TRIBANDER	849.95	CALL
TM-741A	2M/70CM/? TRIBANDER	849.95	CALL
TM-941	2M/440M/1.2 TRI-BAN	1199.95	CALL
TM-751A	2M 25W ALL-MODE	699.95	CALL
TS-711A	2M 25W ALLMODE BASE	1059.95	CALL
TS-790A	2M/70CM SATELLITE	1999.95	CALL
HF EQUIPMENT			
MODEL	DESCRIPTION	LIST	OURS
TS-140S	HF COMP GEN COV	949.95	CALL
TS-690S	HF/6M COMP GEN COV	1549.95	CALL
TS-450S	HF DELUXE COMP	1349.95	CALL
TS-450S/AT	HFDEL COMP TUNK	1549.95	CALL
TS-850S	HF 12V DEL DOS	1699.95	CALL
TS-850/AT	HF 12V DEL TUNA	1899.95	CALL
TS-950S	HF BASIC VERSION	3299.95	CALL
TS-950SD	HF THE DX MACHINE!	4399.95	CALL

KENWOOD

WE STOCK A FULL LINE OF ACCESSORIES
FOR THE KENWOOD LINES, CALL FOR OUR DISCOUNTED PRICESI
1-800-TRU-HAMM

COM

HT'S	I C C I V I		
MODEL	DESCRIPTION	LIST	OURS
IC-02AT	2M 5W 10MEM DTMF	409.00	CALL
IC-2GAT	2M 7W 15MEM DTMF	429.00	CALL
IC-2SAT	2M 2-5W DEL MICRO	439.00	CALL
IC-2SRA	2M/SCANNER HT	599.00	CALL
IC-24AT	2M/70CM DEL MICRO	499.95	CALL
IC-3SAT	220M 2-5W MICRO	449.00	CALL
IC-4SAT	70CM 2-5W MICRO	449.00	CALL
IC-4SRA	70CM/SCANNER HT	599.00	CALL
IC-4GAT	70CM 7W 15MEM DTMF	449.00	CALL
IC-W2A	2M/70CM DUAL MICRO	629.00	CALL
MOBILE VHFA	UHF		
MODEL	DESCRIPTION	LIST	OURS
IC-229A	2M FM, 25W 20MEM	449.00	CALL
IC-229H	2M FM, 45W 20MEM	479.00	CALL
IC-3220A	2M/70CM 25W 40MEM	659.00	CALL
IC-3220H	2M/70CM 45W 40MEM	699.00	CALL
IC-2410	2M/70CM 45W DEL	TBA	CALL
HF EQUIPMEN	т		
MODEL	DESCRIPTION	LIST	OURS
IC-725	HF COMPACT GEN COV	949.00	CALL
IC-726	HFIEM COMP GEN COV	1299.00	CALL
IC-735	HF DELUXE COMPACT	1149.00	CALL
IC-751A	HF 12V BASE TXCR	1899.00	CALL
IC-766	HF DELUXE TNR,PS	3149.00	CALL
IC-781	HF DX'ERS DELIGHT	6149.00	CALL
2220	WE STOCK A FULL LINE OF AC		
FOR I	THE ICOM LINES, CALL FOR OUR D	ISCUUNTED PHIC	EL-634

YAESU

HTS			
MODEL	DESCRIPTION	LIST	OURS
FT-411E	2M 2-5W 50MEM,CTCSS	405.00	CALL
FT-811	70CM 2-5W 50MEM	405.00	CALL
FT-470	2M/70CM 2-5W 50MEM	491.00	CALL
FT-26	2M-5W WITH/DTMS PAGING	349.00	CALL
FT-76	440MHz-5W WITH/DTMS PAGING	359.00	CALL
MOBILE VHF/U	IHF		
MODEL	DESCRIPTION	LIST	OURS
FT-290RII	2M 25W ALL-MODE	610.00	CALL
FT-690RII	6M 10W ALL-MODE	752.00	CALL
FT-736R	2M/70CM 229/1.2 SAT	1922.00	CALL
FT-5200	2M/70CM DUAL BAND	749.00	CALL
FT-6200	70CM/1.2 DUAL BAND	899.00	CALL
FT-2400H	2M 50W,LCD,CTCSS	419.00	CALL
HF EQUIPMENT			
MODEL	DESCRIPTION	LIST	OURS
FT-747GX	HF LGTWGT MOBILE	889.00	CALL
FT757GXII	HF COMP GEN COV	1089.00	CALL
FT-767GX	HF 2//220//70C TUNR	2299.00	CALL
FT-990	HF 12V DEL TUNR +	2399.00	CALL
FT-1000B	HF BASIC VERSION	3399.00	CALL
FT-1000D	HF QSL CATCHER!!	4399.00	CALL
	WE STOCK A FULL LINE OF ACCES	The second second second	
FO	PRICES 1-800-TRU-HAM	-	
	TEN TEC		

TEN-TEC

BUTTERNUT . CUSHCRAFT . KENWOOD . LARSEN . MFJ . AEA . TEN-TEC . YAESU . ICOM

1-B00-TRU-HAMM

The QUAG-V

A high performance and wide bandwidth antenna for VHF and UHF.

by Leonard Shick WB3AYW

broadband antenna is a must for 440-450 MHz. The main problem of most antennas (as well as the matching system) for this band is the ability to achieve a low VSWR over a wide bandwidth while maintaining a high gain. This limits most antennas to a bandwidth of 1 or 2 MHz. By using quagi dimensions for directors and all spacings, the bandwidth of the driven element can be widened to 10 MHz by changing the driven element and the reflector to the double quad design, then bending them at a 90 degree angle. When this is done, all three radiating elements on the driven element reinforce each other at the first director for added gain on both receive and transmit.

In an antenna system with two quad loops

driven at the center, there is an impedance of approximately 75 ohms. When used in an array, this can drop to around 50 ohms, which can be driven with 50 ohm coax directly without any matching device. This helps with the simplicity of the easy-to-build broadband design.

Construction Details

The antenna is made from #10 AWG house

wiring because of its stiffness and low cost. The boom is made from wood (1" x 2" pine for 70cm and 1" x 3" for 2m). DO NOT USE METAL, as it will interfere with the element length and radiation pattern.

Using a #39 bit, drill all the holes in the boom, except the one for the driven element, which does not get drilled completely through. The undrilled part of the boom between the two holes keeps the two wires from

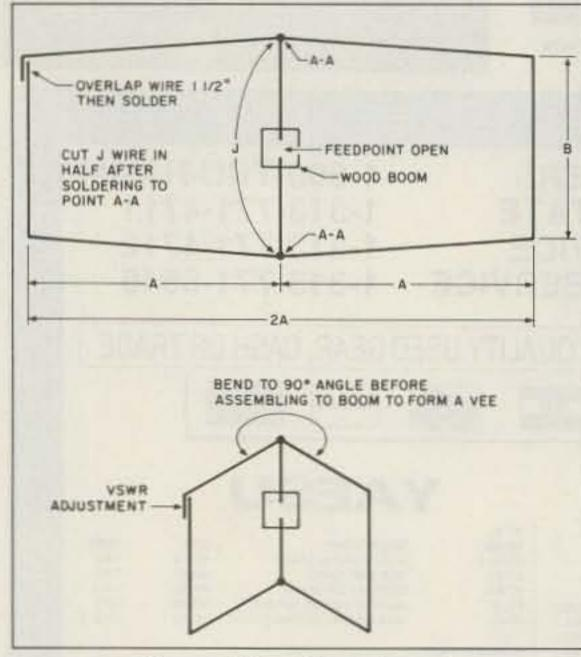


Figure 1. The driven element.

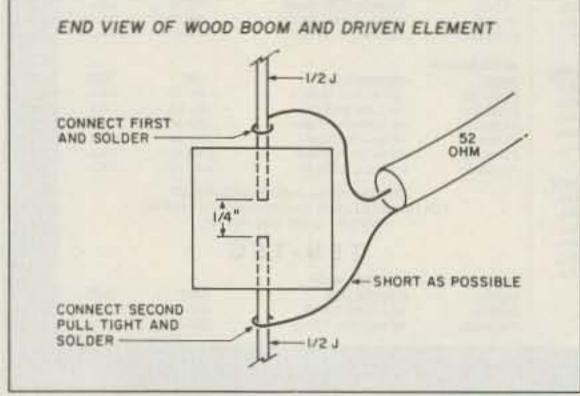


Figure 2. Feedline connection to the driven element.

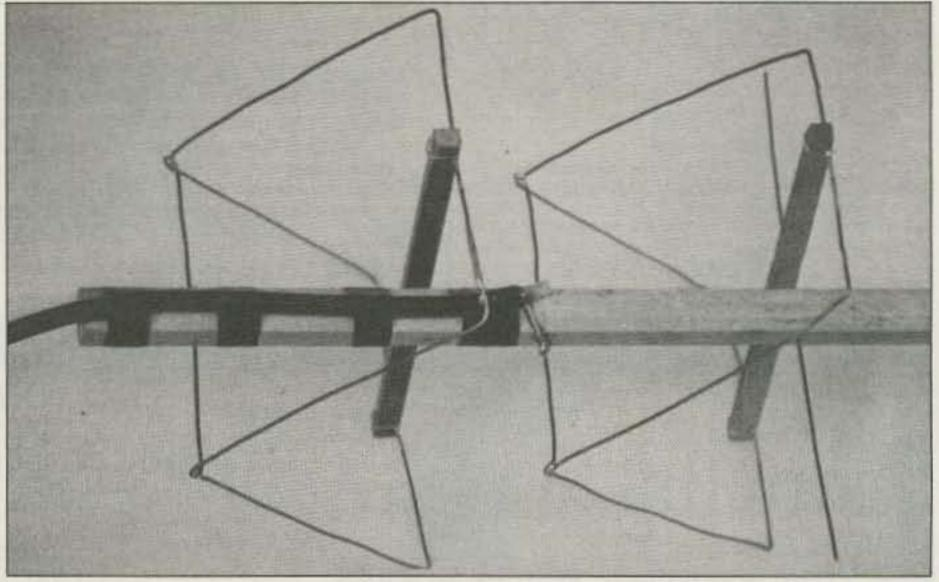


Photo A. Close-up view of the driven element, reflector and feedline attachment point.




Photo B. Two Quag-Vs can be stacked for additional gain. If you mount the Quag-Vs for horizontal polarization in the configuration shown, you must use a wooden or fiberglass cross support.



HF-VHF (MR1000) VHF-UHF (MR2000)

Power & SWR Meter

MR1000\$109.00 MR2000\$129.00

Freq. Range: 3.5-200MHz/130-512 MHz Meas. Pow. Ranges: 0-50W/0-200W CW

Input Impedance: 50Ω Insertion Loss: Less than 0.5dB Residual SWR: Within 1.2

145MHz (MR1000)/435MHz (MR2000) Connector: SO239 (MR1000), N (MR2000) Size: 2.75" x 6.22" x 4.41" (HxWxD)

Weight: 1.25 lbs.



Trunk/Hatch Mount

BM1\$29.00

Matte Black Finish

Zinc Die-Cast
Adjustable Mounting Angle
Weight: .76 lbs.
Features: Inserts for the
protection of your vehicle while

mounted.

Speaker

HSP6000.....\$29.00

4 Inch fixed cone speaker with high

quality noise filter Max. Input: 15W Impedance: 8Ω Weight: .94 lbs.

Connector: 3.5 mm plug Size: 4.33" x 5.32" x 2.13" (HxWxD)



Speaker

Maldo

HSP7000\$37.00


2.75 Inch fixed cone speaker (high quality, deluxe magnet mount type)

Max. Input: 8W Impedance: 8Ω Weight: .67 lbs.

Connector: 3.5 mm plug

Size: 3.51" x 4.06" x 1.42" (HxWxD)

Handy Whip Antennas 144/440 MHz



HS2RB (144MHz)

HS2RB\$12.80

HS70RB ..\$12.80

Material: Silicone Rubber

Max. Input: 5W (FM)

Length: 4.33 "/110mm

Connector: BNC- Male

Weight: .05 lbs.

3 Band HT Deluxe Black Whip


HS70RB (440MHz)

144/440/900MHz HG600B ..\$37.80

Freq.: 144/430/900MHz Gain: -- (144MHz) 1.9dB (430MHz) 3.6dB (900MHz) Max. Input: 10W (FM) Length: 12.5 "/320 mm

Length: 12.5 "/320 mm Weight: .16 lbs. Connector: BNC- Male

10 Meter Horizontal Beam



28 MHz

28HS2HB.....\$99.50

Max. Input: 500W (SSB), 250W (FM)

Gain: Better than 6.0 dB FBR: Better than 16 dB

Element Length: 5,400 mm/17' 8" Boom Length: 1,340 mm/4' 5" Shipping Weight: 7 lbs., 13 oz. Connector: SO239 Jack

Watch for our comprehensive range of Amateur products from "Maldol", one of the world's leading manufacturer's of communications antennas and accessories.


5 Band HF Vertical 3.5/7/14/21 & 28 MHz

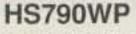
HSVK5JR.....\$287.00


Max. Input: 500W SSB, 250W CW, 3.5 MHz - 200W SSB

Height: 20', Radial: 10' 2"
Shipping Weight: 17 lbs., 8 oz.
Connector: SO239 Jack
UPS Shippable

LOW-LOSS DUPLEXERS







HS790D/DN

Frequency: 1.6-150MHz (LPF)/410-460MHz (HPF) Power: 1.6-30MHz 500W(F3) 1kW (A3J) 30-150MHz 300W (F3) 500W(A3J)

30-150MHz 300W (F3) 500W(A3J) 410-460MHz 300W(F3) 500W (A3J) Insertion Loss: 1.6-150MHz 0.15dB

410-460MHz 0.25dB VSWR: Less than 1.2

Isolation: 60dB more Size: 1.2" x 2.5" x 1.9" (HxWxD) (Excluding Protuberance) Input Connectors: SO239

HS790WP...\$58.00

Direct Link Output: SO239 x 2

All Maldol products are covered by EasyTech's 30 day money back guarantee. All returned products must be complete in original packaging. HS790D.....\$47.50

Direct Link Output: PL259 x 2

HS790DN ...\$47.50 Direct Link

Direct Link Output: PL259 x 1 , N x 1

EAST ECHONICS SOURCE

VISA

2917 Bayview Drive Fremont, CA 94538



Easy Order: Easy Fax: 1-800-582-4044 1-800-582-1255

International Fax: 1-510-770-2346 Customer Service: 1-510-770-2345


Monday-Friday, 7am - 5pm (PST)/10am-8pm (EST)

COD-No personal checks, US funds (\$5.00 Surcharge)

√ USPS

V UPS

√ Federal Express



Add 5% of total for shipping UPS Ground (\$3.00 min.).
Actual shipping charges based on weight.

Call or write today for your free copy of our catalog.

California residents, add appropriate sales tax.

12 month warranty on all EasyTech products.

30 day money back guarantee.

We reserve the right to substitute manufacturers.

Prices subject to change without notice.

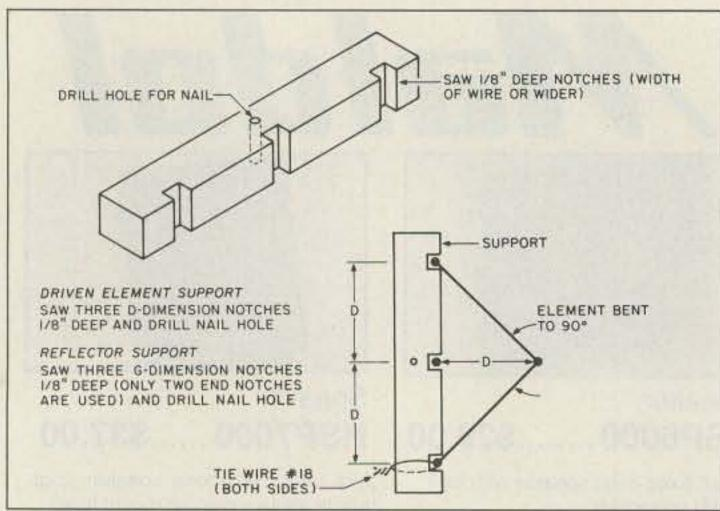


Figure 3. Top view of the driven element and reflector support. The elements are held in place by short loops of #18 wire as shown. The "D" dimensions are used for the driven element and the "G" dimensions are for the reflector assembly (see Table 2).

	432	438	446	448	146
D1	11-3/8	11-1/4	11-1/16	11	33-3/4
D2	11-5/16	11-3/16	11	10-15/16	33-5/8
D3	11-1/4	11-1/8	10-15/16	10-7/8	33-1/2
D4	11-3/16	11-1/16	10-7/8	10-13/16	33-3/8
D5	11-1/8	11	10-13/16	10-3/4	33-1/4
D6	11-1/16	10-15/16	10-3/4	10-11/16	33-1/8
D7	11	10-7/8	10-11/16	10-5/8	33-1/8

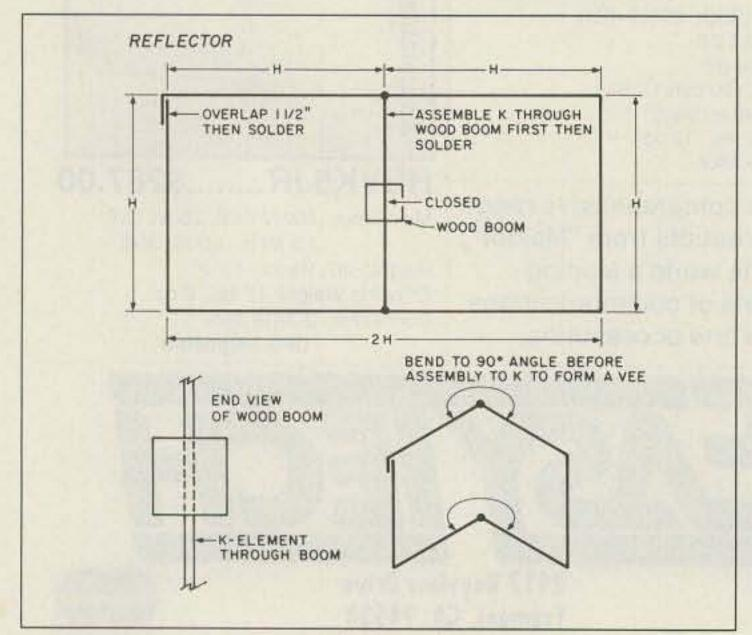


Figure 4. The reflector.

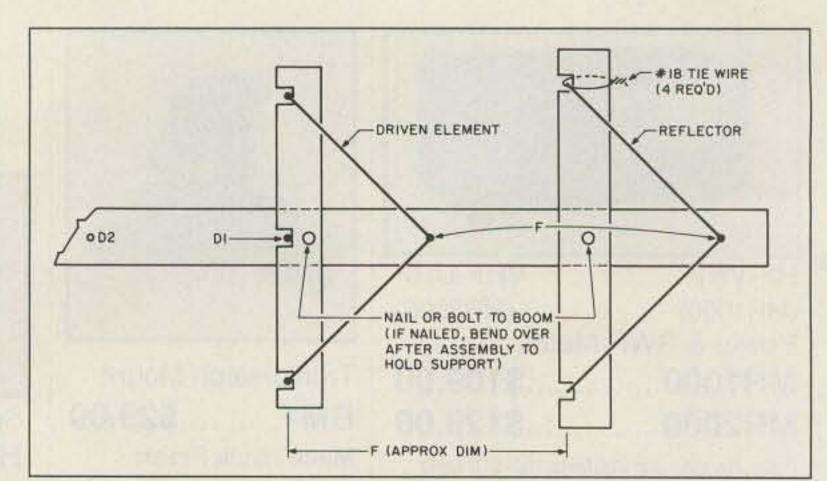


Figure 5. Top view of the driven element and the cross support assembled and attached to the boom.

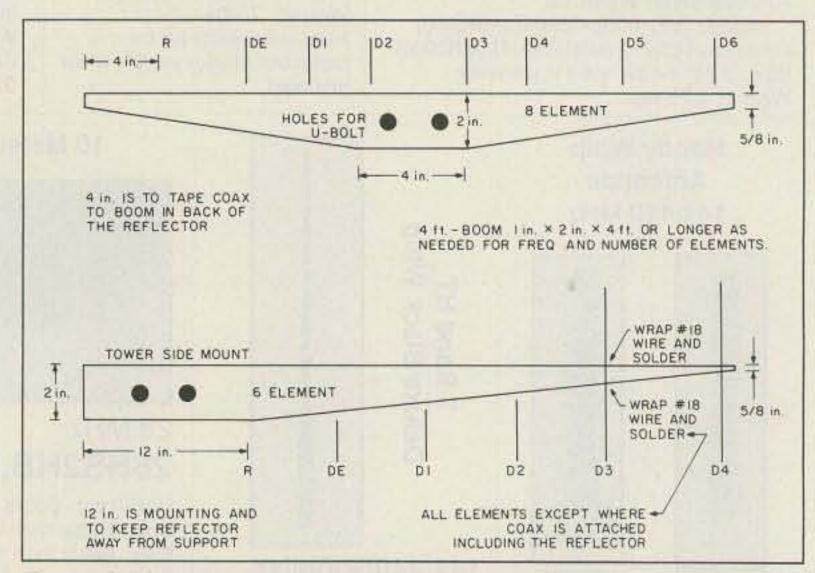


Figure 6. Boom dimensions and element locations. Although not required, you can taper the boom as shown to lighten the total weight of the antenna.

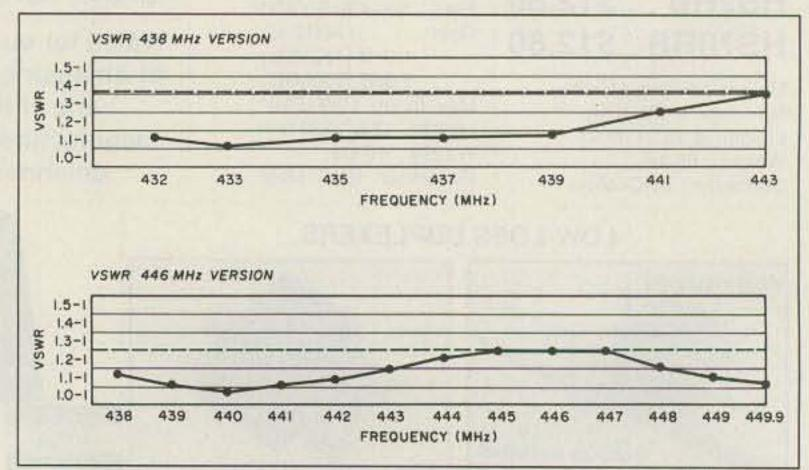


Figure 7. VSWR plots for the 438 MHz and 446 MHz versions.

touching at the feedpoint, and is also the driven element center support (see Figures 1 and 2).

The directors must be cut for the higher portion of the band to be used, so as not to act as reflectors at the highest frequency used. When making the directors, cut carefully, file both ends flat, and then deburr to get the correct length. (A burr on one end of an element can change the length by one MHz or more.)

When mounting the directors, wrap some #18 bare wire around the directors on both sides of the boom, then solder so that the

elements will not slide down through the boom.

If the antenna is to be stacked side by side for vertical radiation, the mast can be metal as it will not affect the pattern. For horizontal operation, the mast and supporting structure should be nonmetallic if they are in the field of the radiation pattern.

The support for the front of the driven element and reflector is made of wood, approximately 1/4" x 1" x 12" long. The center of the two wood cross supports is held in place by a nail approximately 2" long, bent over to hold the support from moving. Three

notches position the elements in place and two #18 tie wires hold and support the elements to the supports. This ensures that all three vertical elements are the same distance from the first director.

The coax should go from the driven element back through the reflector, then be looped back to the supporting structure. The mast should be of a non-conducting material: wood, fiberglass, etc. A metal mast will change the gain and pattern of the system.

Tuning

When the antenna is complete, adjust the



The Miniature VHF/FM Handheld Transceiver

A super-compact handheld about half the size of a regular HT, the tiny DJ-F1T is a powerful communications station which fits literally in the palm of your hand.

The Ni-Cd battery is an innovative design, made to charge with the AC desk top, drop-in charging stand.

Standard on the unit are 40 memory channels, 3-stage power settings, pager and code squelch functions, several scan options, and full size illuminated keypad for easy operation and programming.

Ask to see ALINCO products at your dealer and become familiar with our quality line and accessories. We've always been here, and now we're ready to go wherever you do.

ALINCO...ON A MOMENT'S NOTICE.



ALINCO ELECTRONICS INC.

438 Amapola Avenue, Unit 130 Torrance, CA 90501 Tel. (213) 618-8616 Fax (213) 618-8758

Two Year Limited Warranty.

Specifications and features are subject to change without notice or obligation.

CIRCLE 67 ON READER SERVICE CARD

VSWR by unsoldering the side of the driven element where it is soldered together, then slide it to increase or decrease the length. When you have completed the antenna, and before installation, coat the wood with a latex-base finish to protect it from the weather.

This antenna is similar to the parabeam ("J" beam), but uses the quagi spacings and is bent so that the first director is in line with the outside of the driven element.

At the 1991 W3MIE Field Day, site tests were conducted on the 440-450 QUAG-V, and it showed a much-improved gain and bandwidth over a quagi of the same size.

Frequency (MHz):		432	438	446	448	146
Element dia. # wire	A	7-3/8	7-7/16	7-1/8	7	21-3/4
	2A	14-3/4	14-7/8	14-1/4	14	43-1/2
	В	5-5/8	5-5/8	5-1/2	5-7/16	16-1/8
	D	4-5/8	4-9/16	4-3/8	4-3/8	13-5/8
	G	5-9/16	5-9/16	5-3/8	5-1/8	14-7/8
	J	6-3/4	6-5/8	6-1/2	6-7/16	19-3/8
	F, H, K	7-1/16	7-1/16	6-7/8	6-13/16	21
Total length of D.E., inc	cluding overlap	42-1/4	41-3/8	41	40-3/8	120-3/4
Total length of ref., incl		43-7/8	43-5/8	42-1/4	42	127-1/2
	2H	14-1/8	14-1/8	13-3/4	13-5/8	42

	Tabl	e 3. 8-Element Mater	rial List		
Frequency (MHz):	432	438	446	448	146
#10 wire	103"	103"	103"	103"	_
#6 wire	_			in the Designation of the	26'
Boom (pine or redwood)	1" x 2" x 55"	1" x 2" x 55"	1" x 2" x 55"	1" x 2" x 55"	1" x 3" x 12'
Cross supports (2)	1/4" x 1" x 12"	1/4" x 1" x 12"	1/4" x 1" x 12"	1/4" x 1" x 12"	1" x 1" x 32"
Sealant for boom and cross supports	1/2 pint	1/2 pint	1/2 pint	1/2 pint	1 pint
U-bolts	1-1/4" x 3" (1)	1-1/4" x 3" (1)	1-1/4" x 3" (1)	1-1/4" 3" (1)	1-1/4" x 3" (2
Tie wire #18	15"	15"	15"	15"	24" #16

Contact Leonard Shick WB3AYW at 2631 Hershey Rd., Erie PA 16509. Please enclose an SASE. The author thanks WA3ANA for his assistance in preparing this article and building the prototype, WB3JDI for VSWR and gain tests at the 1991 Field Day site, and K3VLQ and all the others who assisted with the tests.

References

- "The VHF Quagi," QST, April 1977.
- "Two Meter FM Antenna," Ham Radio, May 1971.
- "Multi-element Twin-Loop Array Antennas for VHF/UHF," QST, January 1980.
- "10-Meter Lazy Quad'," QST, July 1968. ARRL Handbook, 1989 edition, Chapter 33.25.

	Table 4.	Element Spaci	ng (in inches)		
Frequency (MHz):	432	438	446	448	146
R-DE	7	6-15/16	6-13/16	6-3/4	20-5/8
DE-D1	5-1/4	5-1/8	5	4-15/16	15-1/2
D1-D2	11	10-7/8	10-3/4	10-11/16	32-3/4
D2-D3	5-7/8	5-13/16	5-5/8	5-9/16	17-1/4
D3-D4	8-3/4	8-5/8	8-1/2	8-7/16	25-7/8
D4-D5, D6, etc.	8-3/4	8-5/8	8-1/2	8-7/16	25-7/8

PAY TV AND SATELLITE DESCRAMBLING 1992 EDITION

It's up to the minute. All new update on cable, wireless

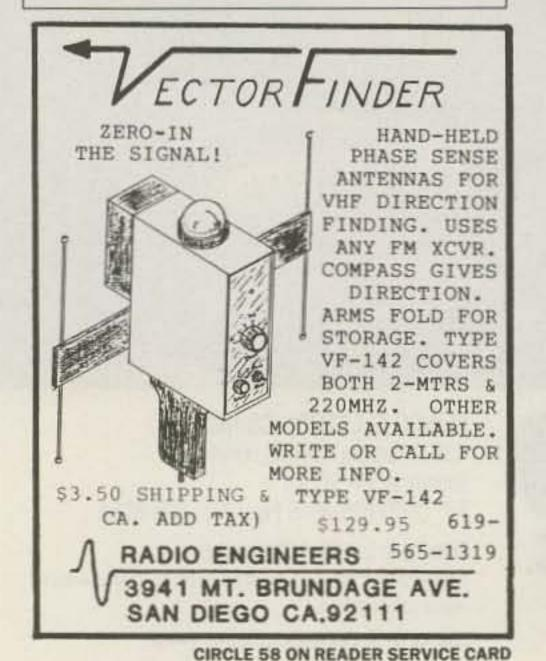
Voice/FAX (716) 874-2088 COD's are OK. Add S6.

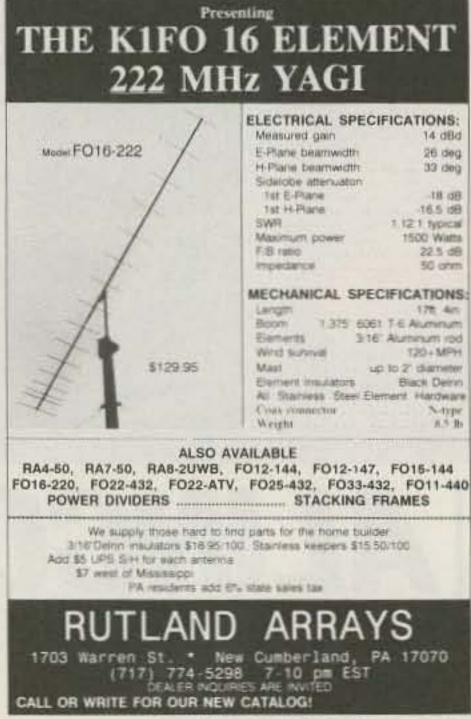
and satellite. Turn-ons, bypasses, circuits, chipping, bullets, bags, Dectec, Liberty One, ECM's, data readers, programming, and lots more. Our best yet. Only \$15.95. Other (all different) editions 1991, 1989, Volume One (Basics) \$15.95 each. MDS Handbook \$9.95. Satellite Systems Under \$600. \$12.95. Any 3/\$29.95 or 6/\$49.95. Video \$29.95. Scrambling News Monthly \$24.95/yr. Sample \$3. All new catalog \$1. Shipping costs included.

Scrambling News, 1552 Hertel Ave., Buffalo, NY 14216

CIRCLE 36 ON READER SERVICE CARD

Sell YOUR used gear in 73 Classifieds... Call Sue Colbert.







The ultimate advanced technology —


when you need it most.

P.O. Box 502 Ft. Lauderdale, Fl. 33302 (305) 523-6369

Call Sonny

HE BOTTOM LINE: "MAXCOM"WORKS"_ CIRCLE 101 ON READER SERVICE CARD

SMILE... YOU'RE NOT ON TV CALL 1-800-KILL-TVI TO ORDER RFI FILTERS THAT REALLY WORK BX-2S Screws On to tv/vcr input Now used by FCC during investigations



The World Famous BX cable-TV filter \$24.95

TP-530IN newer and better filter

30 DAY RETURN-FOR-REFUND GUARANTEE Replace Unfilterable Electronic Telephones With Our NEW TP-XL Filtered Touch-Tone Telephone ... \$49.95. Prices subject to change without notice.

Shipping and handling extra.

100% money-back guarantee.

800 number for orders only... For engineering help, (512) 899-4575 or (512) 656-3635

Tom Coffee, W4PSC (R & D Eng.) TCE LABORATORIES

Rt. 9, Box 243D New Braunfels, TX 78133

DEALER INQUIRIES ARE NOW INVITED



THE JAPAN RADIO CO. NRD-535

THE NEXT GENERATION IN HIGH-PERFORMANCE HF RECEIVERS

Once again JRC breaks new ground in shortwave receiver design. The new NRD-535 has all the features SWLs and amateurs have been waiting for. General coverage from 0.1 to 30 MHz in AM, USB, LSB, CW, RTTY, FAX and Narrow FM modes. Advanced ECSS operation for phase-lock AM reception. Variable bandwidth control (BWC). Tuning accuracy to 1 Hz possible with direct digital synthesis. 200 memory channels with scan and sweep operation. Triple Superheterodyne receiving

system. Superb sensitivity, selectivity and image rejection. Dual-width noise blanker eliminates impulse noise. Squelch, RF Gain, Attenuator, AGC and Tone controls. Optional RTTY demodulator available. 24 hour clock/timer. Easy to read vacuum fluorescent display with digital S-meter. AC and DC operation. Plus the most comprehensive computer interface found on any radio to date. Call or write today for a full color brochure, price list and dealer information.



MAIN OFFICE: Akasaka Twin Tower (Main), Akasaka 2-chome, Minato-ku, Tokyo 107, JAPAN Tel.: (03) 584-8836 Telex: 242-5420 JRCTOK J

IN U.S.A.: 430 Park Avenue (2nd Floor), New York, NY 10022 Tel.: (212) 355-1180 FAX: (212) 319-5227 Telex: 961114 JAPAN RADIO NYK

Computerized Tuning for Ramsey Receiver Kits

It doesn't have to be expensive.

by Mike Gray N8KDD

C is generally considered the domain of only very expensive receivers. It doesn't have to be that way. This project will show you how to convert an inexpensive receiver kit from a manually tuned radio to a scanning receiver with 10 memory locations.

Receiver kits from Ramsey Electronics are tuned using a varactor diode. A bias voltage is applied to the diode, changing circuit capacitance as a function of the bias voltage. The capacitance is not linear with respect to the voltage, so a little slug tweaking is required to optimize the resolution for the band

segment you are interested in. The tuning potentiometers provided with the kits are of high quality, but because they are linear the tuning resolution is reduced at low voltage. In other words, you can't expect as much selectivity when the bias voltage is low. This is not really a problem, and it isn't evident until you find that you have been turning the knob a little too fast and missing some active frequencies. A large diameter tuning knob will make an improvement.

These receivers are an excellent buy, and they perform very well. You can do a lot of experimentation with them without fear of creating a smoldering pile on the bench.

Using these receivers is a lot more fun when a computer does the work. Because computers are digital and the radio kits are analog, a digital-to-analog interface is required. The computer and interface do the same job as the tuning potentiometer, and allow automated control and scanning, too. Computerized tuning allows you to return to a particular frequency easily and accurately. Although absolute frequency cannot be determined without a frequency counter, a very close approximation can be made just by listening for scheduled nets. When you have a couple of absolute frequencies assigned to




Photo A. Modified receiver (prototype).

channels, you can use them as landmarks for unknown frequencies. A frequency counter is not necessary. Ramsey Electronics includes tuning suggestions in the kit documentation.

Digital-to-Analog Converter (DAC)

The DAC reads 8 bits of data from the computer, then converts them to counts which represent some fraction of the reference voltage applied to the DAC. Two hundred fifty-five counts is equal to 5 volts. An LM10CN op amp is used to buffer the output from the DAC and double the DAC output voltage.

Some of the features of the DAC chip have been disabled because they are not required for this simple project. Only 10 wires connect the DAC assembly to the computer. Eight lines are for data, one is for DAC control, and one is ground reference.

The DAC and receiver together draw less than 25 mA, and both must be powered from a clean 12–13 volt source. The receiver isn't very particular about the supply voltage, but the DAC chip is. It must be powered by a supply which is at least 7 volts higher than its reference. You will have to remove the 9 volt battery holder from the receiver anyway, to make room for the DAC assembly.

Receiver Modification

This really couldn't be easier. Simply remove the tuning potentiometer and run a wire from the DAC assembly output to the center solder pad on the receiver board. Then run another wire from the grounded solder pad to ground on the DAC assembly. The figure shows an HR-4 40 meter receiver. UHF/VHF kits will be similar.

Connect a clean 12 volt (nominal) power supply or battery in place of the 9 volt battery on the receiver board. Make sure the polarity is right. I can't tell you what will happen if it's wrong, but it can't be anything good.

Power for the DAC is taken from the center terminal of the power switch on the receiver kit. Just connect a wire from the top side of the switch to the DAC. That way, the front panel switch controls both boards.

These receivers are very sensitive. You must use a coaxial feedline, and locate the antenna at least 12 feet away from the computer, otherwise you may be listening to computer generated noise. The amplitude of the noise depends upon the receiver frequency, and the clock rate of your computer. A 7 MHz computer will wreak havoc with a 40 meter receiver if the antenna is too close.

I had added an amplifier and a Radio Shack piezo-electric audio transducer to my receiver during the course of a previous experiment. The assembly is located near the antenna connector. It's a big improvement over an earphone, and it sounds pretty good, too.

DAC Construction

The entire assembly could be built on a Radio Shack plated PC board. Photo A shows a switch in my prototype which is not required in the final version. The switch allows the gain of the op amp to be fixed or variable.

Spectrum Repeater/Link

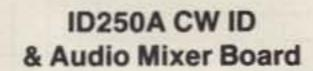
High Performance Boards & Sub-Assemblies

Helical Resonators
Installed in Receiver
or FL-4H Preselector Unit

New FL-4 UHF

These are professional "Commercial Grade" Units—Designed for Extreme Environments (-30 to 60° C.) All Equipment Assembled & Tested.

For 10M, 2M, 220 MHz, & 440 MHz




- •Improved! Now includes "audio mute" circuit and "Emergency Power ID" option.
- •4 input AF Mixer & Local Mic. amp.
- •PROM Memory—250 bits/channel.
- Up to 4 different ID channels!
- . Many other features. Factory programmed.

CTC100 Rptr. COR Timer/Control Bd.

- Complete solid state control for rptr. COR, "Hang"
 Timer, "Time-Out" Timer, TX local & remote Shutdown/Reset, etc.
- Includes inputs & outputs for panel controls & lamps.

Power Supply Boards

• SCP12 12 VDC @ 0.3A MAX. OUT.




TTC300 TOUCH TONE CONTROLLER

- High performance, Super versatile design. To control any ON/OFF Function at a remote site via DTMF Radio Link.
- Uses new high quality Xtal Controlled Decoder IC, w/high immunity to falsing
- Decodes all 16 digits
- 3 ON/OFF Functions per Main Card. Easily expandable to any no. of functions w/Expansion Cards.
- Codes quickly field programmable via plug-in Coding Cards. Many unique 3-digit codes available. Not basically 1-digit as with competitive units.
- ·Latched or pulsed outputs.
- Transistor Switch outputs can directly trigger solid state circuitry or relays, etc. for any type of control function.
- Low Power Consumption CMOS Technology.
 5VDC Input. Gold-plated connectors.

6

SCP30 HEAVY DUTY 30 AMP RACK MT. POWER SUPPLY

- 13.8 VDC out. 115/230 in, 50/60 Hz.
- · 30A @ 70% duty, 25A @ 100% duty.
- · Massive 30 lb. Transformer & Heat Sinks.
- The most Rugged & Reliable Supply available in this range.



SCT410B Transmitter Assy.

SCT110 VHF Xmtr/Exciter Board


- •10 Wts. Output. 100% Duty Cycle!
- Withstands High VSWR
- •True FM for exc. audio quality
- Designed specificially for continuous rptr. service.
 Very low in "white noise."
- Spurious 75 dB. Harmonics 60 dB.
- With .0005% precision grade xtal.
- BA-30 30 Wt. Amp board & Heat sink, 3 sec. L.P. filter & rel. pwr. sensor.
- *BA75 75 Wt. unit also available

SCT110 Transmitter Assembly

- SCT110 mounted in shielded housing
- •Same as used on SCR 1400
- Completely assmbld. w/F.T. caps, SO239 conn.
- •10, 30, or 75 Wt. unit.

SCT 410B UHF Transmitter Bd. or Assy.

- •Similar to SCT110, 10 Wts. nom.
- Now includes "on board" proportional Xtal Osc./Oven circuitry for very high stability!
- *BA-40 40W. UHF AMP. BD. & HEAT SINK



SCAP Autopatch Board

- Provides all basic autopatch functions
- Secure 3 Digit Access; 1 Aux On-Off function, Audio
 AGC; Built-in timers; etc. Beautiful Audio!
- •0/1 inhibit bd. also available
- Write/call for details and a data sheet

RPCM Board

- Used w/SCAP board to provide "Reverse Patch" and Land-Line Control of Repeater
- Includes land-line "answering" circuitry

Lightning Arrester For Autopatch

- Gas Discharge Tube shunts phone line surges to ground
- •Handles up to 40,000 Amps!
- The Best device available to protect Autopatch equipment from lightning damage.



COMPLETE SHIELDED RCVR. ASSY. VHF & UHF Receiver Boards SCR200A-VHF SCR450A-UHF • Totally Advanced Design!

- 8 Pole Front End Fltr. + wide dynamic range— Reduces Overload, Spurious Resp. & Intermod.
 Sens. 0.25 µV/12dB SINAD typ.
- Sel. -6dB @ ± 6.5 KHz. -130dB @ ±30KHz. (8 Pole Crystal + 4 Pole Ceramic Fltrs.
 'S Meter', Discriminator & Deviation Mtr. Outputs!
 Exc. audio quality! Fast squelch! w/0.0005% Crys-
- tal. ("Super Sharp" IF Fitr. also avail.)
 New! 30 KHz B.W. IF Filter for High Speed Packet.

Complete Receiver Assemblies

- •Rcvr. Board mounted in shielded housing.
- Completely assembled & tested, w/F.T. caps, SO239 conn.
- As used in the SCR 1400/. Ready to drop into your system!
- UHF Rcvr. Assy. Now Available w/Super Sharp FL-4 Helical Resonators. Greatly reduces IM & "out of band" interference!



Receiver Front-End Preselectors

- *FL-6: 6Hi Q Resonators with Lo-Noise Transistor Amp (2M or 220 MHz)
- •FL-4H: 4HI Q Helical Resonators & Lo-Noise Tr. Amp. in shielded housing. (420-470 MHz)
- Provides tremendous rejection of "out-ofband" signals w/out the usual loss! Can often be used instead of large expensive cavity filters.
- Extremely helpful at sites with many nearby transmitters to "filter-out" these out-of-band signals.


Call or Write for Data Sheets

We need adjustable gain, so the switch is not included in the schematic.

To attach the DAC board to the receiver board, screw a threaded spacer to each corner of the DAC board. Then apply a little epoxy to the bottom of each spacer and set the assembly on the receiver board.

You can use ribbon or bundled cable to connect the DAC to the 25-in. connector. A complete printer cable can be bought for about \$8 from computer discount houses. Buying a printer cable might be cheaper than buying the connector and wire separately. Just cut the printer connector off, and using an ohmmeter, find the wires for pins 1-9 and 25.





Light, strong, permanently beautiful Aluminum towers.

- Self-supporting up to 120
 ft.; guyed at higher
 heights.
- Easy to assemble and erect.
- Complete tapered and telescoping models.
- Full range of manually or electrically operated Fold-Over-Kits

Write for brochure giving dozens of combinations of height, weight and wind load.

HEIGHTS

TOWER SYSTEMS 1721 Indian Rd. Lapeer, MI 48446 Phone or fax

(313) 667-1700

CIRCLE 284 ON READER SERVICE CARD

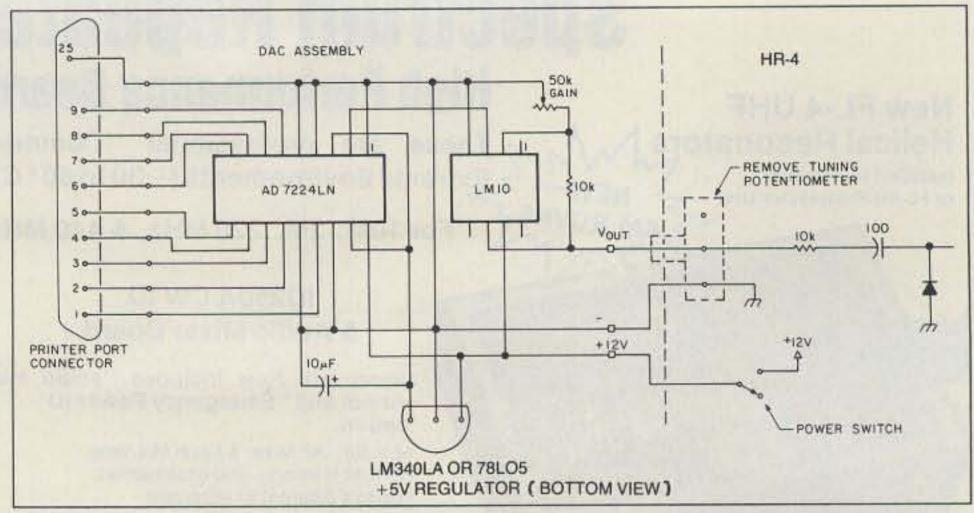


Figure 1. Schematic of the computer interface.

Software

The computer controls the WR line of the DAC chip, and supplies the 8-bit data word, which the chip converts to a voltage. The program must toggle the WR line, and send 8 bits of data to the DAC. The DAC chip will latch the output voltage at the most recent level, until instructed to change it or power is lost.

The program listing in the sidebar is the minimum required to produce an output voltage from the DAC. The listing prompts you to enter the desired output value in counts.

After you finish assembly of the digital-to-analog converter, run the program and enter 255 counts. Turn the potentiometer until the voltage at pin 6 of the LM10 is 10 volts.

The address of the printer port of most computers is 888. If the circuit does not respond, change address 888 to 956, and change address 890 to 958.

Find an active frequency by entering a value from zero to 255

when the program prompts you for it. Each time you find activity, write down the D/A counts so that you can return to that frequency just by entering the number. The program kernel shown in the sidebar is intended for experimentation. In order to realize the advantages of computer tuning, a more sophisticated program is in order.

My program is much too long to list completely here. You can write your own program or download mine from the 73 BBS at (603) 525-4438. The name of the program is DAC-TUNE.ZIP, and it will run on PC compatibles with CGA graphics. I can also supply the program on a diskette for \$6.

The DAC-TUNE program can scan the entire band (global search), or station presets. When you hit any key, the program stops scanning and executes the command associated with that key. Manual tuning is accomplished with the left and right arrow keys. When you find an active frequency, you can assign it to a channel. You can return

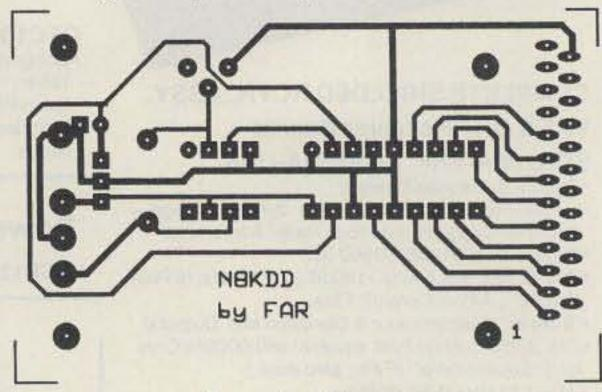


Figure 2. PC board.

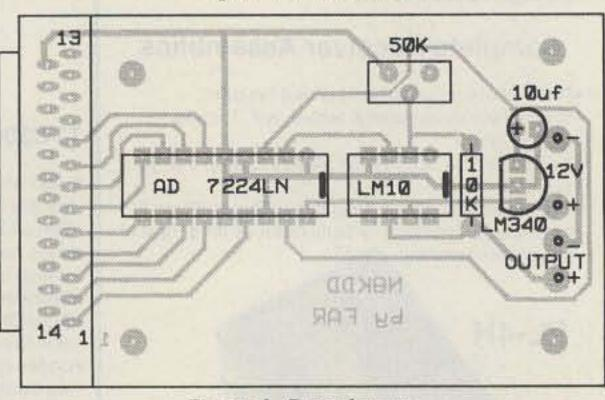


Figure 3. Parts layout.

to any channel simply by entering the channel number. Station presets, frequencies, and screen colors are saved in a file called SETUP when you terminate the program. These are recalled automatically the next time you start the program. The program operation is selfexplanatory.

The DAC chip is relatively new and can be purchased only in lots of 10 or more from the distributor. I can offer kits which include a printed circuit board, DAC-TUNE software, and components. I have not included a printer cable, because cables are often available cheap or free locally. A kit costs \$30, which includes shipping and tax. If you just want the 7224 DAC, it's available for \$10. The blank PC board is available for \$6.

The receiver kits are available from Ramsey Electronics, Inc., 793 Canning Parkway, Victor NY 14564.

Contact Mike Gray N8KDD at 465 W. Maple Road, Milford, MI 48381.



Regular SALE HF Equipment IC-781 Xcvr/ps/tuner/scope . Special \$6149.00 5099



IC-765 Xcvr/ps/keyer/tuner...... \$2692.00 2399



IC-751A 9-band xcvr/.1-30 MHz rx ... \$1699.00 1219 PS-35 Internal power supply...... 219.00 20995 FL-63A 250 Hz CW filter (lst IF) 59.00 FL-52A 500 Hz CW filter (2nd IF) 115.00 FL-53A 250 Hz CW filter (2nd IF) 115.00 FL-70 2.8 kHz wide SSB filter 59.00 IC-735 HF xcvr/SW rcvr/mic 1149.00 89995 PS-55 External power supply 219.00 20995 AT-150 Automatic antenna tuner 445.00 39995 FL-32A 500 Hz CW filter...... 69.00 **EX-243** Electronic keyer unit 64.50 UT-30 Tone encoder...... 18.50



IC-725 HF xcvr/SW rcvr	\$949.00	75995
AH-3 Automatic antenna tuner		
IC-726 10-band xcvr w/6m	1299.00	1089
HF Accessories:	Regular	
IC-2KL HF solid state amp w/ps \$		
IC-4KL HF 1 kw amp w/ps • Special	6995.00	5799
EX-627 Auto antenna selector	315.00	27995
PS-15 20A external power supply		
PS-30 Systems p/s w/cord, 6 pin plug	349.00	32995
SP-3 External speaker	65.00	
SP-7 Small external speaker	51.99	
CR-64 High stab. ref. xtal; 751A, etc .	79.00	
SM-6 Desk microphone	47.95	
SM-8 Desk mic; two cables, scan		
AT-500 500w 9 band auto ant tuner	. 589.00	53995
AH-2 8-band tuner w/mount & whip	758.00	68995
A	F-CA	

Accessories for IC-781/765/765/726/725 • CALL











* Large Stocks **★ Fast Service** * Top Trades at AES



VHF/UHF Base Transceivers Regula	r SALE
IC-275A 25w 2m w/ps • Closeout \$1299.00	1129
IC-275H 100w 2m FM/SSB/CW 1399.00	
IC-475A 25w 440MHz w/ps . Closeout 1399.00	0 1329
IC-475H 100w 440 FM/SSB/CW 1599.00	
IC-575A 25w 6/10m xcvr/ps 1399.00	1199
IC-575H 25w 100w 6/10m xcvr 699.00	
IC-1275A 10w 1.2GHz FM/SSB/CW 1849.00	1619



Charles - Laborator - Charles - Char	1 11 20	
VHF/UHF FM Transceivers	Regular	SALE
IC-229A 25w 2m FM/TTP mic	* U.S. D. C.	
IC-229H 50w 2m FM/TTP mic	462.00	3599
IC-448A 25w 440 FM/TTP . Closeout.		
IC-449A 35w 440FM xcvr/TTP	563.00	3999
IC-1201 10w 1.2GHz FM/SSB/CW	1849.00	71995
Dual band FM Transceivers	Regular	SALE
IC-2410A 25w 2m/440 FM/TTP mic		
IC-2410H 45w 2m/35w 440 FM/TTP mi		
IC-3220A 25w 2m/440 FM/TTP mic		
IC-3220H 45w 2m/35w 440 FM/TTP m		
IC-2500A 35w 440/10w 1.2GHz FM	999.00	86995
Multi-band FM Transceiver		SALE
IC-901 50w 2m/35w 440MHz FM xcvr		86995
UX-R91A Broad band receiver unit		35995
UX-19A 10w 10m unit		
UX-59A 10w 6m unit	349.00	
UX-S92A 2m SSB/CW module		54995
UX-39A 25w 220MHz unit		
UX-129A 10w 1.2GHz unit		50995
IC-970A 25w 2m/430MHz transceiver		2029
IC-970H 45w 2m/430 MHz transceiver.		
UX-R96 50-905 MHz receive unit		
UX-97 1.2GHz band unit	999.00	86995
VHF/UHF Mobile Antenna	Regular	SALE
AH-32 2m/440 Dual Band mobile ant		
AHB-32 Trunk lip mount Larsen PO-K Roof mount	35.00	
Larsen PO-K Roof mount	23.00	
Larsen PO-TLM Trunk-lip mount	24.70	
Larsen PU-MM Magnetic mount	28./5	
VHF/UHF Repeaters RP-1520 2m 25w repeater	Regular	SALE
RP-1520 2m 25w repeater	\$2229.00	1949
RP-2210 220MHz 25w repeater	1649.00	1449
RP-4020 440MHz 25w repeater		
RP-4020/50W 440MHz 50w repeater		
RP-1220 1.2GHz 10w repeater	2599.00	2269



The same of	Handhelds	Kegular	SALL
A.A.A.	IC-02AT/High Power 2m	\$409.00	28995
	IC-2SA 2m HT	419.00	28995
EXTERN	IC-2SAT 2m/TTP	439.00	31995
11300	IC-2SRA 2m/25-905MHz	x 599.00	50995
	IC-24AT 2m/440MHz/TTP	565.00	41995
	IC-3SAT 220MHz HT/TTP.	449.00	29995
100	IC-4SAT 440MHz HT/TTP.	449.00	29995
100	IC-4SRA 440MHz/25-905	rx 599.00	50995
100000	IC-2GAT 2m HT/TTP	429.00	31995
10000	IC-4GAT 440MHz/TTP	449.00	31995
100000	IC-12GAT 1.2GHz/TTP	529.00	32995
	IC-W2A 2m/440 HT	629.00	52995
Aircraft ba	and handhelds	Regulai	SALE
	synth aircraft HT	. 525.00	
	LHT MOD OF	000 00	ACCOR

Dogular CALE

A-21 Navicom Plus Aircraft HT 660.00 59995 For information and Prices on accessories for handhelds listed above • CALL

A-20 aircraft HT w/VOR • Closeout 625.00 49995



Shortwave Receivers R-1 100kHz-1.3GHz AM/FM handheld.		
R-71A 100kHz-30MHz rcvrRC-11 Infrared remote controller	999.00	A STATE OF THE PARTY OF THE PAR
FL-32A 500 Hz CW filter FL-63A 250 Hz CW filter (Ist IF)	69.00	
FL-44A SSB filter (2nd IF) EX-257 FM unit	178.00	16995
CR-64 High stablity oscillator xtal	59.00	
R-72 30kHz-30MHz SW receiver		82995



Accessories for R-1/R-72/R-100/R-9000 CALL





R-100 100kHz-1.856GHz AM/FM, 12vdc 707.00	59995
R-7000 25MHz-2GHz receiver 1199.00	1029
RC-12 Infrared remote controller 70.99	
EX-310 Voice synthesizer 59.00	
TV-R7000 ATV unit	13495
SP-3 External speaker 65.00	
CK-70 (EX-299) 12V DC option 12.99	
MB-12 Mobile mount	
R-9000 100kHz-2GHz all mode rec \$5459.00	4699

All Prices are subject to change without notice. **AES®** Over 35 Years in Amateur Radio



Orders / Trades • Call Toll Free

Order Toll Free: 1-800-558-0411

FAX: (414) 358-3337

AMATEUR ELECTRONIC SUPPLY Inc.

5710 W. Good Hope Road; Milwaukee, WI 53223 • Phone (414) 358-0333

AES® BRANCH STORES -

28940 Euclid Avenue Phone (216) 585-7388 1-800-321-3594 621 Commonwealth Ave. Phone (407) 894-3238 1-800-327-1917

1898 Drew Street Phone (813) 461-4267 No Toll Free Line

WICKLIFFE, Ohio 44092 ORLANDO, Fla. 32803 CLEARWATER, Fla. 34625 LAS VEGAS, Nev. 89106 1072 N. Rancho Drive Phone (702) 647-3114 1-800-634-6227

CHICAGO, Illinois 60630 **ERICKSON COMMUNICATIONS** 5456 N. Milwaukee Avenue Phone (312) 631-5181 1-800-621-5802

Associate Store

ICOM IC-2SRA 2 Meter HT and Scanner

A full-feature 2 meter handheld with a separate wideband receiver.

2380-116th Ave. N.E. Bellevue WA 98004

Telephone: (206) 454-8155; FAX: (206) 454-1509 Price Class: \$600

COM's new IC-2SRA should really get the attention of the avid ham and dedicated scanner enthusiast. Not only is it a 2 meter hand-held, it also has a built-in wideband scanner receiver.

Two Antennas???

The IC-2SRA looks exactly like the popular ICOM dual-band 2 meter/440 MHz IC-W2A. The buttons, oval magnified LCD screen, and top knob placement are identical. Even the little red power-on button is the same as the ICOM IC-W2A.

But there IS one thing that immediately sets the two units apart when you put them side by side—the IC-2SRA boasts two antennas coming out of the top. That's right, folks—antennas in stereo.

On the first look, you might think someone is teasing you by sticking an antenna speaker/microphone jack on the top of the unit. In fact, when you take a close look at the top of the 2 meter scanner, you'll see that the two jacks are absolutely identical-the left jack for the speaker/ mike, and the right jack for the supplied wideband rubber ducky. No BNC jack-no TNC jack-simply an earphone-type jack that the wideband scan-

Photo B. Antennas
in stereo! We found
that the wideband antenna for scanning
(right) was not quite as
sensitive on 2 meters as
the 2 meter ducky (left).



Photo A. The IC-2SRA, showing the 2 meter readout (left) and the scanner frequency readout (right).

ning antenna plugs into. It seems to make a good connection, but nonetheless, an earphone jack for an antenna connection?

The 2 meter side of the ICOM IC-2SRA hand-held transceiver/scanner seems identical to the IC-W2A receiver. The 2 meter receiver tunes from 136.000 MHz to 174.000 MHz, and transmits from 140.000 MHz to 149.995 MHz. We measured in-band receive sensitivity at 0.095 μV for 12 dB SINAD, and 30 kHz selectivity at −60 dB. The 2 meter receiver gave us the good performance we have always found with ICOM hand-held transceivers, in both single-band and dual-band models.

We tested the 2 meter receiver on an outside antenna. There were absolutely no surprises when it came to good rejection to out-ofband paging transmitters, local weather stations, and numerous other high-band signals blanketing my local QTH. On the same outside antenna, some other brand HTs have not fared as well—but, as usual, the 2 meter receiver was nice and tight in a heavy RF area.

The 2 meter transmitter pops on at 140.000 MHz and cycles off at 149.995 MHz. This is good news for those of you in the United States Coast Guard Auxiliary, Civil Air Patrol, or MARS. As soon as you unpack the unit you are on the air on those government frequencies, if you've got the proper license.


Push-Button Programming

Four levels of power output are available from the push buttons. (Table 1 shows what we measured.) When you first set up the programming of your handheld, you may dial in exactly how low you want your low-power output to be. I chose the lowest setting-Low 1because this only draws 478 mA on my high-power battery pack, as opposed to a whopping 1.34

amps on high power.
The 2 meter side of this transceiver/ scanner features all the functions and sub-functions found with a sophisticated handheld. It will take you some time to learn all of the programming steps to


Photo C. The 440 MHz version of the transceiver/scanner. Remember, it is **NOT** a dual-band, only dual-receive.





We just struck gold with a miniature, high quality and very reliable DTMF decoder at a rock bottom price of \$59.95. Our DTD-1 will decode 5040, 4 digit codes with the security of wrong digit reset. It contains a crystal controlled, single chip DTMF decoder that works great in bad signal to noise environments and provides latched and momentary outputs. Why carry that heavy gear when its size is only 1.25 x 2.0 x .4 inches and it comes with our etched in stone, legendary, one year warranty.

Instead of sifting through the field...searching, use our super quick one day delivery and cash in on a rare find.



COMMUNICATIONS SPECIALISTS

426 W. Taft Ave., Orange, CA 92665-4296 Local (714) 998-3021 • FAX (714) 974-3420 Entire U.S.A. 1-800-854-0547



Power		7.2 Volt
Selection	12.5 Volts	Battery
High	5.1 watts	1.6 watts
Low 3	3.2 watts	1.5 watts
Low 2	1.3 watts	1.5 watts
Low 1	0.4 watts	0.4 watts

Table 1. Available power output from pushbutton selections.

No locked-out band segments; few birdies

Receiver type: Triple-conversion superhet

Modes: AM, FM, wideband FM

Receive limits: 25.000 MHz through 950.000 MHz

gle-band 2 meter or 440 handheld contains a built-in "wideband receiver." What they are saying is that the single-band 2 meter or the single-band 440 handheld has a built-in, wideband, multimode, 60-memory-channel scanner. (Table 2 lists what we found in the separate built-in scanner/receiver.)

The wideband scanner/receiver is not part

part of the main transceiver receiver section. Rather, it's absolutely separate, with its own right-hand LCD readout, antenna port, volume and squelch knob

Table 2. Scanner/receiver features.

10, 12.5, 20, 25, 30, 50, 100 kHz (UHF and 800 MHz-950 MHz)

Average NBFM sensitivity throughout band: 0.32 µV for 12dB SINAD

Tuning steps: 5, 10, 12.5, 15, 20, 25, 30, 50, 100 kHz (VHF band);

set in your favorite repeater and simplex frequencies in the 30 memory channels, plus the single call channel and two-frequency band edge channels.

Of course, what's a 2 meter transceiver without a clock? That same clock that can turn your unit on can also shut it off. In fact, the clock button is right next to the "enter" button, so you might be seeing the clock come up a lot more often than you want to until you get more precise at poking away at the closely-spaced rubber keypads.

Built-In Scanner

Early press releases indicate that this sin-

СН	VIDEO	AUDIO
2	55.25	59.75
3	61.25	65.75
4	67.25	71.75
5	77.25	81.75
6	83.25	87.75
7	175.25	179.75
8	181.25	185.75
9	187.25	191.75
10	193.25	197.75
11	199.25	203.75
12	205.25	209.75
13	211.25	215.75

Table 3. TV channels 2-13 audio frequency assignments tuned "WFM" mode on the ICOM IC-2SRA scanner.

squelch knob, and automatic turn-off when you are actually transmitting on the 2 meter band.

> This prevents feedback, desense, and potential damage if you're receiving on the same frequency as your transceiver is transmitting. We made that test, and as soon as we hit the PTT the receiver simply blanked out.

> And speaking of blanking out-when you begin to program the wideband receiver, as soon as you hit the enter button, the screen goes blank. Do not worry! Start punching in numbers, and the screen jumps to life. This is different from what occurs on the 2 meter side of the radio. On 2 meters there are always a couple of leading numbers to let you know where you are, but on the receive-only side of this transceiver the screen blanks out to allow you to punch in anything from 25 to 950 MHz.

> Use the AM mode for tuning in the aeronautical band, the 27 MHz band, or some aeronautical military frequencies in the 200-300 MHz band.

> Use the FM mode to listen to regular twoway radio communications. For listening to some pop music on the FM music band, use the WFM (wideband FM) mode. It's easy to select the mode—simply press a single mode key. Be sure to add a leading zero to any direct-dial frequency below 100 MHz. If you don't, you won't hear your popular FM music

station at 88.5, because your radio is at 885 MHz!

In the wideband FM mode, you can easily tune into all television audio channels. It comes out crystal clear (except for a birdie on 71.75 MHz, TV audio channel 4, which ICOM indicates they will try and cure), and has a lot more fidelity than trying to tune into a ball game on an old-fashioned AM portable radio. Spend a few minutes, and store your local TV audio channels in the memory for quick retrieval. You can always search out the audio by setting the squelch, and then electronically scanning up. Of course, you can do this at the same time as you are working on the 2 meter side of your transceiver. (See Table 3.)

Unfortunately, the receiver does not go all the way down to shortwave or AM broadcast band frequencies. The lowest you can tune is 25 MHz, and with that little tiny, skinny, rubber duck antenna, any signal below 40 MHz better be real strong.

There will be some ICOM products coming down the line, specifically for tuning in the shortwave bands, but this one won't go below 25 MHz.

To increase your scanner reception, solder up a miniature plug with micro-sized coaxial cable or a good shielded short piece of audio cable. Terminate that to a BNC jack, and this would allow you to plug into a regular outside antenna for improved reception. But a word of caution: The scanner antenna jack is little more than an audio plug receptacle, so don't even consider running a regular piece of RG58AU to it. It could cause the jack to fail.

Another word of caution: The engineers at ICOM recommended at least five feet separation between any external antenna hooked into the antenna jack from a regular transmitting VHF or UHF antenna. I tried this set-up, and didn't blow the receiver—but be careful. With any scanner on an outside antenna, permanent front-end damage might occur if your scanner antenna gets right next to a high-power transmitting antenna.

As for selectivity and intermod rejection, the triple conversion receiver did a good job of canceling out the stuff not on frequency.

I would have preferred a BNC or TNC type connector for the scanner antenna, and it would also have been nice to give you a little bit more "finger room" between the second antenna and the main tuning knob. Also, don't be surprised that the plug-in charger that comes with this unit features yet another design not found on those octopus charging plugs with multiple adapters. But good news-if you already own some ICOM products, the battery packs may be interchangeable, and this includes the drop-in charger, too.

If you are into both 2 meter and 440 MHz (separate units), and also want a built-in scanner, do consider this new offering from ICOM. The scanner capabilities were just as good as with a regular-sized pocket scanner, and the audio a whole lot better from the ICOM communications-style speaker. Best of all, it's one radio with both a built-in ham band and a scanner. 73

CETM	COMMODORE/AMIGA	AMICA:
	REPLACEMENT CHIPS, PARTS, UPGRADES	
	COMMODORE	
6502		2.95
6526A	******	9.95
PLA/9061	14	9.95
6567 VIC		
	5-226-227-229 ROMs	
	571 Upgrade	
	O CPU	
4164/064	RAM	19.95
Co4 Neyb	oard (new)	
Computer	power supply overload	17.05
NEW CEA	Panairable (C64 protection system	n)
	Repairable (C64 protection system	
Highers	Supplyamperage (1.8), runs cool (1 year v	THE RESERVE OF THE PARTY OF THE
	p version for C64 includes Com	
	stician	miodore
Olugilos	AMIGA	
8520A CI		12.95
	tart ROM	
8372A Fa	tter Agnus "Final Test" diagnostic	
	Il chip puller	
8373 Sup	er Denise (Enhanced Chip Set)	54.50
	iise , , , , , , , , , , , , , , , , , , ,	
8364 Pau	la	24.95
5719 Gar	y	12.95
1 x 4/80 S	y	24.95
A500 PC M	otherboard (populated)	214,00
MegaChip 2 Now avail	2000/2Meg, Agnus/Rockwell chip puller able for A500	308.95
	vatt Big Foot Universal Switching Pwr Sup	offen DOOF

CIRCLE 192 ON READER SERVICE CARD

Prices Subject to Change

Hours: 9-6 EST M-F Fax: 914-357-6243

THE GRAPEVINE GROUP, INC.

3 Chestnut Street, Suffern, NY 10901

ORDER LINE 1-800-292-7445

VISA

914-357-2424

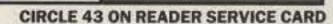
We Ship Worldwide

NO GROUND ANTENNA


True λ/2 radiator — NO loading coils Matching network allows operation WITHOUT A GROUND PLANE Very low angle of radiation Power Rating = 200 watts Feed Impedance = 50 Ohms Low VSWR - 1.5:1 or better Mounts on standard 3/8-24 mounts PERFECT for fiber-glass vehicles Factory tuned — just install and it's ready to use

HGT PRICE BAND MODEL NGA-144-2 2M 57" 39.95 1.25M NGA-222-2 37" 39.95 NGA-440-2 20" 39.95 70cm If your local dealer doesnt yet stock these products, you may order direct from:





New Expanded Low Level -**ELECTROMAGNETIC FIELD RADIATION MONITOR**



Measure potentially hazardous Extra Low Frequency (ELF) AC electromagnetic field radiation from any 40 -400 Hz AC source generating fields from 0.1 milligauss to 20 gauss.

Features include audible output, analog output for data logging and an optional AC adapter for extended use.



Rockdale Street Worcester, MA 01606 U.S.A. WALKER Telephone: (508) 852-3674 / 853-3232 Toll Free: 1-800-962-4638 FAX: (508) 856-9931 Code Name: "WALKER SCI"

CIRCLE 292 ON READER SERVICE CARD

You've bought our replacement batteries before... NOW YOU CAN BUY DIRECT FROM US, THE MANUFACTURER!



ICOM

CM2, BP2 CM5, BP5

7.2v @ 500 MAH 10.8v @ 500 MAH

SUPER

13.2v @ 1200 MAH 9.6v @ 1200 MAH (base charge only—1" longer) ICOM CHARGERS AVAILABLE

Happy Holidays Seasons Greetings 12% Off All Products For the month of December!!!



CUSTOM MADE BATTERY PACKS & INSERTS

Made to your specifications Introductory Offer!

KENWOOD INSERTS

PB-25 PB-21 PB-24 PB-26

ICOM INSERTS BP-3 BP-7 BP-5 **BP-8**







Discover now accepted NYS residents add 81/4 % sales tax. Add \$2.95 for postage and handling.



SOURCE FOR ALL YOUR COMMUNICATION

Prices and specifications subject to change without notice.

29-11 Parsons Boulevard, Flushing, N.Y. 11354

WORLD WIDE DISTRIBUTORSHIPS AVAILABLE. PLEASE INQUIRE.

In U.S. & Canada Call Toll Free (800) 221-0732 • IN NYS (718) 961-2103 • Telex: 51060 16795 • FAX: (718) 461-1978

MADE IN THE U.S.A. SEND FOR FREE CATALOG AND PRICE LIST

CIRCLE 191 ON READER SERVICE CARD

Not Just Another Island

Weekend DXpedition activates the Walrus Islands.

by Bob King NL7KH

The Walrus Islands are a group of five small islands in the Bering Sea, tucked in along the southwestern shoreline of mainland Alaska. These islands are uninhabited for most of the year, but in the summer their population swells with hundreds of thousands of seabirds—puffins, kittiwakes, auklets and murres.

Thousands of walrus also make the islands their summer home. Male walrus only, though. While the females take care of their young farther north, the men haul out on Round Island, feasting on clams and tanning their bodies on the gravel beaches. It's the ideal bachelor pad, if you happen to be a one-ton pinniped!

Human visitors are rare. Adventuresome wildlife enthusiasts who can afford the trip will venture to the islands to view the walrus and the spectacle of thousands of cliff-dwelling birds. Commercial fishermen are also familiar with the nearby waters, where they cast their nets for herring, salmon, halibut and sole. But before this June, the Walrus Islands have been unknown to the ranks of amateur radio.

An Island "Vacation"?

"Back in 1988, Chod Harris VP2ML wrote a column for 73 (see DX, July 1988, p. 87) about a group called Islands on the Air," said Scott Diseth KL7N. "In it he explained what IOTA was all about and what islands qualified for the program. He mentioned that Alaska has 24 potential credits, 14 of which have been on the air. Anyone for a DXpedition to Walrus Island this summer?" he asked, kind of tongue-in-cheek.

IOTA members, or "island chasers," as they're known, collect contacts from as many islands or island groups around the world as possible. Many islands, like Hawaii, New Zealand and the Bahamas, are relatively easy catches, but the prospect of a new group like the Walrus Islands was tempting. [Ed. Note: The IOTA group meets on 14.260 MHz at 1300 UTC Saturdays, 21.260 MHz at 1400 UTC Sundays and on 28.460 MHz just about anytime. Also a list of potential island credits "The IOTA Directory," is available to U.S. residents for \$4 ppd. from The DX Bulletin, Box 50, Fulton CA 95439.] Scott, a resident of Dillingham, Alaska, just 60 miles from the island group, decided it was time to take up the challenge. "None of us are IOTA




Photo A. The KL7N camp on remote Crooked Island, in the Walrus Island chain.

members, but it seemed obvious to me that the Walrus Islands were a rare one, something that people wanted, and it was right in our back yard," he said. "It was kind of a lark, but we were the only ones qualified to activate the islands." Joining KL7N in the expedition were Les Robinson KL7KN, Mike Megli AL7KA and Bob King NL7KH, all residents of Dillingham.

Getting There

Even though the islands are not far away, getting to them was an expedition in itself. Round Island, home to most of the walrus, is a state game sanctuary and access is restricted, so the expedition chose Crooked Island, the second largest island in the chain.

Crooked Island, however, is accessible only by boat or floatplane. Fortunately, the owner of Yute Air Alaska, a Dillingham-based air taxi,




Photo B. The KL7N site and antenna farm on Crooked Island.



VIDEO I.D. BOARD



- ·Custom Graphics with your Call Sign
- 4 Screens (2 Hi-res/2 color bar)
- •12 VDC Operation
- Instant Video ID
- ·Video Relay for switching in Live Camera Video
- ·Built-in Automatic Sequencer-Timer (steps through all four screens)

VDG-1 with pre-programmed calls:


Call or write for catalog of available graphics

ELKTRONICS

12536 T.R. 77 · Findlay, OH 45840 (419) 422-8206











CIRCLE 8 ON READER SERVICE CARD

TWO METER SPECIAL

8F CABLE \$ 9.00 SPEAKER \$ 7.00

BF HEAD, 2F SCAN 4F HEAD, 4F SCAN

\$ 5.00

\$12.00

GE EXEC II: 138-155 MHz, 40 WATT, DRAWER UNIT ONLY, \$45.00 EACH: WITH ACC, \$115.00 EACH.

GE EXEC II: 42-50 MHz, 50 WATT, DRAWER UNIT ONLY, \$65.00 EACH; WITH ACC, GROUP, \$110.00

GECENTURY II: 1.2. OR 6 FREQ., 25 WATT 150-174; \$90.00 EACH. MT500 HB 150-160, 4F TONE, 1 SET ELEMENTS, AS IS \$90.00

> CALL OR WRITE FOR CURRENT FLYER. ALL SALES "CASH" OR "CERTIFIED FUNDS" SHIPPED BY UPS.

C.W. WOLFE COMMUNICATIONS, INC.

113 Central Avenue Billings, Montana 59102

*FAX *FAX *FAX * (406) 252-9617

*TELEPHONE *TELEPHONE * (406) 252-9220

CIRCLE 20 ON READER SERVICE CARD

ONV SAFETY BELT CO.

P.O. Box 404 • Ramsey, NJ 07446

800-345-5634 Phone & FAX 201-327-2462

ONV Safety Belt With Seat Harness Great Holiday Gift



OSHA We Ship Worldwide Order Desk Open 7 Days/Week

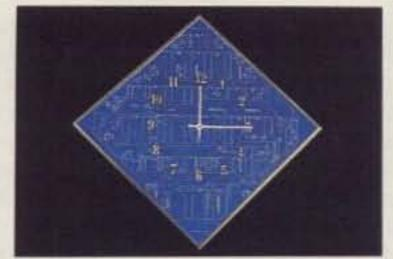
ONV Tool Pouch \$15.95

\$89.95

Add \$4.00 For Handling VISA M/C CHECK

ONV Belt W/O Seat Harness \$74.95

CIRCLE 102 ON READER SERVICE CARD



ACTUAL ETCHED PRINTED CIRCUIT BOARD CLOCK 17" x 17"

A unique gift for the office or home for engineers, technicians, hams or computer people.

Available colors:

Blue board/silver etch/silver frame/white silk screen hands & numbers

Green board/silver etch/silver frame/white silk screen hands & numbers.

BATTERY OPERATED

\$49.95 + \$5.00 S&H

To order send check or m/o to:

WINTER DESIGN


267 Court Rd., Winthrop, MA 02152 (617) 846-5745

PLEASE ALLOW 2-3 WEEKS FOR DELIVERY

A NEW GENERATION OF ROTATORS ARE OUT TO SET HIGH STAN

EMOTATOR! THEY SUPPLY OVER 60% OF THE JAPANESE MARKET WITH THESE INOVATIVE FEATURES:

- LARGE MACHINED STEEL GEARS
- ADJUSTABLE CENTERING MAST CLAMP
- *CAST AND MACHINED ALUMINUM CASES
- •PRESET AND COMPUTER CONTROL
- •FRICTION BRAKING
- CIRCULAR POSITION INDICATORS
- LONG TERM RELIABILITY
- ·SOLID STATE CONTROLLERS FOR SMOOTH START ISTOP LISTING 7 CONDUCTOR WIRE





747SRX





EMOTO ALSO HAS AN AZ-ELROTATOR WITH COMPUTER I/O PORTS, FOR THOSE WORKING SATELLITE OR EME MOON BOUNCE.



ELECTRONIC DISTRIBUTORS CO. 325 MILL STREET VIENNA, VA. 22180 Ph 703-938-8105 FAX 703-938-6911

Contact Your Favorite Dealer or EDCO for additional information

Model/ Specs	Emoto 105TSX	Emoto 747SRX	Emoto 1105MSX	Emoto 1200FXX	Emoto 1300MSAX	Emoto 1800FSX	Telex HamlV	Telex T2X
Rotate Torque F/#	37	50	57	143	215	287	67	83
Gd2 KgMt Ant Inertia	100	400	700	1000	1800	3000	N/A	N/A
Brk/Static Torque F/#	215	502	717	1290	1792	2150	417	750
Wind Load In Tower FB	11	22	27	27	33	36	15	20
Mast mount	5	9	12	12	15	16	7.5	10
Rotating speed 3600	55	35	65	40	77	80	60	60
Power 120V 60Hz	70VA	70VA	70VA	90VA	120VA	150VA	26V AC	26V AC
Mast Dia.	1.2-2.4 in	1.6-2.4 in	1.6-2.4 in	1.6-2.4 in	2.4-3.1 in	3.5-5.5 in	2 in	2 in
Vertical max load #	660	1100	880	1760	1760	2200	400	800
Rotor wt/#	7.5	9	11	11	13	39.5	14	18

is an active ham himself. Will Johnson WA0LKT and one of his pilots, Steve Huddleston KB5GAH, volunteered to help with the transportation. To expedite matters, Steve ferried planeloads of equipment to a beach halfway to the islands, and from there it was transferred to Will and his Cessna 206 on amphibious floats.

It took three trips on each leg. Some of the larger equipment, including a 35-foot crankup tower and the disassembled antennas, had to be strapped to the plane's floats.

Scott rode over on the first flight to select the site and set up camp. "On the first flight, we took the antennas, the tower, and enough gear for me to survive in case nobody else made it," he said. "You never know what's going to happen."

Fortunately, the weather cooperated with the DXpedition. The skies were sunny and the winds were calm as Will shuttled back and forth with equipment and Scott began to set up the tents and a small farm of antennas.

The radio tent held a Kenwood TS-440 and a Heath SB-200 amplifier. Since the linear drew almost all the current of the generator, the transceiver was run off batteries which were recharged at night. The signal was fed into a Hy-Gain TH-3-JR yagi atop a Tri-Ex 35-foot crank-up tower. A home-brew phased vertical was used as a backup. Having a backup became important as soon as Murphy made his first appearance on the island: Inevitably, the one box that got left back in the hangar 60 miles away contained all the group's tools.

"Yeah, things went pretty smooth, except for forgetting our tools and extension cords," Scott later joked. "But, using some ingenuity, we rigged up a phased vertical system with Mike's leatherman tool and Les's Swiss Army knife. That wasn't enough to put the yagi together, but it worked for the vertical. So score another one for the Swiss Army knife!"

On the Air

We were still struggling to assemble the antenna, and running out of options on our Swiss Army knife to do it with, when somebody asked, "What time is it?"

The sun was still high in the Alaskan evening sky, but it was already ten minutes past nine. Ten minutes late for our first sked.

Hurriedly, we hooked the rig up to the half-erected vertical just to see if anybody was waiting. Scott whirled the dial on his TS-440 to 14.260 and, sure enough, there was already a pile-up trying to contact KL7N, portable Walrus Island.

With the phased vertical directed north and the rig running barefoot due to the lack of extension cords, KL7N activated the Walrus Island group, designated by IOTA as NA-121, at 0528Z on June 2, 1990.

The first contact came off the side of the antenna, from "Doc" Khalsa KD7SO, in Eugene, Oregon. Doc is IOTA's point man on the West Coast and had helped Scott arrange publicity about the expedition. He had been among those calling for KL7N. In fact,



Photo C. Members of the Walrus Island group (l. to r.): Scott Diseth KL7N, Les Robinson KL7KN, Bob King NL7KH and Mike Megli AL7KA.




Photo D. Scott KL7N logs contacts while Les KL7KN works the pile-ups.

when the group missed its 9 p.m. sked, he had begun to get worried.

"When we were late, Doc called my wife Vickie to find out what had happened to us," Scott recalled. "He was on the phone at 0515 and Vickie assured him that we were out there."

After logging his first 59 report, Scott worked a few more stateside contacts and, as luck would have it, Will's Cessna unexpectedly buzzed the camp to announce the belated arrival of the toolbox. The plane gingerly taxied up to the rocky shoreline. The yagi was quickly assembled and NA-121 was in business.

Over the next day and a half, KL7N logged 464 contacts in 42 countries and most of the United States. Most of the calls came on the

IOTA frequency of 14.260, but a few contacts were also made on the 15 and 40 meter bands.

Europeans are the most eager island chasers by far. Contacts were quickly made in England, France, Germany and Italy, throughout Scandinavia, and in Spain and Portugal. Signals flowed freely over the now-crumbled Iron Curtain from East Germany, Poland and Czechoslovakia. Latvian and Estonian hams lined up with Russians to swap reports with KL7N, but it was a most orderly pile-up.

Johnnie Varetto I1HYW provided net control on the continent and ran a tight show, which was appreciated back on the island. "It was kind of a free-for-all with the Americans," Scott said. "It seems like IOTA is a lot more popular with the Europeans. They're a lot more organized."

While members of the KL7N group took turns making contacts, others hiked around the island, beachcombed, and even tasted herring roe on kelp—a Japanese delicacy which is collected by commercial fishermen on nearby beaches. On Saturday, Will shuttled some of the expedition's families over for a visit. Scott's son Alex celebrated his sixth birthday playing along the shoreline of Crooked Island while his father worked DX, including a call from his father-in-law, Walt Wilson K8AEM, in Marshall, Michigan.

"We cleared the frequency for that," said Scott. "That was the biggest thing that ever happened to Walt."

Actually, Walt has been an invaluable friend of amateur radio in Dillingham. Over the years he has helped get gear for just about every ham in the isolated fishing community. Having a stateside connection is a necessity for hams in remote places like Dillingham, where the nearest Radio Shack is 350 miles away.

Walt also kept tabs on the expedition throughout the weekend. Since almost all the hams in Dillingham were on the island, Scott's wife Vickie had to call her father in Michigan to make sure the group had arrived safely. Mike was able to finally reach home through the Dillingham repeater, but it took an evening climb up a thousand-foot peak, and a %-wave whip on his handie-talkie, to raise the carrier.

Next Time . . .

Back home now, Scott has been busy verifying the QSL cards he has received not only from hams but from the many SWLers who monitored the expedition.

Despite the complicated logistics and occasional mis-cues, Scott credited the relative ease of the undertaking to past Field Day work. "Without the Field Day experience, we wouldn't have been able to put it together," he said.

"But, I think everybody is Field Day'ed out. I doubt if the Dillingham Club will be on the air this year. Even a weekend DX pedition is kind of a Field Day to the extreme."

But would he reactivate the island again? "Yeah, I think I would in a couple of years," said Scott. "I don't think we worked everybody. There are 2,000 members of IOTA, so it sounds like we only worked a quarter of them. There must be others out there that still need Walrus Island.

And I won't forget my tools," Scott added with a laugh. "Actually, I would have spread my tools out. I wouldn't have had them all in one box."

Scott also said that next time he would try to give IOTA members more advance notice. The KL7N group went out with just two weeks notice. But longer lead time is not always possible in the Bering Sea.

"The problem with those islands is the weather. You can't stick your necks out two months in advance and say you're going to go, because you can't even be sure you're going to make it. 73

HAM HELP

Your Bulletin Board

We are happy to provide Ham Help listings free on a space available basis. To make our job easier and to ensure that your listing is correct, please type or print your request clearly, double spaced, on a full (8½" x 11") sheet of paper. You may also upload a listing as E-mail to Sysop to the 73 BBS/73 MAG Message Area #1. (2400 baud, 8 data bits, no parity, 1 stop bit. (603) 525–4438). Use upper- and lower-case letters where appropriate. Also, print numbers carefully—a 1, for example, can be misread as the letters 1 or i, or even the number 7. Specifically mention that your message is for the Ham Help Column. Please remember to acknowledge responses to your requests. Thank you for your cooperation.

Wanted: A copy of the manual for Dentron 160-10L with 8lla tube, or info on converting 160-10L/572B to 811A. I will pay copy cost and shipping. Ship to NP4XB/4 or call (407) 273-3335 from 9 to 5 EST.

I have a Side Band Engineers (SBE)-33. I would like a copy of the schematic and the operating manual. I will be happy to pay postage and copying costs. Thank you. *Joel Kaplan WA7ERH*, 1425 E. Ocotillo Rd. #2, Phoenix AZ 85016. (602) 277–2832.

Wanted by handi-ham: Older HF SSB rig or 2 meter FM equipment dead or alive, inexpensive to repair. Please write to N3IMJ, 257 Sebring Ave., Pittsburgh PA 15216.

Wanted: Operating manuals and schematics for Hallicrafter SX-42 (Skyrider Panoramic) 6-band general coverage receiver and Johnson Viking Messenger I (5 channel "white face") 11-meter transceiver. Originals or copies are fine. I will gladly pay duplicating costs and postage. Kelly Andrews, 8608 Timberwind Dr., Raleigh NC 27615. Day phone (919) 870-0315; evening phone (919) 870-6923.

Needed: Service and/or operating manual for Hallicrafter's SX-99. I will pay for original or copy. Luther Hollums N4KTC, 15103 Mahogany Dr., Boynton Beach FL 33436.

H-T POWER FOR LIFE!



The Quantum Ham Battery™ may be the last rechargeable battery you'll purchase. Its 12 volt 2.1 amp hour capacity packs up to six times the power of H-T nicad packs.

A simple coiled cord connects
Quantum's power to your H-T. If
you buy another H-T just get
another cord — without the
additional cost of new batteries
and chargers. The Ham Battery
will power all sorts of 12 volt gear

— past, present and future.
You'll always know
how much power
remains. The battery's

status is continuously monitored by a unique L.E.D. display. Its sealed lead cells maintain charge for months and recharge reliably to 100% capacity without the "memory" effect of nicads.

You'll have the power you need when you need it—for emergencies, events, field day, camping, boating, camcorders, cellular phones... even two at once with dual outputs.

Discover what so many other

hams have already discovered: the ultimate solution for long lasting H-T power.

THE QUANTUM HAM BATTERY

Call 1-800-989-0505 for ordering (9 to 5 EST)
Call or write for information or a brochure (516) 222-0611

MADE IN USA · DEALERS INVITED



Quantum Instruments Inc., 1075 Stewart Ave., Garden City, NY 11530

73 INTERNATIONAL

Arnie Johnson N1BAC 103 Old Homestead Hwy. N. Swanzey NH 03431

Notes from FN42

I have received a request for information about Romania, but I have none. Do any of you have news you could send me?

This month's column includes excerpts from five letters from the USSR, which certainly shows the opening of communications to the rest of the world from there.

Dave Horsfall submits his first offering from the land "Down Under." Much food for thought.

I would like to add my wishes to all for the religious season that is upon us, with peace and prosperity for all. Happy Holidays!

And last but almost foremost, I wish to thank Rod Hallen for his faithful reporting from Kenya during the past years. His news is always timely and informative. Best wishes in his move, and I certainly hope that he is able to acquire a license to operate in Pakistan. I am printing a letter from him in the column. Rod, I will certainly be glad to continue you as the new Hambassador to Pakistan. Think it over.—Arnie

N1BAC Roundup

USSR From Vlad Zaytsev UA4FDS: In April 1991 Paul UA4FEG and I began planning our second DXpedition within a year. We had operated from UH8W, UH8Y, and Ul8U in early 1991 as UA4FEG/.... and UA4FDS/.... We gave serious thought to our next spot. We contacted UZ4FWD, who had been to Asia in 1989, in hopes of obtaining information on making arrangements to get to Uzbek and Turkoman. They gave us a description and a few words about that particular operation. We then prepared our equipment, which included: a new model radio, two amplifiers with modern tubes, a folding 10 meter tower, a 3-band home-brew yagi, cables, guy wires, autotransformer, etc., with a total weight of about 300 kg.

We hope to get to Asia in October for two weeks, operating CW and SSB from those oblasts on all bands except WARC. We hope that conditions will be good and we will get through to all the world.

Please QSL to UA4FDS—Vlad Zaytsev, P.O. Box 555, Penza 440061 USSR (CCCP), or UA4FEG—Paul Bogachev, P.O. Box 222, Penza 440011 USSR (CCCP). We are also good in the 1991 Call Book. Please QSL with a self-addressed-envelope (SAE) and IRCs or US\$.

From Yuri Funkner UL7LS: QSL information for RF6Q/UL7LS is Yuri V. Funkner, P.O. Box 1 Frunze 459411, Ordzhonikidzevskiy rayon, Kustanayskaya oblast, Kazakh SSR USSR.

From Andrey V. Pervacov UA9XC: If

you worked any stations from UA9X (UZ9X), Komi, SSR, U-obl:090 from 19 to 24 August 1991; or 4K3, Vaygach Isl., U-obl:114 from 20 August to 2 September 1991, or from Amderma, QSL direct or via P.O. Box 1247, 167001 Syktyvkar, USSR with an SASE. [Andrey is the president of the Friends Radio Society.]

From Alex Ulyanich RB5IJ: A new, comprehensive, English-language publication, Soviet Ham Press Digest, became available during the summer of 1991. The Digest, or SHPD, covers all aspects of the exciting world of Soviet amateur radio, and is aimed at amateurs around the world. Topics include ham life in the USSR, DXpeditions, clubs, awards, QSL information, contesting, equipment, and more.

SHPD, edited by Alex Ulyanich, is published by the Prometheus Amateur Association (PAA) of the Ukraine. Letters, articles, pictures, etc. should be submitted directly to the editor.

Subscriptions are available for US\$12 and your callsign, name, and address, from PAA, c/o George Yankopolus NA3O, 13 Glen Meadow Drive, Glen Mills PA 19342. Up-to-the-minute member and DXpedition lists are available for IRCs/SASE from PAA, Box 195, 340000 USSR, or to NA3O. It is suggested that applications for membership (one-year US\$10 and life US\$50), award programs, and fees go to NA3O. [We received a copy of the first edition, No. 1, August 1991, from Alex. It is 4 pages, 7 1/2 x 11 inches, translated from Russian to English, and appears to be very well done. The PAA also has an award program. I will upload the info to the 73 BBS under "Prometheus Award Program."-Arnie]

From Sushkov Valery UA3GPA: Sushkov says that he has all addresses of the radioamateurs in the USSR and information about special callsigns, memorial calls, DXpeditions, and other information. If you are having trouble sending or obtaining QSLs, you may want to use his "Express QSL Service". Please SASE for more information to: Sushkov Valery, P.O. Box 3, Lipetsk, USSR, 398000.

AUSTRALIA

David Horsfall VK2KFU
P.O. Box 257
Wahroonga NSW 2076QL
Australia
PACKET:
VK2KFU@VK2RWI.NSW.AUS.OC
INTERNET: dave@ips.OZ.AU

Hello from "down-under," or, as they say, "G'day." I'll be bringing you news of happenings in Australia, and I hope I can do as good a job as the late Ken Gott. By the way, it's nice to see that the USA has finally created a code-free licence—Australia has had one for

almost forty years. Naturally the same gloom-and-doom predictions were made, and again when the Novice licence was introduced in the seventies, and again when Novices gained 2m FM privileges recently.... Amateurs certainly seem to be a gloomy lot!

Speaking of code-free licences, the debate is raging once again on the removal of the CW requirement for access to HF bands. The idea is to replace it with extra theory (packet radio perhaps?). Funny how it's mostly the code-free licence (6m and above) that seems to agitating for this! The packet radio system was full of messages on this subject. A lot of people appear to be unaware of the international radio regulations in this respect, although it won't be long before Morse code ceases to be used by the Maritime Service. Whither CW then?

Another battle being fought is the perennial packet protocol wars, this time ROSE vs. NET/ROM. Although NET/ROM is not permitted at the data link layer (due to what some would regard as restrictive Government regulations), it is allowable at level three, and appears poised to defeat ROSE. Given a country the size of Australia where nodes come and go (especially when they get stolen!), the dynamic routing capabilities of NET/ROM makes a lot of sense. As is becoming usual in amateur radio, there is a lot of in-fighting going on, and by the time this appears in print there may be some developments. Indeed, there are rumours that NET/ROM at level two will eventually be allowed, and some hardy souls are already using it . . . The general feeling is that the government should not ordain how packets travel from point A to point B.

The Wireless Institute of Australia (WIA) has now become the sole supplier of examination papers to accredited examiners around the country. Previously, these examiners composed their own papers and submitted them for approval to the Department of Transportation and Communications (DoTC). This system was beset with various difficulties, with many unsuitable examination papers being rejected, and eventually the DoTC invited the WIA to become the sole supplier. Naturally, this upset a number of people, with all sorts of ludicrous claims being made, such as that the WIA was trying to make money from the system! Hands up, those VEs who are making money from examinations This will take effect from next year, and is being phased in from October. It remains to be seen whether it works or not, but the "debate," if that is not too strong a word, is raging.

Cheers for now.

BRAZIL

Carlos Vianna Carneiro PY1CC Alfonso Pena, 49/701 20270 - Rio de Janeiro Brasil

Brazilian QSL Bureau Update! According to the Brazilian Radioamateur League's statutes, delivering QSLs for all associates is one of the league's responsibilities.

In Brazil, a country with continental dimensions, our League has as many branches as states, and now and then, as every other year a new Directory is elected, no one can help eventual misunderstandings and collapsing here and there, hitting points that ought never be touched.

Something like that has hit exactly such an important point: the delivery of QSLs to the DX Bureau suffered during the last year, and we had to put an end to this disaster!

Unfortunately, the words about this were spread everywhere, radioamateurs from Brazil and DX were having troubles with the movement of their QSLs.

Something had to be done. The present President and Vice President of Radioamateurs League in Brazil had a very serious meeting with the EBCT (Brazilian Post Office Enterprise) main authorities.

An agreement was settled granting LABRE special post taxes, 40% lower than usual, a guarantee to the perfect development of these invoices by the Brazilian Radioamateurs League, the real importance of radioamateur being recognized. And in very special deference to all radioamateurs, the EBCT is delivering, by its own, more than one ton of QSL cards still in Brazilia at that time, as a show of what all radioamateurs represent to worldwide communications.

The troubles are over. We congratulate both the EBCT Brazilian Post Office Enterprise and LABRE, Brazilian Radioamateurs League, for this agreement towards the development of friendship, culture, understanding, communication, and goodwill among people of the world.

And to our DX friends, this agreement is surely news, as many of you still need Brazilian QSLs for awards and files just as we too need the DX QSLs for our awards and files.

Ham Radio in a Marathon! It seems for the first time in the world, as far as we know, a radio amateur joined a Marathon, running more than 42 kilometers, handling and operating a VHF radio, tied to an HF radio through a repeater.

This past June, Sunday the 23rd, Paulo Roberto Domingos Sobrinho PY1ZT, operating with a special callsign of ZY1ZT, left the starting point at Leme Beach in Rio to run the International RIO Marathon, aiming at this "for the first time in the world" title!

Paulo used an Icom IC-2SAT linked to the LABRE's office through a VHF repeater on 147.300 MHz on a mountain near Niteroi City. PY1SCR operated the LABRE Kenwood TS-430S, handling calls to Paulo and trying to keep the battery usage down on the HT.

Even though many problems surfaced during the run (dead batteries and frayed mike cord, fixed with Paulo's teeth while still running), Paulo made 42 contacts on 2m, 40m, 20m, 15m, and 10m.

This year close to 3,000 athletes


If you always thought a microprocessor-controlled repeater had to be expensive, LOOK AGAIN! You could easily spend this much just for a controller.

REP-200 REPEATER

A premium repeater with autopatch and many versatile dtmf control features at less than many charge for a bare-bones repeater!

We don't skimp on rf modules, either! Check the features on R144 Receiver, for instance: GaAs FET front-end, helical resonators, sharp crystal filters, hysteresis squelch.

Kit \$1095; w/t only \$1295!



- Available for the 2M, 220MHz, 440MHz, 902MHz bands. FCC type accepted (vhf and uhf commercial bands).
- Rugged exciter and PA, designed for continuous duty.
- Power output 15-18W (25W option) on 2M or hi-band; 15W on 220MHz; 10W on uhf or 902MHz.
- Accessory add-on PA's available with power levels up to 100W.
- Six courtesy beep types, including two pleasant, sequential, multi-tone bursts. AUTOPATCH: either open or closed access, toll-call restrict, auto-disconnect.
- Reverse Autopatch, two types: auto-answer or ring tone on the air.
- DTMF CONTROL: over 45 functions can be controlled by touch-tone. Separate 4-digit control code for each function, plus extra 4-digit owner password.
- Owner can inhibit autopatch or repeater, enable either open- or closed-access for repeater or autopatch, and enable toll calls, reverse patch, kerchunk filter, site alarm, aux rcvr, and other options, including two auxiliary external circuits.
- The cwid message, dtmf command codes, and owner-specified default parameters for cor and cwid timers and tones are burned into the eprom at the factory.
- · Cw speed and tone, courtesy beep and tail timers, and courtesy beep type can all be changed at any time by owner-password-protected dtmf commands.
- Many built-in diagnostic & testing functions using microprocessor.
- Color coded led's indicate status of all major functions.
- Welded partitions for exciter, pa, receiver, and controller. PEM nuts hold
- 3-1/2 inch aluminum rack panel, finished in eggshell white and black.
- Auxiliary receiver input for independent control or cross linking repeaters.

REP-200V Economy Repeater Kit. As above, except uses COR-4 Controller without DTMF control or autopatch. Kit only \$795.

HIGH PERFORMANCE XMTRS & RCVRS FOR REPEATERS, AF & DIGITAL LINKS, TELEMETRY, ETC.

FM EXCITERS: kits \$99, w/t \$169, 2W continuous duty. TCXO & xtal oven options available. FCC type accepted for com'l uhf & hi bands.

- TA51 for 2M, 150-174, 220MHz.
- TA451 for uhf.
- TA901 for 902-928MHz. (0.5W out; w/t only).
- VHF & UHF AMPLIFIERS. For fm, ssb, atv. Output from 10W to 100W. Several models, kits starting at \$79.

FM RECEIVERS: kits \$139, w/t \$189. R144/R220 FM RECEIVERS for 2M, 150-174, or 220MHz. GaAs FET front end, 0.15uV sensitivity! Both crystal & ceramic if filters plus helical resonator front end for exceptional

selectivity: >100dB at ±12kHz (best available anywhere!) Flutter-proof hysteresis squelch; afc tracks drift. R451 UHF FM RCVR, similar to

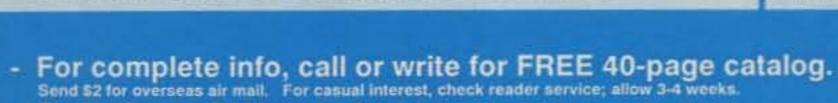
above R901 902-928MHz FM RCVR.

Triple-conversion, GaAs FET front end. R76 ECONOMY FM RCVR for 6M, 2M, 220MHz, w/o helical res. or

afc. Kits \$129. R137 WEATHER SATELLITE RCVR for 137 MHz. Kit \$129, w/t \$189.

- Order by mail, fax, or phone (9-12, 1-5 eastern time)

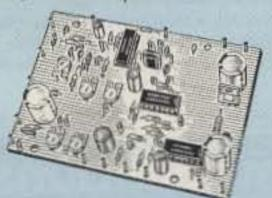
- Min. \$3 S&H charge for first pound plus add'l weight & ins.








TD-3 SUBAUDIBLE TONE DECODER/ENCODER kit. Adjustable for any tone. Designed especially for repeaters, with remote control activate/deactivate provisions\$24




COR-3 REPEATER CONTROLLER kit. Features adjustable tail & time-out timers, solid-state relay, courtesy beep, and local speaker amplifier

CWID kit. Diode programmed any time in the field, adjustable tone, speed, and timer, to go with COR-3\$59




COR-4 kit. Complete COR and CWID all on one board for easy construction. CMOS logic for low power consumption. Many new features. EPROM programmed; specify call



TD-2 TOUCH-TONE DECODER/CON-TROLLER kit. Full 16 digits, with toll-call restrictor, programmable. Can turn 5 functions on/off. Great for selective calling, too!\$79

AP-3 AUTOPATCH kit. Use with above for repeater autopatch. Reverse patch & phone line remote control are std . \$79 AP-2 SIMPLEX AUTOPATCH Timing Board kit. Use with above for simplex operation using a transceiver\$39



MO-202 FSK DATA MODULATOR kit. Run up to 1200 baud digital signals through any fm transmitter with full handshakes. Radio link computers, telemetry gear, etc.\$39

DE-202 FSK DEMODULATOR kit. For receive end of link.\$39

9600 BAUD DIGITAL RF LINKS. Lowcost packet networking system, consisting of new MO-96 Modem and special versions of our 220 or 450 mHz FM Transmitters and Receivers. Interface directly with most TNC's. Fast, diode-switched PA's output 15 or 50W.

GaAs FET PREAMPS

at a fraction of the cost of comparable units!

LNG-(*) ONLY \$59

FEATURES:

 Very low noise: 0.7dB vhf, 0.8dB uhf - High gain: 13-20dB, depends on freq

· Wide dynamic range - resist overload

 Stable: low-feedback dual-gate FET *Specify tuning range: 26-30, 46-56, 137-150, 150-172, 210-230, 400-470, or 800-960 MHz.



ONLY \$24/kit, \$39 wired/tested

· GaAs FET Preamp similar to LNG, except designed for low cost & small size. Only 5/8"W x 1-5/8"L x 3/4"H. Easily mounts in many radios. *Specify tuning range: 25-35, 35-55, 55-90, 90-120, 120-150, 150-200, 200-270, or 400-500

ONLY \$79/kit, \$99 wired/tested

 GaAs FET Preamp with features similar to LNG series, except automatically switches out of line during transmit. Use with base or mobile transceivers up to 25W. Tower mounting brackets incl. *Specify tuning range: 120-175, 200-240, or 400-500 MHz.

HELICAL RESONATOR PREAMPS

Preamps with 3 or 4 section helical resonators reduce intermod & crossband Interference in critical applications. MODEL HRG-(*), \$49 vhf, \$94 uhf. *Specify tuning range: 142-150, 150-162, 162-174, 213-233, 420-450, 450-470.



RECEIVING CONVERTERS

Low noise converters to receive vhf and uhf bands on a 10M receiver. Choice of kit with case & BNC jacks, kit with pcb only, or w/t unit in a case.

Request catalog for complete listings. VHF input ranges avail: 136-138, 144-146, 145-147, 146-148; kit less case \$39, kit w/case \$59, w/t in case \$89.

UHF input ranges avail: 432-434, 435-437, 435.5-437.5; kit less case \$49, kit w/case \$69, w/t in case \$99.

TRANSMITTING CONVERTERS

XV2 for vhf and XV4 for uhf. Models to convert 10M ssb, cw, fm, etc. to 2M, 432, 435, and for atv. 1W output. Kit only \$79. PA's up to 45W available. Request catalog for complete listings.

OUR 29TH YEAR!

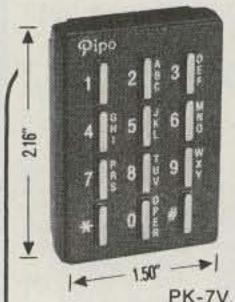
hamlronics, inc.

65 MOUL RD. - HILTON NY 14468-9535 Phone: 716-392-9430 -- FAX: 716-392-9420

- Use VISA, Mastercard, check, or UPS C.O.D. (\$3 fee). Hamtronics is a registered trademark. Copyright 1989, Hamtronics, Inc. All rights reserved.

CIRCLE 57 ON READER SERVICE CARD

SIGNALLING > DTMF > · ANI . MEMORY DIAL STORE & SEND



Mail

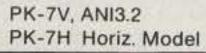
To:

Order


STEEL KEYS SEALED GOLD CONTACTS

An ultra-high quality DTMF Encoder for absolute reliability and function.

- Software-Driven and Keyboard Programmable
- 25 Memories High Capacity, 30 Digits per Location
- Non-Volatile Memory
 Auto Test & PTT Disable
- 5-10-20 DPS, Pure Signalling-No "Pops"
- Speed Adj Pause Adj Digit Expand Wait/Send
- Wide Operating Range: -22 +160°f / 6-26 VDC
- Tech Level Programming
 Self-Contained Side Tone



* Call or write for ANI3.2 Info



PK-1K, ANI3.2 W/Relay

P.O. Box 2020 ipo Communications Pollock Pines, California 95726 (916) 644-5444 Emphasis is on Quality & Reliability FAX: 644-PIPO

CIRCLE 66 ON READER SERVICE CARD

High Performance Software by WA7RAI

WHY SPEND BIG BUCKS ON AN ELECTRONIC KEYER?

Turn your PC/XT/AT computer into a powerful autokeyer

- •Iambic compatible •Standard or Farnsworth •5 to 40 wpm •9 programmable TX buffers • Programmable macro keys •Auto Sn.
- funct. •4 prog. time zone clocks •DXCC w/ beamhead •10 min. ID timer •200 year calendar •LPT1/2 req'd • More!
- •DB-25 interface (paddle key in & TTL Tx key out) included

AUTOKEY PLUS......\$30.00

For a few more \$\$\$, add a super Autolog with *Scrolling log display w/ spreadsheet-type entry *Print single/batch QSL reports and mailing labels Auto Prefix/Call/Country/ State/ Special Search -Sont/Search/Modify all records *QSL tracking *Auto Country Entry *Print log recds (all or sort) *Very user-friendly *Autokey and autolog are fully integrated into one *Dual clock/cal.

AUTOLOG PLUS II......\$45.00

AUTOLOG PLUS (All features less keyer function)......\$25.00 To order the above programs w/ Kenwood™ TRx Control (CAT) add \$10.00 to price and indicate "X" after prog. name

For PC/XT/AT and Compatible. 5.25" & 3.5" floppies. Add \$3.00 if outside U.S. and Canada. Az. orders add 5.5% state tax.

CALL SIGN REQUIRED W/ ORDER. Requires computer ready transceiver

RAI ENTERPRISES, 4508 N.48th Dr. Phoenix, AZ 85031 USA

CIRCLE 279 ON READER SERVICE CARD

****PRESENTING *** *** STARRING *** JERROLD, HAMLIN, OAK AND OTHER FAMOUS MANUFACTURERS FINEST WARRANTY PROGRAM AVAILABLE

- LOWEST RETAIL / WHOLESALE PRICES IN U.S. ORDERS SHIPPED FROM STOCK WITHIN 24 HRS.
- ALL MAJOR CREDIT CARDS ACCEPTED

FOR FREE CATALOG ONLY 1-800-345-8927 FOR ALL INFORMATION 1-818-709-9937

PACIFIC CABLE CO., INC. 73251/2 RESEDA BLVD., DEPT. 1858 RESEDA, CA 91335

CIRCLE 178 ON READER SERVICE CARD

LOGIC New sion!

The best got better!

Many hams have selected LOGic for its many

all:<u>DRD00000000</u> Heading:389/129s Return: 38/218s Mi:18388 Km:16588

Location: Time dif: 13.8 HORTHERN TERRITORY DXCC UK Continent:DC

req MEMINE datE

unique features, such as ease of data entry and recall, superb reporting and QSL management, awards tracking, DXing aids, and freeform notes for nets and ragchewing. Thanks to input from our growing customer base and a year's programming effort, we announce version 2.1. New features include on line progress displays for nearly any award, any band/mode! Table of 3800+ prefixes automatically logs oblasts, provinces, etc. Even more flexible and streamlined screen, user-defined fields, and freeform notes. And much more. LOGic Jr. is still only \$39.00. LOGic II, which features contesting, interface to most rigs, custom report writer, a QSL manager database facility, and more, is only \$79. For IBM, Amiga, and ST. Coming for Mac. Ask for free 10-page info pak.

Personal Database Applications

2616 Meadow Ridge Dr., dept 7 Duluth, GA 30136-6037

Hours: 8 AM - 6 PM M - Th 8 AM - Noon Fri

☎ 404-242-0887 Fax 404-449-6687

CIRCLE 225 ON READER SERVICE CARD

Sell your product in 73. Call Dan Harper or Louise O'Sullivan. 800-225-5083

ANTENNAS FOR THE PROFESSIONAL AMATEUR

DUAL-BAND

(Shown)

Base/Repeater Antenna GAIN: 146MHz 8.5dB 5/8 Wave x 5

446MHz 11.9dB 5/8 Wave x 12 IMPEDANCE: 50 Ohm

SWR: Less than 1.5:1 144-148 MHz

440-450 MHz

MAX POWER: 200 watts LENGTH: 17/8

WEIGHT: 5lbs. 12 oz. MOUNTING MAST DIA.: 14-2%" CONNECTOR: UHF (50-239)

CONSTRUCTION: Heavy Duty Fiberglass **SCREW-TOGETHER ABS JOINTS**

Base/Repeater Antonna GAIN: 146MH/ 8.2dB 446MH; 1).5dB POWER: 200 worts. LENGTH: 15111 CONNECTOR: N

Base/Repenter Antenna GAIN: 196MHz 4 588 446MHz 7 2dB POWER: 200 warrs LENGTH: S'II"

CONNECTOR: UHF 1900

Mobile Antennu w/Fold-over feature GAIN: 146MHz 4.5dB 446MHz 7.0dB POWER: 150 worts LENGTH: 5" CONNECTOR: UKF type

Mobile Antenna w/Fold-over feature GAIN: 146MHz 3.8dB 446MHz 6.2dB POWER: 150 watts FM LENGTH: 3'4" CONNECTOR: UHF type

Duplexer w/Coax POWER: 146MHz 800 warts 446MHz 500 watts CONNECTOR OUTPUT: N-type 146MHz INPUT: UHF

446MHz INPUT: N-type



■ CF-41601 CF-4160K

Duplexer w/o Coax POWER: Same as CF-416 CONNECTOR OUTPUT: UHF 146MHz INPUT: UHF I MODEL 446 INPUT: N-type K MODEL 446 INPUT: URF



Call For Your Nearest Dealer Or Catalog 1 [800] 962-2611



NCG Companies

1275 North Grove Street Anoheim, CA 92806 (714) 630-4541/FAX (714) 630-7024

CIRCLE 54 ON READER SERVICE CARD



Photo A. Paulo PY1ZT crosses the finish line, having made 42 QSOs en route on his IC-2SAT.




Photo B. Members of the Radio Society of Kenya who have worked the Russian satellites listed on the banner in the background.

were running the marathon, and we hope that next year even more will join us for this marvelous event, and who knows, maybe Paulo will break his own record for QSOs made during the 1991 RIO Marathon! After all, running 42.195 km while holding and operating radio equipment to the world deserves respect and admiration from all. Does the editor of the Guiness Book of Records know about PY1ZT and his success? Maybe we need to find out.

By the way, Paulo PY1ZT was ZYØSA at St. Peter/St. Paul DXpedition to the Rocks February/March 1989, together with Ron ZYOSB (PY1BVY).

ISRAEL

Ron Gang 4X1MK Kibbutz Urim D.N. Hanagev 85530 Israel PACKET: 4X1MK@4X4SV.ISR.EU

The Callsign Game. Congratulations to Yosef Lior (ex-4Z9BFB), now 4Z5AA, of Timrat in the Galilee, who holds the distinction of opening up the new block of 4Z5 callsigns.

For some time we were wondering what new prefix would follow in the wake of the completion of the 4X6 series. From 1948 to 1966 the series from 4X4AA through ZZ was issued. Then up til 1988, the 4Z4 block was filled. More than a year ago, the last of the 4X6s, 4X6ZZ, was assigned. Then we started waiting.

Callsign assignment policy was once simplicity in itself. All two-letter suffixes were assigned in alphabetical order, with the Novices having an "N" tacked on which would be deleted upon passing the test for Grade B or Grade A. No old calls were re-issued, and you could tell who was licensed when, according to their call.

In 1987 policy changed, as the Ministry of Communications decided to give Grade A's (Advanced-Extra, approximately) the distinct 4X1 (and later 4Z1) prefix. Their old call could be re-issued to a family member passing the Grade B test. It is said that a few Grade A old-timers, fond of their old 4X4 or 4Z4 calls, refused to be pressured to take on the new "prize" prefix. It still remains to be seen what came out of these few hassles.

Following along with class-distinct callsigns, all Novices became 4Z9s with a three-letter suffix. Upon upgrading, they would be granted an entirely

new call.

In the last year, previously unheard from 4X4 calls began appearing on the bands, whose youthful voices revealed that the Ministry had decided to do away with the "holes" in the callbook and issue the unheld calls to new licensees. Your faithful servant resigned himself to the apparent reality of no new prefix for much time to come, as among the 4X4s, 6's, and 4Z4's, a total of 2,028 callsigns are possible, and we don't yet have nearly that many currently licensed hams, not to mention the Grade A's and C's of other prefix distinction!

Unexpectedly, it came to our attention recently that 4Z5AA of the Galilee has inaugurated the longawaited new series. Prefix hunters the world over-reioice!

A New Israel Contest. The next Israel-International Contest is projected to take place on April 18, 1992. The

rules will be published in our future issues [if short enough]. It will be a very interesting contest, with attractive prizes, and will be part of the special 100 hour Pesach activity of the IARC.

Refusing "Hitchhikers" Applying for IARC Membership Dani 4X4YM, chairman of the outgoing Israel Amateur Radio Club Membership Commit-

tee, said that there had been 150 new applications for membership in the IARC in the past year, yet only a third of them had been accepted. This curious state of affairs was explained, and later elaborated upon by Mr. Bar Sela of the Ministry of Communications. It turns out that in order to legally purchase a VHF/UHF scanner receiver, the Ministry of Communications requires that the applicant have either journalist's credentials or be a member of the IARC. Thus many people interested in no more than listening to police calls and cellular telephone conversations have been knocking at our door. The policy of the membership committee has been to prefer accepting only those with a real interest in amateur radio, rather than bolstering the club treasury with an additional 8,000 shekels (US\$4,236) from those without an interest.

KENYA

Rod Hallen 5Z4BH Box 55A APO New York 09675

I've just returned from a mini-DXpedition to the Comoros Islands. I am D68RH down there. I had so much fun that I am planning to go back for the CQ WW Phone Contest the end of October. My tour in Kenya is up in December and I will be moving to Karachi, Pakistan. I've already written to a number of hams there but have received no response yet about licensing. I gather it will be difficult if not impossible to get a license. It will be a dreary two years if that is true.

The enclosed photo is of some members of the Radio Society of Kenya (RSK) who have worked the Russian satellites listed on the banner in the background. The gentleman whose picture is hanging above the blackboard is Daniel Arap Moi, the President of Kenya. The RSK has almost 100 members, but less than a dozen are truly active DXers.

73 from Kenya, Rod 5Z4BH, KB7NK, UK1HR, D68RH. [We are certainly going to miss Rod's reporting on the goings-on in Kenya and the surrounding area.—Arniel 73

Say you saw it in 73!

TOUCH TONE DECODER:



Decodes DTMF tones from audio source, (tape, phone, radio). Displays numbers on LCD display, 200 Digit memory. \$169 ppd. USA SURVEILLANCE/-COUNTERSURVEILLANCE

T-2000

catalog \$5. **EMCOM**

10 HOWARD ST. BUFFALO NY 14206 (716) 852-3711

ATV

Ham Television

Bill Brown WB8ELK %73 Magazine Forest Road Hancock NH 03449

Jet-Powered ATV!

Ever wonder what it'd be like to fly a fighter jet? Wouldn't it be great to zip along at treetop level at several hundred miles per hour, buzz the airport in a high speed pass, or experience the thrill of aerial acrobatics?

Of course, it'd be even better if we could somehow experience all this right in our hamshacks without having to subject ourselves to high-G maneuvers. Well, Bill Wagner WB1ADF and Bill Kinton NX1D have worked out just such a system.

Vampire Mobile

Every year, in late September, the New England Escradrille group puts on the Warbirds Air Show at the Manchester, New Hampshire, airport. This is a chance for collectors and restorers of vintage military aircraft to show off their prize aircraft. One of the fighters that would perform during the show was a British training jet called the Vampire. It was manufactured during the '50s and is still in use in parts of the world. One of the interesting features of the Vampire is that it had a small glass porthole directly in the nose cone. A movie camera was usually mounted just behind the porthole and used during combat or training for reconnaissance, or to record the success of a mission. It seemed like the ideal place for a video camera!

ed Ed Stead of Stead Aviation (the owner of the jet) and proposed a way that spectators could ride along with the jet during its flight via an ATV link back to a TV receiver on the ground. Ed thought it was a great idea, and the ATV jet project was ready to take off.

The Remote-Control ATV System

Once the movie camera system is removed, there is a lot of room under the cowling of the jet for an ATV sys-



Photo A. The Vampire ATV jet takes off during the Warbirds airshow. Photo by Charles R. Cole.

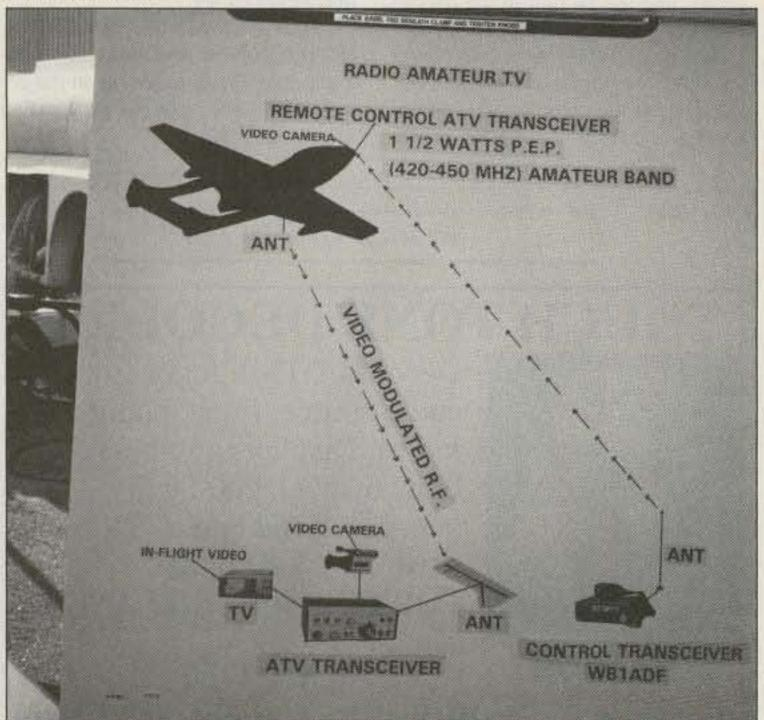


Photo B. The remote control ATV jet system. Chart drawn by Bill Wagner WB1ADF.



Photo C. The ATV package fits nicely in the nose cone of the jet. The camcorder looks through the gun camera porthole. (L to R:) Bill Wagner WB1ADF, Bill Kinton NX1D and pilot Doug Wood.




Photo D. Close-up view of the ATV installation. The P.C. Electronics TC70-1 was remotely controlled by touch-tone commands received by a small HT underneath the transmitter. An 8mm Ricoh camcorder not only provided the video signal for the ATV transmitter, but also recorded the flight on its video tape.

tem. Special care had to be taken to ensure that the ATV transceiver (P.C. Electronics TC70-1) and the Ricoh 8mm camcorder were securely mounted. Bill NX1D built up a touchtone decoder circuit and modified the TC70 so that they could remotely turn the transmitter on and off via a VHF link. Also, he had the ability to select more than one video source (in the future they may have a cockpit camera looking over the pilot's shoulder). They originally planned on a 100-watt amplifier but weren't able to cure some power supply problems before the show. The amplifier could also be turned on or off via touch-tone commands.

Since they had a 2 meter uplink, they could use the subcarrier of the ATV transmitter to operate as the output of a crossband voice repeater.

Loops and Rolls

Pilot Doug Wood took up the Vampire on several test flights prior to the scheduled show activities. It was a blast watching him do loops and rolls (without getting TOO dizzy!). Since they had an outside vertical antenna on the belly of the jet, the 1-watt ATV signal did quite well. ATVers as far away as the Boston area (40 miles to the south) had good reception at times, depending on the jet's altitude. A number of the ECAT (East Coast ATV Society) group could also watch the flight via the KA1AFE ATV repeater.

During the airshow, Bill WB1ADF and Bill NX1D had their receive station set up in the back of a Jeep next to a number of display booths. During the jet's flight, quite a crowd of fascinated spectators gathered around, glued to the spectacular views coming down from the ATV system. It was definitely a big hit with the crowd. Believe me, it takes something really intriguing to distract folks from watching passing planes at an airshow! The views from the jet were nothing short of amazing, particularly the high speed passes over the airport. After watching the jet video




Photo E. Bill Wagner WB1ADF mans the ground station during the flight, as fascinated onlookers gather about to watch the fantastic views from the jet.

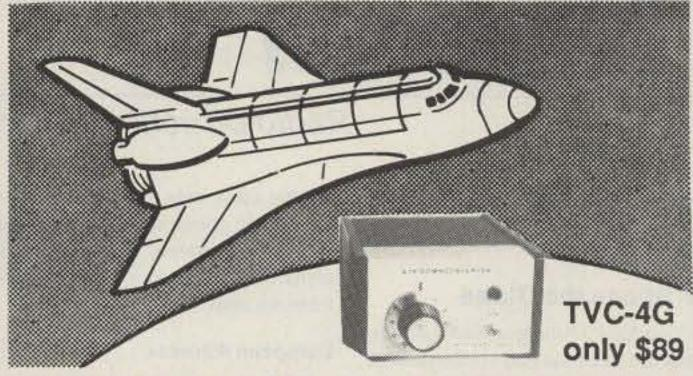
during its takeoff, acrobatics and landing, the crowd all felt as if they had gone along for the ride.

The Next Flight

Look for future flights of the ATV jet. Their next effort may include multiple camera views from the cockpit as well as the nose cone. Also, their 100-watt amplifier system should be in operation for some real DX reception of the jet.

Next month we'll show you the hardware details of the ATV jet system and how you can remotely control your ATV transceiver by touch-tone command. 73

AMATEUR TELEVISION



SEE THE SPACE SHUTTLE VIDEO

Many ATV repeaters and individuals are retransmitting Space Shuttle Video & Audio from their TVRO's tuned to Satcom F2-R transponder 13. Others may be retransmitting weather radar during significant storms. If it is being done in your area on 70 CM - check page 413 in the 91-92 ARRL Repeater Directory or call us, ATV repeaters are springing up all over - all you need is one of the TVC-4G ATV 420-450 MHz downconveters, add any TV set to ch 2, 3 or 4 and a 70 CM antenna. We also have downconverters and antennas for the 900 and 1200 MHz amateur bands. In fact we are your one stop for all your ATV needs and info. Hams, call for our complete ATV catalog - antennas, transceivers, amplifiers. We ship most items within 24 hours after you call.

(818) 447-4565 m-f 8am-5:30pm pst.

P.C. ELECTRONICS
2522-WG Paxson Ln Arcadia CA 91007

Visa, MC, COD Tom (W6ORG)

Maryann (WB6YSS)

Number 17 on your Feedback card

UPDATES

The Mini-Keyer

Refer to the article, "The Mini-Keyer," by Klaus Spies WB9YBM in the May 1991 issue, page 14. The following corrections need to be made for proper operation:

1. A wire is missing from the schematic (see Figure 1 for the updated schematic). The junction of D2 and C3 needs to be connected to pin 7 of U2b. You need to run an additional jumper wire on the PC board to make this new connection as shown in Figure 3. For your information, the combinations of C3/R3 and C2/R2 are contact debouncers for the dash and dot paddle inputs respectively. For dash generation, the U2b flip-flop must receive its clocking input from the output of the U2a flip-flop. When the dash paddle is closed, 5 volts is fed from pin 7 of U2b, through diode D2, to pin 14 of U2a which causes U2a to toggle its output, thereby producing a clock for U2b.

2. Two changes need to be made to the PC board foil pattern: Pin 6 of U2 should be connected to pin 10 of U2. The foil pattern erroneously shows pin 6 tied to pin 11. In addition, pins 3, 2, 10 and 6 of U2 need to be tied to +5 volts as shown in the schematic. If you have already made up a PC board from the original article just cut the trace leading from pin 6 of U2 where it joins pin 11 and attach it with a small jumper or

solder bridge to pin 10 instead. Then solder pin 2 of U2 with a small jumper or solder bridge to the +5 volt trace that passes next to pin 2. See Figure 2

for the correct PC foil pat-

tern. 3. Improvements: U3 is shown as a 7432 on the schematic, but is listed as a 74HC32 in the parts list. The circuit is appropriate for a 7432 (TTL) part. If a 74HC32 (High Current CMOS) part is used instead, the C2/R2 values may be modified for much lower power requirements. R2 causes an 8 mA load on the output (pin 3) of U3 as originally shown. If R2 is increased to 4.7k and C2 decreased to 0.005 µF, the RC time constant is maintained but a much lower current drain results. The same values may be substituted for R3/C3 as well. If you want to experiment around, you may be able to increase the value of R2 by two orders of magnitude and still retain proper operation. One final note: You can reduce the current comsumption substantially by removing the LED indicator. [Thanks to Dom Suppappola KA1VCR for this information.] 73

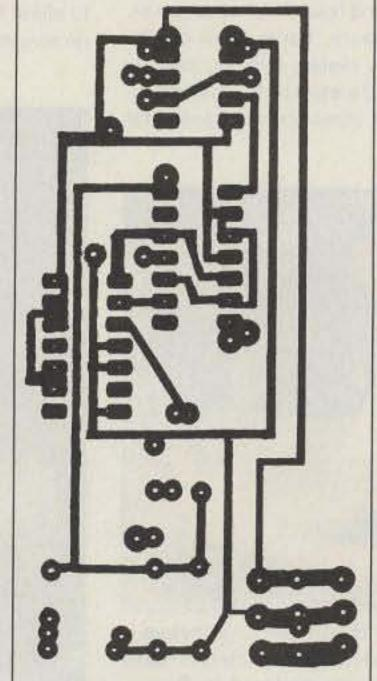


Figure 2. The corrected PC board foil pattern for the keyer.

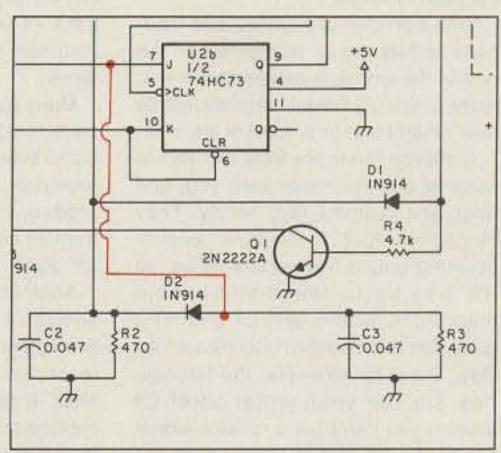


Figure 1. The corrected schematic (new connection shown in red) of the Mini-Keyer.

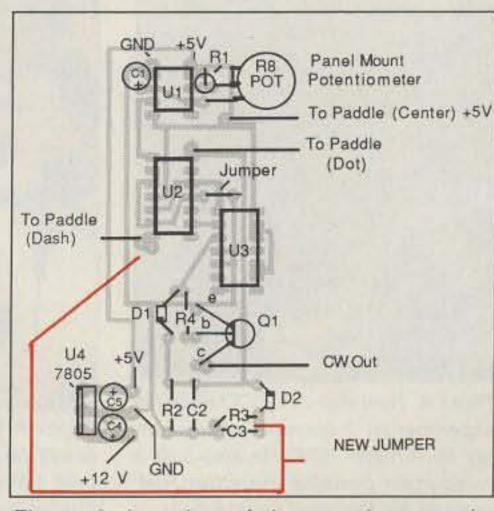


Figure 3. Location of the new jumper wire (shown in red) for the Mini-Keyer.

HOMINGIN

Radio Direction Finding

Joe Moell, P.E. KØOV P.O. Box 2508 Fullerton CA 92633

RDF Spans the Globe

Writing for 73 Amateur Radio Today is great fun because you are contacted by enthusiastic readers near and far. In the last two weeks, I received inquiries on radio direction finding (RDF) from South Africa, Germany and Zimbabwe.

It takes personal initiative to get a ham license. You need persistence to study and take exams for upgrades. So, it's no surprise that hams everywhere have a penchant for self-improvement and friendly competition in all forms. Thus, we challenge ourselves to succeed in on-the-air contests, chasing certificates, and breaking VHF/UHF distance records.

Regular "Homing In" readers know that another way hams compete is RDF contesting, often called "foxhunting" or "T-hunting." One ham goes to a special place he's found. Usually it's either hard to find or it has unusual radio propagation to the starting point, where the rest of the participants begin. They will see who wins by getting to the hider first, or perhaps by having the least mileage.

With our love of mobility and inexpensive fuel prices (compared to the rest of the world), it makes sense that hams in the USA would choose mobile over on-foot foxhunts most of the time.

Stateside hunts are local events (no national championship here yet), and rules and customs vary widely. They range from short "first-in wins" events, covering only a few square miles, all the way up to rough-and-tumble marathons where almost anything goes. On the Southern California "All Day" hunt, for example, the boundaries are the continental USA! Of course, you can't get a reliable signal across the country on 2 meters (space

shuttle astronauts can't be the hiders), but ending points have frequently been in adjacent states. Once, the hiders were on a mountain over 250 miles from the start.

European Athletes

RDF as a sport in Europe began over 50 years ago, and swept the continent in the '50s and '60s. Enthusiasts soon realized that formal tournaments added to the fun. The first official European Foxhunt Championship Competition was held in 1961, with eight countries represented. It was so successful that it grew into the International Amateur Radio Union Region 1 Amateur RDF (ARDF) Championships, usually held every two years.

Though contestants of any age are welcome, young people usually dominate the winners' positions. They aren't all licensed hams. Only the transmitter operators must have their tickets, so SWLs can and do compete. They must know a little CW, because that is how the transmitters are identified.

Five foxes transmit in sequence, and the hunters must find them in order. It's a map and compass exercise as well as an RDF test. To win, you have to keep track of your own position, and the bearings to the five beacons, at all times.

Many young people have discovered foxhunting from Scouting. At a Boy Scout World Jamboree in Norway, 150 receivers and another 150 kits were produced to give 2,800 participants from 90 countries a chance at "hands on" RDF.

Another major source of European competitors is the military. RDF teams of soldiers and reservists are common. In earlier years, hunts were on 3.5 MHz. Eighty meters is being steadily replaced by 2 meters as the most popular band for cross-country transmitter

tracking.

Well-attended Region 1 championships would not be possible without widespread local activity. Many clubs are active in ARDF. Foxhunters like to home-brew their gear, and new designs continue to pop up (see Photo A).

Russian Radiosports

Exposure to technology and physical exercise are both important for young minds and bodies. That is why foxhunting is encouraged in the Soviet Union, especially for teenagers and pre-teens. School radio clubs are common. HF and VHF transmitting and receiving equipment is often hard to come by, and must be made on site. But RDF gear is rolling off a Russian assembly line.

US hams who attended the 1989 Friendship Radio Games in Khabarovsk reported that RDF sets were the only commercially manufactured ham equipment they saw while in Russia. The Barnaul Radio Factory in southwestern Siberia produces toys and electronic products. Flip through the factory's 18-page color catalog, and the first two products you'll see are hand-held RDF sets.

The Altai-145 2 meter sniffer (Photo B) is a complete receiver/antenna unit in one piece, except for headphones. The receiver is built into the boom of a 3-element yagi. It's easy to use—the foxhunter holds it overhead and orients the yagi for loudest signal in the earphones, then heads in the indicated direction. For safety, the yagi elements are made of curved steel tape that folds over instead of impaling the operator or breaking.

Eighty-meter foxhunts remain popular in the USSR. The factory makes the Altai-3.5 for that band, with a similar tuneable receiver and attached loop/spike directional antenna system. The loop is about one foot in diameter. Barnaul makes only one other ham radio product, called a Tisa. It's a transverter to allow 10 meter rigs to transmit and receive on 2 meters.

The Barnaul Production Association is eager to sell its RDF products world-wide. While suitable for foxhunting in some other countries, the design is not compatible with the needs of T-hunters in the USA. The Altai-145 is meant to track CW transmitters and has approximately 7 microvolts sensitivity. US hams usually use FM and require a "hotter" front end. The VFO-tuneable (non-synthesized) Altai receiver is not stable or selective enough to work in the intense RF environment of most cities in the USA.

The Brits are Different

Englanders like foxhunting (both the radio and horseback hound-chasing kinds), but ARDF there is a world apart from events on the European continent. British hams hold their hunts on 160 meters, just as they have for about 70 years.

There are frequent local contests throughout the year, requiring entrants to find one to four transmitters in an afternoon or evening, with winners having the shortest elapsed time. Starters anticipate a drive of 10 miles or so to each fox, followed by a lengthy walk.

After some National Qualifying Rounds, the National Final Championship occurs each September. Three transmitters are hidden in well-spaced locations. They all provide a physical challenge, such as patches of nettles, swamps, and large decoy antennas that re-radiate the 160 meter signals.

The Radio Society of Great Britain heavily promotes RDF outings. RSGB is encouraging members to add 2 meters to local events, and is also setting up European-style hunts. The Society hopes that G-calls will someday be listed among the Region 1 championship winners.

High-Tech in Japan

Nowhere on earth is RDF competition more popular than in Japan, where it's often called "foxteering" or "foxtailing." Just as we have ATV societies Continued on page 73



Photo A. Roel Bolt PA3CDO tests his experimental 3-element phased array for 2 meter RDF. He also built a companion portable superhet RDF receiver for the local competitions in Apeldoorn, The Netherlands. (Photo by WB6UZZ.)




Photo B. This RDF set for 2 meters is one of the few pieces of Amateur Radio gear being manufactured in Russia. Foxhunting is a regular activity for many school radio clubs there, for both SWLs and licensed hams.



Photo C. Hams in Japan like foxhunts in vehicles as well as on foot. JP1IGV (the driver) and an SWL partner are ready to roll. (Photo by JQ1LCW.)



HAM - CB COMMERCIAL

OPERATES 10 THRU 12 METERS WITH TUNER

FIBERGLAS OMNIDIRECTIONAL **BASE STATION ANTENNA**

- Covers far above and below the traditional C.B. Channels (for export, commercial and Ham band use, input 2000 watts, P.E.P.)
- The A-99 is a 1/2 wave voltage fed antenna that incorporates our patented variable mutual transductance tuning system.
- Comes in three sections. Easy To Assemble.
- Entire Antenna radiates 9.9 **DBI** Gain

TWIN RING ADJUST-A-MA

The A-99 features the Solarcon Twin Ring "Adjust-A-Match" tuning making it possible to tune the input to the antenna and obtain the optimum S.W.R. over a range of frequencies. Raising the rings raises the frequency and lowering the rings lowers the frequency.

For More Information, Call Solarcon at 1-800-445-3991, or send for FREE information.



7134 Railroad St. P.O. Box 176 Holland, Ohio 43525

U.S. PATENT #4,360,814 -Canadian Patent #1,145,456 -England Patent #2,046,529. Other Patents Pending

CIRCLE 198 ON READER SERVICE CARD

PktGOLD MultiMode PK232, PK88 Owners !! Your upgrade is here.

Features: Direct Maildrop support, Binary File transfers, Conference bridge, Continuous monitoring even while connected, DOS shell, Advanced Scroll back, Cut and paste editor, and more. Simply the best program for PK88/PK232. Online command

and mode help. AMTOR:

PK232 owners, Amtor has never been so easy to use. On screen you see whether you are sender or


→ NetView **↑** TNC Status Info Function Key Line

receiver, RQ or traffic, FEC, SELFEC, ARQlisten, etc. If you have a PK88, and upgrade to the PK232, you'll find AMTOR operation as easy as Packet using our "quick connects" system and other operating tools. The best program for Baudot, Morse, Navtex, TDM, Ascii and SIAM, the AEA Signal Analysis mode.

Read the AEA advertisement "Many superior programs have been written for Host Mode" Know what program they're talking about? If you guessed PktGOLD, you're right!

Ordering: Price: \$59.95 (CA add Tax) plus \$5 S&H. InterFlex Systems Design Corp., P.O. Box 6418, Laguna Niguel, CA 92607-6418 (714) 496-6639 VISA/MasterCard welcome.

CIRCLE 77 ON READER SERVICE CARD



Factory Authorized Dealer & Service For

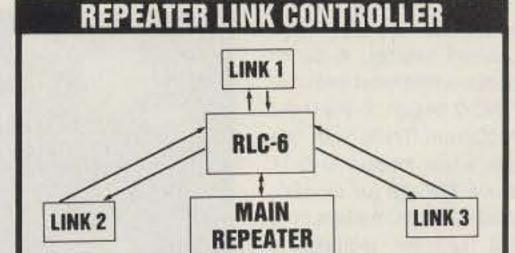
KENWOOD YAESU ICOM

Call Us For **Great Prices & Great Service**

TOLL FREE ORDER LINE 1-800-344-3144 Continental U.S. & Texas

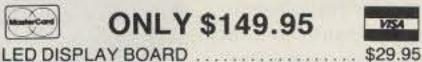
San Antonio, TX 78238 FAX (512) 647-8007

SALES AMATEUR RADIO SERVICE



LINK COMM RLC-6

- ALLOWS 3 HUB OR CHAIN LINKS
- CAN BE INTERFACED TO MOST REPEATER CONTROLLERS
- DIRECT CONNECTION TO S-COMM 5/6 REPEATER CONTROLLERS
- HALF OR FULL DUPLEX LINK
- REQUIRES ONLY 3 LOGIC LINES FOR CONTROL



S-COM CABLE \$9.95

LINK COMM PO BOX 1071 • BOZEMAN, MT 59771 (406) 587-4085

CIRCLE 47 ON READER SERVICE CARD

VISA



DAN KBOXC—KIRBY KAOZTS—LOUIS KAOIPN RON NØKMR-DENISE YL-MALINE XYL-MIKE SØØN

1-800-426-2891



Call \$ Call \$ Yaesu: FT-2400 Holiday Special Call \$ Call \$ Call \$ Call \$ Call \$ 410.00 329.00 Call \$ Call \$







AEA Astron Bencher Butternut Cushcraft Daiwa Hustler

KLM/Mirage Lakeview Larsen MFJ

R.F. Concepts Sony Vibroplex Kantronics

Plus more . . . Thanks for your support.



NOW 1-800-426-2891 CANADA METRO: (612) 786-4475 2663 County Rd. I Mounds View, MN 55112

Super Minnesota Watts 1-800-279-1503

CIRCLE 153 ON READER SERVICE CARD

HAMSATS

Amateur Radio Via Satellite

Andy MacAllister WA5ZIB 14714 Knightsway Drive Houston TX 77083

9600 BPS Modems

Since the October column, I've received requests for more information
about 9600 bit-per-second (bps) packet operation via the University of Surrey low-earth-orbit satellites UoSATOSCAR-14 and 22. The effort needed
to get on these high speed packet
satellites may seem formidable at first,
but when the tasks are broken down
into separate small projects, it's really
quite simple to get a system on the air.

High speed packet activity at 9600 bps is not as common as 1200 bps, but is the only speed currently available from U-O-14 and 22. Radios sometimes require modifications to operate properly in both receive and transmit at this speed, and always need internal wiring additions to make the connection to appropriate high speed modems. This has stopped many potential enthusiasts from becoming active at faster data rates. Future radios will likely have data ports for these connections, but for now, it's necessary to make the changes on stock equipment which the designers never envisioned would be used for these purposes.

Small Projects

To prepare a station for activity at 9600 bps via satellite, there are several items that must be considered. U-O-14 and 22 operate via Mode J with a 2 meter uplink and 70cm downlink. U-O-14's FM uplink is on 145.875 MHz with an FM downlink of 435.070 MHz, while U-O-22 comes down on 435.120 MHz with the uplink on 145.900 MHz. A 9600 bps modem with TNC2-compatible packet controller, FM radios, antennas, a PC-compatible computer, and appropriate software are required to make connection with these bulletin board systems (BBSs) in the sky.

PacComm and TAPR Modems

The component at the heart of any UoSAT earth station is a high speed modern such as those available from PacComm and TAPR (The Tucson Amateur Packet Radio Corporation).

PacComm Packet Radio Systems, Inc., carries different versions of their NB-96 series 9600 bps modems ranging from cards for internal TNC-2 mounting to complete high speed, narrowband radios. For satellite work, either the MCNB-96 modem card for \$109.95, or the EMNB-96 external modem for \$174.95, is fine. The modem design was licensed from James Miller G3RUH and has been in production from PacComm for three years.

These products are not kits. They come complete with cables and instructions for interfacing to existing

TNCs and computers. Details concerning the design and use of this modem can be found in James Miller's paper "9600 Baud Packet Radio Modem Design" in the "ARRL Amateur Radio 7th Computer Networking Conference Proceedings" dated October 1, 1988, available from the ARRL. PacComm can be reached at (800) 223–3511 or (813) 874–2980. Their address is 3652 W. Cypress Ave., Tampa FL 33607-4916.

The TAPR high speed modem by Steve Goode K9NG was originally designed for half-duplex operation. Details were outlined in Steve Goode's paper "Modifying the Hamtronics FM-5 for 9600 BPS Packet Operation" in the "ARRL Amateur Radio 4th Computer Networking Conference Proceedings" dated March 30, 1985, also available from the ARRL. A single modem will not provide the full-duplex ability needed for satellite activity. Since a complete kit, including doublesided board and all parts sells for \$35.00, it's cost effective to buy two to create one full-duplex modem.

One TAPR board can be wired as a MOdulator and the other as a DEModulator. The push-to-talk (PTT) line from the TNC does the job for satellite work, thus the original specialized modern PTT circuitry can be omitted on both boards. Clock signals from the TNC are routed to both boards, while transmit audio and receive signals are sent to the appropriate "MO" and "DEM" unit. Integration is simple and only one control, for transmit signal level, needs adjustment. This is set for three kHz FM deviation.

TAPR can be reached at (602) 749–9479, or write to: P.O. Box 12925, Tucson AZ 85732.

The TNC

The high speed 9600 bps modem needs a terminal node controller with a modem disconnect header. A list of U-O-14 users shows that most use variations of the TNC-2 design. In the U.S., many use PacComm TNCs with the NB-96 modem, while foreign U-O-14 enthusiasts have TNC-2s (or clones), with the original G3RUH modem sold by James as a "semi-kit" including a bare board, ROMs and documentation.

The modem disconnect header is the most important feature a TNC needs for 9600 bps use. This allows the internal TNC modem to be easily bypassed. Most TNCs have a disconnect header or a place on the main circuit board to install one. Modem documentation usually provides instructions for cutting one or two lands in the TNC when the external modem is attached.

A useful, but uncommon, feature in TNCs is a data rate to the computer greater than 9600 bps. Buffering problems are possible if both the TNC and computer are used at 9600 bps. Most TNCs are not wired to go faster, but with a few simple modifications, a TNC-2 can be configured for 19,200 bps operation.

The TNC-2 has several speeds for data transfer via the RS-232 jack from 300 to 9600 bps. The 300 bps dip switch setting is the least useful. To replace the function of the 300 bps switch with 19,200, first isolate pin 1 of SW2 from other lands on both sides of the circuit board. Reconnect pin 1 on SW2 to U1 (CMOS 4040) pin 10. If lands are cut to isolate pin 1 on SW2,

be sure to reroute wiring that originally went through pin 1. Replace U3 (MC3403 quad operational amplifier) with a faster op amp such as the TL084. The TNC can now be used at 19,200 bps on the computer side when SW2 position 1 (previously 300 bps but now 19,200 bps) is selected.

Radios

A sensitive FM receiver capable of tuning increments of 2 kHz—to allow for Doppler shift tracking—should be used for the downlink. Most receivers have relatively narrow front-end filters




Photo A. PacComm High-Speed FSK modem for full-duplex 9600 bps.




Photo B. K9NG/TAPR 9600 bps modem for half-duplex applications. Two of these modems provide full-duplex 9600 bps.

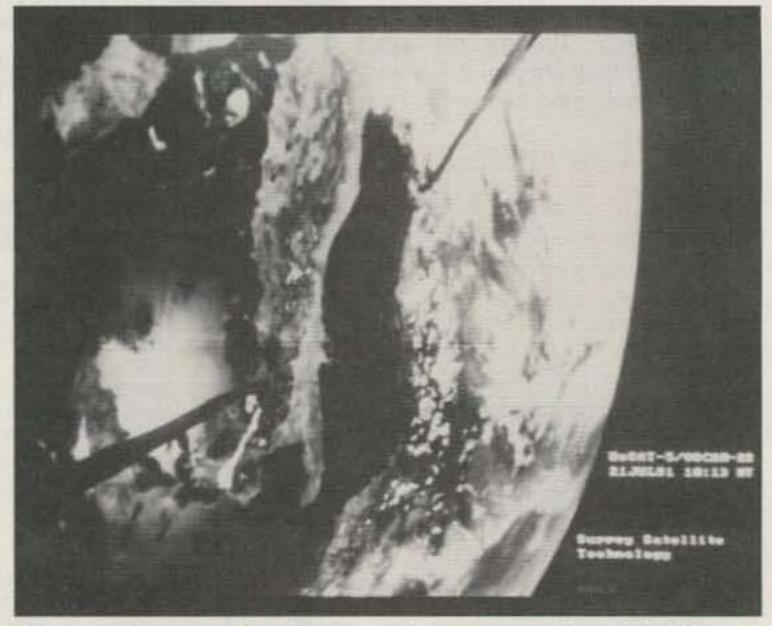




Photo C. A spectacular view from the camera on board U-O-22 as it passes over Italy.

INTERFERENCE LOCATION



- ★ 50 to 1000 MHZ
- Stuck Microphones
- Cable TV Leaks
- **Jammed Repeaters** & Cell Sites



New Technology (patented) converts any VHF or UHF FM receiver into a sensitive Doppler shift radio direction finder. Simply plug into receiver's antenna and external speaker jacks. Models available with computer interface, synthesized speech, fixed site or mobile - 50 MHz to 1 GHz. Call or write for details.

DOPPLER SYSTEMS, INC.

P.O. Box 31819

(602) 488-9755 Phoenix, AZ 85046 FAX (602) 488-1295

CIRCLE 13 ON READER SERVICE CARD

NextDay Call Today & Rainbow Assortment Baraboo, Wisconsin Sauk County We Ship NextDay 2nd Day ASAP 100 \$54.95 \$49.95 \$44.95 \$99.95 \$89.95 \$79.95 1000 Antennas West All orders ppd 2nd day air / priority mail. For overnight air delivery add \$10. (801) 373-8425 Box 50062-S, Provo UT 84605

CIRCLE 5 ON READER SERVICE CARD

A Wide Selection of ARRL BOOKS

are available from Uncle Wayne's Bookshelf. See pages 94-95 of this issue and order the best of ARRL today!

1991 CALL DIRECTORY (On Microfiche)

Name Index. All three — \$25 Shipping per order \$3

BUCKMASTER PUBLISHING

Mineral, Virginia 23117 703: 894-5777 800: 282-5628

CIRCLE 7 ON READER SERVICE CARD

KITS • KITS • KITS1

Amateur TV, FM Stereo Transmitters & Receivers, Receiving Converters, Infrared Equipment, Video Devices, Audio, VLF to UHF, Unusual Items, Difficult to Find All Published, Engineered, Tested and Proven Designs Thousands of Satisfied Customers Technical Assistance Available

Send SASE to: North Country Radio . Box 53-A Wykagyl Station * New Rochelle, NY 10804 Tel: (914) 235-6611 • FAX: 914-576-6051



PacComm

- Advanced Technology
- Enduring Value

NEW! The PacComm PSK-1T

- MicroSat Packet Communication is now easier than ever using the PacComm PSK-1 with built in TINY-2 TNC!
- Only two cables to connect computer and radio
 - Revised radio interface simplifies cable assembly
- Premade radio cable optionally available
- Modes of Operation:
 - 1200 bps Manchester AFSK/PSK for satellite access
 - 400 bps telemetry from Oscar 10 and 13
 - 1200 bps PSK for terrestrial use (10 meter DX, etc.)
 - 1200 bps AFSK for conventional packet
- Features:
 - Automatic Gain Control and Doppler Shift Correction
 - All modes selected by push buttons or computer commands
 - Open Squelch DCD feature on conventional AFSK
 - PacComm's popular personal Message System included
- Easily connects to PacComm EM-NB96 9600bps modem for Uo-14
- Existing PSK-1 modems can be traded in towards the PSK-1T
- 30 day return privelege, one year factory warranty
- Ask your Dealer or contact PacComm for our latest catalog featuring the PSK-1, PSK-1T, and many new 9600 bps (and up) products.

PacComm Packet Radio Systems, Inc.

4413 N. Hesperides St. Tampa, FL 33614-7618 (813) 874-2980 Orders: (800) 223-3511 Fax: (813) 872-8696

CIRCLE 152 ON READER SERVICE CARD



Tough..... resilient..... black neoprene

More than 100 DEALERS Have a fit

- FOR YOUR H.T.

A sturdy web belt-loop sewn on the back extends over the top and is secured on the front with a velcro tab.

The Pouc

1-800-72-Pouch (Dealer Information)

SPY ON THE EARTH

See on your computer screen what 6 or more U.S., Russian and Japanese satellites see. Make money many ways. Makes a terrific science project. We manufacture and sell all the equipment you need. In business since 1956.

For complete details dial our electronic bulletin board anytime. 300-2400 baud. Modem configuration: 8 bits, 1 stop, no parity: (718)-740-3911. Voice 8AM-1PM: (718)-468-2720.


Or send \$10 for fantastic 5 disk program set for your IBM-PC.

Vanguard Labs

196-23 Jamaica Ave., Hollis NY 11423

CABLE TV DESCRAMBLERS How You Can Save Money on Cable Rental Fees

Bullet Proof



Jerrold, Pioneer, Scientific Atlanta FREE 20 page Catalog/Best Prices 30 Day Money Back Guarantee Call Toll Free Mon-Fri: 9-6 est

1-800-772-6244 ext. 56012 US Cable TV Inc. Dept. 56012

4100 N. Powerline Rd., Bldg. F-4 Pompano Beach, FL 33073

CIRCLE 182 ON READER SERVICE CARD


DIGITAL VIDEO STABILIZER

ELIMINATES ALL VIDEO COPYGUARDS

While watching rental movies, you will notice annoying periodic color darkening, color shift, unwanted lines, flashing or jagged edges. This is caused by the copy protection jamming signals embedded in the video tape, such as Macrovision copy protection. The DIGITAL VIDEO STABILIZER: RX2 completely eliminates all copy protections and jamming signals and brings you crystal clear pictures. Warning! The RX2 is not intended to copy copyrighted video tapes. 1 year warranty. 30 DAY MONEY BACK GUARANTEE.

\$59.95 (\$4P&H) VISA, M/C,

COD.



1-800-445-9285 ext. 66012

FREE 20 Page Catalog Call M-F: 9-6 est. SCO Electronics Inc. Dept. 66012 581 W. MERRICK RD. VALLEY STREAM, NY 11580

CIRCLE 182 ON READER SERVICE CARD

since they're typically used only for voice reception. Although modifications can be made to widen the filters, usually requiring the replacement of a single filter unit, most will work fine without changes as long as the tuning can be adjusted during the course of a satellite pass.

The usual audio output from the receiver cannot be used due to the nature of high speed data. It's too wide for the radio's audio stages. Connection must be made directly to the output of the receiver's FM discriminator circuitry. The ARRL Handbook provides examples of what to look for when attempting to identify discriminator circuits.

For many newer transceivers and scanners, the connection is simple. An MC3357 (or similar) IC is used for the FM receiver. A shielded wire to pin 9 is all that is required. For older radios and those without this chip, a schematic search is in order. Generally, the discriminator output can be found just before the audio amplifier stages where two diodes, aimed in opposite directions and connected to a common point, are located.

John Branegan GM4IHJ wrote a very descriptive article, "Low Budget UoSAT-OSCAR 14 9600 Baud Reception" for the September 1990 issue of The AMSAT Journal. John described connection methods and bandwidth widening procedures for several radios. Preparing a receiver for 9600 bps reception can, in many cases, be very simple. When a good preamplifier is

used in conjunction with a wide front end, tuning increments of five kHz are possible. A Yaesu FRG-9600 scanner works fine without changes and only a simple connection to the MC3357 and the addition of a preamp. The same is true for many other rigs.

A true FM 2 meter transmitter is required for the uplink. Phase-modulated rigs may be difficult or impossible to use without serious modifications. Frequency resolution should be at least 3 kHz, although many operators have done very well with rigs that tune in 5 kHz increments. The power output should be at least 10 watts.

The 2 meter transmitter must be properly connected to the modem. Finding the appropriate modulation input point and correctly setting the drive level are the most difficult portions of this task. The July 1991 issue of the Packet Status Register from TAPR contained a short article from James Miller titled "FT-736 and 9600 Baud Operation." James described how to find the varactor diode used in the Yaesu FT-736R 2 meter modulator, and how to drive it properly.

For nearly all transmitters, once the varactor diode has been found, the modem's transmit output signal can be coupled to the low-level, audio input side of the varactor, and adjusted via the modem's transmitdrive level potentiometer for proper operation. The PacComm unit is ready for connection when the drive point is found. The TAPR board should be connected to the radio through a 10

microfarad capacitor (already on the PacComm board). In transmit, the transmitter should be set for 3 kHz deviation.

Antennas

Most U-O-14 and U-O-22 users have directional arrays. This is not because the UoSAT activity demands high-gain arrays, but rather because the antennas are used for other satellite activities requiring large arrays. Very small yagis, home-brew dual-band J-Poles, small helix beams, and even omni-directional antennas have been used successfully for UoSAT work.

If high-gain antennas are used, remember that accurate tracking will be needed to keep the satellite in the useful beamwidth of the antenna. A typical pass may only last 20 minutes from horizon to horizon. If an automated antenna tracking system is not available, the operator will be typing, reading a satellite beam heading list, adjusting for Doppler, and positioning the rotators all at the same time.

Computers

The best software for UoSAT use was written for IBM PCs and their clones. The programs PB, PG, PHS and PFHADD are available free on many BBS systems and include complete documentation on their use. They are also available from AMSAT for a small fee. Write to AMSAT at 850 Sligo Ave. #600, Silver Spring, MD 20910 or call 1 (301) 589-6062 for details.

PB sets the TNC to KISS mode and

allows reception of broadcast files from the satellites. It can also be used to begin file broadcasts and fill holes in received files that have been heard but not completely received and stored on disk.

PG provides complete connected uplink and downlink activity with the satellite while PFHADD prepares files for uploading and PHS processes received files for viewing and use.

Hundreds of text, data, picture and voice files have been sent through U-O-14, while dozens of picture files have been made available through U-O-22 in conjunction with its on-board camera experiment.

Try It

Since the launch of U-O-22, many new callsigns have appeared on U-O-14 and U-O-22. Although U-O-14 has been in orbit for nearly two years, this satellite is attracting attention now due to the camera system on U-O-22 (see Photo C for a spectacular view of Italy from this satellite). Hams have discovered the versatility of an international BBS in orbit that can send and receive files of all types at a speed eight times faster than the usual terrestrial system.

Start simple. Get a receive system operational on 70cm and add transmit capability later. Work on enhancements like faster computer-to-TNC data rates and receiver bandwidth widening when the time and money are available. Join the pioneers on the cutting edge of amateur satellite technology. 73

here is the next generation Repeater


MARK 4CR

The only repeaters and controllers with REAL SPEECH!

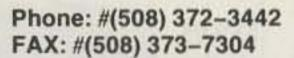
No other repeaters or controllers match Mark 4 in capability and features. That's why Mark 4 is the performance leader at amateur and commercial repeater sites around the world. Only Mark 4 gives you Message Masterm real speech • voice readout of received signal strength, deviation, and frequency error • 4-channel receiver voting • clock time announcements and function control • 7-helical filter receiver • extensive phone patch functions. Unlike others, Mark 4 even includes power supply and a handsome cabinet.

Call or write for specifications on the repeater, controller, and receiver winners.

Create messages just by talking. Speak any phrases or words in any languages or dialect and your own voice is stored instantly in solid-state memory. Perfect for emergency warnings, club news bulletins, and DX alerts. Create unique ID and tail messages, and the ultimate in a real speech user mailbox — only with a Mark 4.



2 meters 220 440



MICRO CONTROL SPECIALTIES

Division of Kendecom Inc. 23 Elm Park, Groveland, MA 01834

MORSE CODE MUSIC?

Yes it's true! Now the morse code alphabet can be learned and enjoyed while doing aerobics, jogging, driving or dancing. Order "THE RHYTHM OF THE CODE" cassette single hit today!

Send \$5.95 check or money order (please add \$2.00 S&H) to:

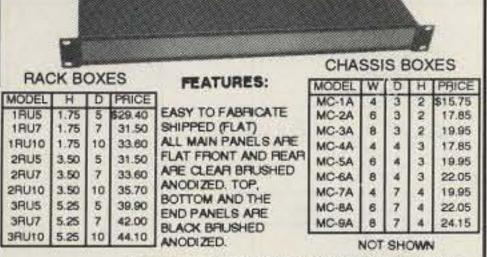
Kawa Productions

P.O. Box 319

Weymouth, MA 02188 Mass Residents please add 5% sales tax Dealer inquiries welcome

CIRCLE 2 ON READER SERVICE CARD





We also except VISA and MASTERCARD. ORDER DIFFECT FROM THE FACTORY, ON PREPAID ORDERS SHIPPED UPS GROUND NO CHARGE SECOND DAY AIR \$1000 NEXT DAY AIR \$2000

SESCOM INC. 2100 WARD DRIVE HENDERSON, NV U.S.A. 89015-4249 (ORDERS)800-634-3457 (TECHNICAL HELP) 702-565-3400 FAX 702-565-4828

CIRCLE 167 ON READER SERVICE CARD

THEY'LL THINK THEY'RE JUST HAVING FUN

YOU'LL KNOW THEY'RE LEARNING

Carole Perry's (Dayton 1987 Ham of The Year) "Introduction To Amateur Radio" package allows children of all abilities to achieve success.

Ready-to-teach package contains: Teacher's Manual with 26 lesson plans, Code Practice Oscillator for Morse Code practice, Spacecode audiocassette which follows lesson plans. \$99.95

FREE Video Tape Showing Classroom Use

□ Any motivated teacher can teach the program.

☐ Ham Radio program is used as a motivational tool to teach skills in other subject areas.

☐ 24 hour Hotline is

mateur Radio available for help and questions. ☐ High motivational activities, homeworks, fund raisers, quizzes, &



reproducibles included. P.O. Box 131646 STATEN ISLAND N.Y. 10313-0006 718-983-1416

Includes

Tune in the World

CIRCLE 241 ON READER SERVICE CARD

New AOR Receiver

400 Channels. 100KHz to 2036MHz



- Continuous coverage
- AM, FM, wide band FM, LSB, USB, CW modes.
- •4 Scan Banks. Programmable Attenuation
- •Tuning increments as low as 50Hz.
- ·Search with lock out. 15 front end filters.
- RS232 port built in.
- •25 Day Satisfaction Guarantee. Full refund if not Satisfied
- Includes AC/DC power cord. Telescope Antenna.
- •Size: 3 1/7"H x 5 2/5"W x 7 7/8"D Wt. 2lb. 10oz.



10701 E. 106th St. Indpls., IN 46256 Toll Free 800-445-7717



Visa and Mastercard (COD slightly higher) FAX (317) 849-8794

CIRCLE 164 ON READER SERVICE CARD



Total Price, Freight Prepaid

(Express Shipping Optional)

World Map Prefix T-shirt



Field Day Club Meetings Flea Markets X-mas Gifts Antenna Raisings Formal Parties Office Weddings Etc. Allow 4-6weeks delivery

Great for:

Send your check or money order for \$19.95 + 3.00 S&H To: HAMWEAR, 9232 Merlin Drive, Pittsburgh, PA 15237 Specify background color: □ White □ Sky Blue (Pennsylvania residents add 6% sales tax) Please mention this ad

High Performance Software by WA7RAI

DESIGN YAGIS

WITH OUR HIGH SPEED YAGI MODELING PROGRAM

- 100% computer-generated yagis for non-tech users.
- Auto optimizer; optimum gain, F/B & bandwidth.
 Auto/ manual modes.
 2 12 elements to 500 mhz.
- · Fastest analyzer available; calculates gain, F/B, and impedances in seconds (instantly w/math co-proc.).
- Log or linear Ele. & Azi. polar plots w/ beamwidth. · Easiest to use of all yagi modeling programs. Accuracy verified.
 ARRL lab tested.
 2 versions;
- for math co-processor & no math co-processor. · Req. 360k & Hercules, CGA, EGA, or VGA graphics.

QUICKYAGI II.....\$40.00

For PC/XT/AT and Compatible, 5.25* & 3.5" floppies. Add \$3.00 if outside U.S. and Canada. Az. orders add 5.5% state tax.

CALL SIGN REQUIRED W/ ORDER.

RAI ENTERPRISES, 4508 N.48th Dr. Phoenix, AZ 85031 USA

CIRCLE 224 ON READER SERVICE CARD



CIRCLE 15 ON READER SERVICE CARD

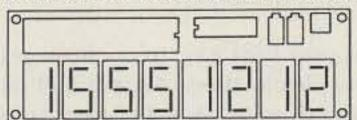
TOUCH-TONE DECODER/DISPLAY & ASCII CONVERTER BOARD

1-800-634-4622

Quality products Made in the U.S.A.

COMTELCO INDUSTRIES INC.

501 Mitchell Rd., Glendale Hts., IL 60139



Model TDD-8 decodes and displays all 16 DTMF digits. Digits are displayed on eight LED's. 32 character buffer can be scrolled. It will accept almost any audio source. ASCII serial output can be connected to your computer. IBM compatible software included for automated logging and alerting of user specified numbers. IDEAL FOR UNATTENDED LOGGING OF YOUR AUTO-PATCH TRAFFIC!

TDD-8 DTMF DECODER/DISPLAY/ASCII CAB-1 AUDIO & SERIAL CABLES \$20 PS-12 110VAC TO 12VDC POWER PACK

add \$5 S/H - VISA/MC ACCEPTED MoTron Electronics TEL: 1-800-338-9058 310 Garfield St.#4 (503)-687-2118 Eugene, OR 97402 FAX: (503)-687-2492

(Touch-Tone is a trademark of AT&T)

CIRCLE 248 ON READER SERVICE CARD

KENWOOD TS-940 Software Enhancement Kit

- Tuneable Memories makes each of your 40 memory channels tune like a vfo, so that you can temporarily change the frequency of a memory channel in MEMO mode with the Main Tuning Knob.
- Memory Bank Selection is logically performed by using the 1 MHZ STEP UP and DOWN keys while in MEMO mode. The UP and DOWN keys work as usual when in vfo mode.
- Main Vfo Knob Tuning Rate can be set to 1, 2, 5, or 10 kHz per revolution by using the former Memory Bank switch under the sliding top cover.
- Microphone Up/Down keys can be used to change memory channels while in MEMO mode.

Easily installed by removing chip IC2 from its socket in the Digital A Unit and replacing with the Giehl Electronics chip. (TS-940's with S/N 9090000 and higher have chip IC2 soldered to the Digital A Unit. Giehl Electronics can install soldered IC2 chips for a nominal charge. Call or write for details.)

TEN-TEC PARAGON Software Enhancement Kit

- · Band Registers store the last used frequency, mode, and filter for all bands 160 through 10 meters.
- Switchable 10 Minute Timer reminds you to ID your station.
- Single Key Band Selection makes QSY'ing fast.
- Main Vfo Knob Tuning Rate is easily set to 1, 1.3, 1.7, 2.5, or 5 kHz per revolution to suit your operating style.
- Dual VFO Offsets and Simultaneous Rx and Tx offsets provide flexible frequency control.
- Up and Down keys are selectable between 1mHz and 100kHz. or 10 kHz and 5kHz.
- Memory Channel number is preserved for later access.
- Many Other Enhancements.
- Easily Installs in 10 minutes with no soldering.

New Lower Prices!

Kit includes new software chip, documentation, and installation instructions. Write or call 513-683-2676 for more information, or specify desired kit and send check or money order for \$46.00 +\$3.00 shipping and handling to:

Giehl Electronics

P.O. Box 18335, Cincinnati, Ohio 45218

CIRCLE 282 ON READER SERVICE CARD

The "Cheap and Simple" Power Supply Revisited

Improved regulation for a classic power supply.

by Vern A. Weiss WA9VLK/G0NBZ

The year 1981 gave us our hostages back, our White House Gipper and our first space shuttle mission. It also gave us "Cheap and Simple, your basic 13.8 volt, 25-A power supply," published in the January 1981 issue of 73 Magazine. This article described a 13.8 VDC (variable if you want), high-current supply capable of delivering 15, 25 or even more amperes. The circuit was certainly more than adequate for the likes of me, but for some of you, its 0.4 VDC drop at full load was unacceptable.

The other day when Gorbachev and I were on the phone discussing this no-code thing, he said to me, "Can we really get Hewlett-Packard regulation at bargain-basement prices?" I replied, "Probably not, but maybe we can come close." There are better voltage regulators around than the 7812, which is the one specified in the 1981 "Cheap and Simple" article. You have to go a long way to beat the LM317 or LM200H. But let's stick with the 7812 because it's very affordable and it's always available at the local Radio Shack.

Revising the "Cheap and Simple"

Figure 1 shows the original "Cheap and Simple" circuit. Enjoy switch S2 and diodes D5, D4, D3, D2 and D1 while you have them because in the new circuit (Figure 2) they will be gone.

What we have done is simply establish output voltage feedback so that IC1 can compensate for voltage decreases under load. Monitoring the output voltage, as we have done, improves regulation. That will keep Daniel Ortega and other critics of my 0.4 VDC full-load drop happy.

Another hint for builders of this supply is to switch capacitors C1 and C2. The January 1981 article's "Parts List" showed C1 as a 13,000µF, 25V electrolytic and C2 as a 10µF, 25V electrolytic. The parts list should have shown C1 at 10µF and C2 at 13,000µF. If you followed the text, your project probably went smoothly, but if you relied too heavily on the parts list (and, I admit, I am as guilty of this as the next guy), your capacitors may have become impossible to get along with.

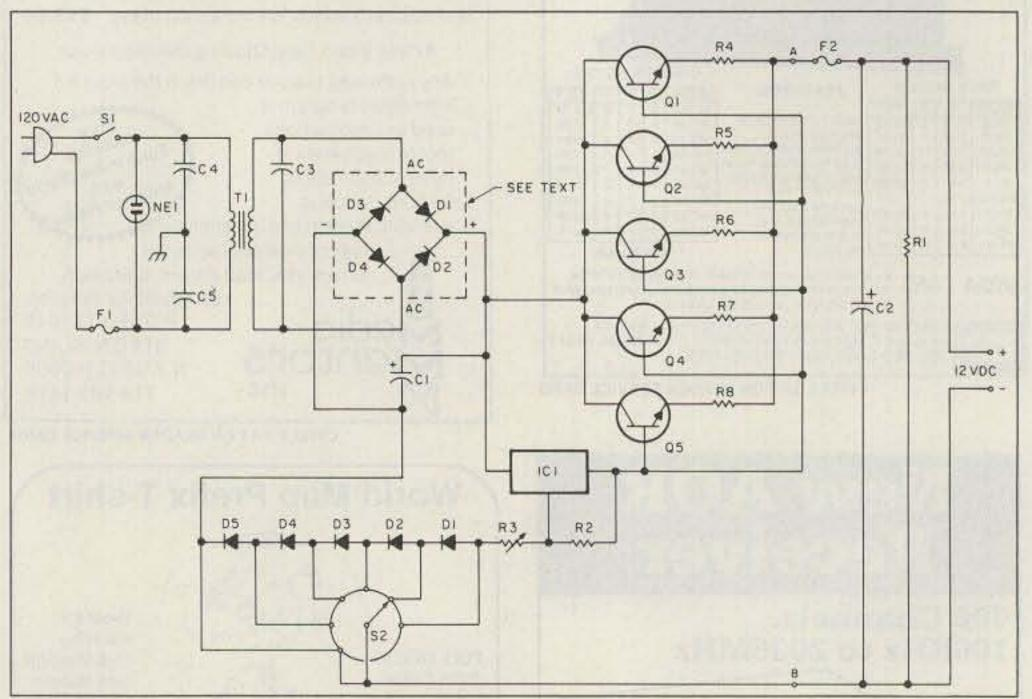


Figure 1. The original "Cheap and Simple" circuit as it appeared in the January 1981 73 Magazine article.

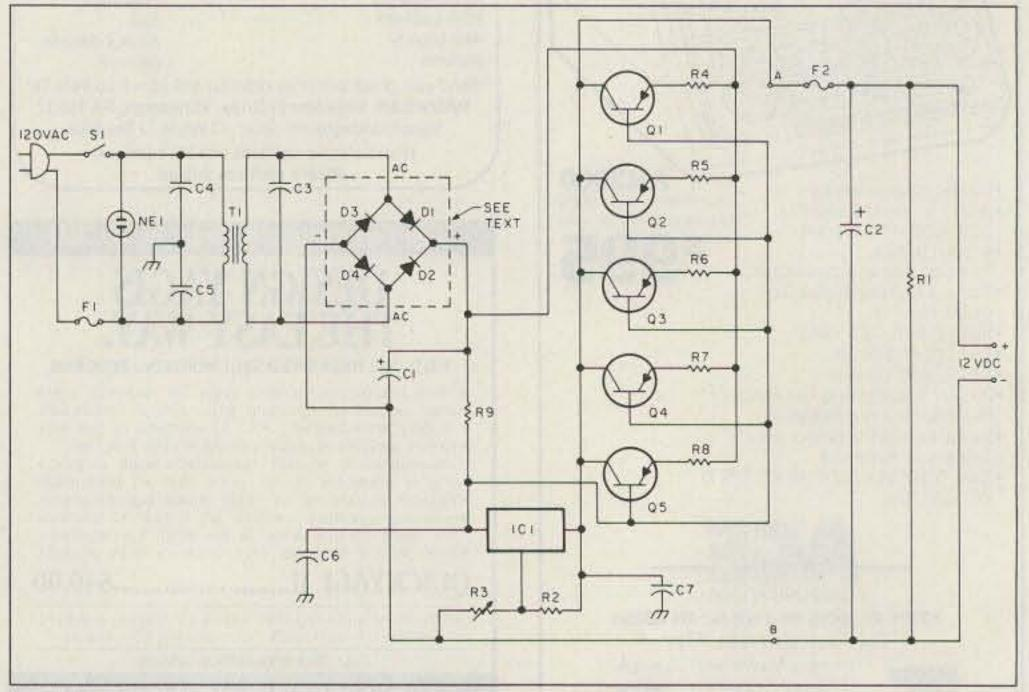


Figure 2. The modified power supply circuit monitors the output voltage, thus improving voltage regulation.

Courteous Service - Discount Prices - Fast Shipping

RLL ELECTRONICS

P.O. Box 567 . Van Nuys, CA 91408

20 AMP RFI/EMI FILTER

Corcom# 20B6 20 amp RFI/EMI general purpose common-mode filter. Controls line-to-ground noise. Small size, low leakage. 3.46" X 1.16" X 2.81". UL and CSA listed. CAT# RFI-201 \$8.50 each



4PDT - 24 Vdc RELAY

24 Vdc, 650 ohm coll - 3 amp contacts Standard 14 pin (ICE CUBE) style. Plastic dust cover. Size: 1 1/4" X 1 3/4" X 7/8" CAT# 4PRLY-24N \$4.00 each



HIGHEST QUALITY METAL CASSETTES (ERASED)


Premium quality metal tape in C-60 cassettes (30 min.or more per side). One of the finest "brand-name" tapes on the market, in durable, clear plastic transport mechanisms. Recorded



and bulk erased, the record-protect tabs have been removed and therefore, need to be taped over to rerecord. Audiophiles will appreciate the wide dynamic range of this tape. If your cassette deck has a "metal" setting you will hear the difference. A real bargain! 60 min. tape - CAT# C-600M \$1.25 each •10 for \$10.00

CASSETTE STORAGE CASE

Black, unbreakable plastic audio cassette storage case. CAT# CBOX 5 for \$1.00 100 for \$15.00



HEAT SINK COMPOUND

G C Electronics # 10-8109 For effective transfer of heat between components and heat sinks. Z9 silicone heat sink compound.



CAT# HSC-1 \$2.00 per 1 oz tube

OPTO SENSOR

TRW/Optron # OPB5447-2 IR emitter/sensor pair in Rectangular package with 28" color coded leads. CAT# OSR-4 2 for \$1.00



WALL TRANSFORMER

12 Vdc 500 ma.

2.1mm D.C. power plug with center negative. White case. CAT# DCTX-125W \$4.50 each 12 Vdc, 200 ma.



2.1 mm D.C. power plug with center negative. CAT# DCTX-122 \$3.00 each

PHOTORESISTOR

1,000 ohms bright light. 16K ohms dark. 0.182" dia. X .08"high. 0.18" long leads. CAT# PRE-7 2 for \$1.00 100 for \$45.00 • 1000 for \$400.00



TOLL FREE ORDER LINES 1-800-826-5432

TERMS: Minimum order \$10.00. Shipping and handling for the 48 continental U.S.A. \$3.50 per order. All others including AK, HI, PR or Canada must pay full shipping. All orders delivered in CALIFORNIA must include state sales tax (7 1/4%, 7 1/2%, 7 3/4%, 8 1/4 %). Quantities Limited. NO C.O.D. Prices subject to change w/out notice.

Call or Write For Our FREE 64 Page Catalog (Outside The U.S.A. Send \$2.00 Postage) ALL ELECTRONICS CORP. P.O. Box 567 • Van Nuys, CA • 91408

CIRCLE 194 ON READER SERVICE CARD

ASSOCIATED RADIO

8012 CONSER BOX 4327 OVERLAND PARK, KANSAS 66204

A HAMFEST

WE'LL BUY

YOUR

EXTRA RIG

STATIONS -

ESTATES ETC.

CALL 913-381-5900 FAX 913-648-3020

BUY—SELL—TRADE

All brands new and reconditioned. EVERY DAY



Send \$3.00 for our current catalog and wholesale sheet.

AMATEUR RADIO EQUIPMENT

CALL




800-942-8873 For Your Best Price

Authorized dealer for Icom, Kenwood, Yaesu, ASTRON, Belden, Bencher, AEA, Cushcraft, MFJ, RF Concepts, Hustler, Kantronics, Wilson, Diamond, Ham-10, Larsen, Wm. M. Nye, B&W, ARRL, Ameritron, Epson, Farr Corner, DTK


1057 East 2100 South, Salt Lake City, UT 84106 801-467-8873

CIRCLE 156 ON READER SERVICE CARD



CAN YOU SPOT THE ANTENNA?

Neither can your neighbors. At last a solution to antenna restrictions. The Ventenna™ is so simple, it installs in less than 10 minutes. Yet it's so unique that a patent has been applied for it. The Ventenna simply slips over the existing vent pipe on your roof and is virtually undetectable . . . yet



performs! Order your 2m Ventenna by phone or mail. \$39.95; specify 11/2" or 2" vent pipe.

NEW: 220 & 440 MHz Versions

P.O. Box 445, Rocklin, CA 95677 Orders: 1-800-551-5156

Forbes Group





Please add \$4.00 for shipping and handling. Dealer inquiries invited.

ICOM™ R7000 SWEEPING 1300 CHANNELS/MIN.

DELTACOMM™ I-7000 and your MS-DOS computer gives you a custom interface integrated with optimized software that will not just control but will maximize the potential of your R7000.

 Spectrum log at speeds in excess of 1300 channels/min while automatically generating a histogram of frequency activity.



- CYBERSCAN™ allows scan file tracking control of systems employing frequency hopping techniques.
- Birdie log during frequency search automatically characterizes your R7000, then locks out those frequencies during frequency search operation.
- Custom interface has electronics to allow software control (by channel number) of external tape recorder.

ICOM™ R71 RECEIVER COMMUNICATIONS MANAGER

DELTACOMM™ I-71 Version 4.0 offers read/write control of your R71 receiver's frequency, mode and memory channels. Additional program features include auto log frequency search, scanning, timer/clock event management, data base management, pull-down menu windows, split screen for your Terminal Node Controller (TNC) communication needs and the ability to control an antenna switching system or logging tape recorder.

- Data base management allows definition of frequency, call sign, time schedule, mode, target area, country, 140 character notes field, 69 character TNC command field, QSL status, control relay status and, in addition, displays user defined optimum settings of receiver front panel knob positions.
- Combined with your TNC, DELTACOMM[™] I-71's user defined command codes program your TNC for reception and logging of PACKET, AMTOR, RTTY and Morse Code (fully unattended and automatically).

16-DIGIT TOUCH-TONE™ REPEATER PROGRAMMER

DELTATONE™ 2.0 connects to your MS-DOS computer via the printer port. In its high speed mode, DTMF digits are sent to your repeater controller at a rate in excess of 500 per minute.

- DELTATONE™ 2.0 accepts programming commands from a file created using your favorite word processor.
- Transformer coupled 600 ohm balanced output, adjustable to -10dbm, and software control of relay contacts makes interfacing an easy four (4) wire connection to your transceiver, handheld or repeater controller.

All DELTACOMM™ communication products include custom interface, UL listed power supply and components for cabling.

DELTACOMM™ I-7000 or I-71 \$299.00 each (I-71 requires ICOM™ UX-14 converter) DELTATONE™ 2.0 including interface \$149.00

VISA, MC, AMEX and MO accepted. Contact us for discount pricing to registered DELTACOMM™ users.

DELTA RESEARCH

Box 13677 • Wauwatosa, WI 53213 FAX/Phone (414) 353-4567

Component parameters can differ greatly between companies, especially when we start comparing a new component with one that has been stored beneath the septic tank since 1960. If your supply isn't performing like you think it should, and you've followed my suggestions to a tee, try NOT following them to a tee. Experiment with other components of similar values. I would not, however, actually imply that you should use NEW components, fresh and within manufacturer's tolerances. That approach gets into money that defeats the purpose of "Cheap and Simple." We are ham operators, remember, and pride ourselves in building anything electrical from common items found easily in any household in America. 73

Contact Vern A. Weiss WA9VLK/G0NBZ at 4259 Park Place, R.R. #5, Lakes of Four Seasons IN 46307.

Revised Parts List 10µF, 25V C1 electrolytic capacitor 13,000µF, 25V C2 electrolytic capacitor C3 0.22µF, 100V tubular capacitor C4, C5 0.01µF, 500V ceramic capacitor C6, C7 0.1µF ceramic capacitor D1-D4 25 amp diodes or bridge rectifier 5 amp fuse F1 30 amp fuse F2 Q1-Q5 2N3055 transistors (mount on large heatsink) 120Ω, 4W resistor R1 R2 220Ω, 1W resistor R3 5k Ω, 2W resistor R4-R8 0.25Ω, 1W resistor R9 6.2Ω, 1W resistor IC1 7812 voltage regulator SPST switch S1 120/17-24 VAC T1 power transformer (NOTE: must be able to handle full current)

Miscellaneous: NE1 neon bulb, binding posts, line cord, 0-25 VDC voltmeter, 0-30 amp ammeter, heat sinks, chassis, blower, fuseholders, and bulb socket.



American Heart Association



RF POWER AMPLIFIERS

NEW! 400 WATTS (144-148 MHz)

(13.6 V)

Repeater

Repeater HPA

Repeater HPA

HPA

HPA

Model	(W)	(W)	(A) ((dB) (dB)	Туре
50 MHz					
0508G	1	170	28	15/0.6	Standard
0508R	1	170	28	-/-	Repeater
0510G	10	170	25	15/0.6	Standard
0510R	10	170	25	-/-	Repeater
0550G	10	400	60	15/0.6	HPA
0550RH	10	400	60	-/-	Repeater HPA
0552G	25-40	400	55	15/0.6	HPA
0552RH	25-40	400	55	-/-	Repeater HPA
144 MH	z				HEALT IN
1403G	1-5	10-50	6	15/0.6	LPA
1409G	2	150	25	15/0.6	Standard
1409R	2	150	24	-/-	Repeater
1410G	10	160	25	15/0.6	Standard
1410R	10	160	24	-/-	Repeater
1412G	25-45	160	20	15/0.6	Standard
	(Participation Const. C.)	000000	HATTER OF		The state of the s

19

54

54

50

50

15/0.6

15/0.6

160

400

400

400

400

Pout Ic Gain/NF

INTERNATION OF THE PROPERTY.	-100	400	45	15/0.6	HPA
1454RH 50	-100	400	45	-/-	Repeater HPA
220 MHz					
2210G	10	130	20	12/0.7	Standard
2210R	10	130	19	-/-	Repeater
2212G	30	130	16	12/0.7	Standard
2212R	30	130	15	-/-	Repeater
2250G	10	220	42	14/0.7	HPA
2250RH	10	280	45	-/-	Repeater HPA
2252G	25	220	36	14/0.7	HPA
2252RH	25	280	40	-/-	Repeater HPA

10	100	19	10/1.1	Standard
10	100	18	-/-	Repeater
20-30	100	19	10/1.1	Standard
20-30	100	18	-/-	Repeater
10	175	34	12/1.1	HPA
10	175	34	-/-	Repeater HPA
25	175	29	12/1.1	HPA
25	175	29	-/-	Repeater HPA
	10 20-30 20-30 10 10 25	10 100 20-30 100 20-30 100 10 175 10 175 25 175	10 100 18 20-30 100 19 20-30 100 18 10 175 34 10 175 34 25 175 29	10 100 18 -/- 20-30 100 19 10/1.1 20-30 100 18 -/- 10 175 34 12/1.1 10 175 34 -/- 25 175 29 12/1.1



25-45

10

1412R

1450G

1452G

1450RH

1452RH



MODEL 14106

All amplifiers (non-rptr) are linear, all-mode with fully automatic T/R switching and PTT capability. The receive preamps use GaAs FET devices rated at .5 dB NF with +18 dBm 3rd order IP. LPA, Standard and HPA amps are intermittent duty design suitable for base and mobile

Amplifier capabilities: High-power, narrow or wideband: 100-200 MHz, 225-400 MHz, 1-2 GHz, Military (28V), Commercial, etc. — consult factory. A complete line of Rx preamps also available.

operation. Repeater amps are continuous duty, class C.

RX Preamplifiers

Tie.	Band	Model	NF (dB)	Gain (dB)	Conn	ector
0.000	MHz	0520B	.5	25	BNC	
50	MHz	0520N	.5	25	N	10
14	4 MHz	1420B	.5	24	BNC	3, 3
14	4 MHz	1420N	.5	24	N	
22	O MHz	2220B	.5	22	BNC	3
22	O MHz	2220N	.5	22	N	1
44	O MHz	4420B	.5	18	GNC	
44		4420N	.5	18	N	

Consult your local dealer or send directly for further product information. All Products Made in USA.



TE SYSTEMS P.O. Box 25845 Los Angeles, CA 90025

TEL 213-478-0591 FAX 213-473-4038

Michael Bryce WB8VGE 2225 Mayflower NW Massillon OH 44646

KD8JN's QRP Achievements

If you have never taught a Novice class, you're missing out on a lot of fun. When I teach a class, we have a good time. That's the way it's suppose to be, right? The class learns all about deep earth antennas, dark emitting diodes, and feedlines long enough to reach from the antenna to the radio.

Now I guess you're wondering what this has to do with QRP. Well, one of the young men in my class turned out to be one hell of a QRPer and DXer. This month we'll take a peek inside the shack of Randy Phelps KD8JN (see the Photo).

Randy works on all bands and most modes, including RTTY and packet, although not necessarily with QRP. When the HF bands are running, you'll see Randy's TNC sending to the DX cluster NODE. In the shack you'll find a Heath SB-220 ready and willing to break through the pile-up to work a new DX station if need be.

Low Power Operation

However, the DX total with just the 2 watt Argonaut 515 is very impressive. Randy has over 202 stations worked and 164 stations confirmed. The skill needed to work, using a pea-shooter, side by side with the big guns, really paid off.

Randy took first place, single op, allband U.S.A. 8th district place in the 1989 CQ World Wide DX contest in the QRP section. He also impressed the neighbors with his first place single op phone, Ohio section, in the 1989 ARRL DX International DX contest. Not bad considering the amount of RF power used was less than that required to run the PK-232!

QRP Antennas

Randy will be the first one to admit the need for a better-than-average antenna farm when running QRP and chasing DX. Randy's antenna installation would make any ham's want list. Nope, it's not comprised of three monoband beams placed a full wavelength apart. It's a TH6 DXX tribander in a city lot. Simple wire dipoles are used for 40 and 80 meters. What

makes Randy's systems click is smoothing out all the rough edges.

I've discussed these before, here in the "QRP" column. All the antenna's hardware is stainless steel. Every PL-239 has a silver plated-Teflon™ insulated center. No hamfest cheapies here! The feedline, while just coming short of nitrogen-filled 7/8" hard-line, is the best you can buy. You'll find no "barrel" connectors in any of Randy's feedlines. There is only one RF power meter/SWR bridge in his shack. And finally, everything in the antenna farm is designed to be used at the maximum legal power.

As you can see, Randy is a very active ham. I'll get a call from him during the contests asking if I have a 5Y4GT. I can't let this one go, so I tell him, "No, but I think there's one in the junk box." Next time you hear Randy on the air, ask him if he has a 5Y4GT.

Expanded Voltmeter

Several months ago I had a small circuit for expanding the range of a 0-50 µA meter to read 10-15 volts. It was a simple little circuit using a 10 volt zener diode and some resistors. This month I'll show you an expanded voltmeter that works even better.

Take a look at the schematic. The voltage reference this time is nothing more than an 8 volt regulator. An LM78L08, to be precise, and a resistive voltage divider. When coupled to a 0-50 μA meter, the range will be 10-15 volts. What makes this circuit a bit better is the ability to zero the meter at exactly 10.0 volts on one end, and 15.0 volts on the other end. When using only the 10 volt zener diode, sometimes the meter would not fall to 10 volts, when in fact the battery voltage is 10 volts.

The circuit may be built on a small perfboard or PC board. Make the board small enough to mount directly to the back of the meter. Use good quality parts for the meter; they will reflect higher accuracy.

To calibrate the expanded voltmeter, adjust the 1000 ohm trimmer so that the meter reads zero with 10 volts at the input. Raise the input to 15 volts and set the 20k trimmer for full scale (15 volts); you might want to re-check the setting by running through them a second time. Be sure to use a good, high quality digital voltmeter when setting up the circuit. With a good digital meter for reference, you'll have resolution down to 0.1 volt-or better.

I used a 0-1 mA meter in place of the 0-50 µA meter. Doing this, I had to change the value of the 56k resistor in the voltage divider. I had to drop the resistor's value to 4.7k to get the meter to operate correctly. With the 0-1 mA meter, the circuit draws 27 mA from the battery you're checking.

That's all for this month. I still have some Pulse Charger kits left at \$29.95 + \$2.50 P/H. Great project to charge up those gelled lead-aid batteries for winter projects.

Getting deep into winter, homebrewing goes into full gear. Next month we'll look at Mike's Rules of Ten. 73



Photo A. Avid DXer and QRP enthusiast Randy Phelps KD8JN at his operating position.

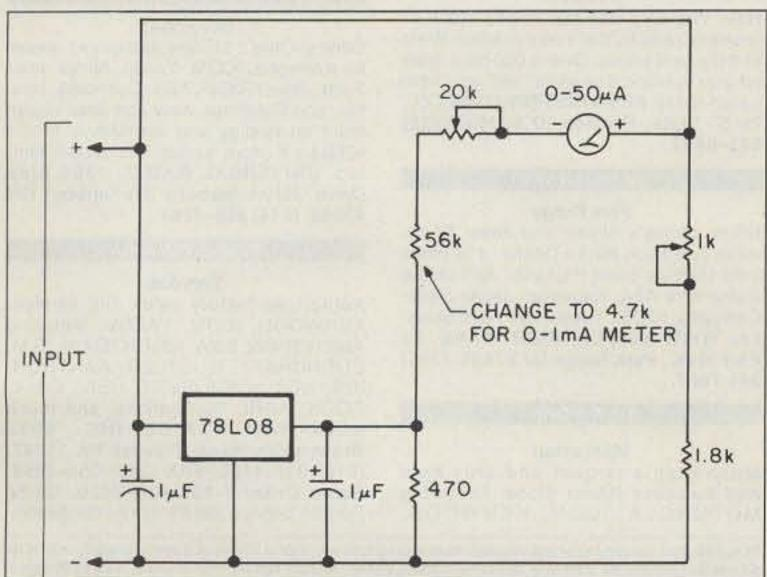


Figure. Schematic diagram of the expanded voltmeter.

BRAINSTORM ENGINEERING 2948 1/2 HONOLULU AVE. LA CRESCENTA, CA. 91214 PHONE (818) 249-4383 FAX (818) 248-0840

MULTI-MODE SR4 SIMPLEX REPEATER



NO DUPLEXER NEEDED!

USE ONE RADIO AND ONE SIMPLEX FREQUENCY!**

GENERAL INFORMATION

THE SR4 IS A FULLY SELF-CONTAINED, MICROPROCESSOR PASED, REMOTE PROGRAMMABLE CONTROLLER, CAPABLE OF OPERATING ONE OR TWO RADIO TRANSCEIVERS IN SIMPLEX REPEATER, SPLIT SIMPLEX REPEATER, DUPLEX REPEATER CONTROLLER, VOICE MAIL AND VOICE IDER MODES SEPARATELY OR SIMULTANEOUSLY.

- ONE RADIO SIMPLEX REPEATER
- DUAL RADIO SIMPLEX REPEATER
- CROSS BAND SIMPLEX REPEATER
- CROSS BAND DUPLEX REPEATER
- CROSS BAND SPLIT SIMPLEX / DUPLEX REPEATER
 REMOTE LINK
- 2 MINUTES & 48 SECONDS OF TIME
 - MOBILE EXTENDER VOICE MAIL - AUTOMATIC VOICE IDENTIFIER - AUXILIARY OUTPUT

\$399.00

"no duplexer needed for simplex repeater functions

** for "one radio simplex repeater" MASTERCARD • VISA • AMERICAN EXPRESS • DISCOVER

DUAL RADIO SPLIT SIMPLEX REPEATER

DUPLEX REPEATER CONTROLLER

REPEATER BACK-UP SYSTEM

BI-DIRECTIONAL DUPLEX REPEATER

RTTYLOOP

Amateur Radio Teletype

Marc I. Leavey, M.D., WA3AJR 6 Jenny Lane Baltimore MD 21208

Oops! It DOES Exist

How could I have been so blind? I mean, it was right there, under my nose. All I had to do was look for it! In the October 1991 "RTTY Loop" I mentioned that some amateurs were looking for interfacing for their Commodore computers on RTTY, and I said that the old Microlog stuff was great but no longer available. Was I wrong!

Thanks to Michel Ricard VE2DDT and others, my attention has been drawn to the advertisement on page 26 of the same issue of 73. G and G Electronics of Maryland is just the answer for the amateur looking to put his or her Commodore computer onto the air.

The upshot of this is that I had a delightful conversation with Jeff Goldman, of G
and G Electronics, who gave me some
background on the situation. It seems that
G and G was a dealer and service facility
for Microlog equipment, both companies
being located in Gaithersburg, Maryland,
a suburb of Washington, DC. Microlog decided to pursue other markets, and the
amateur line was in danger of being orphaned. That's when G and G stepped in.
With the original equipment and plans produced by Microlog, they have tooled up to
continue to produce this line of amateur
computer RTTY equipment.

The G and G line currently features five systems or devices, which can, among other things, put your VIC-20 or C-64 on the air as a receive-only unit, multimode transceiver, or intelligent terminal. The units are affordable, and represent quite a bang for the buck!

The Morse Coach

Here's a simple plug-in cartridge for the expansion port on a C-64 that enables a complete, computer controlled Morse teaching plan. In use by government agencies and military programs, this trainer is as useful for the individual as it is for club programs.

An "Alphabet" mode presumes no prior knowledge of Morse, and sends the characters at a minimum 10 wpm character rate, with variable spacing for the slower rates. This avoids the "dit counting" pitfall well known to instructors. (Uncle Wayne's tapes work the same way!) A "Practice" program sends a predetermined number of five character groups, with the student typing in the answers. After the run, a score is displayed. In the "Speed Test" routine, getting less than 80% correct aborts the test.

Both of these latter tests employ logic to allow for the characters to get "out of sync" by either missing a key or hitting a key twice. Lacking that, one miss could throw the entire test out of line.

Overall, the Morse Coach may be just the answer for individuals, clubs, or groups studying for a Morse code test.

The SWL Cartridge

By plugging this simple cartridge into your C-64 or C-128 expansion port, you can turn your computer into a RTTY and Morse receiver. All it needs is receiver au-

dio, and the screen displays a real-time clock, mode and speed in use, and status indicators, along with the incoming text. Reception of five-level Baudot at 60, 66, 75, 100 and 132 wpm is supported, along with ASCII at 100 and 300 bauds, and

A video "cross" display is simulated for RTTY tuning and a red dot for Morse. Audio is piped through the TV speaker so that monitoring the band becomes an easy matter.

Morse from five to 99 words per minute.

Along with the SWL Cartridge, an AIR-DOS disk program is available, which allows saving the received data to disk. Printer output is provided to the standard computer printer, with either manual or keyword control. If receiving Morse or RTTY is your desire, this may be just the package.

ART-1 All-Mode Terminal

Here's a multi-mode controller that plugs into your C-64 or C-128 and provides a wide range of digital modes in a small package. The ART-1 features RTTY, ASCII, Morse, and AMTOR, in a box less than six by six inches big.

Physical connection to the C-64 or C-128 is via a cable to the user port. Radio input is via receiver audio, and transmit output may be positive voltage switching for CW and FSK, AFSK tones for microphone input, and PTT transmitter control. No power supply is required, all operating voltages being obtained from the host computer.

As with the SWL, operation on Morse at speeds up to 149 wpm, on RTTY at speeds from 60 wpm (45.45 bauds) to 132 wpm (100 bauds), and ASCII at the standard 110 and 300 bauds, is supported. Additionally, four AMTOR modes are supported: Mode A (CHIRP), Mode B (FEC), Collective/Selective Broadcast, and Listen Mode (eavesdrop Mode A).

With the same on-screen tuning cross or light, operation of this little wonder is straightforward and should provide years of flexible communication.

AIR-1 Cartridge

The preceding units were designed for the C-64 or C-128; here is one for the "lowly" VIC-20. The AIR-1 cartridge provides full RTTY, Morse, and AMTOR operation in a plug-in cartridge at a budget price.

Fitting directly into the computer's expansion port, this cartridge takes receiver audio and puts out positive and negative switched levels for RTTY and CW, plus AFSK tones for microphone keying. As with the others in the line, support for Morse to 149 wpm, Baudot from 60 wpm to 132 wpm, and ASCII at 110 or 300 bauds, is provided. AMTOR support is also available in the same four modes as the ART-1. A real-time clock, selective calling, WRU (who are you), and multiple transmit buffers make the AIR-1 a fully functional unit.

There is even a code practice routine built in, to send random five-character code groups at any programmed speed. A true RTTY demodulator is built in as well, handling the standard tone pairs of 2125/2295 Hz, with switch-selected mode or narrow shift.

AIRDISK

If you have a terminal unit and Commodore computer, the AIRDISK may be just what you're looking for. Containing the software of the AIR-1, but not the hardware, this program adds the all-mode capability of the AIR-1 to VIC-20 and C-64 computers for less than forty bucks.

As with the others, operation is on all modes, with the same spectrum as the AIR-1. On-screen tuning and software digital filtering makes operation on the bands a piece of cake. This program acts as a software interface between just about any terminal unit and your computer, allowing you to either use one you have, or experiment with new demodulator designs.

Both VIC-20 and C-64 programs are on the same disk, with the VIC-20 requiring at least 16K of RAM in the computer. For those C-64 users who do not want or have a disk, an AIR-ROM software cartridge is also available. If you have a demodulator you are happy with, this is certainly the most cost effective way to go.

Overall, we all need to thank G and G Electronics of Maryland for promoting the old Microlog line. Far too often in the amateur RTTY world we have seen wonderful equipment produced then discontinued as the manufacturer abandons the ham market. Several such units are sitting on my shelves now. Fine though they were, they were dead ends on the road of technological development. By continuing to support our market, G and G deserves our support in return. Thanks!

Next month I may have another program for the MS-DOS crowd with potent possibilities. In the meantime I look forward to hearing from you by mail or on CompuServe (ppn 75036, 2501), Delphi (username MARCWA3AJR), or now on America Online as well (screen name MarcL9). I'll tell you more about America Online in the future, too, don't worry!

Morse Coach	C-64	\$ 49.95
SWL Cartridge	C-64/C-128	\$ 69.95
AIRDOS	disk	\$ 15.00
Pkg. of all three:		\$119.95
ART-1	C-64/C-128	\$199.00 w/program disk
ART-1	cartridge	\$ 59.95 program on ROM
AIR-1	VIC-20	\$ 99.95 w/AMTOR
AIR-1	C-64	\$199.00 w/o AMTOR
AIR-1	C-64	\$279.00 w/AMTOR
AIRDISK	VIC-20 (16K)/C-64	\$ 39.95
AIR-ROM	C-64	\$ 59.95

All prices are list price. Shipping, handling, and tax, where applicable, are additional. Available from: G and G Electronics of Maryland, 8524 Dakota Drive, Gaithersburg MD 20877. Phone: (301) 258–7373.

DEALER DIRECTORY

DELAWARE

New Castle

Factory authorized dealer! Yaesu, ICOM, Kenwood, Ten-Tec, AEA, Kantronics, DR-SI Mfg., Ameritron, Cushcraft, HyGain, Heil Sound, Standard Amateur Radio, MFJ, Hustler, Diamond, Butternut, Astron, Larsen, and much more. DELAWARE AMATEUR SUPPLY, 71 Meadow Road, New Castle DE 19720. (302) 328–7728.

IDAHO

Preston

Ross WB7BYZ has the largest stock of amateur gear in the intermountain West and the best prices. Over 9,000 ham related gear in stock. Call us for "all" your ham needs today. ROSS DISTRIBUTING CO., 78 S. State, Preston ID 83263. (208) 852–0830.

NEW JERSEY

Park Ridge

North Jersey's oldest and finest Shortwave and Ham Radio Dealer. 1½ miles from Garden State Parkway. Authorized Dealers for AEA, Kenwood, Japan Radio Company, ICOM, Yaesu, etc. Ham Sales, Lee WK2T. GILFER SHORTWAVE, 52 Park Ave., Park Ridge NJ 07656. (201) 391-7887.

NEW YORK

Manhattan

Manhattan's largest and only ham and business Radio Store. Featuring MOTOROLA, ICOM, KENWOOD, YAESU, AEA, SONY, PANASONIC, MFJ, GBC CLOSED CIRCUIT TV CAMERAS AND MONITORS, BIRD WATTMETERS, OPTO ELECTRONICS FREQUENCY COUNTERS, AOR SCANNERS, TEN-TEC, ETC. Full stock of radios and accessories. Repair lab on premises. Open 7 days. M-F, 9-6 p.m.; Sat. & Sun., 10-5 p.m. We ship Worldwide. For Specific information call or write:

BARRY ELECTRONICS, 512 Broadway, New York NY 10012. (212) 925-7000. FAX (212) 925-7001.

OHIO

Columbus

Central Ohio's full-line authorized dealer for Kenwood, ICOM, Yaesu, Alinco, Info-Tech, Japan Radio, AEA, Cushcraft, Hustler, and Butternut. New and used equipment on display and operational in our 4000 sq. ft. store. Large SWL department, too. UNIVERSAL RADIO, 1280 Aida Drive, Reynoldsburg (Columbus) OH 43068. (614) 866-4267.

PENNSYLVANIA

Trevose

Authorized factory sales and service. KENWOOD, ICOM, YAESU, featuring AMERITRON, B&W, MFJ, HYGAIN, KLM, CUSHCRAFT, HUSTLER, KANTRONICS, AEA, VIBROPLEX, HEIL, CALLBOOK, ARRL Publications, and much more. HAMTRONICS, INC., 4033 Brownsville Road, Trevose PA 19047. (215) 357–1400. FAX (215) 355–8958. Sales Order 1-800-426–2820. Circle Reader Service 298 for more information.

DEALERS: Your company name and message can contain up to 50 words for as little as \$420 yearly (prepaid), or \$210 for six months (prepaid). No mention of mail-order business please. Directory text and payment must reach us 60 days in advance of publication. For example, advertising for the April '91 issue must be in our hands by February 1st. Mail to 73 Amateur Radio Today, Box 278, Forest Road, Hancock NH 03449.





AMATEUR RADIO-KING OF HOBBIES


This 16-page booklet is

packed with information on the basics of ham radio ... how to get a license and who to contact for your test. To obtain a free copy, call **NARA** at 1-800-GOT-2-HAM.

YOU CAN PASS THE CODELESS HAM RADIO TEST AND WE GUARANTEE IT!

It's easy and fun with the NARA Education Package. You get Don Stoner's Ham Radio Handbook, IBM or Macintosh compatible software to test your knowledge after you have studied the book; a complete list of Contact Volunteer Examiners, the FCC Rules and Regulations for ham radio, a copy of Amateur Radio—King of Hobbies, plus a bonus copy of our monthly journal, The Amateur Radio Communicator. The NARA Education Package is only \$29.95 for the IBM or \$49.95 for the Mac version (3.00 S&H).

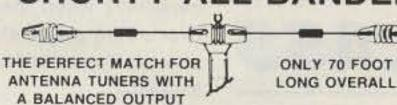




16541 Redmond Way, Suite 232 Redmond, WA 98052 Telephone Free 1-800-GOT-2-HAM

CIRCLE 223 ON READER SERVICE CARD

SHORTY ALL-BANDER



Completely factory assembled ready to use

- Small, lightweight, weatherproof, sealed shorteners with stainless stee eyelets
- Heavy 14 (7/22) gauge stranded copper antenna wire to survive thos severe storms
- Center fed with 100 feet of low loss 450 ohm balanced transmission line
- Includes center insulator with an eye hook for center support
 Includes custom molded insulators molded of top quality material with high dielectric qualities and excellent weatherability

Complete installation instructions included

Overall length 70 feet, less when erected as an inverted vee or sloper

Handles 2 kw PEP & covers 160 through 10 meters
 May be trimmed to fit small city lots

Only \$39.95 PPI

The ALL-BANDER DIPOLE, all-band doublet type antenna is fully assembled, overall length 135 feet with 100 feet 450 OHM feedline

Only \$29.95 PPD

G5RV ANTENNA



The G5RV MULTIBANDER antenna is an excellent all band (3.5.30 MHz) 102 foot dipole. On 1.8 MHz the antenna may be used as a Marconi type antenna when used with a tuner and a good earth ground. The proper combination of a 102 foot flat-top and 31 feet of 300 ohm KW twinlead transmission line achieves resonance on all the amateur bands from 80 through 10 meters with only one antenna. There is no loss in traps and coils. The impedance present at the end of the 300 ohm KW twinlead transmission line is about 50-60 ohms, a good match to the 70 feet of RG8X mini foam coax. It comes completely assembled ready for installation, handles 2 KW PEP and may be used in a horizontal or inverted. V. configuration.

rted 'V' configurat	ion	Service of the service of the service of	
MODEL	BANDS	LENGTH	PRICE
G5RV-MB	80-10	102"	\$49.95 PPD
	(model	illustrated)	
G5RV	80-10	102	\$34.95 PPD
(no xfmr	or cable.	with 31' bal	feedline)
G5RV JR	40-10	51	\$29.95 PPD
(na xfmr	or cable.	with 26' bal.	teedline)

AT YOUR DEALER, IF NOT, ORDER DIRECT

VGE

VAN GORDEN ENGINEERING BOX 21305, S. EUCLID, OHIO 44121 PHONE (216) 481-6590 FAX (216) 481-8329

CIRCLE 120 ON READER SERVICE CARD


Budget QSLs \$39/1000

plus \$3.75 Shipping in U.S.

* RAISED PRINTED *
BEAUTIFUL, GLOSSY INK

Thought you couldn't afford really good QSLs? These high quality RAISED PRINTED cards can be in your hands for only 4c each! Your choice of 4 colors of 67 lb. bristol stock: Gray, Yellow, Blue, Ivory. We print in blue ink in the format shown. If you don't want the state outline, we can remove it and make the callsign larger to balance the card. NO EXTRA CHARGE for ARRL logo, or extra wording if we have the room. Order with confidence, these are the best value in Ham Radio today! Your satisfaction is guaranteed. Send your check or call us if you have Master-Card or Visa.

Need a custom card? Call (318) 443-7261.



DENNIS WA5QMM

NETWORK QSL CARDS

P.O. Box 13200, Dept. 73 Alexandria, LA 71315-3200 (318) 443-7261 or FAX your order to: (318) 445-9940

CIRCLE 44 ON READER SERVICE CARD

Orlando HamCation and Computer Show

March 13, 14 and 15, 1992

1992 ARRL North Florida Section Convention

Lots of FREE parking on site!

Special DESIGNATED space for exhibitors, handicapped and RVs

Expanded RV areas, with hookups, inside the fairgrounds fence

Enlarged tailgate area 100 plus commercial exhibitors 480 plus indoor swap-shop tables Talk-in on 146.16 / .76 repeater Foxhunt contest on Saturday

Ladies programs and amateur forums on Saturday at Host Hotel

FCC exams at Host Hotel, on Sunday at 9 AM sharp, (pre-registration required) FREE transportation between host hotel, forums, and fairgrounds

Location:

Central Florida Fairgrounds
4300 West Colonial Drive
Orlando, Florida
For more information:
Orlando HamCation
P.O. Box 547811
Orlando, Florida 32854-7811
SASE REQUIRED

(407) 898-1027 - Commercial booths (407) 841-4345 - Indoor Swap Tables (407) 657-9052 - all other

Host Hotel
Ramada Orlando Central
(407) 295-5270
(mention HamCation for special rates)

HAMS WITH CLASS

Carole Perry WB2MGP Media Mentors, Inc. P.O. Box 131646 Staten Island NY 10313-0006

Keys to Motivation

The theme of this month's column is motivation. There is probably no other factor that is more directly responsible for the success or failures we experience in life than that of motivation. It permeates and affects everything we do, but it is especially important for those of us who are teachers or instructors to understand the importance of motivation in the learning process. Someone once said, "The man who believes he can do something is probably right, and so is the man who believes he can't."

Those of us who stand in front of the classroom must never forget that the youngster or adult who is sitting before us needs a reason to be listening, a desire to learn, and a belief that he or she can master the material. All of us require motivation to master new skills and grow.

The teacher of a technical subject should be especially sensitive to the ability levels of the students, and be sure to present the curriculum in a way that is relevant to their needs.

A Quiz

Try to imagine how you would feel if a teacher were to give you just five minutes to translate and react to the following popular adages (see the answers at the end of the column):

- Avian species of identical plumage congregate.
- Freedom from encrustations of noxious substances is contiguous with conformity to divine prescription.
- Pulchritude possesses solely cutaneous profundity.
- A superannuated canine is immune to indoctrination to innovative maneuvers.
- Ululate not over precipitated lacteal secretion.
- All that coruscates with resplendence will not assay auriferous.
- The existence of visible vapors from ignited carbonaceous materials confirms conflagration.
- 8. Mendicants are interdicted from elective recipiency.
 - 9. Probity gratifies reflexively.
- Inhabitants of vitreous edifices ill-advisedly catapult petrous projectiles.

If you're like most of us, you experienced frustration and anxiety while rushing in to translate the words a teacher told you to respond to. Every day, all across the country, children are sitting in classrooms feeling frustrated and anxious because they don't understand what's being said to them. It may be English that's being spoken, but it's not appropriate to the children's ages or abilities, and it's certainly not relevant to their lives.

Specific Points

Diana Ramsey, in her book Keys to Motivation, notes some research findings for teachers to keep in mind.

- In order for a learner to take a risk in the learning environment, the learner must perceive that risk as being manageable.
- The degree of risk present in a learning situation is uniquely perceived by each learner.
- The teacher, as motivator, can create a classroom climate where risktaking is part of the learning process.
 Exploration, growth, and learning result from students mastering challenges the teacher presents.
- 4. The #1 motivator is an opportunity for success.
- Students learn best when they are fully involved and appropriately challenged. The teacher should initiate a rotation of challenge and success.
- Learners must see a payoff for their efforts if motivation is to be maintained.
- Both boredom and fear decrease student opportunities to learn. Fear and boredom are negative stresses,

especially when they are sustained over a long period of time. Hence the phrases "bored to death" and "scared to death."

Dialogs with Self and Other

Positive affirmations are statements we should learn to use and encourage more often in our daily lives. They are especially important in the classroom. We all draw strength from many sources—a higher power, our parents, family, friends, and co-workers. A powerful source of strength we sometimes forget to use is our own personal power.

Positive affirmations are strong positive statements we make to others and ourselves, or hear others say. They help us tap our internal power and focus on the positive use of that power. The use of positive affirmations in the classroom can help students become self-motivated in their work efforts. It also helps build self-esteem and creates the feeling that we have power over events in our lives.

An example of a positive affirmation is, "I have all the information I need to answer these questions." It avoids the use of negative words like no, can't, don't, and won't, which tap negative energy rather than positive energy. Positive energy affirmations empower

us by focusing on our strengths to manage our weaknesses.

Many successful people have revealed their ability to create a mental picture of success; this is helpful in creating a positive affirmation. Teachers who encourage the use of positive affirmations are going a long way towards ensuring that they will have a group of happy, successful, highly motivated students who are eager to come to class and will enjoy and benefit from the learning process.

Quiz Answers

- 1. Birds of a feather flock together.
- Cleanliness is next to godliness.
- 3. Beauty is skin deep.
- You can't teach on old dog new tricks.
- Don't cry over spilled milk.
- 6. All that glitters is not gold.
- 7. Where there's smoke, there's fire.
- 8. Beggars can't be choosers.
- 9. Goodness is its own reward.
- People who live in glass houses shouldn't throw stones.

Please send write-ups on interesting classes, recruiting ideas, youth club activities, or individual children's experiences along with photos, to Carole Perry at the above address.



Photo A. Good motivation is the key to happy, learning students. In the ham class as well as in the school classroom, be sure to provide an environment that encourages risk-taking and success.



Photo B. A good teacher makes sure every student has the opportunities for challenge and success.

HOMING IN Continued from page 60

and DX clubs in the USA, the JAs have organizations devoted to foxhunting.

Commercial RDF gear is plentiful and popular. Typical hand-held units for 2 meters feature a 2-element phased array beam, similar to the HB9CV array found in HF DX stations. This array is smaller than a yagi, which makes it excellent for romping through the brush.

The receiver, built into the short boom, is synthesized to cover 144 to 146 MHz. It detects both AM and FM, and is very sensitive. An S-meter and electronic attenuator are included, giving contestants the ability to estimate distance to the fox. One model features an audio S-meter in one channel of stereo headphones, and receiver audio in the other channel.

You ask, "Why aren't these state-ofthe-art sets exported to the USA?" Good question-I'd like to know, too. With a slight modification, they would cover the full US 2 meter band. Perhaps US importers don't think that Thunters here will buy enough of them to cover the high cost of FCC receiver certification. What do you think?

In addition to on-foot radio races, Japanese hams are discovering mobile T-hunts. World-class T-finder Yoshiko Yamagami JQ1LCW sent pictures of a June 1991 nighttime event. Yagis were the most popular RDF antennas (Photo C), with some ingenious methods of mounting and turning.

Yoshiko says her club holds a hunt every two months, with a two-hour time limit. It's common to see 20 to 30 vehicles competing. The Japanese are strong supporters of national and international events. The All-JA-DF competition for 1991 was held in October near Mt. Fuji. JA hams have participated in the Friendship Radio Games and the All-China RDF Contest.

Your Turn

What is your club doing about RDF, for sport or more serious purposes? Send me your T-hunt news and photos to share with "Homing In" readers. If your club's newsletter reports on Thunting, how about putting me on the mailing list?

You say there is no hunting in your area? Well, your assignment for next month is to start one. Just talk it up and you will probably be surprised at the response.

Kevin Kelly N6QAB, an intrepid Southern California T-hunter, moved to Albuquerque some months back and found no radiosporting activity. After a bit of jawboning and demonstrating, an active hunting crew developed. You can now find a 2 meter mobile hunt there almost any weekend.

So now it's your turn. I expect a full report. 733

Amateur Software and Hardware for the Commodore User



ART-1: A complete interface system for send and receive on CW, RTTY (Baudot & ASCII) and AMTOR, for use with the Commodore 64/128 computer. Operating program on disk included.

\$199.00

\$69.95

AIR-1: A complete interface system for send and receive on CW, RTTY (Baudot & ASCII) and AMTOR, for use with Commodore VIC-20. Operating program in ROM.

\$99.95





AIRDISK: An AIR-1 type operating program for use with your interface hardware. Both VIC-20 and C64/128 programs on one disk. \$39.95

AIR-ROM: Cartridge version of AIRDISK for C64/128 only.

\$59.95

SWL: A receive only cartridge for CW, RTTY

(Baudot & ASCII) for use with Commodore 64/

128. Operating program in ROM.

MORSE COACH

MORSE COACH: A complete teaching and testing program for learning the Morse code in a cartridge.

For C64 or C128. VEC SPECIAL

\$49.95 \$39.95

ELECTRONICS G AND G OF MARYLAND

20877 8524 DAKOTA DRIVE, GAITHERSBURG, MD

VISA

repeater controller.

in and play!

(301) 258-7373

Announcing the RBI-1

Now you can control any of the 16 Kenwood® TM-XX1

series mobiles with any advanced computer controls, inc.

Simply connects to the Kenwood through the mike jack.

Controls frequency, power, RF power, CTCSS, Shift, etc.

Supports up to four radios and four bands. Expands user

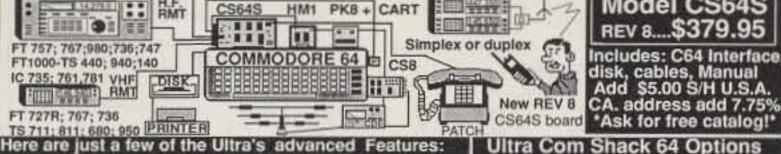
function output. No computer interface required. Just plug

Hall Electronics



CIRCLE 169 ON READER SERVICE CARD

Computer Controlled Ham Shack for personal or club station Ultra Comshack 64 Duplex/Simplex Controller HF & VHF Remote Base & Repeater *Autopatch *Rotor Control *Voice Meters*Paging*Logging*Polite ID's*Voice Packet B.B.S. Model CS64S



vocabulary "Voice clock executes events Daily & Weekly ""Super Macros' user programming language! *300-4 digit user access codes

functions *18 Rotating Polite ID's* 16 External relay controls *CTCSS

Tone Paging' CW Practice with voice "Security mode, T.tone mute" Voice announced user call sign when logging on "Voltage proportional courtesy beep indicates signal strength * 18 rotating Polite ID talls* Safety timers & overrides "Ultra Link" provides T. tone control from remote audio moni-

tored "User programmed multi-tone courtesy beeps each mode" Modern or

Packet control* 9 T. Tone Macros store 26 digit command strings *2 Talk ing Meter inputs * Packet+ Modern input *Simplex Repeater Mode Optional

with DVR * WX1 & PK8 speaks temperature and humidity with polite ID *

Autopatch & Rev *Store 1000 (18 digit) tel. #'s *Quick dial & quick answer

* Directed & general page *50 tel #'s restricted patch *Telephone control

input* Regenerated touchtones *Autopatch auto off, detects calling party

hangup'Pulse or touchtone dial 'Call waiting & last number redial'

H.F.+VHF Remotes H.F. & VHF SQ, det "Scan up/down;100Hz step +

variable scan rate *Monitor mode defeats PTT*Lock mode allows T, tones

to TX through remote "Auto mode & split select "9 Scan memories store

Mode, splits, VFO A & B *Talking Meters; Voltmeter * Voice & CW Beacon

*Voice Rotor control Ultra Comshack 64 Model CS64S... \$379.95

*Time / date macros send touchtones, vary seq. & load Color Bars
*Multi-page Modem transfer Video/Audio

AB15 <-- Minature Audio Amp/ Used by police

needs to be loud! Universal installation diagrams AB1S.... \$ 24.95

TSDQ use as Repeater On/Off, C64 reset,

8/20 VDC, audio in; Field Program 50,000 Codes; Mom. & Latching; Inc.

DPDT Relay: LED digit valid & latch; 24 Pin connector. QUAD option adds: four 2 Amp. relays + 5 digit on & off code for each relay. 2"X3"

des all 16 touchtones. Works with terminal modern programs.

TSDQ 4 DIGIT Touchtone Decoder QUAD Relay Expansion plug-in option

Mac

C64

Video Multi-Page letter & graphics Gen.
*ATV, Slow Scan; HI Res * Autoboot C64 EPROM CART

"Used by 100's of CATV sys. for Local channel insertion

*PK8 & WX1 adds relay control & Temp. & Humidity

*240 letter crawls, flash lines

Touchtone to RS232 Touchtone audio audio input

connector, TTL or RS232 buffered ouputs

*NTSC output & color bars

Ultra Com Shack 64 Options *Load, save, change all from T.tones, Packet, or modem* Unlimited voice *Mount All modules including C64, mounts & cable clamps *Disk & Printer logging of telephone numbers dialed, usage time, Digital Voice Recorder 32 or 64 sec

REV 8....\$379.95

or 12VDC DVM.....\$ 179.95

12V Power for C64 & 1541 ing supply, runs cool & efficient draws <1 amp, Plugs into C64 fused, protected, heavy duty Model DCPS... Add Duplex Control of Remotes

with Telephone amplified hybrid, null & gain pots, & audio preamps Plugs into CS64S board, TLCN....\$ 159.95 Autoboot EPROM cart plugs into C64 or PKB, disk or

System version CART...\$ 109.95 8 On/Off relays Inc. 3 DPDT 2 A relays +5 SW. outputs, Use with HM1 to rotate beam......CS8.....\$ 99.95

Add 2 Voice Meters + 2 Alarm Inputs

8 Relay On/Off Switches. PK8 \$159.95 *PK1 adds Control of Ultra via Packet or Tel. modem and provides a Packet to Voice BBS, Reg. 2nd C64 & PK8, Speak Temperature & Humidity

plugs into PK8. WX1. Rotor control Analog to digital +/- 5 deg. for all rotors HM1..\$ 69.95

Ultra Com Shack 64 Manual operate & set up remote base. Refund 4 Digit Decoder "TSDQ".\$ 89.95; Expand "QUAD"\$ 99.95 with purchase of CS64S.MN.\$25.00

*Mastercard*Visa*Amex*Disc ENGINEERING CONSULTING 583 CANDLEWOOD ST.
BREA, CA. 92621
DAP \$99.95 Tel: 714-671-2009 Fax: 714-255-9984 For more information call or write:

Doug Hall Electronics

815 East Hudson Street Columbus, Ohio 43211

Voice: 614/261-8871 Fax: 614/261-8805

CIRCLE 19 ON READER SERVICE CARD

ABOVE AND BEYOND

VHF and Above Operation

C.L. Houghton WB6IGP San Diego Microwave Group 6345 Badger Lake Ave. San Diego CA 92119

Microwave PLL Bricks

It's the end of the year, and I'm thinking about all the projects I've done. Several of them are still in the mill for improvements, and, considering my basic personality, probably will be forever. I'm still working on the laser communications projects and improving my microwave station for 6 and 10 GHz. Recently they had to take a back seat to other items, particularly vacations and family matters which, of course, take priority.

This month we will wrap up phase-locked brick oscillators for some time, at least until a better device becomes available in surplus. The brick oscillator, in my estimation, is the best single local oscillator. It has promoted interest in microwave, as it is easy to modify to amateur frequencies by retuning the output filter. Once retuned, you have a high precision that's easy to maintain. Accuracy is something in the order of a few kHz at 10 GHz for a stand-alone unit. Long-term (a month or so) stability runs from 20 to 40 kHz.

Where do you get a brick? Check your local swap meets and flea markets. You never know when one might turn up. Keep an ear tuned for commercial stations closing down a microwave link. If you're in education, have your school write a letter

to the communications authority for possible donations of material. It's worth a shot.

As to the applications the brick oscillator can fill, they are many. Use depends on what frequency brick you can obtain. If you can't locate one, I have a modest quantity of 6 and 10 GHz bricks. These include bricks without the harmonic multiplier assembly. This is the type needed for this month's project. All units I specify have been bench-tested and are functioning.

Constructing the Converter

Although the basic brick is used extensively for the 6 and 10 GHz amateur bands, I verified that it can cover other frequencies, including the 2304 MHz amateur and 1691 MHz weather satellite frequencies. While quite different in application, both frequencies present exciting new domains to explore. It is tough to locate surplus components for these frequencies. What came about was the realization that a 10 GHz brick can work on these frequencies, making it possible to more easily construct a 2304 MHz transverter and a receiver for the 1691 MHz weather satellite service.

The trick in making a converter is to come up with a simple mixer and RF amplifier. These are not difficult to obtain from standard designs published previously. The local oscillator is what stumps most people on home-construction projects. I would prefer a GaAsFET ampli-




Photo A. 1691 MHz RF amplifier used in tests. This was a surplus 4-stage block amplifier with a 3 dB noise figure and 40 dB gain over 1.26–1.96 GHz. The square PC board is the home-brew mixer used for 1–2.5 GHz operation. Reference Figure 2.




Photo B. Example of transfer relay. The left unit has been opened for clarity. Only one rocker (actuator for relay shown) transfer relay uses two rocker arms on either side of the relay coil to affect 4-port switching used for "transfer operation." See Figure 3 for details.

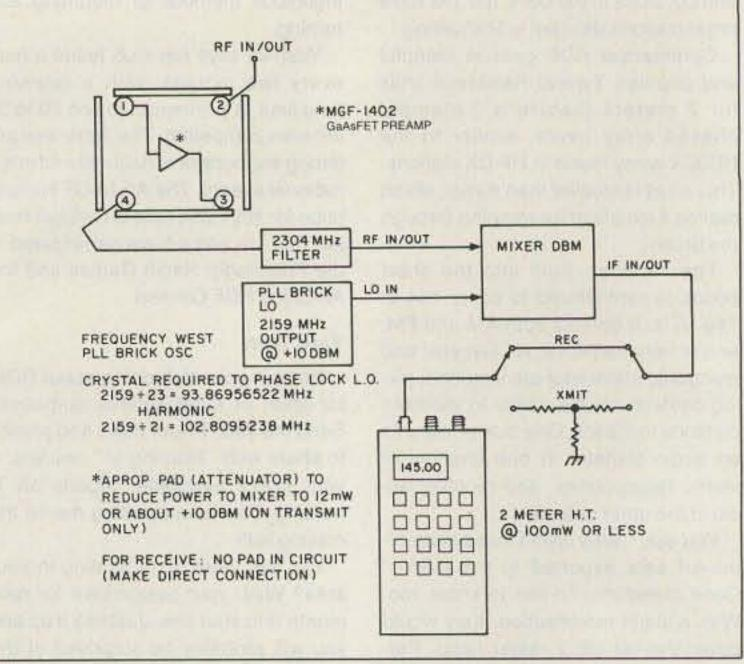


Figure 1. 2304 MHz transmit receive converter using building block method of construction.

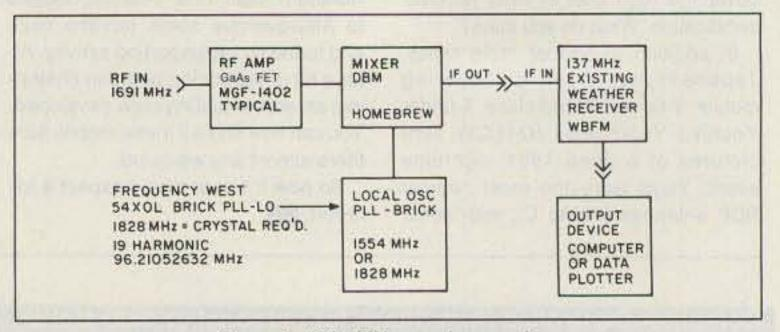


Figure 2. 1691 MHz weather receiver.

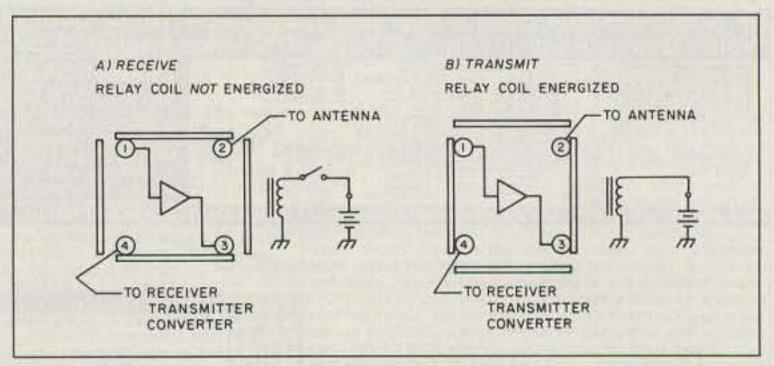


Figure 3. Coaxial transfer relay. Four-coax connector relay with the unique ability to reverse the transmission of an amplifier used non-energized for receive and energized for transmit gain.

fier with a MGF-1402 device. The mixer is not too difficult to come up with. I designed a home-brew mixer for the 1.3 GHz bands which will also work well at 2.3 GHz. Packaged mixers, such as the Mini Circuits Labs TFM series mixers, are small and cost less than \$20 each. Performance is good to 1.5 GHz, which is not bad for a mixer (TFM-5) that is so small you can hide it in a pencil eraser.

The RF amplifiers are not difficult to obtain, either. You can purchase several fully constructed devices. Several GaAsFET amps are available for home-brewing. The ARRL has published excellent designs from both Kent WA5VJB and AL WB5LUA. See Al Ward's article on designs for 2.3–10 GHz in the May 1989 issue of QST. Any ARRL Handbook from the last few years has some of Kent's GaAsFET designs for 1296 MHz. Look them up; they are what the doctor ordered,

and they should be modifiable to work at 1691 MHz.

The main difference between the two converters (apart from frequency) is that the 2304 MHz converter is bi-directional. It will receive as well as transmit, with relay switching used to turn the preamplifier around for transmit. This amplifier will not deliver rock-crushing levels, but it will provide a good 10 to 15 dB gain from the mixer. See Figure 1 for block diagrams of both systems.

The Weather Receiver

The weather satellite converter output is connected directly to a 137 MHz VHF weather receiver. In the 2304 MHz version, the receive circuitry is essentially the same except for relay switching. In transmit, the transfer relay reverses the preamplifier to make it a transmit amplifier. An attenuator is switched

OSO Tutor Study Aid for the Amateur Radio Exams

Mac **IBM**

Now Available - Similar Commercial Radiotelephone license Tutor, \$39.95. Commercial Radar endorsement \$29.95.

Program Features:

- · Runs on IBM Personal Computers and compatibles with minimum 256K RAM or Macintoshes with minimum 512 K.
- · Programs are available for Novice, Technician, General, Advanced and Extra Amateur class exams as well as Commercial Radio Telephone and Commercial Radar Endorsement. Each program sold separately. · Work with the entire question pools (revised with Feb. 1991 changes), or study questions automatically selected by the
- program from your weakest areas. · Includes full screen graphics, explanations on appropriate questions and, on the IBM version, a pop-up calculator.
- ·Logs multiple study sessions and allows resuming at a later time. Returns to review missed questions if desired.
- · Creates randomly generated sample tests on-line or written on Epson/IBM or Macintosh graphics printers.

PA residents add 6%. Price includes shipping.

Add \$2 each for 3 1/2 " IBM Disks Public Domain disk also available. Contains excellent morse

code tutor as well as other Ham Radio programs. Cost is \$5 to cover materials and handling. Call or write to order:



OSO Software

208 Partridge Way Kennett Square, PA 19348 215-347-2109 (Voice or FAX)

Also Available:

QSO Comptroller The ultimate companion for controlling

- late model Kenwood rigs. Full mouse driven graphical user interface.
 Controls all functions of TS-950, 940, 850, 811, 711, 450, 440 and 140.
- Includes integrated logging, custom scanning, extended memories with annotation, real time S & multi-meters on screen, GMT, in/out-of band conditions by license class, and much more.
- · Available for Macintoshes and IBM's with VGA or EGA (>64 k video ram). · Call or write for details

\$99.95

The most advanced program I've tried ... Graphics are extraordinary ... This program should be your first consideration. Gordon West WB6NOA, Worldradio

"Do I recommend the QSO Tutor? Heartily, yes! It really motivated me and it's a great way to test my progress. The learning is a natural by-product of the fun I am having."


Jim Bail KAITGA, 73 Magazine Review

Thanks to your study program I was able to handle the examination confidently and passed with flying colors. If the Extra Class program is as helpful as the Advanced Class was, I look forward to working with it." WAGNDF

"Using QSO Tutor made studying for the exam enjoyable and interesting, thanks to your program I passed the technician test with a perfect score." N3GME

"I easily passed my Advanced Class test on the first try thanks to your great software!! WAJWOM

Thanks for thinking of us hams. Your program has eliminated the worry of the Theory part of the test for me." KA3RHW



CIRCLE 145 ON READER SERVICE CARD

TALK WITH THE KNOWLEDGEABLE PEOPLE AT



FEATURING AN EXTENSIVE LINE OF YAESU PRODUCTS



ALL MODE HF BASE STATION

#FT1000D

YAESU U.S.A.

FT33R/TTP	220MHZ HT	\$328.00
FT411E	2M HT	\$346.00
FT811	440 MHZ HT	\$349.00
FT470	2M/440 HT	\$404.00
FT911	1200 MHZ HT	\$429.00
FT4700RH	2M/440 MOBILE	\$689.00
FT757GXII	ALL MODE HF PORTABLE	\$929.00

IF YOU'RE IN THE BAY AREA, STOP BY!



1000 S. BASCOM AVENUE SAN JOSE, CA 95128

Call us at (408) 998-5900

Since 1933

CIRCLE 132 ON READER SERVICE CARD

3-YOUR BATTERY STORE

ICOM BATTERY INSERTS BP-2 7.2V 500mah \$14.00 \$15.00 BP-3 8.4V 270mah BP-5 10.8v 500mah \$21.00 BP-7 \$23.00 13.2v 500mah BP-8 8.4v 800mah \$21.00 **BP-22** 8.4v 270mah \$22.00

KENWOOD BATTERY INSERTS PB-21 7.2v 200mah \$12.00 PB-21H 7.2v 600mah \$15.00 PB24 Tabs 600mah 9.6v \$15.00 PB-25/26 8.4v 500mah \$18.00

YAES	SUBATI	ERY INSE	RIS
FNB-3/3A	10.8v	500mah	\$28.00
FNB-4/4A	12v	500mah	\$27.50
FNB-10	7.2v	600mah	\$15.00
FNB-11	12v	600mah	\$30.00
FNB-12	12v	500mah	\$30.00

600mah

600mah

7.2v

MORE BATTERY INSERTS				
Tempo S1 Early	270 mah	\$19.95		
Tempo S2/4/5 Late	500mah	\$21.00		
Standard BP-1	270 mah	\$19.95		
Ten-Tec BP1	500mah	\$19.95		
San-Tec #142#144 Tabs	600mah	\$22.00		
Azden 300 Tabs	600mah	\$15.00		
Rearcat	600mah	\$20.00		



SANYO 600MAH "AA"1.50 each

ICOM complete packs

BP-3	8.4v
BP-5	10.8v
BP-7	13.2v
BP-8	8.4v
BP-7S	13.2v
BP-8S	9.6v

Super Packs For ICOM 2SAT, 4SAT, AND 24AT RP83 600mah

01 00	f 1 fee W	ooonian	Ψ00.00
BP83-S	7.2v	750mah	\$38.00
BP84	7.2v	1000mah	\$50.00
BP84-S	7.2v	1400mah	\$60.00
BP85-S	12.0v	800mah	\$60.00

complete packs

FNB-10 7.2v \$34.00 600mah **FNR-11** 12 Dv 600mah \$52 00

1 145-11	12.04	oooman	WOE.00
FNB-12	12.0v	500mah	\$45.00
FNB-12S	12.0v	600mah	\$48.00
FNB-14	7.2v	1000mah	\$48.00
FNB-14S	7.2v	1400mah	\$59.00
FNB-17	7.2v	600mah	\$35.00



*FNB-2 10.8v 500mah \$19.00

270mah	\$33.00
500mah	\$42.00
500mah	\$60.00
800mah	\$60.00
1200mah	\$59.00
1200mah	\$59.00



Replaceable AA battery holder \$20.00 BP-BH BP-BH with 8 NiCad cells \$26.00



\$18.00

\$15.00







Shipping & Handling \$3.00 Florida residents must add 7% sales tax

279 Douglas Ave. Altamonte Springs, FL 32717

E CATALOG•DEALER INOUIRES WELCOME

ORDER TOLL FREE 800 • 346 • 0601

Regency MT1000 Tabs

FNB-17

into the transmit path to reduce drive to a level suitable for the mixer. The maximum power needed to drive the mixer is typically +10 dBm, or about 12 milliwatts of RF. When switching is complete, the transmitter can be activated. This will produce output on 2304 MHz, FM or SSB operation.

Converters, transverters—they are all the same, no matter what frequency they are for. Usually a high frequency is heterodyned to a lower frequency for processing. The addition of filters and other switching simplify the total operation towards a one-switch operation. Timing or sequencer circuits are added to ensure proper relay operation.

Relay switching can be done manually if you choose. My station operates in the manual mode and works well. It might not be full of frills, but what's important is that it works. It just depends on how far you want to go with your project, and what you want to spend on it.

Crystal Multiplier Construction

Now comes the local oscillator. In most designs this is a crystal multiplier that needs to be constructed due to a lack of commercial equipment for 1691 and 2304 MHz. Now, I am not a lazy person, but when an easy way is available, I make use of it. This initially caused some head scratching until it became apparent that the old 10 GHz bricks are usable with minor modifications.

Last month you learned how to convert the output filter of this same brick. In this application, the filter and SRD diode multiplier are removed. Now the fundamental high power local oscillator is the LO output. I don't know why I didn't think of this before.

The operation is quite simple. The 10 GHz bricks have a high power oscillator that normally runs in the 1700 to 2000 MHz range. The 6 GHz brick's cavity oscillator runs from 1200 to 1400 MHz, making various applications possible. Take a basic 10 GHz brick (LO 1.7–2 GHz) and remove the microwave varactor multiplier and filter. This gives you direct access to the high power LO. This unit is directly under the blue label for Frequency West bricks.

Next, change the length of the cavity screw for the frequency desired. With the cavity screw seated deeper in the cavity, the frequency will be higher. Place a coaxial probe mounted on a small adapter plate over the LO high power output port. This hole was previously occupied by the varactor multiplier's RF probe. By changing the cavity length, it is then possible to make the oscillator phase-lock to frequencies as high as 2.4 GHz, making 2.159 GHz very easy to reach. This allows a 2 meter IF at 145 MHz to mix with the LO at 2159 MHz, producing 2304 MHz (or 2.304 GHz). This is the high side mix product.

For the weather satellite receiver using a system IF at 137 MHz, the LO required would be 1554 MHz (low side injection) and 1828 MHz for high side injection. I have not tried the low frequency operation at 1554 MHz, but suspect it might be possible. I am not familiar with the FM format for the weather data, but I believe high or LO side mix can work well. I am an RF person, and have never tried to receive weather data, but I will get the design worked out OK.

The crystal required for use in the brick is a high accuracy oven-controlled over-

tone crystal. I obtained my crystal from International Crystal Co. in Oklahoma, part number #585132 for the Frequency West brick oscillator type 54XOL. The crystals costs about \$20 each. Crystal frequency can vary from 95 to 108 MHz at the frequency of oscillation. The crystals 17th to 19th harmonics are used to lock the cavity oscillator to the desired output frequency. Higher harmonics are available such as the 21st or 23rd making phase lock at 2159 MHz with a 102.8095238 MHz crystal. Using a lower harmonic would make the crystal frequency quite high and put it out of the 90 to 108 MHz range specified.

As I stated earlier, I have picked up a quantity of the 10 GHz phase-locked brick oscillators with and without the multipliers. The full 10 GHz brick with multiplier and retuned for the amateur band is \$65. The basic brick without filter for the weather satellite or 2304 MHz service is \$50. All prices are postpaid for U.S. destinations.

For further information on these brick oscillators, check out the many different applications covered in previous 73 articles. For temperature control and typical internal crystal oscillators, see the June and July 1990 columns. For details, including diagrams, on the 6 GHz brick, see the September 1990 column. The 10 GHz brick system was covered in the December 1989 column.

Mail Box Comments

Blair VE6AHG saw the column covering the FET Switcher (power supply) in the August 1990 issue. He has an old WWII Navy transmitter (TBW-5) he is restoring, and ran into a snag. The input power transformer is rated at 800 Hz AC input, and the

switcher used to convert 12 volts DC to 110 AC is at the frequency of choice. The FET Switcher should work well. With several FETs in parallel, Blair should be able to increase current demands. The FETs are hooked up element-to-element without current equalization resistors. Use a heat sink and place transient protection from drain to ground. This transient network is a 0.1 µF capacitor and 5 ohm resistor tied in series to ground from each drain.

Jim WA9PYH saw his response for information on stripline filters in this column, and wants to say thanks for the 1296 LO PC board designed by Paul Schuch. He was going to make a copy of the artwork to try the 1296 MHz filter circuitry on the board. Jim was going to convert the filters to 1691 MHz for use with a weather satellite converter. I kind of upset his plans, as I sent a fully etched PC board with my reply. It was the same one he was going to make. Jim wrote back, "Thanks a lot! See how nice hams are. They are interested in technology and want to learn." Thanks, Jim, for the kind words.

Supplying the PC board is not only a way to answer your question, but to give your project a boost. Glad I could help out. I make my own PC boards, using the silk screen method. Once the screen is complete for a particular project, a PC board can be zipped off in no time. I have to give thanks to Paul Schuch for designing the PC board. His article for the 1296 MHz LO appeared in the December 1979 issue of Ham Radio.

I'll be glad to answer questions relating to the VHF/UHF microwave areas of interest. Please include an SASE. 73 Chuck WB6IGP 73

SPECIAL EVENTS

Ham Doings Around the World

DEC 1

PASADENA, CA The Toys for Tots Ham Radio Rally will be held at the world famous Rose Bowl from 11 AM-4 PM, to raise toys for underprivileged children in the Los Angeles area. All you have to do is bring a new toy valued at \$5 or more to parking Lot 1, just south of the Rose Bowl. All toys will be collected by the US Marine Corp Reserves. Other scheduled events are the Ham Radio Installation Concours; ham mobile rig judging for neatness of installation, inventiveness, largest number of rigs and antennas. Judging begins at 3 PM. Talk-in on 145.180 – For info call Bruce N6TFS, (213) 257-5502, Packet: N6TFS @ N6YN.

HAZEL PARK, MI The Hazel Park ARC will hold its 26th annual Swap and Shop at the Hazel Park High School from 8 AM-2 PM. Admission \$3 advance or at the door. Tables \$12 (reservations must be received with check, no reservations by phonel). Free parking. Talk-in on 146.64— (DART). Send table and ticket reservations to HPARC, PO Box 368, Hazel Park MI 48030.

DEC 7

DOTHAN, AL The Wiregrass ARC will hold a Hamfest from 8 AM-3 PM at the Wiregrass Memorial Park. Set-up from 7–8 AM. Free admission. Tables with power \$7.50; without power \$5. Tailgating \$2.50. Concessions available on site. ATNM and Packet Forums. VEC FCC Exams on site. Talk-in on 147.340/.940. Contact N4RNU, 1811 West Main St., Dothan AL 36301 for info and reservations.

FARIBAULT, MN The annual Courage Center Handi-Ham Winter Hamfest will be held at the Eagles Club in Faribault, starting with registration at 8:30 AM. There will be a handi-ham equipment auction, VE exams, dinner at noon, and program. Talk-in on 146.19/.79 Contact Don Franz W@FIT, 1114 Frank Ave., Albert Lea MN 56007.

DEC 8

LARGO, MD The Goddard ARC and the Tri-County ARC will co-sponsor Holidayfest '91 to benefit Prince George's County RACES/ ARES, from 8 AM-4 PM, at the Prince George's Community College Student Union Bldg. (Exit 15A or 17A Capital Beltway). There will be symposiums on Emergency Management, Antennas, AMSAT, Packet Radio, and SKYWARN, Meteorologist Doug Hill will present a Weather symposium. Free VEC Exams will be administered by the LARC VECs. throughout the day. A special CW Speed Challenge contest will also be featured. Donation \$4. Unlicensed spouses and children under 12 admitted free. Tailgating (weather permitting) \$5. Tables are \$18 till Nov. 23rd, \$22 at the door (if available). Each table includes one paid donation. Plenty of free hard surface parking. Talk-in on 147.180+, 145.73 simplex, 146.835-, 444.65+. For reservations, send payment and SASE to Tri-Co/ Goddard Holidayfest, 360 Domer Ave., Mail-Drop 120, Laurel MD 20707. (301) 572-2326.

DEC 14

NORFOLK, VA PC Fest Computer Shows will sponsor an event at the Norfolk Scope Convention Center from 10 AM-4 PM. Admission is \$6 for adults, children under 10 admitted free. For info contact Shows, Inc., (407) 241-1660.

DEC 28

GAITHERSBURG, MD PC Fest Computer Shows will host an event at the Montgomery County Fairgrounds from 10 AM-4 PM. Admission \$6, children under 10 admitted free. Contact Shows, Inc., PO Box 832049, Delray Beach FL 33483. (407) 241-1660.

Listings are free of charge as space permits. Please send us your Special Event two months in advance of the issue you want it to appear in. For example, if you want it to appear in the January issue, we should receive it by October 31. Provide a clear, concise summary of the essential details about your Special Event. Check /HAMFESTS on our BBS (603–525–4438) for listings that were too late to get into publication.

DEC 29

SOUTH BEND, IN The Repeater Valley Hamfest Committee will hold a Hamfest Swap & Shop at Century Center, Downtown on US 33 ONEWAY North between the Society Bank Bldg, and the river in South Bend. Four lane highways to the door from all directions. Tables \$5/5' round; \$15/8 x 2.5' rectangular; \$20/8'. Wall locations. Talk-in on 52/52, 99/39, 69/09, 34/94, 145.29. Contact Wayne Werts K9IXU, 1889 Riverside Dr., South Bend IN 46616, or phone (219) 233-5307.

SPECIAL EVENT STATIONS

DEC

Amateur Wireless Society of Sydney, Nova Scotia, will operate Station VA1S during the month of December, 1991, to commemorate the 89th Anniversary of Marconi's first successful West to East trans-Atlantic radio transmission on Dec. 15, 1902, from Glace Bay, Nova Scotia to Poldhu, Cornwall, England. An attractive certificate suitable for framing is available to confirm contact with VA1S. Send \$3 or 5 IRCs to Alan Leith VE1AL, 846 George St., Sydney, Nova Scotia, Canada B1P 1L9.

DEC 1

ROSE BOWL, PASADENA, CA The Toys for Tots Ham Radio Rally will operate KA6RJF from 1900Z-2400Z on Dec. 1 to commemorate the first annual Toys for Tots Ham Radio Rally charity event. Operation will be SSB in the General 40 m and 20 m and the Novice 10 m subbands. For a certificate, send a QSL and a 9 x 12 SASE to KA6RJF, 1302 Mar Vista, Pasadena CA 91104.

DEC 7-8

PEARL HARBOR, HI Region Eight, Navy-Marine Corps MARS will operate KH6SP, NNNØ and NNNØARZ, 0400Z Dec. 7-0400Z Dec 8, from Ford Island adjacent to the Arizona Memorial, to commemorate the 50th Anniversary of the Pearl Harbor attack and the sinking of the USS Arizona. Amateur operation will be in the lower portion of the General phone bands, AMTOR and RTTY in subbands. MARS operations will be announced separately. For QSL, send your QSL card and an SASE to KB4JI/KH6, 106 Ford Island, Honolulu HI 96818.

HONOLULU, HI A group of Hawaiian hams will operate a Special Event Station to commemorate the 50th Anniversary of the attack on Pearl Harbor. Operation will be 1700Z Dec. 7–1700Z Dec. 8. Frequencies: Activities are planned for all bands, all modes, including Novice subbands. Look for us at the lower portion of each subband. For a QSL certificate, please send your QSL card, 6 IRCs or equivalent, and a 9 x 12 SASE to Pearl Harbor Special Event, PO Box 788, Wahiawa HI 96786.

DEC 28-JAN 1

PASADENA, CA The Relay Repeater ARC will operate AA6YL from the Wrigley Mansion in Pasadena, to commemorate the 103rd Anniversary of the Tournament Of Roses; 103 years of the Rose Parade, and 78 years of the Rose Bowl Game. The station will operate from 1600Z–0400Z each day on the following frequencies: 14.260, 21.335 and 28.450. Amateurs in California/Nevada can contact the station on 2 meters via the Club repeater 144.970/147.410, on 147.21+, or on 220 meters via the Condor Connection. For certificate, send QSL and 9 x 12 SASE (58 cents) to Relay Repeater Club, PO Box 81, Arcadia CA 91066.

NEW PRODUCTS

Compiled by Hope Currier



OPTOELECTRONICS

Optoelectronics Inc. has announced a new frequency detector/counter, the Handi-Counter Model 2300, for use in secure installations, countersurveillance and police tactical situations, private investigations, two-way radio, ham radio, frequency monitoring and other applications where a dedicated frequency counter is usually too costly. The Model 2300 features full eight-place readout resolution, 10 mV sensitivity for signal detection at maximum distance from the transmitter, and a unique and convenient display-hold switch so the user won't have to remember or write down the detected frequency.

The Model 2300 is priced at \$99. There is an optional NiCd battery pack available for \$29. For more information, contact *Optoelectronics Inc.*, 5821 NE 14th Avenue, Fort Lauderdale FL 33334; (305) 771–2050, (800) 327–5912, FAX: (305) 771–2052. Or circle Reader Service No. 201.

PWB 2ERO CAPACITANCE 200pt 2

ELENCO ELECTRONICS

Elenco Electronics has introduced a new series of digital


hand-held multimeters that have an extra-large, easy-toread, three-quarter LCD display, perfect for engineers, technicians or hobbyists. The CM-1500B multimeter and CM-1550B capacitance meter have a one-half percent accuracy rate. The CM-1500B measures AC/DC volts; AC/DC current to 20 amps; and resistance, transistors, diodes, capacitors to 20 µF as well as conductance. The CM-1550B measures capacitance from 0.1 pF to 20,000 µF. Both meters have side push-button switches, and the CM-1550B has a zero control.

Both meters include Elenco's two-year warranty, test leads, operator manual, and a carrying case at no additional charge. Prices are \$75 for the CM-1500B, and \$79.95 for the CM-1550B. For more information, contact Elenco Electronics, Inc., 150 West Carpenter Ave., Wheeling IL 60090; (708) 541–3800, FAX: (708) 520–0085. Or circle Reader Service No. 203.

RADIO SHACK

The Realistic® HTX-202 2m synthesized VHF-FM HT comes with a large-capacity NiCd battery pack/charger, a multifunction scanning system, 12 independently programmable memory channels (plus one calling and three priority memory channels), a built-in subaudible tone encoder and tone squelch, a touch-tone (DTMF) memory dialer and DTMF squelch. The highly selective receiver fights intermod and frontend overload. True FM transmit gives superior clarity on voice and outstanding performance on packet. An alkaline battery case, belt clip, charger and rubber ducky antenna are included.

The suggested retail price for the HTX-202 is \$260. For the address of a local dealer, contact Radio Shack, 700 One Tandy Center, Fort Worth TX 76102; (817) 390–3300. Or circle Reader Service No. 202.



MILESTONE TECHNOLOGIES

code Master Version 4.0 is a new version of Milestone Technologies' Morse code training program. This upgrade incorporates changes requested by customers, especially in the area of the user interface, taking advantage of the latest compiler and processor technology. It significantly enhances user control of the pro-

gram, offering a new routine for changing and saving program settings, improved performance, and a higher level of error checking.


The price hasn't gone up—the new version is still \$19.95. Contact Milestone Technologies, 3551 S. Monaco Parkway, Suite 223, Denver CO 80237-1228; (303) 752-3382. Or circle Reader Service No. 205.

KHS_AMERICAN SAMOA 261 KHP WAKE SLAND 302 KHO MARIANA IS 312 KLT ALASKA 322 KP1 NAWASSA 175 KP2 VIRGIN IS 149 KP4 PUERTO RICO 152 KP5 DESECHED IS 155 LA NORWAY 37 ABU AIL BOTSWANA, TONGA OMAN BHUTAN UNITED ARAB E GATAR BAHRAIN DAVISTAN CANARY IS CUETA/MEULLA IRELAND DOMINICAN REF 699 488 1000 399 666 522 1188 1255 96 145 1346 800 76 267 76 267 80 76 267 49 JBERIA JRAN ETHIOPU FRANCE CROZET PANAMA HONDURAS PAKISTAN KERGUELEN AMSTERDAM NORWAY_ ARGENTINA ANDORRA HE GAMBIA BAHAMAS SARDINIA DJIBOUTI __PERU_ LEBANON AUSTRIA MOZAMBIQUE CHILE ANTARCTICA EASTER IS.AND. SAN FEIX JUAN FERNANDEZ. CUBA MOROCCO BOLMA PORTUGAL MADERA IS.AND. AZORES LITUGUAY ST. PAUL IS. SABLE IS. ANGOLA FR POLYNESIA ST PIERRE/MIQ GLORIOSO IS ST LUCIA ... DOMINICA ... ST VINCENT ALAND ISLAND MARKET REEF CZECHOS OVAKIA BELGIJM GREENLAND FAROE SLAND JUAN DE NOVA REUNION TROMEUN WALUS/FUTUNA MINAMI TOR MONGOLIA DENMARK PAP NEW GUINEA ARUBA NETHERLANDS NETH ANTILLES ST MAARTEN BRAZIL ERNANDO DE NOR IT PETE/PAUL ROCK TENNINDE PAUADOT TENNINDE PAUADOT FR GUIANA ENGLAND ISLE OF MAN NORTH IRELAND SVALBARD JAN MAYEN JERSEY JERSEY SCOTLAND GUERNSEY WALES SOLOMON IS HUNGARY SMITZERLAND LIECHTENSTEIN ECUADOR GALAPAGOS IS GUANTANAMO BAY BAKER/HOWLAND. GUAM ANGOLA CAPE VERDE COMOROS GERMANY PHILIPPINES SPAIN BALEARIC IS JOHNSTON IS MIDWAY IS PALMYRA/JARVIS KINGMAN REEF TRINIDADE/MART SURINAME BANGLADESH SEYCHELLES SAO TOME/PRINC 282 299

FB ENTERPRISES

FBenterprises is offering a set of handy reference cards for hams. "Quick-N-Easy 2m Repeater Maps" are maps of your state, including an up-to-date list of 2m repeaters. The back of the card lists 220, 440, and 900 MHz, and 1.2 GHz repeaters in the state. These cards are easy-toread, and great for travel. The "Quick-N-Easy DXCC" card (see photo) has a listing of all DXCC countries, along with their most common prefix, and the beam heading from your location. "Quick-N-Easy QSO Helper!" lists the RST system, Q signals, UTC time conversion, Fahrenheitto-Celsius temperature conversion, and feet-to-meters conversion. "Quick-N-Easy Shortwave Listening" is a series of four cards for shortwave listeners. Each card shows six hours of the day with listings for shortwave broadcast stations. The "QSL Kit" is a package containing everything needed for QSLing DX stations via the bureau, including envelopes, addresses for each bureau, and instructions on how to use the bureau.

The cards retail for \$4.95 each; the QSL kit is \$1.99. Dealer inquiries are welcome. Contact FBenterprises, 8818 Rainier Dr., Vancouver WA 98664; (206) 695–3637. Or circle Reader Service No. 204.



A.W. SPERRY INSTRUMENTS A.W. Sperry Instruments has an-

nounced a new Techmaster digital multimeter, Model DM-8500. This rugged 3-3/4 digit, drop-proof, heavy duty, autoranging DMM can read 12 functions on 37 ranges. Its many features include a fused 20A AC/DC range, overload protection on all ranges, HFE transistor test, logic indicator, peak hold, diode test, safety yellow housing and "auto-off," making the DM-8500 one of the most state-of-the-art digital multimeters available today. It comes complete with one set of test leads (TL-58), one B-4 battery, one F-20 fuse, operating instructions and a warranty card.

The Model DM-8500 is priced at \$139.95. For more information, contact A. W. Sperry Instruments Inc., 245 Marcus Boulevard, Hauppauge NY 11788; (516) 231-7050. Or circle Reader Service No. 207.

MARCOMP

"Mr. Morse" from MARCOMP, a customized version of a package used by the Canadian Navy, is a user friendly program which uses hypertext technology, pulldown menus, windows, dialogue boxes and selection buttons. The program is divided into two modes of operation: Learning Mode for beginners, where the characters and their symbols can be displayed while transmitting; and Training Mode for continuous training for advanced users. The Receiving Module is \$39.95, the Transmitting Module (added) is \$24.95, both modules together are \$59.95, and a kit for interfacing an actual Morse key to the user's computer is \$129.95. All prices are Canadian dollars; taxes and shipping not included. Contact MARCOMP, #402-130 Keith Road West, North Vancouver, B.C., Canada V7M 1L5; (604) 980-5718, FAX: (604) 988-6455. Or circle Reader Service No. 206.

THE RADIO WORKS

Catalog #912 from The Radio Works, an 80-page source book of wire antenna systems, parts and accessories, is now available free to 73 readers (for extra-fast delivery, send \$2 for first-class postage). It includes a complete selection of coax, connectors, and antenna wire-everything for the wire antenna wire enthusiast. A full array of complete antenna systems like the Carolina Windom, "G5RV Ultra" and SuperLoop are featured. New in this issue is a line of isolators made specifically for vertical antennas, plus the 80-10m Carolina beam and the 40-10m Carolina Beam/2. Everything you need to accessorize or update your present antenna system is in this catalog, all at discount prices.

To order your copy, contact The Radio Works, Box 6159, Portsmouth VA 23703; (804) 484-0140, FAX: (804) 483-1873. (Mention 73.) Or circle Reader Service No. 211.

POLYPHASER

A video tutorial, "Grounding-An Overview," is now available from Polyphaser and its distributors for \$49.95. The video, approximately 60 minutes long, provides extensive information on the latest grounding techniques for communication site protection from lightning. Future

videos will cover more site-selective installations, such as highrise buildings and mountain top locations.

For more information, contact PolyPhaser Corporation, Customer Service Department, P.O. Box 9000, Minden NV 89423-9000; (702) 782-2511, (800) 325-7170, FAX: (702) 782-4476. Or circle Reader Service No. 208.



CCTV CORP

CCTV Corporation has introduced the "GBC" CCD-300 micro-miniature solid-state CCD camera, a vidicon camera replacement, ideal for all CCTV needs. The camera uses a unique micro-electronic shutter that allows the sensor itself to compensate for all light changes, therefore eliminating the need for an auto-iris lens. The CCD-300 can use both "C" and "CS" type lenses. It operates from low voltage (7-12V DC) and comes standard with a 120V AC to low voltage DC power module. Full video can be achieved with light levels as low as 2 lux. The camera offers resolution in excess of 350 lines, plus standard features such as adjustable gamma, auto black level,

a built-in image enhancer, mirror image reversal and switchable auto/manual gain.

The CCD-300 is priced at \$229.50 for 73 readers. Contact CCTV Corp., 315 Hudson Street, New York NY 10013; (212) 989-4433, (800) 221-2240, FAX: (212) 463-9758. Or circle Reader Service No. 210.

OWENS/BROWNING SOFTWARE

CW Simulator software from Owens/Browning Software includes Morse code training features that ham radio operators have requested: adjustable code speed and tone; beginning lesson menu; display in groups, lines and characters; "Hide and Seek" text option; letters, numbers, punctuation and Q signals; random character and callsign generator; and standard and Farnsworth modes. It has a QSO generator capable of over 700 billion combinations

(users can edit and create new text); a screen editor to create, save and play back user-created QSOs and messages; a plaintext generator for three-, four- and fiveletter words; and the ability to calibrate software code speed to the PC clock. The program offers onthe-air simulation, teaching the operator to copy through QRM and poor operator rhythm.

CW Simulator is available on 3.5" and 5.25" diskettes, for \$24.95 each. Contact Owens/ Browning Software, 954 Church St., Hutchinson MN 55350. Or circle Reader Service No. 209.

COYNE CO.

MacHam™ software programs from the Coyne Co. are test generator/study aids for getting a no-code Technician class ham license, and for upgrading. "Mac-Ham Technician" contains all 700 possible FCC questions for the code-free Technician test, covering both elements 2-Novice and 3A-Technician. The Mac-

Ham programs for upgrades cover all possible questions from elements 3B-General, 4A-Advanced and 4B-Extra, respectively. Each program will generate FCC-style exams and any number of unique tests are possible. Exams can be taken on-screen or in printed form. An on-line glossary of key terms is included. Hardware requirements: any MacIntosh computer, Mac Plus

or newer; 2MB RAM and a hard drive; and a Macintosh-compatible printer.

The suggested retail price for MacHam Technician is \$49.95; MacHam General, Advanced and Extra are \$34.95 each. Prices include shipping. Contact Coyne Co., P.O. Box 2000-200, Mission Viejo CA 92692; (714) 855-4689. Or circle Reader Service No. 212.

Custom Embroidery 606-371-8200

Wear your name and, or call signs! Clothing with your club insignia and name. Personal service and custom designs.

- * Baseball caps—foam with mesh back, adjustable size
- * T Shirts—heavyweight 50/50 blend \$6.50
- ★ Golf Shirts—50/50 jersey knit with banded sleeve \$14,00



CIRCLE 229 ON READER SERVICE CARD

CABLETV CONVERTERS

Why Pay A High Monthly Fee? Save \$100's A Year

- · All Jerrold, Oak, Hamlin, Zenith, Scientific Atlanta, and more.
- 60 Day Money Back Guarantee
- Shipment within 24 hours
- Visa/MC and C.O.D.

WE WILL BEAT ANYONE'S PRICE

No Illinois Orders Accepted

Purchaser agrees to comply with all state and federal laws regarding private ownership of cable TV equipment. Consult local cable operator.

Electronic Engineering*

P.O. Box 337, Barrington, IL 60011 FOR ORDERS ONLY

1-800-542-9425 INFORMATION 1-708-540-1106

CIRCLE 185 ON READER SERVICE CARD

Sell your product in 73 Magazine Call Dan Harper & Louise O'Sullivan today 800-225-5083



6591 Louise Court

Florence, KY 41042

Range Extender for 2 meter Handhelds Boosts Signal from Flex

- & 1.4 wave Antennas Lowers Radiation Angle Improves both Receive and Transmit
- Raises Low Power Performance. Saves your Battery Pack Order Hotline

See and Hear the Difference **CIRCLE 107 ON READER SERVICE CARD**

Speak To The

Language Guide

· Written especially for the ham radio operator Hundreds of phrases
 Vol. 1—incl. French, Spanish, German, Japanese, Polish . Vol. 2incl. Swedish, Italian, Portugese, Croatian,

Send \$10 per vol. in U.S. (All others add 2.50 S&H)

CIRCLE 134 ON READER SERVICE CARD

THIS MONTH'S GOODIE FROM THE CANDY STORE YAESU RDC

Similar Savings On Kenwood, Astron.


FT-470 UNDER \$400.00 Yaesu, Hy Gain, Alinco, Etc. All L T O.

948 UNDER \$79.90 Over 9034 Ham Items in Stock, all Prices, Cash FOB Preston More Specials in HAM-ADS. Looking for Something not Listed? Call or Write

ROSS DISTRIBUTING COMPANY 78 S. State Street, Preston, Id. 83263 - Telephone (208) 852-0830 Hours Tue.-Frl. 9-6 - 9-2 Mondays Closed Sat. & Sun.

CIRCLE 254 ON READER SERVICE CARD

Natural Voice Playback Board



- Repeater Identifiers
- Contest Stations
- Site Alarms Remote Telemetry
- Weather Stations
- Multiple Languages Emergency
- Announcements

DataVoice - DV-64

Add a Recorded Natural Voice to your system or equipment. Voice vocabularies or multiple phrases up to 1 minute in a Natural Voice is saved in Non-Volatile E-Prom memory.(If power is removed the recordings will not be lost). We'll record your message(s) in a male or female voice - or - you can record the library by using the optional SDS-1000 development board on an IBM or compatible computer.

Parallel Input Word Select 500 ma Keyline Output 32 Kb sampling rate Multiple Modes 30 sec - 30 minute Timers

8 ohm Audio output 600 ohm Audio output +9v to +14v Supply Size: 4.00" x 4.25" Connectors Included

Price \$ 169.00 Single Qty (programmed)

Palomar Telecom, Inc. 300 Enterprise St. Suite E

(619) 746-7998

CIRCLE 139 ON READER SERVICE CARD

World

Amateur Radio

Norwegian. ONLY \$10

ROSE, P.O. Box 796, Mundelein, IL 60060-0796

Antennas that work! Custom assembled to your center freq, ea, band - advise ht of center and each end hang as inverted "V" horizontal vert dipole sloping dipole commercial quality stainless hardware legal power no trap. high efficiency design. Personal check, MO or C O D (\$3) 80-40-20-15-10M max-performance dipole 87' long MPD-2 80-40M max-performance dipole, 85' long \$62 95'-\$66 ppd 160-80-40M hi-performance dipole 113' long \$79 ppd SSD-6" 160-80-40-20-15-10M space saver dipole 71' long \$125 ppd SSD-5* 80-40-20-15-10M space-saver dipole-specify L. 42"-\$105 52"-\$108 ppd 60'-\$ 96 ppd 80-40-20-15M space-saver dipole-specify L. 46'-\$93 *9-bands with wide-matching-range tuner. SASE for catalogue of 30 dipoles, slopers, and space-saving, unique antennas 708-394-3414 BOX 393 MT. PROSPECT, IL 60056

CIRCLE 38 ON READER SERVICE CARD

GIVE YOUR IR-2510 HR-2600

30 Memory Channels

Automatic Repeater Offset

Programmable Transmit Timeout Programmable Seek/Scan (5 Khz,etc)

Programmable Mike/Channel Buttons

Programmable Transmit Freq. Limits

Extended Frequency Range (10 to 12 meters)

Priority Channel

Split Frequency

* Many More Features

All these features by replacing your radio's existing "CPU" chip!
(Priority Channel requires optional hardware)

(Optional Chip Socket \$7.50) Includes Operator's and Installation Manuals

CHIPSWITCH

4773 Sonoma Hwy. Suite 132 Santa Rosa, CA 95409-4269 Write or call (707) 539-0512 for free information

Quantity prices available, Dealer inquires welcome

CIRCLE 265 ON READER SERVICE CARD

WATTMETER

TS-118A WATTMETER measures RF power over 20-1400 MHz in ranges 20-100 (300 W max), 100-300 (500 W), 300-700 (250 W), and 700-1400 MHz (125 W). Meter shows voltage developed and reading is



translated into RF watts on calibration chart. SWR < 1.25:1. With four thermocouples, tuning shunt, LC to N adapter and transit case. 8.5x6x20.5, 48 lbs sh. Used . . . \$149.50

MANUAL for TS-118, partial-reproduction \$8.50

TS-1771A WATTMETER, absorption type operating in 30-1000 MHz range with power scales 50 or 150 watts. Direct reading on 3.5" dia meter; rear N connections, 7.5x5.5x16.5, 9 lbs sh.

Prices F.O.B. Lima, O. . VISA, MASTERCARD Accepted. Allow for Shipping . Write for latest Catalog Address Dept. 73 . Phone 419/227-6573

FAIR RADIO SALES

1016 E. EUREKA • Box 1105 • LIMA, OHIO • 45802

CIRCLE 75 ON READER SERVICE CARD

Used Commercial Gear

30 Watt, Uniden AMH 300-VHF \$125 90 Watt, 42-50 MHz, Mastr Pro \$69 30 Watt VHF, Johnson 529 \$49 30 Watt VHF GE Century II \$99 75 Watt UHF GE Mastr II \$149 Repeaters, DTMF Mics, MORE!!

Versatel Communications 1-800-456-5548

P.O. Box 4012 • Casper, Wyoming 82604 CIRCLE 259 ON READER SERVICE CARD

NEW ONLINE CALL DIRECTORY

Our new HAMCALL service gives you 494,114+ Hams, via your computer. \$29.95 per year — unlimited use!

BUCKMASTER PUBLISHING

Mineral, Virginia 23117 800: 282-5628 703: 894-5777

CIRCLE 170 ON READER SERVICE CARD

THE RF CONNECTION

"SPECIALIST IN RE CONNECTORS AND COAX"

OI LOIMEIUI	III III COMMEDICATION OF	01111
Part No.	Description	Price
PL-259/USA	UHF Male Phenolic, USA made	\$.70
83-1SP-1050	PL-259 Phenolic, Amphenol	.89
83-822	PL-259 Teflon, Amphenol	1.75
PL-259/ST	UHF Male Silver Teflon, USA	1.50
UG-175	Reducer for RG-58	.20
UG-176	Reducer for RG-59 & MINI 8	.20
UG-21B/U	N Male RG-8, 213, 214, large body	5.00
9913/PIN	N Male Pin for 9913, 9086, 8214	
(now in gold)	fits UG-21D/U & UG-21B/U N's	1.50
UG-21D/9913	N Male for RG-8 with 9913 Pin	3.95
UG-21B/9913	N Male for RG-8 with 9913 Pin	5.75
UG-146A/U	N Male to SO-239, Teflon USA	6.00
UG-83B/U	N Female to PL-259, Teflon USA	6.00

"THIS LIST REPRESENTS ONLY A FRACTION OF OUR HUGE INVENTORY"

THE R.F. CONNECTION 213 North Frederick Ave. #11W Gaithersburg, MD 20877

ORDERS 1-800-783-2666 INFO 301-840-5477 FAX 301-869-3680

> PRICES DO NOT INCLUDE SHIPPING PRICES SUBJECT TO CHANGE VISA, MASTERCARD, ADD 4% UPS C.O.D. ADD \$4.00 PER ORDER

> > CIRCLE 115 ON READER SERVICE CARD

ADVERTISERS

R.S.#	page	R.S	5.#	page	R.S	5.#	page	R.S	.# pag
109 A & A Engine	ering	13	Doppler Systems	63	44	Metro Printing	71	250	Software Systems 15
164 Ace Commun	ications of Indiana 65		Doug Hall Electronics			MFJ Enterprises			Software Systems
83 Ace Systems	83		Down East Microwave	28	162				Solarcon 61
 Advanced Ele 	ectronic Application 9*	114	E. H. Yost	89	160				Spectrum Communications 43
253 Alabama Ama	ateur Electronics 35	9	EasyTech	37	144	Micro Control Specialities	64		Spectrum International 16
67 Alinco Electro	nics 39*		Eavesdropping Detection	35	114	Mr. Nicad	89		Startek
	s Corporation 67		Electronic Distributors	51	248	Motron Electronics	65		
 Amateur Elec 	tronics Supply 45*	185	Electronic Engineering	79	223	National Amateur Radio	71		Synrad 15
43 Ant-Ventures		8	Elktronics	51	54	NCG	56		TCE Labs
90 Antennas We	st 16		Emcom Industries	57		North Country Radio	63		TE Systems 68
236 Antennas We	st 35		Engineering Consulting		227	Ocean State Electronics	89		Texas Bug Catcher Antenna 87
5 Antennas We	st 63	32	EZ Ventures			Oklahoma Comm Center	96		The Forbes Group 67
	st 79		Fair Radio Sales		102	ONV Safety Belt	51		The Ham Center 61
	st 81		G & G Electronics		28	Optoelectronics			The Pouch 63
	st		Get-Tech		96	Orlando Hamcation		150	The Radio Works 81
	st 83		GGTE		262	Outbacker Antenna Sales	90	115	The RF Connection 79
 Associated R 	adio 67		Giehl Electronics			P.C. Electronics		62	TNR 75
16 Astron Corpo	ration		GLB Electronics		152	PacComm			Townsend Electronics 16
	81		Glen Martin Engineering		178	Pacific Cable Company, I		22	Tri-Ex 87
53 Barker & Willi	amson		Gracilis		139	Palomar Telecom			Tropical Hamboree 87
	nics Corporation 25		Grapevine Group		264				Uncle Wayne's Bookshelf 94,95
The state of the s	y 35		Greenhalgh Labs		68				Universal Radio 81
	ngineering 69		Hamtronics, Inc.		225	Personal Database			Van Gorden Engineering 7
	Publishing 89*		Hamwear		249				VIS Study Guides, Inc
	Publishing 63*		Heights Tower Systems		66	The second secon			Vanguard Labs 63
	Publishing 79*		Icom		10000	QSO Software			Vector Control Systems 16
	Publishing 83*	77	Interflex Systems	61	26	Quantum Instruments			Versatel Communications 79
222 Byers Chass			Isotron		132	Quement Electronics			VHF Communications
	nc 17		J-Com		58	Radio Engineers			W & W Associates 49
	national 83		J-Com			Radio Fun			W9INN Antennas 79
	rity Group 35		Japan Radio		279	RAI Enterprises			Walker Scientific, Inc 49
			K-Comm		224	RAI Enterprises			Winter Designs 5
	orporation 67		Kawa Productions		34	Ramsey Electronics			Wolfe Communications 5
THE REPORT OF THE PARTY OF THE	on Concepts, Inc 89		Kenwood USA Corp		34	RF Parts Co			Yaesu Electronics Corporation CV:
	one Electronic 27	60	Larsen Antenna		134	Rose			ZD Engineering
	ons Specialist 47*	77.77	Lentini Communications	BOALS OF THE RESIDENCE	254	Ross Distributing			
	tomation Tech 86		Link-Com		71				
					100	Rutland Arrays		Bold	listings are 73's new advertisers th
	trol Products 81		Madison Electronic Supply		153	Satellite City		mont	
		101	Marine Electronics		182	SCO Electronics			
	roidery 79		Maxcom, Inc.		36	Scrambling News			
	ch 68	•	Meadowlake Corporation		95	Sensible Solutions		25571141	ertisers who have contributed to the n
 Diamond Ant 	enna2	241	Media Mentors	65*	167	Sescom, Inc	65	tiona	I advisory committee (NIAC).

Tis the Season to Give and Receive.

We would love to send you an authentic, original, one of a kind, beautifully styled, barely tailored, "73 AMATEUR RADIO TODAY" T-shirt. All you have to do is send us \$19.97 and sign up any one of your ham friends for a year subscription to 73 Amateur Radio Today. So pick a buddy, family member or yourself (or all of 'em) and give them a great holiday gift, and we will send you a great T-shirt for each paid order.

These Ts will be the talk of the Hamfests. They are black with white lettering with the "73 AMATEUR RADIO TODAY" logo on the front and the world famous "HAM IT UP!" on the back. Remember it's

better to give than receive, but it ain't

Recipient's Name Call (please print) Address City State Zip Send me the T-shirt in size __ Small Large X-Large Medium My Name Call My Address Zip City State ☐ Payment enclosed ☐ Bill me ☐ Charge my: Newsstand rate \$35.40. Canadian orders add \$7 plus \$1.40 GST. Other foreign orders add \$19

surface, \$42 airmail. Please allow 6 weeks for first issue.

subscription. Send this coupon or reasonable facsimile to:

bad to give and receive. And the only

way you can receive the T is to give a

73 AMATEUR RADIO TODAY PO Box 50330 Boulder, CO 80321-0330.

Or call 1-800-289-0388.

(In Colorado call 303-447-9330.)

U.S. Postal Service STATEMENT OF OWNERSHIP, MANAGEMENT AND CIRCULATION
Required by J9 U.S.C. 3683) 1A. Title of Publication 18. PUBLICATION NO 73 Amateur Radio Today 9/27/91 monthly \$24.97 4. Complete Malling Address of Known Office of Publication (Street, Circ. Course, State and ZIP+4 Code) (Not printers) Forest Rd., P.O. Box 278, Hancock NH 03449-0278 5. Complete Malting Address of the Headquarters of General Strainers Offices of the Publisher (Not printer) Forest Rd., P.D. Box 278, Hancock NH 03449-0278 6. Full Names and Complete Mailing Address of Publisher, Editor, and Managing Editor (This Item MEIST NOT be Nank) Wayne Green, Forest Rd., Hancock NH 03449-0278 Editor (Home and Complete Mailing Address) Wayne Green, Forest Rd., Hancock NH 03449-0278 Managing Editor (Name and Complete Mailing Address) Bill Brown, Forest Rd., Hancock NH 03449-0278 7. Owner (If moved by a corporation, its name and address must be stated and also immediately thereunder the manes and addresses of stock of special amount of stock. If not armed by a corporation, the names and addresses of the individual armers must be given. If assert by a partnership or other unincorporated firm, its name and address, as well as that of each individual must be given. If the publication is published by a nonprofit organization, its name and address must be stated.) (from must be completed.) Full Name Complete Mailing Address WGE Publishing Forest Rd., Hancock NH 03449 1. Known Bondholders, Mortgagess, and Other Security Finiters Owning or Hooling 1 Percent or More of Total Amount of Bonds, Mortgages or Other Securities (If there are none, so mate) **Full Name** Complete Mailing Address none 9. For Completion by Nonprofit Organizations Authorized To Mall at Special Rates (IMM Section 473.12 only) The purpose, function, and nonprofit status of this organization and the exempt status for Federal income tax purposes (Check one) Hes Not Changed During Praceding 12 Months (if changed, publisher must submit explanation of Preceding 12 Months Average No. Copies Each leads During Preceding 12 Months Actual No. Copies of Single Issue Published Nearest to Filing Date Extent and Meture of Circulation A. Total No. Copies (Net Press Run) 70.288 68,750 Paid and/or Reignested Circulation
 Sales through dealers and carriers, street vendors and counter asia-18,646 16,888 2. Mail Subscription (Paid shalfor requested) 28,343 29,296 46,989 46,184 C. Total Paid and/or Requested Circulation (Sum or 1081 and 1082)

7.12

47,731

2,132

20,425

70,288

(See instructions on feverse)

Quality Microwave TV Antennas

WIRELESS CABLE - IFTS - MMDS - Amateur TV

Ultra High Gain 50db(+) . Tuneable 1.9 to 2.7 Ghz.

36-Channel System Complete \$149.95

12-Channel System Complete \$114.95

PHILLIPS-TECH ELECTRONICS

. Call or write (SASE) for "FREE" Catalog

P.O. Box 8533 • Scottsdale, AZ 85252

MasterCard . Visa . COD's . Quantity Pricing

(602) 947-7700 (\$3.00 Credit all phone orders)

CIRCLE 249 ON READER SERVICE CARD

BALUNS

B1-2K 1:1 2KW 'Current-Balun' \$17.95

B4-1.5K 4:1 Low loss 1.5K 80-10M \$19.95

Y1-4K Current-type Beam Balun 1:1 4KW \$24.95 Remote Balun 4:1 Open-wire to coax Current-Balun \$28.95

CIRCLE 150 ON READER SERVICE CARD

(804) 484-0140

Free 80 page Discount Catalog. Everything for wire antennas,

connectors, coax, Allow 4 - 6 weeks for Bulk mail delivery of

Catalog or send \$2 for catalog by Priority Mail. Mention ad for

these prices. Prices are subject to change. ADD SHIPPING - Call

for COD. Visa & MC welcome. Give card #, exp. date, signature.

DEALER INQUIRIES INVITED

Box 6159 • Portsmouth, VA 23703

VA residents add 4.5% Sales tax. See ad in QST and CQ.

Current-type

Laboratory Developed

Superior Construction,

Stainless hardware

Unequaled Specifications

14 models for every application

ignative and Ittle of Editor, Publisher, Business Manager, or Owner

752

46,936

1,212

20,602

68,750

Publisher

D. Free Distribution by Mail, Carrier or Other Meens Samples, Complimentary, and Other Free Copies

1. Office use, felt over, unaccounted, spolled after printing

G. TOTAL thur of E. FT and 2-should equal ner press run shown in A)

DISCOVER LOW PRICES

PL-259 Nickel-Teflon, USA 690 ea. or \$15/25

PL-259 Silver-Teflon, USA \$1.29 ea. or \$25/25 PL-259 Gold-Teflon, USA \$1,49 ea. or \$30/25

N Connector for 9913, 9085, CQ-Flexi \$3.15

CQ-Flexi New! Flexible 9913-type, low loss for crank-up tower, rotators, HF - UHF 620 CO-FIG-8X MM 95% Solid, Type IIA Cover 23c

RG-8X 95% Braid, Premium Qual. 160

RG-213 Mil-Type Prem. Coax 340 300 Ohm Poly Ladder-Line 130 450 Ohm Poly Ladder-Line 13c

300 Ohm Heavy Twin 13c 72 Ohm Super Twin 29

#14 Antenna Wire 80

Sale prices on

100' incr.

only.

9085 International (like 9913, but better) 460

I certify that the statements made by me above are correct and complete

E. Total Distribution (Sam of C and D)

2. Return from News Agents

F. Copies Foot Distributed

PS Form 3526, Dec 1987

WARRANTY

From Micro Computer Concepts

RC-1000 REPEATER CONTROLLER

Autopatch

· User Programmable CW ID, Control & User Codes & Timeouts

- Intelligent CW ID Auxiliary Outputs Easy to Interface . Remote Base/Tape . Reverse Patch • Tailbeeps • 12 VCD Operation
- DTMF Decoder with Muting Telemetry
- · Control RX · Response Tones · Programmable COS Polarities . Detailed Application Manual with schematics • 90-Day Warranty Wired & Tested w/manual \$239.95

Micro Computer Concepts VISA

MasterCard

7869 Rustic Wood Drive Dayton, OH 45424 513-233-9675 Control

RC-100

Repeater

N

• Intelligent CW ID

- Remote Base/Tape w/Freq. Programming of Kenwood, ICOM, Yaesu HF Rigs
- Tailbeeps DTMF Decoder with Muting
- Auxiliary Outputs
- Detailed Application Manual with schematics (25 pages) W & T \$139.95


ATV Repeater control & video switcher

.... \$399.95

NEW ADDED FEATURES

CIRCLE 160 ON READER SERVICE CARD

We're Making a Difference.



Today's No-Tune Multiband Antenna


No knobs to twist. No tuning. No pruning. TNT is No-Tune on 80 cw, 40, 20, 17, 12, 10, TNT/2 is No-tune on 40, 20, 10. Work other bands w/ tuner. DX &Gain rise w/ frequency. Ready to Use Kink-Proof No Traps or Resistors Includes isolation Insulated to 3000 V Wx-Sealed balun & 99 ft RG8x Low Noise Rated 500 Watts The modern coax-fed \$8995 -se 135 ft. long P&H version of the classic off-center fed windom. Technote 126-\$6.95 ppd Antennas West Box 50062S, Provo, UT 84605 Photline 800-926-7373

CIRCLE 135 ON READER SERVICE CARD

CABLE T.V. CONVERTERS

Jerrold™, Oak, Scientific Atlantic, Zenith, & many others. "New" MTS stereo add-on: mute & volume. Ideal for 400 & 450 owners.

1-800-826-7623



B & B INC.



4030 Beau-D-Rue Drive, Eagan MN 55122

CIRCLE 21 ON READER SERVICE CARD





DTMF muting Intelligent ID'er **Auxiliary outputs** Easy to interface Alarm monitor input

Telemetry response tones Low power CMOS, 22ma @ 12v **Detailed application manual Programmable COS polarities** Repeater & link courtesy tones Synthesized link/remote base capability

Assembled & Tested

CREATIVE CONTROL PRODUCTS

3185 Bunting Avenue Grand Junction, CO 81504 (303) 434-9405

VISA

CIRCLE 146 ON READER SERVICE CARD

HUGE NEW CATALOG ...WITH PRICES!

- ➤ Big 92 page 8½ x 11" Format
- Communications Receivers
- Portable Receivers
- Scanners
- **Amateur HF Transceivers**
- VHF-UHF Transceivers
- HTs and Mobiles
- **Amateur and SWL Antennas**
- Accessories and Parts
- RTTY and FAX Equipment
- Books and Manuals

\$1 to B

Send Universal Radio 1280 Aida Drive Dept. 73 Reynoldsburg, OH 43068 Tel. 614 866-4267

ASK KABOOM

The Tech Answer Man

Michael J. Geier KB1UM %73 Magazine Forest Rd. Hancock NH 03449

More Gain

Before we continue our discussion of gain, I'd like to sidetrack a little and discuss a topic which may surprise you. In the three years I've been writing this column, we've covered just about every component used in modern radio gear, right? Well, there's one we've overlooked, and I was reminded of its importance by a problem I had with my TS-940.

I've had the rig for about five years, and never noticed anything wrong. Recently, though, I was fooling around with it while it was connected to my dummy load, and I discovered that the "high cut" control, which narrows the high side of the receive passband, was affecting my transmit audio as well!

The '940 has an IF monitor function which lets you listen to your actual transmit signal. Sure enough, my voice was being severely muffled in transmit whenever the high cut control was turned toward the narrow side. Even weirder, the problem only occurred when I was in LSB; in USB, the rig behaved perfectly normally! What was going on here?

Up with the Scope

Naturally, I dug out my oscilloscope and started probing. Luckily, I have the service manual for the radio, so I knew where to look. Actually, I needn't have bothered with the scope. In fact, I could have left the rig's covers on; a little deduction was all that was really required. Let's look at the facts here: Everything works fine in receive, where the control is supposed to function. It is properly locked out in transmit as long as the radio is set to USB. A look at the service manual reveals that the high cut control functions by the microprocessor's reading the position of the knob and sending data to the PLL, which then shifts an oscillator in order to shift the signal around within the SSB filter's passband. If all this stuff works, then how could it be broken only in LSB? The answer is: It isn't! The rig is shifting the PLL when it shouldn't because the software is telling it to!

Does Software Break?

You got it, it was defective software. Today's radios, which are virtually all microprocessor-driven, depend upon their system software to control most functions. A defect or bug in that software can make the radio seem broken, and in effect, it is. Yes, software is a component after all! Don't overlook it as a suspect, especially in obscure cases like this one, where nearly everything works and the pieces of the puzzle just don't add up.

Thanks, Guys

Kenwood was unaware of any bugs in the TS-940 operating system, but they suggested that the EPROM (which holds the software) in my rig could be defective. Although EPROMs don't fail that way (in the rare event of failure, they go completely), it occurred to me that mine could have glitched a few bytes during its factory programming. In any event, a new EPROM from the nice folks at Kenwood fixed the whole thing up. Case closed!

Gaining on Us

Let's continue our discussion of gain. We've seen what it is and why we do it. So what's the big deal, right? We know how to make amplifiers by the barrelful. But not so fast. If you've ever built an amplifier stage, you know that its gain drops off with increasing signal frequency. Audio amps are completely useless at RF. Why should that be?

The answer is: capacitance. Any time you have a voltage potential across any two circuit elements which are near each other, those two elements will exhibit capacitance along with their other properties (such as inductance, resistance, etc.). Unfortunately, this essential fact of life extends even to electrodes in a tube or layers in a semi-conductor.

Thus, transistors, diodes, or any parts for that matter, have capacitance between their leads. In other words, they store charges. The result is that they have speed limits beyond which those internal capacitors cannot charge and discharge fast enough. The result is that there are numerous little low-pass filters all over the circuit. Every circuit has them. And, if you recall, the impedance of a given capacitance value goes down as the frequency goes up.

So, as the intended signals rise into the RF range, those tiny capacitances, which have little or no effect on audio signals, start to short out the RF signals you want. The result: The gain drops off until there is none left. In fact, you wind up with *less* signal at the output than you fed in! This is called negative gain, but really, it is *loss*.

Two Ways Out

There are two ways out of this situation, and each has its place. The first is obvious: Reduce the stray capacitances until they are low enough that they don't cause trouble. It works—to a point. Especially with small signal amplifiers, gain devices

(transistors, ICs and tubes) are available that have been designed to have very low capacitance. They make nice RF amps up to and beyond 30 MHz.

The other solution is to make the existing capacitances part of a tuned circuit which resonates at or near the frequencies you want to amplify! Now, that same pesky property is turned to your advantage because, as you surely know, nothing works as well as a tuned circuit! This is precisely the technique used in the final amps of rigs with tube finals, and a few early transistor finals were made that way, too. Now you know where the TUNE and LOAD controls came from-they set the resonant circuit to the frequency you are trying to amplify.

It is possible to make no-tune RF amps. Most solid-state rigs have them, and some tube linear amps use them also. Basically, they are broadband tuned circuits. I know that sounds like an oxymoron, but it can be done. You just use a very low-Q LC (inductive-capacitive) combination with no distinct resonant peaks within the desired passband. As long as you cancel the circuit's internal capacitance with sufficient inductance, it works. In practice, it's a bit harder to do well than it sounds.

More Than Amps

Last month, at the beginning of this exploration, I stated that gain was the foundation for virtually all electronics. We've examined amplifiers, but it takes more than amplifiers to make radios, computers, TVs, etc. Let's look at how gain can be turned to other uses.

You know how placing a microphone too close to a PA speaker causes feedback howl? Well, that's exactly how oscillators work. They're just amplifiers which "hear" their own signals, causing the signal to go around and around. The speed of travel is limited by circuit capacitance, and by deliberate means such as coil-cap, resistor-cap, or crystal resonant circuit elements. If a voltage-tunable capacitor (called a varicap or varactor diode) is used, you've got a VCO (Voltage Controlled Oscillator), which is an important part of most frequency synthesizer schemes.

In order for the oscillator to work, the direction or "phase," of the output must be the same as the input. That's called noninverting gain. When the phase is opposite—when the output goes down as the input goes up, and vice versa—you have inverting gain. An inverted signal cannot reinforce itself at the input, so there can be no perpetuation of the signal. It's a useful technique when you want to avoid oscillation in a circuit meant only to amplify.

Open the Gate

Digital gates, from which all computers are built, are amplifiers, too! The foundation of the binary digital technique is that there are only two circuit states: on and off. So, these amplifiers are deliberately designed to have extremely poor linearity! They are always either driven all the way on, or they are off. Actually, the internal construction of a typical digital gate looks remarkably like that of an audio amplifier. Inverting amplifiers are used for inverting functions like inverters, NAND and NOR gates. Noninverting amps are used for AND and OR gates, as well as buffers. By the way, an entire computer can be built from NAND or NOR gates. But it would take an awful lot of them to build a PC clone!

Now, let's look at some letters:

Dear Kaboom,

I have an ICOM 575H 6 and 10 meter radio, and I need an antenna tuner for it. Daiwa makes one, but they only sell it in Europe. Any ideas?

Signed, Out of Tune

Dear Out,

An antenna tuner is a very simple thing. Really, it is just a coil and few variable capacitors. The first thing I'd try is to borrow a small tuner from a friend and try it, even if it isn't made to cover 6 meters. Start with the inductor set for minimum inductance and give it a try, keeping the rig set for low power while tuning the capacitors. The tuner's SWR meter will probably be a bit inaccurate at the higher frequencies, but it should still suffice for relative indications, which is all you need anyway. I'd stay away from big, kilowatt tuners here, because their larger components are likely to have too much stray reactance to work well at 50 MHz. If you can't get it to work, why not build your own tuner? Check the ARRL Handbook and other antenna project books for plans. Lots of hams build their own tuners, and you can, too!

Dear Kaboom,

Sometime back you mentioned the KDK FM-2016A 2 meter mobile. I have one with a problem. The transmit frequency is off by 3 kHz on the high side. I've tried adjusting the oscillator trimmer and also the three offset caps, but no luck. What can I do?

Signed, Off and Tired of It


Dear Off,

Yeah, mine's had that problem, too. You need a new crystal, which you can get for a few bucks from any of the crystal houses advertising in the backs of the magazines. If the frequency is off only in the + shift position, replace X2, which is the 13.966 MHz crystal. After you replace it, be sure to set the trimcap for the correct frequency and also to readjust the trimpot next to it by setting the +5 kHz switch on and turning the pot for the correct frequency.

73, and see you all next month.

AcE Systems

OPTO lambic Keyer



Ultra compact 5" x 51/4" x 11/2" • OPTO isolated output • Battery or DC powered • Full function lambic Keyer • Adjustable speed and weight • One Year Ace Systems Warranty

- See Your Ace Dealer -
- Amateur Electronics Supply
- Barry Electronics
- KJI Electronics
- Madison Electronics
- · Oklahoma Comm. Center
- · R. F. Enterprises
- . R & L Electronics
- Rivendell Electronics

Ace Systems • RD 1 • Box 83 • Wilcox, PA 15870 (814) 965-5937

CIRCLE 83 ON READER SERVICE CARD

CB-TO-10 METERS

We specialize in CB radio modification plans and hardware. Frequency and FM conversion kits, repair books, plans, high-performance accessories. Thousands of satisfied customers since 1976! Catalog \$2.

CBC INTERNATIONAL LOU FRANKLIN/K6NH - Owner P.O. BOX 31500X, PHOENIX, AZ 85046

SWISSLOG

NUMBER ONE IN EUROPE FOR A GOOD REASON. IT IS THE BEST YOU CAN GET ANYWHERE.

"It is impossible to describe the capabilities of SWISSLOG in the space allocated here. I can say with absolutely no reservations that it is the best logging program that I have ever seen, and am now using SWISSLOG myself".

Dick Goodman, WA3USG (73 Magazine, June 1991)

"I have 9500 QSO's logged. I sure don't know what I would do without SWISSLOG. The QSL's are coming in stacks from the bureau, even though I have a QSL Manager. SWISSLOG is worth it just for that, let alone all the nice record keeping for DXCC and WPX etc".

Paul Wyse, 5Z4FO Kenya

SWISSLOG DOES IT ALL. Log, Sort, Print QSL's & labels. Award tracking, MUF map with grayline. Go resident for packet. Conversion from K1EA, DXLOG etc. Too much to describe. IBM, 512K, HD reqd.

MONEY BACK GUARANTEE

TO ORDER: SEND \$78 (\$75+\$3 shipping). Include disk size, Call and phone #.

N.Y. State include 7.5% Tax

Frank Greenhalgh, KD2LL 10 Robbins Ave. Amityville New York, 11701 (516) 598-0011

CIRCLE 133 ON READER SERVICE CARD


KE2AM's VOICE ID'er/CONTROLLER

COMPLETELY SELF CONTAINED-just add radios, power, mic, and you have a repeater. Record any voice into battery backup Non-Volatile RAM. On-board timers take care of ID, squelch tail, and time-out timing. Mixer for receiver and ID'er audio. Muting of receive audio during squelch tail. COR or squelch activated. All buffered I/O.

VER B FEATURES

- / VOICE ID'er
- ✓ AUDIO MIXER 2v p-p
- √400ma TX DRIVE
- √ + 8 TO 15v OPERATION
 / TIME-OUT, ID, TIMERS
- SMALL SIZE 3.4" X 3.5"
- SQUELCH, COR KEYED
- ✓ MADE IN U.S.A. ✓ HIGH QUALITY
- LOW PRICE
- BATTERY BACKUP RAM
- GET-TECH 201 Riley Road

201 Riley Road New Windsor, NY 12553 (914) 564-5347



SEE REVIEW IN JUNE '91 73 (REV A)

NOT A KIT \$99.00

ORDER BY PHONE OR MAIL, IN U.S.A.
ADD \$5 FOR SHIPPING AND HANDLING.

7 COD CHARGES ARE ADDITIONAL.

CIRCLE 195 ON READER SERVICE CARD

DX on a clothesline?

I opened the package and looked at it. Where can I hang it? I went out on the balcony to look. There was the answer--my wife's clothesline. I pinned it to the line and reeled it away from the building. Then I ran back to screw the feedline onto the rig. In 30 minutes I worked more DX than in the six months I'd had my ticket.

When you order your HalfSquare add \$5 P&H.

10 M 15 M 20 M 40 M

10 M 15 M 20 M \$39.95 \$44.95 \$49.95 Antennas West

S69.95 Order Hot Line: 800-926-7373

Box 50062-S, Provo, UT 84605 800-926-7373
Technical data, plans, patterns in TechNote #122B \$5,95 ppd USA.

CIRCLE 89 ON READER SERVICE CARD

Fast & Fun G5RV QuicKits

created by Antennas West	111 Box 50062-S. Provo, UT 84605 111
Fast & Easy to Bulld Fail-Safe visual instructions	Double Size G5RV \$59.95 204 ft 160-10 Dipole
No measuring or cutting Everything included	• Full Size G5RV \$35.95 102 ft 80-10 Dipole
Finish antenna in minutes Quality Components	• Half Size GSRV \$25.95 51 ft 40-10 Dipole
Presoldered Silver Fittings Kinkproof QuietFlex wire	• Quarter Size GŚRV \$21.95 26 ft 20-10 Dipole
 Fully insulated, wx sealed. no-corrode, low noise design 	ReadyMade 102 ft GSRV \$50.00
Tune All Bands Incl WARC	ReadyMade 51 ft G5RV/2 \$40.00 - 200 Dacron 250# line \$11.95
Want Plans, Patterns, Data?	Order Hot-Line: ASSSSP&H

MAKE CIRCUIT BOARDS

THE NEW, EASY WAY

WITH TEC-200 FILM

JUST 3 EASY STEPS:

Copy circuit pattern on TEC-200 film

convenient 8½ × 11 size
With Complete Instructions
SATISFACTION GUARANTEED

5 Sheets for \$3.95 10 Sheets only \$5.95

The MEADOWLAKE Corp.

Dept. L. P.O. Box 497

Northport, New York 11768

NY Res. add sales tax

using any plain paper copier

Peel off film and etch

add \$1.50 postage

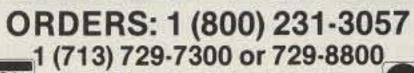
Iron film on to copper clad board

order TechNote #124-D \$6.95 ppd USA

CIRCLE 296 ON READER SERVICE CARD

1-800-926-7373

MADISON SHOPPER



VISA FAX 1 (713) 729-4766	MasterCard
Yaesu	call
Van Gorden G5RV	.\$44.00
Van Gorden Cl	
Van Gorden Balun 1-1 or 4-1	.\$16.00
AEA PK-232 MBX	\$309.00
AEA MM3	
JPS NIR-10 Filters	
Amphenol Connectors	
Barker & Williamson VS-300A	
Barker & Williamson CS3G	
Barker & Williamson CS6G	
CSI Private Patch V	
Valor 2M 1/4, % MAG	.\$25.00
Nye Keys\$26.0	0-\$55.00
Ameco Study Guides	\$5.95
Simpson Meters most new boxed	
surplus	. \$20.00
Other New Parts 2.5 mH Chokes,	
200 mA	
5-25 pf Capacitor (Fits Collins)	
.0015/10 kV Axial Capacitors	
.001/10 kv Doorknob Capacitors	. \$10.00
Copper Clad Epoxy Bd., Double,	04.00
17" x 12"	
Receiving Tubes, Call	
1000's Meters, Transformers, Tubes	
100 MFD/450 VDC	
60 MFD/450 VDC	\$3.00
50 MFD/350 VDC	
Penta 3-500Z	
Penta 6146B	. \$12.00

12310 ZAVALLA STREET • HOUSTON, TEXAS 77085

Penta 811A.....\$12.00

HamCall

Successive

HamCall / CD-ROM

500,000 HAMS plus 1,000's of Public Domain Amateur Radio Programs and Data

CD-ROM Disc \$50.00 Shipping (per order) \$5.00 Philips CDD200 \$399.00 Philips CDD401 \$499.00

Rt

Puckmaster Publishing Rt. 3, Box 56 - Mineral, Virginia 23117 703:894-5777 - 800:282-5628



CIRCLE 56 ON READER SERVICE CARD

SCARED OF THE CODE?

IT'S A SNAP WITH THE ELEGANTLY SIMPLE MORSE TUTOR ADVANCED EDITION FOR BEGINNERS TO EXPERTS—AND BEYOND

Morse Code teaching software from GGTE is the most popular in the world—and for good reason. You'll learn quickest with the most modern teaching methods—including Farnsworth or standard code, on-screen flashcards, random characters, words and billions of conversations guaranteed to contain every required character every time—in 12 easy lessons.

Sneak through bothersome plateaus in one tenth of a word per minute steps. Or, create your own drills and play them, print them and save them to disk. Import, analyze and convert text to code for additional drills.

Get the software the ARRL sells and uses to create their practice and test tapes. Morse Tutor Advanced Edition is approved for VE exams at all levels. Morse Tutor is great—Morse Tutor Advanced Edition is even better—and it's in user selectable color. Order yours today.

For all MS-DOS computers (including laptops).

Available at dealers, thru QST or 73 or send \$29.95

A + \$2 S&H (CA residents add 6% tax) to:

+ \$2 S&H (CA residents add 6% tax) to:
GGTE, P.O. Box 3405, Dept. MS,
Newport Beach, CA 92659
Specify 5¼ or 3½ inch disk
(price includes 1 year of free upgrades)

CIRCLE 193 ON READER SERVICE CARD

\$59.00

Never Say Die

Continued from page 4

often exciting. And beating down the pile-ups, hour after hour, is a rush you'll never forget the rest of your life. What does it take to blast you away from the boob tube and your nightly net? Or are you investing the few hours left of your life numbly watching quiz shows, sitcoms and soaps, drinking beer and eating potato chips? Oh, I see those flabby beer bellies hanging out from under your dirty tee shirts and over your belts at hamfests.

Albania was one of the last bastions. One of the rarest of the rare. I forget now how long ago it was that Frank DL7FT/ZA got on the air for a few hours...yes, of course I worked him. I think he got permission from a minor official and it took a while for higher officials to overrule the decision and escort Frank back over the border.

But you don't have to go for the #1 needed country. If you just go down to the Caribbean you can find some fairly rare islands which'll guarantee you pile-ups. Visiting these are more a matter of your doing some research and having the initiative. No dangers involved. No pioneering. But one heck of a lot of fun. And if you take some pictures you might get published in 73 by a jealous editor. A very jealous editor.


It's been a couple years since I got on from W2NSD/FP8, so I need a DX-pedition fix. I'm definitely antsy. I've got my pictures out from my 7P8 and 3D6 trip...sigh. Then I've been invited on a diving trip for next March to New Caledonia. I haven't operated from there in years. I haven't even kept in touch with all my ham friends in Noumea.

What'll it take to get you off dead center and into action? Don't you get excited thinking about it? I suppose I should tell you about when I got on from Nairobi, Beirut, Damascus, the American embassy in Tehran, Kabul, Katmandu, and so on to get your fires warmed up.

I guarantee I'm busier than you, but that doesn't mean I wouldn't drop everything in a minute and head to Albania. The readers who responded to my September editorial asking for help setting up a national rep organization to sell music and music publications will get an idea of the number of projects I've got going. It's such a network of interrelated projects that I think there are only one or two people working for me who understand how it all fits together.

I do my letterhead on my laptop computer because the number of my companies changes every few days. Of course I suppose I come across as a Great Panjandrum as a result. Put it down to the Wizard of Oz syndrome. But yes, I'm busy. Of course, since I retired in 1983 I've been just having fun and I rarely spend much more than half a day "working"...12 to 16 hours, tops. Okay, so where shall we go and raise some hell on the bands?

Let's not forget to take along SSTV. I had it with me at KC4DX, JY9AA and 7P8PA. We'll need packet and OSCAR



QSL of the Month To enter your QSL, mail it in an envelope to 73, WGE Center, Forest Road, Hancock, NH 03449. Attn: QSL of the Month. Winners receive a one-year subscription (or extension) to 73. Entries not in envelopes cannot be accepted.

gear. RTTY? Why not? I had a great time on RTTY from Bangkok not long ago. Are you packed yet? Burma seems to be opening up. When I visited there was no hamming. Ditto when I visited Baghdad, but I'll bet King Hussein could put in a bad word for me and YI2NSD might be able to hit the ground running. Or should I start another magazine instead? I've got this Secret Guide to FREE Music I want to get going...

The Magic of Communications

Until you are robbed of both the visual and audio cues we're used to getting while talking, you don't realize how important these things are for communications. This, more than anything else, is what causes mike fright. Suddenly we have to talk to someone and we're not getting the cues we've been used to getting all our life. No nods, no eyes to see, not even any uh-huhs to keep us going.

It's no wonder so many of us tend to get into habit patterns, saying essentially the same thing for one contact after another . . . day after day, year after year. What can we talk about? We call a CQ, get a call from someone who gives us nothing more than a callsign. So we have to start off with the basics...name, location and signal report. Then we feel we should say something else . . . like what? We don't even know his name yet. So how can we get any kind of a conversation going? The weather? Good grief! How about your rig and antenna? You know he doesn't care any more about that than you do, so why waste your breath?

It's embarrassing to start reading off a list of your interests, so that's out. In a couple of years I hope we'll have a way to send such a list, perhaps via packet or a sub-carrier, so it can be displayed on the screen on the other chap's rig. Better yet, a fairly simple processor in your rig could match your interests against his and highlight them on your screen.

Meanwhile, how are we going to get a real QSO started? Maybe this is insurmountable and we should just forget even trying to use amateur radio for meaningful communications. Perhaps we should just give up and use it for contests, DXing (which is a form of contest) and checking into nets where we've already known everyone for a long time.

Duplex

build our repeater systems so they'd work full duplex. Back before the FCC changed the rules, I used to love working duplex on 160m with four to eight stations all sitting there talking, just as we would in a living room. I think it was January 1938 they made that illegal. Oh, they didn't intend to . . . that was a by-product of their wanting to stop a handful of jerks who were broadcasting records for hours at a time. Yes, we've always had a good supply of jerks.

So the FCC dumped a rule on us which said all transmissions had to be for the purposes of communications. That scotched the records all right, but it also had the FCC monitors sending out pink QSLs for duplex contacts.

We could get back to duplex on our repeaters if we'd use two-band rigs. Then two of us could transmit on two 146 MHz channels and listen on 222 or 450 MHz. Anyone want to give it a try and write about it?

It would be much more difficult to do this on the HF bands, but if you separated your antennas a bit, you could work duplex from one end of 10m to the other...and probably 15m too.

I used to have a ball getting some fairly rare DX stations into a 75m net via my 20m station. I'd relay the 75m net on 20m for the DX station and then relay the DX station from 20m to 75 so he could talk to the net. It worked great and was exciting.

I got an FCC monitoring complaint about it once, but they backed down when I explained that (a) all my transmissions were for the purposes of communications and (b) I'd checked with the FCC in Washington before I did it.

As long as you've got at least two stations on one band you can legally work duplex crossband. A devious person might set up a duplex operation with another station and give the call of a fictitious third station just to give the

facade of propriety.

But what about QRM, I hear you grumbling? Sure, that's a problem, but not an insurmountable one. Ten meters is essentially dead for many hours a day, so you wouldn't be likely to get much interference if you you used it for ground wave contacts. Fifteen meters will be dead more and more of the time as the sun spots fade again. Then there's poor old six meters, which has almost been abandoned.

It doesn't take a lot of ingenuity to set up a remote station on, say, 20m. It only has to be far enough away so your receiver doesn't block. I used to have my 20m station linked via a 2m repeater so I could operate it from anywhere around town via a 2m HT. That worked out fine, allowing me to make DX contacts while getting my morning exercise, climbing Pack Monadnock Mountain.

So let's use some imagination and get more fun into hamming. If you can start a movement toward duplex operation, you may be able to help us break the boredom barrier. Let me know how you make out. And let me know if duplex operating doesn't bring excitement and fun to your hamming.

Bad Mouthing the League

I got a letter last month griping that "I'm always bad mouthing the League." Let's mull that one over. Bad-printing would be a more accurate term for the perception.

When I get a letter like that I know two things. I know that the writer is (a) not a thinking person and (b) has a religious affiliation with the ARRL, not a rational one. Let me explain the situation.

As the dominant publisher in the ham field, the ARRL has, to my mind, a responsibility to do its best to keep the hobby healthy and make it grow. It's the League's failure at these two basic responsibilities which I deplore...and which I often comment on, offering constructive criticism.

In the music field my magazine, CD Review/Music & Audio Reviews, is as dominant as QST is in amateur radio, so I feel a responsibility as the publisher to help the music industry be healthy and grow.

When I was publishing computer magazines I accepted the responsibility that came with my dominance in that field and helped the field to grow with books, the first mass-produced software, a computer show in Boston and so on. None of these were big moneymakers, but I felt they were important for the growth of the industry.

In the music field the industry has been taken over by a cartel of six international megacorporations (mostly foreign owned) that now control over 95% of all music sales in America! That doesn't seem healthy to me, so I'm working to bring about some changes ... as I mentioned in September. The music business is big enough so even 5% of it is significant, running to around \$400 million a year in sales. My goal is to build that to maybe \$4 billion.

In September I asked for hams inter-

ested in making some spare change as reps for my distribution company, Creative Music Marketing. We've already got a nice stack of applications, so we're in business.

Reps will help get my magazines, plus about eight other music magazines, which we also distribute, into record, music instrument, book, and hi-fi stores. They'll help us distribute music from several hundred independent record companies. They'll help distribute our "Adventures In Music" sampler CDs. They'll help get new releases played on local radio stations and reviews in local papers. It's a fantastic business for anyone who loves music, and should eventually pay off very well.

Just as I'm helping the music industry to grow and to clean up some of the dirtier aspects of the business . . . such as the radio payola which was recently documented by the best seller Hit Men, and a sorry lot of crooked distributors...I believe the ARRL directors should be working with every tool at their disposal to help us clean up the messes we have on our bands. I also believe they should make it their business to get the growth of amateur radio back to where it was before the League stopped it dead in 1964.

Yes, the no-code license, which the ARRL fought for years, has increased our growth, but it's still far short of the steady 11% growth we had in the 1945-1964 period. The League, if the directors wanted, could turn this situation around in a year. I've outlined what needs to be done many times... known as "League-bashing."

There was a wonderful article in the September issue of Success magazine on goal setting. "Every successful person is an obsessive goal setter." The article pointed to a study made of the 1953 Yale graduating class. They were asked (a) Have you any goals? (b) Have you written them down? (c) Do you have a plan for accomplishing them? Only 3% answered yes to all three questions. Twenty years later the group was surveyed again. The 3% who'd said yes were more happily married, more successful and had better health...and 97% of the net worth of the class of '53 was in the hands of that 3%. It's almost enough to make a person think.

Says Success: "You can go through life, or you can design one. If you have a plan, if you have a goal, then opportunities pop out in front of you. Most people spend more time planning their vacation than they do their life."

It also points out that, "Doing anything for money is instant failure," and "Studies show that 58% of Americans never read a non-fiction book once they finish school ... the average person listed in Who's Who reads 20 books a year...now tell me who has the better chance at being successful?"

I've got all kinds of opportunities to use my guerrilla marketing approach in the music business because the six majors are run by financial guys, not music guys. The music industry is

much like a third world country with a few very rich people and the rest in abject poverty. Of such conditions revolutions are made...and I'm starting one.

My IMPS Journal is read by 5,000 independent music producers. My Music Retailing is read by about 5,000 independent record store owners. These are the only publications reaching these groups regularly, so they give me an enormous advantage in mounting my guerrilla attacks.

If the ARRL directors would set up some goals...and then honor them ...our hobby would benefit endlessly. They did set up a goal a while back to promote the hobby and bring about substantial growth. Then they did almost nothing to make it happen. How much credit should they take for the current spurt in growth? I've seen letters from Newington taking full credit for the no-code license. Before any HQ arms get broken with self-congratulation, there should be some admission that we'd have had no-code at least 10 years earlier if the ARRL hadn't fought it with every trick in the book. The League reluctantly endorsed the idea once there was no further way to stop

League old-timers are still griping to anyone who will listen . . . and not many will . . . that the no-coders will ruin the hobby. They're nothing but dumb CBers, they claim. These old turkeys stopped reading 73 years ago . . . if they ever did...so they don't know (and don't want to know) that the new no-code licensees are turning out to be some of our best operators. They don't know...and don't want to hear about it . . . that the newcomers are, almost to a person, getting busy learning the code so they can upgrade. Closed minds ward off such data.

As my grandmother used to say, "A man convinced against his will is of the same opinion still." Max Planck, who ran into the same problem with his quantum theory, said essentially the same thing. Some old-time scientists are still fighting quantum theory.

I keep Max's quote on my office wall. "A new scientific truth does not triumph by convincing its opponents and making them see the light, but rather because its opponents eventually die and a new generation grows up that is familiar with it." Keep that in mind as those doddering old-timers grouse about no-code at club meetings. They're old, so you'll be seeing them in Silent Keys ere long.

Of course, with the average ham age in the mid-50s these days, most of us are headed toward pulling the big switch. You can react to that news by giving up and making everyone around you as miserable as possible while you await your final blessing from the ARRL. Or you can say, hey, I've got to get moving and get some things done that need doing . . . set some goals and pursue them.

If helping to clean up amateur radio and get it growing by ousting the old guard ARRL directors doesn't appeal to you . . . and if you aren't particularly

interested in helping me clean up the music industry and open it up for entrepreneurs...perhaps you can get your teeth into something else where you'll make a difference.

I'm active in the education field and I'm already making a small difference. The governor (NH) appointed me to the new Economic Development Commission to try and get New Hampshire back in the black. I've got some plans for helping our largest industry, tourism, grow...with a goal of doubling in the next three years. And I've got some educational plans which should bear fruit in about 10 years, attracting high tech entrepreneurs to the state.

If I can improve New Hampshire tourism, you can bet other states will soon follow suit. Ditto education. This is a perfect state for things like this in that it's small enough so it's easy to know the governor and other key players...like the richest guy in the state, who is also a good friend and support-

New Hampshire has always been progressive. We had the first aerial tramway in North America (1938). We had the first lottery. We've had two governors who became presidential advisors.

The current unemployment in NH has mostly to do with the high concentration of larger high tech businesses such as DEC, Data General, Wang and so on. Too much bet on fading technologies...too much on defense contracting. New Hampshire needs to actively attract small high tech entrepreneurial businesses if it wants to avoid future recessions.

Once the large companies falter they start laying off thousands of workers. This has a domino effect on construction, home prices, car sales and so on. It depresses everything. Entrepreneurs, on the other hand, are able to quickly adapt to changing technologies and ride each succeeding wave. It's far easier to be in front of a trend than to try and catch up later.

The microcomputer is making both the mainframe and the minicomputer obsolete. Anyone but the accountants running the big companies saw this coming years ago. Indeed, I wrote about that in my editorials 15 years ago, explaining exactly what I expected would happen . . . and it has.

What do I see ahead in the ham field? Either we accept the responsibility and force the ARRL to do what its charter says it should, or we're dead meat. We all know in our hearts that technology is rapidly making amateur radio a pathetic relic of the past. Sure, CW is fun. So is DXing. But do we really believe that we're going to be able to hold onto hundreds of billions of dollars of radio spectrum for the amusement of an aging group of old men? Old white men?

We either bring in youngsters by the hundreds of thousands and encourage them to experiment with new communications modes or we're goners, but just don't know it yet. Bill Hoisington was busy experimenting with new

modes until he died in his 80s. He was at that since I first met him as W2BAV in 1948. Age is no excuse for vegetating.

Old-time readers will remember Bill's dozens of articles in 73 on building microwave transmitters and receivers using simple, inexpensive transistors and test equipment.

Ham Broadcast Service Coordination

Just as repeaters started sprouting throughout the VHF bands 20 years ago, we are seeing a ham broadcasting service starting to spread through our HF bands. And just as we found it critically important to set up voluntary repeater coordination to limit interference, perhaps it's time for coordination to help keep our ham broadcasting services from interfering with each other.

Some Basic Rules

Since the FCC has provided no real guidelines for this service, I'm going to propose some which seem reasonable to me. If you disagree, please let me know what you suggest as an alternative.

For instance, since it's so simple to set up a ham broadcasting service using a tape recorder that almost any ham can do it, I propose we agree up front to try to keep news broadcasts under one hour in the interests of spectrum conservation.

Of course our role model for ham broadcasting should be W1AW, which has been doing this with great success for decades. Few of us can hope to equal their incredible (and horrendously expensive) array of Harris commercial broadcasting equipment, but their computer control, which allows the station to be run with no operator present, can be easily emulated. Indeed, articles on software for this application will certainly be of interest.

In order to keep interference minimal, I suggest we plan to give broadcasters 10 kHz channels. Since K1MAN has claimed 14.275 kHz for his own on 20m, we can allocate from there on down the band, stopping at 14.225, which would give us seven channels. Once those have been allocated we might want to continue on up to 14.325, giving us five more channels. This could be a great solution to KV4FZ's continuing 14.313 garbage

Once those 12 channels have all been coordinated, we'll need to consider a time-sharing system, with perhaps some transmitting on the even hours and the alternates on the odd hours.

But What About QRM?

First, the FCC regulations say clearly that it's necessary to check a frequency before transmitting on their self-assigned (commandeered) frequencies, whether anyone else happens to already be using them or not. Many nets operate on the same principle...that they are the primary users of the frequency and have an inherent right to them.

Once we have enough broadcasters in operation, most hams will probably be so busy listening to these interesting broadcasts that they will have little need to transmit, anyway. Thus, each ham broadcaster could easily keep hundreds or even thousands of other ham operators busy listening, thus reducing QRM significantly.

Material To Broadcast

The FCC regulations state that ham broadcasters must transmit information of particular interest to amateurs. This could include discussions of proposed rule changes. It could include technical discussions. It could include theory lectures and code practice to help amateurs upgrade their license grades. It could include DX and DX pedition information and lists of QSL handlers.

In fact, almost anything can be discussed, as long as even a remote connection is made to amateur radio. I'm looking forward to making tapes discussing in detail every one of my DXpeditions over the last 33 years. And for those of you with color slow-scan equipment, I'll have some nice color pictures of the DX stations and rare countries I've visited. I've got thousands of fabulous pictures.

There's no reason bulletins have to be all on voice, CW or SSTV, so I'm sure we'll be seeing RTTY, ASCII, and other computer-readable formats turning up.

Just as we have hundreds of ham nets, I'll bet we'll have special interest ham broadcasting...for ham doctors, law-yers, submarine vets, G.E. employees and ex-employees, UFOs, MAC users, PCers, and so on.

I hope we don't run into the problem we have with repeaters where we've almost reached a 1:1 ratio...one ham for each repeater. This at least has the benefit of keeping our VHF bands almost totally silent, other than for random automatic repeater identifications. The up side is that once we saturate our bands with ham broadcasters, we'll have less

of a need for coordination, since everyone will be transmitting and almost no one listening.

Quality Counts

If you've been listening to the W1AW and K1MAN daily broadcasts, you already know many ways you can substantially improve on the services they are providing. For instance, you certainly don't want your broadcasts to be as deadly pontifical and humorless as those from W1AW. And please try to avoid those self-promotions and egregious ego-gratifications which characterize K1MAN's endless tirades.

You want your material to be interesting, amusing, and helpful to your listeners. After all, you're in the world of broadcast radio now and you win or lose your listeners not so much on the information content of your broadcasts as on their presentation. You're in show biz. Non-profit show biz, to be sure... much like our public radio systems such as NPR, APR and college radio stations. This means you'll build your listening audience more on your interpretation or slant on the news than on the news itself.

Data Services

With computers so ubiquitous, there's no reason not to include data transmissions at the end of voice broadcasts. I've suggested including slow-scan video so you can include illustrations...such as pictures of hams who have done something outstanding (good or bad) and their stations. You might show QSL cards from rare DX stations.

For greater illustrative detail, you'll want to go to desktop publishing technology and scan in things like schematics or magazine pages and send them as data. Music, too, can be sent as data, using the standard compact disc encoding format. Yes, you can legally transmit music this way!

Then there are items such as lists of hamfests, auctions, and other such club activities, contest schedules, rules and results from the hundreds of contests and awards around the world, data and comments on pending rule changes, even complete scanned-in club newsletters and foreign ham magazines. Wait'll you see some of the marvelous construction articles appearing in the Japanese magazines! The FCC's recent hints that it may no longer object to us selling ham gear over the air could open a whole new broadcasting and data arena.

Simultaneous Broadcasting

Ham broadcasters will want to emulate W1AW and K1MAN by developing their services to cover several amateur bands at once. This means buying more transmitters, but that's just more business for our ham industry. If hundreds or even thousands of ham broadcasters buy eight or 10 transmitters each, it'll do wonders to improve the ham industry economy. I don't recall any rules against transmitting on several frequencies in one band at the same time.

Paid Operators

Obviously a strong ham broadcast service will be more than can be accomplished with all volunteer operators. Ham broadcasters will have to operate seven days a week and at least around 12 hours a day. This is going to mean paid operators. Fortunately for us W1AW has set a precedent which, though it was patently illegal, has been accepted by the FCC for many years. It's legal to pay ham operators to broadcast. You can also pay them to write the material, record it and transmit it.

Unfortunately, that brings up something none of us want to talk about or admit to even obliquely...how to bring in the money it takes to pay a staff. Well, one way is to set up some sort of national or even international ham organizations and charge a membership fee.

Another might be to work a deal to innocently weave product mentions into your broadcasts. For instance, you might comment at length about how this or that famous DXer is awfully fond of drinking an ice cold, refreshing Coke when the going gets rough. Or that a ham luminary who will be giving a talk at the such and such ham club will be staying at the local Embassy Suites hotel, where they serve fantastically delicious breakfasts at no extra charge and have TV sets in both the living room and bedroom of their surprisingly inexpensive suites.

I'm sure our legendary ham ingenuity will find a way to circumvent what's left of our tattered regulations.

Special Interest

I suspect that many of the early ham broadcasters may, like K1MAN, be driven by emotional considerations more than by public service, so we'll probably be hearing ham broadcasters with special interests holding forth and slanting their material to support things like homosexuality, women's rights, women's choice, anti-abortion, rain forest preservation, tree hugging, baby seal protection, dolphin saving, education bashing, Christianity, Mormonism, Islam, world peace, famine relief, Libertarianism, and so on.

But, you expostulate, some of these things are pretty far afield from amateur radio. Is not to worry... that aspect of ham broadcasting has already been pioneered by W1AW. Far's I know, the FCC has never in all these years cited W1AW for addressing their broadcasting to non-amateurs. And what else would you call their code practice transmissions?

In my day, over 50 years ago, they were sending code practice at 13 wpm to help non-licensed listeners pass their first license tests. When the code speed was dropped to five per they lowered their practice speed. These transmissions clearly were not addressed to license amateurs. Thus we have at least a 50-year acceptance by the FCC of using our amateur bands for broadcasting to non-amateurs. I'd say that's a pretty clear-cut precedent.

Frequencies

With K1MAN tying up 3975, 14275 and 28475 six times a day (0745, 1100, 1300, 1700, 2100, and 0000 UTC) for 45 minutes at a time, newcomer broadcasters are going to have to go some to get ahead of Baxter. He even goes on AM on Sundays on 3890 and 7290 at 2300Z.

I like the idea of high fidelity AM transmissions. Yes, they sure do fill up a 10 kHz channel, but they're much easier for SWLs to tune in, possibly attracting new hams to our hobby from the listener ranks, since most inexpensive shortwave receivers aren't equipped to handle SSB.

Coordination

I will be glad to list ham broadcasting service stations, along with their frequencies and times, plus any special interests they may cover. Once listed in 73 they may then announce themselves as "Amateur Radio Official Broadcast Stations" (AROBS).

Am I Serious?

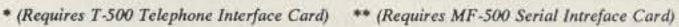
Yes, of course I am...this is a serious test to your credulity...just as the K1MAN transmissions are a test of your ability to put up with a massive waste of our frequencies and patience.

CAT-500 Repeater Controller

The features you have been looking for at a price you can afford. Features Include:

- · Voice Synthesizer
- (2) Programmable Voice IDs
- (6) Programable Messages
- · Digital Voice Clock
- · Grandfather Clock
- (64) Control Functions
- (60) Position Scheduler
- (8) Macros
- · DTMF Pad Test
- DTMF Repeater Access
- DTMF Window

- DTMF Audio Muting
- (8) Preset Link Frequencies
- Link Serial Tuning **
- · Courtesy Beeps
- CTCSS Receiver Input
- Autopatch *
- (70) Speed Dial Numbers *
- Phone Number Lockout *
- Reverse Autopatch *
- DVR Control **



Configure the CAT-500 to suite your particular needs. It is as simple as setting a dip-swith. In addition to controlling your repeater, the CAT-500 auxiliary input will support anyone of the following: a second repeater, control receiver, serial tuned link transceiver, autopatch or DVR. The choice is yours.

Controller Board \$379.00 Wired and Tested

Computer Automation Technology, Inc.

4631 N.W. 31st Avenue, Suite 142, Fort Lauderdale, Florida 33309 (305) 978-6171

CIRCLE 268 ON READER SERVICE CARD

NOW YOU CAN AFFORD THE

Engineered for the Ham, The Finest in Crank-Up, Free-Standing or Guyed Towers from Tri-Ex. For over 30 years, the INDUSTRY standardbacked up with Defense and Aerospace technology.

MW SERIES

Self-supporting when attached at first section-will hold normal Tri-Band beam: 25', 33', 50', and 65' heights.

W SERIES

Aerodynamic tower designed to hold 9 square feet in a 50 MPH wind. 3 models at 36', 51', and 67' heights.

LM SERIES

"W" brace motorized tower. Holds large antenna loads. Models at 37', 54', and 70' heights.

TM SERIES

Tubular construction for larger antenna loads at 70', 90', and 100' heights. Free standing, with motorized operation.







CIRCLE 22 ON READER SERVICE CARD



THE GREAT MOBILE PEAR

THE **TEXAS** BUGCATCHER **HF Mobile Antenna System**

- · Hi Q air-wound coils
- · Minimum SWR-excellent performance on all HF bands
- Easy assembly to meet almost any configuration
- Fits standard 3/8-24 SAE mounts

· Various length base masts & whips available

Henry Allen WB5TYD 214-388-4724 8 am-4 pm weekdays 903-527-4163 evenings & weekends

Send for free brochure!

GLA Systems PO Box 425

Caddo Mills, TX 75135



CPR-5800

Dual-Bander 146/446MHz Gold plated center conductor for excellent electrical efficiency!

Wave Length: 146MHz 7/8 Wave 446MHz 5/8 Wx3

Gain: 146MHz 5.0dB 446MHz 7.6dB

Impedance: 50 ohms


VSWR: 1.5:1 or less

Max. Power: 120 watts

Length: 5'

Connector: UHF

CIRCLE 124 ON READER SERVICE CARD



32nd ANNUAL

TROPICAL HAMBOREE

AMATEUR RADIO & COMPUTER SHOW ARRL HAMFEST OF THE AMERICAS FEBRUARY 8-9, 1992

DADE COUNTY YOUTH FAIR & EXPOSITION FAIRGROUNDS . MIAMI, FLORIDA

SPECIAL CONVENTION PROGRAMS & ACTIVITIES FOR EVERYONE

- 200 + EXHIBIT BOOTHS
 1,000 INDOOR SWAP TABLES
 FREE PARKING
 15,000 VEHICLES
- 300 CAMPSITES WITH HOOK-UPS & LAUNDRY FACILITIES
 EXAMS FOR AMATEUR LICENSES • DXCC FIELD CHECKING FOR INITIAL AWARD

SUNDAY SPECIAL!!!

YOUTH FORUM WITH COMPLIMENTARY ADMITTANCE FOR ALL STUDENTS

CONDUCTED BY CAROLE PERRY, WB2MGP

Registration: \$5.00 Advance - \$6.00 Door • Valid Both Days (Advance deadline Feb. 3rd) Swap Tables: \$20.00 each + Registration • Power: \$10.00 per User Campsites: 3 Days (Fri., Sat., Sun.) \$40.00 • 4 Days (Thurs., Fri., Sat., Sun.) \$55.00 Headquarters Hotel: Miami Airport Marriott - \$67.00 Single, Double Call: (305) 649-5000 — Speak Only to Reservation Department

Must Mention "Tropical Hamboree" to Get Special Rate. Deadline Jan. 22, 1992 After Deadline, Special Rates on Room Available Basis Only -

WRITE TODAY FOR DETAILED BROCHURE & RESERVATION FORMS

(Available Dec. 1st)

Send to: Chairman, Evelyn Gauzens, W4WYR 2780 N.W. 3rd Street, Miami, FL 33125 Tel.: (305) 642-4139 • Fax: (305) 642-1648

CIRCLE 50 ON READER SERVICE CARD

RANDOM OUTPUT

David Cassidy N1GPH

writing this in October), I wanted to write a quaint holiday story—maybe something about all those repeater groups who bring Santa Claus to kids in hospitals, or a tender and touching story from my childhood. I'm sorry, but I can't do that. There are a few things going on in our hobby right now that are too important to wait until January.

The Haller Hustle

FCC Private Radio Bureau Chief Ralph Haller (N4RH) announced at an FCC Forum held during the ARRL National Convention that the FCC is considering a rewrite of Rule 97.113. This is the rule that tells us what we can't transmit over amateur frequencies-business communications, messages for hire, broadcasting, music, etc. In a nutshell, what Haller proposes is to allow certain types of business communications on the ham bands. This would include such activities as coordinating public events and providing information for the news media, as well as personal business like ordering a pizza over a phone patch.

Haller stressed that this new "third type" of amateur communications (the first two being emergency communications and "all other" permitted communications) would be on a secondary usage basis, utilizing "unused Amateur Service frequencies."

This proposal scares me, and it ought to frighten you, too.

By accepting Haller's premise, we are agreeing with him that there is an excess of "unused Amateur Service frequencies." Do you really want to stand up in front of the FCC and say, "We have plenty of unused frequencies, and I'd sure like to help out my local TV station by providing a free business band."? You and I both know that once you allow use of amateur frequencies for business purposes, it is only a matter of time before those frequencies become full-time business frequencies. As soon as you make the amateur service a business service, you can kiss it good-bye...and this is exactly what Haller is trying to sneak by us.

The problem with a suggestion like this is that it SOUNDS great. To be sure, there are some communications services that currently fall under the gray area of "business" that might benefit both amateur radio and the recipients of those services. A club offering communications services to local non-profit groups (which hams have been doing for decades, anyway) would be a great PR tool for amateur radio. But ordering a pizza over a phone patch? Is that what amateur radio is all about? Don't be fooled by phrases like "secondary use" or "utilize unused Amateur Service frequencies." This is a smoke screen, set up to hide the fact that business interests in this country desperately want our spectrum. Every scenario of a business use suggested by Haller already has a radio service that can take

care of it. The only thing that Haller's suggestion will do is allow businesses to get free communications services, with the amateur band equipment costing thousands less than comparable business band equipment.

Now that the subject has been raised, it is inevitable that we will have some sort of change to the "no business" rule. I suggest that we all take a very hard and long look at whatever is proposed. I urge you to send a very definite message to the FCC. Tell them, especially Private Radio Bureau Chief Ralph Haller, that you see right through this charade. Tell them that you do not believe there is such a thing as "unused Amateur Service frequencies." Tell them that the Amateur Radio Service must keep itself clear of any association with business communications.

If the proposed changes are in the interest and for the benefit of amateur radio...fine. But let them know that we are watching their every move to see exactly what is going to come out of all this.

You might want to mention that you are also well aware of PR Docket 91-170. Oh, you mean you don't know about PR 91-170? Please, allow me to enlighten you. PR 91-170 is a move, initiated by Mr. Haller's group, which could revise the land/mobile frequency spectrum in order to make room for new and developing technologies. How coincidental that Haller now suggests that perhaps business communications should be allowed on the amateur bands. Hmmm...do you think the two ideas could be somehow connected? Let's see . . . "take some of the frequencies away from land/mobile users to make room for commercial experimentation, and at the same time we can start suggesting that there is an abundance of 'unused Amateur Service frequencies'...and wouldn't it be grand if we could make those dumb hams think we were doing them a favor by allowing them to order pizza over an autopatch, while at the same time making it possible for other business communications to get a foothold on that frequency spectrum. Those idiot hams will be so busy stuffing their faces with autopatch-ordered pizza that they won't even notice that we're stealing amateur radio's birthright out from under their tomato-sauce-stained noses."

Mr. Haller, I have never met you but I am assured by those who have that you are a reasonable and concerned individual. I'd like you to remember that we amateurs are not stupid (at least not all of us, anyway). We can see through this silk purse for what it is-the ear of a swine. We do not buy for one minute that there are an excess of "unused Amateur Service frequencies." Your promise of "secondary use" is laughable. If you're getting letters from amateurs who want this kind of "regulatory relief," tell them to buy their way onto the land/mobile service or whatever service is appropriate to their intended use. If you feel that business interests need more frequencies, give 'em some of

that 200 megahertz of excess U.S. Government allocation that isn't being used. If they feel like ordering a pizza, tell them to use the phone.

Why is it that every time the FCC runs up against a small group of boneheads in amateur radio—whether it's the BARF idiots, the illegal phone-patchers, or just a bunch of hams who have forgotten what amateur radio is supposed to be all about—why is it that the FCC always tries to wash their hands of the problem by giving away a piece of amateur radio's heritage, instead of what they should be doing with our tax dollars...stringently enforcing the rules?

I'm sick and tired of the FCC using the "no money" excuse for not doing their jobs. Money is tight everywhere, boys. It means you have to find ways to do your job better. It doesn't mean you can simply write off an entire area of responsibility by rewriting the rules to make a problem disappear. If I did that, I'd lose my job. When a U.S. Government employee or agency does it, it is nothing short of theft. You're stealing my tax money, and it really ticks me off! If you are unable to do the jobs the American people are paying you to do . . . quit! Get the hell out of the way and let someone who knows how to run a business in there. Just stop crying to us about how little money you have and how shortstaffed you are.

To those of you who have requested this kind of a rule change, I ask that you sit down for 10 minutes and ask yourself... is ordering a pizza over your repeater worth the raping of amateur radio? If you still think this is a good idea, drop me a line and I'll send you your reward—30 pieces of silver.

ARRL Up To Their Old Tricks

When the FCC decided it couldn't deal with licensing the Amateur Radio Service anymore (once again, abdicating their responsibility with the feeble "no money" excuse), the ARRL saw its chance to grab some more power and coyly offered to handle the licensing for them. The FCC said sure, but you can't have a monopoly. The ARRL then said, "Forget it—if we ain't the only game in town, we don't want to play."

Well, we all know how things turned out.

VECs popped up all over the country, and
the ARRL had to swallow its oversized
pride and enter the arena as one of many
VECs.

A few years ago, it was suggested that special callsign requests could be handled in much the same way. A private organization could do all the work of passing out callsigns, and the FCC wouldn't have to bother their over-worked and underfunded heads about it. Again, the geriatric gulag at the ARRL saw the chance to grab a little power. "We'll do it! We'll provide this service for amateur radio. Aren't we just the most nicest, altruistic and caring organization ever? Oh, by the way, one small, insignificant point. We want the exclusive right to do this."

The FCC told the League to stick it. They suggested that if amateurs wanted special callsign allocation, a system similar to the VEC program could be set up, but the ARRL was not going to get the exclusive. You guessed it. The ARRL backed out, making it seem like the FCC

was the bad guy for not letting the nice and only-thinking-of-us-hams ARRL give you a callsign with your initials in it.

Well folks, the Geritol set at the ARRL have done it again, only this time they were a lot sneakier about it. Incorporated into the wording of HR 1674, the "Federal Communications Commission Authorization Act of 1991," was the following:

The Commission for purposes of providing specialized, radio club, and militaryrecreation call signs, may utilize the voluntary and uncompensated services of an incorporated association of amateur radio operators with more than 100,000 dues paying members representing all States which has a tax-exempt status under Section 501(c)(3) of the Internal Revenue Code.

Gee, what organization does that sound like to you?

Luckily, Fred Maia W5YI got wind of this behind-the-scenes power grab and contacted the House Committee overseeing the legislation. The wording was changed to let any amateur radio organization authorized by the FCC act as a special call-sign provider.

There are two issues at work here. The first is the sneaky way the ARRL got the original wording into the bill without the amateur community ever knowing. I thought the League was "of, by, and for the radio amateur."

Of course, the ARRL often forgets that they DO NOT represent the interests of the majority of hams in this country. The majority of licensed amateurs in this country are not members of the League. This is unfortunate, because amateur radio desperately needs a national lobbying organization. What the League leadership has become is an ineffective, self-perpetuating group of old men who lost their ideals years ago. The ARRL's sole reason for being has become of, by and for the ARRL. Is it any wonder that the majority of hams in this country have chosen not to join this joke of an organization?

The biggest crime is that there is no alternative organization, and neither should there be. The ARRL is, for better or worse, THE national amateur radio organization. This blatant power grab only goes to further prove how ineffective those old men are. I only hope that by the time all the self-serving and lifeless old farts who pull the strings at the League die off, there is an Amateur Radio Service still around to protect.

(Note to League officials who take offense at the above statements: Like my mother always said when she would yell at all four of her sons for something only one or two of us were responsible for, "If you didn't do anything wrong, then I'm not talking to you." Of course, the question always remains, if you didn't do anything wrong, why do you feel that I AM talking about you?)

(Note to readers who want to write me nasty letters and accuse me of "bashing" the League: This is America, and in America we are allowed to speak out when we feel something is wrong with our government. The ARRL is setting themselves up as the "government" of U.S. amateur radio. If you would like to debate the issues

EVERY ISSUE of 73 on microfiche!

The entire run of 73 from October, 1960 through last year is available.

You can have access to the treasures of 73 without several hundred pounds of bulky back issues. Our 24x fiche have 98 pages each and will fit in a card file on your desk.

We offer a battery operated hand held viewer for \$75, and a desk model for \$220. Libraries have these readers.

The collection of over 600 microfiche, is available as an entire set, (no partial sets) for \$250 plus \$5 for shipping (USA). Annual updates available for \$10.

Your full satisfaction is guaranteed or your money back. Visa/MC accepted.

BUCKMASTER **PUBLISHING**

"Whitehall" Route 3, Box 56 Mineral, Virginia 23117

> 703-894-5777 800-282-5628

> > CIRCLE 168 ON READER SERVICE CAR

ATV CONVERTERS . HF LINEAR AMPLIFIERS

HF AMPLIFIERS per MOTOROLA BULLETINS



AUDIO SQUELCH CONTROL for ATV

2 METER VHF AMPLIFIERS 35 Watt Model 335A..... 75 Watt Model 875A. \$119.95 Kit Available in kit or wired/tested

VISA

worldwide.

in the MOTOROLA Bulletins. AN758 300W \$160.70 AN762 140W # 93.25 EB27A 300W \$139.20 AN779L 20W # 83.79 EB104 600W \$448.15

Complete Parts List for HF Amplifiers Described

AR305 300W \$383.52 AN779H 20W 8 93.19 AR313 300W \$403.00

NEW!! 1K WATT 2-50 MHz Amplifier

For detailed information and prices, call or write for our free catalog

POWER SPLITTERS and COMBINERS

1200 Watt PEP 4-Port 100 WATT 420-450 MHz PUSH-PULL LINEAR AMPLIFIER - SSB-FM-ATV

.\$ 79.95 Kit KEB67-PK (Kit) \$159.95 Broadband HF Transformers KEB67-PCB (PC Board) \$ 18.00 KEB67-1 (Manual) \$ 5.00

508 Millstone Drive * Xenia, Ohio 45385 * (513) 426-8600 FAX 513-429-3811

TK-1 (Wired/tested) \$149.95

HEAT SINK MATERIAL

Model 99 Heat Sink(6.5x12x1.6)\$ 22.00 CHS-6 Copper Spreader(6x6x1/4)\$ 18.00

We also stock Hard-to-Find parts

CHIP CAPS-Kernet/ATC
METALCLAD MICA CAPS-Unelco/Sernco RF POWER TRANSISTORS MINI-CIRCUIT MIXERS

SBL-1 (1-500Mz)..... SBL-1X (10-1000Mz).... ARCO TRIMMER CAPACITORS VK200-20/4B RF Choke 56-590-65-3B Ferrite Bead \$.20

Add \$ 3.50 for shipping and handling.

CIRCLE 99 ON READER SERVICE CARD



Nickel-Cadmium, Alkaline, Lithium, Sealed Lead Acid For Radios, Computers, Etc. And All Portable Equipment

YOU NEED BATTERIES? **WE'VE GOT BATTERIES!**

CALL US FOR FREE CATALOG



E.H.YOST & CO.


7344 TETIVA RD. SAUK CITY, WI 53583

(608) 643-3194 FAX 608-643-4439

CIRCLE 114 ON READER SERVICE CARD

SuperLink 2.0

Computer Control Software for the Kenwood 440 and 940



- Customized with your call letters or name.
- Both analog and digital
- Enhanced scanning using VFO or memories.
- Unlimited memories organized the way you want, with comment fields for each.
- No copy protection.
- Keyboard control is easier and more intuitive than rodents (mice) Special displays for HAMS and SWL'ers including band limits and more.
- Written by professional programmers and HAM's
- Includes sample memory file.
 All screens in pleasant colors. Requires IBM compatible and EGA or VGA

Only personal checks or money orders accepted Please include name, address and callsign (if applicable)

ONLY

Marine Electronics 1309 Crawford Dr. Friendswood, TX 77546

Same day shipping guaranteed.

Add \$2.50 Shipping and handling TX residents add 7% tax

AMATEUR TELEVISION

GET THE ATV BUG



Transceiver Only \$329 with 50 Watt D26 Amp \$539

Value + Quality from over 25years in ATV...W6ORG

With our all in one box TC70-1d, ATV Transceiver, you can easily transmit and receive live action color and sound video just like broadcast TV. Use any home TV camera or VCR by plugging the composite video and audio into the front VHS 10 pin or rear phono jacks. Add 70cm antenna, coax, 13.8 Vdc and TV set and you are on the air - it's that easy! TC70-1d has 1.5 Watt p.e.p. with one xtal on 439.25, 434.0 or 426.25 MHz & properly matches Mirage D15, D26, D100 amps for 15, 50, or 70 Watts. Hot GaAsfet downconverter varicap tunes whole 420-450 MHz band to your TV ch3. Shielded cabinet 7x7x2.5". Req. 13.8 VDC @ .5A Transmitters sold only to licensed amateurs, for legal purposes, verified in the latest Callbook or send copy of new license. Call or write now for our complete ATV catalog including downconverters, transmitters, linear amps, and antennas for the 400, 900 & 1200 MHz bands.

(818) 447-4565 m-f 8am-5:30pm pst.

P.C. ELECTRONICS 2522-WG Paxson Ln Arcadia CA 91007

Visa, MC, COD Tom (W6ORG) Maryann (WB6YSS)

OCEAN STATE ELECTRONICS

MAKE CIRCUIT BOARDS THE NEW, EASY WAY WITH TEC-200 FILM

JUST 3 EASY STEPS Copy circuit pattern on TEC-200 film

using any plain paper copier

 Iron film on to copper clad board

· Peel off film and etch Convenient 8 1/2 x 11 size With Complete Instructions

\$1.55 1 SHEET \$6.25 5 SHEETS \$10.75 10 SHEETS

CODE PRACTICE OSCILLATOR KIT

As appeared in premier issue of Radio Fun. All components, additional hardware, an etched and drilled PC board, and

\$9.95 Copy of article included with kit. THE PUBLISHERS OF RADIO FUNIN NO WAY

ENDORSE THIS PROJECT KIT.



AFFORDABLE DIGITAL MULTIMETER

19 RANGES 3 1/2 DIGIT LCD DISPLAY DCV - 1000 ACV - 750 DCA-10A

0

0

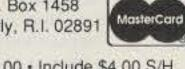
RES-2 MEG DIODE CHECK \$24.95

TO ORDER

Call 1-800-866-6626 OR WRITE

VISA'

OCEAN STATE ELECTRONICS P.O. Box 1458 Westerly, R.I. 02891



Minimum order \$10.00 • Include \$4.00 S/H R. I. Residents add 7% Sales Tax ORDERS RECEIVED BY 1:00 PM EST-SHIP SAME DAY!

DELUX CODE KEY



Adjustable, heavy duty brass base with ball bearing pivots. Designed for hard usage 3/16" plated contacts. The perfect code key for the beginner or experienced operator.

\$10.75


COAXIAL CABLE

Low Loss, High Quality 50 OHM Cable

\$.59/FT \$.30/FT **RG8X (MINI RG8U)** \$.16/FT RG58 Must order in multiples of 25 feet,

ANTENNA CENTER CONNECTOR

25 foot minimum purchase required



+ Small, rugged, light-weight, weatherproof

 Replaces center insulator Handles full legal power and more

With SO 239 connector

\$10.25

ANTENNA INSULATOR Light-weight, durable molded tenite

plastic. Dielectric strength is comparable to its ceramic predecessor without susceptibility to cracking or breakage under impact or severe temperature change Weatherproof



\$2.00/pair

ANTENNA WIRE

The ideal wire for making antennas. Strength is achieved with copper coated steel wire, stranded for greater flexibility and ease and handling. The copper assures excellent conductivity and good soldering properties. The wire is #14 copperweld made up of 7 strands of #22 wire.



\$.15/foot Must order in multiples of 25 feet. 50 foot minimum purchase required

CALL 401-596-3080 OR WRITE FOR OUR FREE 96 PAGE CATALOG.

CIRCLE 227 ON READER SERVICE CARD

involving ineptitude and lack of leadership at the ARRL, I would be glad to hear from you. If you are one of those people who thinks we should shut up and be grateful for the benevolent wisdom of those who are mismanaging our affairs, then please, keep your letters to yourself.)

The second issue that this whole affair brings up is...do we really want anyone other than the FCC handing out callsigns? I don't. If we want to change the current system and allow for the issuing of expired and special callsigns, the people who are being paid to do it are the FCC. Instead of writing a rule that gives the responsibility to someone else, why doesn't the FCC write a rule that allows them to charge a fee for the extra work involved in administrating such a program (though, why checking the database to see whether or not W1DC is currently assigned should cost anything is beyond me)? Most states offer custom license plates, and they charge a premium for the privilege. So why doesn't the FCC charge 50 bucks for licensing and renewing special callsigns? This would more than pay for the few seconds of effort involved in issuing the callsign, and the rest could be put into the FCC enforcement budget. Of course, then they wouldn't have any excuses for not doing that part of their job.

Broadcasting

Let's start this section with a few basic assumptions. Assumption number one is that the ARRL is a broadcaster, and they make these broadcasts with the express permission and blessing of the FCC. They can even pay someone to operate the sta-

tion during broadcasts. This is all fine, and well, and perfectly legal.

Let us also assume that other people who broadcast on the amateur bands, such as K1MAN's endless propaganda, and the "Newsline" show I've heard a few times, and any other group out there who puts a ham radio news show on the amateur bands are operating under the same provision of the FCC rules, and as long as they operate within the regulations, everything is hunkey-dorey and nobody gets a "Notice of Forfeiture" from our pals at the FCC.

Let us also assume, because hams all over the country have adamantly voiced this opinion to me (though I certainly would never say such a thing), that Glenn Baxter K1MAN is one of the biggest horse's behinds in amateur radio. I hate to give little people like Baxter more publicity by noticing them, but this current crop of comedy from what locals have called "Maine's #1 embarrassment" is just too funny to let by without comment.

Baxter is currently fighting a \$1500 fine. He was accused of starting one of his broadcasts on top of a QSO in progress, as well as some other stuff having to do with using the amateur bands to conduct business (gee, I wonder if he and Mr. Haller are buddies) and broadcasting to non-amateurs. Baxter's defense is that the ARRL does it, so it's OK for him to do it (Baxter goes on for page after page, but this is his premise in a nutshell). As long as he publishes his broadcast schedule and announces on the frequency that his broadcast is about to start, he thinks he's following FCC regulations to the letter.

Wrong! As my mother used to say (I hate to keep bringing my mother into this, but as often happens in life, when you're faced with a jackass, mom's brand of common sense is just the ticket), "Two wrongs don't make a right." Just because the League breaks the law by not checking to see if a frequency is in use, it doesn't mean that Glenn "all mike and no speaker" Baxter can do it, too. Glenn...rent a brain, buddy. You're wrong, and so is the League.

I have read and reread the FCC rule book, carefully going over the regulations that permit very specific types of broadcasting. Nowhere in those regulations does it give those who broadcast the right to break any other FCC regulations, including the rules regarding control operators, good amateur practice, and not causing willful interference. Those rules are still in effect, and the League, Baxter, and anyone else who wants to broadcast amateur bulletins should keep that in mind.

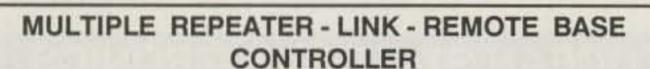
Baxter also claims that ARRL 5 wpm code practice is obviously aimed at non-amateurs, so it must be OK for him to direct broadcasts to SWLs and other non-amateurs. Well Glenn, that razor's-edge mind of yours has neglected one small paragraph in Part 97. Specifically, 97.111(b)(5) which states:

In addition to one-way transmissions specifically authorized elsewhere in this Part, an amateur station may transmit the following types of one-way communications: (5) Transmissions necessary to assisting persons learning, or improving proficiency in, the international Morse code.

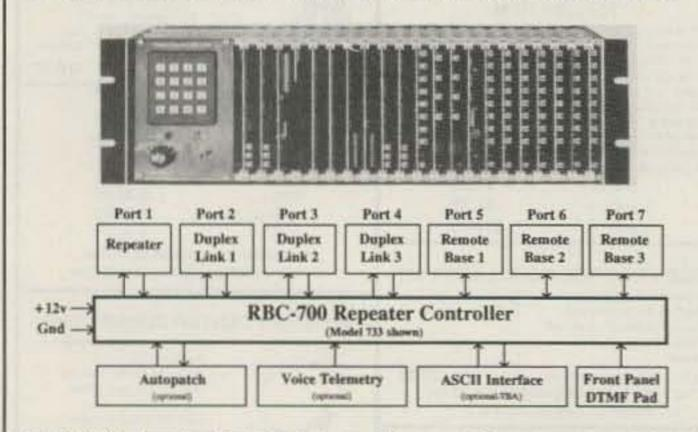
Did you read that? It specifically says "learning." The ARRL is well within the law in broadcasting 5 wpm code practice, and I support the League 100% in this endeavor. It's one of the few programs that the League has enacted that is of a direct benefit to amateur radio. So, why is Baxter bashing the League? Do you think perhaps he had a slight problem with "Reading Comprehension 101" in school?

Glenn, pick up your ego and pay the damned fine. If you're not going to play by the rules, don't play at all. If you don't like the rules there are simple ways to suggest changes, but this ego-gratifying nonsense is getting you (and amateur radio in general) nowhere. It is only making us more enemies at the FCC.

The Baxter broadcasts that I have monitored have spent more time talking about Baxter himself than any other subject. Maybe I should heed the advice of those who tell me to just ignore this ... er ... guy. I've been told that his incessant babble only digs his own grave, because the more he talks, the bigger an idiot he appears to be (I don't waste my time listening to enough of his broadcasts to know, but this is what I've been told time and again from hams all across the country). The biggest favor Baxter could do amateur radio, and himself, is to shut up and go away. It appears that all he's doing is serving his own ends, not those of amateur radio, and judging from the hundeds of hams I've spoken with over the past few months, the vast majority of amateur radio operators are getting tired of listening to him.



<u>Finally</u> a controller that has solved control and audio interconnect problems between multiple radios. Your radio system can grow to multiple sites and stretch for hundreds of miles - and yet any radio can be fully controlled from any designated input.



The RBC-700 Repeater Controller is designed to support Repeater systems that require multiple radios connected together at a site. The RBC-700 utilizes a true 7 x 7 audio matrix switch which allows several conversations between ports at the same time. In the illustration above the 733 model is supporting a Repeater, 3 Duplexed Links to different sites, and 3 Remote Bases. Using simple commands, a user could tie the Repeater and a Remote Base to one Link, while the other Links are communicating through your site, holding separate conversations. Or, connect all of the ports together - like a big party line!!


Several models are available and are software configurable to support up to 3 Repeaters, 5 Duplexed Links, and 4 Remote Bases. A group or club can start with the basics and expand their controller anytime by simply adding boards and software. Free software upgrades for one year after delivery. Finally, a <u>real</u> controller for the Linked system operator!

Multiple Independent Repeater control
Up to 5 Duplexed Links
Up to 4 different Remotes
Recorded Natural Speech Telemetry
Programmable Macros
Connect / Disconnect multiple Ports
Internal Receiver Squelch processing

Easy servicing
Intergrated Autopatch
Expand at any time
Programmable Scheduler
+10v to +14v Supply
Standard 5.25* Rack Mount
Card-Cage design

Palomar Telecom, Inc.

300 Enterprise St. Suite E · Escondido, Ca. 92025 · (619) 746-7998 · Fax (619) 746-1610





Talk With The Knowledgeable People At

QUEMENT

We Carry A Full Line Of Popular And "Hard To Find" ICOM Products!



IC-229A . . .\$396 Compact 2M Mobile

. 1	C 901A	Mobile Transceiver \$929
. L	JX-39A	220 Mhz band unit\$309
. [JX-49A	440 Mhz band unit\$328
. (JX-29H	Hi Power 2m band unit\$328
. 10	C970H	All mode 2m 70cm base\$2699
. [JX-R96	Receiver unit\$389
. 10	C-3220A	Compact 2m/70cm mobile unit \$579

Since 1933, we have been providing expertise and quality products to generations of hams.

If you're in the Bay Area, stop by:

Talk with the Cosmonauts!

1000 SOUTH BASCOM AVE., SAN JOSE CA 95128 Call Us At (408) 998-5900

CIRCLE 132 ON READER SERVICE CARD

Coaxial R.F. Antenna Switches & Low Pass T.V.I. Filters

Heavy duty coaxial switch for true 1 Kw POWER - 2 Kw P.E.P.

Ceramic with Coin Silver Switch Contacts

#CS-3G - Single Pole 3 Position.

Desk or wall mount. All unused positions grounded.

UHF Connections / \$40.50

#CS-3G-BNC - BNC Connections / \$43.95

#CS-6G - Single Pole 5 Position.
All unused positions grounded.
UHF Connections / \$46.50

#CS-6G-BNC - BNC Connections / \$59.50

T.V.I. Problems? - Barker & Williamson Has The Solution!





FL10/1500 FL6/1500 FL10/100 FL6/100 Frequency of Maximum Minimum Frequency Atten-Cut Off Power (Watts) Frequency Model uation Range Price Attenuation FL10/1500 34 MHz 70 db 1.8-30 MHz \$41.50 1000 52 MHz 60 db 1.8-30 MHz \$32.75 FL10/100 57 MHz 44 MHz 100 70 db 63 MHz FL6/1500 55 MHz \$55.00 1000 6 meter 50 db FL6/100 55 MHz 63 MHz \$36.50 6 meter

All above to match 50 ohm transmitters and antennas

SHIPPING & HANDLING FOR ANY ITEM ADD \$4.00



ALL OUR PRODUCTS MADE IN USA

Quality communication products since 1932

At your Distributors. Write or Call. 10 Canal Street, Bristol, PA 19007

(215) 788-5581



CIRCLE 53 ON READER SERVICE CARD

Radio Fun

"The beginner's guide to the exciting world of amateur radio."

Attention	QSL Post Office The Youngest Extra in the U.S.?	
	inform	Radio Fun is packed full of ation to help you get more fur
		adio. Basic "how-to" articles
DX	will get you up and runn ing, and the dozens of other acti	ing on packet, ATV, RTTY, vities that make amateur radio

DXing, and the dozens of other activities that make amateur radio such a great hobby. You'll get equipment reviews geared toward the newcomer. We'll help you upgrade to a higher class license with monthly columns designed to teach you what you need to know in a fun and exciting way. You'll find it all, and more, in the pages of *Radio Fun*.

Don't wait another minute. Subscribe today and you still get the charter subscription rate of only \$9.97 for one year. That's 12 issues of the only ham radio magazine that is geared especially for the newcomer, or any ham who wants to get more fun and excitement out of amateur radio—

Radio Fun!

12 issues for only \$9.97

Charter Subscription Rate

1-800-722-7790

NAME	CALL	
ADDRESS		
CITY	STATE	ZIP
MC Visa _	Amex _ Check _	\$10 cash MO
CARD#		EXPIRES
Class License	_ Year licensed	73 Subscriber

BARTER 'N' BUY

Turn your old ham and computer gear into cash now. Sure, you can wait for a hamfest to try and dump it, but you know you'll get a far more realistic price if you have it out where 100,000 active ham potential buyers can see it than the few hundred local hams who come by a flea market table.

The 73 Flea Market, Barter 'n' Buy, costs you peanuts (almost)—comes to 35¢ a word for individual (noncommercial) ads and \$1.00 a word for commercial ads. Don't plan on telling a long story. Use abbreviations, cram it in. But be honest. There are plenty of hams who love to fix things, so if it doesn't work, say so.

Make your list, count the words, including your call, address and phone number. Include a check or your credit card number and expiration. If you're placing a commercial ad, include an additional phone number, separate from your ad.

Send your ads and payment to the Barter 'n' Buy, Sue Colbert, Forest Road, Hancock NH 03449 and get set for the phone calls.

Deadline for the March classifieds is Jan. 1, 1992.

HAM RADIO REPAIR CENTER, quality workmanship. Solid state or tube, all makes and models. Also repair HF amplifiers. A-Z Electronic Repair, 3638 East, Indian School Rd., Phoenix AZ 85018. (602) 956–3024. BNB220

WANTED: Yaesu FT-23R-HT and pre-1980 microcomputers for museum. KK4WW. (703) 231– 6478/763–3311. BNB234

NEW!! NEW!! NEW!! SPEAK TO THE WORLD Amateur radio language guide. *Written especially for the ham radio operator *Hundreds of phrases *Volume 1—incl. Spanish, German, French, Polish, and Japanese. *Volume 2—incl. Swedish, Italian, Portugese, Croatian, and Norwegian *Send \$10.00 per volume in U.S. (all others add \$2.50 S&H). ROSE, P.O. Box 796, Mundelein IL 60060-0796.

CHASSIS, CABINET KITS SASE, K3IWK, 5120 Harmony Grove Rd., Dover PA 17315. BNB259

home-brew projects lists for S.A.S.E. Kenneth Hand, P.O. Box 708, East Hampton NY 11937. BNB264

OSL CARDS- Look good with top quality printing. Choose standard designs or fully customized cards. Request free brochure, samples (stamps appreciated) from Chester QSLs, 310 Commercial, Dept. A, Emporia KS 66801. FAX (316) 342–4705.

BNB434

WEST, ARRL code tapes, Morse tutor for C-64, \$25.00. Call Bill N1JQF. (603) 434-6497.BNB555

REVOLUTIONARY HYBRID AERIAL WIRE: 168strand copper "FLEX-WEAVE" Tm, #14, strong, Ultra Flexible, ties in knots, nonstretch, won't rust/ kink like copper weld, \$34 first 275' (minimum), \$.12/ft. thereafter, includes shipping! Catalog \$1.00. DAVIS RF Co., P.O. Box 230-S, Carlisle MA 01741. (508) 369–1738 (orders) or (800) 484– 4002, ext. 1356.

QUAD FIVE BAND \$289.00 Lightning bolt antennas. RD 2 Rt. 19, Volant PA 16156. (412) 530-7396. BNB558

IN DALLAS SINCE 1960 We feature Kenwood, ICOM, Yaesu, AEA, Butternut, Rohn, amateur publications, and a full line of accessories. Factory authorized Kenwood Service Center. Electronic Center, Inc., 2809 Ross Ave., Dallas TX 75201. (214) 969–1936. (800) 880–9400. BNB559

COAX, GROUND RADIAL WIRE, lowest cost, top quality, MilSpec RG-213, \$.38/ft.; RG-8X, \$.19; RG-58, \$.18; Mini Hardline low loss 10m to Belden equiv. RG-9913, \$.39; any lengths. Radial wire #16, \$38/1000 ft. includes shipping! Immediate shipment. Catalog, \$1.00. DAVIS RF Co., P.O. Box 230-S, Carlisle MA 01741. (508) 369–1738 (orders) or (800) 484–4002, ext. 1356. BNB562

ANTENNA PROGRAMS design dipole, invertedvee, quad; also labels, temp. conversion, guy wire lengths makes it easy to calculate wire lengths; 5.25 360K floppy for IBM compatible. \$15.00 plus \$3.00 S&H, Emil W8BVR, 6298 Old Allegan Rd., Saugatuck MI 49453. (616) 857–2507. BNB691

FINALLY! AT LAST! An adult mystery novel featuring a ham Navajo code talker. Hardback, \$14.97. TJE Publications, Box 50141, Reno NV 89513. BNB700

ROSS' \$\$\$\$ NEW December (ONLY) MAIL OR-DER PRICE SPECIALS: KENWOOD TS-450S \$1,139.90, TM-631A \$627.90, TR-8400 \$339.99; BIRD 4304 \$289.90, 500A \$49.90; ICOM 24AT \$384.90, 471H \$879.90; YAESU FT-73RTT, \$265.90, FT-470 \$390.00; ALINCO DJ-F1T \$274.90, EP-2010 \$89.99; MFJ 207 \$98.90, 815B \$42.50. (OUR RETAIL SHOW ROOM WILL BE CLOSED FOR THE NEXT SEVERAL MONTHS. IF YOU WANT TO PICK UP SOMETHING, LET US KNOW 1 DAY IN ADVANCE.) CALL OR SEND 2 STAMPS FOR USED LIST AND MORE SPECIALS. LOOKING FOR SOMETHING NOT LISTED OR HARD TO FIND, CALL OR WRITE. Over 9039 ham-related items in stock for immediate shipment. Mention ad. Prices cash, F.O.B. Preston. HOURS TUESDAY-FRIDAY 9:00 TO 6:00, 9:00-2:00 P.M. MONDAYS. CLOSED SATURDAY & SUNDAY. ROSS DISTRIBUTING COMPANY, 78 SOUTH STATE, PRESTON ID 83263. (208) 852-0830.

emergency supplies: Disaster preparedness packs for your shack, auto, office, etc. Free catalog. Slates Products, P.O. Box 4375T, Walnut Creek CA 94596. BNB708

ROSS'\$\$\$\$ USED December SPECIALS: KEN-WOOD TS-930S/WAT/YG455C-1 \$1,349.90, TS-830S \$639.90, TM-731A \$559.90, IF-10B \$47.90; YAESU FT-ONE \$1,299.90, 757GX \$699.90, AD-VANCED RADIO DEVICES 230A \$3,799.90; DRAKE SL-500 \$49.90, TR-7/NB/SL-2300,6000, 1800,500 \$599.90; ICOM 701PS \$109.90, R71A/ EX-257, FL32A,30,70 \$639.90, PS-15/CF-1 \$144.90. LOOKING FOR SOMETHING NOT LISTED?? CALL OR SEND 2 STAMPS. WE HAVE OVER 140 USED ITEMS in stock. MEN-TION AD. PRICES CASH, FOB PRESTON. HOURS TUESDAY-FRIDAY, 9:00 TO 6:00, 9:00 TO 2:00 P.M. MONDAYS, CLOSED SATURDAY & SUNDAY, ROSS DISTRIBUTING COMPANY, 78 SOUTH STATE, PRESTON ID 83263. (208) BNB709 852-0830.

TRANSISTORS RF FOR SALE: MRF454, MRF455, Series Toshiba 2SC2290, 2SC2873, and more. Looking for repair shops, dealers, and manufacturers. Call (201) 839–3360. BNB710

SEIZED GOODS, radios, stereos, computers, and more by FBI, IRS, DEA. Available in your area now. Call (805) 682–7555, Ext. C-6223. BNB711

RECEIVER, CONVERTER 2-way radio equipment. Test equipment, antennas. Have lots & will ship! Phone for list—Rene VE6WCA. Ph/FAX (403) 438-3427. BNB712

BEAM HEADINGS: Computed for your QTH using extremely accurate Great Circle method. \$7.00, Frank Santillo, P.O. Box 769, Newburgh NY 12550. BNB713

PREMIUM QSL CARDS Unique colorful designs, starting at \$75 for 250. Send \$1.00 for catalog and samples. BVE Professional Printing, 2023 Chicago Avenue, Suite B13-4, Riverside CA 92507. Tel (714) 781–0252. BNB714

GIANT SOLAR PANELS \$44.00 EA! Excellent Prices/Solar Equipment/Accessories. Free Information/S.A.S.E., Catalog \$3.00. To: Pak Rat Electronics, P.O. Box 690073, Houston TX 77269. (713) 893–0313. BNB715

SIMPLEX REPEATERS \$149.00! We manufacture them ourselves. Pak Rat Electronics. (713) 893–0313. BNB716

ELECTRON TUBES: All types and sizes. Transmitting, receiving, microwave. . . Large inventory = same day shipping. Daily Electronics, P.O. Box 5029, Compton CA 90224. (800) 346–6667 or (213) 774–1255. BNB719

WE HAVE IT! AEA, Astron, Butternut, Callbook, Comet, Diamond, Hustler, Kantronics, laser computers, MFJ, Radio Shack, Smiley, antennas, Ten-Tec, Valor antennas, and more. Small town service with discount prices. Dandys, 120 N. Washington, Wellington KS 67152. (316) 326–6314.

WE PRO-PRINT YOUR CALLSIGN on a button. Send \$2.00 and SASE to: KC College Art, Inc., 14 Hillel Place, Brooklyn NY 11210. Marty/KB2LGC.

BNB723

GIFT IDEA! Morse Code Music—see our ad in the ad index (under Kawa Productions). BNB724

MINIATURE POLICE RADAR TRANSMITTER one mile range, \$41 assembled, \$31.00 kit, (219) 489–1711. P.O. Box 80096, Fort Wayne IN 46898. BNB725

BUILD YOUR OWN WIRE ANTENNAS, parts, GROUND RADIAL WIRE, feedlines, various wire, insulators, vertical phasing, coax, Dacron rope, baluns, etc., LOWEST PRICES. Catalog, \$1.00, DAVIS RF Co., P.O. Box 230-S, Carlisle MA 01741. (800) 484–4002, ext. 1356. BNB726

HAM RADIO REPAIR Experienced, reliable service. Robert Hall Electronics, 1660 McKee Rd., Suite A, San Jose CA 95116. (408) 729–8200.

BNB751

WANTED: DAIWA CNW-319II antenna tuner, or any tuner that will tune both 6 and 10 meters. N5TSF (501) 329-3233. BNB755

WANTED: YAESU 726R Prefer 2m-6m-450 FM, but will discuss other. Must be excellent shape and clean—guaranteed or money back. Write (**ONLY**) to W9CGI Dave. All reasonable \$\$ will get reply.

BNB756

WWII SHIP'S RADIO equipment now antique. Believed to be in unused condition. Send SASE for copy of name plate information. Craig Woods, 548 Simoron, Ogden UT 84404. BNB757

Yaesu, Collins, Drake, Atlas, etc. No bandswitching required. Business, 52¢ SASE. Be specific. GRAND SYSTEMS, Dept A, P.O. Box 3377, Blaine WA 98230.

BNB758

ATHEIST AMATEUR RADIO NET forming. SASE for details. Beckett W9OE, 2003 Logan Apt. 2, Hamilton OH 45015. BNB759

X-BAND RADAR EQUIP. WANTED: Working or not, civilian, military WWII, 1970 especially need delay lines for AN/UPM11A. APS10,15 UPN4 AN/ PPS4,4A, complete or parts, manuals older Varian X-band catalogues. SHF, Box 10215, Pittsburgh PA 15224.

BNB760

GAINESVILLE FL QTH 3 BR, 2 BA, Garage, House on Acre. Tribander, tower, 160 inverted V, TVRO Dish, \$60,000. W4OMG. (904) 495–2169.

BNB761

WANTED: Ham equipment and other property. The Radio Club of Junior High School 22 NYC, Inc., is a nonprofit organization, granted 501(C)(3) status by the IRS, incorporated with the goal of using the theme of ham radio to further and enhance the education of young people nationwide. Your property donation or financial support would be greatly appreciated and acknowledged with a receipt for your tax deductible contribution. Please look over whatever unwanted equipment you may have, and call us. We will pick up or arrange shipping. You will receive the tax deduction, but most important, the privilege of knowing that your gift really made a difference in the education and upbringing of a child. You are invited to check into the WB2JKJ CLASSROOM NET, 1100 UTC on 7.238 MHz. The "22 Crew" would like to wish all our friends and supporters a wonderful holiday and super New Year. Write us at: The RC of JHS 22 NYC, INC., P.O. Box 1052, New York NY 10002. Round the clock HOTLINES: Voice (516) 674-4072, FAX (516) 674-9600.

3NB762

HELP! N5AAN will be released from prison in April. I need a job, a place to stay, and relocation assistance. I have 3 FCC licenses and 8 years intense oilfield experience. I am factory trained on Mastr-II and Ferinon microwave/mux. For resume, write: Jim Cranford, 107159 S1-1, 27268 Hwy. 21, Angie LA 70426.

SOLAR POWERED? STATION RUNNING FROM BATTERIES? If so, I'm collecting data for a Solar Powered Handbook. Show your system off in the first edition. Mike Bryce WB8VGE, 2225 Mayflower NW, Massillon OH 44647.

BNB774

"HAMLOG" COMPUTER PROGRAM Full features. 18 modules. Auto-logs, 7-band WAS/ DXCC. Apple, IBM, CP/M, KAYPRO, TANDY, CR8 \$24.95. 73-KA1AWH, PB 2015, Peabody MA 01960. BNB775

LAMBDA AMATEUR RADIO CLUB International amateur radio club for gay and lesbian hams. On-air skeds, monthly newsletter, and annual gathering at Dayton. (215) 978–LARC. P.O. Box 24810, Philadelphia PA 19130.

BNB812

INEXPENSIVE HAM RADIO EQUIPMENT. Send postage stamp for list. Jim Brady-WA4DSO,

3037 Audrey Dr., Gastonia NC 28054. BNB890

AMATEUR RADIO REPAIR!! All makes & models, any age. \$20.00 per hour—maximum labor per unit, \$80.00. TELO (Dan), 1302 S. Uplands Dr., Camano Island WA 98292. (206) 387-3558

BNB900

BATTERY PACK REBUILDING: SEND YOUR PACK / 48HR SERVICE, ICOM: BP2/BP3/BP22 \$19.95, BP5/BP8/BP23 \$24.95, BP24/BP70 \$26.95, BP7 \$32.95, KENWOOD PB21 \$15.95, PB21H/PB6 \$22.95, PB25/26 \$24.95, PB2/KNB3 \$29.95. YAESU: FNB10/17 \$23.95, FNB3/4/4A \$36.95. UNIDEN APX650 \$32.95, APX1200 \$42.95; HEATH-110 \$26.95. "NEW PACKS": ICOM BP8(800 mAh) \$39.95, (1000) \$49.95, (1200) \$54.95, BP83 \$29.95, BP84 \$42.95. YAE-SU: FNB(500) \$19.95, (600) \$23.95, FNB10S (1000) \$42.95, FNB12S(600) \$46.95, FNB17(600) \$31.95, FNB4SL(750) \$44.95. SANTEC: 142/ 1200 \$22.95. "U-DO-IT INSERTS" ICOM: BP3/ BP22 \$14.95, BP5 \$20.95, BP8 \$19.95, KEN-WOOD: PB21H/24 \$14.95, PB25/26 \$19.95. TEMPO/S \$20.95. YAESU: FNB10 \$14.95, FNB4/ 4A \$29.95. AZDEN/300 \$14.95. FREE CATA-LOG. \$3.50 Shipping/order, PA+6%, VISA-M/C +\$2.50, CUNARD, R.D.6 BOX 104, Bedford PA **BNB913** 15522. (814) 623-7000.

WANTED: BUY & SELL All types of Electron Tubes. Call toll free 1 (800) 421–9397 or 1 (612) 429–9397. C & N Electronics, Harold Bramstedt, 6104 Egg Lake Road, Hugo MN 55038. BNB915

commodore 64 HAM PROGRAMS—8 disk sides over 200 Ham programs \$16.95. 25c stamp gets unusual software catalog of Utilities, Games, Adult and British Disks. Home-Spun Software, Box 1064-BB, Estero FL 33928. BNB917

JOIN FAIRS—THE FOUNDATION FOR AMA-TEUR INTERNATIONAL RADIO SERVICE. FAIRS is hams dedicated to building international friendship by providing technical assistance, training, exchange visits, and equipment donations on a global basis. Free information: P.O. Box 341, Floyd VA 24091. (703) 763–3311/382– 9099. BNB956

PRINTED CIRCUIT BOARDS for projects in 73, Ham Radio, QST, ARRL Handbook. List SASE. FAR Circuits, 18N640 Field Ct., Dundee IL 60118. BNB966

AZDEN SERVICE by former factory technician. NiCds \$36.95 plus shipping. Southern Technologies Amateur Radio, Inc., 10715 SW 190 St. #9, Miami FL 33157. (305) 238–3327. BNB979

COMMODORE 64 REPAIR Fast turn around. Southern Technologies Amateur Radio, 10715 SW 190th Street #9, Miami FL 33157. (305) 238– 3327. BNB982

JUST IMAGINE YOUR OWN BLUE RIDGE MOUNTAIN TOP 25-acre QTH in the cool, green mountains. Only \$975 per acre, wonderful view, wild game, privacy, road frontage, small stream, ideal for hamming, retirement, or summer home. Financing available, KK4WW, Floyd Virginia. (703) 763–3311.

BNB989

HOBBY/BROADCASTING/HAM/CD/SURVEIL-LANCE transmitters, amplifiers, cable TV, science, bugs, other great projects! Catalog, \$1.00. PANAXIS, Box 130-S9, Paradise CA 95967. BNB991

AMIGA, MACINTOSH, ATARI XL/XE/ST Amateur radio and electronics PD software, \$4.00 per disk. Send 2-stamp SASE for catalog. Specify which computer! WA4EFH, Box 1646, Orange Park FL 32067-1646.

BNB992

FLAMEPROOF SIGNALLING KEYS USN, old stock, 1955, original sealed cartons; \$57.00 each, Continental USA. SASE, Bunnell double speed key parts, etc. Joseph Jacobs, 60 Seaview Terrace, Northport NY 11768. BNB993

THE UNIDEN COOKBOOK covers HR-2510/HR-2600/HR-2830/Lincoln/Realistic HTX-100, \$20; "Uniden Updates" supplements T.U.C., \$12. Money orders to: Bud, KC4HGH, POB 907, Satsuma AL 36572.

BNB994

COMPONENTS QRO-QRP LSASE KA7QJY, Box 7970, Jackson WY 83001. BNB995

ROTOR PARTS ROTOR service, ROTOR accessories: Brak-D-Lays, Quik-Connects, Pre-Set mods. NEW models for sale. Free catalog. C.A.T.S., 7368 SR 105, Pemberville OH 43450.

BNB99

SURPLUS Huge quantities. Lowest prices in America. Catalogs, \$3. Surplus Traders, Box 276, Alburg VT 05440. BNB997

FOR SALE: SCHEMATIC DIAGRAMS for home projects. Write for free list. John Kolozsvari, 3055 Tomken Rd., Unit #304, Mississauga ONT L4Y 3X9 Canada. BNB999

PROPAGATION

Jim Gray W1XU

Jim Gray W1XU P.O. Box 1079 Payson AZ 85541

A Few Good to Fair Days

December is another of the "doldrum" months on the HF bands, but there are some real advantages as well: The bands are generally quiet, with atmospheric noise from thunderstorms at a minimum. This means that 160 and 80 meters, along with 40 and some higher bands, ought to be good

for both local and DX work. The higher frequency bands from 20 through 10 meters will either close before dark, or not be open much during the day under the worst conditions.

December is the month halfway between the equinoxes, and like June, it doesn't offer much HF opportunity on the 10, 12, and 17 meter bands. However, there will be some good days during the month as well as poor ones.

Expect the poorest conditions around the first day or two of the month, and again during the week of the 11th through the 18th. The remaining days can be good to fair, as shown on the calendar and time-bandcountry chart. On VHF there may be some cold-front propagation along boundaries of air masses having different densities and temperatures. Sometimes a weather map can be helpful in deciding where to point the 2 meter beam. Don't expect any 6 meter openings this month.

As I write (in August), the solar flux is UP again (surprise, surprise) between 250 and 300, and the A and K indexes are low. Hey, Sol, this is supposed to be the DOWN side of your cycle! What gives? To paraphrase an old saying: "A flare every day keeps the hams away." It has been true all year. So, keep your ears open

for WWV at 18 minutes past each hour for an update of conditions, and a forecast for the following 24 hours . . . plus a synopsis of the past 24 hours. Great service, that!

A partial eclipse of the moon will take place on December 21, and can be seen in Iceland and Greenland, the arctic regions, the N.W. of S. America, N. America, the Pacific Ocean, Australia except for the extreme west, Asia except for the S.W., and extreme northern Europe. 73

EASTERN UNITED STATES TO:

GMT:	00	02	04	06	08	10	12	14	16	18	20	22
ALASKA	1-	-	-	_	-	20	20	-	-	_	-	15/17
ARGENTINA	15/17	15/17	20	20	-	_	-	_	_	10/12	10/12	10/12
AUSTRALIA		15/17		20	20	_	20/40	20	-	-	-	_
CANAL ZONE	20	20	20	20	20	20	20	15/17	19 Int	15/17	10/12	15/17
ENGLAND	20	20	20/40	-	-	_	-	15/11	15/17	_	16/17	20
HAWAII	15/17	15/12	20	20	20	20	20	_	-	-	-	10/12
INDIA	20"	20"	-	20"	20"	-	-	_	-	_	==	15/17
JAPAN	_			-	-	20	20	_	-	+	-	15/17
MEXICO	20	20	20	20	20	20	20	15/17	15/17	15/17	10/12	15/17
PHILIPPINES	22	-	20	-	_	20"	20"	物提	時間	-	-	-
PUERTO RICO	20	20	20	20	20	20	20	15/17	15/17	15/17	10/12	15 Jaz
SOUTH AFRICA	-	40"	20	20	20		-	15/17	15/15	20	-	-
U.S.S.R.	20	20/40	20/40	-	-	_	-		-	15/17	15/17	20
WEST COAST	15/17	15/17	40/80	40/50	40	40	40	-	20	15/17	15/17	15 hr

CENTRAL UNITED STATES TO:

ALASKA	15/17	-	-	_	-	20	20	20	21	-	_	15/17
ARGENTINA	15/17	15/17	20	-	-	20"	-	-	-	-	16/12	10/12
AUSTRALIA	15/10	16/17	-	20	20		20	-	-	-	15/17	55/17
CANAL ZONE	15/17	20	20	20	-	20	20	15/17	15/17	學問	16/12	10/12
ENGLAND	20	20	-		-	20"	-	-	-		明	19/17
HAWAII	-	-	20	20	20 _[40]	-	20	_	15/17	15/17	15/17	10/12
INDIA	15/17	20"	-		-	20"	20"	-	-	-	-	15/12
JAPAN	15/17	-	-	-	-	20	20	20	-	-	-	15/17
MEXICO	15/17	20	20	20	-	20	20	15/17	15/17	10/12	10/12	10/12
PHILIPPINES	18/15/	-	20"		-		20"	20"	-	whet	-	_
PUERTO RICO	15/17	20	20	20	-	20	20	20	15/17	10/11	10/12	10/12
SOUTH AFRICA	-	-	20/10	20	-	_	-	9/7	15/17	20"	-	-
U.S.S.R.	20	20	20	20	_	20"	-	-	15/17	15/17	15/17	20

WESTERN UNITED STATES TO:

ALASKA	15/17	20	20	20	20	20	-	20	15/17	15/17	15/17	15/17
ARGENTINA	10/12	15/17	15/17	20	20	1	_	-	_	-	10/12	14/12
AUSTRALIA	10/12	13/17	15/17	20	20	25/40	20/40	20	-	-	E	10/12
CANAL ZONE	15/17	15/17		20	20	-	-	-		10,111	15/12	15/17
ENGLAND	20	20	20	20	-	20"	-	15/17	15/17	-		20
HAWAII	10/12	15/17	20	20	40	40	20	20	-	15/17	10/11/	10/12
INDIA	-	15/17	15/17	-	-	-	20"	20"	15/17	15/17	_	-
JAPAN	13/10	20	20	20	20	20	-	20	15/17	15/17	15/17	15/17
MEXICO			20	20	20	-	-	-	-	15/12	15/17	15/17
PHILIPPINES		15y11		_	-	20	20	20	15/17	_	_	-
PUERTO RICO		15/12		20	20	_		-	-	16/12	15/11	Shi
SOUTH AFRICA	-	-	_	20"	-		_	20"	15/17	15/17	_	-
U.S.S.R.	20	20"	20"	20"	-	_	_	-	_	-		20
EAST COAST	_	-	_			40	40	-	20	15/17	15/17	15/17

highest possible bands shown. Also try next lower band at times shown.

SUN	MON	DECE	MBER	1991	L FRI	SAT
1 P-F	2 F	3 F	4 F	5 F	6 F	7 F-G
8 G	9 G	10 G-F	11 F-P	12 P	13 P	14 P
15 P	16 P	17 P	18 P	19 P-F	20 F	21 F-G
22 G	23 G-F	24 G-F	25 F	26 F	27 F-G	28 G
29	30	31				

HIGH PERFORMANCE PRESELECTOR-PREAMP

The solution to most interference, intermod, and desense problems in repeater systems.

- •40 to 1000 Mhz tuned to your frequency
- 5 large helical resonators
- Very high rejection
- Low noise—high overload resistance
- •8 db gain—ultimate rejection >80 db
- GaAs fet option (above 200 Mhz)
- Cast aluminum enclosure
- N, BNC, and SO239 connector options


Typical rejection: +600Khz @ 145 Mhz: 28db

- ±1.6 Mhz @ 220 Mhz: 40db (44db GaAs)
- 5 Mhz @ 450 Mhz: 50db (60db GaAs)

±20 Mhz @ 800 Mhz: 65db ±20 Mhz @ 950 Mhz: 70db

AUTOMATIC IDENTIFIERS

- Up to 8 EPROM programmed messages
- Adjustable audio, speed & interval timer
- "ID over voice inhibit"
- Low power option
- Modular design
- Message selection via binary input— TTL levels
- Size: 2.7 x 2.6 x 0.7"



NEW Model ID-2B

The ID-2B provides required station identification without troublesome diode programming. The "ID over voice inhibit" circuitry allows for courteous operation by not allowing an ID until the next squelch closing.

ID-2B Wired/Tested \$99.95


ID-2B-LP Low Power \$109.95

GLB ELECTRONICS, INC.

151 Commerce Pkwy., Buffalo, NY 14224 716-675-6740 9 to 4

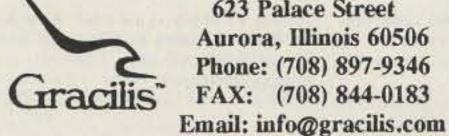
CIRCLE 17 ON READER SERVICE CARD

the PackeTwin™ System



The PackeTwin data radio system, with integrated 9600 bps radio modem (G3RUH/K9NG compatible) and a 440 Mhz radio (antenna not included).

The PackeTwin is a high performance, dual-channel, sync/async PC interface card for data radio systems, with TCP/IP and AX.25 software (executable and driver sources provided.) Speeds of 1200 to 1 Mb/sec operation utilizing full duplex DMA. RS-422, RS-232, and TTL. The PackeTwin data radio is a single channel, half-duplex, crystal controlled unit delivering 2 watts output available in the 430-450 Mhz and 450-470 Mhz frequency ranges.



623 Palace Street Aurora, Illinois 60506 Phone: (708) 897-9346 FAX: (708) 844-0183



MasterCard

In Australia Contact BLAMAC Services P/L, Cooma NSW, Tel. 064-523112

Uncle Wayne's BookShelf REFERENCE

20N101 Everyday Electronics Data Book by Mike Tooley BA. Infomation is presented in the form of a basic electronic recipe book with numerous examples showing how theory can be put into practice using a range of commonly available 'industry standard' components and devices. 256 pp. 134 line drawings. \$18.00

20N102 Practical Digital Electronics Handbook by Mike Tooley contains nine digital test gear projects, CMOS, and TTL pinouts and tables or reference data. Introduces digital circuits, logic gates, bistables and timers, microprocessors, memory and input/output devices, before looking at the RS-232C interface and the IEEE-488 and IEEE-1000 microprocessors buses. 208 pp., 100 line drawings, \$14.50

20N 103 Electronic Power Supply Handbook by Ian R. Sinclair covers many types of supplies—batteries, simple AC supplies, switch mode supplies and inverters. All types of supplies used for electronics purposes are covered in detail, starting with cells and batteries and extending by way of rectified supplies and linear stabilizers to modern switch - mode systems, IC switch mode regulators, DC-DC converters and inverters. 144 pp., 90 line drawings. \$16.25

20N104 Electronic Test Equipment Handbook by Steve Money is a guide to electronic test equipment for the engineer, technician, student and home enthusiast. Provides a practical guide to widely used electronics instruments and the techniques of measuring a wide range of parameters in electronics systems. 216 pp., 123 line drawings. \$18.00

20N 105 Digital Logic Gates and Flip-flops by Ian R. Sinclair, what they do and how to use them. Seeks to establish a firm foundation in digital electronics by treating the topics of gates and flip-flops thoroughly and from the beginning. For the user who wants to design and troubleshoot digital circuitry with considerably more understanding of principles than the constructor, and who wants to know more than a few rules of thumb about digital circuits. 204 pp., 168 line drawings. \$18.00

02C30 The Commodore Ham's Companion by Jim Grubbs K9EI 160 pages of useful information on selecting a Commodore computer for the ham shack, where to find specialized programs, the Commodore-packet connection, and more! \$9.50

10M44 World Atlas by Radio Amateur Callbook Inc. 20 pp. of full color. 8 % " x 10 % ", contains North Polar projection of the world; maps of all seven continents, West Indies/Caribbean area, and Pacific Ocean. \$5.00

09D22 The World Ham Net Directory by Mike Witkowski New-second edition now over 600 net listings. This book introduces the special interest



ham radio networks and shows you when and where you can tune them in. \$9.50

10F091 1991 International Callbook The new 1991 International Callbook lists 500,000 licensed radio amateurs in the countries outside North America. It covers South America, Europe, Africa, Asia, and the Pacific area (exclusive of Hawaii and the U.S. possessions). \$29.95

10D091 1991 North American Callbook The 1991 North American Callbook lists the calls, names, and address information for over 500,000 licensed radio amateurs in all countries of North America, from Panama to Canada including Greenland, Bermuda, and the Caribbean islands plus Hawaii and U.S. possessions. \$29.95

05H24 Radio Handbook, 23rd Ed. by William 1. Orr W6SAI 840 pages of everything you wanted to know about radio communication. Indepth study of AC/DC fundamentals, SSB, antennas, amplifiers, power supplies, and more. \$29.50 hard cover only

20N107 Ham Stuff—The Who—What—Where of Amateur Radio by Walt Garrett This is the indispensable new guide to everything in Ham Radio.

If you want to know who's on first and what's what, this valuable guide belongs in your shack. You'll refer to it again and again to find just the right equipment, where to shop, and who to call. Everything from radios to QSL cards to hat pins, complete with product descriptions, vendor profiles, prices, and more, \$19.95

12E76 Basic Electronics Prepared by the Bureau of Naval Personnel Thoroughly revised in 1972. Covers the important aspects of applied electronics and electronics communications. 567 pp. \$10.95

12E41 Second Level Basic Electronics Prepared by the Bureau of Naval Personnel Sequel to Basic Electronics, thorough treatment of the more advanced levels of applied electronics, Includes microwave receiving and transmitting. Hundreds of excellent diagrams. 325 pp. \$7.50

01D45 The Illustrated Dictionary of Electronics, 5th Ed. by Rufus P. Turner and Stan Gibilisco Featuring more than 27,000 entries, an exhaustive list of abbreviations, and appendices packed with schematic symbols and conversion tables, this is by far the most comprehensive dictionary of practical electronics and computer terms available. 720 pages \$26.95

04M54 GGTE Morse Tutor From beginner to Extra class in easy self-paced lessons. Code speeds from 1 to over 100 words per minute. Standard or Farnsworth mode. Adjustable tone frequency. Create your own drills, practice or actual exams. Exams conform to FCC requirements. 5¼ floppy for IBM PC, XT, AT, PS/2 or compatibles \$19.50

04M55 Advanced Edition \$29.95

20N091 Most-Often-Needed Radio Diagrams and Servicing Information, 1926-1938, Volume One compiled by M.N. Beitman

An invaluable reference for anyone involved in Vintage Radio restoration. Hundreds of schematics, writing diagrams and parts lists, all from the original sources. \$11.95

20N096 How To Read Schematics (4th edition) by Donald E. Herrington Written for the beginner in electronics, but it also contains information valuable to the hobbyist and engineering technician. This book is your key to unlocking the mysteries of schematics, beginning with a general discussion of electronic diagrams. \$14.95

20N097 Radio Operator's World Atlas by Walt Stinson, W&CP

This is a compact (5x7), detailed, and comprehensive world atlas designed as a constant desk top companion for radio operators, and as a replacement for the traditional bulky and outdated atlases. Also included are 42 pages of vital statistics about each country. Popular with DXers worldwide. \$17.95

SHORTWAVE

03S11 Shortwave Receivers Past and Present edited by Fred J. Osterman Concise guide to 200+ shortwave receivers manufactured in the last 20 years. Gives key information on each model including coverage, display, circuit type, performance, new value, used value, etc. Photos on most models. The Blue Book of shortwave radio value. 1987, 104 pages, 81/2 x 11. \$8.95

07R25 The RTTY Listener by Fred Osterman New and expanded version. This specialized book compiles issues 1 through 25 of the RTTY Listener Newsletter. It contains up-to-date, hard-to-find information on advanced RTTY and FAX monitoring techniques and frequencies. 224 pages. \$19.95

03C09 Shortwave Clandestine Confidential by Gerry L. Dexter Covers all clandestine broadcasting, country by country: tells frequencies, other unpublished information: spy, insurgents, freedom fighters, rebel, anarchist radio, secret radio. Current publication. 84 pages. \$8.50

03M221 US Military Communications (Part 1) Deals with US Military communication channels on shortwave. Covers frequencies, background on point to point frequencies for the Philippines, Japan and Korea, Indian and Pacific Oceans, and more. 102 pages. \$12.95

03M222 US Military Communications (Part 2) Covers US Coastguard, NASA, CAP, FAA, Dept. of Energy, Federal Emergency Management Agency, Disaster Communications, FCC, Dept. of Justice. From 14 KC to 9073 KC. 79 pages. \$12.95

03M223 US Military Communications (Part 3) This part completes the vast overall frequency list of US Military services, from 8993 KC to 27,944 KC. 78 pages. \$12.95

09S42 The Scanner Listener's Handbook by Edward Soomre N2BFF Get the most out of your scanner radio. Covers getting started, scanners and receivers, antennas, coaxial cable, accessories, computer controlled monitoring, more. \$14.95

03S208 Radioteletype Press Broadcasts by Michael Schaay Covers schedules of Press Services by time, frequency, and country broadcasting in English, French, German, Spanish, and Portuguese. Detailed Press Agency Portraits. 120 pp. \$12.95

11T88 Tune in on Telephone Calls by Tom Kneitel

K2AES Formatted as a frequency list with detailed description of each service and its location in RF spectrum. Provides basic information for casual listeners getting started and details for ardent enthusiasts. \$12.95

03K205 Guide to Radioteletype (RTTY) Stations by J. Klingenfuss Updated book covers all RTTY stations from 3MHz-30MHz. Press, Military, Commercial, Meteo, PTTs, embassies, and more. 105 pp. \$12.95

11AS10 Air Scan Guide to Aeronautical Communications (5th Edition) by Tom Kneitel K2AES Most comprehensive guide to monitoring aeronautical communication in the US. Expanded to cover all Canadian land airports and seaplane bases, plus listings for Central America, the Caribbean, North Atlantic, and the Pacific Territories, \$14.95

07A66 Aeronautical Communications Handbook by Robert E. Evans Exhaustive, scholarly treatment of shortwave aeronautical listening. Well organized, up-to-date. 266 pp. \$19.95

07R20 A Radio Journal 1912-1940 by Russ Rennaker W9CRC A fascinating trip through time. Easy to read and informative, educational and entertaining. A trip down memory lane to the early days of radio. \$7.95

11RF13 The "Top Secret" Registry of US Government Radio Frequencies (7th Ed.) by Tom Kneitel K2AES This scanner directory has become the standard reference source for frequency and other important information relating to the communications of federal agencies. 25 to 470 MHz. \$19.95

11F52 Ferrell's Confidential Frequency List compiled by A.G. Halligey All frequencies from 4MHz-28MHz covering ship, embassy, areo, Volmet, Interpol, numbers, Air Force One/Two, more 376 pp. \$19.50

115R97 National Directory of Survival Radio Frequencies by Tom Kneitel K2AES Handy and concise reference guide to high interest communications frequencies required by survivalists. Includes chapter on building emergency communications antenna systems. \$8.95

11SM11 Scanner Modification Handbook, Vol. 1 by Bill Creek Provides straightforward step-by-step instructions for expanding the operating capabilities of VHF scanners. Filled with interesting text, helpful photos, tables, and figures. \$17.95

11EE06 Guide to Embassy Espionage Communications by Tom Kneitel K2AES Candid and probing examination of worldwide embassy and (alleged) espionage communication systems and networks. Extensive nation-by-nation directory of embassy stations is included. \$10.95

15D91 1991 Shortwave Directory (7th ed.) by Bob Grove Extensively revised, the new 1991 Shortwave Directory is the consummate DXer's bible for the first 30 MHz of radio spectrum, including up-to-date and accurate VLF information as well. 270 information-packed and illustrated pages in convenient 81/2 x 11 format professionally bound, \$21,95

20N093 Vintage Radio 1887-1929 by Morgan E. McMahon Recaptures the excitement of the early days. The authoritative reference book for historians and collectors. \$8.95

20N094 A Flick of the Switch, 1930-1950 by Morgan E. McMahon Here's your chance to recapture the thrill of old-time radio and television. Browse through a thousand photos and fascinating old ads. Discover the fast-growing hobby of radio collecting, and perhaps find a treasure in your own attic or cellar. \$8.95

20N095 World Broadcast Station Address Book by Gerry L. Dexter A must for the serious shortwave listener. Hundreds of addresses for shortwave broadcast stations. Special sections with helpful information to increase your QSL percentage, \$8.95

07R26 World Wide Aeronautical Communications by Robert E. Evans This 42 page book was designed to update and augment the frequency lists published in the Aeronautical Communications Handbook-HF Edition. Contents include Aircraft/Air Traffic Control, Aircraft/ Company Operations, Aviation Weather Broadcasts, Aeronautical Flight Tests, Worldwide Military Air Forces, Aero Search & Rescue, Aero Law Enforcement, NASA Flight Support, Aero Terms & Abbreviations and Aero Tactical Identifiers. \$6.95

11T89 Scanner Modification Handbook Vol. 2 by Bill Creek Here it is-a companion to Vol. 1. In fact, Vol. 2 has a section that provides improved approaches and updated techniques for the mods in Vol. 1. There's 18 new, exciting modifications for popular scanners and is fully illustrated with photos and schematics, highly detailed step-by-step instructions so that the average hobbyist can do these performance enhancing modifications. This is an all new book that has all new mods. \$17.95

03R01 World Press Services Frequencies (RTTY) New 5th edition. A comprehensive manual covering radioteletype news monitoring-contains all information-antenna, receiving, terminal units, plus three extensive frequency lists. Covers 65 World Press Services breadcasting in English. "The Original Press Book. ** 84 pp., \$8.95

VIS Study Cards Advance the easy way with VIS Study Cards. Compact, Up-to-date Flash Cards with Key Words, Underlined, Quiz on back. Formulas worked out. Schematics at your fingertips. Used SUCCESSFULLY by ages 6 to 81!

NOVICE	VIS01	\$11.95
TECH	VIS02	10.95
GENERAL	VIS03	9.95
ADVANCED	VIS04	15.95
EXTRA	VIS05	14.95

Lanze Code Programs—(Available on 51/4" disk.) Inexpensive complete study guide code programs for both the C64/128 Commodores and the IBM compatibles. Programs include updated FCC questions, multiple choice answers, formulas, schematic symbols, diagrams, and simulated (VE) sample test.

IBN	#Part# (Commodore Parti	Price
Novice	IBM01	COMOI	\$14.95
Tech	IBM02	COM02	\$14.95
General	IBM03	COM03	\$14.95
Advance	IBM04	COM04	\$19.95
Estra (New Pool)	IBM05	COM05	\$19.95
	- interior		

IBM06, COM06 IBM/Commodore Tech No Code-Lanze Code Program contains all the authorized FCC questions and answers used in testing formulas, schematic symbols, diagrams, and sample test for passing the new Technician No Code license, \$24.95

IBM97 Amateur Radio Part 97 Rules (includes updated, revised Commission's Rules, September 30, 1989) 5 4 " disk IBM compatible only \$9.95

ANTENNAS

05A95 * Easy-up Antennas for Radio Listeners and Hams by Edward M. Noll Like to learn how to construct low-cost, easy-to-erect antennas? Easy-up Antennas will help you. \$16.50

10A345 * Beam Antenna Handbook by William Orr W6SAI/Stuart Cowan W2LX Yagi beam theory, construction, operation. Wire beams. SWR curves. Matching systems. A "must" for serious DXers. \$11.95

10A343 * All About Cubical Quad Antennas by William Orr W6SAI/Stuart Cowan W2LX The "Classic" on Quad design, theory, construction, operation. New feed and matching systems. New data, \$9,50

10A346 • Simple, Low-cost Wire Antennas for Radio Amateurs by William Orr W6SAI/Stuart Cowan W2LX All New! Low-cost, multi-band antennas; inexpensive beams, "Invisible" antennas for hams in "tough" locations! New data. \$11.50

01A70 • Practical Antenna Handbook by Joseph J. Carr Design, build, modify, and install your own antennas. Carr, a 20-year veteran of technical writing, has a unique ability to present complex technical concepts in an easy-to-understand way. 416 pp. \$21.50

UHF/VHF/PACKET

10A347 All About VHF Amateur Radio by William Orr W6SAI DX propagation, VHF yagi and quad beams, repeaters and how they work. OSCAR satellites and how to use them. \$11.95

03R02 RTTY Today by Dave Ingram K4TWJ Only upto-date RTTY book in existence. Covers all facets of RTTY. Most comprehensive RTTY guide ever published. Fully illustrated. 112 pages. \$8.50

09V11 The Basic Guide to VHF/UHF Ham Radio by Edward M. Noll This book provides a first rate introduction to life on the 2.6 and 1.25 meter bands as well as 23, 33, and 70cm. \$6.50

01P22 The Packet Radio Handbook by Jonathan L. Mayo KR3T ... an excellent piece of work. Well worth reading for both the experienced and the new packeteer...the definitive guide to amateur packet operation." -Gwyn Reedy W1BEL Only \$14.50

ARRL BOOKS =

AR1991 ARRL 1991 Handbook (68th ed.) 39 chapters, featuring 2,100 tables, figures and charts. The most comprehensive, well organized and affordable source of amateur radio reference material, 1232 pages. \$25,00

AR1086 ARRL Operating Manual Packed with information on how to make the best use of your station, including: interfacing home computers, OSCAR, VHF-UHF, contesting. \$15.00

AR0194 Antenna Compendium Vol. 1 Materials on verticals, quads, loops, yagis, reduced size antennas, baluns, Smith Charts, antenna polarization, and other interesting subjects. \$10.00

AR2545 Antenna Compendium Vol. 2 42 papers covering verticals, yagis, quads, multiband and broadband systems, antenna selection, and much more. \$12.00

AR2626 Companion Software for Antenna Compendium Vol. 251/4" MS-DOS floppy. \$10.00

AR0488 W1FB's Antenna Notebook by Doug DeMaw W1FB Get the best performance out of unobtrusive wire antennas and verticals. Build tuners and SWR bridges. \$8.00

AR0348 QRP Notebook by Doug DeMaw W1FB Presents construction projects for the QRP operator, from a simple 1 watt crystal-controlled transmitter to more complex transceiver designs. \$6.00

AR4141 W1FB's Design Notebook by Doug DeMaw W1FB This plain language book is filled with simple practical projects that can be built using readilyavailable components and common hand tools. \$10.00 AR2200 Antenna Impedance Matching by Wilfred N. Caron Most comprehensive book written on using Smith Charts in solving impedance matching problems. \$15.00

AR0402 Solid State Design Chock full of good, basic information, circuit designs and applications; descriptions of receivers, transmitters, power supplies, and test equipment, \$12.00

AR3290 Companion Software for Weather Satellite Handbook 51/4" MS-DOS Floppy, \$10.00 AR3193 Weather Satellite Handbook (4th ed.) by Dr. Ralph Taggart WB8DQT Hot off the press! Expanded and revised to reflect today's weather-fax satellite technology. \$20.00

AR3291 Now You're Talking!: Discover the World of Ham Radio Successor to the immensely popular Tune in the World with Ham Radio. Covers everything you need to know to earn your first Amateur Radio license. More than a study guide, this book will help you select equipment for your ham radio station and explain how to set it up-everything you'll need to know to get on the air! An ARRL Publication. \$19.00

AR3292 Your Introduction to Morse Code: Practice Cassettes Companion code course to Now You're Talking!, this kit includes two 90 minute cassette tapes. Prepares you for the 5 WPM Morse code exam to earn your Novice license or add high-frequency worldwide communications privileges to your codefree Technician license. \$10.00

AR1033 The DXCC Companion by Jim Kearman KRIS spells out in simple, straightforward terms what you need to be a successful DXer. \$6.00

AR1250 Log Book-Spiral \$3.50 ARA341 Interference Handbook Written from an RFI sleuth's perspective. His experience in solving interference problems. \$12.00

AR2197 Data Book Valuable aid to the RF design engineer, technician, radio amateur, and experimenter. Commonly used tables, charts, and those hard-to-remember formulas. \$12.00

AR2960 Transmission Line Transformers (2nd ed.) by Dr. Jerry Sevick W2FMI Practical designs and specific information on construction techniques and sources of material. More designs for antenna tuners, hybrids, and for the VHF and UHF bands. 272 pp.

AR0410 Yagi Antenna Design Originally published as a series in Ham Radio, polished and expanded by Dr. Lawson, \$15.00

AR0437 ARRL Repeater Directory 1991-1992 Almost 18,000 listings with over 2200 digipeaters. Band plans, CTCSS (PL**) Tone Chart, compilation of frequency coordinators, ARRL Special Service Clubs, and 500 beacon listings from 14MHz to 24GHz. \$6.00

AR2171 Hints and Kinks Find the answer to that tricky problem. Ideas for setting up your gear for comfortable, efficient operation. \$8.00

AR3169 QRP Classics Collection of articles from last 15 years of ARRL publications on building receivers, transmitters, transceiver, accessories, 288 pp. \$12.00

ARRL License Manuals All the theory you need to pass your test. Complete FCC question pools with answers.

AR2375 Technician Class \$6.00 AR2383 General Class \$6.00 AR0166 Advanced Class \$6.00 AR2391 Extra Class \$8.00

AR3185 The Satellite Experimenter's Handbook, (2nd Ed.) by Martin Davidoff K2UBC Expanded and revised, this 2nd edition of "The Satellite Experimenter's Handbook" is your guide to using and designing satellites, focusing on those built by and for the international radio amateur community. \$20.00

AR0477 Low Band Dxing How to meet the challenges of the different forms of 160, 80, and 40 meter propagation with effective antennas, equipment, and operating strategies. \$10.00

AR2456 FCC Rule Book (8th ed.) A must for every active radio amateur. \$9.00

AR2030 Your Gateway to Packet Radio (2nd ed.) Tells everything you need to know about this popular new mode; how to get started, equipment you need, and more. \$12.00

AR2103 Satellite Anthology The latest information on OSCARs 9 through 13 as well as the RS satellites. Information on the use of digital modes, tracking antennas, RUDAK, microcomputer, and more! \$5.00

AR2898 Space Almanac by Anthony R. Curtis K3KXK Captures the breathtaking recent news from space. Includes information on Amateur Radio satellites. Find almost everything about man's trip to the stars. 960 pp. \$20.00

AR2083 Complete DX'er (2nd ed.) by Bob Locker W9KNI Learn how to hunt DX and obtain hard-to-get OSL cards, \$12.00

AR2065 ARRL Antenna Book The new 16th edition represents the best and most highly regarded information on antenna fundamentals, transmission lines, design, and construction of wire antennas. Over 700 pages, over 900 figures. An ARRL Publication. \$20.00

AR3293 Morse Code: The Essential Language by L. Peter Carron Jr. W3DKV has been expanded and revised in its 2nd edition. Peter Carron details its fascinating history as well as sharing practical learning information. Readers will learn how to handle distress calls heard not only on the hambands but on maritime and aircraft frequencies. Copyright 1991, softcover. An ARRL Publication. \$6.00

CODE TAPES =

One answer to the no-code brow-ha-ha ix to make the code so simple to learn that it's a non-problem. Herewith the world's easiest code course-tens of thousands of hams have gotten their licenses this amazing new shortcut way. It's failure-proof. Most people are able to whip through the Novice test after spending less than three hours each on Genesis and The Stickler. People who have given up on other code courses find this one does the job in a jiffy. Going after your General? It's about time. Use the Back Breaker and you'll be there before you know it. A week should do it. Warning, 20wpm code almost invariably appears to cause irreparable, irreversible, permanent brain damage. Uncle Wayne accepts no responsibility whatever for anything that happens to those who are foolish enough to use the Courageous 20wpm tape.

73T05 "Genesis"

5 wpm—This is the beginning tape, taking you through the 26 letters, 10 numbers, and necessary punctuation, complete with practice every step of the way. The ease of learning gives confidence even to the faint of heart.

73T13 "Back Breaker"

13+ wpm—Code groups again, at a brisk 13+ wpm so you'll be really at ease when you sit down in front of a steely-eyed volunteer examiner who starts sending you plain language code at only 13 per. You'll need this extra margin to overcome the sheer panic universal in most test situations. You've come this far, so don't get code shy now!

73T06 "The Stickler"

6+ wpm-This is the practice tape for those who survived the 5 wpm tape, and it's also the tape for the Novice and Technician licenses. It is comprised of one solid hour of code. Characters are sent at 13 wpm and spaced at 5 wpm. Code groups are entirely random characters sent in groups of five-definitely not memorizable!

73T20 "Courageous"

\$5.95 20+ wpm-Congratulations! Okay, the challenge of code is what's gotten you this far, so don't quit now. Go for the extra class license. We send the code faster than 20 per. It's like wearing lead weights on your feet when you run: You'll wonder why the examiner is sending so

NEW STUFF



20N018 Technician Class License Manual: New No-Code by Gordon West This book will cover everything you need to become a Technician Class Ham. Every exact question and answer on the examinations is found in this one book covering element 2 and element 3A question pools. Gordon West tells you the right answer and then explains in detail why the answer is correct. Fully illustrated text, frequency chart showing privileges. list of examiners and an FCC Form 610 application. \$9.95

20N019 U.S. Repeater Mapbook by William Smith, N6MQS The Guide for traveling radio amateurs gives you repeater frequencies, and locations on easy to read state map. Includes all 50 states, and 28-1200 MHZ.\$9.95.

BOOKS FOR BEGINNERS

01B65 The Beginner's Handbook of Amateur Radio-2nd Editon by Clay Laster Combines theory and practice in an easy-to-understand format, and provides information for choosing and installing radio receivers and transmitters, antennas, transmission lines, and test equipment. 400 pages, 291 illustrations. \$18.50

20N092 The Wonderful World of Ham Radio by Richard Skolnik, KB4LCS This book addresses the plea that something simple, clear, and fun be written to introduce young people to amateur radio. Pick-up one for the new ham in your life. \$7.95

20N099 Digital Electronics Projects for Beginners by Owen Bishop contains 12 digital electronics projects suitable for the beginner to build with the minimum of equipment. 128 pp., 56 line drawings. \$12.50

20N100 Electronics Build and Learn (2nd edition) by RA Penfold combines theory and practice so that you can 'learn by doing.' Full construction details of a circuit demonstrator unit that is used in subsequent chapters to introduce common electronic components. Describes how these components are built up into useful circuits, oscillators, multivibrators, bistables, and logic circuits. 128 pp., 18 photos, 72 line drawings.

AR2073 Novice Antenna Notebook A beginners guide to easy and effective antennas and tuners you can build. \$8,00 An ARRL Publication.

AR2871 W1FB's Help for New Hams by Doug DeMaw W1FB Complete for the newcomer. Put together a station and get on the air. \$10.00 An ARRL Publication.

AR2286 First Steps in Radio by Doug DeMaw W1FB Series of QST articles. See components assembled into practical circuits and how the circuits make up your radio gear. \$5.00 An ARRL Publication.

Uncle	Wayn	e's Boo	kshelf	Order	Form

You may order by mail, telephone, or fax. All payments are to be in US funds. Allow 3 weeks for delivery.

\$5.95

Item#	Title	Qty.	Price	Total
	C COLUMN			
			75.4	
		SHII	PPING	
U.S. add \$3.00 mail, \$4 Canada add \$4.00 mail U.P.S. to Canada and a	l.		NH.	
Name				
Street				
		State	Zip	
City	DAI			
City TOTAL \$ Card # Telephone: (603) 9		E DMC D	/ISA □Chec	ck/Money Orde








DR-110



DJ-120T



DR-112




DJ-160T



0.1-460

DJ-460T





rfconcepts ARRL PC Electronics

YAESU TEN-TEC

Lorsen Antennos Ameco

Outbacker Antennas



Nye-Viking Kantronics M² ENTERPRISES

Ramsey Kits

TELEX hy-gain.

Bug Catcher

COMET

SPECIAL

SPECIAL

CALL

For This Month's Special-Buy

Some Quantities Are Limited klahoma

1-800-70K-HAMS CALL TOLL FREE 1-800-765-4267

FREE SHIPPING UPS SURFACE (except towers/antennas) Oklahoma Comm Center owned and operated, not affiliated with any other store.

9500 Cedar Lake Ave., Suite 100 Oklahoma City, Oklahoma 73114 Local & Info (405) 478-2866 FAX (405) 478-4202



C.O.D.



Hours of Operation M-F 10-6 Sat 10-3

Hold Your Own.

FT-411E/ 811/911

Compact FM Handhelds

The lightweight and compact FT-411E offers superb operating convenience and an incredible array of features. Such as,


- 49 Memories
- 2 Independent VFOs
- Built-in CTCSS (Encode/Decode)
- · Automatic Power Off (APO)
- · Programmable Channel Steps
- · Backlit Keypail and Display
- 10 Memory Auto Dialer
- · One-Touch Instant Recall of Favorite Channel

PRI IIM

Built in VOX

YAESU

211 TRANSCEIVER



- PTT/Keypad Lock
- Includes: CSC-35 Vinyl Case, NC-28B 117 VAC Wall Charger. Belt Clip and FNB-17 Ni-Cad Battery.
- Accessories/Options: FNB-12S (5 Watts) Battery, MH-12A2B Speaker/Mic, MH-19A2B Mini Earpiece/Mic, MH-18A2B Lapel Speaker and LCC-25 Custom Leather Case.

Specifications

Frequency Range: RX: 130-174 MHz,TX:144-148MHz(FT-411E); 430-450 MHz (FT-811); 1240-1300 MHz (FT-911)



Power Output: W/FNB-17: 2.5 Watts (FT-411E); 2.0 Watts (FT-811); 1.0 Watt (FT-911) - W/FNB-12S: 5.0 Watts (FT-411E); 5.0 Watts (FT-811); 1.0 Watt (FT-911) Channel Steps: 5, 10, 12.5, 20 & 25 kHz

CaseSize: 2.2(W)x5.0(H)x1.3(D)in. Weight(Approx.): 13.4 oz.(FT-411E): 13.4 oz. (FT-811); 15.2 oz. (FT-911)

FT-470

Compact Dual Band 2m/70cm **FM** Transceiver

Compact...Powerful...Economically Priced. The FT-470 provides "true" Dual Band Operation so you can transmit on one band while monitoring or scanning on the other band.

Plus these features:

- 42 Memories
- 2 Independent VFOs
- Built-in CTCSS (Encode/Decode)
- · Automatic Power Off (APO)
- · Programmable Channel Steps
- Back in Keypad and Display
- · 10 Memory Auto-Dialer
- · 10 Battery Saving Sampling Rates
- PTT/keypad Lock
- Includes: CSC-43 Vinyl Case, NC-28B 117 VAC Wall Charger, Belt Clip and FNB-17 Ni-Cad Battery.
- Accessories Options: FNB-12S (5 Watts) Battery, MH-12A2B Speaker/Mic, MH-19A2B Mini Earpiece/Mic, MH-18A2B Label Speaker and LCC-27 Custom Leather Case.

Specifications

Frequency Ranger RX: 130-180 MHz. TX: 144-148 MHz (VHF); 430-450

MHz (UHF)

Power Output: W/FNB-17: 2.3 Watts (144 & 430 MHz) - W/FNB-12s:

5.0 Watts (144 & 430 MHz)


hannel Steps: 5, 10, 12.5, 20 & 25 kHz ase Size: 2.2(W)x6.0(H)x1.3(D) in.

reight Approx 1: 14.8 oz.

Performance without compromise.

1990 Yaesu USA 17210 Edwards Road Cerritos, CA 90701 Specifications subject to change without notice Specifications quaranteed only within amateur bands

One-Year Limited Warranty on all Amateur Radio Products



HamWindows™ is an all new concept in the world of Amateur Radio.

The second state of the se

This program pulls together


eight full color "windows" including transceiver control, station log, world almanac, awards tracking, SWL data base, greyline maps, regional world maps, and packet TNC control.



Using a mouse to "point and click" HamWindows™ lets you see the world your transceiver hears. Use the almanac to learn

more about the countries you contact, and then add the QSO to the logging program. You'll automatically track contacts for the DXCC award. The SWL data base lists thousands of frequencies and

schedules from over 9,000 broadcast stations. And the



greyline and regional maps put the

world at your fingertips. With the proper interface you can even control



your Kenwood HF transceiver.

HamWindows™ is the one program every amateur or shortwave listener needs. See your Kenwood dealer for system requirements and more information.

KENWOOD

... pacesetter in Amateur Radio

RENWOOD U.S.A. CORPORATION COMMUNICATIONS & TEST EQUIPMENT GROUP P.O. BOX 22745, 2201 E. Dominguez Street, Long Beach, CA 90801-5745 © Copyright 1991 Kenwood U.S.A. Corporation All rights reserved. HamWindows is a trademark of California Software, Inc.