A Methoda Hill Publication 15 Cents December 26, 1962



RADAR MAKES WAR MAPS

Dishes identify terrain samples, p 20 photo below

THIN-FILM TRIODES

What can they really do? p 29

SERVO AMPLIFIER ON PINHEAD

Latest use of linear microcircuits, p.33




FREQUENCY IN "CHUNKS"

With G-R Unit Oscillators you get low-cost continuous frequency coverage from 20 cycles to 2000 megacycles in eight high-performance packages. These oscillators keep your instrument costs down by giving you greater versatility and freedom in assembling measuring setups. Use one oscillator in setup "A" . . . simultaneously use another in setup "B" . . . something you can't do with one elaborate, expensive generator.



SYSTEMS MANUFACTURERS PLEASE NOTE – G-R Unit Oscillators are compact . . . they find many uses as signal sources in original equipment such as parametric amplifiers, antenna test sets, and biomedical equipment.



NEW Type 1360-A Microwave Oscillator, \$1100

Internal 1-kc and line-frequency sweep; internal 1-kc square wave modulation, provision for external modulation (pulse, square wave, fm); self-contained power supply.

GENERAL RADIO COMPANY WEST CONCORD, MASSACHUSETTS

In EUROPE General Radio Overseas Zurich, Switzerland

IN CANADA

(Toronto) 247-2171

NEW YORK, N. Y., 964-2722 CHICAGO PHILADELPHIA, 424-7419 WASHINGTON, D.C. SYRACUSE DALLAS SAN FRANCISCO LOS ANGELES ORLANDO, FLA. Ridgefield, N. J., 943-3140 (Oak Park) 848-9400 Abington, 887-8486 (Rockville, Md.) 946-1600 454-9323 FJ. 7-4031 (Los Altos) 948-8233 HO 9-6201 425-4671

December 28, 1962

electronics

A McGraw-Hill Publication 75 Cents



W. W. MacDONALD, Editor

J. M. CARROLL, Managing Editor SENIOR EDITORS: Samuel Weber, George W. Sideris. SENIOR ASSO-CIATE EDITORS: Michael F. Wolff, John F. Mason, ASSOCIATE EDITORS: Michael F. Tomaino, Sylvester P. Carter, William P. O'Brien, Sy Vogel, Leslie Solomon, George J. Flynn, Laurence D. Shergalis, George V. Novotny, Leon H. Dulberger, ASSISTANT EDI-TORS: Nilo Lindgren, Stanley Froud, Stephen B. Gray, Roy J. Bruun. RE-GIONAL EDITORS: Harold C. Hood (Pacific Coast, Los Angeles), Thomas Maguire (New England, Boston), Cletus M. Wiley (Midwest, Chicago). ART DI-RECTOR: Howard R. Berry. AS-SISTANT ART DIRECTOR: John C. Wright, Jr. EDITORIAL ASSISTANTS: Gloria J. Meurer, Lorraine Rossi, Virginia T. Bastian, Lynn Emery, Ann Mella, Lorraine Werner, Alice M. O'Brien. FOREIGN NEWS BUREAU: Director, John Wilhelm: Alyne Elias, Betsy Wilson. LONDON-John Shinn, Derek Barlow, Nicholas Landon. BONN—Richard Mikton, Silke Mc-Queen. BRUSSELS --- Peter Forbath. PARIS-Robert Farrell, Arthur Erikson. MILAN-Marc A. Messina, MEXICO CITY-Bruce Bendow. RIO DE JANEIRO -Leslie Warren. MOSCOW—Stewart Ramsey. TOKYO-Richard Halloran, Charles Cohen, John Yamaguchi.

W. W. GAREY, Publisher

- RADAR TERRAIN ANALYSIS. Radar dishes covering K_s, X, C and P bands travel along track inside the arch and illuminate soil samples below. Army Corps of Engineers uses Texas Instruments installation to determine reflecting characteristics of soils as a function of incident angle and frequency. When these data are known radar can plot soil maps for tactical purposes and flood control. See p 20 COVER
- AUTO TRAFFIC CONTROLS. More cities are beginning to use computers, both analog and digital, to unsnarl traffic. This is a coming market for radar, ultrasonic sensors, tv and radio 14
- RADAR SOIL ANALYZERS Will Help Army Map Campaigns. Four-band radar is now gathering soil signatures to aid in system design. What Army wants is an airborne system, with other sensors as well as radar, that will tell field commanders whether a region's ground conditions are suitable for troop movements
- MAN ON MARS—That's Project Rover's Target. AEC and NASA are making progress in a three-stage program to develop and fly a nuclear rocket engine. But a funds squeeze may slow development. The money decision depends on the success of tests in the next six months
- THIN-FILM TRIODES: How Well Will They Perform? There are three distinct classes of thin-film triodes: space-chargelimited, field-effect or hot-electron devices. Each type has unique advantages and disadvantages. The SCL triode is fastest; fieldeffect triodes are easiest to make; hot-electron devices may be most tolerant of radiation.

By W. Tantraporn, General Electric 29

MICROCIRCUIT SERVO AMPLIFIER. It's only 3-inch square but it can drive a size-8 servo motor. This direct-coupled class-A amplifier contains the equivalent of four dozen components on and within a single silicon block. So-called inside-out transistors are key to its performance.

By M. W. Aarons, United Aircraft 33

ELECTROSTATIC KLYSTRONS: New Design Concept. This Sband klystron produces 15.5 kilowatts peak power with 25percent efficiency and weighs only five pounds complete. It uses electrostatic focusing of the electron beam instead of the conventional solenoid or permanent magnet.

By J. R. Hechtel and A. Mizuhara, Litton Electron Tube Corp. 36

EDITORIAL INDEX, July through December, 1962

59

20

24

Contents Continued

electronics

December 28, 1962 Volume 35 No. 52

Published weekly, with Electronics Buyers' Guide and Reference Issue as part of the subscription, by McGraw-Hill Publishing Company, Inc. Founder: James H. McGraw (1860-1948).

Title () registered U.S. Patent Office; • copyright 1962 by McGraw-Hill Publishing Co., Inc. All rights reserved, including the right to reproduce the contents of this publication, in whole or in part.

Executive, editorial, circulation and advertising offices: McGraw-Hill Building, 330 West 42nd Street, New York 36, N. Y. Telephone Longacre 4-3000. Teletype TWX N.Y. 212-640-4646. Cable McGrawhill, N. Y. PRINTED IN AL-BANY, N. Y.; second class postage paid at Albany, N. Y.

OFFICERS OF THE PUBLICATIONS DIVISION: Nelson L. Bond, President; Shelton Fisher, Wallace F. Traendly, Senior Vice Presidents; John R. Callaham, Vice President and Editorial Director; Joseph H. Allen, Vice President and Director of Advertising Sales; A. R. Venezian, Vice President and Circulation Coordinator; Daniel F. Crowley, Vice President and Controller.

OFFICERS OF THE CORPORATION: Donald C. McGraw, President; Hugh J. Kelly, Harry L. Waddell, Executive Vice Presidents; L. Keith Goodrich, Executive Vice President and Treasurer; John J. Cooke, Vice President and Secretary.

Subscriptions are solicited only from those actively engaged in the field of the publication. Position and company connection must be indicated on orders. Subscription rates: United States and Possessions, \$6.00 one year, \$9.00 two years, \$12.00 three years. Canada: \$10.00 one year. All other countries \$20.00 one year. All other countries \$20.00 one year. Single Copies, United States and Possessions and Canada 75¢. Single copies all other countries \$1.50.

THE PUBLISHER, UPON WRITTEN RE-QUEST FROM ANY SUBSCRIBER TO OUR NEW YORK OFFICE, AGREES TO REFUND THAT PART OF THE SUB-SCRIPTION PRICE APPLYING TO COPIES NOT YET MAILED.

Subscribers: Please address change of address notices, subscription orders or complaints to Fulfillment Manager, Electronics, at above address. Change of address notices should provide old as well as new address, including postal zone number if any. If possible, attach address label from recent issue. Allow one month for change to become effective.

Postmaster: Please send Form 3579 to Fulfillment Manager, Electronics, 330 West 42nd Street, New York 36, New York.



Audited Paid Circulation

RASTER OSCILLOSCOPES for Faster Time Measurements. This instrument solves the problem of displaying high-resolution time-interval measurements. It has a television-like display that makes optimum use of the crt face. All circuits use transistors, diodes and tunnel diodes.

> By R. P. Rufer and W. A. Karlotski, Lawrence Radiation Lab, U. of C. 38

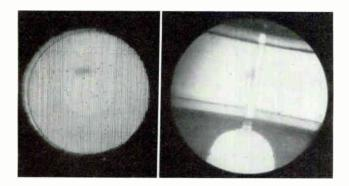
REFERENCE SHEET: Faster Selection of VHF Bypass Capacitors. Chart takes inductance of capacitor leads into account and can avoid errors as great as an order of magnitude. It is useful at frequencies from 1 Mc to 1,000 Mc and with lead-wire gages from Awg 18 to 24.

By L. E. Lee, Ball Brothers Research Corp. 44

DEPARTMENTS

Crosstalk. Thin-Film Triodes. Annual Market Report	3
Comment. Diodes and Transients. To Obsolete or Not to Obsolete	4
Electronics Newsletter. Air Force Winning Dyna- Soar Fund Request	7
Washington Outlook. Bidding for Satellite Stock Starts Jan. 2	12
Meetings Ahead. International Measurements Conference	27
Research & Development. Solid-State Nuclear Gyro Reported Feasible	48
Components and Materials. Will Gallium Alloys Provide New Electronic Light Source?	52
Production Techniques. Microscope and Tv Help Train Technicians	56
Design and Application. Integrated Circuits Form Linear Amplifiers	66
Literature of the Week	69
People and Plants. Computer Maker Occupies New Plant	70
Index to Advertisers	74

CROSSTALK



THIN-FILM TUBES. There is no doubt that the design of future electronic equipment will lean heavily upon the now-developing art of thin-film circuits. Vastly reduced size is but one of the glowing predictions. Significant advantages are anticipated in certain performance parameters, in the cost of mass-produced circuits and in design flexibility.

Considerable progress has been made in production techniques. Methods of making passive devices like capacitors and resistors have been tamed quite successfully. They can be made by a process akin to the household spray gun. But such active components as transistors and diodes don't get built as easily in the form of thin films.

One class of thin-film active device that does respond to the spray-gun approach is the thinfilm triode. They can be built up from layers of electrode and insulating materials, producing a solid-state analog of the familiar vacuum tube. The space charge in a solid, for example, can behave like the space charge in a vacuum.

People working on thin-film triodes don't say that there aren't applications better suited to integrated semiconductor circuits. Nor do they contend that there are no more problems to be solved. But several varieties of thin-film triodes have already been built, they do offer easier solutions to some fabrication problems and they do merit the attention of designers working in the microelectronics field.

Because of these considerations—and because it makes for a darned interesting technical story —our lead feature article this week is all about thin-film triodes and how they perform. The author, W. Tantraporn, of GE, sets forth the basic designs and mechanisms for three distinct types: the space-charge-limited (SCL), fieldeffect and hot-electron versions. And he candidly discusses the advantages, disadvantages and prospects for each type of triode.

Illustrations in the article show the configurations of these devices schematically, because that makes the explanations easier to follow. The photos here show the hearts of the SCL and field-effect triodes.

On the left is a grid for an SCL triode. Less than an eighth of an inch in diameter, it is formed from lines of gold wrapped in silicon monoxide. On right is a closeup of a field-effect triode's gate electrodes.

MARKETING REPORT. New Year's resolutions to do good and work harder are fine for the man in the street, but the businessmen and engineering planners in industry must make plans far more concrete than a few generalizations. This is the time of the year when manufacturers must resolve, in terms of sales and profit prospects, such questions as:

•Are international trends in the electronics field working for or against the manufacturers in the U.S.?

• Is there a profit squeeze in military electronics and if so should we take a longer look at industrial and consumer electronics?

• What about component manufacturing overcapacity?

These are just a few of the questions we asked and got answers to from informed people in the industry during the past few months, while gathering the raw material for our annual market report.

Of course, any manufacturer intimate with a particular facet of electronics has a pretty good idea right now where his specialty stands and where it is heading. The usefulness of our annual market reports—blending as they do informed opinion and statistics on all the facets of the industry—is twofold: it helps one specialist determine what other specialists are up to, and it helps him to determine how to broaden his product range and fit his specialties into growing fields.

For the latest word on where the electronics industry is heading—ELECTRONICS, January 4, 1963.



EDITORIAL INDEX. The article-author index beginning on page 59 of this issue is self-explanatory. It represents the end of a series of experiments with respect to frequency and placement.

Next year, we will return to the traditional policy of indexing ELECTRONICS just once, in our issue of December 27, 1963. This appears to best meet the needs of a majority of subscribers and, in particular, librarians.

our stock answer is





ALL UNITS ACTUAL SIZE

ALL AXIAL LEAD BLUE JACKET RESISTORS in 1, 2, 3, 5, 7 and 10-watt power ratings are carried in factory stock for immediate delivery. Place your order now with your nearest Sprague District Office or Sales Representative. Key Sprague Industrial Distributors carry most popular ratings in local stocks.

SPRAGUE ELECTRIC COMPANY 35 Marshall Street, North Adams, Mass.



COMMENT

Diodes and Transients

This is in regard to the Comment letter from reader P. Prouty (p 4, Nov. 9), which concerned my letters (p 4, Sept. 28) and author S. P. Fairchild's response concerning his article, Avalanche Breakdown of Silicon Rectifiers (p 68, June 1).

I have a hard time visualizing how capacitance toward ground could carry enough energy from a single transient to kill a diode. If this were possible, then it would be possible to kill it by applying a d-c overvoltage in series with a capacitor of 10 pf (or whatever the ground capacitance of the diode is), and even though I did not make this experiment, I have a hard time imagining that it should ever succeed.

But what reader Prouty writes under (2) perfectly agrees with what I had merely theorized in the last paragraph of my second letter: that continuous exposure of the diode with (not to) smaller inverse current to its Zener voltage, slowly undermines its resistance to overvoltage, for about 60 percent of diodes available. Then, if we use four diodes in series without the screening reader Prouty suggested, we have a chance of $(0.6)^4 = 13$ percent, of getting failure. This percentage agrees with the order of magnitude of experienced failures.

JOSEPH C. FROMMER Cincinnati, Ohio

Reader Prouty's reply includes a drawing of a series diode string and calculations to show that if a 15,000-volt pulse is impressed across 50 cells, then the voltage across a diode is 5,400 volts, "certainly an impressive value." He continues:

To the best of my knowledge, the exact mechanism by which a voltage transient destroys a semiconductor junction is not well understood. It does appear, however, that the destruction occurs in sub-microsecond times and with only small amounts of energy being consumed in the process. Therefore, calculations based on the time duration of the transient and the stored charge in the stray capacitances will have to be applied very carefully—particularly if they are to be used to establish criteria for an acceptable situation.

T. P. PROUTY

MHD Research, Inc. Newport Beach, California

To Obsolete Or Not To Obsolete

Much has been written about engineers' inability to write English well. Naturally we look to ELEC-TRONICS to lead the way. Imagine my astonishment, therefore, to find in your Nov. 23 issue (p 3) your use of "obsolete" as a verb. I am wondering if you are going to fall in the same class as writers of cigarette ads and write "like" an editor should not.

JULIAN LOEBENSTEIN General Instrument Corporation Newark, New Jersey

Our dictionary says the use of "obsolete" as a verb is "now rare." In using it as a verb, we have either gone back to the time when it was common to do so, or have moved ahead to the future, when it may again become acceptable by repeated usage. It's only a case of being out of sync.

Feedline Impedances

I am very pleased with your presentation of my article, Smith-Chart Short Cut Renormalizes Feedline Impedances (p 53, Nov. 16).

I detect two errors, however, which somehow slipped through. On p 54 under "Broadband Matching," third paragraph, third line, "counterclockwise" should read "clockwise," because the impedance locus is transformed from the antenna (load) towards the generator.

The second error, albeit minor, is in Fig. 1, where the arrows should point clockwise in order to be consistent with the text.

DONN V. CAMPBELL

U. S. Army Electronics Research and Development Laboratory Fort Monmouth, New Jersey SANBORN FLEXIBILITY – 7 channels – fm, direct record or any combination/plug-in, all solid-state circuitry/record-reproduce amplifiers on same card/4 speeds – 3¾ to 30 ips; 1¾ to 15 ips and 7½ to 60 ips optional / 7" high electronics available separately/optional extras include voice channel amplifier, digital input circuit, pushpull input coupler, precision footage indicator, loop adapter and remote control unit. AT AN UNMATCHED \$7200.





This new Sanborn/Ampex Model 2007 system conforms to accepted IRIG instrumentation standards, provides 1% system accuracy and bandwidths to 100,000 cps with direct recording, 10,000 cps with FM amplifiers. Max. error due to non-linearity is only $\pm 0.5\%$ on DC, $\pm 1\%$ on AC.

Basic system features include quickly interchanged, readily accessible printed circuit plug-in modules . . . flutter compensation by using one channel to compensate all others . . . alignment of all FM channels with built-in meter and selector switch, eliminating need for electronic counters . . . automatic squelch circuit . . . entire system in only 31" of rack panel space . . . packaging in either mobile console shown or portable cases for tape transport and electronics.

System price of \$7200 includes 7-channel tape transport, transfer chassis, playback preamplifiers, power supply and 7 channels of FM Record/Reproduce electronics, housed in metal mobile cabinet. All prices F.O.B. Waltham, Mass., and subject to change without notice.

Get the complete specifications on this new Tape System — as well as 3 new types of Sanborn Data Amplifiers, 17" Multi-Trace Scope and other related instrumentation — from your local Sanborn Industrial Sales-Engineering Representative. Ask him for your copy of the complete Industrial Catalog.





CIRCLE 5 ON READER SERVICE CARD



1. Light-weight, frequencystable, efficient 10-watt S-Band oscillator for telemetry. Must operate at low voltage, be easily frequency-modulated, small, simple and reliable; must generate minimum stray electromagnetic interference; and must meet typical missile environment specifications. 2. Amplifier of at least 10 watts output over octave bandwidth 4.0 to 8.0 Gc, with minimum of 40 db saturated gain. Must not require separate power for focussing, nor forced air or liquid cooling. Size and weight must be minimum to meet typical missile environment specifications.

3. 15-watt oscillator voltagetunable over 12% bandwidth in L-Band. Linear frequency/ anode voltage characteristic required. Minimize frequency drift with temperature. Must be self-contained; only electrical connections; no mechanical adjustments. Minimum size and weight to meet typical missile environment specifications.

3 Solutions



Three examples of the way Eimac, by creative engineering, meets tomorrow's tube needs today.

COMPANY

Drift Tube Klystron... developed under AF33 (616)-8403... Weight: 25% pounds Frequency Stability: 0.005% Efficiency: Above 15% Power Output: 10 watts CW Frequency: 2.2 to 2.3 Gc.

Beam Voltage: 1500 Size: $4 \times 4 \times 4\frac{1}{2}$ inches overall

Focussing: Entirely internal,

Environmental: Meets typical

no magnets or coils

missile specifications.

X1021 Traveling Wave Tube Power Output: 10 watts min. Frequency Range: 4.0 to 8.0 Gc. Saturated Gain: 40 db Focussing: PPM Cooling: Heat sink Size: 13 x 1.83 x 1.89 inches Weight: 3.5 pounds Environmental: Meets typical missile specifications

Power Output: 15 watts min. Power Output Variation: 1.5 db Freq. & Bandwidth: 12% in L-Band Frequency/Anode Voltage: Linear Temperature Compensation: 0.008% of operating frequency/°C. Electrical Connections: Heater, anode, injection voltage only Output: Coaxial Focussing: Permanent magnet Size & Weight: 5 x 3 x 2 in.; 3.2 lbs. Environmental: Meets typical missile specifications

More reasons to keep your eye on Eimac – for advanced microwave tubes, high power klystrons, power grid tubes, accessories. Eitel-McCullough, Inc., San Carlos, California. Subsidiaries: Eitel-McCullough, S.A., Geneva, Switzerland; National Electronics, Geneva, III. **KEEP YOUR EYE ON**



ELECTRONICS NEWSLETTER

DOD Casting Friendlier Eye on Dyna-Soar

DEFENSE DEPARTMENT will probably grant Air Force's request for \$135 million in fiscal 1964 for X-20 (Dyna-Soar). DOD had cut \$10 million, but Air Force is now substantiating the need and believes DOD will ask Congress for the full amount next month.

The program is on schedule. Air Force sees no technical problems to prevent development of the manned orbital glider. More money would, however, buy better subsystems. One that would be replaced is the guidance system.

Flights are to begin in early 1965 with a manned drop from a B-52. Titan III will boost an unmanned glider into orbit in late 1965 and a manned one in 1966. Titan III's second, third and fourth stages will be test fired in 1964.

Congress has shown more enthusiasm for X-20 than DOD. In 1962, Air Force asked for \$185 million and Congress appropriated it. DOD only wanted \$100 million and that's all it gave Air Force.

For 1963, DOD requested \$135 million, got \$157 million, but so far has only released \$60 million. Air Force hopes it gets at least the other \$75 million in the next six months.

Ship-Base Polaris for Britain Deal is Cooking

WASHINGTON—As President Kennedy and Prime Minister Macmillan met at Nassau last week, Skybolt's fate was virtually sealed. Washington was prepared to offer Britain an alternative strategic nuclear weapon and the candidate was Polaris.

The U.S. appreciates Macmillan's political requirement for big nuclear weapons, say sources here, so Washington agreed to consider a British request for Polaris as an alternative to Skybolt.

As we went to press, odds were that an agreement would be reached to sell Polaris missiles to Britain, probably for deployment on surface vessels. The British are apparently in no shape to invest heavily in a fleet of missile-armed subs.

The British are not interested in Minuteman. They prefer mobile

missiles, not fixed-base missiles that could draw enemy fire to their island.

Operational Transit Is Launched, Receiver Fails

MUCH OF THE USEFULNESS of the first operational Transit satellite, launched last week, was washed out by a failure in the command receiver. The system (p 148, Aug. 11, 1961) is designed to give precise navigational fixes. Day-to-day accuracy depends on corrected orbital data that was to be fed from computers at Point Mugu, Calif.

Navy officials said another Transit will be sent up in about 60 days. A four-satellite network is planned. Polaris submarines with positionkeyed guidance systems should be principal early beneficiaries of the program. Position data, for ships or missile guidance systems, is automatically prepared when the shipboard system receives signals from the satellite. The equipment is now in place on some naval vessels.

The equipment may soon be made available to commercial navigators under agreements being worked out by the Defense Department and

NASA. Contractors for the Navy navigation sets (AN/BRN-3) include Westinghouse Electric, Thompson Ramo Wooldridge and Chew Associates. Johns Hopkins' Applied Physics Lab supervises the project.

French Hope to Make Indium-Arsenide Laser

PARIS—Prof. Pierre Aigrain, of the Ecole Normal Superieure, has informed ELECTRONICS that his research group has developed theory for an indium-arsenide laser. They hope to have a device ready in time for the Quantum Electronics Symposium here in February.

Work done so far indicates the laser wavelength is 3 microns, compared to 0.85 micron for a galliumarsenide laser (p 24, Nov. 16), and conversion efficiency is potentially 100 percent.

Infrared Diode Transmits Voice on 30-Mile Path

BOSTON—MIT Lincoln Laboratory has had moderately good success in transmitting voice over a 30-mile path, using its infrared-generating gallium-arsenide diodes (p 44, Oct. 5) as a source of incoherent radiation. Development of the devices as lasers is also continuing, as is research with other materials, including gallium phosphide.

Emission of high-intensity infrared radiation at 1.6 microns has been observed from forward-biased

Hot Line to Moscow Idea Cools Down

ALL THAT TALK about a Kennedy-Khrushchev hot line is still just talk. Nothing was down on paper last week, said the White House. The President, himself, twice doubted it would be a panacea. He says faster communication is desirable, not crucial.

If a hot line is installed, it would probably be a teletypewriter circuit, to provide printed records. But unless plain language is used, coding and decoding would consume time. One wag said that "if your readers would develop a machine to automatically code and translate presidential prose, we might get somewhere."

There's no problem with plain language messages. Contact has been made by open telephone (by the Soviet Embassy in Washington), radio and broadcasts in the past gallium-antimonide p-n junctions. Optical pumping of the base material produces the same radiation spectrum as p-n junction injection.

MIT researchers have noted lack of significant line shifts in absorption measurements and in measurements in magnetic fields up to 90 kilogauss. This indicates, they say, that the radiation is not produced by band-to-band transitions and that it is probably connected with impurities. The radiation spectrum is changed a different impurity.

South Africa Installing 600-Transmitter F-M Net

BONN—Siemens, Telefunken and Rohde & Schwarz have received the lion's share of orders for the first stage of South Africa's f-m station network. First stage includes 80 transmitters.

Bids for the second stage, 100 transmitters, will be published in early 1963. When the network is completed in 1967 it will have cost \$47.5 million and have 600 transmitters at 127 stations.

Each station will have 5 or 6 transmitters to broadcast programs in European and native languages. Switching systems enable 4 to 6 transmitters to use a common antenna.

F-m radio sales in South Africa have been booming, especially in native regions. Most sets sold come from Japan and cost \$50.

Modulation Technique Handles 20 Megabits

YORKTOWN HEIGHTS, N. Y.—Computer information at the rate of 20 million bits a second has been transmitted over a conventional 40mile microwave tv link by IBM Advanced Systems Development division. Another modulation technique transmitted 8,000 bits a second over a high-quality telephone line.

Emil Hopner, computer communications manager, said a tv-type channel offers possibilities for higher-speed computer communications because it has broad bandwidth and is designed for pulse transmission like the binary signals of computer language. Simple equipment can translate signals between computers and the tv link.

Basically, the system accepts two 10-megabit binary channels and encodes them into a composite signal with amplitude and polarity level dependent on instantaneous relationship between 0's and 1's. The outgoing 20-megabit composite signal modulates the microwave transmitter. At the receiver, a decoder clocks each pulse and delivers the two 10-megabit outputs that are fed to an encoder. The composite signal is recreated and passed through a low-pass filter back to the decoder to serve as the d-c restoration circuit.

First Look at Mariner Data Puzzles Scientists

FIRST LOOK at the data gathered by Mariner II is puzzling NASA scientists. Tentative analysis shows that Venus has a smaller magnetic field than Earth and that its cloud cover is solid rather than broken by surface winds or other weather conditions.

Data on the magnetometer experiment was to be presented this week at the American Association for the Advancement of Science, in Philadelphia, and results on five other experiments at the American Geophysical meeting at Palo Alto, Calif.

If it turns out that Venus has a magnetic field like Earth, this will support theories that Venus was formed much like Earth and still has a hot interior. A weak field could mean that Venus spins very slowly.

No Luck in First Ion Engine Test In Space

FIRST TEST of an ion engine in space was attempted by Air Force from Point Arguello, Calif. last week. Although the booster vehicle successfully placed the experimental equipment in the desired trajectory, Air Force said the ion engine could not operate due to a partial power failure.

This test was the first in a longrange program to investigate feasibility of electric propulsion systems for space applications being carried out by the Air Force Systems Command. The ion engine was a cesiumtype made by Electro-Optical in an 80-lb. package.

In Brief . . .

- ADMIRAL and Motorola are both predicting black-and-white tv sales will be 6 million sets in 1963. Admiral expects 700,000 color set sales will increase total tv dollar volume by 10 percent.
- ANOTHER seismological observatory for Project Vela-Uniform (p 28, Feb. 23, and p 28, May 18) was dedicated last week. Contractors are Texas Instruments and Geotechnical Corp.
- RYAN AERONAUTICAL'S new VTOL flight simulator includes a panoramic wrap-around screen to give the pilot peripheral vision. The projector is tied to an analog computer.
- AEROSPACE Industries Association sees an aircraft, missiles and space market as high as \$16 billion in 1963. Estimate for 1962 is \$15.5 billion.
- BRITAIN won't be getting a second commercial tv network. The government said no. But it is giving BBC another channel and may permit pay-tv.
- CON EDISON has asked AEC for permission to build a nuclear power plant in the Queens section of New York City. The 1,000-Mw plant would be the first built inside a city.
- NIKE ZEUS passed its last test at Point Mugu, Calif. Army said all three stages of the rocket fired as planned. Testing will continue at White Sands, N. M., and Kwajalein.
- THIS COUNTRY'S 200th ICBM went on the firing line last week. Strategic Air Command took over a 12-missile Atlas squadron at Plattsburgh AFB, N. Y. This completes the planned Atlas force.
- FAIRCHILD CAMERA & Instrument will produce an advanced photo reconnaissance system for the Air Force. It will provide horizon-to-horizon coverage.
- MOLECU-WIRE has been purchased by Superior Tube, which will operate it as a subsidiary.

CIRCLE 9 ON READER SERVICE CARD->



HIGHEST PERFORMANCE-SMALLEST PACKAGE!

1st of its kind, this new subminla-ture 1R silicon rectifier series offers many clrcuit optimizing benefits.

1000mA up to 50°C. The first rectifier in its class to be fully rated at an elevated temperature. Delivers a full 667mA at 100°C.

200 to 1000 max. PRV range. Seven Standard PRV types to select from (200, 300, 400, 500, 600, 800 and 1000 volt ratings).

0.90 max. FVD ... at 25°C and 1000 mA, d-c (0.50 volt max. at 500mA, F.C.A. and 100°C).

50 Amps, max. Peak Surge Current ... with 6 Amps, Recurrent Peak

increase power handling capability and simplify automated assembly.

every equipment manufacturer.

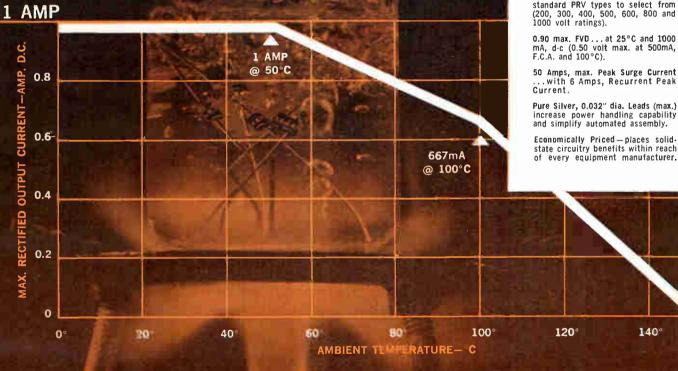
INTERNATIONAL

160

fully rated 1 AMP at 50°C Subminiature Silicon Rectifiers

NOW! For the First Time...

200 TO 1000 VOLTS, PRV



Now, optimize your circuitry by utilizing the full current rating of a rectifier at the elevated temper-atures normally encountered in ACTUAL OPERATION !

This new line of high-performance, subminiature silicon rectifiers culminates years of extensive R&D investigations in advanced diffusion and encapsulation technology by International Rectifier.

Check out your nearest IR field representative or Authorized Industrial Distributor for technical data and prototype units. **TRYING IS BELIEVING!**

INTERNATIONAL RECTIFIER CORPORATION: EL SEGUNDO, CALIFORNIA · PHONE OREGON 8-6281 · CABLE RECTUSA · REGIONAL OFFICES IN NEW YORK CITY, CHICKERING 4-0748 · FORT LEE, NEW JERSEY, WINOSOR 7-3311 SYRACUSE. NEW YORK, HEMPSTEAD 7-8495 - CAMBRIDGE, MASSACHUSETTS, UNIVERSITY 4-6520 - ARDMORE, PENNSYLVANIA, MIDWAY 9-1428 - SILVER SPRING, MARYLAND, JUNIPER 9-3305 - CHICAGO, ILLINOIS, JUNIPER 3-3085 HUNTINGTON WOODS, MICHIGAN, LINCOLN 8-1144 - ST. LDUIS, MISSOURI, TEMPLE 8-6333 - LOS ANGELSS, CALIFORNIA, ORECON 8-6281 - IN CANADA - TORONTO, ONTARIO, PLYMOUTH 9-7581 - MONTREAL, QUEBEC, VICTORIA 9-3571 INTERNATIONAL RECTIFIER PRODUCTS ARE LOCALLY STOCKED IN QUANTITIES FOR IMMEDIATE DELIVERY AT 85 NATIONWIDE AUTHORIZED INDUSTRIAL DISTRIBUTOR WAREHOUSES time related measurements



9

with

electronics

solid state counters!

From precision high speed measurements to economical production testing, one of these counters is right for your job. You can measure frequency, period, multiple period average, ratio, multiple ratio, and time interval.

The advanced line of Hewlett-Packard solid state counters incorporates as standard such features as display storage (continuous display of the most recent measurement until the count actually shifts), higher sampling rates (the time between counts is independent of gate time), -20 to $+65^{\circ}$ C operating range, and BCD output for recorders, systems.

Hewlett-Packard modular construction introduces counters that are bench and rack mount models in a single instrument, front panels are only $3\frac{1}{2}$ " or $5\frac{1}{4}$ " high. Operation is simple, straightforward, making every human-engineered instrument in the line easy to use, even by untrained personnel.

Check the brief description of individual models here. Then check your nearest representative or contact Hewlett-Packard direct for full information and demonstration of the instrument designed specifically for your job:

♦ 5245L — Makes more measurements with greater accuracy than any other counter available today: Measures frequency, time interval, period, multiple period average, ratio, multiple ratio, scales by decades. Measures to 50 mc directly, 100 mc and 512 mc with plug-in converters. Additional plug-in permits time interval measurements. Time base stability, 3 parts in 10°/day. 8-digit resolution in rectangular, closespaced numeric indicator tubes. Remote programmability of time base and function controls. 🐵 5245L 50 MC Counter, \$3,250.00. 👳 5251A Frequency Converter, to extend counter frequency to 100 mc, \$300.00; 🗇 5253A Frequency Converter, to extend counter frequency from 100 to 512 mc, \$500.00; @ 5262A Time Interval Unit, 0.1 µsec resolution, \$300.00.

 ⊕ 5243L — Identical to ⊕ 5245L, but measures directly to 20 mc, \$2,950.00.

♦ 5233L — This 2 mc counter measures time interval, frequency, period, multiple period, ratio, and multiples of ratio. Featuring 6-digit resolution in an in-line display of rectangular digital in-line tubes and superior trigger, level controls. Price, \$1,850.00.

• 5232A, 5532A — These 1.2 mc counters measure frequency, period, multiple period average and ratio. Offering 6-digit resolution, they are identical except for readout. The 5232A provides display in improved neon columns, while the 5532A provides display in long-life numeric indicator tubes. Operating temperature range, as with the other \oplus solid state counters, is -20 to +65° C. \oplus 5232A, \$1,300.00; \oplus 5532A, \$1,550.00.

 ⊕ 5212A, 5512A — Five-digit resolution is pro- vided by these counters, which have a maxi- mum counting rate of 300 kc. They measure frequency, period, multiple period average and ratio. The two instruments differ only in dis- play, the 5212A presenting neon columnar read- out, and the 5512A offering digital in-line tube readout.
 ⊕ 5212A, \$975.00;
 ⊕ 5512A, \$1,175.00.

₲ 5211A, B — These counters use line frequency as a time base and measure frequency directly to a maximum counting rate of 300 kc, and they also measure ratio. They furnish 4-digit resolution with neon columnar display. The 5211A offers gate times of 0.1 second, 1 second, and manual. The 5211B offers an additional gate time of 10 seconds. Otherwise, the instruments are identical. ₲ 5211A, \$750.00; ₲ 5211B, \$825.00.

⊕ 5275A — This counter measures time interval 10 nsec to 0.1 sec., with 10 nanosecond resolution. The instrument counts 100 mc by a 100-to-1 multiplying circuit. Seven-digit display is in neon columns. Separate 1 mc time base, such as ⊕ 101A required. ⊕ 5275A, \$3,250.00; ⊕ 101A, \$500.00.

Data subject to change without notice. Prices f.o.b. factory.



1501 Page Mill Road, Palo Alto, California, Area Code 415, DA 6-7000 Sales and service representatives in all principal areas; Europe, Hewlett-Packard S.A., 54-54bis Route des Acacias, Geneva; Canada, Hewlett-Packard (Canada) Ltd., 8270 Mayrand Street, Montreal



WASHINGTON OUTLOOK

COMMUNICATIONS COMPANIES can start filing January 2 for authorization to buy stock in the new, privately owned satellite communications company. FCC will determine what communications companies will own stock. There is little chance of any company being denied ownership rights, says an FCC spokesman. Actual stock sales are not expected for several more months.

There is no limit to how much stock a single company can own, but FCC has power to force stock sales between companies to insure wide distribution. Also, half the stock must be held by the general public. Some companies, including AT&T, wanted more definitive rules on initial stock allocations and subsequent offerings, but the FCC has adopted without amendments the rules it had previously proposed.

THOSE RUMORS AND DENIALS about Gen. Lauris Norstad being offered the presidency of the satellite communications corporation point up the caliber of person the 13-man group of incorporators want. Norstad, the allied commander in Europe, quickly denied a job offer was made. Sources close to the embryo company deny that a military man will be picked because that would give the company a semigovernment image, instead of carrying out the private company concept.

Picking a politically acceptable president is not the only problem facing the satellite corporation. Since the corporation will have to lean heavily upon what government programs have taught about communications satellites, the failure of the Relay satellite this month was a sobering development. It emphasized the problems—and costs—of establishing a working system of 30 to 50 satellites.

THE WHITE HOUSE will attempt early in the next Congress to win approval of a science and engineering education program. President Kennedy has spoken of the need twice in the last several days and his science adviser, Jerome B. Wiesner, recently made the same point in one of his rare public addresses. Both are seen as laying the political groundwork for the manpower needs report recently issued by a special panel of the President's Science Advisory Committee (p 8, Dec. 21).

The panel recommended an annual outlay rising to \$760 million a year by 1970, for student support and facilities. The panel proposes not only enriching the stream of trained personnel into the electronics and space fields, where talent is becoming concentrated, but improving the sources that feed all the nation's technical and economic needs.

RULE ON LOUD TV ADS HANGS ON TECHNIQUES FCC ENGINEERS think they may soon come up with objective measurements of factors contributing to objectionable loudness in radio and tv commercials. FCC plans a new rule, aimed at preventing too much contrast between commercials and programs. Volume alone is a minor problem. Rapid-fire delivery, volume expression, and recording techniques seem to cause many of the complaints FCC gets about excessive loudness. When the FCC engineers can measure these factors, the Commission will enact new controls.

CAN CIVILIANS SPEND THAT MUCH MONEY?

BIDDING FOR

STOCK STARTS

SATELLITE

JANUARY 2

KENNEDY TO TRY AGAIN FOR EDUCATION ACT

COMINCO electronic materials

high purity metals, alloys, compound semiconductors, fabrications and thermoelectric cooling materials

alloy preforms

When you order Cominco alloy preforms you are assured

- a wide range of sizes and shapes exceptional uniformity • consistent accurate control of impurities and alloy
- constituents
 homogeneity throughout your alloy lot consistent dimensional accuracy
- precise doping giving you more reliable contacts, higher yields.

compound semiconductors

Indium Antimonide is available in a variety of grades with electron mobilities up to $800,000 \text{ cm}^2/\text{volt-sec}$ (78°K) and net carrier concentrations from 10^{14} to 10^{18} cm^{-3} (78°K). We supply single and polycrystalline forms to your specification.

Indium Arsenide is also available for your infra-red and Hall-effect applications.

These compound semiconductors are fabricated to precise tolerances in a wide range of sizes and shapes.

thermoelectric cooling materials

Thermoelectric cooling alloys are available as dimensioned rods and capped elements of rectangular cross section having a figure of merit of 2.8 to 3.0 x 10^{-3} per degree Centigrade. With matched elements, a \triangle T of 73°C-75°C, measured in vacuum, can be developed with the hot junction at 300°K.

special packaging

We take exceptional care in packaging your shipment to prevent contamination or in-transit damage to physical properties.

technical service

Our research and development program is continually expanding the range of high purity metals, alloys, compound semiconductors and thermoelectric cooling materials you can order. We invite your enquiries on advanced specifications.

available grades and forms of Cominco high purity metals

product	grade	bars	sheets	wire	powder	shot	rod	ribbon	preforms ³	salts
ALUMINUM	59 69	\checkmark	$\sqrt[n]{\sqrt{1}}$	$\sqrt[]{}$			$\sqrt[]{}$		$\sqrt[]{}$	
ANTIMONY	59 69	1/4 1/4			$\sqrt[]{}$	*				
ARSENIC	69	$\sqrt{5}$			\checkmark					E ²
BISMUTH	59 69	1 1 1			$\sqrt[]{}$	$\stackrel{\checkmark}{\checkmark}$	$\sqrt[]{}$			
CADMIUM	59 69	√ √4	$\sqrt[n]{\sqrt{1}}$	$\stackrel{\checkmark}{\checkmark}$	$\stackrel{\checkmark}{\checkmark}$	$\sqrt[]{}$	$\sqrt[n]{}$		$\sqrt[]{}$	\checkmark
GOLD	S ¹ 59		$\sqrt[n]{\sqrt{1}}$						$\stackrel{\checkmark}{\checkmark}$	
INDIUM	S ¹ 59 69	$\sqrt[n]{\sqrt{2}}$	*	$\stackrel{\checkmark}{\checkmark}$	$\stackrel{\checkmark}{\checkmark}$	$\stackrel{\checkmark}{\checkmark}$	$\sqrt{6}$ $\sqrt{6}$	*	*	$\stackrel{\checkmark}{\checkmark}$
LEAD	59 69	√ √4	$\sqrt[n]{\sqrt{1}}$	$\sqrt[]{}$	$\sqrt[n]{\sqrt{1}}$	$\sqrt[n]{\sqrt{2}}$	$\sqrt[n]{\sqrt{1}}$	$\sqrt[n]{\sqrt{1}}$	$\sqrt[]{}$	E2
SILVER	59 69	√ √8	$\sqrt[n]{\sqrt{1}}$		$\sqrt[]{}$	√ √8	$\sqrt[n]{\sqrt{8}}$		$\sqrt[]{}$	
TIN	59 69	√ √4	\checkmark	\checkmark	\checkmark	\checkmark	\checkmark		\checkmark	
ZINC	59 69	√ √4	$\sqrt[n]{\sqrt{2}}$	$\sqrt[n]{\sqrt{1}}$	$\sqrt[n]{\sqrt{2}}$	$\sqrt[]{}$	$\sqrt[n]{\sqrt{1}}$		$\sqrt[]{}$	

1. Standard Grade. 2. Enquiries invited. 3. Preforms are available in a range of sizes and shapes such as discs, washers, squares and spheres. 4. Zone refined semicircular cross section bars. 5. Available either in quartz break-seal ampoules for transfer in a controlled atmosphere to the desired equipment or in standard packaging as dense crystalline pieces of random size. 6. Extruded. 7. Vacuum treated. 8. Vacuum treated for low oxygen content.

COMINCO PRODUCTS, INC.

electronic materials division

933 West Third Avenue, Spokane 4, Washington Phone Area Code 509 RI 7-7103 • TWX SP311

2602


More Computers Going into

Both analog and digital types are now being used in several cities

By STEPHEN B. GRAY Assistant Editor

ELECTRONIC CONTROL of vehicular traffic has quietly grown from a highway curiosity to an everyday working tool over the past five years. Within the past six months alone, seven major installations have been added to the traffic control networks of six large cities, and more on the way.

SPEED AND LANE signals on John C. Lodge Freeway, in Detroit



TELEVISION MONITORING and traffic-control center for the Detroit freeway with confirmation panel at right

Among the latest developments are:

• Emphasis is being placed on computers. Analog, digital and combination systems are all being actively used and studied.

• New vehicle detection methods to provide computer inputs. Ultrasonics is starting to compete with radar, magnetic detectors and pressure plates.

· Growing use of radio to transmit the collected data to central control locations. Radio is often cheaper than laving cables-onethird as expensive in New York, for example.

TV MONITORS-Last May, a big closed-circuit television system began monitoring a 3.2-mile northsouth stretch of the John C. Lodge Freeway near mid-town Detroit. The freeway carries as many as 180,000 vehicles a day.

The tv system, installed by General Electric, has 14 cameras mounted on bridges crossing the freeway. Each camera has a oneinch wide-angle lens for general viewing and a six-inch telephoto lens for fine detail. The camera turrets are rotated from the control center, where they are monitored.

Freeway signs show motorists the most efficient driving speed and which lanes are open to traffic. A red \times over a lane closes it to traffic

when the lane is blocked. A green arrow means the lane is open. Entrance ramp signals regulate the amount of traffic entering the road.

The signals, actuated from the control center, are confirmed by a panel that is a miniature replica of the expressway and its speed and lane indicators. The operator, using data from traffic sensors and observing the 14 tv monitors, can change the control signals as traffic conditions change.

ANALOG COMPUTER—Pin-point data on the freeway's traffic is collected by 21 ultrasonic doppler detectors that measure traffic along the route. An analog computer keeps a simultaneous record of traffic speed, volume and occupancy for each lane.

The sensors and computer are made by General Railway Signal Company, which recently installed a similar system to monitor five miles of the Congress Street Expressway in Chicago.

This system has 34 ultrasonic detectors. Analog information is converted to digital data on punchcards. Cards are processed on a general-purpose digital computer for traffic analysis studies. Operators can anticipate traffic interference far ahead of its occurrence. Minute-by-minute averages of traffic parameters can be computed.

DIGITAL COMPUTER - Last spring, four miles of Sunset Boulevard west from downtown Los Angeles went under control of a Thompson Ramo Wooldridge RW-300 digital computer.

The computer receives information on traffic volume and movement, by phone lines, from magnetic and pressure-type detectors buried in and around the controlled section. The computer uses this data and a stored analysis program continuously to determine the optimum duration of the green lights.

PRESET TIMING - Automatic-Signal division of Laboratory for

Auto Traffic Controls

WHAT PRICE AUTOMATION?

How much would it cost to automate the traffic controls in an American city?

Any driver who has done battle with the rush-hour traffic in downtown New York City knows that there are few cities that offer more room for improvement in traffic controls.

Starting late next year, New York plans to install new traffic light systems-and computers to control them-in the lower half of Manhattan, from 59th Street to the Battery.

Cost has been estimated at more than \$10 million. With other areas in Manhattan, Bronx, Brooklyn, Queens and Staten Island added, cost would be \$21 million.

New York is considering spending \$14 million over 18 months

Electronics makes a system in which an analog-type computer continuously monitors traffic density and volume with pressure, magnetic or radar detectors.

The system selects the optimum combination of any one of six manually preset cycle lengths and several other timing factors. Data from detectors and instructions to the local intersection controllers are transmitted by a 960-Mc Motorola radio system.

An Automatic Signal installation in Los Angeles uses pressure-sensitive detectors. Interrogated every $1\frac{1}{2}$ seconds, the detectors report traffic counts to a control center in city hall. The system can handle up to 32 detectors at this speed.

A recently completed Seattle installation uses six radar vehicle detectors to control 22 traffic signals in a rural section and an industrial section. Both sections can be handled independently or synchronized. as traffic dictates.

5

Automatic Signal is also installing a system to control more than 65 intersections throughout Boston's Back Bay.

PRETIMED SYSTEM - Around Christmas, Tampa, Fla., will open a radio traffic control system. The radio portion, punched-tape programmer and coding device are made by Motorola. Traffic detectors, interrogators and special analog computer are made by Eagle Signal Company.

The Tampa system is being installed as a pretimed system, with a punched paper tape controlling a large number of predetermined cycle changes. The punched tape controls a 24-hour period. By using codes, various programs can be intermixed on one tape. Programs will automatically change for the different days of the week, or for such special situations as parades.

Planned expansion would make the system a "universal" type, by adding capability for actuated control. Various time cycles would be automatically activated as the number of vehicles passing a given intersection increased or decreased. The vehicle-count intersection controllers would also be supplied by Eagle Signal.

Lunar Seismometers Will Now Check Ocean Bottom

OCEAN-BOTTOM seismometers and recorders, for use at depths to 15,-000 feet, have been designed by the United GeoMeasurements division of United Electro-Dynamics for Scripps Institute of Oceanography. They contain a modification of UGM's lunar seismometers. A digital programmer operates the recorder at desired time intervals and provides real-time correlation of data. Upon completion of the recording, the system rises to the surface for recovery and analysis.



POTTER

Model LP-1200 High Speed Printer adds new versatility



to modern computer systems. This highperformance, extremely reliable printer provides speeds of 1000 lines per minute with a maximum of 160 columns. An optional Format Control feature permits multi-page forms or books to be printed with completely flexible horizontal or vertical format and up to five carbons.


The Potter LP-1200 reflects the engineering-knowledge gained from extensive experience and research in highspeed printing. Solid-state modular electronics enhance reliability and sturdy, simple mechanical design readily adapts to meet customer requirements.


Three models are available: LP-1200-160 (160 columns), LP-1200-132 (132 columns) and LP-1200-80 (80 columns). Write for specifications.

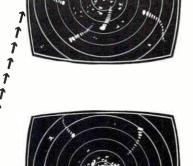


 Digital Magnetic Tape Systems
 Perforated Tape Readers High Speed Printers
Data Storage Systems

POTTER INSTRUMENT CO., INC. Sunnyside Boulevard • Plainview, New York







Ť

l

Now Multiple PPI Displays Under High Ambient Light Conditions... With GEC Scan Converter

With GEC's transistorized 6021 Scan Converter, it is no longer necessary to look at rapidly decaying PPI displays in dark surroundings. Any number of inexpensive TV monitors can be operated from one PPI source with controlled image storage time affording more reliable evaluation of displayed information.

Readily tailored to your specific requirements through its plug-in functional modules, the 6021 Scan Converter is capable of:

◆◆◆TRANSLATION of video information from one scanning mode to any other.

STORAGE and INTEGRA-TION of video information.

TIME-COORDINATE TRANSFORMATION for expansion or reduction of bandwidth.

Contact GEC for more information about conversion of radar PPI to TV, TV standards conversion or conversion of slow scan narrow band TV to standard TV or vice versa.

Qualified electronic engineers are needed for work in the field of Scan Conversion. Address inquiries to Professional Placement Manager. An equal opportunity employer.

advanced electronics at work



MICRO SWITCH Precision Switches



New! Round Lighted Pushbutton Assemblies with four lamps under display screen

MICRO SWITCH Round "Series 2" lighted pushbutton switch assemblies add a new dimension to panel design.

- Modular construction...assemble interchangeable modules without tools.
- Choose from translucent color screens or translucent white screens with color filters over four separate lamps.
- Choice of 20 different switch units.

The new round form modules match the rectangular modules (see other side of page) in size, tactile "feel", screen colors and light output. They are available as indicators only, or as operator-indicators with switch units. Switching action can be momentary or maintained (push on, push off), and with or without magnetic detent coil. Color variations in display screens and guard rings enable panel designers to code control functions. Guard rings come in two heights. Contact a MICRO SWITCH application engineer (see Yellow Pages for Branch Office) or write for Data Sheet 199.



HONEYWELL INTERNATIONAL Sales and service offices in all principal cities of the world. Manufacturing in United States, United Kingdom, Canada, Netherlands, Germany, France, Japan.

MICRO SWITCH Precision Switches



"Series 2" lighted pushbuttons in round or rectangular shape Thousands of combinations of shapes, colors, mounting barriers, switching units

The new round shape display, together with the popular rectangular shape, gives the human factors engineer unlimited panel design possibilities for visual separation of multiple functions—both control and indication.

Ē

Under each display screen are four lamps, each lamp with separate termination. Up to four colors can be projected through each screen.

Choose from 20 different switch units—including hermetically sealed and subminiature assemblies. Circuitry and electrical ratings match your requirements! Each switch has the precision and reliability for which MICRO SWITCH is known.

For engineering assistance, call a MICRO SWITCH Branch Office. (See Yellow Pages.) Write for Catalog 67.







IN CANADA: HONEYWELL CONTROLS LIMITED, TORONTO 17, ONTARIO

Controlled outlet

MV=101B. MV=0

PNEUMATIC CONTROL RESEARCH

... one of the more than 500 R&D programs under way at Douglas

This Douglas sponsored program seeks to provide the derospace industry with an all pneumatic control system which has no moving parts. Under investigation are pneumatic amplifiers, flip-flops, proportional flow devices and logic elements—the building blocks for digital computers. Experiments are being conducted in the Douglas Aerophysics Laboratory on advanced techniques in vortex control and the effects of scaling and Reynolds Number.

MV=0

Important progress has been registered. Success in this field will provide simple, light weight, low cost control systems that will operate under extremes of temperature and radiation.

Of career interest to engineers and scientists Douglas has entered into a period of greatly expanded activities in programs (like the above)

DOUGLAS

MISSILE & SPACE SYSTEMS DIVISION

An equal opportunity employer

which relate to tomorrow's technology. Outstanding positions are now open in a wide variety of fields.

AMV=10

Of interest to engineers and scientists

NV=11B. Control flow

Air Anlet MV = 91B.

We urge you to contact us regarding an important position if your background relates to any of the following: electronics, communications, aerodynamics, astrodynamics, thermodynamics, structures, propulsion or mechanical.

Send us your resume or fill out and mail the coupon. Within 15 days from the receipt of your letter, we will send you specific information on opportunities in *your* field at Douglas.

Mr. F. V. Edmonds	F-16
Missile and Space Systems Divisi	ion
Douglas Aircraft Company	
3000 Ocean Park Boulevard	
Santa Monica, California	
Please send me full informati	on on profes-
sional opportunities in my fiel	
nameering or	
cientific field	
Address	
sitys	State



Airborne Soil Analyzers Will Help Army Plan Its Campaigns

ANTENNA CARRIAGE travels in a 60-degree are inside 50-foot arch to determine best angle for measuring terrain characteristics

Four-band radar now gathers soil signatures to aid system design

By MARVIN REID McGraw-Hill World News

VICKSBURG, MISS. -- During a military campaign, a field commander may turn to an aide and ask: "What's the trafficability of the terrain in the region 10 miles beyond our right flank?"

What he means is: Is that ground mushy or hard? Can the enemy send tanks in? Will my antitank weapons get bogged down? What's the best road for my mobile missile launchers?

A new kind of radar laboratory, one that will guide the design of an airborne system to answer those questions quickly, went into operation a few weeks ago at the U.S. Army Engineer Waterways Experiment Station here.

The bistatic pulsed radar facility

Digital and Analog Computers Combined

HYBRID COMPUTER CENTER, for analog-digital simulation and control of industrial processes, has been placed in operation by Minneapolis-Honeywell. Two EAI 231R analog units and a Honeywell 290 digital computer are combined, with special sections for high-speed linkage between the units. The new center will analyze and design process control systems, evaluate operating economics of plants, and simulate complete control programs



is part of an overall study of terrain analysis. The station's Army Mobility Research Center (AMRC) is also studying infrared and other sensors.

E. B. Lipscomb, chief of AMRC's Terrain Analyzer Section, visualizes eventually a multisensor system that can be put in an aircraft.

Such a system, Lipscomb says, could perceive, register and integrate data on the makeup of terrain, to give that military field commander the regional trafficability data he needs in a hurry.

DUAL PROGRAM—Lipscomb says the project has two phases:


Primary goal of the first phase is to "fingerprint" terrain properties such as soil type, moisture content, density and other trafficability factors by examining "their electromagnetic characteristics in the ultraviolet-through-radar region of the spectrum."

This phase is being conducted in the lab under controlled conditions with prepared soil samples of known characteristics. Here the effect of varying one particular parameter, such as grain size or moisture content, on the electromagnetic reflectance and emissivity properties of various materials can be determined.

The second phase will be determining the properties of materials under field conditions. Labora-



TRANSMITTING and receiving antennas of the four-band radar system are separated for bistatic studies



SPECIMENS covered with microwave absorbers provide a zero reference. Here, workmen remove absorbers to bare specimen for reflectivity tests

tory procedures and findings will be extrapolated for field use.

AMRC began infrared sensors studies in October, 1960. Start of the radar tests followed a feasibility study by the Science Services division of Texas Instruments.

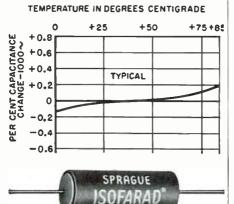
In line with phase one, the facility measures and analyzes the effects on radar of soil samples. A catalogue of terrain signatures will be built up for matching with future airborne data.

RADAR SYSTEM — The radar, called Westar (for Waterways Experiment Station Terrain Analyzer Radar), represents two major advances—reducing a complete Pband radar into a laboratory system, and making actual lab measurements with a C-band system.

TI designed and built the system to cover the K_{a} , X, C and P bands. The four-band combination was chosen because of Westar's needs.

Lipscomb's group wanted a system that would analyze soil conditions to a depth of at least 18 inches. TI's feasibility study showed that P-band gave deep penetration in wet soils, while the other three bands are useful for analyzing soils of low moisture content. Lipscomb





A new duplex plastic film dielectric developed and patented by the Sprague Electric Co. displays practically a zero temperature coefficient of capacitance over operating ranges up to +85 C. The retrace on return to room temperature is within $\pm 0.10\%$.

This new dielectric is currently being used in Sprague Electric's **ISOFARAD** Capacitors which are finding wide application in critical circuits of color TV receivers. The insulation resistance and dielectric absorption characteristics of these capacitors approach those of polystyrene film capacitors. ISOFARAD capacitors also are said to be superior to silvered mica capacitors in insulation resistance. Their tubular shape makes them more adaptable than silvered mica units for machine insertion on printed wiring boards. For practical purposes, their capacitance stability is equivalent to the more expensive silvered mica units.

Capacitor sections are of extended-foil design and are housed in pre-molded phenolic shells with plastic-resin end seals for protection against moisture and mechanical damage. Standard ISOFARAD Capacitors are rated at 500-volts d-c and are available with capacitance tolerances as close as $\pm 5\%$.

For complete technical data on ISOFARAD Capacitors (Type 145P), write for Engineering Bulletin 2073A to Technical Literature Section, Sprague Electric Company, 35 Marshall Street, North Adams, Massachusetts.

48-248 CIRCLE 200 ON READER SERVICE CARD



(Advertisement)

NANOSECOND PULSE TRANSFORMERS IN TO-5 TRANSISTOR CASES!

Sprague Type 45Z Subminiature Pulse Transformers are especially designed for use in low-power, ultra-high-speed computer circuitry.

Their TO-5 transistor cases offer several distinct advantages:

1. Another step forward in minification

- 2. Welded hermetic seal on high-density package
- 3. Increased uniformity and reliability
- 4. Compatibility with transistor mounting techniques

In order to suit various installation and packaging techniques, Type 45Z Pulse Transformers are available with standard length wire leads. Weldable or solderable leads can be furnished. Short pin-type leads for use with subminiature sockets are also available.

For complete technical information on Type 45Z Pulse Transformers, write for Engineering Data Sheet 40210 to Technical Literature Service, Sprague Electric Company, 35 Marshall Street, North Adams, Massachusetts,



reports that early radar results bear out the feasibility report.

While no existing radar was suitable for both laboratory and airborne operations, TI found its existing radars and components in the K_a , X, C and P bands could be modified from AN_TPS-21 or AN_TPS-33 radar components.

WOODEN ARCH — The 50-foot arch is laminated wood. Microwave absorbants, a high level of signalrange gating and 100-db antenna isolation, help insure that radar recordings are purely from the terrain specimens, says Allen Feder, of TI's Science Services division.

Radar echo amplitudes could overlap, just as many object images on a black and white aerial photo could have the identical grey-scale level, Feder adds. Therefore, the best way to get valuable radar signatures appears to be as functions of signal amplitudes γ for the spread of aspect angles θ from normal to grazing incidence.

To provide these $\gamma - \theta$ curves, the antennas are mounted on a carriage that travels from 30 to 90 degrees along the arc of 50-foot radius, centered on the upper surface center of the terrain material specimen.

Arc radius was set at 50 feet to insure that measurement would be made with far-field energy.

Terrain material is contained in a $12 \times 6 \times 2$ -foot cart.

The 6 \times 12-foot specimen surface dimension encloses all of the radar beam cross section at all aspect angles involved for K_a. X, and C bands. The 2-foot specimen depth represents maximum C-band penetration in saturated soils.

Normal test procedure is to fill the cart with various types of soils from different regions. Soil parameters are measured for various natural conditions. Before each test run, the specimen is covered with a microwave absorbant material to give a zero reference. Changes from the zero reference to exposed specimen run show the soil parameters.

Westar can tell terrain material specimen moisture content to 0.1 percent and read specimen temperatures to 0.1 deg C. Specimens can be prepared with grass or snow cover, or can even consist of possible lunar materials. Mines, cables and other objects can be buried in the specimens to determine their radar response. Engineering structure models can be employed for simulation studies.

AIRBORNE SYSTEM — Another objective in designing the laboratory system was to select standard radar equipment that could be modified for later airborne use.

Westar's people expect to know by next July whether a modified version of the Vicksburg radar is feasible for airborne use. If the decision is made to go airborne, it would take another six months to a year to fabricate the system.

AMRC is thinking at this stage of an aircraft equipped with radar, infrared, visible photography, and other electromagnetic sensors.

AMRC is primarily interested in military needs for a system that reliably and rapidly analyzes the top 18 inches of a region's terrain. Other potential applications are highway right-of-way surveying, natural resource surveys and perhaps systems for mapping soils on the moon from a lunar orbiting vehicle.


TELEFEEL? WAIT ABOUT 10 YEARS

NEW YORK—Prototype equipment for the "feelies" of "Brave New World" fame is at least 10 years away.

It will take that long to solve the sensing and display problems associated with feeling at remote distances, indicated T. B. Sheridan, of MIT, at the Human Factors Society meeting.

A true display would reproduce in man the tactile sensation being experienced by remote equipment. Some preliminary experiments with air jets and servo-drive rods have been made, but results are not definitive.

Another technique, translating pressure or displacement into visual readout on an oscilloscope, appears to solve some handling problems and will probably be used in initial equipment



The increased emphasis on reliability is in part the growth of our Electronic/ Aerospace industries but made vital with the manned space flight era. Though the function of an electrical component is primarily electrical or electronic, final reliability lies in the mechanical performance. In wire and cable products, for example, failures due to cut-through, abrasion, and cold-flow have been numerous; these experiences should be a basic factor in design considerations.

Through techniques in applied radiation chemistry, research emphasis at Raychem has been on mechanical integrity. The resistance to abrasion as expressed by MIL-T-5438 and comparative deformation under load characteristics per ASTM D 621 are convincing tests which confirm mechanical toughness not existent in other high temperature insulation system's.

Though spacecraft reliability represents the extreme in mechanical/electrical design needs, this same reliability is a vital part of complex groundbased systems as well.



CORPORATION REDWOOD CITY, CALIFORNIA CIRCLE 23 ON READER SERVICE CARD




RAYOLIN N HOOK-UP WIRE

LEADER IN RADIATION CHEMISTRY FOR ELECTRONIC WIRE AND CABLE







TEST CELL where Nuclear Rocket Development Station has been trying out Kiwi reactors. Assembly building is 12 miles away

CONTROL POINT for remote operation of Kinci reactors during tests

Project Rover's Long-Range Target:

But funds squeeze may slow development of nuclear rockets

By HAROLD C. HOOD Pacific Coast Editor

MERCURY, NEV. — Five days after the President's visit to the site, newsmen got their first glimpse of the Nuclear Rocket Development Station (NRDS) here. They got some eye-opening figures on Project Rover, the nation's program to develop nuclear propulsion systems for lunar and planetary flights.

• A nuclear-propelled spacecraft for a manned Martian landing, for example, would weigh one-tenth as much as its chemically propelled counterpart.

• To create a thrust of 50,000 pounds the light-weight flying reactor must produce a million btu per second, or enough energy to boil away a ton of water every two seconds.

•Electronic equipment for one flight vehicle will cost easily \$1 million.

In simplified terms, a nuclear rocket engine consists of a reactor,

ROVER SLOWDOWN IS EXPECTED

The word from Washington last week coincided with the word from Mercury, Nev. Rover will probably get \$200 million in the fiscal 1964, about half of the project's request.

Key factor in the expectation was President Kennedy's statement on his return from Los Alamos:

"The nuclear rocket, even under the most favorable circumstances, would not play a role in any first lunar landing. This will not come into play until 1970 or '71. It would be useful for further trips to the moon or trips to Mars. But we have a good many areas competing for our available space dollars, and we have to try to channel it into those programs which will bring us a result first, on our moon landing, and then to consider Mars."

Rover has to prove itself by next July before a decision will be made on extra money, Kennedy said a nozzle, and a turbopump. Liquid hydrogen is pumped from the vehicle's tank through the reactor core where it is heated to over 5,000 F in a fraction of a second. Hydrogen gas is then accelerated through the jet nozzle at a specific impulse (thrust per pound of propellant) two or three times that attainable from a chemical combustion engine.

THREE PROJECTS—Rover consists primarily of three projects— Kiwi (a flightless bird), Nerva (Nuclear Engine for Rocket Vehicle Application), and Rift (Reactor-in-Flight Test).

Kiwi provides the basic reactor technology for the entire program. Six Kiwi ground test reactors have been tested, the first in July, 1959, and the most recent last month. (The tests have been successful, by and large. For example, in a test November 30, the cracking of a thermal insulator was the only hitch, according to a NASA spokesman in Washington. Remaining problems are chiefly mechanical and materials design.)

Other tests, including a simulated water entry and a "run-tilldestruction" are scheduled over the next two years. Los Alamos Scientific Laboratory runs Kiwi.



KIWI REACTOR is prepared for testing. This one was tested November 30

Man on Mars

Project Nerva is now in early stages of component development, and will yield a rocket engine suitable for flight in outer space.


The development program for the Nerva engine differs from those for other rocket engines primarily in that all disassembly, maintenance and reassembly must be done remotely and behind heavily shielded walls. (First test-stand firing is scheduled for 1964. As many as 30 or 40 Kiwi-type reactors may be used in tests leading up to a flight model.)

Prime contractor for Nerva is Aerojet-General, with Westinghouse Electric supplying the reactor, AMF responsible for engine assembly and remote disassembly, and Bendix developing control system actuation devices. Edgerton, Germeshausen & Grier is performing instrumentation and control.

FLIGHT TESTS—Lockheed Missiles and Space Co., prime contractor for Rift, is preparing Nerva's flight test vehicle. This will demonstrate nuclear propulsion in flight as a third stage of the C-5 Saturn. In all, 10 Rift stages will be

built. Five will be shipped to NRDS for static tests and four will go directly to Cape Canaveral for

SPECIFY ARNOLD IRON POWDER CORES COMPLETE RANGE OF SIZES AND SHAPES FOR YOUR DESIGNS



Arnold offers you the widest range of shapes and sizes of iron powder cores on the market.

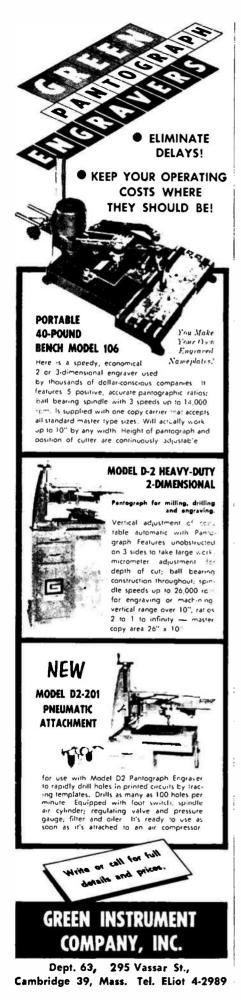
In addition to toroids, bobbin cores and cup cores—typical groups of which are illustrated above—Arnold also produces plain, sleeve and hollow cores, threaded cores and insert cores, etc., to suit your designs. Many standard sizes are carried in warehouse stock for prompt shipment, from prototype lots to production quantities. Facilities for special cores are available to order. assurance for you. No matter what shapes or sizes of iron powder cores your designs require, you can get them from a single source of supply—with undivided responsibility and a single standard of known high quality.

Arnold's superior facilities for manufacture and test also assure you of dependably uniform cores, notonly in magnetic properties but also in high mechanical strength and dimensional accuracy. • For technical data and other information on Arnold iron powder cores, write for a copy of Bulletin PC-109A.

The net result is extra advantage and



THE ARNOLD ENGINEERING COMPANY, Main Office: MARENGO, ILL. BRANCH OFFICES and REPRESENTATIVES in PRINCIPAL CITIES 2541RIA



deep-water lob shots.

First flight, expected in 1967, will carry an inert Nerva engine. The next three trajectories will include nuclear operation of the Rift stage, coast, and nuclear restart. A regular Saturn booster stage will be used, with a dummy second stage. Above the Rift stage will be a special instrument unit.

In late Rift-Nerva phases, NASA will introduce a second family of reactors of enhanced power design, called Phoebus. Phoebus will be another Kiwi-type program of ground testing.

If the budget permits, some design considerations are coming up next year. Whether Phoebus gets under way, and, in fact, whether Nerva-Rift gets a full start, depends on considerations now under way in Bureau of the Budget.

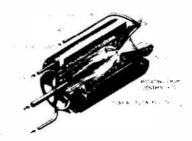
FUNDS TRIMMED—The Space Nuclear Propulsion Office (SNPO) hedges when asked how much it will spend on Kiwi, Nerva and Rift, but one spokesman referred to Rover as "a billion-dollar program." To date \$265 million has been spent. Some \$380 million has been requested for next fiscal year, but informed sources feel this will be trimmed to \$200 million. This will keep the program going at its present level, they say.

SNPO manages the three-pronged program. The office was established in August. 1961, by AEC-NASA agreement, and reports to both agencies.

ELECTRONICS PROBLEMS — In explaining some of the problems faced by his electronics designers, a Lockheed official underlines the fact that Rift must be able to operate satisfactorily in the radiation field set up by Nerva.

"Instrumentation used for conventional liquid hydrogen rockets in the past has been found to be completely unsuitable," he points out.

"Capacitance probes in liquid hydrogen tanks, for example, may be off by a factor of three in the presence of ionization produced by radiation. Another problem area is thermocouples. Since materials having significant density tend to generate heat in the presence of radiation, these may not be accurately indicating the temperature of their



CAVITY REACTOR concept being researched by NASA. Heat from core of fissioning plutonium gas would energize hydrogen propellant

surroundings. One answer is to keep the mass of components to a minimum.

"Ironically, the first time we've had no weight and size limits," he said, "we still have to miniaturize."

Signal noise introduced by radiation is a new problem for Lockheed's circuit designers. Avoiding high impedance loads has helped in some cases and regenerative feedback loops have been employed in others. The use of magnetic amplifiers, high-temperature amplifiers, and filamentless ceramic tubes is being investigated as a means of combatting the high-temperature environments anticipated. Welded module techniques are being used for most of Rift's electronics.

Phased-Array Problem Supplying 2,000 Tubes

BEDFORD, MASS.—Logistics presents one of the toughest problems in phased-array radar systems, said J. S. Cook, of Bell Telephone Labs, at an IRE meeting here. A phasedarray system might have 2,000 transmitter power amplifier tubes.

Within 10 years, when phased arrays become competitive with other systems, high-volume production of tubes will be needed and their price will have to decrease by a factor of 100—down to \$50.

Commented one engineer: "Sounds like every phased-array system will have to have a tube factory built along with it."

There is great need for components designed specifically for phased array use, said N. F. Pribble, of Bendix Radio. Attempts to adapt other components result in prohibitive cost. Pribble is design group leader of the phased-array radar for Spadats (p 7, Oct. 19).

MEETINGS AHEAD

- MILLIMETER AND SUBMILLIMETER CON-FERENCE, IRE; Orlando Section; Cherry Plaza Hotel, Orlando, Florida, Jan. 7-10.
- RELIABILITY & QUALITY CONTROL SYM-POSIUM, IRE-PGRQC, AIEE, ASQC, EIA; Sheraton Palace Hotel, San Francisco, Calif., Jan. 21-24.
- INSTITUTE OF ELECTRICAL & ELEC-TRONICS ENGINEERS WINTER GENERAL MEETING & EXPOSITION, IEEE; Statler and New Yorker Hotels, New York City, Jan. 27-Feb. 1.
- MILITARY ELECTRONICS WINTER CON-VENTION, IRE-PGMIL; Ambassador Hotel, Los Angeles, Calif., Jan. 30-Feb. 1.
- QUANTUM ELECTRONICS INTERNATIONAL SYMPOSIUM, IRE, SFER, ONR, Unesco Building and Parc de Exposition, Paris, France, Feb. 11-15.
- INFORMATION STORAGE AND RETRIEVAL SYMPOSIUM, American University; International Inn, Washington, D. C., Feb. 11-15.
- ELECTRICAL & ELECTRONIC EQUIPMENT EXHIBIT, ERA, ERC; Denver Hilton Hotel, Denver, Colo., Feb. 18-19.
- SOLID STATE CIRCUITS INTERNATIONAL CONFERENCE, IRE-PGCT, AIEF, University of Pennsylvania; Sheraton Hotel and U. of P., Philadelphia, Pa., Feb. 20-22.
- PACIFIC COMPUTER CONFERENCE, AIEE; California Institute of Technology, Pasadena, Calif., March 15-16.
- BIONICS SYMPOSIUM, United States Air Force; Biltmore Hotel, Dayton, Ohio, Mar. 18-21.
- IEEE INTERNATIONAL CONVENTION, Institute of Electrical and Electronics Engineers; Coliseum and Waldorf-Astoria Hotel, New York, N. Y., March 25-28.
- ENGINEERING ASPECTS OF MAGNETO-HYDRODYNAMICS SYMPOSIUM, IRE-PGNS, AIEE, IAS, University of California; UCLA, Beverly, Calif., April 10-11.
- OHIO VALLEY INSTRUMENT-AUTOMA-TION SYMPOSIUM, ISA, et al; Cincinnati Gardens, Cincinnati, Ohio, April 16-17.
- (NTERNATIONAL NON-LINEAR MAGNETICS CONFERENCE, IRE-PGEC, PGIE, AIEE; Shoreham Hotel, Washington, D. C., April 17-19.

ADVANCE REPORTS

INTERNATIONAL MEASUREMENTS CONFER-ENCE, ISA, et al; Slockholm, Sweden, June 1964. No specified deadline has been set for submitting papers, but in view of conference's international character, they should be submitted as soon as possible to: R. D. Douglas, Hydraulic Laboratory. Newport News Shipbuilding and Dry Dock Company. Newport News, Virginia. Subject titles include: general problems of electronics for measuring purposes; border questions on measurement and automation; instruments and methods for measuring clectrical and magnetic quantities; radio-engineering measurement instruments and methods; radioactive-radiation measurement.

WHERE WILL ELECTRONICS BE IN 1963?

find out by visiting the

th international exhibition of electronic components

FROM FEBRUARY 8-12, 1963 AT PARIS (porte de versailles)

THE GREATEST WORLD-WIDE EXPOSITION OF THE ELECTRONICS INDUSTRY

Components, tubes and semiconductors, measurement & control instrumentation electro-acoustical equipment



Send Now For Full Details

FEDERATION NATIONALE DES INDUSTRIES ELECTRONIQUES

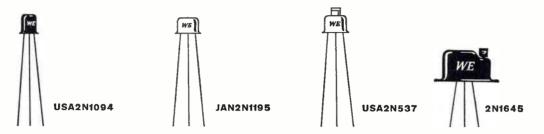
23, rue de Lubeck, Paris-16e-Tel: PASsy 01-16

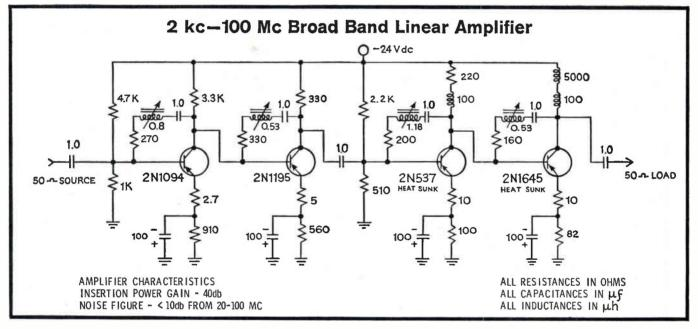
international _{rd} symposium on quantum electronics

Under the auspices of the French Section of the I.R.E. and the S.F.E.R.

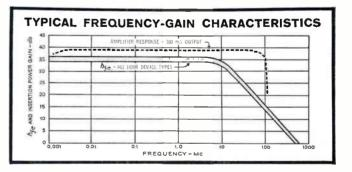
From FEBRUARY 10-15, 1963 MAISON DE L'UNESCO Information: 7, rue de Madrid—Paris 8e

From Western Electric – Laureldale A COMPLETE FAMILY OF WELL-MATCHED, HIGH FREQUENCY TRANSISTORS





DEVICE CHARACTERISTICS					
	USA 2N1094	JAN 2N1195	USA 2N537	2N1645	
f _t (typical) Mc	650	550	600	600	
REh _{ie} (typical) ohms	100	60	45	25	
C _{cb} (dir) (typical) pf	1.5	2.3	2.2	10	
h _{fe} (typical)	50	45	25	65	
BV _{CBO} min vdc	-30	30	30	-35	



The four germanium transistors described above may be purchased in quantity from Western Electric's Laureldale Plant. For further technical information, price, and delivery, address your request to Contracting Department, Room 102, Western Electric Company, Incorporated, Laureldale, Pa. Telephone—Area Code 215—929-5811.


LAURELDALE PLANT

MAKER OF ELECTRON PRODUCTS

Western	Electric
MANUFACTURING AND SUPPLY	UNIT OF THE BELL SYSTEM

electronics

December 28, 1962





HOW GOOD ARE THIN-FILM TRIODES?

Impact of active thin-film devices can be gaged from current progress. Comparisons are made of performance capabilities and of problems in fabrication and use

By W. TANTRAPORN Electronics Laboratory, General Electric Company, Syracuse, New York

THIN-FILM TRIODES may ultimately provide a variety of performance characteristics for use in microminiature electronic circuits. For example, the space-chargelimited type should provide the highest operating frequencies and be the least noisy of these devices. Comparable performance can be expected from field-effect triodes in thin-film form, and they should be

the easiest to fabricate and the most versatile. Although the hotelectron triode will be limited to operation at lower frequencies and will probably be the most temperature-dependent, it is expected to be better able to withstand radiation.

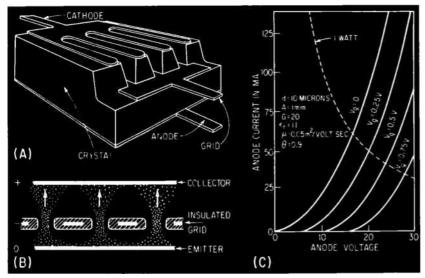
Much theoretical and experimental work with new triodes has been reported during the past two years.¹⁻⁸ Many of these triodes contain semiconductor single crystals and are not amenable to present thin-film techniques. If those triodes that can be fabricated in thinfilm form are logically classified, their expected performance capabilities can be compared.

Basically, a thin-film triode consists of three electrode terminals that are separated from each other by semi-insulating materials. Insulation requirements are dependent on the operating mechanisms. The mechanism by which the control electrode influences current between the other two electrodes can be used to classify thin-film triodes. On this basis, thin-film triodes can be placed in any of three classes: the spacecharge-limited or analog triode and the hot-electron triode and fieldeffect triodes.

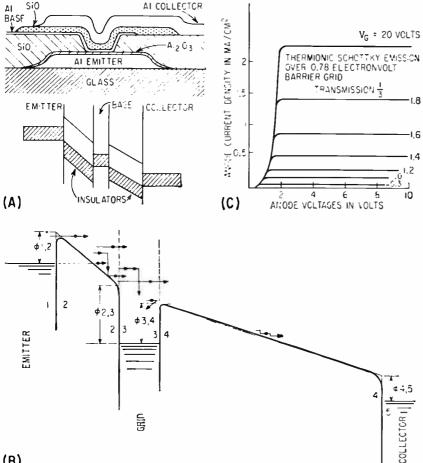
SCL TRIODE—A field must be established in the space-charge-limited triode between two electrodes in such a way that space-charge neutrality does not hold. This condition is possible in a wide band-gap insulator with the emitter electrode forming a low contact barrier

against the insulator. Such a space charge in the solid is thus similar to the space charge in the vacuum tube except for the different nature of the mobilities.

If a metallic line grid is then in-



SINGLE-CRYSTAL type space-charge-limited triode (A) has been adapted to thin-film form (B). Triode characteristics (C) have been predicted theoretically—Fig. 1



(B)

HOT-ELECTRON triode (A) is shown as originally conceived. Emergy diagram (B) is for hot-electron triode for which theoretical characteristics (C) are expected—Fig. 2

serted between the two electrodes to form a blocking contact with the insulator, the grid will function similarly to the grid in a vacuum tube. Since the spacing of the electrodes needed to achieve the spacecharge condition is in the micron range, thin-film techniques can be used to fabricate the device. Grid fabrication is difficult, however, since the grid must be in the form of thin lines spaced about 1 micron apart within the insulator film and forming blocking contacts against the insulator.

single-crystal type space-Α charge-limited triode² is shown in Fig. 1A. A space-charge-limited triode with single edge grid was demonstrated as early as 1959.1 A present-day thin-film adaptation of the triode is shown in Fig. 1B with insulating layers replacing the blocking contacts. A blocking contact is difficult to achieve between a thin line and the semi-insulator, which is CdS.

Theoretically, the triode characteristic is expected to be similar to that shown in Fig. 1C. However, the parameters used are optimistic even for the single crystal CdS. The more critical parameters are the mobility of 500 cm² per volt-second and the trap density of less than 10"/ cm³, which cannot be obtained in the polycrystalline state. However, the space-charge condition can be established at small mobility and large trap density by increasing the electric field. Thus it should also be obtainable by decreasing the distance between the electrodes. Spacecharge-limited current has been observed in some carefully prepared CdS thin films a few microns thick.

SCL PERFORMANCE --- Although the space-charge effect cannot be easily calculated, it is regarded as beneficial in reducing noise within the device compared with other devices operating at the same temperature." Since it is a majoritycarrier device, temperature dependence should be small.10

Voltage gain in a thin-film SCL triode will probably be about 10. Current gain should be large because of the small grid current. Power gain of about 10° is not unlikely, although actual power level may be small if trap density of the material (CdS) is large. For high

density of shallow traps, however, the SCL triode is expected to have better frequency characteristics. Triode performance is limited by trapping relaxation time at lower frequencies but becomes better at higher frequencies as the signal modulates only the untrapped charges. Finally, frequency is limited by transition time. Gain-bandwidth product is thus given by the reciprocal of transition time and is about 10° cps if anode voltage is 100 volts, spacing is 5 microns and mobility is 3 cm² per volt-second.

HOT ELECTRON TRIODE-Con-

siderable interest was first aroused by the hot-electron triode, followed by confusion and finally disappointment. The device as originally proposed³ is shown in Fig. 2A. It was first assumed that electrons left the emitter and entered the grid by a quantum tunneling mechanism.

Another hot-electron triode was reported⁴ that was assumed to work on the same emission mechanism but with the collector portion replaced by a germanium single crystal and an ohmic electrode. It was later pointed out[®] that current emission was more likely the result of the Schottky thermionic process than of quantum tunneling. Finally it was proved that operation of the triode must depend on another mechanism that is facilitated by the presence of pinholes. This mechanism is now being investigated by the originators of the triode, which is now called the metal interface amplifier. This triode, which is not a hot-electron triode but a field-effect triode, does not fit into the classifications established in this article. It uses a semiconductor single crystal and is not a thin-film device as it is here defined.

An energy diagram of the hotelectron triode is shown in Fig. 2B, which also shows relevant processes. Best operation of this device is achieved under the following conditions: For high emission and to reduce temperature dependence, $\phi_{1,2}$ should be approximately equal to zero. For hot electron transfer through the grid layer, $\phi_{2,3}$ should be about 1 electron volt and should be greater than $\phi_{3,4}$. Thickness of layer 3 should be about 100 angstroms (continuous film). Finally, $\phi_{3,4}$ should be greater than $\phi_{4,5}$, which should be approximately zero for best collector efficiency.

Experimental evidence was recently reported' of hot-electron transfer across a thin metal film. Unfortunately, a semiconductor (germanium) collector was used in these experiments, although the same function could be accomplished in principle with a thin insulator layer with a strong bias. The state of the art of the hotelectron triode is thus represented by hot-electron transfer into the semiconductor crystal, and the problem in the future will be to fabri-

Triodes	Field Effect	Space-Charge Limited	Hot Electron		
Structures	Semiconductor film of micron thickness. Electrodes on semiconductor surfaces	Semiconductor film of micron thickness between anode and cathode. Fine-line grid embedded in space between	Consecutive layers of emitter metal, emitter insulator, grid metal, collector insulator, collector metal. First two, last two or both may be replaced by semiconductor and ohmic contact		
Feasibility	Proven experimentally	Predicted theoretically with preliminary experimental support	Predicted theoretically with experimental proofs for some triode parts		
Achievement Dates	1961	1962–63	Late 1963		
Anticipated Problems	Optimizing dimensions, developmental improvements	Isolated fine-line grid with spacings about 1 micron	Electron transfer across grid layer difficult in complete structure		

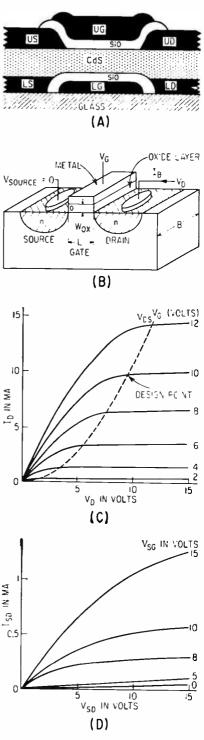
STATE OF THE ART IN THIN-FILM TRIODES-TABLE I

EXPECTED THIN-FILM TRIODE PERFORMANCE—TABLE II

Triode	Field Effect	Space-Charge Limited	Hot Electron
Mode of Operation	Voltage controlled, best with positive grid bias. Input resistance 10 ⁶ ohms	Voltage controlled, best with negative grid bias. Input resistance 10 ⁶ ohms	Current controlled, positive grid bias required. Input resistance 1–100 ohms
Frequency Limit	About 10 [®] cps (limited by transition time)	10 ⁸ –10 ⁹ cps (optimized capacitance versus transition time)	10 ⁶ –10 ⁷ cps (limited by input shunt capacitance)
Main Features	Ease of fabrication, high gain-bandwidth product, versatility (- or + gate)	High gain-bandwidth product, temperature insensitivity, low noise	
Limitations	Reproducibility difficult because of critically small spacings	Grid structure fabrication difficult	Operation limited to low frequencies, temperature dependent, noisy (noise figure about 15 db)

cate a thin-film structure that has and can maintain the barrier heights prescribed.

CHARACTERISTICS — Operation of hot-electron triodes having insulator films of 20 to 1,000 angstroms will necessarily be near the



FIELD-EFFECT triode has geneval configuration at (A). Charge redistribution process was assumed for suggested triode (B) with predicted performance (C), which is similar to results (D) at this laboratory-Fig. 3

breakdown condition and will have to be current-controlled. Current gain is less than unity because of absorption of the hot electrons by the grid layer. The power gain that is possible is therefore the result of voltage gain, which is not expected to be large. Power gain of about 100 is considered high if transfer of hot electrons is about 10⁻¹. Theoretical characteristics for likely parameters are shown in Fig. 2C.

Because of the extreme nonlinearity in the current-voltage relationship of the emitter-grid section, input resistance at the operating point will probably be about 100 ohms or an order of magnitude either way and will be shunted by the input capacitance. For an alumina film 20 angstroms thick, capacitance is about 10" farad per mm^a. The input section thus limits operation to an upper frequency limit of about 10^e to 10^e cps. Although frequency capabilities are lower in the hot-electron triode, this limitation is compensated by its greater resistance to radiation. The thin film becomes essentially a massless absorber of radiation. Tests indicated that thin films are not affected by radiation corresponding to the stronger Van Allen belt.

Temperature dependence of the hot-electron triode will be dominated by emission $e \exp (-\phi_{1/2}/$ kT). Noise figure is expected to be high, represented by a hot-electron equivalent temperature about 40 times room temperature. These disadvantages of the hot-electron triode contrast with the SCL triode.

FIELD-EFFECT TRIODE - The only thin-film triode in the three classes that is presently operational is the field-effect triode." In this device, the control electrode affects the number of free carriers in the space between the other two elecrodes. The predominant mechanism operating in this type triode is not presently clear. The effect may be on emission efficiency, the relocation of free charges from an irrelevant to the relevant region or the freeing of trapped charges in the semi-insulator thin film. The mechanism is now being studied in experiments at this laboratory with the aim of controlling or improving it.

The general configuration of the

field-effect triode is shown in Fig. 3A. The charge-redistribution process was assumed for one triode having the suggested configuration shown in Fig. 3B and the predicted performance shown in Fig. 3C. In the Weimer triode, the gate electrode was on the opposite surface from the source and drain electrode.

The results of one phase of the work at this laboratory is shown in Fig. 3D, which indicates the close similarity to the reported results of Weimer and the predicted curve of Ihantola. The results also indicate a trap-emptying mechanism.

Without a definite model, the limits of field-effect triode performance cannot be predicted. However, anticipated performance capabilities based on the reported experimental results should be comparable to those of the SCL triode.

Fabrication is relatively simple. However, producing identical samples may be difficult because of the critically small spacings (microns).

An attractive feature of the fieldeffect triode is its flexibility. It lends itself to various combinations of electrode positions, dimensions, electrode materials and large ranges of current and voltage, and various electrical configurations.

The state of the art in thin-film triodes is summarized in Table I. Expected performance is provided in Table II.

REFERENCES

W. Ruppel and R. W. Smith, A CdS Analog Diode and Triode, RCA Rev.
 p. 702, Dec. 1959,
 C. T. Wright, A Proposed Space Charge Limited Dielectric Triode, J Brit IRE, 20, p. 337, May 1960. See also Solid State Electronics, 2, p. 165, March 1961.
 C. A. Mead, The Tunnel Emission Amplifier, Proc IRE, 48, p. 359, March 1960. See also J Appl Phys, 32, p. 646, 1961.

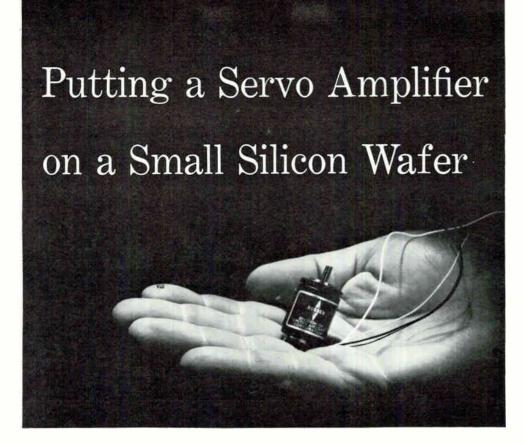
1961.

(4) J. F. Spratt, et al, Hot Electrons in Metal Films: Injection and Collection, *Phys Rev Let*, 6, p 341, 1961.
(5) J. M. Lavine and A. A. Iannini, Current Gain in the Metal Interface Amplifier. *Proc IRE*, 50, p 1688, July 1962.
See also R. N. Hall, Current Gain in Metal-Insulator Triodes, *Solid State Electronics*, 3, p 320, 1961.
(6) P. R. Entage and W. Tantraporn, Schottky Emission Through Thin Insulating Films, *Phys Rev Let*, 8, p 1534, June 1962.
(7) D. Kahng, A Hot Electron Transistor, *Proc IRE*, 50, p 1534, June 1962.
See also D. V. Genpert, A Metal-Base Transistor, *Proc IRE*, 50, p 1527, June 1962.

(8) P. K. Weimer, The TFT-A New film Transistor, Proc IRE, 50, p

(8) P. K. Weimer, The TFT—A New Thin-Film Transistor, Proc IKE, 50, p 1462, 10ne 1962.
(9) S. Seely, "Radio Electronics," Mc-(Iraw-Hill Book Company, New York, p 146, 1956. See also ref 2, (10) A. M. Conning, A. A. Kayali and G. T. Wright, Space-Charge-Limited Dielectric Diodes, J Inst EE, 5, p 595, 1959, (11) W. Tantrapora, Non-Tunneling Hot Electron Triode, 1962 IRE-ALEE Solid State Device Research Conference (abstract in Trans PGED).
(12) H. K. J. Ihanatola, Tech Rep 1661-1, Solid State Electronics Laboratory, Stanford Univ, August 17, 1961.

MOLECULAR SERVO amplifier, on fingertip, packs enough power to drive a size 8 servo motor



Inside-out transistors are key to high-power output of a molecular servo amplifier

By M. W. AARONS, Norden Division, United Aircraft Corp., Norwalk. Conn.

MOLECULAR SERVO amplifiers with enough power to drive a servomotor are diffused into a thin silicon wafer only 3-inch diameter. These analog units are the result of several new molecular electronic techniques developed to simplify fabrication and to enable the output stage to deliver a sizable amount of power. An important result is the topological inversion of the transistor structure to achieve extremely low saturation resistance. The geometry of conventional transistor structures was altered by turning the transistor inside-out. It is difficult to use conventional geometry, with all contacts in the same plane and extract the power required.

The amplifier is direct-coupled, class A and contains almost four dozen components. Rated power output is 1.5 watts. All circuit connections are deposited on a passivated surface. The transistors can sustain 75 volts and deliver up to 200 ma into size 11 and size 8 servo motors.

CIRCUIT—In Fig. 1A, transistors Q_1 through Q_1 form a differential high impedance voltage preamplifier. Transistors Q_5 and Q_6 are emitter follower driver stages, which are zener diode coupled to the push-pull power output stages Q_7 and Q_8 . Re-

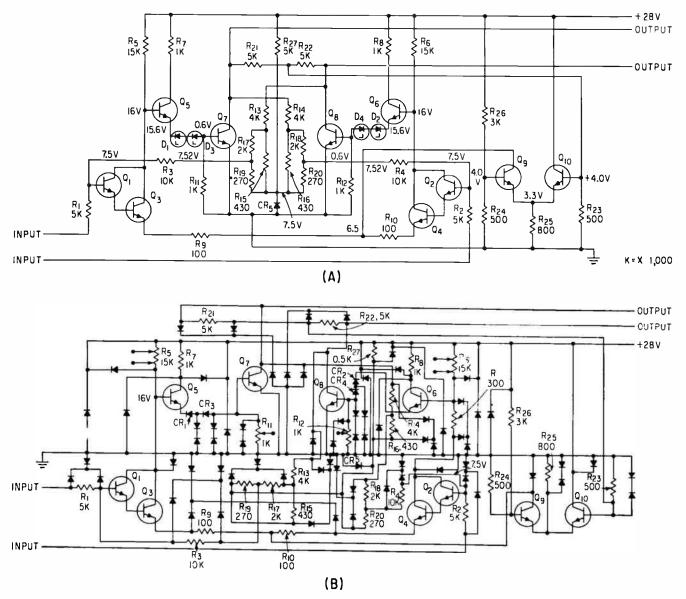
NEW APPLICATION OF MOLECULAR ELECTRONICS

To date, most molecular electronic devices have been digital. And they handle relatively low power. This unit is an analog device and can provide enough power to drive standard size servo motors. In fact, the amplifier has driven 3watt motors sistors R_{11} and R_{12} provide thermal stabilization for the power stage and guarantee that the zeners are broken down.

Open-loop gain of the differential forward amplifier Q_1 through Q_8 is greater than 2,000. The closed-loop gain, however, is determined by resistor ratios in the differential feedback network: R_1 through R_4 and R_{13} through R_{23} . The overall gain is precisely specified to be 200 by this technique.

Direct-current operating points are stabilized by the common-mode feedback amplifier consisting of Q_{\bullet} and Q_{10} with resistors R_{21} through R_{20} . The signal across the output is differentially summed by R_{21} and R_{22} cancelling the a-c components. The d-c component is then amplified and applied to the emitters of the differential input Darlington pair.

The method of isolation, which consists of back-to-back junction surfaces, alters the actual circuit



BEFORE AND AFTER. Schematic (A) is the original circuit of the serve amplifier. When it is fabricated on the silicon wafer, circuit (B) results because of distributed diode planes introduced by the substrate—Fig. 1

operation by inserting distributed diodes in a complicated manner within the circuit, Fig. 1B.

TRANSISTOR DESIGN — Since the circuit must deliver sizable amounts of power, the output stage received a great deal of attention. In conventional power transistors the bulk of the collector body is of low resistivity. Modern n on n^* epitaxial planar diffused devices are examples of this geometry. In crystal circuits it is difficult to achieve this result and maintain a collector breakdown of 120 volts. The motor that the circuit drives requires 94 volts peak-to-peak and 120 milliamperes peak current.

To solve the problem of low collector resistivity, 200 to 1 scale models of planar power transistors were constructed. Emitters and collectors were made of aluminum foil using tape to mask surfaces between collector pads. Solutions of NaOH were mixed in different concentrations to simulate substrate material of 1, 2, 3 and 4 ohm-cm bulk resistivity. The depth of the solution was varied in 0.1-inch increments, simulating 0.5-mil variations in the depth of the collector region. The models were also modified to vary the length of emitter and collector junctions, and the separation of these junctions. A successful topological inversion of the power transistor structure was achieved as a result of data obtained from these models.

INTERCONNECTIONS — A set of rules was developed so that the

complex circuit could be translated into the best arrangement of the elements within the crystal. These rules eliminate interconnection crossovers and require that elements with critical interconnection lengths be close together.

Because the program involved placing an entire electronic system in one crystal of silicon, it was necessary to determine whether process technology was sufficiently advanced to enable initial good yields. Therefore, a layout that dissected the amplifier by symmetry into four distinct circuits, Fig. 2, was chosen. An interconnection scheme was developed that allows a choice of assembly methods depending upon test results of the individual wafers.

The first choice was to intercon-

nect within each independent circuit then dice the wafer to pick and choose the best circuit of each category, Fig. 3. The four 100-mil square chips are then mounted on the same header. Ball-bonded wire connections between chips complete the amplifier.

The second choice was to interconnect within and between four adjacent circuits by deposited aluminum and dice the wafer into complete amplifier chips, Fig. 4. The decision of which way to go is made by electrical tests after ohmic contacts are alloyed to the crystal.

FABRICATION—Circuits are produced from two types of material. The first type consists of a 20 ohmcm p-type crystal upon which is grown a 1-mil 2.5-ohm-cm n-type epitaxial layer. The second type is a bulk 2.5-ohm-cmn wafer. Processing of the second type is described since the steps are typical of both.

The wafer is lapped and polished to a 4.5-mil thickness. Then a 25,-000 angstrom thickness of steam oxide is grown and subsequently etched away. This step removes work damaged crystal layers and vields a smoother surface than mechanical polishing. A 10,000 angstrom thickness oxide is now grown and photoresisted to produce isolation moat contours. Boron from a tribromide source is deposited (C. approximately 10²¹ atoms per cm³) and simultaneously diffused from top and bottom, thus creating n regions that are isolated by back-toback junction planes. The bases of the transistors, the p part of diodes, and all resistor networks are diffused from a boric-acid source. The predeposition is controlled so that a sheet resistivity of 250 ohms per square is maintained. The next step is to diffuse all emitters, make n^* contact areas in the collector regions, and complete the zeners. A phosphorus pentoxide process is employed for n^* deposition.

Holes are then etched into the oxide where contact to the crystal is desired. Aluminum is evaporated over the entire wafer and subsequently etched completely off the oxide. The aluminum is spike-alloyed into the crystal. Regrowth of p material in the collector regions are prevented by the n^* diffusion. Interconnection of elements is ac-

complished by a similar procedure of deposition and removal. The aluminum leads are vacuum baked at 500 C to alloy the aluminum into the surface of the oxide layers.


Careful attention to the porosity of the photoresist is maintained throughout to prevent development of pinholes in the oxide. The KPR (Kodak photoresist) is monitored in a crossed Nicol prism arrangement, for small particles and filaments. Impurities reveal themselves by depolarizing light that they scatter. Oxides are routinely checked by exposure to chlorine gas at 950 C. Pinhole counts range between 0 and 10 per wafer.

After dicing, mounting and lead attachment, the circuit is electrically evaluated. The good units are cleaned in deionized water and vacuum baked for 1 hour at 300 C. Hermetic sealing is accomplished by electron-beam welding.


TESTING—To evaluate the servo amplifier functionally, a controlled 400-cps input signal is coupled to the amplifier through a ratio transformer. The input signal is measured both rms and peak to peak. Output of the amplifier is fed into a tuned servo motor, whose primary is open so that the load simulates stalled conditions. The rms output from either Q_{-} or Q_{+} to ground is then measured. Peak-to-peak output voltage is measured across the motor windings.

Transfer characteristics of the amplifier are determined by adjusting the ratio transformer and reading input and corresponding output voltages. The rms output is only read across half of the output; however, the two halves are 180 deg. out of phase so that they can be added linearly to obtain the total rms output. Quiescent current is approximately 60 ma per power transistor with an additional 10 ma in the B+ circuit. The current swings between 0 and 120 ma, while the rms into the motor winding is 36 volts for a 28-volt supply.

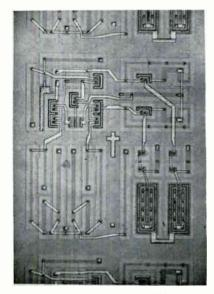
This paper represents the work of a team of scientists and engineers at Norden, who have been supported by United Aircraft Corp. and the Navy Bureau of Weapons. The work was sponsored by the Bureau of Naval Weapons under contract NOw-61-1053-C.



FOUR CIRCUITS comprise the complete amplifier. Here they are shown without interconnections— Fig. 2



CONNECTIONS within each individual circuit are made first. Then the circuits are tested to determine the next step in fabrication—Fig. 3



COMPLETED servo amplifier with all interconnections—Fig. 4

New Design Concept Reduces

High-power klystron tube uses electrostatic focusing of electron beam instead of conventional solenoid or permanent magnet. First model of an S-band klystron produces 15.5 Kw peak power with an efficiency of 25 percent. Multimegawatt tubes at L-band are contemplated


By S. R. MECHTEL and A. MIZUHARA Research Laboratory, Litton Electron Tube Corp., San Carlos, California

THE CONVENTIONAL klystron amplifier is valuable for amplification of r-f signals at uhf and microwave frequencies. It is used widely in radar, communication, navigation and guidance, particle accelerators and television transmission. It is the only device that offers the combination of high gain, high power, good efficiency and long life at these frequencies. Klystrons are relatively insensitive to load changes and retain high efficiency and gain over a wide range of voltages. Other features of klystrons are their simplicity, ruggedness and suitability for mass production.

One of the disadvantages of highpower klystrons is that they require a strong magnetic field in the axial direction for focusing the electron beam. This field is usually generated by an electromagnet, and less frequently by a permanent magnet. Either way the weight and volume of the magnets is many times that of the tube itself. The permanent magnet also produces a stray magnetic field, which may interfere with other equipment and the solenoid requires a power supply that is inherently heavy and bulky and reduces the overall efficiency. Both the electromagnet and the permanent magnet add to the initial cost.

Elimination of focusing magnets would be highly desirable, especially in mobile, airborne and space systems where space and available power are at a premium, and weight must be kept at an absolute minimum. The application of a conventional klystron is also limited by its focusing magnets in phased-array radar, in which the tubes must be packed densely.

It has been known for a long time that electron beams can also



be focused by electrostatic fields. This is done successfully in cathoderay tubes and electron microscopes. However, in attempting to use the same principle in a klystron amplifier, the problems encountered are incomparably more difficult. This is due to the high current densities within the beam of a klystron.

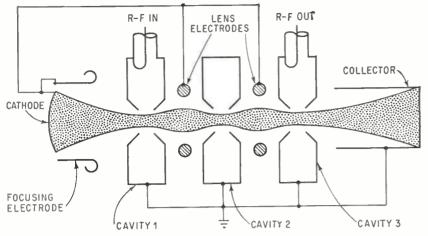
FOCUSING—The focusing scheme of the newly developed electrostatic klystron incorporates Einzel lenses. Figure 1 shows an electrostatically focused klystron. The dimensions of the lens system were chosen so that optimum operating performance is achieved with the lens voltage equal to the cathode voltage. This allows the lens electrode to be internally connected to the cathode; therefore, no extra power supply for the lens is required; that is, single voltage operation of the tube is possible. Such an electrostatic klystron retains all the favorable characteristics of a conventional, magnetically focused klystron without the handicap of the magnets.

Figure 2A shows the r-f output of the tube plotted against r-f drive power at a beam voltage of 20 Kv. In Fig. 2B, the saturated r-f output power is given as a function of the beam voltage. Finally, Fig. 2C illustrates the variation of efficiency with the beam voltage. As the curves of Fig. 2 show, the behavior of the tube is the same as that of a conventional klystron.

POWER—The average power of 850 watts, given in the table, was

KLYSTRON weighs only five pounds, which is about 3 percent of the weight of a conventional klystron with magnets

KLYSTRON WEIGHT



ELECTROSTATICALLY focused klystron, with lens electrodes connected internally to cathode, eliminating extra power supply for lens—Fig. 1

measured when the body of the tube was cooled by a small air blower. With liquid cooling, a much higher average power should be achievable. Furthermore, it is hoped that by improving the electron optics of the tube, its efficiency can be raised to 35 to 40 percent.

The weight of the first experimental klystron was fifteen pounds. The photo shows the latest, fixedtuned version of the tube, which weighs only five pounds. The weight of the electrostatically focused klystron is only about three percent that of a comparable conventional

RESULTS

This new concept drastically reduces the weight and volume of the high-power klystron, and will be of interest to the military equipment designer.

The first tube made of this type was a 3-cavity klystron for moderately high power levels at S-band. The results achieved are Frequency 3.125 Mc Beam Voltage 22.5 Kv Beam Current 2.8 amp **R-F** Output 15.5 Kw peak 850 W average Power Small Signal Gain (nonsynchronous tuning) Saturated

Gain	23.5 db
Efficiency	25 percent

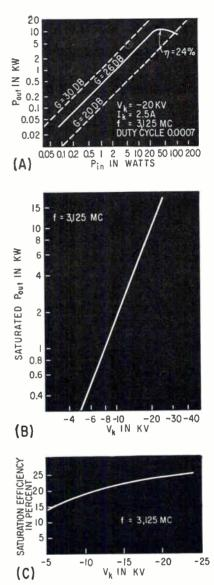
klystron with its magnets.

Considerably higher power than the 15 Kw obtained from the experimental model is possible. By scaling the present tube to a beam voltage of 100 Kv, an r-f output power of nearly 1 Mw can be expected at Sband. At lower frequencies, such as L-band, a multimegawatt electrostatically focused klystron seems feasible. Higher gain can be achieved by simply increasing the number of cavities.

USES—The new type of klystron amplifier seems especially suitable and important where weight and volume of the tube must be kept at a minimum and stray magnetic fields cannot be tolerated. Applications include radar and communication systems in airborne and mobile applications. The klystron should also prove useful in future satellite and space vehicles, with the advent of nuclear power supplies that are now under development.

One feature of the klystron that can be exploited in certain applications is its ability to be self-supporting on its output waveguide flange. This can be used advantageously where the klystron is mounted directly at the focal point of the antenna; for example, in radar, communications, navigationguidance, active radio astronomy and telemetry systems.


Perhaps one of the most important applications for the electrostatically focused klystron is in



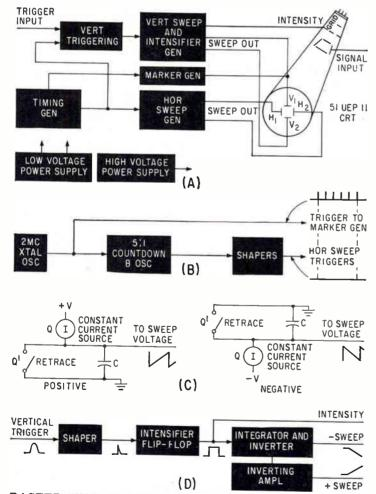
PERFORMANCE CURVES: power output and beam transmission versus r-f power input (A); saturated power output versus cathode voltage (B); efficiency versus cathode voltage (C)—Fig. 2

phased-array radar systems. Because the kylstrons are compact and have no magnetic fields, they can be placed side by side with no interaction between tubes. Since the klystron is simple in design and suitable for mass production, the initial cost of such a phased array radar system should prove to be economically practical.

The authors acknowledge the support given by the U. S. Naval Ordnance Test Station, China Lake, California, during the first phase of the work.



RASTER oscilloscope such as this can be used in any application where the time intervals between various events is required



RASTER SYSTEM for new compact oscilloscope (A); and details on timing generator (B), horizontal sweep generator (C), and vertical sweep and intensifier (D)—Fig. 1

Use RASTER

By RICHARD P. RUFER WILLIAM A. KARLOTSKI, Lawrence Radiation Lab., Univ. of California, Livermore, Calif.

RASTER OSCILLOSCOPES have been used to measure detonation velocities in high explosives and a basic design has been developed.¹ The design incorporates into a compact package all the circuits and hardware to generate the raster display. It uses transistors. The power consumption is only 100 watts, a considerable advantage over designs using vacuum tubes as active elements.

The design reliability, proved by life tests of over 5,000 hours, shows that silicon transistors can be safely operated at the high voltages needed in cathode-ray-tube deflection systems. The oscilloscope is shown in the photo.

DESIGN—In measuring time intervals, the end points are represented by pulses that could trigger digital time-measuring equipment. However, the amplitude and shape of the pulses may not be accurately known and an analog system such as the raster scope is needed. The design covers time intervals from 0.5 to 100 microseconds, and has a time resolution of 0.05 microsecond.

Complete use of transistors provides reliability, low power consumption, and small size. Good performance is obtained because the subassemblies can be mounted physically near the crt, thus reducing critical lead lengths. Because the design imposed by the crt requires that high voltages be handled by the transistor circuits, silicon mesa transistors are used throughout.

In many of the circuits the transistors operate in the avalanche mode, enabling them to handle reliably high voltages and generate high speed pulses.²

Batteries provide a stable source

OSCILLOSCOPES

for Faster Time Measurements

vides the scanning voltage to deflect

the beam vertically. A push-pull

130-v sweep voltage is required.

Test oscilloscopes using tv-type scanning make optimum use of the crt face in displaying high-resolution time-interval measurements. This compact oscilloscope uses transistors, diodes and tunnel diodes for all stages

for the sweep-circuit power supply and are isolated from ground.

DISPLAY—Usually a raster oscilloscope requires a crt with 3 sets of deflection plates, 2 sets presenting the raster display, with the timed pulses applied to the third set. This third set of plates makes the crt versatile since there is isolation between raster scanning and pulse display. The raster system is outlined in Fig. 1A.

The basic horizontal scanning rate for this design is 400 Kc, controlled by a 2-Mc crystal oscillator. The 2-Mc oscillator output triggers a blocking oscillator, which counts down by five to produce the 400-Kc timing pulses for the horizontal sweep (Fig. 1B).

The 2-Mc oscillator output triggers the marker generator which generates time-mark pulses used to time the display accurately. These time-mark pulses are applied to the vertical plate and their rise time, width and fall time are short so that there is minimum interference between the timing pulse and the pulses being timed.

The horizontal sweep generates a push-pull ramp voltage to produce the horizontal scan. The voltage swing is ± 130 v and special silicon mesa transistors are used. To provide the horizontal sweep a capacitor is charged with a constant current (Fig. 1C). Transistor Q operates in the common-base mode and provides a constant charging current for sweep capacitor C.

Transistor Q' discharges C to provide the sweep retrace; Q' is driven at a 400-Kc rate by a continuous pulse train from the timing unit.

The vertical sweep circuit pro-

The crt is biased to cutoff except during the vertical sweep interval. An intensifier pulse turns on the beam when the vertical sweep starts. Vertical sweep is combined with the intensifier gate generator (see Fig. 1D). The shaper provides a latching function that prevents double pulsing of the vertical sweep. The input trigger pulse is shaped and triggers a monostable multivibrator. The on time of the multi determines the time the display is intensified. On time is variable, covering a range of 25 to 100 µsec. Amplitude of the intensifier pulse is approximately 100 v. The intensifier pulse is integrated to provide the negative ramp voltage for the vertical sweep. A gain-of-1 inverter provides the positive ramp voltage for the pushpull deflection system. The intensifier multivibrator uses an avalanche triggering system to improve the turn-on time of the intensifier pulse.

Trigger input to the vertical sweep circuit is provided by an amplitude discriminator. The circuit also synchronizes the vertical trigger pulse to the horizontal trigger pulse so that the display on the face of the tube will be stationary, making it easier to focus the display.

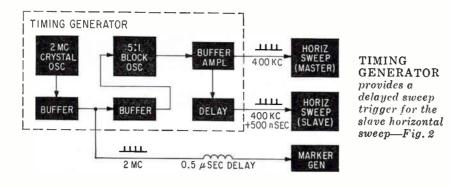
If a pulse to be timed occurs during the retrace time of the horizontal sweep, it is difficult to measure. To overcome this problem, another indicator is used, whose horizontal sweep is delayed in time. This other indicator called a slave, has all of its functions in parallel with the master except the horizontal sweep.

The timing generator provides a delayed sweep trigger for the slave horizontal sweep. A block diagram of the timing of the horizontal sweeps is shown in Fig. 2. --

CIRCUITS-To facilitate maintenance, most of the electronic func-

WHY A RASTER SCOPE?

Conventional oscilloscopes measure rise times and pulse widths precisely and easily. However, for measuring time intervals between pulses, sweep linearity imposes a basic limitation. If better than 3-percent measurements are required, a raster type scan has an advantage in that it increases time resolution capabilities by the number of total scanning lines in the raster. This article describes a transistor raster oscilloscope for making such high-resolution time-interval measurements



tions are performed with circuits fabricated on printed-circuit assemblies. Major circuit functions may be replaced as a unit.

The timing generator is shown in Fig. 2 and in Fig. 3. Transistor Q_1 is a crystal-controlled blocking oscillator and generates a highly nonsinusoidal voltage across the emitter resistor, R_1 (Fig. 3); C_1 varies the amplitude of the fastrising part of the emitter voltage and has minimum effect on the repetition rate of the blocking oscillator; C_2 and R_2 differentiate the pulse and the emitter follower, $Q_{\rm e}$, drives the marker timing delay line at point *B*. Transistor Q_a is a limiter whose input is differentiated by C_a and R_3 in parallel with R_1 . The output of Q_3 synchronizes the 5:1 countdown stage, Q_{i} , which operates as a blocking oscillator whose recovery time is controlled by C_4 . The synchronizing pulses at the base are such that the stage will not trigger until the collector voltage has recovered to a certain level.

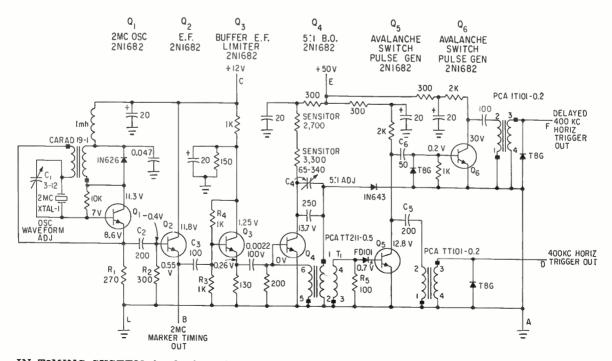
The 400-Kc pulses across R_5 are reduced in level by the forward voltage drop of FD_{101} diode before being applied to the base of Q_{a} . Transistor Q_5 operates in the avalanche mode and its output at Dprovides the drive pulse for triggering the master horizontal sweep. After being triggered, the collector of Q_5 remains near ground. When the next 2-Mc pulse feeds through T_1 Q_5 turns off and C_5 charges toward 50 v. This voltage rise is coupled through C_{ϵ} and triggers Q_{ϵ} . When Q_a avalanches, it provides an output pulse at point F to trigger the slave horizontal sweep. This output is delayed 500 nsec from the pulse at point D.

HORIZONTAL SWEEP—Circuits to generate the horizontal sweep are shown in Fig. 4. In the positive sweep, the value of Q_s collector current is determined by the current supplied by the battery through the + SWEEP AMP control. This constant current charges C_s to provide a linear sawtooth of voltage to sweep the crt beam. After C_s is charged toward 150 v, Q_i will be operating at a point in its avalanche switching region; Q_i is triggered by the 400-Kc pulse from Q_s through T_1 and discharges C_s to provide the sweep retrace.

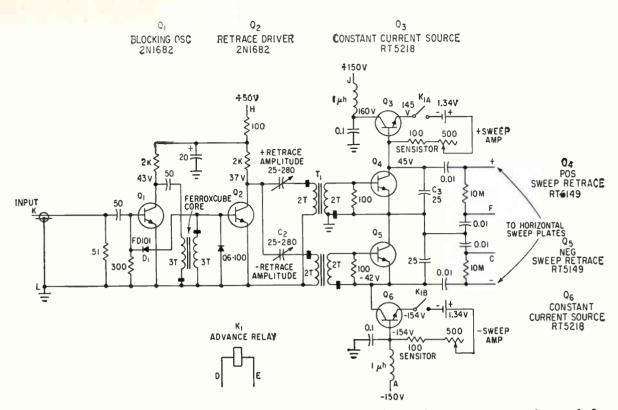
The important characteristic of Q_s is its ability to provide a constant current source, which it does over a 150-v collector-voltage range. The important characteristic of Q_s is that its collector breakdown rating is greater than 150 v.

Negative sweep is similar to the positive sweep except that the capacitor is charged from the minus 150-v bus. This requires the emitter of Q_{*} to follow the sweep voltage and requires a special low capacitance pulse transformer. This transformer is constructed by winding miniature coaxial cable around a toroidal ferrite core; the same for T_{1} .

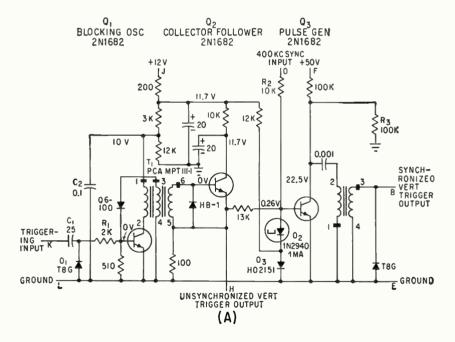
The input signal to the horizontal sweep circuit triggers two stages Q_1 and Q_2 , which reshape the timing pulses and retrace the horizontal sweep. Transistor Q_1 is an avalanche-mode blocking oscillator

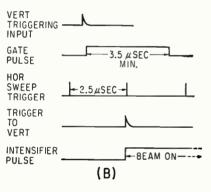


IN TIMING SYSTEM for horizontal sweep, output pulse at point F, which triggers slave, is delayed 500 nsec from pulse at point D—Fig. 3



HORIZONTAL SWEEP generator employs similar positive and negative sweeps except for method of charging—Fig. 4





VERTICAL triggering generator (A) and waveform diagram of vertical triggering (B)—Fig. 5

with feedback applied through D_{i} ; Q_{2} is switched by the output of Q_{1} and discharges the two 25-280 capacitors through the primaries of the two transformers following. The retrace drive pulses to the negative and positive sweeps are separately variable to compensate for differences in Q_{4} and Q_{5} characteristics. Relay K_{1} turns off the batteries when the scope is turned off. At a normal 3-ma battery drain, the battery life should be at least 500

hours.

Figure 5A shows the vertical triggering circuit. The voltage appearing at the vertical trigger input is discriminated against by a reverse bias. This bias is set by the trigger level control, R_s . The input trigger signal must overcome this bias before the vertical triggering circuit will operate. Figure 5B shows a waveform diagram of the vertical triggering. The vertical trigger input (Fig. 5) is differentiated by C_1 and the input impedance of the stage Q_1 . Diode D_1 prevents negative input signals from affecting circuit operation; R_1 attenuates the vertical trigger input applied to Q_1 .

Transistor Q_1 is a blocking oscillator whose output pulse width is greater than 3.5 μ sec, determined by T_1 and C_2 . This gate pulse is coupled to point H through Q_2 . When a fire-test switch (not shown) is in the FIRE position this output triggers the intensifier and vertical sweep circuits. This gate pulse is also coupled into the base of Q_{3} .

A 1-ma tunnel diode, D_2 , is used with Q_s as a coincidence gate; Q_s generates an output only if a sync pulse is present at point D, and the gate pulse is present at H. The base of Q_s is biased by the forward drop of D_3 , a germanium diode. This voltage level is below that required to turn on silicon transistor, Q_{3} . When a sync pulse from D is present and no gate pulse is present, Q. remains off because the current flow through R_2 , due to the sync pulse, is less than the 1-ma peak current of D_2 . However, when the gate pulse is present, more than 1 ma flows through D_2 and it switches, turning Q_3 on. This produces an output pulse at B which is synchronized to the 400-Kc horizontal trigger pulses.

VERTICAL SWEEP—The vertical sweep and intensifier circuits are shown in Fig. 1D and Fig. 6. In the shaper, Q_1 (Fig. 6) triggers the intensifier pulse. It operates in two different modes determined by the position of a fire-test switch.

In the FIRE position of the switch, a current of approxi-

mately ½ ma flows into point C, through R_z , and through D_7 and D_1 (D_7 is a 1-ma peak current tunnel diode). This current flow establishes a voltage of 0.3 to 0.4 v at the base of Q_1 when the circuit is reset. This voltage is less than the turn-on voltage of Q_1 . When the signal current supplied by the input trigger through R_1 exceeds $\frac{1}{2}$ ma, the tunnel diode switches to its higher voltage state and transfers most of the current into the base of Q_1 , turning Q_1 on. It remains on until the 1-ma biasing current supplied to point C is removed.

In the TEST position of the switch, no bias current is supplied to point C. When the trigger signal supplies over 1 ma through R_1 , Q_1 turns on.

Transistor Q_1 is being operated in the avalanche breakdown region of its collector-base junction by the current supplied through R_3 . Its collector voltage is then equal to the breakdown voltage (BV_{CES}) of the collector-base junction. When the tunnel diode switches current into the base, Q_1 avalanches and discharges C_1 through the primary of T_1 . Peset condition of Q_1 is indicated by a front-panel neon lamp connected to point D. This lamp is on when Q_1 is off; D_2 equalizes the voltage swing and maintains the collector voltage of Q_1 at the breakdown level when the reset lamp is on.

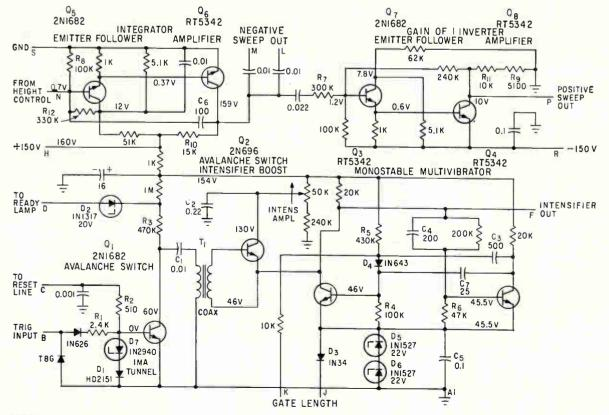
POWER—The ± 150 -v power supplies are half-wave capacitor input filter types with choke smoothing added to reduce 60-cycle ripple. Zener diodes regulate output. The 50- and 12-v voltages are obtained from a half-wave doubler and regulated by zener diodes.

Modular supplies are used for the 10- and 2-Kv sources. Only line regulation is required since output voltage regulation of the power supplies is adequate. A Sola constant-voltage transformer provides line regulation.

The authors acknowledge the contribution of G. Holladay to the design of the vertical sweep circuit. This work was performed under the auspices of the U. S. Atomic Energy Commission.

REFERENCES

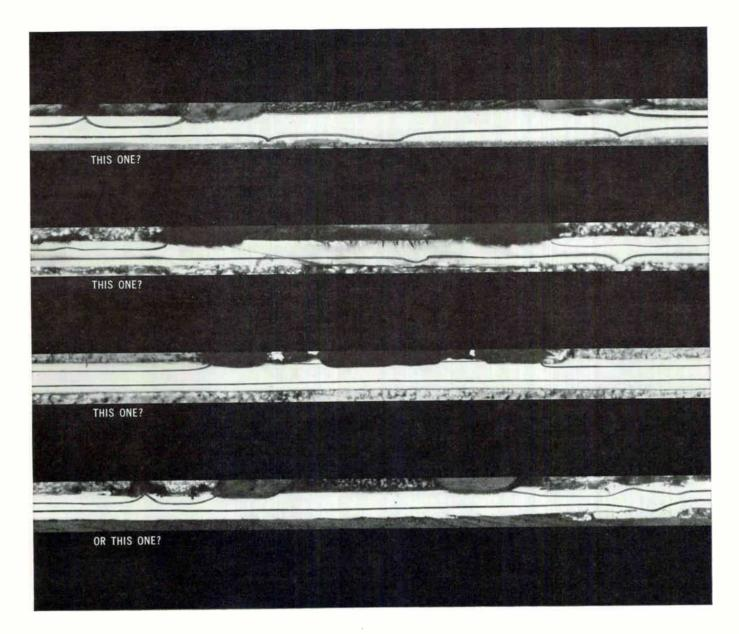
(1) A. W. Campbell, M. E. Malin, T. J. Boyd, Jr. and J. A. Hull, *Rev Sci Instr*, 27, No. 8, p 567, Aug. 1956. (2) R. P. Rufer, ELECTRONICS, p 81, April 7, 1961.



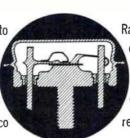
VERTICAL SWEEP and intensifier. In this circuit, Q_1 , which triggers the intensifier pulse, operates in two different modes determined by a fire-test switch (not shown) that feeds into point C—Fig. 6

Which power transistor junction would make your product perform best?

These are cross-sectional photomicrographs of emitter and collector junctions from power transistors produced by four different manufacturers. Which junction would provide better distribution of heat and current? Which junction is stronger, will last longer?



Answer: First, second and fourth samples, top to bottom, are non-planar junctions. Their imperfections allow concentration of current, lead to hot spots and eventual junction failure. Third sample is a planar junction, unique in power transistor fabrication and the result of Delco



Radio's new Hydrokinetic Alloy Process. Look closely. Isn't it the flattest, smoothest junction you've ever seen? This is another reason why the most reliable power transistors are Delco. We proved it on Minuteman by meeting a 99.997% reliability challenge. May we prove it to you?

Union, New Jersey 324 Chestnut Street MUrdock 7-3770 AREA CODE 201 Detroit, Michigan 57 Harper Avenue TRinity 3-6560 AREA CODE 313 Santa Monica, California 726 Santa Monica Blvd. Upton 0-8807 AREA CODE 213 Syracuse, New York 1054 James Street GRanite 2-2668 AREA CODE 315 Chicago, Illinois 5151 N. Harlem Ave. 775-5411 AREA CODE 312



General Sales Office: 700 E. Firmin, Kokomo, Indiana, GLadstone 2-8211—Ext. 500 • Area Code 317 • Division of General Motors

Rapid Selection of VHF Bypass Capacitors

By LAWRENCE E. LEE Ball Brothers Research Corp., Boulder, Colo.

SELECTION of bypass capacitors is usually based on the relation

$$C > \frac{5 \text{ to } 10}{2\pi f R} \qquad (1)$$

where R is the load to be bypassed and f is the lowest frequency that will be effectively bypassed.

This relation suggests that the larger the capacitance, C, the better the bypassing action will be. This is true for high values of R or low frequencies. However, for low values of R or very high frequencies, the inductance of the capacitor leads and plates must be considered.

The inductive reactance of the leads at frequencies near 100 Mc becomes so significant that the

	–Resonant Vith ½-Inch	
Frequency	Frequency	Frequency
	Calculated	
Capacitance	From Fig. 2	Experimentally
С	f	f
	(Mc)	(Mc)
50 pf	145	150
100 pf	100	105
500 pf	45	44
0.001 μf	32	33
0.005 μf	14	14.2
0.01 μf	10	10.1
0.05 μf	4.5	3.9
0.1 μf	3.2	3.7

bypassing values obtained from Eq. 1 are no longer valid.

CAPACITOR INDUCTANCE— Figures 1A and 1B illustrate a capacitor and its equivalent circuit. In general, the dielectric and lead losses, r, of r-f capacitors' are small and can be neglected when compared to the inductive reactances. Inductance Lis the sum of the inductance of the leads, L, and capacitor plates l_p . At frequencies near 100 Mc the inductive reactance ωl_p of the capacitor itself is small, and only the reactance ωL , of the leads is significant.

The inductance of a straight nonmagnetic wire with a length much greater than its diameter can be obtained approximately from²

 $L = 0.005l(2.3 \log_{10} (4l/d - 0.75))$ (2) where L = inductance in microhenries, l = length of wire in inches, and d = diameter of wire in inches.

The variation of inductance as a function of length for No. 22 Awg wire is shown in Fig. 1C. This inductance can be appreciable; for example, at 100 Mc a wire one inch long has an impedance of nearly 16 ohms.

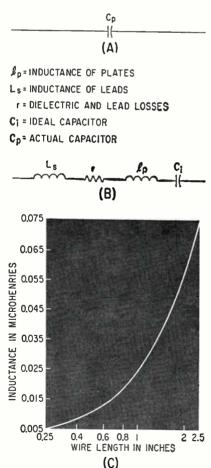
BYPASS SELECTION—At resonance, a series RLC circuit has

HIDDEN PARAMETERS

Usually, capacitors are thought of as having only capacitance, inductors only inductance and resistors only resistance. But capacitors also have small amounts of inductance and resistance. Because these parameters are so small they remain hidden. In lowfrequency work they are usually disregarded.

At very high frequencies, the hidden parameters suddenly become so important that, if they are neglected, the calculation of bypass capacitance can result in an error of one order of magnitude


nearly zero impedance. By choosing a capacitance that will pro-(continued on p 46)




IDEAL CAPACITOR (A) and its equivalent circuit (B). Lead inductance for No. 22 Awg wire as a function of length (C)—Fig. 1

RCA MICROELECTRONIC PACKAGES OFFER FOUR PROVED WAYS TO MINIATURIZE YOUR CIRCUITS

RCA's Broad Line of Packaged Circuits Meets Today's Needs for High Component Density, Proved Reliability, Broad Circuit Applications, and Volume Availability





RCA Minimodules Offer Conventional-Component Economy in High-Density Format

Low-cost RCA Minimodules are precision built using reliable, conventional components, closely-packed, interconnected and encapsulated to meet the mechanical and environmental requirements of MIL specifications. RCA Minimodules can be supplied in the quantity you require, in the format you need, with terminal arrangements to meet your assembly requirements. Minimodules are available now for immediate delivery.

RCA OFFERS MADE-TO-ORDER CUSTOM PACKAGING SERVICE

If your requirements call for special configurations, RCA packaging specialists-drawing on RCA's broad background in miniature packaging and using RCA's wide range of facilities-will develop special versions of RCA's standard packages, new advanced packaging techniques for your circuit designs, or new solid state circuit packages to solve your packaging problems.

For complete information on RCA's broad circuit packaging capability call your RCA Field Representative. For further technical data, write RCA Semiconductor & Materials Division, Commercial Engineering, Section MN12-4, Somerville, New Jersey.




THE MOST TRUSTED NAME IN ELECTRONICS



RCA Micromodules Offer Proved Reliability Backed By Over 100 Million Element-Hours of Life-Test Experience

Today's only high-density packaged circuits with this kind of lifetest experience. Failure rates for RCA Micromodules are now less than 0.02% per 1000 hours at full ratings. Your digital, analog, or linear circuits can be supplied as RCA Micromodules...you can get working samples in a matter of days, quantity deliveries within 2 to 3 weeks. For example, RCA engineers converted one aircraft electronic package from conventional printed board construction to 16 working Micromodules in just 76 hours.



New RCA Digital Micro Circuits Switch in 7 Nanoseconds

First of a series of compact logic circuits-the RCA DMC-100 uses advanced silicon elements for ultra-high speed and new design flexibility. The RCA DMC offers excellent noise immunity, switching speeds to seven nanoseconds, high operating reliability and low power dissipation. The RCA DMC-100-designed for use in gates, adders, flip-flops, shift registers and multivibrators-is now available for immediate delivery.

EAST: 744 Broad St., Newark 2, N. J., HU 5-3900 • 731 James St., Room 402, Syracuse 3, N. Y., GA 4-5591 • NORTHEAST: 64 "A" St., Needham Heights 94, Mass., HI 4-7200 • SOUTHEAST: 1520 Edgewater Dr., Suite No. 1, Orlando, Fla., GA 4-4768 • CENTRAL: Suite 1154 Merchandise Mart Plaza, Chicago 54, III., WH 4-2900 • 2132 East 52 St., Indianapolis 5, Ind., CL 1-1405 • 5805 Excelsior Blvd., Minneapolis 15, East 52 St., Indianapolis 5, Ind., CL 1-1405 * 3805 Excelsion Biva, Minneapolis 13, Minn., WE 9-0676 * 714 New Center Bldg., Detroit 2, Mich., TR 5-5600 * 7905 Car-penter Freeway, Dallas 7, Tex., ME 1-9720 * Continental Terrace Bldg., 2785 North Speer Blvd., Room 301, Denver 11, Colorado, 477-1688 * 605 Marlton Pike, Erlton, N. J., WO 3-8000 * Greater Baltimore Area, 1725 **K" Street, N.W., Washington 6, D.C., FE 7-8500 • WEST: 6801 E. Woshington Blvd., Los Angeles 22, Calif., RA 3-8361 1838 El Camino Real, Burlingame, Calif., OX 7-1620 • 2250 First Avenue So., Seattle 4, Wash., MA 2-8816 • GOVERNMENT: 224 N. Wilkinson St., Dayton 2, Ohio, BA 6-2366 • 1725 "K" Street, N.W., Washington 6, D. C., FE 7-8500. RCA International Div.: 30 Rockefeller Plaza, N.Y. 20, N.Y. Cable Address: Radiointer, NY.

electronics REFERENCE SHEET (continued from p 44)

TABLE	II-Inductance	Of	Various	Lead
Gages				

Lead Size	Inductance in Microhenries					
(Awg)	0.5 inch length	l inch length	1.5 inch length			
No. 18	0.0098	0.023	0.0375			
No. 20	0 0103	0.0241	0.0392			
No. 22	0.0109	0.0253	0.0409			
No. 24	0.0115	0.0264	0.0425			


TABLE III—Deviation Of InductanceFor No. 22 Awg Wire

Lead Length -	Inductance in Microhenries for #22 Awg wire				
(inches)	– 10 percent	Nominal	+10 percent		
0.5	0.0098	0.0109	0.0120		
1.0	0.0228	0.0253	0.0278		
1.5	0.0368	0.0409	0.0450		

duce series resonance with the inductance of its leads, the lead inductance is effectively cancelled. This idea is used to construct the graph of Fig. 2. The reactance as a function of frequency for various capacitors and for 0.5, 1, 1.5 and 2-inch total lead lengths of No. 22 Awg wire is shown. This gage wire was selected because it approximates the wire size used in various capacitors.

Each crossing of an inductive reactance line by a capacitative reactance line indicates the frequency at which the corresponding capacitor is in series resonance with its leads. The optimum bypassing at a particular frequency occurs at these crossing points.

As an example of the lack of effectiveness of capacitance selection using Eq. 1, consider bypassing a 50-ohm load resistance at 100 Mc. A 500-pf capacitor, or even better, a 1,000-pf capacitor would have been chosen. However, from Fig. 2 at 100 Mc, 0.5-inch leads (1-inch total length), have an inductive reactance of nearly 16 ohms. The net reactance bypassing the 50-ohm load would then be: (16 - 1.6)



REACTANCES of capacitances and leads as functions of frequency; various lead sizes are shown—Fig. 2

or 14.4 ohms for the 1,000-pf capacitor and (16 - 3.2) or 12.8 ohms for the 500-pf capacitor. The bypassing is inefficient. Figure 2 indicates that at 100 Mc, 100 pf is the optimum value.

Measurements were made of the resonant frequencies of various types and sizes of capacitors, to verify the theoretical data of Fig. 2. The average experimental values obtained for the various capacitors are indicated in Table I. The results indicate that the graph of Fig. 2 can confidently be used as a guide for selecting r-f bypass capacitors.

LEAD SIZES—Although No. 22 Awg is the most common lead size used in capacitors in the 10 to 1,000-pf range, lead sizes ranging from No. 18 to No. 24 Awg are also used.

Table II shows the inductance for various lengths of lead sizes. Table III shows the 10-percent deviation for No. 22 Awg. Comparing Tables II and III, the inductance for the various wire gages is within the ± 10 percent of No. 22 Awg.

The change in resonant frequency of the capacitors due to the change in inductance is³

$$f_{1} = \frac{1}{2\pi (LC)^{1/2}}$$

$$f_{2} = \frac{1}{2\pi (LC)^{1/2} (1 \pm X)^{1/2}}$$

$$f_{2} = f_{1} \frac{1}{(1 \pm X)^{1/2}}$$

$$f_{2} = f_{1} \left[1 \mp nX + \frac{n(n+1)X^{2}}{2!} \\ \mp \frac{n(n+1)(n+2)X^{3}}{3!} + \cdots \right]$$

$$f_{2} = f_{1} (1 \mp 0.5X + 0.375X^{2} \\ \mp 0.3125X^{3} + \cdots)$$

 $f_2 = f_1(1 \neq 0.5X)$ for $X \ll 1$

where f_1 = resonant frequency, L = lead inductance, C = capacitance and X = change in inductance.

Therefore, a 10-percent change in L produces a 5-percent change in the resonant frequency. This represents a 500 Kc change at 10 Mc and a 5 Mc change at 100 Mc. Thus Fig. 1C is valid as an engineering design chart for wire sizes from No. 18 to No. 24 Awg.

REFERENCES

(1) F. E. Terman, "Electronic and Radio Engineering", McGraw-Hill Book
Co., 3rd Edi., p 24-26.
(2) F. Langford-Smith, "Radiotron Designer's Handbook", Wireless Press, Australia, 4th Edi., p 1287.
(3) C. R. C. "Standard Mathematical Tables", Chemical Rubber Publishing Corp., 11th Edi., p 349.

Chances are you'll "plug-in" this power supply only <u>once!</u>

Forget all your old ideas about how long a precision power supply will last ... how much abuse it can take and still stay accurate.

Once installed, you'll probably never ever touch a Con Avionics transistorized power supply again during the life of the equipment it operates.

Many of these power supplies have survived 20,000 hours under the worst possible conditions without the slightest sign of failure.

The reason? Con Avionics unique design principle "Worst Case" Analysis. It eliminates 90% of the causes for power supply failure. Increases the accurate life of a power supply substantially. Assures virtually failure-proof performance.

Learn how Con Avionics transistorized power supplies can give you extra protection against costly shutdowns, and substantially reduce your supply cost per operating hour. Write for bulletin on Con Avionics complete line of Transistorized Power Supplies. Or call your local Con Avionics representative.

A Member

of The Condec Group

GUARANTEED

New LR and XR MODULES for applications to 14 amps. 0.05% or 10 mv Regulation. Ripple: 2 mv. Stability: 0.1% for 8 hours. Operating temp: 45°C as specified, derated to 70°C. Send for bulletins 103 and 104 for details.



VIONICS

CON

CONSOLIDATED AVIONICS CORPORATION

800 SHAMES DRIVE, WESTBURY, L. I., NEW YORK


Solid-State Nuclear Gyro Reported Feasible

Gyro designer's goal nears: space vehicle guidance without moving parts

By MICHAEL F. WOLFF Senior Associate Editor

DEMONSTRATION by Arma of the feasibility of a solid-state nuclear gyro represents a significant step toward the goal of many guidance system engineers—a gyro without moving parts. The claim is based upon Arma's report that they were able to align protons in an experimental directional gyro and then sense this alignment (ELECTRONICS p 8, Dec. 14).


The nuclear gyro belongs to a class of gyros that would use the angular momentum of atomic nuclei and electrons rather than the conventional rotor momentum as a directional reference (ELECTRONICS, p 20, Feb. 16). Because such gyros would have no moving parts they are expected to be more accurate and reliable than present gyros. They would also require less power



FIRST PUBLISHED closeup of nuclear gyro model shows polarizing and sensing coils. The sample of material is placed inside vertical coil

and produce minimum inertial reaction on a spacecraft.

HOW IT WORKS—There are many possible techniques for orienting and sensing the orientation of nuclear gyro particles. Arma uses nuclear magnetic resonance techniques. Here proton spin vectors



POSITION OF sample material is adjusted in experimental model of nuclear gyroscope by Arma scientist Arthur Eberstein

are aligned by simultaneously applying a pulsed d-c magnetic field and a pulsed r-f field. Purpose of the r-f field is to augment the proton alignment process by aligning electrons. These electrons then interact with the protons in such a way as to cause additional protons to be aligned. This phenomenon, cross-relaxation, can increase the number of aligned protons in some materials by a factor of three.

In solid-state materials, the aligned protons decay into randomness in microseconds to hours, depending on the material. However, by continuously aligning the protons with successive pulsing it is believed possible to obtain a directional reference in inertial space.

Duration and shape of the pulses have to be adjusted to the spin relaxation processes within the material. According to Berthold Zarwyn, director of Arma's basic research department, it is preferable to use materials where spin-spin relaxation time and spin-lattice relaxation time differ as little as possible since this ratio determines the gyro signal to noise ratio.

Spin-spin relaxation time characterizes the time it takes for an aligned system of spin vectors to be randomized due to interaction of proton spins. Spin-lattice relaxation time characterizes randomization time due to the fluctuating magnetic field of the lattice acting on a system of aligned spins. Ordinarily spin-lattice relaxation time is much longer than the spin-spin time in solids, whereas in liquids and gases they are almost equal.

SENSING—Within a time that is short relative to the spin-spin relaxation time, another pulsed magnetic field is applied and the deviation from the resonance condition that existed during the previous aligning pulse is measured. For this purpose, ordinary sensing coils are used; the induced voltage is a measure of the magnetization resulting from the spin vector alignment.

Zarwyn said his group had experimented with several solid ma-



HECK KEPCO



10 MODELS from 0-2V/1A to 0-2500V/2ma

STABILITY: Less than 0.05% or 3 mv, whichever is greater, over a period of 8 hours at constant ambient temperature.

RIPPLE: Less than 0.5 millivolt rms.

RECOVERY TIME: 50 microseconds.

AMBIENT OPERATING TEMPERATURE: -20° C to $+50^{\circ}$ C maximum.

TEMPERATURE COEFFICIENT: Output voltage changes less than 0.05% per °C.

INPUT REQUIREMENTS: 105-125v ac, 50-440 cycles. PROMPT DELIVERY . . . MOST MODELS FROM STOCK

0.05% REGULATION and STABILITY

TRANSISTORIZED MODELS

MODEL	DC OU RAN VOLTS		INPUT AMPS (MAX.)	DC to 100 CPS	OHMS N	EDANCE AX. 1 KC-100 KC (+ μhy)*	PRICE
ABC 2-1M	0-2	0-1	0.3	0.001	0.01	0.1 +0.5	\$179
ABC 7.5-2M	0-7.5	0-2	0.5	0.002	0.01	0:05+0.5	\$159
ABC 15-1M	0-15	0-1	0.5	0.008	0.01	0.02+0.2	\$159
ABC 30-0.3M	0-30	0-0.3	0.3	0.05	0.02	0.1 +1	\$119
ABC 40-0.5M	0-40	0-0.5	0.5	0.04	0.02	0.04+0.2	\$159

HYBRID MODELS

	DC OUTPUT		INPUT	OUTPUT IMPEDANCE OHMS MAX.			
MODEL	RAN VOLTS	GE MA	AMPS (MAX.)	DC to 100 CPS	100 CPS to 1 KC	1 KC-100 KC (+ μhy)*	PRICE
ABC 200M	0-200	0-100	0.5	1	0.5	2+1	\$199
ABC 425M	0-425	0-50	0.5	.4	1	2+1	\$199
ABC 1000M	0-1000	0-20	0.5	25	2	2+1	\$274
ABC 1500M	0-1500	0-5	0.3	150	2	2+1	\$274
ABC 2500M	0-2500	0-2	0.3	625	2	2+1	\$334

*Effective series inductance.

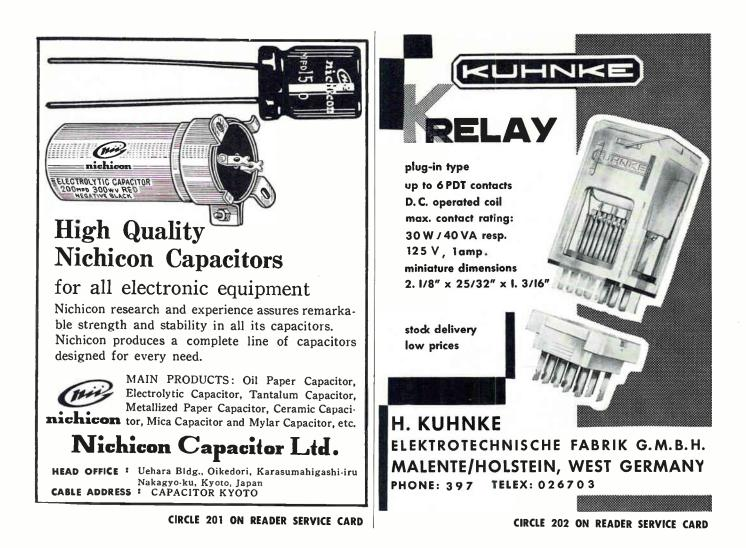
See our Catalog in


eem File Syste

FOR DETAILED SPECIFICATIONS ON MORE THAN 250 STANDARD MODEL POWER SUPPLIES SEND FOR KEPCO CATALOG B-621



131-38 SANFORD AVENUE • FLUSHING 52, N.Y., U.S.A. • Phone (212) IN 1-7000
 TWX # (212) 539-6623 • Cable Address: KEPCOPOWER, NEWYORK





Is it ancient history by the time you see electronics?

Get the facts while they're new. Don't wait for **electronics** on a route slip. Look in this issue for the Reader Service Card. Fill out and mail the "for subscriptions" section. Only 7½ cents a week.

electronics A McGraw-Hill Publication, 330 West 42nd St., N. Y. 36

EXOTIC GUIDANCE SYSTEMS

Two other approaches to guidance, in addition to the nuclear gyro, are being developed by Air^{j} Force Systems Command's Research and Technology Division, and were described at the recent American Ordnance Association Meeting in New York by Major Gen. Marvin C. Demler.

• The electrostatic gyro, which exploits the suspension forces between charged surfaces to levitate a spinning spherical rotor in an evacuated case. The rotor is brought up to speeds of the order of 30,000 rpm by induction and allowed to coast down in the vacuum; this is estimated to take between 150 and 500 days. • Guidance Using Stable Tuning Oscillators, or GUSTO, holds promise for satellites. It uses atomic clocks accurate to a part in 10¹⁰. One clock is in the satellite, the other on earth. The two clocks can be compared to each other, or the doppler frequency change that takes place in transmitting a signal from ground to satellite can be measured

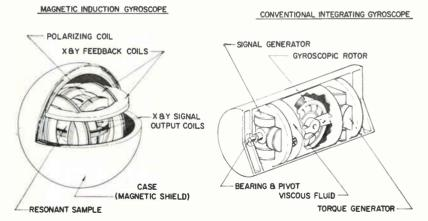
terials having relaxation times of the order of milliseconds. Before a practical gyro can be obtained, he said, the size and weight problem caused by the use of big coils to shield the gyro from stray magnetic fields must be solved. Arma is investigating superconducting solenoids for this purpose, as well as ceramics covered with thin superconducting films which can sustain higher magnetic fields than bulk superconductors. "In our opinion this will give the necessary degree of shielding to make an actual gyro operational with the accuracy required for inertial applications and without bulky magnets," Zarwyn said. Other problems include obtaining better resolution and performance, proper switching techniques and materials selection.

The project is sponsored by the Aeronautical Systems division of Air Force Systems Command. Other firms active in nuclear gyro work include GPL division of General Precision Inc. and Republic Aviation.

Republic is working on a magnetic induction gyro using water doped with paramagnetic salts. Here applied d-c and a-c magnetic fields align the nuclei. Rotation of the sample has the same effect as additional magnetic fields transverse to the original axis of alignment. These fields are measured by sensing the second harmonic content of the modulated a-c signal.

Republic is working on the gyro under contract from Navy's Bureau of Naval Weapons, claims that use of the nuclear principle provides lower drift rate than that of the best existing gyros, very low threshold, and unlimited angular motion.

General Precision is reportedly using optical pumping to align spin vectors.



ARTIST'S VIEW of magnetic induction gyroscope under development by Republic Aviation Corp. (left) shows simplicity of construction and absence of moving parts, which is expected to eliminate the complexity and precision required of mechanical gyros (right)



The SI-7K1-U is 40% more efficient with no change in input potential.



custom designed, engineered and produced to customer's exact specifications.

FEATURES — Exclusive fast rise technique in the PFN. Completely revised, regulated filament supply system. Gas filled to provide good dielectric strength over operating temperature range (-55° C to $+100^{\circ}$ C). Accepts short circuits and open circuits without blocking.

SPECIFICATIONS — B + 1500 volts: trigger input — 200 volt peak; variable from 200 pps to 3300 pps; recovery time, 100 Microseconds; output pulse, $3\frac{1}{2}$ Microseconds wide; Amplitude 7.5 KV at 1.2 Amps. with rise time less than 0.3 Microseconds.

For full information about Saratoga Industries complete design, engineering and production facilities, write



SARATOGA INDUSTRIES A Division of Espey Mfg & Electronics Corp. Saratoga Springs, N. Y. • Telephone 4100

Will Gallium Alloys Provide New Electronic Light Source?

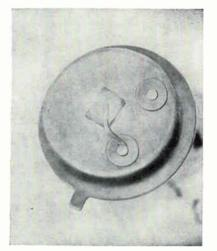
Scientific community sees interesting potential for electroluminescent chips

DEVELOPMENT of a new electroluminescent light source from a pinhead-size chip of crystalline chemical material was announced recently by General Telephone & Electronics Corporation. Although complete technical details have not been revealed, "this new diode represents a true research breakthrough with significant promise in both military and commercial lighting applications," according to Lee L. Davenport, President of GT&E Laboratories. "One or two years of further work must be accomplished. however, before its full potential can be realized," Davenport said.

The electroluminescent diode is composed of two crystalline semiconductor materials, gallium arsenide and gallium phosphide. Mechanism of injection electroluminescence, involved using these alloys, is scientifically simpler to understand than mechanisms involved using zinc sulfide or cadmium sulfide crystals. More straightforward understanding offers more chance of progress in solving existing problems connected with light efficiencies.

RED LIGHT NOW—Tiny crystal can convert electrical current directly into visible red light with a theoretical efficiency of 100 percent, according to GT&E. As a result, the crystal is expected to lead to a variety of applications where a small-point light source or highdirectional beam is required.

Light intensity from gallium arsenide-gallium phosphide diode is typical of that obtained from gallium-arsenide diodes. Gallium arsenide differs from semiconduc-



CRYSTAL radiates red light. Current is applied to diode through hair-like wire extending from perimeter of the mounting can

tors like germanium or silicon in fact that light proton is produced in the former. At room temperature, overall efficiency of gallium arsenide-gallium phosphide crystal is now less than one percent. But work on internal absorption and reflection problems should result in higher efficiencies, according to company.

First applications of new light crystals will be in electroluminescent displays. Only a few volts are needed for power drive, and crystals can run off transistor power supplies. Therefore, it will be possible to use electroluminescent chips as tiny electronic lights for indicators in transistorized circuits.

Theoretical quantum efficiency of the gallium alloys is high. However, two practical problems still have to be solved before electronic lights can become practical. Current has to be pushed through these lowvoltage diodes, and resistive losses will have to be reduced. Also, more efficient techniques will have to be developed to get the photons out of the semiconductor junctions.

Formed from a vapor, the flat crystal diode is 1/30th of an inch square, and 1/300-in. thick. When current is applied to the face of the tiny device, its entire surface radiates an intense red light. Surface brightness of this light is substantially greater than similar red illumination from existing electroluminescent lighting. Present developmental efforts are being devoted to further increases in practical efficiency. Present work is directed toward developing efficient techniques for pushing maximum current through the diode and getting the maximum light out.

WHITE LIGHT? — Additional work into a variety of semiconductor materials will be directed towards broadening the range of colors emitted from the diodes with particular emphasis upon the attainment of white light for illumination purposes, according to



CURRENT flow through gallium arsenide-gallium phosphide light source is viewed on oscilloscope trace by Sumner Mayburg and San-Mei Ku. During laboratory experimentation, crystal is immersed in liquid nitrogen in thermos container directly in front of Miss Ku

ENGINEERS! CONSIDER THE UNIQUE ADVANTAGES OF THE CLIFTON PRECISION VARIABLE RELUCTANCE MULTI-POLE RESOLVER



Acts as a geared-up resolver without the gears
Gives extreme accuracy (20 sec. of arc max. deviation)
Constructed without slip rings and brushes

The Clifton Precision Multi-Pole Resolver is a reluctance type unit with all windings placed in the stator. Stepped-up ratios between a mechanical angle and an electrical output are obtained electrically without conventional gearing by varying the winding pattern and the number of teeth in the rotor lamination. Result—savings in cost by eliminating gears.

Another advantage of a reluctance type unit is the absence of sliding contacts with attendant elimination of brush problems such as wear, vibration and noise. In fact, life of the resolver depends on bearing life only.

Both stator and rotor are laminated. Because of the average effect inherent in a laminated construction, the accuracy of these units exceeds by many times the machining accuracy. Repeatability is better than ± 3 seconds of shaft angle and crossover null error spread over one full revolution of less than 20 seconds of arc is obtained.

This unit has been very effectively employed as a "vernier" resolver. When used in conjunction with a regular synchro resolver, extremely accurate system measurements result (see applications below).

Multi-Pole Resolvers are presently operational in the Skybolt missile and Mariner (Venus probe) tracking equipment.

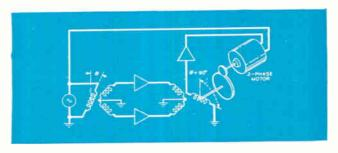
For further information, contact: Sales Dept. 5050 State Rd., Drexel Hill, Pa. Area 215 MAdison 2-1000, TWX 215 623-6068-or our Representatives.

APPLICATIONS

VERNIER ANGLE ENCODER. In this system a shaft and angle are converted into a pair of digital numbers (one coarse and one fine) by coupling a standard resolver directly to a multi-pole resolver.

The output of the resolver may be encoded by exciting the primary with a signal of 400 cycles per second and combining the induced secondary amplitude voltages (by means of two-phase shifting networks) into twophase modulated voltages. The time interval between the respective zero crossings is converted into digital representation by an electronic stop watch (time encoder).

VERNIER ANGLE READING SYSTEM. A visual vernier angle reading system can be built by using the output of the multi-pole resolver to position a standard resolver. The control transformer resolver will go through "n" revolutions for each revolution of the multi-pole resolver (where "n" is the order of the multi-pole resolver). The reading of a dial coupled directly or through gears to the control transformer resolver provides the vernier reading. This technique is most useful in reading the position of a rotary table. A VERNIER FOLLOW-UP SYSTEM can be utilized much like present twospeed synchro control transformer systems except that the geared-up synchros are replaced by multi-pole resolvers.





CLIFTON PRECISION PRODUCTS CO., INC.

Clifton Heights, Pa. • Colorado Springs, Colo.



company officials at GT&E.

Development of the electroluminescent diode source was accomplished by three members of a GT&E team: James F. Black, San-Mei Ku, and Harry F. Lockwood, under the supervision of Sumner Mayburg, scientists in charge of the laboratories solid-state electronics program.

Since most present electroluminescent devices operate in the green, the red light from gallium diodes should augment overall use for electroluminescent devices.

Initial use of the electroluminescent diodes likely will be as indicator lights for electronic equipment. However, according to Davenport, the new device offers greater long-range potential for specialized applications where incandescent lamps are presently used.

Several electronic laboratories are now conducting research on mechanisms of injection electroluminescence, and more reports about their work are anticipated in the coming months.

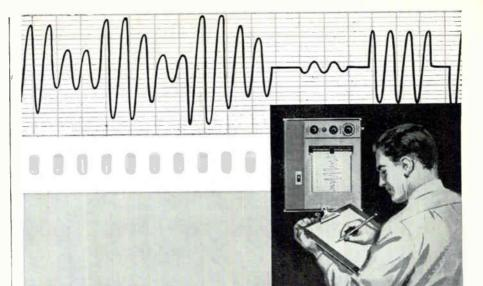
Plastic Film Disappears In Space Environment

PLASTIC FILM that photolyzes or disappears in the environment of space has been developed by Goodyear.

The film and the wire grid for a passive communications satellite could be mated and packaged in a rocket nose cone, according to Goodyear. After launch, the film, used as a bladder, would be inflated to erect the grid structure. Ultraviolet rays from the sun would then cause the film to disappear, leaving the grid to act as a reflector for radio waves

Goodyear sees several advantages with this technique. Since the structure does not depend on gas pressure for rigidization, it is not subject to serious degration due to meteoroid penetration, nor will it undergo large surface changes due to thermal variations.

Similar techniques are being proposed for other applications such as space-borne antennas, Goodyear said.



New Bausch & Lomb V.O.M.-5 RECORDER

... an all-new, complete 5-inch strip-chart recorder that breaks all precedent in the field ... brings you the finest features of potentiometric recorders for *one low* price. Compare these exclusive advantages, all these "extras" at no extra cost, with any other recorder in its class.

- Five voltage ranges, 10 millivolts to 500 volts D.C. —full scale deflection.
- Six linear ohms scales, 1-to-100,000 ohms full scale, with zener diode D.C. supply.
- Four D.C. current ranges— 10 microamperes to 100 milliamperes.
- Five chart speeds, 400-to-1 range.

- Off balance input impedance—over 10 megohms.
- Event marker, with interchangeable pens.
- Function switch with mechanical pen letdown.
- Operates in flat, 30° tilt, or wall-mounted position.
- Compact—only 4¾" x 14½" x 11¾".
- Portable—only 16 lbs.

And more. Lots more! Mail the coupon now for the whole story on this new 5-speed recorder with versatility-plus!

I	BAUSCH & LOMB
BAUSCH & LOMB INCORPORATED 62336 Bausch Street Rochester 2, N. Y.	 Please demonstrate the V.O.M5 Recorder at my convenience. Send Recorder Catalog D-2032. Name

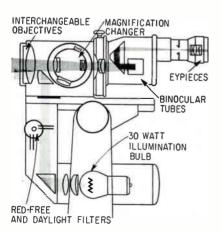
Microscope and Tv Help Train Assemblers

Numerous personnel simultaneously learn production techniques.

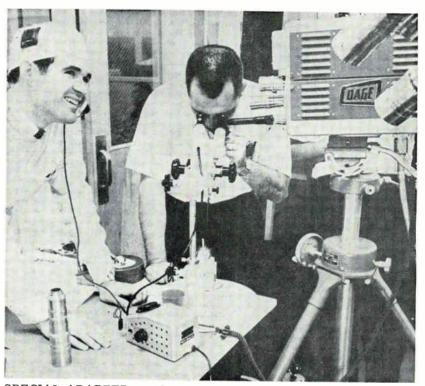
By HARTMUT E. KELLER Carl Zeiss, Inc. Los Angeles, Calif.

RAPID training of many personnel in miniature assembly and finishing techniques presented quite a problem in Autonetics' production of inertial guidance system components for Minuteman intercontinental missiles. Because of drastic environmental requirements, the number of personnel in assembly rooms must be restricted to achieve precise control of temperature, humidity and dust. For example, dust count is maintained at about 5 percent of normal for production of velocity meters used in the missile's inertial navigator. This assembly operation was the first to receive the microscope-tv training preparation.

The basic idea is to spread people about in various clean assembly rooms and televise training information to them from a room containing instructor personnel. How-



ILLUMINATION is directed within microscope by optical system so that narrow cavities and deep lying objects can be viewed



SPECIAL ADAPTER enables tv camera to view miniature components through demonstration eyepiece attachment on binocular viewing tube of Epi-technoscope

ever, microscopes normally used for assembly of miniature components are not equipped to carry a tv camera. A Carl Zeiss Epi-technoscope allows for tv camera attachment and was found to be ideal for televising miniature assembly and finishing procedures.

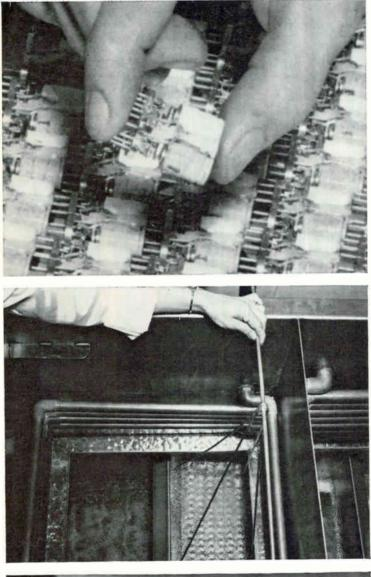
VIEWING EQUIPMENT — The Epi-technoscope is a stereoscopic instrument giving a three-dimensional image with great depth of field A built-in magnification changer gives five magnifications, parfocal to each other. Four different focal objectives are available: 125 mm, 200 mm, 300 mm, 500 mm. The working distance with these various objectives is approximately equal to focal length. One of the outstanding features of the Epi-technoscope is the built-in light source that illuminates the object in nearly the same direction as it is observed to permit viewing


of deep-lying objects, narrow crevices, dead holes and orifices. Equipped with a binocular tube, the microscope also has demonstration attachment. Normally used for a second viewer, this attachment takes a special adapter that in turn attaches a close-up tv camera. A moveable pointer needle enables the instructor to direct attention to a specific object or motion within the instruments viewing field.

Either an inclined or straight binocular tube can be used. This assures a convenient and comfortable position of the head of the observer in any direction of observation. The binocular tubes can be used with either 12.5X or 20X eyepieces. Both are focusing eyepieces and can be supplied with reticules for very critical photographic focusing.

PROCEDURE—A continuous image of the instructor's motions, as seen through the Epi-technoscope,

How Potter & Brumfield precision-cleans missile relays for top reliability!





PROBLEM: How to reduce an unacceptably high reject rate on critical "crystal-case" electrical relays (first photo) at Potter & Brumfield, Division of American Machine & Foundry Company... eliminate employee problems of head-aches and nausea due to solvent vapors.

SOLUTION: A new cleaning system using "Freon" fluorinated solvents. "Freon" is an excellent selective cleaning agent. It removes solder flux, dust, lint and other contaminants, yet doesn't harm delicate relay parts. Also, "Freon" is virtually non-toxic, thus eliminating complaints about vapors.

In the cleaning process, a basket of relays is first given a 15-second ultrasonic bath in "Freon" TMC, then an ultrasonic bath in "Freon" TF for 15 seconds (second photo), and a 15-second rinse in TF vapor. Because of its low surface tension, "Freon" quickly penetrates the tiny spaces in the relays, allowing precision cleaning of delicate parts.

As a final cleaning step, the relay contacts are washed in a spray of "Freon" TF, while being electrically actuated (third photo). This assures that no particles are entrapped between the contacts. Only the high dielectric strength of "Freon" makes this operation possible.


According to Potter & Brumfield, the adoption of "Freon" solvent cleaning has upgraded product quality, meeting their critically high standards, equivalent to a 17% increase in production capacity while at the same time decreasing labor costs. They point out that "Freon" dries quickly and leaves no residue, and that its non-flammability and low toxicity let them operate without expensive ventilating equipment. They've found "Freon" solvents economical to use because they can be recovered in simple equipment for reuse...over and over again. Most important, "Freon" solvents have eliminated employee complaints on nausea and headaches.

We'll be glad to give you help in selecting "Freon" solvents for use in your own cleaning operation. Just write on your letterhead to Du Pont, 2420E12 Nemours Bldg., Wilmington 98, Delaware.



BETTER THINGS FOR BETTER LIVING ... THROUGH CHEMISTRY





TECHNICIAN INSTRUCTOR teaching assembly techniques and three cameramen are only personnel in main assembly clean-room. Other assembly rooms contain trainees, also in restricted numbers so as not to increase temperature, humidity and dust content

is transmitted by closed circuit tv to 4 television receivers situated in classrooms at the Autonetics plant. The image is magnified 50 to 100 times. The Epi-technoscope as used at Autonetics magnifies 40 times, with the additional enlargement provided by the tv camera and transmitting equipment. The system is able to enlarge the image of an object the size of a pencil head to fill a 21-inch screen. If required, the Epi-technoscope can provide magnifications ranging from 3 to 63 with various eyepieces and objectives.


A second television camera is used in the clean room to transmit long-range views of the instrument and its operator in normal size.

FILM PRODUCTION — Taped training films are produced by Autonetics by means of the same microscope-television combination. Such films came increasingly into demand as the Minuteman missile neared production status and training activity increased accordingly. Television tape has two advantages over motion picture film for this application, Autonetics points out. First, tv tapes can be recorded with normal light. whereas motion picture films would require special lighting and other technical arrangements not permissible in dust-free areas. Second, tapes can be viewed immediately, and segments re-taped on the spot if necessary.

Blue Print Distribution with 2-Mile Tubes

INSTALLATION of a pneumatic carrier system for distributing blueprints to shop areas is being done at Boeing's Transport Division. Expected to pay for itself within a year through time savings, the system cost \$150,000 and uses more than 2 miles of oval-shaped tubing that connects central files to 19 blueprint stations around the plant. Prints placed in 18-inch long cylindrical carriers travel at 35 feet per second; 3,200 prints can be routed in one hour. Digital coding technique routes carrier through system switches to proper station.

Bearings Evaluated



LIFE of memory-drum bearings is determined by Sperry Gyroscope Ball Bearing Simulator. Test time has been cut to 1/200 of previous run-to-failure tests.

McGraw-Hill

Publishing Co.

330 West 42nd Street

New York 36, N.Y.

electronics July through December, 1962, Vol. 35

EDITORIAL INDEX

January through June index appeared in the electronics Buyers' Guide issue, July 25, 1962. Reprints of the first-six-months index are available to subscribers without charge on request

ACOUSTICS See Audio

AIR NAVIGATION

Air traffic control today and tomorrow Pt 1 Pt 2 Improved navigation aids needed to tighten	p37	Dec 7
wasted airspace CRT provides three-dimensional displays		Dec 14 Nov 2
ECCANE: Aircraft navigation: is doppler or inertial better?	p18	Dct 12
Eliminating the human observer in air and space scouling missions	p45	Oct 26
AIRCRAFT Adaptive control helps X-15 fly 60 miles high	p22	Aug 24

Adaptive control helps X-15 fly 60 miles high	p22	Aug 24
New symbols adopted for military planes	p30	Aug 17
TFX fighter bomber	p18	Dec 14
Testing space craft with induction heaters	p 38	Aug 24
Transistor systems for precision helicopter flying	p20	Dct 5

ALARM SYSTEMS

AM	PL	IFIE	.RS	
	500		~ I	

AMPLIFIERS		
(See also Lasers; Magnetic Amplifiers; Microminiaturizati		
Parametric Amplifiers; Transistor Circuits; Tube Circuits		~~
D-c amplifier uses solion tetrodes	8 Sep 7 Jul	
Differential amplifier grown in silicon block	Oct	6
High-frequency limiter amplifier solves phase-	000	1.4
shift problems	1 Nov	16
How to design transformerless audio-frequency	4 1404	10
power amplifiers	Nov	16
Improved superregenerator has quench converter		
Key to faster computers: ten-nanosecond amplifier p3		
Low-level encoding approach: latest details of		-
Titan II telemetry	6 Nov	23
New approach to serial decoding eliminates		
static storage	2 Aug	24
New design method optimizes gain-bandwidth	4 Jul	6
Nex tunnel-diode preamplifier improves		
phased-array radar	7 Sep	
Putting a servo amplifier on a small silicon wafer, p3.	3 Dec	28
Two easy ways to stabilize power-transistor		
hi-fi amplifiers		
Two-way cable repeaters take oceans in stride p2	4 Aug	31
Ultrahigh impedance amplifier for precise	9 Oct	5
méasurements	4 UC	2
ANALYZERS		
(See also Instruments; Test Equipment)		
Automatic checkout equipment for today's		
complex systems	7 Jul	13
comptex systems	, 301	10
ANTENNAS		
Antenna bridge measurements	0 Jul	27
Antenna innovation: glass-fiber tube focuses	0 001	.,
microwave beam	4 Sep	21
Getting maximum bandwidth with dipole antennas p4		
Giant Haystack radar facility p4		
IRE Symposium: Tropo systems better with		
seven beams	4 Oct	
Interferometer is designed for Gemini radar p10	6 Nov	
Millimeter waves - what we have, what we need p3	7 Oct	
Modern antennas in space communications	9 Sep	7
Northeast Electronics Research and Engineering		
Meeting Highlights	5 Nov	2
Quadruple dish covers 2-Gc band		
Ready-reference data simplifies antenna design p5	0 Dec	: 21
Smith-chart short out renormalizes feedline		
Impedances		
Special antenna for a moon capsule	6 Nov	
Spuncast plastics achieve reflector precision p13	4 Nov	90
Steering radar antenna beams with a lossless	lul 0	12
r-f matrix		
Up-to-date nomograph aids tropo antenna design p6	2 001	20
ATMOSPHERIC STUDIES		
lonosphere-mapping satellite to try laser-		
bounce ranging	0 Sep	7
Long staircase generator		
Long staircase generator	2 Dec	
New communications propagation path may lie	2 0	
above the exosphere	6 Nos	/ 23
Recent refraction data corrects radar errors		
Scientists prepare to study quiet sun p2		
	5-p	
AUDIO		
Better speech quantizing for pulse-code modulation p8	4 Nov	
Combined coding increases spectrum usage	4 Oct	26
Fiber-optic array recognizes audio patterns		26
How to design transformertess audio-frequency		
power amplifiers	0 Nov	16
Novel circuit damps transients in voice-operated		

p58 Oct 19 modulated speech Television audio stereo AUTOMATIC TESTERS Automatic checkout equipment for today's complex systems AUTOMOTIVE Auto buyers are still not sold on transistor p30 Oct 26 ignition systems . Ignition systems pool occ or Computer Applications Symposium: Computer unsnarts p18 Traffic in tunnel p18 Industrial engines get breakerless ignition p52 Jul 27

8

BIOPHYSICS See Medical Electronics

BRIDGE CIRCUITS		
Antenna bridge measurements	. p50	Jul 27
Constant-current regulator speeds relay testing Designing special power supplies for voltage-	. p48	Jul 27
tunable oscillators	. p48	Nov 2
Microwave conversion efficiency reaches 70%	. p76	Sep 28
Three ways to measure varactors of the future	. p49	Sep 7
Using new devices: field-effect transistor oscillators .	p44	Dec 2
BUSINESS		
Aerospace R&D paces West's record-breaking sales .	p20	Aug 10
Army going into production on micromodules	p7	Sep 7
EIA sees \$13.1 billion sales in 1962	p26	Sep 2
Prices of electronic stocks during market shakeout Small companies continue to dominate electronics	. p20	Jul (
industry	p28	Dec
Will new projection system sharply boost color-tv		
sales?	p24	Nov 3

-		
CABLES	Sep	14
Compact new instrument finds undersea cable faults p48 Eliminate trial and error in broadband impedance	Seb	14
matching	Sep	28
Hamess boards use full scale photos p102	Oct	
New cables withstand more heat	Aug	31
Smith-chart short cut renormalizes feedline	Nov	14
mpedances		
Two-way cable repeaters take oceans in solde	nug	~
CAPACITORS		
Failure analysts curb device faults p68	Oct	
How to design micromodules p37	Sep Nov	
Increasing corona thresholds in dielectrics		
Rapid selection of VHF bypass capacitors		
Switching high microwave power		
Three ways to measure varactors of the future p49	Sep	7
Tuner elements ride piggyback		3
Unique power supply delivers constant voltage and current	Aug	3
CATHODE-RAY TUBES		
CRT provides three-dimensional displays p54	Nov	2
CHARACTER READERS		
First step in character recognition - image processing with optical panels	Dec	21
Handwriting reader recognizes whole words		
Photo reader aids pattern recognition study		
Print reader recognizes variety of fonts p58	Dec	: 21
COAXIAL CABLES See Cables		
COLDR TELEVISION		
Color Tv based on Land theory uses two single		
gun tubes	Sep	21

gun tubes	F	54 3	sep 21
Sunflower optics: a new concept in color Tv displa	iy (p33	Dec 14
Will new projection system sharply boost color Tv			
sales?	[p24	Nov 30
COMMUNICATION			
COMMUNICATION			
Atomic frequency standards for highest accuracy .	· · · · ·	p31	Nov 23
Better speech quantizing for pulse-code modulation	n	p84	Nov 30
Combined coding increases spectrum usage		p64 (Oct 26
Oesign of advanced Syncom begins		p30 .	Aug 17
Diode lasers to accelerate optical communications			Nov 16

Better speech quantizing for pulse-code modulation	p84	Nov
Combined coding increases spectrum usage	p64	Oct 2
Oesign of advanced Syncom begins		
Diode lasers to accelerate optical communications		

Faster frequency switching with phase-lock oscillators.	p54	Oct 26
Getting signals through to submarines	p52	Sep 14
Grant Haystack radar facility	p49	Nov 9
How H-blast affected communication links	p20	Jul 20
IRE Symposium: Tropo systems better with seven beams	p24	Oct 19
Land mobile radio seeks end to frequency squeeze	p18	Nov 30
Modern antennas in space communications	p39	Sep 7
Modulation technique combats impulse noise	p62	Sep 21
New communications propagation path may lie	-76	Nov 23
above the exosphere	p∡o	
demodulation of signals	p18	Aug 31
Polarizers modulate laser beam	p21	Aug 24
Project Relay communications satellite	p46	Oct 5
Single-sideband exciter uses planar silicon transistors.		Aug 10
Spuncast plastics achieve reflector precision Synchronism doesn't matter in pulse-code	p134	Nov 30
modulated speech	p58	Oct 19
Telstar aids NASA budget	p 30	Jul 20
Telstar to offer transoceanic TV	p28	Jul 13
Telstar's Ty programs underline U.S.	- 26	Aug. 17
European cooperation Up-to-date nomograph aids tropo antenna design	p20	Aug 17 Oct 26
Versatile zener diode array forms high-speed quantizer.	p52	Aug 17
,,,,,,,,,,,,,,,		
COMPONENTS		
Failure analysts curb device faults	p68	Oct 12 Dec 21
How to choose air-tight sealing materials Ordered geometry for component design	086	Sep 28
Reliability: 1962	p53	Nov 30
Activation of the second secon		
COMPUTERS		
Computer Applications Symposium: Computer	- 10	Nov 16
unsnarls traffic in tunnel	p 18	Aug 31
Cryosar: promising element for tommorow's computers.	p 39	Aug 17
D-c level shifter checks new computer modules	p44	Juil 6
Form logic matrix with diode ribbons	p100	Aug 10
Improved electronic differentiator has low noise factor .	p46	Jul 27 Dec 14
Japan closing computer door	p10	Dec 14
Latest military computer applications	p30	Jul 13
New approach to serial decoding eliminates		- 3
static storage	p32	Aug 24
Nonlinear resistors enhance display-panel contrast		Aug 3 Aug 3
Photo reader aids pattern recognition study		Aug 3 Sep 28
Versuare annog storage asso territe to to the		-
CONFERENCES		
CONFERENCES ACM: Computer makes maps from stereo photos	p28	Aug 31
CONFERENCES ACV: Computer makes maps from stereo photos AMA: Eye examinations are automated	p28	5
CONFERENCES ACW: Computer makes maps from stereo photos AMA: Eye examinations are automated Amour Symposium: Failure analysis; key to	p28 p52	Aug 31 Aug 3
CONFERENCES ACM: Computer makes maps from stereo photos AMA: Eye examinations are automated Amour Symposium: Failure analysis; key to better reliability	p28 p52	Aug 31 Aug 3
CONFERENCES ACM: Computer makes maps from stereo photos AMA: Eye examinations are automated Amour Symposium: Failure analysis; key to better reliability Computer Applications Symposium: Computer unsnaris Varific in tunnel.	p28 p52 p28 p28	Aug 31 Aug 3
CONFERENCES ACW: Computer makes maps from stereo photos AMA: Eye examinations are automated Amour Symposium: Failure analysis: key to better reliability Computer Applications Symposium: Computer unsnarls traffic in tunnel Conference on Maintainability of Electronic	p28 p52 p28 p28	Aug 31 Aug 3 Oct 12
CONFERENCES ACM: Computer makes maps from stereo photos AMA: Eye examinations are automated Amour Symposium: Failure analysis: key to better reliability Computer Applications Symposium: Computer unsnarts utaffic in tunnel. Conference on Maintainability of Electronic Equipment: Milltary maintainability specs	p28 p52 p28 p28	Aug 31 Aug 3 Oct 12 Nov 16
CONFERENCES ACM: Computer makes maps from stereo photos AMA: Eye examinations are automated Amour Symposium: Failure analysis; key to better reliability Computer Applications Symposium: Computer unsnarts Varific in tumnel. Conference on Maintainability of Electronic Equipment. Milltary maintainability specs am at simplifying repair jobs	p28 p52 p28 p28	Aug 31 Aug 3 Oct 12 Nov 16
CONFERENCES ACM: Computer makes maps from stereo photos AMA: Eye examinations are automated Amour Symposium: Failure analysis: Key to better reliability Computer Applications Symposium: Computer unsnarls utaffic in tunnel Conference on Maintainability of Electronic Equipment: Milltary maintainability specs aum at simplifying repair jobs ECCANE: Aurcraft navgation: is dopler or	p28 p52 p28 p28 p18	Aug 31 Aug 3 Oct 12 Nov 16
CONFERENCES ACM: Computer makes maps from stereo photos AMA: Eye examinations are automated Amour Symposium: Failure analysis; key to better reliability Computer Applications Symposium: Computer unsnarts utilic in tunnet. Conference on Maintainability of Electronic Equipment. Milltary maintainability specs am at simplifying repair jobs ECCANE: Aurcraft navigation: is doppler or inertial better? Ela Winter Conferences: Panel urges weapons	p28 p52 p28 p28 p18 p28 p28	Aug 31 Aug 3 Oct 12 Nov 16 Sep 14 Oct 12
CONFERENCES ACM: Computer makes maps from stereo photos AMA: Eye examinations are automated Amour Symposium: Failure analysis: key to better reliability Computer Applications Symposium: Computer unsnarts urafific in tunnel. Conference on Maintainability of Electronic Equipment: Milltary maintainability specs am at simplifying repart jobs ECCANE: Aircraft navigation: is doppler or inertial better? EIA Winter Conferences: Panel urges weapons system planers tobe more realistic.	p28 p52 p28 p28 p18 p28 p28	Aug 31 Aug 3 Oct 12 Nov 16 Sep 14
CONFERENCES ACM: Computer makes maps from stereo photos AMA: Eye examinations are automated Amour Symposium: Failure analysis: key to better reliability Computer Applications Symposium: Computer unsnaits utific in tunnel. Conference on Maintainability of Electronic Equipment: Milltary maintainability specs aum at simplifying repair jobs ECCANE: Aircraft navigation: is doppler or inertial better? EIA Winter Conferences: Panel urges weapons system planners to be more realistic Famborough Air Show. Missile cutback rocks	p28 p52 p28 p28 p18 p28 p28 p18 p28 p26	Aug 31 Aug 3 Oct 12 Nov 16 Sep 14 Oct 12 Dec 14
CONFERENCES ACM: Computer makes maps from stereo photos AMA: Eye examinations are automated Amour Symposium: Failure analysis: Key to better reliability Computer Applications Symposium: Computer unsnarls traffic in tunnel Conference on Maintainability of Electronic Equipment Military maintainability specs am at simplifying repair jobs ECCANE: Aurcraft navugation: is dopler or inertial better? EIA Winter Conferences: Panel urges weapons system planners tobe more realistic Famborough Air Show: Missile cutback rocks British avaiton electronics.	p28 p52 p28 p28 p18 p28 p28 p18 p28 p26	Aug 31 Aug 3 Oct 12 Nov 16 Sep 14 Oct 12 Dec 14
CONFERENCES ACM: Computer makes maps from stereo photos AMA: Eye examinations are automated Amour Symposium: Failure analysis: Key to better reliability Computer Applications Symposium: Computer unsnals utific in tunnel	p28 p52 p28 p18 p28 p28 p18 p28 p18 p26 p18	Aug 31 Aug 3 Oct 12 Nov 16 Sep 14 Oct 12 Dec 14 Sep 21
CONFERENCES ACM: Computer makes maps from stereo photos AMA: Eye examinations are automated Amour Symposium: Failure analysis: key to better reliability Computer Applications Symposium: Computer unsnats utaffic in tunnel. Conference on Maintainability of Electronic Equipment: Milltary maintainability specs am at simplifying repar jobs ECCANE: Aurcraft navigation: is doppler or inertial better? EIA Winter Conferences: Panel urges weapons system planners to be more realistic. Famborough Air Show: Missile cutback rocks British avaiton electronics. IAS: Oesigners see space guioance systems turning into mosaics of optical cells.	 p28 p52 p26 p18 p28 p18 p26 p18 p26 p18 	Aug 31 Aug 3 Oct 12 Nov 16 Sep 14 Oct 12 Dec 14 Sep 21 Jul 6
CONFERENCES ACM: Computer makes maps from stereo photos AMA: Eye examinations are automated Amour Symposium: Failure analysis: key to better reliability Computer Applications Symposium: Computer unsnaits utific in tunnel. Conference on Maintainability of Electronic Equipment: Military maintainability specs aum at simplifying repair jobs ECCANE: Aircraft navigation: is dopler or inertial better? ElA Winter Conferences: Panel urges weapons system planners to be more realistic Famborough Air Show: Missile cutback rocks British aviation electronics IAS: Designers see space quioance systems turning into mosaics of optical cells IRE Symposium: Tropo systems better with seven beams.	 p28 p52 p26 p18 p28 p18 p26 p18 p26 p18 	Aug 31 Aug 3 Oct 12 Nov 16 Sep 14 Oct 12 Dec 14 Sep 21 Jul 6
CONFERENCES ACM: Computer makes maps from stereo photos AMA: Eye examinations are automated Amour Symposium: Failure analysis: key to better reliability Computer Applications Symposium: Computer unsnatis uaffic in tunnel. Conference on Maintainability of Electronic Equipment: Milltary maintainability specis am at simplifying repair jobs ECCANE: Aurrard navugation: is doppler or inertial better? EIA Winter Conferences: Panel urges weapons system planners tobe more realistic. Famborough Air Show: Missile cutback rocks British avaiton electronics. IAS: Oesigners see space guicance systems turning into mosaics of optical cells. IRE Symposium: Tropo systems better with seven beams	 p28 p52 p28 p18 p28 p18 p26 p18 p26 p18 p26 p18 p26 p18 p26 p18 	Aug 31 Aug 3 Oct 12 Nov 16 Sep 14 Oct 12 Dec 14 Sep 21 Jul 6 Oct 19
CONFERENCES ACM: Computer makes maps from stereo photos AMA: Eye examinations are automated Amour Symposium: Failure analysis: key to better reliability Computer Applications Symposium: Computer unsnaris turific in tunnel Conference on Maintainability of Electronic Equipment: Milltary maintainability specs arm at simplifying repair jobs ECCANE: Arcraft navigation: is dopler or inertial better? ElA Winter Conferences: Panel urges weapons system planners tobe more realistic. Famborough Air Show: Missile cutback rocks British aviation electronics IAS: Designers see space guioance systems turning into mosaics of optical cells IRE Symposium: Tropo systems better with seven beams.	 p28 p52 p28 p18 p28 p18 p26 p18 p26 p18 p26 p24 p26 	Aug 31 Aug 3 Oct 12 Nov 16 Sep 14 Oct 12 Dec 14 Sep 21 Jul 6 Oct 19 Nov 9
CONFERENCES ACM: Computer makes maps from stereo photos AMA: Eye examinations are automated Amour Symposium: Failure analysis: key to better reliability Computer Applications Symposium: Computer unsnarts traffic in tunnel Conference on Maintainability of Electronic Equipment: Milltary maintainability specs am at simplifying repar jobs ECCANE: Aircraft navigation: is doppler or inertial better? EIA Winter Conferences: Panel urges weapons system planners tobe more realistic. Famborough Air Show: Missile cutback rocks British aviation electronics. IAS: Oesigners see space guicance systems turming into mosaics of optical cells IRE Symposium: Tropo systems better with seven beams. IRE-FGED: Electrostatic focusing gives klystrons greater efficiency. JACC: Adaptive automatic control stressed NEC: form for industry-education cooperation.	 p28 p52 p28 p28 p18 p28 p18 p26 p18 p26 p24 p24 p28 p29 p29 p21 p21 p22 p22 p23 p30 	Aug 31 Aug 3 Oct 12 Nov 16 Sep 14 Oct 12 Dec 14 Sep 21 Jul 6 Oct 19 Nov 9 Jul 20
CONFERENCES ACM: Computer makes maps from stereo photos AMA: Eye examinations are automated Amour Symposium: Failure analysis: key to better reliability Computer Applications Symposium: Computer unsnaris Vaffic in tunnel Conference on Maintainability of Electronic Equipment: Milltary maintainability specs aum at simplifying repair jobs ECCANE: Aircraft navigation: is dopler or inertial better? EIA Winter Conferences: Panel urges weapons system planners tobe more realistic. Famborough Air Show: Missile cutback rocks British aviation electronics IAS: Oesigners see space guioance systems tuming into mosaics of optical cells IRE Symposium: Tropo systems better with seven beams IRE-PGED: Electrostatic focusing gives klystrons greater efficiency. JACC: Adaptive automatic control stressed. NEC: forum for industy-education cooperation National Electronics Conference technical preview.	 p28 p52 p28 p28 p18 p28 p18 p26 p18 p26 p24 p24 p28 p29 p29 p21 p21 p22 p22 p23 p30 	Aug 31 Aug 3 Oct 12 Nov 16 Sep 14 Oct 12 Dec 14 Sep 21 Jul 6 Oct 19 Nov 9 Jul 20
CONFERENCES ACM: Computer makes maps from stereo photos AMA: Eye examinations are automated Amour Symposium: Failure analysis: key to better reliability Computer Applications Symposium: Computer unsnats utaffic in tunnel. Conference on Maintainability of Electronic Equipment: Millary maintainability specs am at simplifying repair jobs ECCANE: Aurcraft navigation: is doppler or inertial better? EIA Winter Conferences: Panel urges weapons system planners to be more realistic. Famborough Air Show: Missile cutback rocks British avaiton electronics. IAS: Oesigners see space guioance systems turning into mosaics of optical cells. IRE-PGED: Electrostatic focusing gives klystrons greater efficiency. JACC: Adaptive automatic control stressed. NeC: forum for industy-education cooperation National Electronics Conference technical preview	 p28 p52 p28 p18 p28 p18 p28 p18 p26 p18 p26 p18 p26 p18 p27 p28 p30 p39 	Aug 31 Aug 3 Oct 12 Nov 16 Sep 14 Oct 12 Dec 14 Sep 21 Jul 6 Oct 19 Nov 9 Jul 20 Oct 5 Oct 5
CONFERENCES ACM: Computer makes maps from stereo photos AMA: Eye examinations are automated Amour Symposium: Failure analysis: key to better reliability Computer Applications Symposium: Computer unsnaits traffic in tunnel Conference on Maintainability of Electronic Equipment: Milltary maintainability specs am at simplifying repart jobs ECCANE: Arrcraft navigation: is dopler or inertial better? EIA Winter Conferences: Panel urges weapons system planners tobe more realistic. Famborough Air Show: Missile cutback rocks British aviation electronics IAS: Designers see space guioance systems turming into mosaics of optical cells IRE Symposium: Tropo systems better with seven beams IRE-FOGED: Electrostatic focusing gives klystrons greater efficiency JACC: Adaptive automatic control stressed NEC: form or industry-education cooperation National Electronics Conference technical preview Navy Laboratory Microelectronics Conference:	 p28 p52 p28 p18 p28 p18 p28 p18 p26 p18 p26 p18 p26 p18 p27 p28 p30 p39 	Aug 31 Aug 3 Oct 12 Nov 16 Sep 14 Oct 12 Dec 14 Sep 21 Jul 6 Oct 19 Nov 9 Jul 20 Oct 5 Oct 5
CONFERENCES ACM: Computer makes maps from stereo photos AMA: Eye examinations are automated Amour Symposium: Failure analysis: key to better reliability Computer Applications Symposium: Computer unsnarts traffic in tunnel Conference on Maintainability of Electronic Equipment: Milltary maintainability specs am at simplifying repar jobs ECCANE: Aircraft navigation: is dopler or inertial better? EIA Winter Conferences: Panel urges weapons system planners tobe more realistic. Famborough Air Show: Missile cutback rocks British aviation electronics. IAS: Oesigners see space guicance systems turming into mosaics of optical cells. IRE Symposium: Tropo systems better with seven beams. IRE-FGED: Electrostatic focusing gives klystrons greater efficiency. JACC: Adaptive automatic control stressed NetC: forum or industry-education cooperation National Electronics Conference technical preview. Navy Laboratory Miccrolectronics development programs Northeast Electronics Research and Engineering Meeting Highlights.	 p28 p52 p28 p18 p28 p18 p26 p18 p26 p18 p26 p24 	Aug 31 Aug 3 Oct 12 Nov 16 Sep 14 Oct 12 Dec 14 Sep 21 Jul 6 Oct 19 Nov 9 Jul 20 Oct 5 Oct 5 Oct 5
CONFERENCES ACM: Computer makes maps from stereo photos AMA: Eye examinations are automated Amour Symposium: Failure analysis: key to better reliability Computer Applications Symposium: Computer unsnal's traffic in tunnel	 p28 p52 p28 p18 p28 p18 p26 p18 p26 p28 p39 p39	Aug 31 Aug 3 Oct 12 Nov 16 Sep 14 Oct 12 Dec 14 Sep 21 Jul 6 Oct 19 Nov 9 Jul 20 Oct 5 Oct 5 Oct 5 Oct 12 Nov 2
CONFERENCES ACM: Computer makes maps from stereo photos AMA: Eye examinations are automated Amour Symposium: Failure analysis: key to better reliability Computer Applications Symposium: Computer unsnal's traffic in tunnel	 p28 p52 p28 p18 p28 p18 p26 p18 p26 p28 p39 p39	Aug 31 Aug 3 Oct 12 Nov 16 Sep 14 Oct 12 Dec 14 Sep 21 Jul 6 Oct 19 Nov 9 Jul 20 Oct 5 Oct 5 Oct 5 Oct 12 Nov 2
CONFERENCES ACM: Computer makes maps from stereo photos AMA: Eye examinations are automated Amour Symposium: Failure analysis: Key to better reliability Computer Applications Symposium: Computer unsnals utific in tunnel. Conference on Maintainability of Electronic Equipment: Millary maintainability specs am at simplifying repair jobs ECCANE: Arcraft navigation: is dopler or inertial better? ELA winter Conferences: Panel urges weapons system planners to be more realistic Famborough Air Show: Missile cutback rocks British aviation electronics IAS: Designers see space guioance systems turning into mosarcs of optical cells IRE Symposium: Tropo systems better with seven beams. IRE-PGED: Electronistic focusing gives klystrons greater efficiency JACC: Adaptive automatic control stressed NEG: forum for industy-education cooperation National Electronics Conference: Navy Laboratory Microelectronics Conference: Navy Laboratory Microelectronics Conferences: Navy bab microelectronics Conferences: Navy bab microelectronics development programs Northeast Electronics Research and Engineering Meeting Highlights NEREM: Web Key Baland launches drive for more space vork NEREM: What lies ahead for transistors?	 p28 p52 p28 p28 p18 p28 p18 p26 p28 p26 p24 p30 p24 p35 p24 p62 	Aug 31 Aug 3 Oct 12 Nov 16 Sep 14 Oct 12 Dec 14 Sep 21 Jul 6 Oct 19 Nov 9 Jul 20 Oct 5 Oct 5 Oct 5 Oct 5 Oct 12 Nov 2 Nov 2
CONFERENCES ACM: Computer makes maps from stereo photos AMA: Eye examinations are automated Amour Symposium: Failure analysis: key to better reliability Computer Applications Symposium: Computer unsnaits traffic in tunnel. Conference on Maintainability of Electronic Equipment: Milltary maintainability specs am at simplifying repar; jobs ECCANE: Arcraft navigation: is dopler or inertial better? EIA Winter Conferences: Panel urges weapons system planners tobe more realistic. Famborough Air Show. Missile cutback rocks British aviation electronics IAS: Designers see space guidance systems turming into mosaics of optical cells IRE Symposium: Tropo systems better with seven beams. IRE-PGED: Electrostatic focusing gives klystrons greater efficiency JACC: Adaptive automatic control stressed NEC: forum or industy-education cooperation National Electronics Conference technical preview. Navy Laboratory Microelectronics Conference: Navy bush microelectronics development programs Northeast Electronics Research and Engineering Meting Highlights. NEREM: New England launches drive for more space work NEREM: New England launches drive for more space work NEREM: What lies ahead for transistors? PGMIL: Latest milltary computer applications 	 p28 p52 p28 p28 p18 p28 p18 p26 p18 p26 p18 p26 p18 p26 p24 p35 p24 p62 p30 	Aug 31 Aug 3 Oct 12 Nov 16 Sep 14 Oct 12 Dec 14 Sep 21 Jul 6 Oct 19 Nov 9 Jul 20 Oct 5 Oct 5 Oct 5 Oct 12 Nov 2 Nov 2 Nov 2 Nov 2 Nov 2
CONFERENCES ACM: Computer makes maps from stereo photos AMA: Eye examinations are automated Amour Symposium: Failure analysis: Key to better reliability Computer Applications Symposium: Computer unsnal's traffic in tunnel	 p28 p52 p28 p28 p18 p28 p18 p26 p18 p26 p18 p26 p18 p26 p24 p35 p24 p62 p30 	Aug 31 Aug 3 Oct 12 Nov 16 Sep 14 Oct 12 Dec 14 Sep 21 Jul 6 Oct 19 Nov 9 Jul 20 Oct 5 Oct 5 Oct 5 Oct 12 Nov 2 Nov 2 Nov 2 Nov 2 Nov 2
CONFERENCES ACM: Computer makes maps from stereo photos AMA: Eye examinations are automated Amour Symposium: Failure analysis: key to better reliability Computer Applications Symposium: Computer unsnats traffic in tunnel. Conference on Maintainability of Electronic Equipment: Millary maintainability specs am at simplifying repar jobs ECCANE: Aurcraft navigation: is doppler or inertial better? ELA Winter Conferences: Panel urges weapons system planners to be more realistic. Famborough Air Show: Missile cutback rocks British avaiton electronics IAS: Oesigners see space guioance systems turning into mosaics of optical cells IRE-PGED: Electrostatic focusing gives klystrons greater efficiency JACC: Adaptive automatic control stressed NeEC; forum for industy-education cooperation National Electronics Conference technical preview Navy Laboratory Miccolectonics development programs Northeast Electronics Research and Engineering Meeting Highlights NEREM: New England launches drive for more space work NeEREM: What lies ahead for transistors? PCML: Latest military computer applications Pacific Energy Conversion Conference: exolic power sources Sourds	 p28 p52 p28 p28 p18 p26 p18 p26 p18 p26 p24 p26 p39 p24 p35 p36 p26 	Aug 31 Aug 3 Oct 12 Nov 16 Sep 14 Oct 12 Dec 14 Sep 21 Jul 6 Oct 19 Nov 9 Jul 20 Oct 5 Oct 12 Nov 2 Nov 2 Nov 2 Nov 16 Jul 13 Jul 13
CONFERENCES ACM: Computer makes maps from stereo photos AMA: Eye examinations are automated Amour Symposium: Failure analysis: Key to better reliability Computer Applications Symposium: Computer unsnals staffic in tunnel	 p28 p52 p28 p28 p18 p26 p18 p26 p18 p26 p24 p26 p39 p24 p35 p36 p26 	Aug 31 Aug 3 Oct 12 Nov 16 Sep 14 Oct 12 Dec 14 Sep 21 Jul 6 Oct 19 Nov 9 Jul 20 Oct 5 Oct 12 Nov 2 Nov 2 Nov 2 Nov 16 Jul 13 Jul 31
CONFERENCES ACM: Computer makes maps from stereo photos AMA: Eye examinations are automated Amour Symposium: Failure analysis: key to better reliability Computer Applications Symposium: Computer unsnaits utaffic in tunnel. Conference on Maintainability of Electronic Equipment: Millary maintainability specis am at simplifying repair jobs ECCANE: Aurcraft navigation: is doppler or inertial better? ELA Winter Conferences: Panel urges weapons system planners to be more realistic. Famborough Air Show: Missile cutback rocks British avaiton electronics IAS: Oesigners see space guicance systems turning into mosaics of optical cells IRE-PGED: Electrostatic focusing gives klystrons greater efficiency. JACC: Adaptive automatic control stressed. NeEC: forum for industy-education cooperation National Electronics Conference technical preview. Navy Laboratory Microelectronics development programs Northeast Electronics Conference: exolic more space work. NEREM: New England launches drive for more space work. NeREM: What lies ahead for transistors? PedML: Latest military computer applefactions. Pacific Energy Conversion Conference: exolic power sources.	 p28 p52 p28 p28 p18 p26 p18 p26 p18 p26 p24 p26 p39 p24 p35 p24 p30 p24 p30 p24 p30 p24 p30 p24 p30 p24 p30 p24 	Aug 31 Aug 3 Oct 12 Nov 16 Sep 14 Oct 12 Dec 14 Sep 21 Jul 6 Oct 19 Nov 9 Jul 20 Oct 5 Oct 19 Nov 9 Jul 20 Nov 2 Nov 16 Jul 13 Jul 27
CONFERENCES ACM: Computer makes maps from stereo photos AMA: Eye examinations are automated Amour Symposium: Failure analysis: Key to better reliability Computer Applications Symposium: Computer unsnals staffic in tunnel	 p28 p52 p28 p28 p28 p28 p28 p26 p24 p26 p39 p24 p62 p30 p26 p24 p30 p26 p24 p30 p26 p30 p24 p30 p26 p30 p30 	Aug 31 Aug 3 Oct 12 Nov 16 Sep 14 Oct 12 Dec 14 Sep 21 Jul 6 Oct 19 Nov 9 Jul 20 Oct 5 Oct 12 Nov 2 Nov 3 Nov 3 No
CONFERENCES ACM: Computer makes maps from stereo photos AMA: Eye examinations are automated Amour Symposium: Failure analysis: key to better reliability Computer Applications Symposium: Computer unsnaits traffic in tunnel. Conference on Maintainability of Electronic Equipment: Millitary anitainability specs am at simplifying repar jobs ECCANE: Aurcraft navigation: is doppler or inertial better? ELA Winter Conferences: Panel urges weapons system planners to be more realistic. Famborough Air Show. Missile cutback rocks British avaiton electronics IAS: Oesigners see space guidance systems turning into mosaics of optical cells IRE-PGED: Electrostatic focusing gives klystrons greater efficiency. JACC: Adaptive automatic control stressed NeC: forum or industy-education cooperation National Electronics Conference technical preview. Navy Laborary Microelectronics development programs Northeast Electronics Research and Engineering Meeting Highlights. NEREM: New England launches drive for more space work. NEREM: New England launches drive for	 p28 p52 p28 p18 p28 p18 p26 p18 p26 p24 p26 p24 p26 p39 p24 p30 p24 p30 p24 p30 p24 p30 p14 	Aug 31 Aug 3 Oct 12 Nov 16 Sep 14 Oct 12 Dec 14 Sep 21 Jul 6 Oct 19 Nov 9 Jul 20 Oct 5 Oct 12 Nov 2 Nov 2 Nov 16 Jul 13 Aug 31 Jul 27 Nov 9 Nov 23
CONFERENCES ACM: Computer makes maps from stereo photos AMA: Eye examinations are automated Amour Symposium: Failure analysis: key to better reliability Computer Applications Symposium: Computer unsnals traffic in tunnel Conference on Maintainability of Electronic Equipment Milltary maintainability specs am at simplifying repair jobs ECCANE: Arcraft navigation: is dopler or inertial better? El A Winter Conferences: Panel urges weapons system planners to be more realistic Famborough Air Show: Missile cuback rocks British avaiton electronics IAS: Gesigners see space guioance systems tuming into mosarcs of optical cells IRE-PGED: Electrostatic focusing gives klystrons greater efficiency JACC: Adaptive automalic control stressed NEC: Forum for industry-education cooperation National Electronics Conference: Navy Laboratory Microelectronics Gevelopment programs Northeast Electronics Conference: exolic Netting Highlights NEREM: We England Launches drive for more space voix NEREM: Will elos abead for transistors? Pacific Energy Conversion Conference: exolic power sources. Solid State: New infrared-generating diode transmits television over modulated light ray. Symposium: Optical techniques can raise computer speed. Lasers can aid plasma propulsion	 p28 p52 p28 p18 p28 p18 p26 p18 p26 p24 p26 p24 p26 p39 p24 p30 p24 p30 p24 p30 p24 p30 p14 	Aug 31 Aug 3 Oct 12 Nov 16 Sep 14 Oct 12 Dec 14 Sep 21 Jul 6 Oct 19 Nov 9 Jul 20 Oct 5 Oct 12 Nov 2 Nov 2 Nov 16 Jul 13 Aug 31 Jul 27 Nov 9 Nov 23
CONFERENCES ACM: Computer makes maps from stereo photos AMA: Eye examinations are automated Amour Symposium: Failure analysis: key to better reliability Computer Applications Symposium: Computer unsnats buffic in tunnet. Conference on Maintainability of Electronic Equipment: Millary maintainability specs am at simplifying repar jobs ECCANE: Aurcraft navigation: is doppler or inertial better? ELA Winter Conferences: Panel urges weapons system planners to be more realistic. Famborough Air Show: Missile cutback rocks British avaiton electronics IAS: Oesigners see space guicance systems turning into mosaics of optical cells IRE-PGED: Electrostatic focusing gives klystrons greater efficiency. JACC: Adaptive automatic control stressed. NeEC: forum for industy-education cooperation National Electronics Conference technical preview. Navy Laboratory Microelectronics development programs Northeast Electronics Conference: exolic power sources. Navy to push microelectronics development programs Northeast Electronics Conference: exolic power sources. NeEREM: What lies ahead for transistors? PECMLI: Latest military computer applications. Pacific Energy Conversion Conference: exolic power sources. NergeRW: What lies ahead for transistors? PeCMLI: Latest military computer applications. Pacific Energy Conversion Conference: exolic power sources. Symposium: Will diode lasers obsolete exiter lasers?. Symposium on Advanced Propulsion Techniques: Lasers can aid plasma propulsion.	 p28 p52 p28 p18 p28 p18 p26 p18 p26 p24 p30 p24 p30 p24 p30 p14 p30 p14 p30 p14 p24 	Aug 31 Aug 3 Oct 12 Nov 16 Sep 14 Oct 12 Dec 14 Sep 21 Jul 6 Oct 19 Nov 9 Jul 20 Oct 5 Oct 12 Nov 2 Nov 2 Nov 16 Jul 13 Jul 27 Nov 9 Nov 23 Oct 19
CONFERENCES ACM: Computer makes maps from stereo photos AMA: Eye examinations are automated Amour Symposium: Failure analysis: Key to better reliability Computer Applications Symposium: Computer unsnals staffic in tunnel	 p28 p52 p28 p18 p26 p18 p26 p18 p26 p24 p26 p24 p25 p30 p24 p62 p30 p24 p20 	Aug 31 Aug 3 Oct 12 Nov 16 Sep 14 Oct 12 Dec 14 Sep 21 Jul 6 Oct 19 Nov 9 Jul 20 Oct 5 Oct 12 Nov 2 Nov 2 Nov 2 Nov 2 Nov 2 Nov 2 Soct 5 Oct 12 Nov 2 Nov 2
CONFERENCES ACM: Computer makes maps from stereo pholos AMA: Eye examinations are automated Amour Symposium: Failure analysis: key to better reliability Computer Applications Symposium: Computer unsnaits traffic in tunnel. Conference on Maintainability of Electronic Equipment: Milltary maintainability specs am at simplifying repar jobs ECCANE: Aurcraft navigation: is doppler or inertial better? ELA Winter Conferences: Panel urges weapons system planners to be more realistic. Famborough Air Show. Missile cutback rocks British avaiton electronics IAS: Oesigners see space guidance systems turning into mosaics of optical cells IRE: ProED: Electrostatic focusing gives klystrons greater efficiency. JACC: Adaptive automatic control stressed NeEC: forum or industry-education cooperation National Electronics Conference technical preview. Navy Laborary Microelectronics development programs Northeast Electronics Research and Engineering Meeting Highlights. NEREM: New England launches drive for more space work. NEEREM: We England launches drive for more space work. NEEREM: We England launches drive for more space work. NEEREM: We England launches drive for more space work. NEEREM: New England launches drive for more space work. NEEREM: We England launches drive for more space work. NEEREM: We England launches drive for more space work. NEEREM: New England launches drive for more space work. NEEREM: We England launches driv	 p28 p52 p28 p18 p26 p18 p26 p18 p26 p24 p26 p39 p24 p62 p30 p24 p30 p24 p30 p30	Aug 31 Aug 3 Oct 12 Nov 16 Sep 14 Oct 12 Dec 14 Sep 21 Jul 6 Oct 19 Nov 9 Jul 20 Oct 5 Oct 12 Nov 2 Nov 2 No
CONFERENCES ACM: Computer makes maps from stereo photos AMA: Eye examinations are automated Amour Symposium: Failure analysis: key to better reliability Computer Applications Symposium: Computer unsnaits traffic in tunnel	 p28 p52 p28 p18 p26 p18 p26 p18 p26 p24 p26 p39 p24 p62 p30 p24 p30 p24 p30 p30	Aug 31 Aug 3 Oct 12 Nov 16 Sep 14 Oct 12 Dec 14 Sep 21 Jul 6 Oct 19 Nov 9 Jul 20 Oct 5 Oct 12 Nov 2 Nov 2 No

transmitters .

... p66 Sep 28

CONTROL CIRCUITS

Adaptive control helps X-15 fly 60 miles high How to select shaft-position encoders Shaft resetter reduces loading Testing space craft with induction heaters Thermoelectric chamber stabilizes p-c board	p 48 p 62 p 38 p 64	Aug 24 Aug 31 Sep 7 Aug 24 Aug 17
Transistor circuits control small d-c motors Transistor systems for precision helicopter flying Transistors save truck batteries	p48 p20 p30	Aug 24 Dct 5 Dct 12
Balinverter - frequency-insensitive balanced converter .	- 4/	
		Nov 2
D-c level shifter checks new computer modules	p44	Jul 6
How to select shaft-position encoders	p48	Aug 31
Improved superregenerator has quench converter	p53	Sep 21
Inexpensive converter gives 5, 000 volts d-c	p54	Jul 13

Inexpensive converter gives 5,000 volts d-c	p54	Jul 13
Microwave conversion efficiency reaches 70%	p76	Sep 28
New approach to serial decoding eliminates		
static storage	p32	Aug 24
New way to multiply Q with transistors	p 48	Jul 13
Precise converter takes current analog of digital		
voltage pulses	p68	Aug 10
Shaft resetter reduces loading	p62	Sep 7
Versatile zener diode array forms highspeed		
quantizer	p52	Aug 17

CORES

(See also Ferrite Devices; Magnetics; Memorles)		
Broaden transformer frequency response	p52	Aug 24
Novel digital signal generator uses magnetic-		-
core pegboard	p46	Jul 6
Tristable cores detect errors in binary data		Dct 5
Unconventional approach to pulse-width measurements .	p51	Oct 26

Thistable cores detect endrs in binary data		
Unconventional approach to pulse-width measurements .	p51	Oct 26
Versatile analog storage uses ferrite cores	p60	Sep 28
CRYOGENICS		
Cryosar: promising element for tomorrow's computers	p39	Aug 17
Diode makes accurate cryogenic thermometer		Nov 9
Gas process makes superconducting wire	p62	Jul 27

DATA PROCESSING DELAY LINES Class digital delay lines: new computer component p60 Nov 9 Novel slotted line uses slow-wave technique p46 Aug 31 Dptimum mode for magnetostrictive delay lines p43 Aug 31 DETECTORS (See also Diodes; Infrared; Nucleonics; Photoelectric Devices; Radiation; Transducers)

Mariner II Instrumentation: what will it see on Venus? .	p42	Dec 14
Simple f-m demodulator for audio frequencies	p89	Nov 30
Unique two-channel tachometer uses radioisotopes		

DIGITAL TECHNIQUES See Pulse Techniques

DIODES

(See also Tunnel Diodes)	
Better ways to protect transistors with zener	
diodes and fuses	Sep 28
Cooled diode cuts noise in parametric amplifier	Oct 26
Diode lasers to accelerate optical communications p24	Nov 16
	Nov 9
Evaluating integrated-circuit performance	Aug 17
	Oct 12
Faster zener diodes make new uses possible p54	Oct 19
Five new diode circuits for nanosecond microwave	
switching	Aug 31
Form logic matrix with diode ribbons	Aug 10
Gallium-arsenide diode sends television by	
infrared beam	Oct 5
Logic blocks offer design flexibility p58	Jul 27
Microwave conversion efficiency reaches 70% p76	Sep 28
More on avalanche breakdown p 4	Nov 9
New approach to locked-pair tunnel-dlode logic p46	Aug 3
New infrared-generating diode transmits television	
over modulated light ray p24	Jul 27
New light source from tiny crystal	Dec 28
New vapor-deposition process creates tunnel diodes p58	Nov 2
Next step in laser communications: direct	
demodulation of signals	Aug 31
1962 WESCON: a technical preview	Aug 10
PNP-NPN circuits: new look at a familiar connection p42	Nov 23
Progress and pitfalls in microelectronics	Oct 19
Semiconductor modulators for modern magnetrons p42	Sep 14
Two transistors equal one constant-current diode p50	Jul 6
Versatile zener diode array forms high-	
speed quantizer	Aug 17
Why use silicon rectifiers for high-voltage service? p46	Dec 7
Will irradiation really improve transistors?	Jul 20
	001 20
DISPLAYS	
Air traffic control today and tomorrow Pt 1 p37	Dec 7
Pt 2 Improved navigation aids needed to tighten	Dec
wasted airspace	Dec 14
CRT provides three-dimensional displays	Nov 2
Compact new instrument finds undersea cable faults p48	Sep 14
Eliminating the human observer in air and space	Seb 14
	0-1-26
scouting missions	Oct 26
	D 01
processing with optical panels	Dec 21
Improved display panel described	Aug 31
New approach to electroluminescent displays p68	Sep 14

New approach to evolution mescent displays and the probability of the

DIVERSITY RECEPTION Versatile diversity combiner handles most missile-			
range signals	p40	Nov	2

EDUCATION

Five years? or a better four?	p 3	Dec 14
Preparing tapes for audio-visual aids	p58	Aug 3
Technicians: there aren't enough to meet		-
industry's needs	p28	Oct 5
Who's minding the stockroom?	p 3	Nov 2
ELECTROLUMINESCENCE		

First step in character recognition - Image

processing with optical panels		
New approach to electroluminescent displays	p68	Sep 14
New light source from tiny crystal	p52	Dec 28
Nonlinear resistors enhance display-panel contrast	p33	Aug 3

ELECTRONIC COUNTERMEASURES

E -FERRITE DEVICES Ferrite shapes pose no problem p56 Dec 14 Garnet simplifies preselector p29 Dec 14 New trends to low-power ferrite limiters p40 Dec 21 Tristable cores detect errors in binary data p60 Dcc 15 EIL TERS Design problems of modern television transmitters..... p53 Jul 20 Design problems of modern detersion datasificters pp3 Juli 20 Easy-lowse monographs eliminate filter actulations p2 Nov 30 Easy way to design ceramic resonator filters p54 Nov 9 Modulation technique combats impulse noise p62 Sep 21 New magnetic rods simplify circuits p52 Juli 13 Simplified low-pass filter design p52 Sep 7 FOREIGN ELECTRONICS FOREIGN ELECTRONICS p 3 Jul 6 Competition from Japan p 3 Jul 6 Electronics in Canada p 37 Sep 28 Hong Kong's transistor radio exports soar to p 30 Sep 28 Japan closing computer door p 18 Dec 14 Japan, revisited p 3 Oct 19 Japanese aim at computer market p 26 Sep 7 FREQUENCY MODULATION Can varactors get rid of f-m distortion in reflex klystrons? FUSES Better ways to protect transistors with zener dlodes

GENERATORS			
(See also Oscillators; Power Supplies; Test Equipmen	t)		
Compact new instrument finds undersea cable faults	p48	Sep	14
Gravity-wave generator is being built	p66	Aug	17
Long staircase generator	p54	Aug	31
Magnetic pickup generates frequency markers	p56	Nov	
New light-wave generators are tunable	p74	Oct	
Novel digital signal generator uses magnetic-core	pra	000	- '
pegboard	p46	Jul	6
One more transistor makes a linear sawtooth			
	p50	Dec	
PNP-NPN circuits: new look at a familiar connection	p42	Nov	
Simple square-wave generator	p47	Dec	21
GUIDED MISSILES			
Automatic checkout equipment for today's complex			
systems	p37	Jul	13
Checking readiness of missile guidance systems	p33	Jul	27
Farnborough Air Show: Missile cutback rocks British			
aviation electronics	p18	Sep	21
Low-level encoding approach: latest details of			
Titan II telemetry	p36	Nov	23
Microwaves measure solid fuel burning rates	p50	Nov	23
Ultraviolet space telescope will scan the stars	p37	Nov	
Versatile diversity combiner handles most missile-			-0
range signals	n40	Nov	2

- G -

	_		_
INDUCTION HEATING Testing space craft with Induction heaters	38	Aua	24
INDUSTRIAL ELECTRONICS		,	
New approaches to electronic self-repair		Jul Dec	
		Nov Aug	
INFRARED			
Circuit inspections speeded with infrared p Gallium-arsenide diode sends television by infrared	72	Jul	6
		0	

DCall	p44	000	
Handy nomogram speeds infrared system design			
Laser emits visible and infrared light			
Mercury and cadmium improve IR detectors			
National Electronics Conference technical preview			
Twin tracker follows missiles	p32	Nov 30	

INSTRUMENTS

(See also Analyzers; Generators; Recorders; Test Equipment) Automatic checkout equipment for today's complex

systems	p37	Jul	13
How to measure coulombs in irregular pulses	p72	Aug	10
Mariner II instrumentation: what will it see on Venus? .	p42	Dec	14
Microscope - Tv helps train assemblers	p56	Dec 2	28
Ultraviolet space telescope will scan the stars			
Unique engine tachometer uses only passive	-		
components	p40	Jul 3	27

INTEGRATED CIRCUITS See Microminiaturization

INTERFERENCE

Analysis center begins probe of space tracking RFI	p20	Aug 17	
How H-blast affected communication links	p20	Jul 20	
Will d-c power cause Interference?	p30	Sep 7	
Will interference specs get tougher?	p28	Nov 16	
INVERTERS			
(See also Converters; Power Supplies)			
New circuit design raises inverter frequency limits	p59	Dct 26	
Novel design techniques for transistor digital circuits .	p42	Aug 24	
Overcoming turn-on effects in silicon controlled			
rectifiers	p50	Aug 17	

KLYSTRONS		
Can varactors get rid of f-m distortion in reflex		
klystrons?	p42	Aug 3
IRE-PGED: Electrostatic focusing gives klystrons	· ·	-
greater efficiency	n26	Nov 9
New design concept reduces klystron weight		
Silver anniversary of klystron	p 3	Aug 31

LASERS & MASERS New optical masers use dissociative mechanism $\ldots \ p62$ Jul 6 Next step in laser communications: direct demodulation Meeting Highlights p35 Nov 2 Polarizers modulate laser beam p21 Aug 24 Single noble gases give 14 more laser frequencies p28 Aug 17 Symposium on Advanced Propulsion Techniques: Participation Participation Participation Participation LOGIC CIRCUITS

Novel design techniques for transistor digital circuits .		
Progress and pitfalls in microelectronics	p45	Oct 19
Unconventional approach to pulse-width measurements .	p51	Dct 26
Unique tunnel-diode circuit performs odd-and-even		
logic	061	Oct 19

LOUDSPEAKERS

Loudspeaker experts appraise trends	p70	Dec	7	
Loudspeaker rating system proposed	p30	Jul	6	

MAGNETIC AMPLIFIERS

New transistor regulator handles 500-watt outputs p48 Sep 21 Novel bi-level regulator reduces storage capacitance ... p74 Aug 10 MAGNETICS (See also Ferrites; Memories; Superconductivity; Thin Films)
 Usee also Ferrites', Memories', Superconductivity; Thin Films)

 Cascading ups parametic amplifier gain
 p60
 Sep 14

 Hall probes improve magnet testing
 p60
 Nov 16

 Magnetic pickup generates frequency markers
 p56
 Nov 16

 Measuring acceleration by magnetic suspension
 p62
 Oct 12

 New magnetic rods simplify circuits
 p62
 Jul 13

 Novel digital signal generator uses magnetic-core
 p66
 Jul 13

pegooard		
Optimum mode for magnetostrictive delay lines	p43	Aug 31
Tristable cores detect errors in binary data	p60	Oct 5
Unconventional approach to pulse-width measurements .	p51	Oct 26

MAGNETOSTRICTION

Detimum mode for magnetostrictive delay lines	
MAGNETRONS	

Designing special power supplies for voltage-tunable

oscillators	p48	Nov 2	
Semiconductor modulators for modern magnetrons	p42	Sep 14	
MANPOWER			
Annual DAD and the state of the state			
Aerospace R&D paces West's record-breaking sales .	p20	Aug 10	
More computing talent on the way from colleges	n26	Sen 28	
Techniciana Anna A	p20	Sch To	
Technicians: there aren't enough to meet industry's			
needs	-29	Oct 5	

reconficians: there aren't enough to meet industry's		
needs		
West starts recruiting early	p24	Aug 10
Who's minding the stockroom?	03	Nov 2

MARKETING See Business

MATCHING

Eliminate trial and error in broadband impedance

matching		
Get stability through mismatching	p50	Oct 19
How copper wire balances parallel power transistors	p47	Nov 23
Smith-chart short cut renormalizes feedline impedances.	p53	Nov 16

-			
	p66	Nov Nov	16
Interferometer is designed for Gemini radar	p62 p50	Nov Dct Nov	12 23
frequency probe Twin tracker follows missiles Ultrahigh-impedance amplifier for precise measurements Unique two-channel tachometer uses radioisotopes Use raster oscilloscopes for faster time measurements .	p32 p49 p44	Nov Nov Dct Dec Dec	30 5 7
Inexpensive monitor reads blood pressure automatically R-f energy powers latest biomedical devices	p40	Aug Nov Dec	23
1962 WESCON: a technical preview Novel digital signal generator uses magnetic-core	p59	Nov Aug	10
pegboard Tristable cores detect errors in binary data		Jul Dct	6 5
METEOROLOGY Scientists prepare to study quiet sun	p20	Sep	14
		Sep Oct	75
systems	p37 p28 p72 p37 p29 p47	Sep Jul Dec Aug Sep Dec Oct	6 7 17 14 28
Micromodules show durability plus radiation resistance Navy Laboratory Microelectronics Conference: Navy to push microelectronics development programs	p30 p24	Sep Oct	
Progress and pitfalls in microelectronics Putting a servo amplifier on a small silicon wafer	p33	Aug Oct Dec Sep	19 28
MICROPHONES Microphone calculations for the space age	p66	Nov	9
MICROWAVES Antenna Innovation: glass-fiber tube focuses microwave beam	p44	Sep	21
Countermeasures receiver tunes with passive elements, Marlner II instrumentation: what will It see on Verus?. Microwave conversion efficiency reaches 70% Microwave phototube - new detector for optical	p40 p42 p76	Jul Dec Sep	
receivers	p40	Jul Nov Dct Dec	23 12
Spuncast plastics achieve reflector precision p Switching high microwave power Using double-ridge waveguide for electronic countermeasures	p82	Nov Nov Oct	9
MILITARY ELECTRONICS	\$ 50	001	Í
Air Force revamping systems procurement operations Conference on Maintainability of Electronic Equipment: Military maintainability specs alm at simplifying		Sep	
repair jobs EIA panel urges weapons system planners to be more realistic	p26	Dec	14
realistic			
measures	pov	Uct	2
Ordered geometry for component design Packaging methods for thin films	p86 p72	Sep Jul	
MODULATORS Better speech quantizing for pulse-code modulation Modulation technique combats impulse noise New light-wave generators are tunable	p62	Nov Sep Dct	21
New pulse modulation method varies both frequency and width New tube shifts phase linearly with current	p50 p70 p42	Oct Nov Sep	9
Synchronism doesn't matter in pulse-code modulated speech		Dct Nov	19
MOLECULAR ELECTRONICS See Microminiaturization			
Transistor circuits control small d-c motors	p48 p30	Aug Dct	
MULTIVIBRATORS Compact new instrument finds undersea cable faults Eliminating the first stage of a nonostable multi-		Sep	
The set of	p54	Sep	7
New complementary transistors make series Schmitt circuits practical Novel design technique for transistor digital circuits One more transistor makes a linear sawtooth Simple square-wave generator	p52 p42 p50 p47	Aug Aug Dec Dec	31
N			
NAVIGATION SYSTEMS	.31	Nos	. 25

NAVIGATION SYSTEMS Atomic frequency standards for highest accuracy	p31	Nov 2
NETWORKS Smith-chart short cut renormalizes feedline impedances.	p53	Nov 1

NUMUGRAPHS		
Easy-to-use nomographs eliminate filter calculations	p92	Nov 30
Handy nomogram speeds infrared system design	p64	Oct 19
Microphone calculations for the space age	p66	Nov 9
Nomographs select Tv standards	p56	Aug 17
Ouick way to find radar range	p56	Sep 7
Up-to-date nomograph aids tropo antenna design	p62	Dct 26
NUCLEDNICS		
Are satellites needed to detect secret nuclear		
tests in space?	p28	Nov 2
Atomic frequency standards for highest accuracy	p31	Nov 23
Designers see space guidance systems turning into		
mosaics of optical cells	p26	Jul 6
Do field-effect transistors resist nuclear radiation?	p56	Jul 13

How H-blast affected communication links Navy prepares for VLF detection of nuclear blasts	p20	Jul 20	

- 0 -OCEANDGRAPHY OPTICS Antenna innovation: glass-fiber tube focuses microwave beam microwave beam p44 Sep 21 Color Tv based on Land theory uses two single-gun tubes p54 Sep 21 Diode lasers to accelerate optical communications p24 Nov 15 Fiber-optic array recognizes audio patterns p20 Dct 25 Fiber optics provides high-speed x-ray photos p74 Nov 9 First step in character recognition - image processing with optical parels p35 Dec 21 Laser action is observed in glass fibers and rods p25 Aug 31 Mariner II instrumentation: what will it see on Venus? p42 Dec 14 Nicrowave phototube - new detector for optical receivers p37 Jul 20 New infrared-generating diode transmits television over modulated light ray p24 Jul 27 Polarizers modulated light ray p21 Aug 24 Symposium; Optical techniques can raise computer p30 Dec 14 Symposium; Optical techniques can raise computer p30 Nov 9 Color Tv based on Land theory uses two OSCILLATORS Eliminating one-count uncertainty in cycle-counting interval timers p46 Jul 20 Faster frequency switching with phase-lock oscillators. p54 Oct 25 Getting rid of transients in frequency-shift keying p58 Nov 9 Magnetic pickup generales frequency markers p56 Nov 16 New light-wave generators are tunable p74 Oct 19 Testing space craft with induction heaters p38 Aug 24 Tunnel-diode oscillator delivers R-F and audio p56 Oct 12 Using new device: field-effect transistor oscillators p44 Dec 21 Varactor-tuned tunnel-diode oscillator now practical p50 Sep 21

- p -

DADAMETRIC ANDI ILIERS

Cascading ups parametric amplifier gain p60	Sep 14
Cooled diode cuts noise in parametric amplifier p66	Dct 26
is this the simplest paramp ever built? p46	Sep 14
	Sep 21
Paramp pump frequency is lower than signal	
Paramp that tracked Pioneer IV deep-space probe p45	Jul 13
PHOTOELECTRIC DEVICES	
Designers see space guidance systems turning into	
mosaics of optical cells p26	Jul 6
How to select shaft-position encoders p48	Aug 31
Measuring plating area photoelectrically	Sep 28
Microwave phototube - new detector for optical	
receivers	Jul 20
More watts, longer life for solar cells p120	Nov 30
Next step in laser communications: direct demodulation	
of cignals p18	Aug 31

of signals pattern recognition study p50 Aug 31 Photo reader aids pattern recognition study p50 Aug 3 Phototube used for short flash observation p72 Sep 14 PHOTOGRAPHY

Harness boards use full scale photos pl0		
Need an accurate map? Photograph a satellite	22 Nov	23
Photofabrication makes intricate parts quickly pl	/4 Sep	7
PLASMA TECHNIQUES		
Hollow cathode enhances plasma electron gun pl	50 Dec	7
Lasers can aid plasma propulsion	24 Oct	19
New ionosphere measurement technique: plasma		
frequency probe pl	31 Nov	30
Northeast Electronics Research and Engineering		
Meeting Highlights	35 Nov	2

POTENTIOMETERS

POTENTIOMETERS Analyzing potentiometer requirements	p68	Sep 21
POWER SUPPLIES Designing special power supplies for voltage-tunable		

oscillators	p48	Nov 2
Inexpensive converter gives 5, 000 volts d-c	p54	Jul 13

Microwave conversion entitlency reaches row	120	Sep 20
More watts, longer life for solar cells	120	Nov 30
More watts, longer life for solar cells	p59	Oct 26
Pacific Energy Conversion Conference: exotic power		
	- 24	4
sources	p20	Aug 31
Reliable circuit supplies high peak deflection voltages	p54	Oct 12
R-f energy powers latest blomedical devices	p52	Dec 14
Tine calid state tenenities may caus your life	000	Nov 30
Tiny solid-state transmitter may save your life Ultraviolet space telescope will scan the stars	- 27	Nov 16
Ultraviolet space telescope will scan the stars	p37	NOA TO
Unique power supply delivers constant voltage and		
current	p40	Aug 3
current	-46	Dec 7
why use silicon rectifiers for high-voltage servicer	hab	Dec
PRINTED WIRING		
	n74	Sep 21
Circuit boards for R&D without photography	114	JCP 24
Flash printing of circuit elements	698	Oct 19
How to design micromodules	p37	Sep 14
Measuring plating area abatoglectrically	101	Sep 28 Oct. 12
Measuring plating area photoelectrically	-7/	0-1 10
Stamping process used for circuit boards	p/6	001.12
Thermoelectric chamber stabilizes p-c board	p64	Aug 17
Wising patterns bonded to pellet modules	n90	Nov 9
wining patterns bonded to perfet mountes	p 70	
PRODUCTION TECHNIQUES		
	p70	Dec 21
Checking circuits at minimum cost Circuit inspections speeded with infrared	.72	Jul 6
Circuit inspections speeded with infrared	p72	
Concentric design aids tube production	p74	Oct 26
Electron beam cutting for microelectronics		Dec 7
Easy used for short an production	072	Oct 5
Epoxy used for short run production	P12	OCC 5
Harness boards use full scale photos	20102	Oct 5 Oct 19
Line of balance shows production problems	p66	Aug 31
L-v percussion welding lowers costs	n60	Aug 31 Dec 14 Aug 17 Jul 13 Dec 28
L-v percussion weiging lowers costs	-00	A 17
Making bulbs for double-ended tubes Making new production ideas work Microscope - Tv helps train assemblers	p62	Aug 17
Making new production ideas work	p70	Jul 13
Microscope - Tv helps train assemblers	p56	Dec 28
Packaging methods for thin films	.72	Jul 20
Packaging methods for thim thims	-74	501 20
Photofabrication makes intricate parts quickly	p/4	Sep 7
Preparing tapes for audio-visual aids	p58	Aug 3
Process for metalizing ceramic is automated	116	Aug 10
Flocess for metalizing ceramic is automated	- 70	Can 14
Reliability of tantalum capacitors increased		Sep 14
Spuncast plastics achieve reflector precision	p134	Nov 30
Stamping process used for circuit boards	p76	Nov 30 Oct 12
Sumpring process used for encare bounds to the termine	-54	Aug 24
Transistor's leads are its hermetic seals	hoo	
Ultrasonic cleaning speeds maintenance X-ray inspection with television display	p62	Nov 2
Y-ray inspection with television display	p74	Jui 6
And inspection and the television display first first		
PULSE TECHNIQUES		
Better speech quantizing for pulse-code modulation	p84	Nov 30
Combined coding increases spectrum usage	p64	Oct 26
Compact new instrument finds undersea cable faults	n48	Nov 30 Oct 26 Sep 14
compact new instrument mus undersea caure radio	100	5.00 14
Cryosar: promising element for tomorrow's computers		
Faster zener diodes make new uses possible	p54	
and the second state of th		Aug 17 Oct 19
		Oct 19 Nov 9
Glass digital delay lines; new computer component	p60	Nov 9
How to measure coulombs in irregular pulses	p60 p72	Nov 9 Aug 10
How to measure coulombs in irregular pulses	p60 p72	Nov 9 Aug 10 Dec 21
How to measure coulombs in irregular pulses	p60 p72	Nov 9 Aug 10 Dec 21
How to measure coulombs in irregular pulses How to produce variable width pulses	p60 p72	Nov 9 Aug 10
How to measure coulombs in Irregular pulses How to produce variable width pulses Key to faster computers: ten-nanosecond amplifiler New approach to serial decoding eliminates static	p60 p72 p48 p39	Nov 9 Aug 10 Dec 21 Dec 14
How to measure coulombs in Irregular pulses How to produce variable width pulses Key to faster computers: ten-nanosecond amplifier New approach to serial decoding eliminales static storage	p60 p72 p48 p39 p32	Nov 9 Aug 10 Dec 21 Dec 14 Aug 24
How to measure coulombs in Irregular pulses How to produce variable width pulses Key to faster computers: ten-nanosecond amplifiler New approach to serial decoding eliminates static	p60 p72 p48 p39	Nov 9 Aug 10 Dec 21 Dec 14
How to measure coulombs in Irregular pulses How to produce variable width pulses Key to faster computers: ten-nanosecond amplifier New approach to serial decoding eliminates static storage New circuit design raises inverter frequency limits	p60 p72 p48 p39 p32	Nov 9 Aug 10 Dec 21 Dec 14 Aug 24
How to measure coulombs in Irregular pulses How to produce variable width pulses Key to faster computers: ten-nanosecond amplifier New approach to serial decoding eliminates static storage New circuit design raises inverter frequency limits New pulse modulation method varies both frequency	p60 p72 p48 p39 p32 p59	Nov 9 Aug 10 Dec 21 Dec 14 Aug 24 Oct 26
How to measure coulombs in Irregular pulses How to produce variable width pulses Key to faster computers: ten-nanosecond amplifier New approach to serial decoding eliminates static storage New circuit design raises inverter frequency limits New pulse modulation method varies both frequency	p60 p72 p48 p39 p32 p59 p50	Nov 9 Aug 10 Dec 21 Dec 14 Aug 24 Oct 26 Dct 12
How to measure coulombs in Irregular pulses How to produce variable width pulses Key to faster computers: ten-nanosecond amplifier New approach to serial decoding eliminates static storage New circuit design raises inverter frequency limits New pulse modulation method varies both frequency	p60 p72 p48 p39 p32 p59	Nov 9 Aug 10 Dec 21 Dec 14 Aug 24 Oct 26 Dct 12
How to measure coulombs in Irregular pulses How to produce variable width pulses Key to faster computers: ten-nanosecond amplifier New approach to serial decoding eliminates static storage New circuit design raises inverter frequency limits New pulse modulation method varies both frequency and width New transistor regulator handles 500-watt outputs	p60 p72 p48 p39 p32 p59 p50	Nov 9 Aug 10 Dec 21 Dec 14 Aug 24 Oct 26
How to measure coulombs in Irregular pulses How to produce variable width pulses Key to faster computers: ten-nanosecond amplifier New approach to serial decoding eliminates static storage New circuit design raises inverter frequency limits New pulse modulation method varies both frequency and width New transistor regulator handles 500-watt outputs Noncutoff circuits improve trigger switching	p60 p72 p48 p39 p32 p59 p50 p48	Nov 9 Aug 10 Dec 21 Dec 14 Aug 24 Oct 26 Dct 12 Sep 21
How to measure coulombs in Irregular pulses	p60 p72 p48 p39 p32 p59 p50 p48 p36	Nov 9 Aug 10 Dec 21 Dec 14 Aug 24 Oct 26 Dct 12 Sep 21 Jul 27
How to measure coulombs in Irregular pulses	p60 p72 p48 p39 p32 p59 p50 p48 p36 p46	Nov 9 Aug 10 Dec 21 Dec 14 Aug 24 Oct 26 Dct 12 Sep 21
How to measure coulombs in Irregular pulses	p60 p72 p48 p39 p32 p59 p50 p48 p36 p46	Nov 9 Aug 10 Dec 21 Dec 14 Aug 24 Oct 26 Dct 12 Sep 21 Jul 27
How to measure coulombs in Irregular pulses	p60 p72 p48 p39 p32 p59 p50 p48 p36 p46	Nov 9 Aug 10 Dec 21 Dec 14 Aug 24 Oct 26 Oct 12 Sep 21 Jul 27 Jul 6
How to measure coulombs in Irregular pulses	p60 p72 p48 p39 p32 p59 p50 p48 p36 p46	Nov 9 Aug 10 Dec 21 Dec 14 Aug 24 Oct 26 Dct 12 Sep 21 Jul 27
How to measure coulombs in Irregular pulses	p60 p72 p48 p39 p32 p59 p50 p48 p36 p46 p68	Nov 9 Aug 10 Dec 21 Dec 14 Aug 24 Oct 26 Oct 12 Sep 21 Jul 27 Jul 6 Aug 10
How to measure coulombs in Irregular pulses	p60 p72 p48 p39 p59 p50 p48 p36 p46 p68 p52	Nov 9 Aug 10 Dec 21 Dec 14 Aug 24 Oct 26 Dct 12 Sep 21 Jul 27 Jul 6 Aug 10 Nov 2
How to measure coulombs in Irregular pulses	p60 p72 p48 p39 p59 p50 p48 p36 p46 p68 p52	Nov 9 Aug 10 Dec 21 Dec 14 Aug 24 Oct 26 Dct 12 Sep 21 Jul 27 Jul 6 Aug 10 Nov 2
How to measure coulombs in Irregular pulses	p60 p72 p48 p39 p59 p50 p48 p36 p46 p68 p52	Nov 9 Aug 10 Dec 21 Dec 14 Aug 24 Oct 26 Oct 12 Sep 21 Jul 27 Jul 6 Aug 10
How to measure coulombs in Irregular pulses	p60 p72 p48 p39 p32 p59 p50 p48 p36 p46 p46 p46	Nov 9 Aug 10 Dec 21 Dec 14 Aug 24 Oct 26 Dct 12 Sep 21 Jul 27 Jul 6 Aug 10 Nov 2 Dec 21
How to measure coulombs in Irregular pulses How to produce variable width pulses Key to faster computers: ten-nanosecond amplifier New approach to serial decoding eliminates static storage New circuit design raises inverter frequency limits New pulse modulation method varies both frequency and width Noncutoff circuits improve trigger switching Noncutoff circuits improve trigger switching Nord digital signal generator uses magnetic-core pepboard Precise converter takes current analog of digital voltage pulses Recently derived graphs simplify pulse transformer design Simple square-wave generator Synchronism doesn't matter in pulse-code modulated speech	p60 p72 p48 p39 p32 p59 p50 p48 p36 p46 p46 p46 p47 p58	Nov 9 Aug 10 Dec 21 Dec 14 Aug 24 Oct 26 Dct 12 Sep 21 Jul 27 Jul 6 Aug 10 Nov 2 Dec 21 Dec 21
How to measure coulombs in Irregular pulses How to produce variable width pulses Key to faster computers: ten-nanosecond amplifier New approach to serial decoding eliminates static storage New circuit design raises inverter frequency limits New pulse modulation method varies both frequency and width Noncutoff circuits improve trigger switching Noncutoff circuits improve trigger switching Nord digital signal generator uses magnetic-core pepboard Precise converter takes current analog of digital voltage pulses Recently derived graphs simplify pulse transformer design Simple square-wave generator Synchronism doesn't matter in pulse-code modulated speech	p60 p72 p48 p39 p32 p59 p50 p48 p36 p46 p46 p46 p47 p58	Nov 9 Aug 10 Dec 21 Dec 14 Aug 24 Oct 26 Dct 12 Sep 21 Jul 27 Jul 6 Aug 10 Nov 2 Dec 21 Dec 21
How to measure coulombs in Irregular pulses	p60 p72 p48 p39 p59 p50 p48 p36 p46 p46 p46 p46 p52 p47 p58 p56	Nov 9 Aug 10 Dec 21 Dec 14 Aug 24 Oct 26 Dct 12 Sep 21 Jul 27 Jul 6 Aug 10 Nov 2 Dec 21 Dec 21
How to measure coulombs in Irregular pulses	p60 p72 p48 p39 p59 p50 p48 p36 p46 p46 p46 p46 p46 p52 p47 p58 p56 p38	Nov 9 Aug 10 Dec 21 Dec 14 Aug 24 Oct 26 Dct 12 Sep 21 Jul 27 Jul 6 Aug 10 Nov 2 Dec 21 Dec 21
How to measure coulombs in Irregular pulses	p60 p72 p48 p39 p59 p50 p48 p36 p46 p46 p46 p46 p46 p52 p47 p58 p56 p38	Nov 9 Aug 10 Dec 21 Dec 14 Aug 24 Oct 26 Dct 12 Sep 21 Jul 27 Jul 6 Aug 10 Nov 2 Dec 21
How to measure coulombs in Irregular pulses	p60 p72 p48 p39 p59 p50 p48 p36 p48 p36 p48 p52 p46 p52 p47 p58 p56 p38 p51	Nov 9 Aug 10 Dec 21 Dec 14 Aug 24 Oct 26 Dct 12 Sep 21 Jul 27 Jul 6 Aug 10 Nov 2 Dec 21 Oct 19 Nov 23 Aug 24 Oct 26
How to measure coulombs in Irregular pulses	p60 p72 p48 p39 p59 p50 p48 p36 p36 p46 p36 p46 p36 p52 p47 p58 p56 p38 p56 p38 p51	Nov 9 Aug 10 Dec 21 Dec 14 Aug 24 Oct 26 Dct 12 Sep 21 Jul 27 Jul 6 Aug 10 Nov 2 Dec 21 Oct 19 Nov 23 Aug 24 Oct 26
How to measure coulombs in Irregular pulses	p60 p72 p48 p39 p59 p50 p48 p36 p36 p46 p36 p46 p36 p52 p47 p58 p56 p38 p56 p38 p51	Nov 9 Aug 10 Dec 21 Dec 14 Aug 24 Oct 26 Dct 12 Sep 21 Jul 27 Jul 6 Aug 10 Nov 2 Dec 21 Dct 19 Nov 22 Dec 21 Dct 19 Nov 22 Dct 26 Jul 27
How to measure coulombs in Irregular pulses	p60 p72 p48 p39 p52 p59 p46 p46 p46 p46 p46 p46 p52 p47 p58 p56 p38 p51 p40 p48	Nov 9 Aug 10 Dec 21 Dec 14 Aug 24 Oct 26 Dct 12 Sep 21 Jul 27 Jul 6 Aug 10 Nov 2 Dec 21 Dec 21 Dec 12 Sep 21 Jul 27 Aug 24 Oct 26 Aug 10 Nov 23 Aug 24 Dec 21 Jul 27 Aug 24 Dec 21 Jul 27
How to measure coulombs in Irregular pulses	p60 p72 p48 p39 p52 p59 p46 p46 p46 p46 p46 p46 p52 p47 p58 p56 p38 p51 p40 p48	Nov 9 Aug 10 Dec 21 Dec 14 Aug 24 Oct 26 Dct 12 Sep 21 Jul 27 Jul 6 Aug 10 Nov 2 Dec 21 Dct 19 Nov 22 Dec 21 Dct 19 Nov 22 Dct 26 Jul 27
How to measure coulombs in Irregular pulses	p60 p72 p48 p39 p52 p59 p46 p46 p46 p46 p46 p46 p52 p47 p58 p56 p38 p51 p40 p48	Nov 9 Aug 10 Dec 21 Dec 14 Aug 24 Oct 26 Dct 12 Sep 21 Jul 27 Jul 6 Aug 10 Nov 2 Dec 21 Dec 21 Dec 12 Sep 21 Jul 27 Aug 24 Oct 26 Aug 10 Nov 23 Aug 24 Dec 21 Jul 27 Aug 24 Dec 21 Jul 27

RADAR		
Air traffic control today and tomorrow Pt 1 p3	7 Dec	7
Pt 2 Improved navigation aids needed to tighten		
wasted airspace	6 Dec	14
Analysis center begins probe of space tracking RFI p2	0 Aug	17
Checking readiness of missile guidance systems p3	3 Jul	27
Doubling tracking accuracy with a two-way doppler		
system	2 Jul	20
Explanation offered for angels on radar displays p8		
Famborough Air Show; Missile cutback rocks British		
aviation electronics	8 Sep	21
Giant Haystack radar facility		
How to select shaft-position encoders		
Interferometer is designed for Gemini radar		
Ion orbs warn of excessive r-f field strength		
Millimeter waves - what we have, what we need p3		
Modern antennas in space communications		
Modulation techniques cut radar cost		
New tube shifts phase linearly with current		
New tunnel-diode preamplifier improves phased-array	0 1100	'
	7 Sep	20
radar	a Seb	40
	5 Nov	2
	NON C	2
Pulse doppler gives radar trackers new velocity	tut 0	
measuring capability p2		
Quick way to find radar range p5	i6 Sep	- 1
Radar cross section measurements; how accurate are		~~
they? P4	18 Jul	20
Radar trends: superpower and smarter signal		
processing		
Recent refraction data corrects radar errors P		
	30 Nov	30
Steering radar antenna beams with a lossless r-f		
	50 Jul	
Y-guide: a new type of surface waveguide , p	14 Nov	2

R

n-2 RADIATION

RADIATION	r	1.1
is that radiation belt going away next summer of		
isn't It?	p22	Dec 14
Isn't It? Mariner II instrumentation: what will it see on Venus?	p42	Dec 14
Ultraviolet space telescope will scan the stars	n37	Nov 16
Unique two-channel tachometer uses radioisotopes Will irradiation really improve transistors?	p44	Dec 7 Jul 20
will irradiation really improve transistors?	p66	Jul 20
RADID ASTRONOMY		
New communications propagation bath may lie above		
	p26	Nov 23
	pro	1404 25
RAILROADS	2	
Y-guide; a new type of surface waveguide	p44	Nov 2
A.1		
RÉCEIVERS		
Balinverter - frequency-insensitive balanced converter .	p46	Nov 2
Countermeasures receiver tunes with passive elements.		Jul 6
Garnet simplifies preselector High-frequency limiter amplifier solves phase-shift	p29	Dec 14
New trends in low-power ferite ilmiters.	n44	Nov 16
New trends in low-power ferrite limiters.	D40	Dec 21
Synchrowitsin doesn't matter in purse-code modulated	1.14	
speech	p58	Dct 19
Versatile diversity combiner handles most		
missile-range signals	p40	Nov 2
RECORDERS		
	- 50	
Preparing tapes for audio-visual aids Tape recorder simulates data transmissions	p58	Aug 3 Nov 23
Tape recorder simulates data dansmissions	p 50	NOV 23
RECTIFIERS		
Microwave conversion efficiency reaches 70%	p76	Sep 28
Mobile dopants turn germanium resistors into two-way		
rectifiers New family of rectifiers are reversible	p16	Aug 24
New family of rectifiers are reversible	p 7	Jul 27
Overcoming turn-on effects in silicon controlled		
why use silicon rectifiers for high-voltage service?	p50	Aug 17
my use stition recuriers for high-voltage service?	p46	Dec 7
REGULATORS		
Constant-current regulator speeds relay testing	p48	Jul 27
New transistor regulator handles 500-watt outputs	D48	Sep 21
Novel bi-level regulator reduces storage capacitance	p74	Aug 10
the second se		
RELAYS		
Constant-current regulator speeds relay testing	p48	Jul 27
Taking bounce out of reed relays	p66	Jul 6
RELIABILITY		
Armour Symposium: Failure analysis; key to better		
reliability	p28	Oct 12
Failure analysts curb device faults	p68	Dct 12
Reliability: 1962	p53	Nov 30 Sep 14
Reliability of tantalum capacitors increased	p78	Sep 14
RESEARCH & DEVELOPMENT		· · ·
Air traffic control today and tomorrow Pt 1	p37	Dec 7
Pt 2 Improved navigation alds needed to tighten	104	Dec /
wasted airsnace	p46	Dec 14
Electronics in Canada	p37	Sep 28
Electronics in Canada Gravity-wave generator Is being built NASA will spend \$194 million for ground tracking	p66	Aug 17
NASA will spend \$194 million for ground tracking		
in 1963. New approaches to electronic self-repair New light-wave generators are tunable	p26	Aug 3
New light-wave generators are typable	p48	Dec 28
Print reader recognizes variety of fonts	p/4	Oct 19
Print reader recognizes variety of fonts	p50	Dec 21
R-f energy powers latest biomedical devices Telstar aids NASA budget	p30	Dec 14 Jul 20
RESISTORS	-	
Evaluating integrated-circuit performance	p72	Aug 17 Sep 14
How to design micromodules	p37	Sep 14
Mobile dopants turn germanium resistors into two-way rectifiers Physics		Aug 24
Noise levels measured for various resistors	014	Aug 24 Aug 17
Realistic potentiometer derating	076	Aug 10
	210	
da in i		

SALES See Business		
Carris area		
SATELLITES Are sateliites need to detect secret	-	
		1 20
Design of advanced Syncom begins	28 N	lov 2
Doubling tracking accuracy with a two-way	30 4	Aug 17
doppler system	42 1	ul 20
Interferometer is designed for Gemini radar	06 6	lov 30
lonosphere-mapping satellite to try laser-	00 1	10,4, 50
bounce ranging	20 S	ep 7
Modern antennas in space communications		ep 7
Need an accurate map? Photograph a satellite p	22 N	lov 23
Project Relay communications satellite		Oct 5
Satellite ownership should be private		lug 3
Satellite will test thermoelectric panels		ct 19
Telstar to offer transoceanic Tv p		ul 13
Telstar aids NASA buget	30 J	ul 20
European cooperation	74 8	ug 17
	20 7	mà Ti
SCANNERS		
Eliminating the human observer in air and		
space scouting missions p	45 D	ct 26
New approach to electroluminescent displays p		ep 14
Photo reader aids pattern recognition study p		ug 3
		ec 21
of aviolet space telescope will scan the stars p.	37 N	lov 16
SCHMITT CIRCUITS		
Eliminating the first stage of a monostable		
	54 'S	eo 7
Long staircase generator		ug 31
New complementary transistors makes series		
Schmitt circuits practical	52 A	ug 31
Simple f-m.demodulator for audio frequencies p	89 N	lov 30

mplementary transistors makes series	p54	Aug 31	
itt circuits practical f-m.demodulator for audio frequencies	p52 p89	Aug 31 Nov 30	

SÉMICONDUCTORS		
(See also Diodes; Transistors)		
Designing molecular circuits for use in complex	-	
Systems Differential amplifier grown in silicon block	p39	Sep 21 Jul 6
Latest design techiques for linear microcircuits	p3/ p47	Dct 12
Mobile dopants turn germanium resistors into	P-1	001 11
two-way rectifiers	p16	Aug 24
New family of rectifiers are reversible	p7	Jul 27
Overcoming tum-on effects in silicon		
controlled rectifiers	p50	Aug 17
Piezoelectricity and semiconductor effects Progress and pitfalls in microelectronics	p92	Oct 19
Semiconductor modulators for modern magnetrons		Dct 19 Sep 14
Three ways to measure varactors of the future	p49	Sep 14
Will irradiation really improve transistors?	p66	Jul 20
SERVOMECHANISMS		
Testing space craft with induction heaters	p.38	Aug 24
SMITH CHARTS		
Eliminate trial and error in broadband		
impedance matching	p68	Sep 28
Smith-chart short cut renormalizes feedline		
impedances	p53	Nov 16
SPACE EL ECTRONICE		
SPACE ELECTRONICS Analysis center begins probe of space tracking RFI	-20	Aug 17
Are satellites need to detect secret	μ 20	Aug 17
nuclear tests in space?	p28	Nov 2
Designers see space guidance systems turning		
Into mosaics of optical cells.	p26	Jul 6
Doubling tracking accuracy with a two-way		
doppler system.	p42	Jul 20
ECCANE: Aircraft navigation: is doppler or inertial better?	p 18	Oct 12
Eliminating the human observer in air and	h 10	000 12
space scouting missions	p45	Oct 26
Gravity-wave generator is being built	p66	Aug 17
Interferometer is designed for Gemini radar	106	Nov 30
Lunar orbit rendezvous decision to spur new		
space contracts	pZZ	Aug 3
Mariner II Instrumentation: what will it see on Venus? . Mariner's long-range telemetry works on	p42	Dec 14
phase-shift keying.	n26	Dct 26
Modern antennas in space communications	p39	Sep 7
Nasa will spend \$194 million for ground		
tracking in 1963	p26	Aug 3
Navy prepares for VLF detection of		
nuclear blasts	p28	Oct 19
New ionosphere measurement technique: plasma	-03	Mar. 70
frequency probe New pulse modulation method varies both	bet	Nov 30
frequency and width	p50	Oct 12
frequency and width Paramp that tracked Pioneer IV deep-space probe	p45	Jul 13
	p46	Det 5
Project Relay communications satelilte	p+0	ULL J
Project Relay communications satellite Scientists prepare to study quiet sun	p20	Dct 5 Sep 14
Scientists prepare to study quiet sun Space controls center takes shape	p20 p23	Sep 14 Aug 3
Project Relay communications satelilite Scientists prepare to study quiet sum. Space controls center takes shape Special anterna for a moon capsule	p20 p23 p46	Sep 14 Aug 3 Nov 16
Project Nelay communications satelille Scientists prepare to study quiet sun. Space controls center takes shape Special anterna for a moon capsule Telemetry concept could speed space program	p20 p23 p46 p60	Sep 14 Aug 3 Nov 16 Oct 12
Project Relay communications satelille	p20 p23 p46 p60	Sep 14 Aug 3 Nov 16
Project Relay communications satelille	p20 p23 p46 p60 p38	Sep 14 Aug 3 Nov 16 Dct 12 Aug 24
Project Relay communications satelille	p20 p23 p46 p60 p38 p37 p26	Sep 14 Aug 3 Nov 16 Oct 12 Aug 24 Nov 16 Jul 27
Project Relay communications satellite	p20 p23 p46 p60 p38 p37 p26 p28	Sep 14 Aug 3 Nov 16 Oct 12 Aug 24 Nov 16 Jul 27 Sep 21
Project Relay communications satelille	p20 p23 p46 p60 p38 p37 p26 p28	Sep 14 Aug 3 Nov 16 Oct 12 Aug 24 Nov 16 Jul 27
Project Kelay communications satellite	p20 p23 p46 p60 p38 p37 p26 p28	Sep 14 Aug 3 Nov 16 Oct 12 Aug 24 Nov 16 Jul 27 Sep 21
Project Relay communications satellite	p20 p23 p46 p60 p38 p37 p26 p28	Sep 14 Aug 3 Nov 16 Oct 12 Aug 24 Nov 16 Jul 27 Sep 21
Project Kelay communications satellite	p20 p23 p46 p60 p38 p37 p26 p28 p21	Sep 14 Aug 3 Nov 16 Oct 12 Aug 24 Nov 16 Jul 27 Sep 21 Sep 7
Project Kelay communications satellite	p20 p23 p46 p60 p38 p37 p26 p28 p21 p27 p37 p46	Sep 14 Aug 3 Nov 16 Oct 12 Aug 24 Nov 16 Jul 27 Sep 21 Sep 7 Aug 31 Aug 31
Project Kelay communications satellite	p20 p23 p46 p60 p38 p37 p26 p28 p21 p37 p46 p46	Sep 14 Aug 3 Nov 16 Oct 12 Aug 24 Nov 16 Jul 27 Sep 21 Sep 7 Aug 31 Aug 31 Aug 31 Nov 16
Project Kelay communications satellite	p20 p23 p46 p60 p38 p37 p26 p28 p21 p27 p37 p46	Sep 14 Aug 3 Nov 16 Oct 12 Aug 24 Nov 16 Jul 27 Sep 21 Sep 7 Aug 31 Aug 31
Project Kelay communications satellite	p20 p23 p46 p60 p38 p37 p26 p28 p21 p37 p46 p46	Sep 14 Aug 3 Nov 16 Oct 12 Aug 24 Nov 16 Jul 27 Sep 21 Sep 7 Aug 31 Aug 31 Aug 31 Nov 16
Project Kelay communications satellite	p20 p23 p46 p60 p38 p37 p26 p28 p21 p37 p46 p50	Sep 14 Aug 3 Nov 16 Dct 12 Aug 24 Nov 16 Jul 27 Sep 21 Sep 7 Aug 31 Aug 31 Nov 16 Jul 13
Project Kelay communications satellite	p20 p23 p46 p60 p38 p37 p26 p28 p21 p37 p46 p50	Sep 14 Aug 3 Nov 16 Dct 12 Aug 24 Nov 16 Jul 27 Sep 21 Sep 7 Aug 31 Aug 31 Nov 16 Jul 13
Project Kelay communications satellite	p20 p23 p46 p60 p38 p37 p26 p28 p21 p37 p46 p50 p50 p62	Sep 14 Aug 3 Nov 16 Oct 12 Aug 24 Nov 16 Jul 27 Sep 7 Aug 31 Aug 31 Aug 31 Nov 16 Jul 13 Jul 27
Project Kelay communications satellite	p20 p23 p46 p60 p38 p37 p26 p28 p21 p37 p46 p50	Sep 14 Aug 3 Nov 16 Dct 12 Aug 24 Nov 16 Jul 27 Sep 21 Sep 7 Aug 31 Aug 31 Nov 16 Jul 13
Project Kelay communications satellite	p20 p23 p46 p60 p38 p27 p26 p28 p21 p37 p46 p50 p62	Sep 14 Aug 3 Nov 16 Dct 12 Aug 24 Nov 16 Jul 27 Sep 21 Sep 7 Aug 31 Aug 31 Aug 31 Nov 16 Jul 13 Jul 27 Dct 26
Project Kelay communications satellite	p20 p23 p46 p60 p38 p27 p26 p28 p21 p37 p46 p50 p62	Sep 14 Aug 3 Nov 16 Dct 12 Aug 24 Nov 16 Jul 27 Sep 21 Sep 7 Aug 31 Aug 31 Aug 31 Jul 13 Jul 13 Jul 27 Dct 26 Aug 31
Project Kelay communications satellite	p20 p23 p46 p60 p38 p37 p26 p28 p21 p37 p46 p50 p54 p54 p54 p54	Sep 14 Aug 3 Nov 16 Dct 12 Aug 24 Nov 16 Jul 27 Sep 21 Sep 7 Aug 31 Aug 31 Aug 31 Jul 13 Jul 13 Jul 27 Dct 26 Aug 31
Project Kelay communications satellite	p20 p23 p46 p60 p38 p37 p26 p28 p21 p46 p50 p62 p54 p54 p54 p37 p48 p36	Sep 14 Aug 3 Nov 16 Dct 12 Aug 24 Jul 27 Sep 21 Sep 7 Aug 31 Nov 16 Jul 13 Jul 27 Dct 26 Aug 31 Sep 21 Jul 27
Project Kelay communications satellite	p20 p23 p46 p60 p38 p37 p26 p28 p21 p46 p50 p62 p54 p54 p54 p37 p48 p36	Sep 14 Aug 3 Nov 16 Dct 12 Aug 24 Nov 16 Jul 27 Sep 21 Sep 7 Aug 31 Aug 31 Aug 31 Jul 13 Jul 13 Jul 27 Dct 26 Aug 31
Project Kelay communications satellite	p20 p23 p46 p60 p38 p37 p26 p28 p21 p37 p46 p50 p50 p62 p54 p37 p48 p36 p36 p36	Sep 14 Aug 3 Nov 16 Dct 12 Aug 24 Sep 21 Sep 7 Aug 31 Aug 31 Nov 16 Jul 27 Sep 21 Jul 27 Dct 26 Aug 31 Sep 21 Jul 27 Sep 21 Sep 21
Project Kelay communications satellite	p20 p23 p46 p60 p38 p37 p26 p28 p21 p37 p46 p50 p50 p54 p54 p36 p36 p36 p36 p36 p36 p36 p50	Sep 14 Aug 3 Nov 16 Dct 12 Aug 24 Nov 16 Jul 27 Sep 21 Sep 7 Aug 31 Aug 31 Aug 31 Aug 31 Jul 13 Jul 27 Dct 26 Aug 31 Jul 27 Sep 21 Jul 27 Sep 21 Jul 27 Sep 21 Jul 27
Project Kelay communications satellite	p20 p23 p46 p60 p38 p37 p26 p28 p21 p37 p46 p50 p50 p54 p54 p36 p36 p36 p36 p36 p36 p36 p50	Sep 14 Aug 3 Nov 16 Dct 12 Aug 24 Sep 21 Sep 7 Aug 31 Aug 31 Nov 16 Jul 27 Sep 21 Jul 27 Dct 26 Aug 31 Sep 21 Jul 27 Sep 21 Sep 21
Project Kelay communications satellite	p20 p23 p246 p38 p37 p26 p28 p21 p37 p26 p28 p21 p37 p46 p50 p54 p50 p48 p37 p48 p36 p50 p48 p37 p48 p37 p48 p37 p48 p50 p50 p50 p50 p38	Sep 14 Aug 3 Nov 16 Dct 12 Aug 24 Nov 16 Jul 27 Sep 21 Sep 7 Aug 31 Aug 31 Aug 31 Aug 31 Nov 16 Jul 13 Jul 27 Dct 26 Aug 31 Sep 21 Jul 27 Sep 28 Aug 17 Sep 14 Dec 14
Project Kelay communications satellite	p20 p23 p246 p38 p37 p26 p28 p21 p37 p26 p28 p21 p37 p46 p50 p54 p50 p48 p37 p48 p36 p50 p48 p37 p48 p37 p48 p37 p48 p37 p48 p50 p50 p38	Sep 14 Aug 3 Nov 16 Dct 12 Aug 24 Nov 16 Jul 27 Sep 21 Sep 7 Aug 31 Aug 31 Aug 31 Aug 31 Nov 16 Jul 13 Jul 27 Dct 26 Aug 31 Sep 21 Jul 27 Sep 28 Aug 17 Sep 14 Dec 14
Project Kelay communications satellite	p20 p23 p246 p38 p37 p26 p28 p21 p37 p26 p28 p21 p37 p46 p50 p54 p50 p48 p37 p48 p36 p50 p48 p37 p48 p37 p48 p37 p48 p37 p48 p50 p50 p38	Sep 14 Aug 3 Nov 16 Dct 12 Aug 24 Nov 16 Jul 27 Sep 21 Sep 7 Aug 31 Aug 31 Aug 31 Aug 31 Nov 16 Jul 13 Jul 27 Dct 26 Aug 31 Sep 21 Jul 27 Sep 28 Aug 17 Sep 14 Dec 14
Project Kelay communications satellite	p20 p23 p246 p38 p37 p26 p28 p21 p37 p26 p28 p21 p37 p46 p50 p54 p50 p48 p37 p48 p36 p50 p48 p37 p48 p37 p48 p37 p48 p37 p48 p50 p50 p38	Sep 14 Aug 3 Nov 16 Dct 12 Aug 24 Nov 16 Jul 27 Sep 21 Sep 7 Aug 31 Aug 31 Aug 31 Aug 31 Nov 16 Jul 13 Jul 27 Dct 26 Aug 31 Sep 21 Jul 27 Sep 28 Aug 17 Sep 14 Dec 14
Project Kelay communications satellite	p20 p23 p246 p38 p37 p26 p28 p21 p37 p26 p28 p21 p37 p46 p50 p54 p50 p48 p37 p48 p36 p50 p48 p37 p48 p37 p48 p37 p48 p37 p48 p50 p50 p38	Sep 14 Aug 3 Nov 16 Dct 12 Aug 24 Nov 16 Jul 27 Sep 21 Sep 7 Aug 31 Aug 31 Aug 31 Aug 31 Nov 16 Jul 13 Jul 27 Dct 26 Aug 31 Sep 21 Jul 27 Sep 28 Aug 17 Sep 14 Dec 14
Project Kelay communications satellite	p20 p23 p246 p38 p37 p26 p28 p21 p37 p26 p28 p21 p37 p46 p50 p54 p50 p48 p37 p48 p36 p50 p48 p37 p48 p37 p48 p37 p48 p37 p48 p50 p50 p38	Sep 14 Aug 3 Nov 16 Dct 12 Aug 24 Nov 16 Jul 27 Sep 21 Sep 7 Aug 31 Aug 31 Aug 31 Aug 31 Nov 16 Jul 13 Jul 27 Dct 26 Aug 31 Sep 21 Jul 27 Sep 28 Aug 17 Sep 14 Dec 14
Project Kelay communications satellite	p20 p23 p24 p46 p46 p50 p38 p21 p37 p26 p28 p21 p37 p46 p50 p46 p50 p42 p48 p36 p48 p50 p48 p48 p48 p48 p48 p48 p48 p46 p46 p46 p46 p46 p50 p38 p21 p26 p26 p26 p38 p26 p26 p26 p26 p26 p26 p26 p26 p26 p26	Sep 14 Aug 3 Nov 16 Dct 12 Aug 24 Nov 16 Jul 27 Sep 21 Sep 7 Aug 31 Aug 31 Aug 31 Aug 31 Nov 16 Jul 13 Jul 27 Dct 26 Aug 31 Sep 21 Jul 27 Sep 28 Aug 17 Sep 14 Dec 14
Project Kelay communications satellite	p20 p23 p24 p46 p46 p46 p28 p21 p37 p26 p28 p21 p37 p46 p50 p50 p54 p54 p54 p56 p54 p56 p54 p54 p37 p54 p54 p50 p54 p54 p50 p28 p28 p28 p28 p28 p28 p28 p28 p28 p28	Sep 14 Aug 3 Nov 16 Dct 12 Aug 24 Nov 16 Jul 27 Sep 21 Sep 7 Aug 31 Aug 31 Aug 31 Aug 31 Jul 13 Jul 27 Dct 26 Aug 31 Jul 27 Sep 28 Aug 17 Sep 14 Nov 16 Jul 27 Sep 21 Jul 27
Project Kelay communications satellite	p20 p23 p24 p46 p46 p46 p28 p21 p37 p26 p28 p21 p37 p46 p50 p50 p54 p54 p54 p56 p54 p56 p54 p54 p37 p54 p54 p50 p54 p54 p50 p28 p28 p28 p28 p28 p28 p28 p28 p28 p28	Sep 14 Aug 3 Nov 16 Dct 12 Aug 24 Nov 16 Jul 27 Sep 21 Sep 7 Aug 31 Aug 31 Aug 31 Aug 31 Jul 13 Jul 27 Dct 26 Aug 31 Jul 27 Sep 28 Aug 17 Sep 14 Nov 16 Jul 27 Sep 21 Jul 27
Project Kelay communications satellite	p20 p23 p24 p46 p60 p38 p37 p26 p28 p21 p37 p46 p50 p46 p50 p46 p50 p48 p36 p50 p42 p82 p36	Sep 14 Aug 3 Nov 16 Oct 12 Aug 24 Nov 16 Jul 27 Sep 21 Sep 7 Aug 31 Aug 31 Aug 31 Aug 31 Aug 31 Jul 27 Oct 26 Aug 31 Jul 27 Sep 28 Aug 17 Sep 21 Jul 27 Sep 28 Aug 17 Sep 21 Jul 27 Sep 28 Aug 17 Sep 21 Jul 27 Sep 28 Aug 31 Aug 32 Aug 31 Aug 32 Aug 31 Aug 32 Aug 33 Aug 32 Aug 33 Aug
Project Kelay communications satellite	p20 p23 p246 p46 p46 p46 p28 p21 p28 p21 p37 p26 p46 p50 p42 p54 p54 p54 p54 p56 p42 p49 p49 p82 p49 p82	Sep 14 Aug 3 Nov 16 Oct 12 Aug 24 Nov 16 Jul 27 Sep 21 Sep 7 Aug 31 Aug 31 Aug 31 Aug 31 Aug 31 Jul 27 Oct 26 Aug 31 Jul 27 Sep 28 Aug 11 Sep 21 Jul 27 Sep 28 Aug 11 Sep 21 Jul 27 Sep 28 Aug 11 Aug 31 Aug 32 Aug 31 Aug 32 Aug 31 Aug 32 Aug 32 Aug 31 Aug 32 Aug
Project Kelay communications satellite	p20 p23 p46 p60 p38 p37 p26 p28 p21 p37 p46 p46 p50 p50 p54 p50 p54 p50 p42 p50 p42 p37 p48 p36 p50 p42 p37 p37 p46 p50 p37 p28 p37 p28 p28 p21 p37 p28 p28 p28 p28 p28 p28 p28 p28 p28 p28	Sep 14 Aug 3 Nov 16 Dct 12 Aug 24 Nov 16 Jul 27 Sep 21 Sep 7 Aug 31 Aug 31 Aug 31 Aug 31 Jul 13 Jul 13 Jul 13 Jul 27 Dct 26 Aug 31 Sep 21 Cct 26 Aug 17 Sep 14 Nov 16 Jul 27 Sep 28 Aug 17 Sep 14 Nov 23 Oct 26 Nov 23 Oct 26
Project Kelay communications satellite	p20 p23 p46 p60 p38 p37 p26 p28 p21 p37 p46 p46 p50 p50 p54 p50 p42 p50 p42 p50 p42 p37 p48 p36 p50 p42 p37 p46 p50 p37 p37 p46 p50 p38 p37 p28 p28 p28 p28 p28 p28 p28 p28 p28 p28	Sep 14 Aug 3 Nov 16 Dct 12 Aug 24 Nov 16 Jul 27 Sep 21 Sep 7 Aug 31 Aug 31 Aug 31 Aug 31 Jul 13 Jul 13 Jul 13 Jul 27 Dct 26 Aug 31 Sep 21 Cct 26 Aug 17 Sep 14 Nov 16 Jul 27 Sep 28 Aug 17 Sep 14 Nov 23 Oct 26 Nov 23 Oct 26
Project Kelay communications satellite	p20 p23 p46 p60 p38 p37 p26 p28 p21 p37 p46 p46 p50 p50 p54 p50 p42 p50 p42 p50 p42 p37 p48 p36 p50 p42 p37 p46 p50 p37 p37 p46 p50 p38 p37 p28 p28 p28 p28 p28 p28 p28 p28 p28 p28	Sep 14 Aug 3 Nov 16 Dct 12 Aug 24 Nov 16 Jul 27 Sep 21 Sep 7 Aug 31 Aug 31 Aug 31 Aug 31 Jul 13 Jul 13 Jul 13 Jul 27 Dct 26 Aug 31 Sep 21 Cct 26 Aug 17 Sep 14 Nov 16 Jul 27 Sep 28 Aug 17 Sep 14 Nov 23 Oct 26 Nov 23 Oct 26
Project Kelay communications satellite	p20 p23 p46 p60 p38 p37 p46 p23 p46 p23 p46 p23 p46 p50 p228 p21 p37 p46 p50 p46 p50 p46 p50 p46 p50 p46 p50 p46 p50 p37 p46 p50 p37 p46 p28 p28 p26 p28 p26 p28 p26 p28 p26 p28 p26 p28 p26 p28 p26 p28 p26 p28 p26 p28 p26 p28 p26 p28 p26 p28 p26 p28 p26 p28 p26 p28 p26 p26 p28 p26 p26 p28 p26 p26 p28 p26 p26 p26 p26 p28 p26 p26 p26 p26 p26 p26 p26 p26 p26 p26	Sep 14 Aug 3 Nov 16 Dct 12 Aug 24 Nov 16 Jul 27 Sep 21 Sep 7 Aug 31 Aug 31 Aug 31 Aug 31 Jul 13 Jul 13 Jul 13 Jul 27 Dct 26 Aug 31 Sep 21 Cct 26 Aug 17 Sep 14 Nov 16 Jul 27 Sep 28 Aug 17 Sep 14 Nov 23 Oct 26 Nov 23 Oct 26
Project Kelay communications satellite	p20 p23 p23 p46 p60 p38 p37 p26 p28 p21 p37 p46 p50 p60 p60 p60 p28 p21 p37 p46 p50 p60 p62 p37 p48 p36 p50 p42 p44 p50 p42 p44 p50 p42 p46 p50 p42 p46 p50 p42 p44 p82 p36 p26 p36 p26 p36 p26 p50 p36 p26 p36 p26 p36 p36 p37	Sep 14 Aug 3 Nov 16 Oct 12 Aug 24 Nov 16 Jul 27 Sep 21 Sep 7 Aug 31 Aug 31 Aug 31 Aug 31 Aug 31 Jul 27 Oct 26 Aug 31 Jul 27 Sep 28 Aug 11 Sep 21 Jul 27 Sep 28 Aug 11 Sep 21 Jul 27 Sep 28 Aug 11 Aug 31 Aug 32 Aug 31 Aug 32 Aug 31 Aug 32 Aug 32 Aug 31 Aug 32 Aug
Project Kelay communications satellite	p20 p23 p23 p46 p60 p38 p37 p26 p28 p21 p37 p46 p50 p60 p60 p60 p28 p21 p37 p46 p50 p60 p62 p37 p48 p36 p50 p42 p44 p50 p42 p44 p50 p42 p46 p50 p42 p46 p50 p42 p44 p82 p36 p26 p36 p26 p36 p26 p50 p36 p26 p36 p26 p36 p36 p37	Sep 14 Aug 3 Nov 16 Dct 12 Aug 24 Nov 16 Jul 27 Sep 21 Sep 7 Aug 31 Aug 31 Aug 31 Aug 31 Jul 13 Jul 13 Jul 13 Jul 27 Dct 26 Aug 31 Sep 21 Cct 26 Aug 31 Sep 21 Dct 26 Aug 17 Sep 14 Nov 16 Jul 27 Sep 28 Aug 17 Sep 14 Nov 23 Oct 26 Nov 23 Oct 26 Nov 23 Oct 26 Nov 23 Oct 26 Nov 23 Oct 26 Nov 23 Oct 26
Project Kelay communications satellite	p20 p23 p23 p46 p60 p38 p37 p526 p28 p21 p37 p46 p46 p50 p62 p54 p50 p62 p54 p54 p50 p62 p54 p37 pp46 p50 p62 p54 p37 p46 p50 p42 p46 p50 p42 p37 p82 p49 p36 p28 p460 p40	Sep 14 Aug 3 Nov 16 Dct 12 Aug 24 Nov 16 Jul 27 Sep 21 Sep 7 Aug 31 Aug 31 Aug 31 Aug 31 Jul 13 Jul 13 Jul 13 Jul 27 Dct 26 Aug 31 Sep 21 Cct 26 Aug 17 Sep 14 Nov 16 Jul 27 Sep 28 Aug 17 Sep 14 Nov 23 Oct 26 Nov 23 Oct 26

 TEL EVISION
 (See also Color Television)

 Accuracy Is improved in vidicon bandwidth tests
 p63
 Sep .14

 Desigh problems of modern television transmitters
 p53
 Jul. 20

 Callium-arsenide diode sends television by
 p44
 Oct 5

 Microscope - Tv helps train assemblers
 p56
 Dec 28

 New infrared-generating diode transmits
 television over modulated light ray
 p24
 Jul 27

 Nomographs select Tv standards
 p56
 Aug 17

1 .

Stop transistor failures in magnetic- deflection circuits	n 37	Aug 3
Television audio stereo	p28	Jul 6
Tv images of x-ray views Telstar to offer transoceanic Tv	p84	Aug 17 Jul 13
Telstar's Tv programs underline U. S		
European cooperation	p26	Aug 17
UHF Tv gets set for boom Ultraviolet space telescope will scan the stars	p20	Nov 30 Nov 16
(See also Analyzers; Automatic Testers; Instruments)		
Automatic checkout equipment for today's	- 27	
complex systems. Checking circuits at minimum cost	p37 p70	Jul 13 Dec 21
Checking readiness of missile guidance systems	p33	Jul 27
Compact new instrument finds undersea cable faults	p48	Sep 14
Constant-current regulator speeds relay testing	p48	Sep 14 Jul 27
Hall probes improve magnet testing. Laboratory supply for transistors	p66 p55	Nov 16 Jul 27
Novel slotted line uses slow-wave technique	p46	Aug 31
Reliability: 1962 Simple curve tracer displays transistor beta	p53 p36	Nov 30 Aug 24
Simple test for transistor quality	p80	Sep 28
Simple test for transistor quality Tunnel-diode oscillator delivers R-F and audio	p56	Sep 28 Dct 12 Sep 28
Simple test for transistor quality	p80 p28	Sep 28 Nov 16
THERMOELECTRICS Pacific Energy Conversion Conference:		
exotic power sources	p26	Aug 31
Satellite will test thermoelectric panels Thermoelectric chamber stabilizes p-c board	p76 p64	Oct 19 Aug 17
THIN FILMS Electron beams make insulating films	p74	Dct 5
How will thin-film triodes perform?	p29	Dec 28
Northeast Electronics Research and		
Engineering Meeting Highlights Packaging methods for thin films.	p35	Jul 20
Progress and pitfalls in microelectronics	p45	Oct 19
TIMERS		
Eliminating one-count uncertainty in cycle-		
counting interval timers	p46	Jul 20 Aug 3
Versatile discriminator measures pulse length	p46	Aug 5
TRANSDUCERS	- 07	
Diode makes accurate cryogenic thermometer Glass digital delay lines:new computer component	p86 p60	Nov 9 Nov 9
Inexpensive monitor reads blood pressure		
automatically . Magnetic pickup generates frequency markers	p40 p56	Nov 23 Nov 16
Microphone calculations for the space age	p66	Nov 9
Piezoelectricity and semiconductor effects Providing thermocouple compensation at low cost	p92	Dct 19 Nov 9
rorong termocoupe compensation at low cost	prz	1100 9
TRANSFORMERS	-67	4
Broaden transformer frequency response New transformers may bring transistor Tv	p52	Aug 24 Sep 7
Recently derived graphs simplify pulse		
transformer design	p52	Nov 2
TRANSISTOR CIRCUITS		
Better speech quantizing for pulse-code modulation Constant- current regulator speeds relay testing	p84 p48	Nov 30 Jul 27
D-c level shifter checks new computer modules	p44	Jul 6
Designing class-C transitor L+C oscillators	p42	Jul 27
Designing special power supplies for voltage-tunable oscillators	p48	Nov 2
Differential amplifier grown in silicon block	p37	Jul 6
Eliminating the first stage of a monostable multivibrator.	p54	Sep 7
Eliminating one-count uncertainty in cycle-		
Counting interval timers	p46	Jul 20 Dct 19
Getting rid of transients in frequency-shift keying	p58	Nov 9
High-frequency limiter amplifier solves phase-shift problems.	n44	Nov 16
How copper wire balances parallel power transistors	p44	Nov 16 Nov 23
How to design transformerless audio-		
frequency power amplifiers How to produce variable width pulses	p50	Nov 16 Dec 21
Improved superregenerator has quench converter	p53	Sep 21
Industrial engines get breakerless ignition Inexpensive converter gives 5,000 volts d-c	p52	Jul 27 Jul 13
Inexpensive monitor reads blood pressure		
automatically Key to faster computers: ten-nanosecond amplifier	p40	Nov 23 Dec 14
Laboratory supply for transistors	p55	Jul 27
Logic blocks offer design flexibility Low-level encoding approach: latest details of	p58	Jul 27
Titan II telemetry	p36	Nov 23
Mariner II instrumentation: what will it see on Venus? . Modulation techniques cut radar costs		Dec 14 Aug 31
New approach to serial decoding eliminates		
static storage New circuit design raises inverter frequency limits	p32	Aug 24
New complementary transistors make series	μ.,	Dct 26
Schmitt circuits practical	p52	Aug 31
New transistor regulator handles 500-watt outputs	p48	Sep 21
New way to multiple Q with transistors	p48	Jul 13 Jul 27
Noncutoff circuits improve trigger switching Novel bi-level regulator reduces storage capacitance	p36 p74	Jul 27 Aug 10
Novel design technique for transistor digital circuits	p42	Aug 24
Novel digital signal generator uses magnetic-core peoboard	D46	
pegboard One more transistor makes a linear sawtooth	p46 p50	Jul 6 Dec 7
pegboard One more transistor makes a linear sawtooth PNP-NPN circuits: new look at a familiar connection	p46 p50 p42	Dec 7 Nov 23
pegboard	p42 p68	Dec 7
pegboard Dne more transistor makes a linear sawtooth PNP-NPN circuits: new look at a familiar connection Precise converter takes current analog of digital voltage pulses. Putting a servo amplifier on a small silicon wafer	p42 p68 p33	Dec 7 Nov 23 Aug 10 Dec 28
pegboard Dne more transistor makes a linear sawtooth PNP-NPN circuits: new look at a familiar connection Precise converter takes current analog of digital voltage pulses. Putting a servo amplifier on a small silicon wafer Reitability: 1962.	p42 p68 p33	Dec 7 Nov 23 Aug 10
pegboard Dne more transistor makes a linear sawtooth PNP-NP circuits: new look at a familiar connection Precise converter takes current analog of digital voltage pulses. Putting a servo amplifier on a small silicon wafer Reitability: 1962. Reliable circuit supplies high peak deflection voltages.	p42 p68 p33 p53 p54	Dec 7 Nov 23 Aug 10 Dec 28 Nov 30 Oct 12
pegboard Dne more transistor makes a linear sawtooth	p42 p68 p33 p53 p54 p89	Dec 7 Nov 23 Aug 10 Dec 28 Nov 30 Dct 12 Nov 30
pegboard Dne more transistor makes a linear sawtooth PNP-NP circuits: new look at a familiar connection Precise converter takes current analog of digital voltage pulses. Putting a servo amplifier on a small silicon wafer Reitability: 1962. Reliable circuit supplies high peak deflection voltages.	p42 p68 p33 p53 p54 p89 p47	Dec 7 Nov 23 Aug 10 Dec 28 Nov 30 Oct 12

Stop transistor failures in magnetic-

Tiny solid-state transmitter may save your life	p90	Nov 30
Transistor circuits control small d-c motors	p48	Aug 24
Transistor pair provides constant-current drive	p56	Sep 21
Transistor systems for precision helicopter flying	p20	Oct 5
Transistors save truck batteries	p30	Oct 12
Two easy ways to stabilize power-transistor		
hi-fi amplifiers	p56	Oct 26
Two transistors equal one constant current diode	p50	Jul 6
Ultraviolet space telescope will scan the stars	p37	Nov 16
Unique power supply delivers constant voltage		
and current	p40	Aug 3
Unique tunnel-diode circuit performs odd-and-	pro	nug J
even logic	p61	Oct 19
Using new device: field-effect transistor oscillators	p44	Oec 21
Versatile discriminator measures pulse length	p48	Aug 3
TRANSICITORS		

TRANSISTORS

Better ways to protect transistors with zener	
diodes and fuses	Sep 28
Do field-effect transistors resist nuclear radiation? p56	Jul 13
Evaluating integrated-circuit performance	Aug 17
Failure analysts curb device faults p68	Oct 12
Guide to modern junction transistor types	Aug 17
Latest design techniques for linear microcircuits p47	Oct 12
Logic blocks offer design flexibility	Jul 27
NEREM: What lies ahead for transistors?	Nov 16
New complementary transistors make series Schmitt	
circuits practical	Aug 31
New entry in microelectronics; high-density	
silicon matrices	Aug 24
Progress and pitfalls in microelectronics	Oct 19
Simple curve tracer displays transistor beta	Aug 24
Simple test for transistor quality	Sep 28
Stop transistor failures in magnetic-deflection circuits . p37	Aug 3
Transistor's leads are its hermetic seals	Aug 24
Two transistors equal one constant-current diode p50	Jul 6
Will irradiation really improve transistors?	Jul 20
mit inautation rearry improve dataisurs:	001 20

TRANSMISSION LINES

Calculate transmission line resonant frequency		
Smith-chart short cut renormalizes feedline impedances.		
Special antenna for a moon capsule	p46	Nov 16
TRANSMITTERS	-52	Int. 20.

TRANSMITTERS			
Design problems of modern television transmitters	p53	Jul	20
Novel circuit damps transients in voice-			
operated transmitters	p66	Sep	28

AUTHORS' INDEX

Aarons, M. W., Putting a servo amplifier on a small		
sllicon wafer	p33	Dec 28
Abrams, D., Microphone calculations for the space age.	p66	Nov 9
Addeo, E., EIA panel urges weapons system		
planners to be more realistic	p26	Dec 14
Allen, R. C. & R. S. Hartz, Reliable circuit supplies		
high peak deflection voltages	n54	Oct 12
	P.24	000
Anemiya, Y. & others, Y-guide: a new type of	- 44	Nov 2
surface waveguide	p44	NOV 2
Arnold, B. T. & A. L. Stanford Jr., Switching high		
microwave power	p82	Nov 9
Aron, N., Precise converter takes current analog of		
digital voltage pulses	p68	Aug 10
Aupperie, E. M. & T. W. Butler Jr., Faster frequency	pee	
	p54	Oct 26
switching with phase-lock oscillators	P.24	001 20

Baker, K. D. & O. C. Haycock, New ionosphere	
Balthasar, P., New transistor regulator handles	Nov 30
500-watt outputs	Sep 21
electronics	Sep 22
Barta, G. T., Hall probes improve magnet testing p66 Beaubien, O. J., Thermoelectric chamber stabilizes	Nov 16
p-c board	Aug 17
	Aug 3
channel tachometer uses radioisctopes	Oec 7
enhances plasma electron gun	Dec 7
Boudreaux, P. J., Providing thermocouple	
compensation at low cost p72	Nov 9
Bowers, D. M., Recently derived graphs simplify	
pulse transformer design	2 Nov 2
wave generator p41 Bowker, J. F. & W. F. DeBoice, Differential	0ec 21
amplifier gruwn in Slicon block	7 Jul 6
full scale photos	2 Oct 19
Brisendine, D. L., Packaging methods for thin films p7	
Brown, A. J. & A. Rothbart, Optimum mode for	
magnetostrictive delay lines	3 Aug 31

Single-sideband exciter uses planar sillcon transistors. Tiny solid-state transmitter may save your life		Aug 10 Nov 30
TUBE CIRCUITS		
Long staircase generator	p54	Aug 31
New design method optimizes gain-bandwidth	p54	Jul 6
measurements	p49	Oct 5
Unique two-channel tachometer uses radioisotopes	p44	Dec 7
TUBES		
Concentric design aids tube production	p74	Oct 26
Getters adsorb organic contaminants	p70	Sep 7
Hollow cathode enhances plasma electron gun	p60	Dec 7
Making bulbs for double-ended tubes	p82	Aug 17
Movable electrodes help tube designers	p68	Sep 7
New design concept reduces klystron weight	p36	Dec 28
New tube shifts phase linearly with current	p70	Nov 9
Photofabrication makes intricate parts quickly	p74	Sep 7
Planar triode redesigned for space use	p68	Oct 26
Ultraviolet space telescope will scan the stars	p37	Nov 16
Why Soviets talk up cold-cathode tubes	p54	Nov 23
TUNERS		
Tuner elements ride piggyback	p54	Aug 3
TUNNEL DIODES		
New tunnel-diode preamplifier improves phased-		
array radar	p57	Sep 28
New vapor-deposition process creates tunnel diodes	p58	Nov 2
Simple method for plotting tunnei-diode switching		
waveforms	p49	Dec 14
Tunnel-diode oscillator delivers r-f and audio		Oct 12
Unique tunnel-diode circuit performs odd-and-		
winder miner ander anter benefitie and min	- 11	0.4.10

Unique tunnel-diode circuit performs odd-and-			
even logic	p61	Oct	1
Varactor-tuned tunnel-diode oscillator now practical	p50	Sep	2

0			_
UL TRASONICS			
Broaden transformer frequency response	p52	Aug	24
Glass digital delay lines: new computer component	p60	Nov	9
Increasing bandwidth of ultrasonic radiators	p60	Jul	6
Northeast Electronics Research and Engineering			
Meeting Highlights	p35	Nov	2

Brown, N. H., Improved superregenerator has quench	- 5 2	San 21
converter	653	Seb SI
Bruun, R. J., Navy prepares for VLF detection of		
nuclear blasts	p28	Oct 19
Burgess, R. G. & others, Gallium-arsenide diode		
sends television by infrared beam	p44	Oct 5

Burlak, O., Better ways to protect transistors with		
zener diodes and fuses	p64	Sep 28
Butler, T. W., Jr. & E. M. Aupperle, Faster		
frequency switching with phase-lock oscillators	p54	Oct 26
Byers, W. F., Magnetic pickup generates frequency		

byers, w.						
markers	 	 	 	 • • • • •	p56	Nov 16

		_	-
, in the second s			
Campbell, D., Smlth-chart short cut renormalizes			
feedline impedances	p53	Nov	
Carroll, J. M., Reliability: 1962	p53	Nov	30
Carter, W. L. & P. J. Knoke, Unconventional			
approach to pulse-width measurements	p51	Oct	26
Casson, W. & R. C. Robinson, Versatile diversity			
combiner handles most missile-range signals	p40	Nov	2
Catalano, A. J., Line of balance shows			
production problems	p66	Aug	31
Centner, R. M. & J. R. Wilkinson, New approach			
to serial decoding eliminates static storage	p32	Aug	24
Chase, S., Jr. & F. Schwarz, Mariner II Instrumentation:			
what will it see on Venus?	p42	Dec	14
Cheney, M. C., New cables withstand more heat	p60	Aug	31
Cherecwich, P., Jr., More computing talent on the			
way from colleges	p26	Sep	28
Project Relay communications satellite	p46	Oct	5
Cherecwich, P., Jr. & L. Solomon, Telstar's Tv			
programs underline U. S. European cooperation	p26	Aug	17
Chiffy, F. P. & J. L. Curley Jr., Three ways to		-	
measure varactors of the future	p49	Sep	7
Chin, L. S. F., Measuring plating area	•		
	p101	Sep	28
Chin, S. L., New circuit design raises inverter			
frequency limits	p59	Oct	26
Cohen, C., Japan closing computer doors	p18	Dec	14
Cohen, C. L., New approach to locked-pair tunnel-			
diode logic	p46	Aug	3
Cook, C. G. & others, New approach to		-	
electroluminescent displays	p68	Sep	14
Cullin, H., Taking bounce out of reed relays	p66	Jul	
Curran, D. R. & J. O. Schoeffler, Easy way to			
design ceramic resonator filters	p54	Nov	9
Czerwinski, S. D. & F. S. Linn, Tiny solid-state			ſ
transmitter may save your life	p90	Nov	30
Czerwinski, W. P., Antenna bridge measurements	p50	Jul	
orenaniski, in, i., enterste biruge mensoremento i i i			

D	
Dawson, J. W., Spuncast plastics achieve reflector	Nov 30
precision	NUV JU
amplifier grown in silicon block	Jul 6
Delaney, W. P., Steering radar antenna beams with a	Int 13
lossless r-f matrix	101 12

INDERWATER ELECTRONICS			
Getting signals through to submarines	p52	Sep	14
National Electronics Conference technical preview	p39	Oct	5
Transistor systems for precision helicopter flying	p20	Oct	5

VARACTORS C

Can varactors get rid of f-m distortion in reflex		
klystrons?	p42	Aug 3
Three ways to measure varactors of the future	p49	Sep 7
Tiny solid-state transmitter may save your life	p90	Nov 30
Varactor-tuned tunnel-diode oscillator now practical	p50	Sep 21

WAVEGUIDES

Antenna innovation: glass-fiber tube focuses		
microwave beam	p44	Sep 21
Countermeasures receiver tunes with passive elements.	p40	Jul 6
Eliminate trial and error in broadband impedance matching	p68	Sep 28
Millimeter waves - what we have, what we need		Oct 12
Novel slotted line uses slow-wave technique	p46	Aug 31
Paramp that tracked Pioneer IV deep space probe Using double-ridge waveguide for electronic	p45	Jul 13
countermeasures	p50	Oct 5
Y-guide: a new type of surface waveguide	p44	Nov 2
WELDING Electron beam cutting for microelectronics L-v percussion welding lowers costs Split electrode spot-welds microcircuits	p60	Dec 7 Dec 14 Sep 28
WIRE Bent wire retains superconductivity Gas process makes superconducting wire How copper wire balances parallel power transfstors New cables withstand more heat Tin-coated wire tests at subzero temperatures	p62 p47 p60	Sep 14 Jul 27 Nov 23 Aug 31 Sep 14

de Miranda, J. R., Ordered geometry for component design	p86	Sep 28
Diamantides, N. D., Improved electronic		
differentiator has low noise factor	p46	Jul 27
Dirocco, J. V. & J. W. Peghiny, Low-level		
encoding approach: latest details of Titan II		
telemetry		Nov 23
DiStefano, R., Jr., How to design micromodules	p37	Sep 14
Distelhorst, I. E. & F. G. Whelen, Mercury and		
cadmium improve IR detectors	p84	Aug 10
Dobson, H. R. & others, Doubling tracking accuracy		
with a two-way doppler system	p42	Jul 20
Oulberger, L. H., EIA sees \$13.1 billion sales in	- 9/	c
1962		Sep 21
TFX fighter bomber	p18	Dec 14
Duncan, K. W. & R. S. Gordon, Ready-reference	- 50	Dec 21
data simplifies antenna design	p50	Uec 21

Eberly, W. S., How to choose air-tight sealing		
materials	p62	Oec 21
Edgerton, H. E. & P. W. Jameson, Phototube used for		
short flash observation	p72	Sep 14
Embree, M. L. & F. A. Gateka, Semiconductor		
modulators for modern magnetrons	p42	Sep 14
Emma, T., Prices of electronic stocks during market		
shakeout	p20	Jul 6
Erikson, A., Oceanographers decide on frequencies	p18	Oct 19
Evander, H. S., Transistor's leads are its hermetic		
seals	p56	Aug 24
Evans, G. E., Eliminate trial and error in broadband		
Impedance matching	p68	Sep 28
Evans, P. F. & others, New approach to		
electroluminescent displays	p68	Sep 14

E

Fleming, Roger, Modulation techniques cut radar cost	p56	Aug 31
Fluke, R. & others, Photofabrication makes intricate		
parts quickly	p74	Sep 7
Flynn, G. F., UHF Ty gets set for boom	p26	Nov 30
Froud, S., Electronics in Canada		

G

Gallagher, O. L. & H. M. Thaxton, Increasing			
bandwidth of ultra sonic radiators	p60	Jul	6
Gateka, F. A. & M. L. Embree, Semiconductor			
modulators for modern magnetrons	p42	Sep	14
Geating, C. J., Making new production ideas work		Jul	13
Gellatly, J. S., L-v percussion welding lowers costs .	p60	Dec	14
Gilman, W., Epoxy used for short run production	µ72	Oct	5
Glover, V., Using new device: field-effect			
transistor oscillators	p44	Oec	21
Gordon, R. S. & K. W. Duncan, Ready-reference data			
simplifies antenna design	p50	Oec	21
Grant, C. R. & others, Gallium-arsenide diode sends			
television by infrared beam	p44	Oct	5

Gregory, R. O. & J. C. Bowers, Simple square-		
wave generator Griffin, T. J., Jr., Preparing tapes for audio-	47	Dec 21
visual aidsp Gross, T. A. O., Broaden transformer frequency	58	Aug 3
response	52	Aug 24
New magnetic rods simplify circuits p	62	Jul 13
Grove, R. & others, Handy nomogram speeds Infrared system design	64 (Oct 19
readiness of missile guidance systems	33 .	Ju! 27
Gutteridge, R. & L. Pollock, Latest design		Sep 7
techniques for linear microcircuits p	47 (Oct 12

H		-
Hall Jamon H. Bellebillity of terminist		
Hall, James H., Reliability of tantalum capacitors		
increased	p78	Sep 14
Hammerslag, J. G., Form logic matrix with diode		
	p 100	Aug 10
	p100	Aug IU
Hancock, D. J., How copper wire balances parallel		
power transistors	p47	Nov 23
Haneman, F. G. & G. W. Thomson, Varactor-tuned		
tunnel-diode oscillator now practical	p50	Sep 21
Hankin, R. B. & M. Ross, Countermeasures receiver	p.50	Seb 21
rialikin, R. D. & m. Ross, Countermeasures receiver		
tunes with passive elements	p40	Jul 6
Harmon, L. D., Handwriting reader recognizes		
whole words	p29	Aug 24
Harries, J. H. O., Sunflower optics: a new concept	pr 7	Aug 24
harres, J. H. O., Surnower optics: a new concept		
in color Tv display	p33	Dec 14
Harris, E. L. & D. J. M. Smith, Novel circuit damps		
transients in voice-operated transmitters	p66	Sep 28
Hasta D C Chan feamilates fall and to mentil	μου	3eh 50
Hartz, R. S., Stop transistor failures in magnetic-		
deflection circuits	p37	Aug 3
Hartz, R. S. & R. C. Allen, Reliable circuit supplies		-
high peak deflection voltages	-54	Oct 17
Washimata K. Cala Tu based on Lond the	p54	Oct 12
Hashimoto, K., Color Tv based on Land theory uses		
two single-gun tubes	p54	Sep 21
Haycock, O. C. & K. O. Baker, New ionosphere		
measurement technique: plasma frequency probe	p81	Ala. 30
Holimian N.C. Cotting and af transferrer	hor	Nov 30
Hekimian, N. C., Getting rid of translents in		
frequency-shift keying	p58	Nov 9
PNP-NPN circuits: new look at a familiar		
connection	- 47	
	p42	Nov 23
Henkels, H. W., Designing molecular circuits for use		
in complex systems	p39	Sep 21
Heymann, A. P., Paramp that tracked Ploneer IV		
deep-space probe	p45	Jul 13
Hilliard E. J. Catting simple they at here t		
Hilliard, E. J., Getting signals through to submarines.	p52	Sep 14
Hockenberger, R. W., Novel design techniques for		
transistor digital circuits	p42	Aug 24
Hood, H. C., Mariner's long-range telemetry works on	par	Aug 14
thed, in or, mariner stonghange teremeny works on		
phase-shift keying	p26	Oct 26
Need an accurate map? Photograph a satellite	p22	Nov 23
1962 WESCON: a technical preview	p59	Aug 10
WESCON spotlights frontiers in electronics	p30	
Hook H O & H Weinstein Einst stan	0.50	Aug 10
Hook, H. O. & H. Weinstein, First step in character		
recognition - image processing with optical panels	p35	Dec 21
Howell, J. F., How to measure coulombs in		
irregular pulses	p72	Aug 10
Howells, J. D., Better speech quantizing for pulse-	pre	Hug IU
nowens, J. D., better speech quantizing for pulse-		
code modulation	p84	Nov 30
Synchronism doesn't matter in pulse-code		
modulated speech	p58	Oct 19
Hrybyk, B. D., Checking circuits at minimum cost		
Hudsen M. L. B. share Collins at minimum cost	p70	Dec 21
Hudson, M. J. & others, Gallium-arsenide diode sends		
television by infrared beam	p44	Oct 5
Huie, J. A. & others, Doubling tracking accuracy		
with a two-way donalos sustan	4.7	1 1 00
with a two-way doppler system	p42	Jul 20
Hutter, R. G. E., Microwave phototube - new detector		
for optical receivers	p37	Jul 20

Ikrath, K. & W. Schneider, Antenna innovation: - 1 -Jameson, P. W. & H. E. Edgerton, Phototube used

Jones, F. & J. H. Reyner, Compact new Instrument	p116	Aug	10
finds undersea cable faults	p48	Sep	14
к		_	
Kantor, F. W., New transformers may bring			
transistor Tv	p60		
Telemetry concept could speed space program	p60	Dct	12
Karlotski, W. A. & R. P. Rufer, Use raster			
oscilloscopes for faster time measurements	p 38	Dec	28
Kaufman, A. B., Do field-effect transistors resist			
nuclear radiation?	p56	Jul	13
Kay, R. H. & others, Doubling tracking accuracy with			
a two-way doppier system	p42	Jul	20

	Jul 20
Kear, F. W., How to select shaft-position encoders p48	Aug 31
Laboratory supply for transistors	Jul 27
Measuring acceleration by magnetic suspension p62	Oct 12
Shaft resetter reduces loading	Sep 7
Simple test for transistor quality p80	Sep 28
Transistor circuits control small d-c motors p48	Aug 24
Keller, H. E., Microscope - Tv helps train assemblers . p56	Dec 28
Kern, G. & others, Handy nomogram speeds infrared	
system design	Oct 19
Kerwin, W. J., Simplified low-pass filter design p52	Sep 7
Keyes, R. J. & others, Gallium-arsenide diode sends	
television by infrared beam	Oct 5

Kimuta, K., Faster zener diodes make new uses		
possible	p54	Oct 19
Kinney, L. C. & E. H. Tompkins, Flash printing		
of circuit elements	p88	Oct 19
Knoke, P. J. & W. L. Carter, Unconventional		
approach to pulse-width measurements	p51	Oct 26
Ko, W. H., Tunnel-diode oscillator delivers R-F and		
audio	p56	Oct 12
Unique tunnel-diode circuit performs odd-and-even		
logic	p61	Oct 19
Ko, W. H. & W. C. Till, Versatile analog storage		
uses ferrite cores	p60	Sep 28
Kolarcik, J. J., Versatile zener diode array forms		
high-speed quantizer	p52	Aug 17
Konkle, K. H. & J. E. Laynor, Key to faster		
computers: ten-nanosecond amplifler	p39	Dec 14
Kornberg, W. & others, is that radiation beit going		
away next summer or isn't it?	p22	Dec 14
Kotzebue, K. L., New trends in iow-power ferrite		-
limiters	p40	Dec 21
Kurauchi, N. & others, Y-guide: a new type of		
surface wavegulde	p44	Nov 2

-1- Laakmann, P., Designing class-C transistor L-C oscillators p42 Jul 27 Lambert, L. M. & J. E. McAteer, Cryosar: promising element for tomorrow's computers p39 Aug 17 Laynor, J. E. & K. H. Konkle, Key to faster computers: ten-nanoscond amplifier p39 Dec 14 LeCroy, W. O., Jr., Eliminating one-count uncertainty in cycle-counting interval timers p46 Jul 20 Lee, L. F., Rapid selection of VHF bypass capacitors p44 Dec 28 Levines, P. & Abditers, Handy nomogram speeds infrared systems design p64 Oct 19 Levine, P. & P. Lubell, Using double-ridge waveguide for electorolic countermeasures p50 Oct 5 Levy, S. & H. Shintkin, Gesting maximum bandwith with dipole antennas p40 Aug 31 Lien, D. H., Constant-current regulator speeds relay testing p48 Jul 27 Laakmann, P., Designing class-C transistor L-C In the dopping gives table dickets new velocity p20 jul 27 Radar bends: superpower and smarter signal p20 jul 27 processing p18 Nov 2 Linn, F. S. & S. D. Czerwinski, Tiny solid-state p18

	_	
MacGlashan, D. W., New tunnel-diode preamplifier		
improves phased-array radar	p57	Sep 28
Maguire, T., Giant Haystack radar facility	p49	Nov 9
Maybe there's a new communications propagation		
path above the exosphere	p26	Nov 23
New infrared-generating dlode transmits television		
over modulated light ray	p24	Jul 27
Northeast Electronics Research and Engineering	pzq	Jul 21
Meeting Highlights	- 25	41- 2
NEDEMI New Feelend lowerback from f	p35	Nov 2
NEREM: New England launches drive for more		
space work	p24	Nov 2
Telstar to offer transoceanic Tv	p28	Jul 13
Maguire, T. & others, Is that radiation belt going		
away next summer or isn't it?	p22	Dec 14
Mapham, N., Overcoming turn-on effects in silicon		
controlled rectifiers	p50	Aug 17
Martin, J. W. & H. Liepins, Unique power supply	p 5 0	Hug II
delivers constant voltage and current	p40	Aug 3
Mason, J. F., Air traffic control today and tomorrow Pt1.		
Bt 2 Internet and control weavand tomorrow Pt1.	p37	Dec 7
Pt 2 Improved navigation aids needed to tighten		
wasted airspace	p46	Dec 14
Electronically-controlled cameras watch Cuba	p20	Nov 30
NASA will spend \$194 million for ground tracking		
in 1963	p26	Aug 3
Mathews, B. E. & F. R. Sias Jr., Testing space craft		
with induction heaters	p38	Aug 24
Mayer, R. J., Is this the simplest paramp ever built?	p46	Sep 14
Maynard, H. M., Photo reader aids pattern	μ40	36b 14
recognition study		
recognition study Mayrovitz, H. M. & A. I. Sinksy, New design method	p50	Aug 3
maylovitz, n. m. & A. I. Sinksy, New design method		
optimizes gain-bandwidth	p54	Jul 6
McAteer, J. E. & L. M. Lambert, Cryosar:		
promising element for tomorrow's computers	p39	Aug 17
McGuire, H. E., Combined coding Increases spectrum		
usage	p64	Oct 26
McMillin, J. V., Simple curve tracer displays		
transistor beta	p36	Aug 24
McNees, Sterling, Movable electrodes help tube	p.50	Aug 24
designers.	- (0	c
Meahl, H. R., Ion orbs warn of excessive t-f field	p68	Sep 7
strength		
strength	p58	Jul 20
Mechtel, S. R. & A. Mizuhara, New design concept		
reduces klystron weight	p36	Dec 28
Meserve, E. T., Quick way to find radar range Mikus, L. E., Tape recorder simulates data	p56	Sep 7
Mikus, L. E., Tape recorder simulates data		
transmissions	p56	Nov 23
Mizuhara, A. & S. R. Mechtel, New design concept		
reduces klystron weight	p36	Dec 28
Moehiman, R. H. & others, Doubling tracking	200	200 10
accuracy with a two-way doppler system	- 42	1.1 20
Mollinga, T., D-c level shifter checks new computer	p42	Jul 20
morninga, i., D-c level sintler checks new computer		
modules	p44	Jul 6
Morrison, J., Ultrahigh-impedance amplifier for		
precise measurements	p49	Oct 5

Morrow, R. D., Inexpensive converter gives 5,000		
volts d-c	054	.dul 11
Morwood, R.C., Calculate transmission line		
	- 51	0.4
resonant frequency	p 20	Uct :
N	_	_
Nakahara, T. & others, Y-duide: a new type of		
surface waveguide	P44	Nov 2
Novotny, G. V., Automatic checkout equipment for		
today's complex systems	p37	Jul 1
0	_	
v		
O'Connell, J. A. & others, Nonlinear resistors		
enhance display-panel contrast	p33	Aug
Oh, L. L. & C. D. Lunden, Novel slotted line uses		
slow-wave technique	p46	Aug 3
Ormond, T., New way to multiply Q with transistors	p48	Jul 1
Ottenstein, A. S. & R. L. Paul, Eliminating the		
first stage of a monostable multivibrator	-54	C
inde dage of a monostable multivibiator	p.54	Sep

Packham, B. E. & W. C. Sanders, Easy-to-use			
nomographs eliminate filter calculations	p92	Nov 30	
Padalino, M., Tristable cores detect errors in			
binary data	p60	Oct 5	
Parmer, H. W., Two easy ways to stabilize			
power-transistor hi-fi amplifiers	p56	Oct 26	
Paul, R. L. & A. S. Ottenstein, Eliminating the first			
stage of a monostable multivibrator	p54	Sep 7	
Peghiny, J. W. & J. V. Dirocco, Low-level encoding			
approach: latest details of Titan II telemetry	p36	Nov 23	
Perry, K., Long staircase generator	p54	Aug 31	
Perry, W., Are satellites needed to detect secret			
nuclear tests in space?	p28	Nov 2	
Pirkle, J., Accuracy is improved in vidicon bandwidth tests	-17	C	
Pollock, L. & R. Gutteridge, Latest design	pos	Seb 14	
techniques for linear microcircuits	n47	Oct 12	
Prigozy, S., Designing special power supplies for	p47	001 12	
voltage-tunable oscillators	n48	Nov 2	
Pritchard, R. L., Guide to modern junction transistor	p-10		
types	p46	Aug 17	
	p	rug Ir	

0

R		
Rakovic, B., One more transistor makes a linear		
sawtooth	. p50	Dec
Ramsey, S., Why Soviets talk up cold-cathode tubes .	n54	Nov 2
Ranger, A. A. & D. G. Briant, Harness boards use	. p.,	1404 2.
full scale photos	- 102	0.4.1
Parmucron C. D. Chauda have do for De Durite	p102	Oct 19
Rasmussen, C. D., Circuit boards for R&D without		
photography	. p74	Sep 21
Ravenhill, P. & H. Smith, Five new dlode circuits		
for nanosecond microwave switching	. p37	Aug 3
Reder, F. H., Atomic frequency standards for		
highest accuracy	. p31	Nov 23
Rediker, R. H. & others, Gallium-arsenide diode		
sends television by infrared beam	. p44	Oct :
Reed, D. R. & others, New approach to		
electroluminescent displays	. p68	Sep 14
Reinhardt, N. & others, Photofabrication makes	. poo	Sep 14
intricate parts quickly	-74	· · · · ·
Bowood W D. Cot stability thread in the	. p74	Sep 7
Rexroad, W. D., Get stability through mismatching	. p50	Oct 19
Reyner, J. H. & F. Jones, Compact new Instrument		
finds undersea cable faults	. p48	Sep 14
Ribbens, W. B., Cascading ups parametric		
amplifier gain	. p60	Sep 14
Richards, R. S., How to design transformerless		
audio-frequency power amplifiers	. p50	Nov 16
Riggs, R. N., Ultraviolet space telescope will		
scan the stars	. p37	Nov 16
Robinson, R. C. & W. Casson, Versatile diversity		
combiner handles most missile-range signals	. p40	Nov 2
Robson, G. & K. R. Whittington, Versatile	. p40	140 4 2
discriminator measures pulse length	- 49	A
Roos, Willi, Design problems of modern television	. p48	Aug 3
transmitters		
Rose D Hong Kongle transister of the set	. p53	Jul 20
Rose, D., Hong Kong's transistor radio exports soar		
to 100,000 a month	. p24	Sep 28
Rosenfeld, A., Eliminating the human observer in air		
and space scouting missions	. p45	Oct 26
Ross, M. & R. B. Hankin, Countermeasures receiver		
tunes with passive elements	p40	Jul 6
Rothbart, A. & A. J. Brown, Optimum mode for		
magnetostrictive delay lines	p43	Aug 31
Roy, R. J. & M. Weiss, Inexpensive monitor reads		
blood pressure automatically	n40	Nov 23
Rufer, R. P. & W. A. Karlotski, Use raster	P.40	
oscilloscopes for faster time measurements		Dec 28
	, haq	Dec 26

Samoden, R. A., Increasing corona thresholds in	
	Nov 9
Sanders, W. C. & B. E. Packham, Easy-to-use	
nomographs eliminate filter calculations	Nov 30
Sasaki, A., Can varactors get rid of f-m distortion in	
reflex klystrons? p42	Aug 3
Schaefer, R. A., New pulse modulation method varies	
both frequency and width p50	Oct 12
Schink, P., Evaluating Integrated-circuit performance . p72	Aug 17
Schneider, W. & K. Ikrath, Antenna Innovation:	
glass-fiber tube focuses microwave beam	Sep 21
Schoeffler, J. D. & D. R. Curran, Easy way to	
design ceramic resonator filters p54	Nov 9
p.	

Schollhammer, F. L., Electron beam cutting for		
microelectronics	p78	Dec 7
Schwarz, F. & S. Chase, Jr., Mariner II Instrumentation:		
what will it see on Venus?	p42	Dec 14
Scott, W. G., Special antenna for a moon capsule	p46	Nov 16
Shannon, H. H., Recent refraction data corrects		
radar errors	p52	Dec 7
Shelton, G. L., Jr., Print reader recognizes		
variety of fonts	p58	Dec 21
Shergalis, L. D., IRE Symposium: Tropo systems		
better with seven beams	p24	Oct 19
Latest military computer applications	p30	Jul 13
		Oct 12
Millimeter waves - what we have, what we need	p37	
Oceanographers grapple with telemetry problems	p28	Aug 3
Transistor systems for precision helicopter flying	p20	Oct 5
Shnitkin, H. & S. Levy, Getting maximum bandwith		
with dipole antennas	p40	Aug 31
Sias, F. R., Jr. & B. E. Mathews, Testing space		
craft with Induction heaters	p38	Aug 24
Simon, 1., How to produce variable width pulses	p48	Dec 21
Sinsky, A. I. & H. M. Mayrovitz, New design method	p 40	Deck
		1.1 6
optimizes gain-bandwidth	p54	Jul 6
Skilling, J. K., New complementary transistors make		
series Schmitt circuits practical	p52	Aug 31
Simple method for plotting tunnel-diode switching		
waveforms	p49	Dec 14
Sletten, C. J., Modern antennas in space		
communications	p39	Sep 7
Smith, H. & P. Ravenhill, Five new diode circuits		
for nanosecond microwave switching	037	Aug 31
Smith, O. J. M. & E. L. Harris, Novel circult damps	p.,	muy 24
	-11	C 20
transients in voice-operated transmitters	p 66	Sep 28
Sokol, S., Transistor pair provides constant-current	- 4	
drive	p56	Sep 21
Solomon, L., Doppler laser measures speeds down		
to 0.00004 mph	p26	Jul 20
Radar cross section measurements: how accurate		
are they?	p48	Jul 20
Solomon, L. & P. Cherecwich Jr., Teistar's Tv		
programs underline U. SEuropean cooperation	p26	Aug 17
programs undertine U. S. European cooperation	. p20	Aug 11
Stanford, A. L., Jr. & R. T. Arnold, Switching		
high microwave power	. p82	Nov 9
Stauffer, L. H. & K. L. Boring, Hollow cathode		
enhances plasma electron gun	. p60	Dec 7
Stranddorf, S. P. W., High-frequency limiter amplifier		
solves phase-shift problems	p44	Nov 16
Strother, C., Jr. & C R. Lundquist, Balinverter -		
frequency-insensitive balanced converter	p46	Nov 2
requerey machature paraness converses	0.0	

Suran, J. J., Progress and pitfalls in microelectronics . p45 Oct 19

T	-	-
Tada, H. & others, Noncutoff circuits improve		
trigger switching	p36	Jul 27
Tantraporn, W., How will thin-film triodes perform?		Dec 28
Thaxton, H. M. & O. L. Galiagher, Increasing	p.,	
bandwidth of ultrasonic radiators	n60	Jul 6
	poo	Jui U
Theriault, L. J., Why use silicon rectifiers for	- 46	Dec 7
high-voltage service?	puo	Dec /
Thomson, G. W. & F. G. Haneman, Varactor-tuned	-50	Sep 21
tunnel-diode oscillator now practical	p 50	Seh ST
Till, W. C. & W. H. Ko, Versatile analog storage	- 10	C 70
uses ferrite cores		Sep 28
Tint, G., Ultrasonic cleaning speeds maintenance	p62	Nov 2
Tompkins, E. H. & L. C. Kinney, Flash printing		
of circuit elements	P88	Oct 19
Traiger, H. & others, Photofabrication makes intricate		
parts quickly	p74	Sep 7
Trainor, F., Unique engine tachometer uses only		
passive components	p40	Jul 27

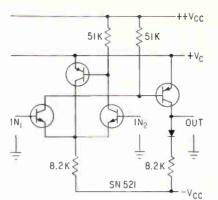
Vaughan, T., Up-to-date nomograph alds tropo		
antenna design	p62	Dct 26
Velez, N. A. & C. L. Vogt Jr., Failure analysts		
curb device faults	p68	Oct 12
Vidulich, S. M. & P. F. Gudenschwager, Checking		
readiness of missile guidance systems	p33	Jul 27
Vogel, S., Analysis center begins probe of space		
tracking RFI	p20	Aug 17
Will interference specs get tougher?	p28	Nov 16
Vogt, C. L., Jr. & N. A. Velez, Failure analysts		
curb device faults	p68	Oct 12

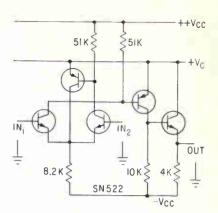
v-

- w -

Wasserman, M.S. & others, Nonlinear resistors		1
enhance display-panel contrast	p33	Aug 3
Watson, G., Two transistors equal one		
constant-current diode	p50	Jul 6
Weber, S. & M. F. Wolff, Electrostatic focusing gives		
klystrons greater efficiency	p26	Nov 9
Weinstein, H. & H. O. Hook, First step in character		
recognition - image processing with optical panels	p35	Dec 21
Weiss, M. & R. J. Roy, Inexpensive monitor reads		
blood pressure automatically	p40	Nov 23
Whelen, F. G. & I. E. Distelhorst, Mercury and		
cadmium improve IR detectors	p84	Aug 10
Whittington, K. R., Simple f-m demodulator for audio	p89	Nov 30
frequencies	b 8A	NOV 30
discriminator measures pulse length	p48	Aug 3
Wilcox, D. L., Single-sideband exciter uses planar	p40	Aug 3
silicon transistors	p65	Aug 10
Wiley, C.M., Computer Applications Symposium:	pus	Aug to
Computer unsnaris traffic in tunnel	p18	Nov 16
Lasers can aid plasma propulsion	p24	Oct 19
NEC: forum for industry-education cooperation	030	Oct 5
Technical preview of National Electronics	p.50	0.0
Conference	p39	Oct 5
Wilkinson, J. R. & R. M. Centner, New approach to	p	
serial decoding eliminates static storage	p32	Aug 24
Wipson, J. W., Nomographs select Tv standards	p56	Aug 17
Wolff, M.F., Single noble gases give 14 more laser		
frequencles	p28	Aug 17
Wanted: radiation-resistant solar cells	p28	Sep 21
Will diode lasers obsolete earlier lasers?	p14	Nov 23
Wolff, M. F. & S. Weber, Electrostatic focusing		
gives klystrons greater efficiency	p26	Nov 9
Wolff, M. F. & others, Is that radiation belt going		
away next summer or Isn't it?	p22	Dec 14
Woo, Way Dong, Novel digital signal generator uses		
magnetic-core pegboard		Jul 6
Wood, P. W. & R. R. Bockemuehl, Unique two-channel		
tachometer uses radioisotopes	p44	Dec 7
Woodward, A. & others, Handy nomogram speeds		0.1.10
infrared system design		Oct 19
Wormser, H.H., Realistic potentiometer derating	p76	Aug 10







Operational Amplifiers Are Getting Smaller

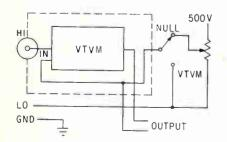
Integrated circuits have pnp and npn transistors in single silicon block

ANNOUNCED by Texas Instruments Inc., Semiconductor-Components Div., P. O. Box 5012, Dallas 22, Texas, the series 52 linear versions of fully integrated circuits consists of the SN521 basic d-c operational amplifier and the SN522 which is essentially the same amplifier with emitter-follower output. The SN521 open-loop voltage gain is 62 db, common-mode rejection is 58 db, d-c offset referred to input is 2 mv and $\frac{1}{2}$ -power frequency point is 60 Kc. Input impedance is 18,000 ohms differential and 10,000 ohms to ground, output impedance is 8,000 ohms and d-c drift referred to input is 10 μ v per degree C. The SN522 has the same characteristics except output impedance is 150 ohms. The new series are mounted in a flat-form, hermetically-sealed package $\frac{1}{4} \times \frac{1}{8} \times \frac{1}{32}$ inch and weighs less than 0.1 gram. For the first time, two pnp and five npn transistors have been diffused in a single block of silicon. Each transistor can be used as a single diode if desired. The circuit bar also contains six tapped resistors with values from 5,000 to 50,000 ohms. The simultaneous-diffusion fabrication technique results in transistor closely matched inputs and since all components are in close thermal contact, excellent input match is maintained throughout operational temperature range. Use is in analog-to-digital converters, feedback amplifiers, integrators, differentiators, servo and other drive amplifiers.

CIRCLE 301, READER SERVICE CARD

Measuring Differential Voltages from 10 Microvolts

NEW from Keithley Instruments, Inc., 12415 Euclid Ave., Cleveland 6, Ohio, the model 660 Guarded Differential Voltmeter is a potentiometric design that operates between 10 μ v and 500 v, and features a 0.02 percent limit of error for readings between 100 mv and 500 v



with 0.005 percent repeatability. A zener reference, stable to 0.002 percent per year results in a power supply stability better than 0.005 percent indefinitely. Maximum null sensitivity is 100 μ v full scale with 2 μ v resolution. Other features are in-line digital readout with automatically-lighted decimals, 10 mv recorder output, polarity switch, floating operation up to 500 v off ground, eleven vtvm ranges, better than 45 db of 60 cps rejection and fast overload recovery. Overall stability of 0.01 percent per 24 hours is useful for extended measurement duration. The device operates by the potentiometric method with a

stable 500 v supply. A Kelvin-Varley divider (see sketch) performs the potentiometer function and a chopper-stabilized vtvm is the null detector. Full guarding of the input and null detector avoids leakage. Voltage required for true null is read from five in-line dials. (302)

Low Noise Amplifier Has High Input Impedance

DEVELOPED by Denro Labs., 2801 15th St., N. W., Washington 9, D. C., the type 600 series Micronoise amplifiers have an input impedance

ELECTRO OPTICS at CSF (FRANCE)

HIGH POWER, PULSED OR CONTINUOUS, PORTABLE OPTICAL MASERS

PHOTO R. BOUILLOT

SOLID STATE OPTICAL MASERS high power pulsed and portable .

(Ruby, Nd ³⁺ Glasses)

GASEOUS OPTICAL MASER (Ne - He) FLASH TUBES LIGHT MODULATORS piezo optical (100 % modulation with 2 volts

KERR CELLS with adjustable Electrode Spacing

in the 100 kc/s range) by Faraday Effect


DIELECTRIC COATINGS

COMPAGNIE GENERALE DE TELEGRAPHIE SANS FIL CSF DEPARTEMENT DE PHYSIQUE APPLIQUEE BP Nº 10 ORSAY (SEINE ET OISE) FRANCE

Inquiries welcome through CSF Subsidiary in the United States : AMERICAN RADIO COMPANY 445, Park Avenue, NEW - YORK 11, NY.



51 232 S.P.L .



For use in Production of Semi-Conductor Metals

0

B

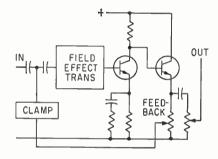
VITREOSIL pure fused quartz can take temperatures in excess of 1000°C and is unaffected by more acids than glass, platinum, or porcelain. Comes in tubes, rods, sheets, and blocks for lenses, laboratory and industrial ware, special fabrication etc. Our know how enables us to hold close tolerances; and metal to quartz seals are a production item.

SPECTROSIL®, the purest form of quartz known, is recommended where the optimum is required in semi-conductor work. Spectrosil has unique qualities in purity, transparency and homogeneity — fabrication the same_as Vitreosil — in clear only.

For more details see Chemical Engineering Catalog, Electronic Engireers Master, or write for our 32 page catalog.



resistive component of over 60 megohms shunted by less than 100 pf, integrated noise under 8 µv referred to open or shorted input over a 50 Kc bandwidth, a frequency response between 5 cps and 20 Kc ± 1 db and 1.5 cps to 50 Kc ± 3 db and a voltage gain between 10 and 50. Output impedance is 3,000 ohms at 0.75 v rms and rise time is approximately 10 µsecs. The device is intended for low-level measurements where high input impedance and minimum noise are required. It's small size $(1\frac{3}{4} \times 2\frac{1}{2} \times 4\frac{1}{2}$ inches) and weight (9 oz) permits convenient locating. In the sketch, the field-effect transistor has a typical input resistance of over 100 megohms shunted by less than 100 pf. The integrated noise with input open or shorted is under 8 μ v rms

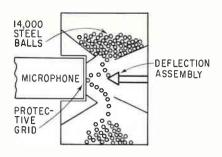


permitting detachable signal energies in the order of 10^{-17} to 10^{-18} watts at the low-frequency end. To avoid junction saturation and long capacitor discharge time from excess input signals, a fast-responding, high-impedance, low-noise clamping circuit is used. Recovery time is 1 to 2 seconds from a 500 v overload at the input. Under normal operating conditions, the clamping circuit presents over 1,000 megohms resistive and 10 pF maximum capacitive loading to the input with noise contribution of 1 μ v rms in total bandwidth. The field-effect stage is followed by a medium-gain degenerated stage feeding the low (3,000-ohms) output impedance emitter follower. Devices are available with either BNC or UHF (female) connectors.

CIRCLE 303, READER SERVICE CARD

Microphone Calibrator Generates White Noise

ANNOUNCED by B & K Instruments, Inc., 3044 West 106 St., Cleveland



11. Ohio, the noise source model 4240 is a small mechanical-acoustical device producing an approximate white noise spectrum with nearly Gaussian amplitude distribution. It can be mounted on a microphone for quick and reliable field calibration check of sound level meters. Each noise source is individually calibrated to an accuracy of ± 1.5 db and basically consists of two chambers containing approximately 14,000, 1-mm steel balls. During operation, the balls fall from the upper chamber and strike a metal diaphragm while dropping to the lower chamber. This procedure lasts for about 14 seconds and may be repeated by rotating the plastic housing through 180degrees. The balls striking the metal diaphragm cause an rms sound pressure level of approximately 108 db to be produced at the microphone diaphragm. (304)



D-C Amplifier Is Dual Channel Unit

REDCOR CORP., 7760 Deering Ave., Canoga Park, Calif. Model 500 is a dual channel d-c amplifier. Two single-ended amplifiers are contained in one case with a common power supply. Embodying completely solid-state design, the plugin circuit cards used in the amplifier are interchangeable with those in the model 361 differential amplifier. Features include: adjustable gain and bandwidth; bandwidth unaffected by gain change; low noise level; high output current; high input impedance; extreme accuracy, linearity and stability. (305)

Literature of the Week

- PHOTOELECTRIC PULSE GENERATORS Dr. Johannes Heidenhain, 8225 Traunreut Uber Traunstein, Western Germany, has published a brochure on photoelectric pulse generators for the measurement of length, angles and revolutions. (306)
- CRYOGENIC QUALITY METER Space Sciences, Inc., Natick, Mass. Product data describing a new, high-accuracy cryogenic quality meter have been published. (307)
- AIR CORE INDUCTORS Illumitronic Engineering Corp., 680 E. Taylor Ave., Sunnyvale, Calif., has available a 10 page folder on air core inductors featuring highest heat resistance up to 500 F. (308)
- SOUND-LEVEL METER B&K Instruments, Inc., 3044 W. 106th St., Cleveland 11, O. An 8-page brochure on the model 2203 precision sound level meter and 1613 octave filter set is announced. (309)
- TWO-POLE RELAY Branson Corp., 41 S. Jefferson Road, Whippany, N. J. Technical bulletin covers half-size crystal can relay, model SR, which permits close stacking of p-c boards and dense switching per unit volume. (310)
- MICRO DIODES Micro Semiconductor Corp., 11250 Playa Court, Culver City, Calif. Bulletin 119 describes high power (1.5 w) fast recovery (0.5 µsec) micro diodes. (311)
- ANALOC/DIGITAL COMPONENTS Scientific Data Systems, Inc., 1649 Seventeenth St., Santa Monica, Calif. An 8-page bulletin gives full information on a line of fast, low cost silicon analog/digital systems components. (312)
- R-F SHIELDED ENCLOSURE Erik A. Lindgren & Associates, Inc., 4515 N. Ravenswood Ave., Chicago 45, Ill. Singlesheet brochure contains de scription, specifications, performance data and prices of a new portable r-f shielded enclosure. (313)
- LAMINATED PLASTICS Insurok Division of The Richardson Co., DeKalb, Ill., has published an engineering booklet about high pressure laminated plastics. properties, characteristics and applications. (314)
- SPACE AGE ELECTRONICS DuKane Corp., St. Charles, Ill., has published an illustrated brochure outlining its capabilities in the design and manufacture of space age electronic equipment. (315)
- STRAP FRAME GRID TUBES Sylvania Electric Products Inc., 1100 Main St., Buffalo 9, N. Y., offers a booklet titled "Strap Frame Grid Subminiature Tube Manual." (316)
- CERAMIC TRANSDUCERS Gulton Industries, Inc., 212 Durham Ave., Metuchen, N. J. An 8-page brochure

covers Glennite ceramic transducers, including high-temperature transducers. (317)


- SCIENCE SERVICES Texas Instruments Inc., 1100 Exchange Bank Building, Dallas 35, Texas. An illustrated brochure describes the company's part in government and commercial programs which span the spectrum of earth and space science technologies. (318)
- RECORDER/REPRODUCER Magnasync Corp., 5546 Satsuma Ave., N. Hollywood, Calif. Four-page brochure illustrates and describes model TR-1510 multichannel recorder/reproducer for audio monitoring. (319)
- PRODUCTS DIRECTORY General Electric Co., Schenectady 5, N. Y. Directory lists all the company's electronic component-products, and for each product, gives all direct sales locations by state and city. (320)
- DIGITAL VOLTMETER Cohu Electronics, Inc., KinTel Div., 5725 Kearny Villa Road, San Diego 12, Calif. Data sheet describes a digital voltmeter for submarine and other special environment applications. (321)
- LIGHTWEIGHT LASER SYSTEM Maser Optics, Inc., 89 Brighton Ave., Boston 34, Mass. Bulletin illustrates and describes series 600 lightweight laser system designed for operation at room temperatures. (322)
- METAL FILM RESISTORS Mepco, Inc., 37 Abbett Ave., Morristown, N. J., has issued a revised technical data sheet covering its type FE metal film resistors. (323)
- MICROWAVE COMPONENTS Alpha Microwave, Inc., 381 Elliot St., Newton Upper Falls 64, Mass., offers a brochure describing its facilities for designing and manufacturing microwaveguide components. (324)
- WAVEGUIDE COMPONENT SUPPORT Orbitronics, Inc., 3660 E. 40th Ave., Denver 5, Colo. Four-page bulletin discusses microwave waveguide component support which eliminates the problems of alignment and transportation. (325)
- SILICON TRANSISTORS Transitron Electronic Corp., Wakefield, Mass., offers a bulletin on the 2N2427 low level diffused mesa type small signal silicon transistors. (326)
- TRANSDUCERS U.S. Gauge, a division of Ametek, Inc., Sellersville, Pa. Bulletin F-057 describes a potentiometer pressure transducer designed to withstand 50 g shock and acceleration loads. (327)
- ONE-PART EPOXY RESIN SYSTEM Minnesota Mining & Mfg. Co., 2501 Hudson Rd., St. Paul 19, Minn., has published a bulletin on Scotchcast brand resin No. 291, a one-part filled, semi-flexible, 100 percent solids epoxy resin system. (328)

PULSE GENERATORS 10 LENGTH-MEASURING ANGLE-MEASURING

PHOTO-ELECTRIC

SPEED-MEASURING

REVOLUTION-MEASURING



RESOLUTION TILL 0,01 mm OR .0001 INCH OR 10 000 PULSES PER REVOLUTION LARGER RESOLUTIONS AND CODED TRANSDUCERS FOR CIRCULAR AND LENGTH MOVEMENTS ON REQUEST

DR. JOHANNES HEIDENHAIN PRECISION AND OPTICAL EQUIPMENT PRECISION SCALES 8225 TRAUNREUT/OBERBAYERN GERMANY TELEPHONE 08669-8301

Computer Maker Occupies New Plant

SCIENTIFIC DATA SYSTEMS, Inc., has moved its engineering and administrative staffs into a new 19,000-square-foot, two-story building in Santa Monica, Calif.

Max Palevsky, SDS president, said that there are now 85 people in the new facility and it could comfortably house 150. Plans are to construct a modular addition of approximately the same size next summer.


A glassed-in computer display room off the lobby contains an operating SDS 920 system. On the second floor there is a program preparation room and two classrooms for programming and maintenance classes. Classes in both functions are conducted by SDS every six weeks.

SDS' original quarters in Santa



Monica, with 11,000 square feet, will house computer and component production units.

The company is shipping one omputer a week now and expects to ship two a week by next fall.



The present backlog is approximately \$2.5 million. SDS manufactures the 910 and 920 computers, digital components including analog-to-digital and digital-to-analog, converters and multiplexers, and digital systems. The company was formed in 1961.

Lear Siegler Forms Defense Systems Group

IN A MOVE to strengthen its position in the military systems contract field, Lear Siegler, Inc., Santa Monica, Calif., has formed a new group called Defense Systems Operations, according to an announcement by John G. Brooks, chairman of the board.

Named to head the new organization is Dan W. Burns, a corporate vice president.

Brooks said Defense Systems Operations is designed to make the most effective use of the capabilities of Lear Siegler's six divisions and one subsidiary engaged in military contract work. These are Astronics, Astro Structures and Electronic Instrumentation—all in California; Data and Controls, Long Island City, N. Y.; Instrument, Grand Rapids, Mich.; Power Equipment, Cleveland, O.; and Lear Siegler Service, Inc., based in Grand Rapids, Mich.

Defense Systems will be responsible for multi-division efforts in systems relating primarily to tracking and control; communication and data; range instrumentation and support; instrumented satellite and space probes and tactical weapons.

General Instrument Names Meinken

THE AUTOMATIC MFG. DIVISION of General Instrument Corp., with plants at Newark, N. J., and Beckley, W. Va., has announced appointment of Kenneth C. Meinken, Jr. as vice president. He will share operating responsibilities with Patrick J. Brady, vice president of the division since 1957. Meinken left the division in 1956. Prior to rejoining General Instrument, he was vice president of General Atronics' Electronic Tube and Instrument division, in Philadelphia, Pa.



DeForest Pioneers Elect President

AT THE ANNUAL MEETING of the De-Forest Pioneers, Inc., recently held in New York City, Sidney A. Wood (picture) was elected president of the organization. He succeeds Allen


PROJECT IN POINT: This P3V crew <u>thinks</u> it is closing on an enemy sub!

Simulation reflects the ultimate in the application of science and technology. It is the electronic bridge from research to reality. At Curtiss-Wright, electronics simulation systems orient men and machines to missions for many military and industrial programs.

Project in Point: At the Patuxent River Naval Air Station, P3V crews will receive both flight and tactics training on the most complete antisubmarine warfare trainer ever developed. Designed and manufactured by Curtiss-Wright in conjunction with the U.S. Naval Training Device Center, the simulator permits *entire* missions to be "flown"—search, classification, localization, attack, and destruction of enemy submarines.

Advanced activities like this have created immediate opportunities at Curtiss-Wright Electronics Division for solid state circuit designers, digital computer programmers and others experienced in the application of real-time digital computation to the most challenging problems in simulation. For complete information, please write Mr. Gene Y. Kelly, Manager of Professional Placement, Electronics Division. An equal opportunity employer.

ELECTRONICS DIVISION CURTISS-WRIGHT CORPORATION 35 MARKET STREET, EAST PATERSON, N. J.



Why S-A Tracking Antenna Pedestal Systems Offer the BEST PRICE/PERFORMANCE RATIO

Versatility, MIL SPEC compatibility, reliability, state of the art manufacturing techniques, quick delivery, and full system capability, you get them all from Scientific-Atlanta.

VERSATILITY. For antennas up to 30 feet diameter, Scientific-Atlanta offers three basic pedestals with output torques from 500 to 10,000 ft.-lbs., velocities to 30° /sec, accelerations to 30° /sec², and accuracies to 0.08° static and $\pm 0.05^{\circ}$ / rpm. Multiple mode operation; automatic, slave, manual or pre-programmed tracking. A full range of optional extras and accessory equipment is available to meet virtually any operational requirement.

MIL SPEC COMPATIBILITY. Scientific-Atlanta pedestals are designed to operate under MIL SPEC environmental and RFI conditions.

RELIABILITY. Scientific-Atlanta pedestal systems use solid state servos, printed circuit dc motors for long life and quick response, large parallel mounting surfaces for adaptability plus rigidity of antenna mounting, fail-safe brakes, electrical and mechanical limit stops.

MANUFACTURING. Assembly of tracking pedestals from standardized modules allows Scientific-Atlanta to meet a wide variety of customer requirements and pass along the cost benefits of mass production.

QUICK DELIVERY. Most TPS units are available 6 to 8 weeks ARO.

SYSTEM CAPABILITY. Scientific-Atlanta offers its customers a unique and proven capability to provide complete telemetry tracking systems, special antenna systems, and servo-control systems.



72

FOR MORE INFORMATION, please address Scientific-Atlanta, Inc., P.O. Box 13654, Atlanta 24, Georgia, phone: (404) 938-2930.

SCIENTIFIC-ATLANTA, INC.

B. DuMont, New Jersey industrialist and electronic scientist.

Wood is chairman of the board of Wilbur B. Driver Co., Newark manufacturer of electrical and electronic alloys.

DeForest, inventor of the threeelement vacuum tube and often referred to as the Father of Radio and Electronics, died in June, 1961, at the age of 86.

The DeForest Pioneers, Inc. was organized in 1952, and according to their by-laws "for the express purpose of bringing together the men who worked and associated with Dr. DeForest, to perpetuate the memories of those days and to pay tribute to his transcendent genius."



National Company Names Sproul

ROBERT SPROUL has been appointed director of engineering of National Co., Inc., Malden, Mass.

Starting with the company as a section head in 1957, Sproul advanced to the post of chief engineer of the Communications Systems department. In this capacity he coordinated several of the company's major military communications systems developments.

Ling Electronics Advances Klein

LING ELECTRONICS division of Ling-Temco-Vought, Inc., Dallas, Texas, has announced the promotion of E. P. Klein to executive manager of engineering, a new position created with the reorganization of the division's engineering department.


Serving on Klein's staff are

Emory Johnson, chief engineer, high-power electronics; Ken Metzgar, chief engineer, environmental products; Al Carr, chief manufacturing engineer; Scott Cooper, manager of engineering test; and Al Landsman, manager of engineering services.

Klein was formerly Ling's chief systems engineer.

PEOPLE IN BRIEF

F. Robert Naka moves up to technical director for control and sensor systems development at The Mitre Corp. Robert H. Damghajian, formerly with Bendix Corp., joins the Industrial Electronics div. of Aero Service Corp. Theodore H. Crane promoted to director of research and product development at High Vacuum Equipment Corp. R. L. Halpern, previously with Lockheed Aircraft Corp., appointed director of electronic systems at Northrop Ventura, Edward E. Bauman, ex-North Electric Co., named v-p and elected to board of directors of Signalite Inc. H. D. Sprinkle leaves Litton Systems Inc. to become mgr. of Sylvania's Systems Technology Laboratory. Herbert C. Cress, consultant to Huyck Systems Co., is appointed works mgr. Chicago Aerial Industries advances John H. Wolvin to director of research, and Jerome S. Goldhammer to staff assistant for planning. Herbert C. Jenkins, from Sonotone Corp. to Burroughs Corp. as quality assurance and reliability mgr. for the Electronic Components div. John D. Stimson promoted to mgr. of the United AeroSpace div. of United Electro-Dynamics, Inc. Operations Evaluation Group ups George A. Westlund to chief of the computer section. David F. Sanders, former president of Lockheed Electronics Co., announces formation of Squires-Sanders, Inc., of which he will be president. Vice president of the new firm will be W. K. Squires, former chief scientist for Lockheed Electronics. Alexander Kreithen elevated to v-p of Documentation Inc.



The high standards of MITSUMI electronic components are insured by a fully-automated assembly system, and double-checked by rigid quality controls. Mitsumi Electric Compony is Japan's largest manufacturer of components for radio, television and communications equipment.

MITSUMI PARTS

Tokyo, Osaka, New York

MITSUMI ELECTRIC CO.,

Good parts work best!

Intermediate Frequency Transformer IFT




POLYVARICON Variable Capacitor





CIRCLE 73 ON READER SERVICE CARD



LTD.

42 WHITE ST., N.Y.13, N.Y. . WAlker 5-6900 CIRCLE 952 ON READER SERVICE CARD

73

INDEX TO **ADVERTISERS**

Arnold Engineering Co., The Bausch & Lomb. Inc54,	25 55
 C S F. Clairex Corp. Clifton Precision Products Co., Inc Comineo Products, Inc Consolidated Avionics Corp	$67 \\ 58 \\ 53 \\ 47 \\ 71 \\ 71$
Delco Radio Douglas Aircraft Co. Dr. Johannes Heidenhain. du Pont de Nemours & Co., Inc. E. I.	43 19 69 57
Eitel-McCullough, Inc.	6
• Federation Nationale des Industries Electroniques	27
General Electrodynamics Corp General Radio Co2nd co Green Instrument Co., Inc	16 Ver 26
• Hewlett-Packard Company10,	11
International Rectifier Corp	9
 Kepco. Inc. Kuhnke Elektrotechnisce, H. 	4 9 50
Microswitch Div. of Honeywell	18 73
Nichicon Capacitor Ltd	50
• Potter Instrument Co., Inc	15
• Radio Corp. of America4th cover. Raychem Corp	45 23
• Sanborn Company Saratoga Industries Scientific Atlanta, Inc. Sperry Electronic Tube Div. Sperry Rand Corp	5 51 72 21
Thermal American Fused Quartz Co., Inc.	68
• Western Electric Laureldale Plant	28
CLASSIFIED ADVERTISING F. J. Eberle, Business Mgr.	
EQUIPMENT (Uscd or Surplus New) For Sale	73
INDEX TO CLASSIFIED ADVERTISE	
Communications Equipment Co Radio Research Instrument Co Universal Relay Corp	73 73 73
 See advertisement in the July 25, 1962 i of Electronics Buyers' Guide for complete lin products or services. 	

This Index and our Reader Service Numbers are published as a service. Every precaution is taken to make them accurate, but electronics assumes no responsibilities for errors or omissions.

electronics





Audit Bureau of Circulations

Associated Business Publications

Audited Paid Circulation

JAMES T. HAUPTLI

Advertising Sales Manager

R. S. QUINT: Assistant Publisher Buyers' Guide and Business Manager FRED STEWART:

Promotion Manager B. ANELLO: Market Services Manager

RICHARD J. TOMLINSON: Production Manager GEORGE E. POMEROY: Classified Manager HUGH J. QUINN: **Circulation Manager**

ADVERTISING REPRESENTATIVES

ATLANTA (9): Michael H. Miller, Robert C. Johnson 1375 Peachtree St. N.E., Trinity 5-0523 (area code 404)

- BOSTON (16): William S. Hodgkinson, Donald R. Furth McGraw-Hill Building, Copley Square, Congress 2-1160 (area code 617)
- Congress 2000 (11): CHICAGO (11): Harvey W. Wernecke, Robert M. Denmead 645 North Michigan Avenue, Mohawk 4-5800 (area code 312)

CLEVELAND (13): Paul T. Fegley 55 Public Square, Superior 1-7000 (area code 216) DALLAS (1):

Frank Le Beau The Vaughn Bidg., 1712 Commerce St. Riverside 7-9721 (area code 214)

Riverside 7-9721 (area code 214) DENVER (2); J. W. Patten Tower Bldg., 1700 Broadway, Alpine 5-2981 (area code 303) HOUSTON (25): Joseph C. Page, Jr. Prudential Bldg., Halcombe Blvd., Riverside B-1280 (area code 713)

LOS ANGELES (17): Peter S. Carberry, Ashley P. Hartman, W. C. Gries 1125 W. 6th St., Huntley 2-5450 Huntley 2-5450 (area code 213)

(area code 21) NEW YORK (36): Donald H. Miller, Henry M. Shaw, George F. Werner 500 Fifth Avenue, LO-4-3000 (area code 212)

PHILADELPHIA (3): Warren H. Gardner, William J. Boyle 6 Penn Center Plaza, LOcust 8-4330 (area code 215)

SAN FRANCISCO (11):

IN FRANCISCO (1997) R. C. Alcorn 255 California Street, Douglas 2-4600 (area code 415)

LONDON W1 Edwin S. Murphy Jr. 34 Dover St.

FRANKFURT/Main: Matthée Herfurth B5 Westendstrasse

GENEVA Michael R. Zeynel 2 Place du Port

"Headquarters for Business Information"

McGraw-Hill Technical and Business Publications

American Machinist/Metal- working Manufacturing Aviation Week and Space Technology	Electrical Wholesaling Electrical World Electronics Engineering Digest	Product Engineering Purchasing Week Science Week Textile World
Business Week	Engineering and Mining Journal	
Chemical Engineering	E & MJ Metal and Mineral	
Chemical Week	Markets	
Coal Age	Engineering News-Record	Overseas only:
Construction Methods and	Factory	Automobile Internation
Equipment	Fleet Owner	(English, Spanish)
Construction Daily	Industrial Distribution	Ingenieria Internacio
Control Engineering	National Petroleum News	Construccion (Span
Electrical Construction	Nucleonics	International Manage
and Maintenance	Nucleonics Week	(English, Spanish
Electrical Merchandising Week	Platt's Oilgram News	Portuguese edition
Electrical Newsletter	Platt's Oilgram Price Service	Metalworking Produc
Electrical West	Power	(Great Britain)

verseas only: mobile International nglish, Spanish) nieria Internacional genieria Internacional Construccion (Spanish) Iternational Management (English, Spanish Portuguese editions) etalworking Production (Great Britain)

Available by subscription only — to qualified persons actively engaged in the field of the publication. For subscription rates and information describing the editorial coverage of any of the above publications, write to: Subscription Manager, Circulation Department, McGraw-Hill Publishing Company, 330 West 42nd Street, New York 36, N.Y.

NOW FROM SPERRY

Megawatts at L band . . .

A megawatt or more at X band .

or in between

TYPICAL TUBES FROM SPERRY'S MEGAWATT LINE						
Туре	Frequency Mc	Bandwidth Mc (1 db)	Peak Po MW	Avg Po kW	Gain db	Joules/ Pulse
SAL-305	1215-1365	1 50	12.5	60	36	375
SAL-320	1300	*	20	60	50	600
SAS-159	2856	*	25	24	50	62.5
SAC-167	5400-5800	100	1.25	8	47	37.5
SAX-151	9000-9500	500	1.0	10	40	30
SAX-191	8830-9200	370	1.25	6	50	37.5


*Fixed-tuned-optimized for linear accelerator service.

For details on Sperry's broadband, high average power, phase linear, high pulse energy megawatt klystrons, write Section 169. Information about a wide selection of classified Sperry microwave tubes is available with proper security clearance and "need to know." Sperry is represented nationally by Cain & Co.



GAINESVILLE, FLA. /

GREAT NECK, N. Y.



reduction in tube failure due to heater-associated defects with revolutionary new RCA "Dark Heater"



Reduction of tube failures due to heater-associated defects by the amazing factor of 20 to 1 after a 500-hour accelerated heater life cycling test—that's the latest performance triumph chalked up by the revolutionary RCA "Dark Heater". While

tubes with conventional heaters experienced 20 heater-associated defects per 100 tubes, tubes with the "Dark Heater" experienced only one!

Tests were conducted at 143% of rated heater voltage (9 volts for a 6.3-volt type) and at a heater-cathode voltage of 180 volts. Operating cycle was one minute on two minutes off. These 500-hour life tests are the equivalent of operation of a heater for 14,500 hours at normal heater voltage. These tests represented more than a quarter of a million tube hours.

The principle of this remarkable electron tube innovation is quite simple. Since a dark



body emits heat more efficiently than a white body, the "Dark Heater" can operate at about 350° K below the temperature of a conventional heater-yet still produce the required cathode temperature. This means:

• Longer Heater Life—as the tests prove, these lower temperatures result in a 50% increase in the ultimate tensile strength of the operating heater wire, and reduce internal stress by 25% during heater "on-off" cycling.

• Less Chance of Heater Failure. Reduced operating temperatures and smaller thermal change in cycling minimize tendency toward recrystallization and burnout.

• Heater-Current Stability on Life. Conventional heaters often show rising heater current characteristic on life. The "Dark Heater", however, maintains a remarkably stable current characteristic throughout its life.

The Most Trusted Name in Electronics

• Reduced AC Heater-Cathode Leakage and Hum. Use of the "Dark Heater" reduces AC leakage and hum particularly "spike" or pulse leakage currents. In addition, lower heater temperature reduces both AC and DC leakage from heater to cathode and heater emission to other tube electrodes.

• Improved Mechanical Stability. Cooler operation minimizes changes in heater shape during life, reducing the chance of heater damage or shorts.

• Greater Safety Margin in H-K Voltage Ratings. Cooler operation means greater safety margin in present H-K voltage ratings. Engineering is complete on the inclusion of the Dark Heater in some 200 of the most popular, high-volume OEM RCA receiving tubes—and most are already being delivered. For full information on "Dark Heater" tube types now (or soon to be) available, consult your RCA Field Office.

RCA ELECTRON TUBE DIVISION—FIELD OFFICES... EAST: 744 Broad Street, Newark 2, N. J., HUmboldt 5-3900 • MIDWEST: Suite 1154, Merchandise Mart Plaza, Chicago 54, III., Whitehall 4-2900 • WEST: 6801 E. Washington Blvd., Los Angeles 22, Calif., RAymond 3-8361