
# TV INTERFERENCE: CAUSES AND CURES \$1.25 NOV. 1980 CAUSES AND CURES

Metal detectors—how they differ Control AC power with your computer Interfacing hi-fi components

How to build your own robot
Use a PIA for simpler \( \mu \) P circuits
Tips and tricks for TTL design



# We've got it all together.













## Boker Crescent Lufkin Nicholson Weller, Wiss Xcelite

When you think about tools for a customized tool kit remember these leading brand names from Cooper. They ensure uncompromising quality and years of dependable service.

They are designed to meet your unique service, repair and maintenance needs. So, be sure you specify Cooper Tools when ordering.

And don't forget, customized tool kits containing Cooper Tools are available from a selected group of Cooper distributors. Don't take chances on tools. Ask fcr Cooper tools or write for the name of the nearest custom kit supplier.







# from Cooper The Toolmaker.



The Cooper Group

BOKER\* CRESCENT' LUFININ\* NICHOLSON\* PLUMB\* WELLER\* WISS\* XCELITE\* P.O. Box 728. Apex, North Cardina 27502





# Miracle Fuzz

A new space-age invention and the same effect as lightning combine to create the world's first home oxygen regeneration system.

The new Energaire ionized oxygen generator will make a handsome addition to any desk.

You need oxygen to live. You can live without food for 60 days, without water for seven days, but without oxygen, you won't make it past two minutes.

That small piece of fuzz located on top of the cylinder shown above emits negatively-charged electrons which attach themselves to molecules of oxygen, thus creating ionized oxygen.

You are already familiar with ionized oxygen if you've smelled the air after a thunderstorm. You feel great, revitalized, and alert. The lightning from the storm adds a small negatively-charged electron to each oxygen molecule in a process called ionization.

#### SCIENTISTS DISCOVER

Scientists discovered that air quality can actually affect your moods, your feelings and your sense of well being. Air that is positively charged caused people to be depressed, moody and tired. Negatively-charged air made people feel good. We have all experienced air that is positively charged in air-conditioned buildings or in a polluted environment.

Scientists looking for a way to turn positively charged air into negatively charged air developed the negative ion generator—a product that produces negatively charged particles that attach themselves to air molecules and thus create the same fresh feeling you get after a thunderstorm.

The new space-age product shown above is an ionized oxygen generator called the Energaire air purifier. The copper mesh fuzz on top of the unit is one of the secrets of the system.

Although it has no moving parts, you can actually feel a wind of ionized oxygen produced from the fuzz which spreads to fill an average-sized room in one minute.

#### CIGARETTE SMOKE TEST

To show the dramatic effect of ionized oxygen, you can take the Energaire, blow cigarette smoke into a clear bowl, and hold the bowl inverted over the system. The smoke will vanish. The charged oxygen particles appear to dissolve the smoke particles, precipitating them from the air.

In a room, the Energaire air purifier surrounds you with these oxygen ions and cleans and purifies the air so that even in a smokefilled room, you will be breathing cleaner, country-fresh air all day long.

#### **WALL TEST**

Take our unit and place it next to a wall. Also

put a large piece of paper on the wall. Within a few days notice how black the paper gets. That black film is finite carbon particulate matter—the same pollutants you would normally breathe and that would pass through most air filters. By placing the unit in the center of a room or away from a wall, that same matter falls to the ground as dust.

A trip into the mountains exposes you to nature's freshly ionized oxygen. The Energaire produces this same effect. It will clean your room of odor-causing bacteria and stale, musty, or smoky air.

lonized oxygen should not be confused with ozone. Ozone has a molecular formula of O<sub>3</sub>, whereas the molecular formula for ionized oxygen is O<sub>2</sub> with a negatively-charged ion.

#### DON'T BE CONFUSED

After we announced the Energaire last year, many companies came out with their own ion generators. We purchased a unit from each company and tested them at an independent laboratory. The results are shown below:

Name	*lons	Price
Energaire	438,000	49.95
Omega 700	63,000	245.00
AirCare	72,000	149.95
Modulion	75,000	79.95

\*Measurements indicate total number of ions per cubic centimeter per second at one meter. These figures may vary by plus or minus 10%.

Note: One unit not mentioned above produced no ions and actually produced ozone or several times the maximum ozone concentration allowed by federal government standards.

#### **USED IN HOSPITALS**

Many hospitals are now using ionized oxygen systems in their operating rooms and burn centers. Their units not only purify the air, but they also eliminate pollen and other irritants.

Working in a clean air environment, you think clearer, are more alert, and you function better. The Energaire is actually a miniature lightning machine. The minute you plug it in, energy is converted into ionized oxygen. This efficient system uses one watt of power or less than a penny per day to operate, so you leave it plugged in continuously.

We are so impressed with the pleasant effect of Energaire that we urge you to personally test it yourself in your home or office. Order one at no obligation. Put it by your desk, or in any room where you spend a great deal of time. See if it doesn't rid your room of odorcausing bacteria and stale, musty or smoky air. Try the smoke and paper tests mentioned in this advertisement.

#### SLEEP FASTER

At home, use the Energaire by your bed and see how country-fresh air allows you to sleep easier, deeper, and more relaxed.

You should notice the difference within one day—especially in a work environment. But use the Energaire for a full month. Then, if you do not feel totally convinced of the positive effects of ionized oxygen, return your unit for a prompt and courteous refund.

The Energaire is manufactured by the lon Foundation, a leading ion research and development company.

Service should never be required, but if it is, there's a prompt service-by-mail center as close as your mailbox. JS&A is America's largest single source of space-age products—further assurance that your modest investment is well protected. The Energaire measures 9" high by 3" in diameter and weighs 24 ounces.

To order your Energaire ionized oxygen generator, send \$49.95 plus \$3.00 for postage and handling (Illinois residents, please add 6% sales tax) to the address shown below or credit card buyers may call our toll-free number below. We will send your Energaire ion generator complete with 90-day limited warranty on the electronics, a five-year warranty on the fuzz, and complete instructions

Let space-age technology revitalize your life with the world's first home ionized oxygen generator. Order one at no obligation today.

#### **NEW LOW PRICE**



Communications Electronics." the world's largest distributor of radio scanners, celebrates Christmas early with big savings on Bearcat synthesized scanners. Electra Company, the manufacturers of Bearcat brand scanners is offering consumer rebates on their fantastic line of crystalless scanners purchased between September 15 and November 15, 1980.

We give you excellent service because CE distributes more scanners worldwide than anyone else. Our warehouse facilities are equipped to process thousands of scanner orders every week. We also export scanners to over 300 countries and military installations. Most items are in stock for quick shipment. Do your Christmas scanner shopping early and order today from CE!

Bearcat® 300
The Ultimate Synthesized Scanner!
List price \$519.95/CE price \$329.00/\$20.00 rebate Your final cost is a low \$309.00 4-Band, 50 Channel • Service Search • No-crystal scanner • AM Aircraft and Public Service bands. • Priority Channel • AC/DC Bands: 32-50. 118-136 AM. 144-174. 421-512 MHz. The new Bearcat 300 is the most advanced automatic scanning radio that has ever been offered to the public. The Bearcat 300 uses a bright green fluorescent digital display, so it's ideal for mobile applications. The *Bearcat* 300 now has these added features: Service Search, Display Intensity Control, Hold Search and Resume Search keys Separate Band keys to permit lock-in/lock-out of any band for more efficient service search.

Bearcat® 250 List price \$419.95/CE price \$259.00/\$20.00 rebate Your final cost is a low \$239.00

50 Channels • Crystalless • Searches Stores • Recalls • Digital clock • AC/DC Priority Channel • 3-Band • Count Feature. Frequency range 32-50, 146-174, 420-512 MHz. The Bearcat 250 performs any scanning function you could possibly want. With push button ease you can program up to 50 channels for automatic monitoring Overseas customers should order the Bearcal 250FB at \$349.00 each. This model is like a Bearcal 250, but designed for international operation with 220 V AC/12 V DC power supply and 66-88 MHz low band coverage instead of 32-50 MHz.

Bearcat® 220 List price \$419.95/CE price \$259.00/\$20.00 rebate Your final cost is a low \$239.00

Aircraft and public service monitor. Frequency range 32-50, 118-136 AM, 144-174, 420-512 MHz. The Bearcat 220 is one scanner which can monitor all public service bands plus the exciting AM aircraft band channels. Up to twenty frequencies may be scanned at the same time. Overseas customers should order the Bearcat 220FB at \$349.00 each. This model is like a Bearcat 220, but designed for international operation with 220 V AC/12 V DC power supply and 66-88 MHz low band coverage instead of 32-50 MHz.

NEW! Bearcat® 210XL
List price \$319.95/CE price \$209.00/\$20.00 rebate
Your final cost is a low \$189.00
18 Channels • 3 Bands • Crystalless • AC/DC
Frequency range: 32-50, 144-174, 421-512 MHz.
The Bearcat 210XL scanning radio is the second generation scanner that replaces the popular Bearcat 210 ation scanner that replaces the popular Bearcat 210 and 211. It has almost twice the scanning capacity of the Bearcat 210 with 18 channels plus dual scanning speeds and a bright green fluorescent display.



NEW! 50-Channel Bearcat 300

FREE Bearcat® Rebate Offer

Get a coupon good for a \$20 rebate when you purchase a Bearcat 300, 250, 220 or 210XL. \$10 rebate on models 211, 210 and 160. To get your rebate, mail this coupon with your original dated sales receipt and the Bearcar model number from the carton to Electra. You'll receive your rebate in four from the carton to Electra. You'll receive your rebate in four to six weeks. Offer valid only on purchases made betwen September 15, 1980 and November 15, 1980. All requests must be postmarked by November 29, 1980. Limit of one rebate per household. Coupon must accompany all rebate requests and may not be reproduced. Offer good only in the U.S.A. Void where taxed or prohibited by law. Resellers, companies, clubs and organizations-both profit and non-profil-rare not eligible for rebates. Employees of Electra Company, their advertising agencies, distributors and retailers of Bearcat Scanners are also not eligible for rebates. Please be sure to send in the correct amount for your Please be sure to send in the correct amount for your scanner. Pay the listed CE price in this ad. Do not deduct the rebate amount since your rebate will be sent directly to you from Electra. Orders received with insufficient payments will not be processed and will be returned.

NEW! Bearcat® 160

Vistorice \$279.95/CE price \$189.00/\$10.00 rebate Your final cost is a low \$179.00

16 Channels • 3 Bands • AC only • Priority Dual Scan Speeds • Direct Channel Access Frequency range: 32-40, 144-174, 440-512 MHz.

The Bearcat 160 presents a new dimension in scanning form and function. form and function. The keyboard is smooth. No buttons to punch. No knobs to turn. Instead, finger-tip pads provide control of all scanning operations, including On/Off, Volume and Squelch. Green easy to read fluorescent display.

NEW! Bearcat® 5/800 MHz The world's first 800 MHz. scanner!
This is a new model. Shipments will begin in November, 1980
List price \$179.95/CE price \$129.00

8 Crystal Channels • 4 Bands • AC only Frequency range: 33-50, 144-174, 440-512, 806-870 MHz The Bearcat 5/800 MHz is the only scanner on the market today that offers coverage of the 800 MHz. public service band and the other public service bands Individual channel lockout, Scan Delay, Manual Scan.

Bearcat® 5 List price \$129.95/CE price \$94.00

8 Crystal Channels • 3 Bands • AC only
Frequency range: 33-50, 146-174, 450-508 MHz.
The Bearcal 5 is a value-packed crystal scanner built for the scanning professional — at a price the first-time buyer can afford. Individual lockout switches.

Bearcat® Four-Six ThinScan

List price \$179.95/CE price \$114.00
Frequency range: 33-47, 152-164, 450-508 MHz.
The incredible, new Bearcat Four-Six Thin Scan" is like having an information center in your pocket. This three band, 6 channel crystal controlled scanner has patented Track Tuning on UHF. Scan Delay and Channel Lockout. Measures 24 x 64 x 1" Includes rubber ducky antenna. Order crystals for each channel. Made in Japan

**NEW!** Fanon Slimline 6-HLU

List price \$169.95/CE price \$109.00

Low cost 6-channel, 3-band scanner!
The new Fanon Slimline 6-HLU gives you six channels of crystal controlled excitement. Unique Automatic. Peak Tuning Circuit adjusts the receiver front end for maximum sensitivity across the entire UHF band. Individual channel lockout switches. Frequency range 30-50, 146-175 and 450-512 MHz. Size 2¾ x6¼ x 1." Includes rubber ducky antenna. Order crystal certificates for each channel. Made in Japan.

**NEW!** Fanon Slimline 6-HL

List price \$149.95/CE price \$99.00
6-Channel performance at 4-channel cost!
Frequency range: 30-50, 146-175 MHz.
If you don't need the UHF band, get this model and save money. Same high performance and features as the model HLU without the UHF band. Order crystal certificates for each channel. Made in Japan.

**FANON SCANNER ACCESSORIES** CHB-6 AC Adapter/Battery Charger ...... CAT-6 Carrying case for Fanon w/Belt Clip . AUC-3 Auto lighter adaptor/Battery Charger \$15.00 \$15.00 \$15.00

OTHER SCANNER ACCESSORIES SP50 AC Adapter \$12.00 SP50 AC Adapter
SP51 Battery Charger
SP58 Carrying Case for Bearcat 4-6 ThinScan
FB-E Frequency Directory for Eastern U.S.A.
FB-W Frequency Directory for Western U.S.A.
FFD Federal Frequency Directory for U.S.A.
FB-4.1.2V AAA Ni-Cad's for ThinScan\* and Fanon
A-135cc Crystal certificate. \$12.00 \$15.00 \$15.00 \$18.00 \$15.00 \$4.00 Add \$3.00 shipping for all accessories ordered at the same time

INCREASED PERFORMANCE ANTENNAS If you want the utmost in performance from your scanner, it is essential that you use an external antenna. We have six base and mobile antennas specifically designed for receiving all bands. Order #A60 is a magnet mount mobile antenna. Order #A61 is a gutter clip mobile antenna. Order #A62 is a trunk-lip mobile antenna. Order #A63 is a % inch hole mount. Order #A64 is a % inch snap-in mount, and #A70 is an all band base station antenna. All antennas are \$30.00 and \$3.00 for UPS shipping in the continental United States.

**TEST ANY SCANNER** 

Test any scanner purchased from Communications Electronics for 31 days before you decide to keep it. If for any reason you are not completely satisfied, return it in original condition with all parts in 31 days, for a prompt refund (less shipping/handling charges and rebate credits)

#### NEW!Regency®: M400

List price \$379.95/CE price \$259.00 30 Channel • Synthesized • Service Search Digital clock • Digital timer • M100 styling Search/Store • Priority Channel • AC/DC Frequency range: 30-50, 144-174, 440-512 MHz The new Regency M400 is a compact programmable FM monitor receiver for use at home or on the road.

OTHER REGENCY' SCANNERS ..\$199.00 Touch M100 \$199.00

**NEW! Telephone Products**Electra's cordless *Freedom Phone* does everything an ordinary phone does and more. Because it is cordless. you can take it anywhere, inside or outside—on the patio, by the pool, in the garage, in the workshop...even next door at the neighbor's.

Model FF-500 has pushbutton dialing. Rechargeable ni-cad batteries included. Battery low light. Secure feature. Telescopic antenna. Your cost is \$179.00. Model FF-1500 has the same features as the FF-500 Model FF-1500 has the same reatures as the FF-500 but also includes a charger/cradle that allows the phone's handset to be recharged away from the base station. Your cost for this cordless phone is \$199.00. The model FF-3000 has all the standard features (except charger/cradle) plus interchangeable telescopc and rubber ducky antenna. Redial feature. Belt clip. Carrying case. Greater range. Your cost is \$229.00.

World Scanner Association™
The WORLD SCANNER ASSOCIATION is sponsored

as a public service by Communications Electronics. When you join, you'll receive a one-year membership and our quarterly newsletter with scanner news and features. You'll also get a wallet I.D. card, an Official WSA Membership Certificate, and more. FREE classified ads for members so you can contact other scanner owners when you want to sell or buy a scanner. FREE membership in the WSA Buyer's Co-op. Your Co-op membership will allow you to get special discounts on scanners and scanner related products. Since the WSA Buyer's Co-op gives you group purchasing power, you can easily pay for your membership dues the first time you make a Co-op purchase. To join, send \$12.00 (\$20.00 outside U.S.A.) for your membership materials.

#### **BUY WITH CONFIDENCE**

To get the fastest delivery from CE of any scanner, send or phone your order directly to our Scanner Distribution Center." Be sure to calculate your price using the CE prices in this ad. Michigan residents please add 4% sales tax. Written purchase orders are accepted from approved government agencies and most well rated firms at a 10% surcharge for net 30 billing. All sales are subject to availability. All sales on accessories are final. Prices, terms and specifications are subject to change without notice. Out of stock items will be placed on backorder automatically unless CE is instructed differently. Most products that we sell have a manufacturer's warranty. Free copies of warranties on these products are available prior to purchase by writing to CE. International orders are invited with a \$20.00 surcharge for special handling in addition to shipping charges. All shipments are F.O.B. Ann Arbor, Michigan. No COD's please. Non-certified and foreign checks require five weeks bank clearance.

Mail orders to: Communications Electronics: Box 1002, Ann Arbor, Michigan 48106 U.S.A. Add \$6.00 per scanner or phone product for U.P.S. ground shipping, or \$12.00 for faster U.P.S. are shipping to some locations. If you have a Master Charge or Visa card, you may call anytime and place accredit cardorder. Order toll free in the U.S.A. 800-521-4414. If you are outside the U.S. or in Michigan, dial 313-994-4444. Dealer inquiries invited. All order lines at Communications Electronics are staffed 24 hours.

WSA," Scanner Distribution Center" and CE logos are trademarks of Communications Electronics

† Bearcat and Freedom Phone are federally registered

trademarks of Electra Company, a Division of Masco Corporation of Indiana.

‡ Regency is a federally registered trademark of Regency Electronics Inc

Copyright °1980 Communications Electronics









854 Phoenix 
Box 1002 Ann Arbor, Michigan 48106 U S.A Call TOLL-FREE (800) 521-4414 or outside U.S.A. (313) 994-4444

We're first with the best.

# PETPONICS THE MAGAZINE FOR NEW IDEAS IN ELECTRONICS

#### **IDEAS IN ELECTRONICS**

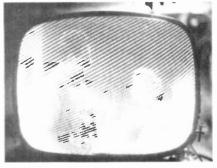
Electronics publishers since 1908

NOVEMBER 1980 Vol. 51 No. 11

#### 47 CIRCUIT DESIGN STATION **BUILD THIS** Prototype and debug your circuits using this batterypowered design station. James Barbarello 61 BUILD YOUR OWN ROBOT Part 4. Construction details for the body frame and body rotation mechanism. James A. Gupton, Jr. A BYTE OF POWER AC CONTROLLER Interface card for your computer lets you independently switch on or off 8 AC power circuits. L. Steven Cheeirs **TECHNOLOGY** 4 LOOKING AHEAD Tomorrow's news today. David Lachenbruch SATELLITE TV NEWS The latest happenings in an exciting new industry. Gary H. Arlen 52 METAL DETECTORS A look at the different types, the circuitry, and how they differ. Robert F. Gallagher STATE OF SOLID STATE High-efficiency photovoltaic solar panels. Karl Savon CIRCUIT TTL DESIGN: TIPS AND TRICKS Tips and tricks you should know the next time you **APPLICATIONS** design a circuit using TTL IC's. μΑ783 IC AUDIO AMPLIFIER Circuit applications for this nifty IC. Jim Essex **NEW IDEAS** 80 A winning circuit application from our readers. **VIDEO** TV INTERFERENCE A look at the various types of TV interference and how to eliminate them. Jack Darr SERVICE CLINIC A look at several useful hints from our mailbag. **Jack Darr SERVICE QUESTIONS** R-E's Service Editor solves technicians' problems.

#### ON THE COVER

The experimenter's circuit design station will make a great addition to your workbench. Use it to prototype and debug your circuits before hardwiring them. The station is battery powered and includes a two-phase clock oscillator, LED status indicators, debounced switches, and a solderless breadboard. Get started building yours today. Construction details start on page 47.



TV INTERFERENCE can be more than just annoying. For a look at the different types and what you can do to eliminate them, turn to page 70.



BUILD YOUR VERY OWN ROBOT with manipulator arms and mobile base. Multi-part construction series continues on page 61.

Radio-Electronics, (ISSN 0033-7862) Published monthly by Gernsback Publications, Inc. 200 Park Avenue South New York. NY 10003 Phone 212-77-6400 Controlled Circulation Postage Paid at Concord. NH One-year subscription rate. U.S.A. and U.S. possessions. \$13.00 Canada. \$16.00 Other countries. \$18.00 Single copies. \$125 c. 1980 by Gernsback Publications. Inc. All rights reserved. Printed in U.S.A.

Subscription Service: Mail all subscription orders changes correspondence and Postimaster Notices of undelivered copies (Form 3579) to Radio-Electronics Subscription Service Box 2520 Boulder CO 80322

A stamped self-addressed envelope must accompany A startped self-addressed envelope must accompany all submitted manuscripts and/or artwork or photographs if their return is desired should they be rejected. We disclaim any responsibility for the loss or damage of manuscripts and/or artwork or photographs while in our possession or otherwise.

Len Feldman

58 USE A PIA FOR SIMPLER PP-BASED CIRCUITS Your next microprocessor-based project should include a PIA for simpler circuitry. David R. Anderson

**HOW TO INTERFACE SYSTEM COMPONENTS** If you're the owner of a stereo system using separate components, here's how to put them all together.

R.E.A.L. SOUND LAB TESTS SHURE M97HE PHONO This medium/high priced cartridge rates superb.

Why pay extra for features and performance we may

**EQUIPMENT** REPORTS

**COMPUTERS** 

**AUDIO** 

**RADIO** 

Heath IM-2215 Portable DMM

**B&K-Precision 820 Digital Capacitance Meter** 36

Bearcat BC-211 Programmable Scanner

Realistic TRC-209 Walkie-Talkie

**COMMUNICATIONS CORNER** 

never use? Herb Friedman

40 Daiwa CS-201/CS-401 Coaxial Antenna Switches

**Netronics Elf II Microcomputer** 

**DEPARTMENTS** 

What's News 6

Editorial

22 Letters

**New Products** 86

14

94 **Books** 106 Stereo Products 107 **Computer Products** 

New Lit 108

109 **Radio Products** 

**Market Center** 112

134 **Advertising Index** 

135 Free Information Card

As a service to readers, Radio-Electronics publishes available plans or information relating to newsworthy products, techniques and scientific and technological developments. Because of possible variances in the quality and condition of materials and workmanship used by readers, Radio-Electronics disclaims any responsibility for the safe and proper functioning of reader-built projects based upon or from plans or information published in this magazine.

NOVEMBER

## looking ahead

### VIDEODISC WINNER?



By at least one way of measuring, the battle for the mass-market videodisc system may be over. In terms of adoption by color-TV brand names, RCA has won hands down, without having sold a single player or disc. At press time, color-TV brands representing 52.5% of color-TV set sales had announced they're adopting RCA's CED (Capacitance Electronic Disc) system, which RCA will sell under the Selecta Vision name.

Based on market shares for the 1980 model year as published by the newsletter *Television Digest*, here's how videodisc-system adherents stack up: The RCA CED system has 52.5%—composed of RCA (21% of the color market), Zenith (20.5%), Sears Roebuck (7.5%), Sanyo (2%), J.C. Penney (1.5%). The VHD (Video High Density) system developed by JVC and Matsushita has 14.5%—composed of General Electric (7.5%), the choice is still subject to approval by GE's board of directors at press time, Quasar (5%), Panasonic (2%), JVC (less than 1%). The VLP (Video Long Play) developed by Philips and MCA has 8.6%—composed of Magnavox (7%), Pioneer (not in TV market), Gold Star (less than 1%). Of those color-TV brands still uncommitted at press time, largest were Sony (6.5% of color market), Sylvania (4%), Montgomery Ward (2.25%) and Hitachi (1.7%).

The VLP optical system is already on the market in many areas of the United States, with players by Magnavox and Pioneer. The VHD grooveless capacitance system is scheduled for marketing late in 1981. RCA plans to introduce its system to distributors next month (December 1980), to dealers in February 1981, and to start retail marketing with a nationwide ad campaign in March. The player is scheduled to cost "under \$500;" movie-length discs will cost \$20 to \$25.

Although the RCA system frequently has been unfavorably compared with the other two because its lack of special effects—such as freeze-frame, fast and slow motion, and random access—the production-model player does have a visual search feature that permits rapid scanning of the disc in either direction with a fully synchronized picture on the screen. If both the forward and reverse visual-search push-buttons are depressed simultaneously, a single revolution of the disc is repeated until the buttons are released. In cases of titles and other scenes lacking motion, that gives a stop-action effect, because each revolution consists of four TV frames. RCA says that future deluxe models may have the same special effects as the other systems.

RCA also revealed that its second model, at a "slight increase in cost," will have stereophonic sound capability, and will be introduced in 1982.

#### A MINI-CASSETTE VCR



On the heels of Sony's demonstration of a single-piece developmental combination camera-VCR using a micro-cassette (R-E, October 1980), Technicolor Audio-Visual has started marketing a compact, seven-pound, portable VCR that uses a cassette only slightly larger than a standard audio cassette. The cassette currently can hold 30 minutes of helically scanned color picture and sound, but Technicolor says it will have a compatible one-hour cassette early next year.

The VCR carries a suggested list price of \$995, the 30-minute cassette \$8.95, about the same as the 3-minute cartridge of super-8 film it is designed to replace. The unit is designed for both the amateur home movie market and the industrial-educational audio-visual field. It can be used with any consumer color or black-and-white video camera. Technicolor is selling a Hitachi-made color camera as a companion to the VCR, but says it plans to introduce a more miniaturized camera in 1981 using a standard pickup tube (not a CCD or other solid-state pickup). Also in the works is a single-piece camera-VCR.

Technicolor says the new VCR isn't intended to compete with the Beta and VHS formats, but with film cameras and projectors. The VCR is made in Japan by Funai Electric, the tape and cassette by Fuji. Although Technicolor hopes to have an exclusive on the VCR for some time, it invited other manufacturers to develop recorders that can use the same cassette. Inside, the VCR looks like a miniaturized VHS recorder. A small rechargeable battery (included in the seven-pound weight) is capable of 40 minutes of recording or 80 minutes of playback; it can be recharged in one hour.

### AM STEREO DELAYED

Don't look for AM stereocasting to start any time soon. The best guess now is early 1982 at the soonest, as a result of the bitter controversy that erupted over the FCC's choice of the Magnavox system over four others. After the Commission chose Magnavox, critics were quick to point out that it generated "pops" at 95% negative modulation. Magnavox retorted that the pops are completely eliminated by special circuitry in the IC designed for the system.

Nevertheless, the Commission took note of the brouhaha over its choice by letting its engineering staff go back and refine and improve the decision-making that led to the choice of Magnavox. The decision will be released and the public will be given the opportunity to comment. That could result in the choice of another system, or in reaffirmation of the system originally chosen—but it means more delay. Although FCC staff sources say the delay could be as short as six months, past experience indicates it's more likely to be a year or more before there is AM stereocasting.

DAVID LACHENBRUCH CONTRIBUTING EDITOR





# Buzz Box

My wall timers were great for the first year. Then a strange thing happened.

By Joseph Sugarman, President JS&A Group, Inc.

This advertisement is about a few wall timers I installed in my home. I expected them to automatically turn my lights on and off and make my home appear lived-in, even when I wasn't at home.

But I was in for a surprise. The timers started to buzz. Not loudly, at first, but still very noticeably. Then, after a few months, they started buzzing more loudly. And finally a few of them pooped out completely.

#### **ABSOLUTELY SILENT**

No wonder. The timers I bought were mechanical devices with a motor and moving parts that switched on and off every 24 hours. In time, the parts aged and buzzed as they wore out. Eventually, they went out completely. I called my light timers, "Buzz Boxes" and knew the electronic revolution was not far behind with a silent and more dependable unit that would do a lot more.

Last month Dynascan Corporation contacted me with a new wall timer which they called the "Night Sentry." This one was totally solid state, no moving parts and above all, absolutely silent. But there were a few pleasant surprises.

#### **LIVING PATTERN PROGRAM**

The Night Sentry is very easy to program. Just turn a dial to the time (an AM or PM indicator appears) and press a button which turns on the light. Set the time you want the light to go off and press the same button to turn the light off. Keep repeating this process and the Night Sentry will remember the entire program and repeat it for you in silent accuracy year after year after year.

You can also program it in its 'living-pattern' mode. Simply turn your lights on and off throughout a typical day as you normally do. After 24 hours the Night Sentry will remember the exact pattern and your timer will operate your lights just as you yourself did-all automatically.

#### LONGER BULB LIFE

If by chance you have a power failure, the Night Sentry will keep its memory for at least 5 minutes. Since most power failures are

momentary, you won't have to reprogram it. But if the power failure is longer than five minutes, when the power does come back on, your lights will remain in their off position.

The Night Sentry has a unique feature that in time could actually pay for the unit. Most bulbs burn out because the power surges each time a bulb is turned on. These power surges weaken a bulb. The Night Sentry has a built-in 'soft start' system that eliminates the surge and thus your bulb will last up to three times longer than its normal life. This is a very important feature for outdoor lighting where bulbs are often more difficult to change and seem to always go out in the dead of winter.

#### BATTLESHIP CONSTRUCTION

When Dynascan Corporation developed the Night Sentry, they decided to go overboard and produce a product that far exceeded standard specifications. For example, the Raytheon Triac used in the system was designed for 220-volt products—not just your



The Night Sentry is almost as small as a typical light switch so you could even install two of them in a double gang wall plate.

standard 110-volt wall switch. There are transient surpressors built to take a voltage surge of up to 2500 volts – in short the Night Sentry was built like a battleship.

Even if you've never installed a light switch in your life, you'd find it a snap to install the Night Sentry. Just turn off the power at your fuse box, connect two wires by twisting them together and screw the Night Sentry into your old electrical box. Installation takes less than five minutes and you use the same wall plate you had on your switch before.

I have recently replaced all of the timers in my home. I even added a few in places like my bedroom so that all my lights turn on when it's time to get up. I don't need an alarm clock now. My outdoor and indoor lights are now silently and efficiently controlled, and my house looks lived in even when I'm away.

#### TRY ONE OUT

We urge you to order a Night Sentry for only \$24.95 plus \$2.50 for postage and handling (Illinois residents add 6% sales tax) or order two for \$47 plus \$3.00 postage and handling. Credit card buyers may call our toll-free number below. We'll send you a Night Sentry solid-state timer complete with easy-to-install instructions and a one-year limited warranty. There is also a three-way switch timer for \$5 extra per unit.

Then use the Night Sentry for a month. Program it. See how silently it operates and then order more for the other rooms in your house. If, however, you're not completely satisfied, return your unit within 30 days for a prompt and courteous refund, including your postage and handling.

I can personally recommend the Dynascan Night Sentry timers. I have them throughout my home and my friends have them too. They really add to our security and peace of mind and I urge you to at least order one at no obligation, today.

## what's news

#### Videodiscs or VCR's?

Most retailers believe, says Massachusetts consulting firm Venture Development Corp, that videocassette recorders (VCR's) and videodisc systems are non-competitive products (like audio tape decks and turntables). Consumers don't agree.

People who do not own video playback equipment tend to prefer VCR's by over three to one. About 20 percent want both kinds of systems. Another fifth have no preference but are sure they wouldn't buy both VCR and dlsc equipment.

Among owners of VCR equipment the number who would want both systems is higher. About 30 percent of VCR owners would like to have a videodisc system in addition to their present VCR's.

#### **Newest computer**

Panasonic is introducing what it describes as a "revolutionary" hand-held computer (HHC) system. It consists of the RL-H1000 hand-held computer plus peripheral devices that include an input/out-put interface that permits attaching six additional peripherals; an acoustic coupler/telephone modem, a cassette inter-

face, a video RAM interface for hookup to a home TV set, a mini-printer, RAM memory expanders, and ROM memory expanders.

The RL-H 1000 has a built-in RAM, which permits the user to store up to 500 characters for use as a portable, electronic memo pad. A self-contained world-time clock shows date, hour, and minute. There is also a programmable timer, with alarm and message function, to work as an electronic secretary.

The HHC is compatible with virtually every computer bank in the world via its telephone modem/acoustic coupler. It is expected to be on the market in late 1980. Price has not yet been finalized.

#### The electronic newspaper

Predicted by this and other magazines for many decades, the "electronic newspaper" has come into actual being. The Columbus (OH) Dispatch began early in July to transmit its entire editorial content to 3,000 home-computer terminals around the country, on a system called Compuserve. Subscribers to the service can select any desired item from a condensed index and display it on their home terminals. Cost of the service is \$5 per hour.

Thirteen other newspapers, ranging from The New York Times to The Middlesex News of Framingham, MA, expect to be on the CompuServe system within a year.

The Knight-Ridder newspapers are taking a somewhat different approach in an experiment started in Coral Gables, FL. Two hundred personal computers have been installed in homes in the area, at no cost to the families involved. Knight-Ridder is supplying the computers and the Bell System the terminals and the phone lines that link the individual home computers to the system.

Both news and advertising are transmitted, with 31 advertlsers participating in the project. Viewers seeing the ads can type orders on their own terminals, and the central computer will relay the orders to the company offering the goods for sale.

News is supplied by the Associated Press, which transmits 60,000 to 100,000 words daily to the project. It is stated that if the Associated Press puts out a bulletin, the Coral Gables viewer may be able to see it on his own screen before he hears it on the radio.

#### "Clear-channel" abandonment

Up to 125 new AM stations may be able come on the air as a result of the recent FCC decision to abandon the "clear-channel" concept. Many of the new slots will be earmarked for groups that have not been able to get a proportional share of air time up to the present. The same decision, of course, will greatly cut the coverage of the present 25 clear-channel stations, which have been in complete possession of a single frequency, or have shared it with only one or two stations at great distances.

The clear-channel concept was developed in the earliest days of broadcasting, when listening for distance was to many the important reason for owning a radio set. A station that could be heard 2,000 miles away was considered to be performing an important service. (That went so far that in a number of large cities, the broadcast statlons shut down for one night a week, so that listeners in the city could hear distance without local blanketing.) With improved broadcast quality and content, dx-ing dropped in popularity and practically disappeared.

The FCC voted to protect the signals of the former 25 clear-channel stations within a radius of 750 miles, thus still giving them greater coverage than other stations.

The Commission stated that, in considering new applicants, it would give preference to organizations at least 50-percent owned by minority groups or non-profit operations, or applicants who would be pioneers, offering the first full-time service to their communities.

continued on page 12



PANASONIC HAND-HELD COMPUTER RL-H1000, shown here in a briefcase combination with cassette interface, acoustic coupler/telephone modem, and mini-printer.

# For a measurement like this, every millivolt matters.

In digital multimeters, accuracy and resolution go hand in hand. After all, an extra millivolt of resolution means nothing unless you can trust its accuracy. For critical measurements like checking avionics, calibrating medical systems, or simply verifying the performance of your circuit, it takes a precision DMM to fill the bill.

The new 4½-digit Fluke 8050A delivers 0.03% basic dc accuracy and 0.005% of full scale resolution. Measure ac and dc voltages with  $10~\mu V$  of sensitivity. Or resolve 10 nA of current and 10 milliohms of resistance. All guaranteed for one full year.


bench/portable DMM. And it's from Fluke, the leader in DMM's with a thirty year reputation for reliable, high-quality precision instrumentation.

Of course, there's more to the 8050A story. With our hybrid True RMS converter you get honest, accurate ac answers to 50 kHz without missing any significant distortion components. A dB function features 16 selectable reference impedances. And the relative mode lets you make offset measurements in all instrument functions

You'll also find all the other dependable Fluke features on the new 8050A. Conductance for those high resistance and leakage measurements to 100,000 Megohms. Extensive overload protection and safety features. A full line of accessories. And a low price of only \$349 U.S.

For all the facts on the new 8050A's accuracy and reliability, call toll free 800-426-0361; use the coupon below; or contact your Fluke stocking distributor, sales office or representative.







You build color TV, hi-fi, professional instruments

Now, in addition to learning color TV and audio systems servicing, you get state-of-the-art lessons in maintaining and repairing video cassette recorders, and the amazing new video disc players, both mechanical and laser-beam types.

### Learn at Home in Your Spare Time

And you learn right at home, at your own convenience, without quitting your job or going to night school. NRI "bite-size" lessons make learning easier...NRI "hands-on" training gives you practical bench experience as you progress. You not only get theory, you actually build and test electronic circuits, a complete audio system, even a color TV.

### Build Color TV with Computer Programming

As part of your training in NRI's Master Course in TV/Audio/ Video Systems Servicing, you actually assemble and keep NRI's exclusive designed-for-learning 25" (diagonal) color TV. It's the only one that comes complete with built-in computer tuning that lets you program an entire evening's entertainment. As you build it, you introduce and correct electronic faults, study circuit operation, get practical bench experience that gives you extra confidence.

You also construct a solid-state stereo tuner and amplifier complete with speakers. You even assemble professional-grade test instruments so you know what makes them tick, too. Then you use them in your course, keep them for actual TV and audio servicing work.

#### NRI Includes the Instruments You Need

You start by building a transistorized volt-ohm meter which you use for basic training in electronic theory. Then you assemble a digital CMOS frequency counter for use with lessons in analog and digital circuitry, FM principles. You also get an integrated circuit TV pattern generator, and an advanced design solid-state 5" triggered-sweep oscilloscope. Use them for learning, then use them for earning.

#### NRI Training Works... Choice of the Pros

More than 60 years and a million students later, NRI is still first choice in home study schools. A national survey of successful TV repairmen shows that more than half have had home study training, and among them, it's NRI 3 to 1 over any other school.

(Summary of survey on request.)

That's because you can't beat the training and you can't beat the value! For hundreds of dollars less than competing schools, NRI gives you



Other NRI training includes Computer Technology, Complete Communications Electronics

and now includes training in video cassette and disc systems. Send for our free catalog and see for yourself why NRI works for you.

#### Free Catalog... No Salesman Will Call

Send today for our free 100page catalog which shows all the kits and equipment, complete lesson plans, and convenient time payment plans for courses to fit your needs and budget. Or explore the opportunities in other NRI home study courses like Microcomputers & Microprocessors, CB and Mobile Radio, Aircraft and Marine Radio or Complete Communications. Send the postage-paid card today and get a head start on the state of the art. If card has been removed, write to:



NRI Schools McGraw-Hill Continuing Education Center 3939 Wisconsin Ave. Washington, D.C. 20016



Learn at home at your convenience

# RADIO-ELECTRONICS

## what's news

continued from page 6

#### Electronic credit card

The electronic credit card, long familiar to science fiction readers, has now been developed in the real world, and is in actual use in some Italian pay telephones. Working with the Italian telephone company SIP (Societa Italiana per l' Esercizio Telefonico), SGS-ATES of Waltham, MA, has brought out a new and unique low-cost XCARD. This new card uses a non-volatile memory technology.



THE ELECTRONIC CREDIT CARD, as designed for pay telephone use. The instructions on the face of the "card" show how to use it and tell the user to remove the tab before trying to insert it.

The XCARD consists of a 17  $\times$  8 bit memory in a credit-card style package. The consumer buys a card with memory cells representing 100 credit units (the other 36 bits are for security, control, and testing). The credit cells are blank. When inserted in the payphone or other vending device, the vending terminal writes into some of the memory cells, to the extent of the customer's purchase. When the cells are all written into, the credit is exhausted and the card is thrown away.

Misuse is prevented by a security code in the memory. Resale of used cards as new is prevented by a plastic tab, which must be removed to insert the card in the phone.

Designed for pay telephones, the XCARD can be as useful for other applications, highway toll booths for example.

#### Fuel control system for jets

Tests of the Delco Flight Management System on Pan American planes showed a fuel efficiency improvement of 1.5 percent on 10 Boeing 747's. While the improvement is not startling statistically, it translates to an annual saving of 7.5 million gallons of aviation fuel on Pan American's fleet, or a saving of 5.5 million dollars.

The flight management system minimizes fuel consumption by closed-loop control of aircraft pitch and thrust, adjusting the throttle and pitch control for conditions of flight-climb, cruising, and descent, and taking into account the altitude, the aircraft's continually changing weight, the outside temperature and other factors. With the help of Motorola LSI circuitry, the whole system is compressed into four "black boxes," weighing a total of 28 pounds.

#### Computer crime

"Computer crimes have to date beer shoe-horned into existing, but inadequate, laws dealing with crimes ranging from mail and wire fraud to obscene phone calls," states Philip R. Manuel, former chief investigator of the U.S. Permanent Subcommittee on Investigation, and now an investigative consultant in the area of white-collar crime.

Urging the adoption of the Federal Computer Systems Protection Act (S-240), introduced by Senator Abraham Ribicoff in 1977, and again in January 1979, Manuel said, "In spite of its rhetoric concerning the severity of white-collar crime, Congress has refused to take action on S-240, thereby helping to perpetuate the theft of perhaps a billion dollars annually."

haps a billion dollars annually."

The Ribicoff bill, he said, "... clearly defines computer crimes as computer crimes and affords a large measure of protection to the computer systems of the Federal Government, financial institutions, and all businesses that operate in interstate commerce. It further envisions protection for sophisticated electronic fund transfer systems whose vulnerability to computer fraud is enormous."

#### Home, personal electronics

According to a research report recently issued by Venture Development Corp of Wellesley, MA, home and personal electronics will by no means stand still in this sluggish industrial period. Instead, the value of U.S. home and personal electronic products will increase by almost 20 percent annually through 1982.

The factory value of home electronic products will more than double, from \$336.8 million in 1978 to \$764.1 million in 1982. Personal electronics—\$1,261.6 million in 1978—will reach \$2,421 million in 1982. Products most heavily dependent on microelectronics will show the strongest growth, the researchers believe.

Personal electronics—as defined in the

report—includes calculators, electronic watches and personal computers. Greatest growth is expected in computers—49.5 percent annually.

Home security equipment has been grouped with more conventional home electronics for the growth figures quoted. Production of intrusion detectors is expected to increase by 71.4 percent annually through 1982.

#### Columbia tries new record

CBS Records has recently placed on the market a "new" disc—a 10-inch, 331/3 rpm mini-album that will retail for about \$3 instead of the \$6 to \$9 of standard albums. Each Nu-Disk, as it is called, will carry two songs on each side, rather than the five or six songs of "standard" albums.

An important reason for the new record is the great slump in demand for standard albums. CBS Records reported earnings for 1979 only a little over half those for 1978. Part of the slump, says the East Coast director of artists and repertory for Epic Records (one of the Columbia group) is that too many albums were trying to get by on one good cut, padded with rubbish. The new record will be directed to the customer who wants more for his money.

The first Nu-Disks consist of releases by Cheap Trick, leading British band, and three other British groups: the Continentals, New Musik, and Propaganda.

#### Belgian videotext

The Antiope videotext system, which enables TV viewers to dial up news, weather information, sports results, stock and market prices, and other services on their TV sets, is being used by RTBF, the Belgian radio-TV system, in an experiment beginning in November. Antiope will supply the system for the service, and Belgians will supply the material to be transmitted.

The new service is being broadcast to the French-speaking population of Belgium from a transmitter in the city of Liege.

In France, home of Antiope, teletext terminals have been installed at numbers of gas stations, to inform motorists of weather and road conditions. Each terminal is attended by a hostess, who uses a small key pad to dial up information requested by drivers. The information then appears on the screen almost immediately, for the motorists' perusal while their cars are being serviced.

The Antiope system is being tested in the United States, under the sponsorship of the French company's subsidiary, Antiope Videotext Systems, of Washington, DC. Several stations, including KMOX-TV, St. Louis, and KNXT-TV and KCET-TV in Los Angeles, have tested or have already begun experimental Antiope broadcasts.

# Very sharp printout at very low payout \$595\*

## The Heath H-14 Printer gives you high-performance features at one of the lowest prices anywhere...

- 5 x 7 dot matrix and high quality impact printhead give you clear, easy-to-read images
- Standard 96-character ASCII set, UPPER and lower case
- Operator or software-selectable line widths; 132, 96, or 80 characters
- Compatibility with any computer having RS-232C or 20 mA current loop serial interface, with handshaking
- Sprocket paper feed, with adjustable spacing, to keep paper moving smoothly
- Sustainable print speed approximately 30 characters per second
- "Paper jammed" and "paper out" signals to prevent loss of data
- Selectable baud rates from 110 to 4800
- Convenience of standard fan-fold paper, 2.5 to 9.5 inches wide
- Chrome wire rack to keep paper neat

#### Visit your Heathkit Service Center

H-14 Printers are on display at the 61 Heathkit Electronic Centers throughout the U.S. and Canada. See your telephone white pages for the location nearest you.

In the U.S. Heathkit Electronic Centers are units of Veritechnology Electronics Corporation.

\*In kit form, FOB Benton Harbor, Mt. Also available completely asset..bled at \$895.00. FOB Benton Harbor, Prices subject to change without notice.

CIRCLE 25 ON FREE INFORMATION CARD

The H-14's remarkable price includes connecting cables, paper rack, paper, and ribbon — so you're all ready to run. And service for the H-14 is available at 61 Heathkit Electronic Centers in the U.S. or Canada.

Check out the microprocessor-based H-14 Printer today, in kit form or factory assembled. You'll find complete details in the newest, FREE Heathkit Catalog. Send for yours today, or pick one up at the nearest Heathkit Electronic Center. Dealer inquiries on assembled units are invited, too.



# RADIO-ELECTRONICS

### editorial

#### **New Life for CB**

There are many occasions during the course of our lives when we sit up, take notice of an ingenious idea, and say "Why didn't I think of that?" That's how this month's editorial was born. I wish I could take the credit for the idea behind this month's editorial, but that credit belongs to Mr. Earl Heider of Salem, Oregon. Mr. Heider forwarded me a copy of a letter he sent to the Governor of the State of Oregon. In that letter, Mr. Heider outlines a plan to put CB radio to better use. I agree with that plan.

The fourth anniversary of 40-channel CB radio is right around the corner. Four years ago, CB was growing rapidly. In response, the FCC expanded the service from 23 channels to 40 channels. Then, consumers stopped buying 23-channel radios in anticipation of the coming 40-channel units. Unfortunately, that occurred at the same time that CB manufacturers were churning out 23-channel units at an incredible rate building up an inventory in an attempt to get ahead of the incredible consumer demand. Twenty-three channel CB radios were everywhere; in retail stores, warehouses—and there were many, many thousands in the Japan-to-U.S. pipeline. Manufacturers found themselves in a sea of 23-channel units and they wound up taking a bath. Prices were lowered to incredibly low levels in an attempt to sell off the 23-channel stockpiles. One by one, CB manufacturers became extinct. CB radio has never been the same.

Unfortunately, throughout all this, 40 channels were never really necessary. In fact, even the 23-channel spectrum was never fully used. Sure there was overcrowding and the fight for airtime resembled something of a brawl. But the active channels will always be the same few. Channel 19 is likely to remain the most popular mobile channel, no matter how many additional channels are added. The net result is a few overcrowded channels and many blank ones.

Now for Mr. Heider's idea. Why not put one of those unused channels to good use. Let's install a series of transmitters along the major highways to transmit road and traffic conditions. Those transmitters would be tied into the central traffic office in each locality. In addition, other unused channels could be used to broadcast such topics as health information, educational material, energy saving ideas, etc. The only potential problem is the possible effect of skip reception on such a system. West Germany has a similar system already in operation. That system is experimental and uses FM broadcast frequencies.

Mr. Heider's proposal is for the State of Oregon. I feel that part of the funding for that should be provided by the Federal Department of Transportation and instituted on a nationwide scale. There are many, many CB radios still in service. Let's put them to better use. That will benefit not only the public but it might just revitalize the CB industry.

ART KLEIMAN

Managing Editor

#### Radio-Electronics:

Hugo Gernsback (1884-1967) founder
M. Harvey Gernsback, editor-in-chief
Larry Steckler, CET, publisher
Arthur Kleiman, managing editor
Josef Bernard, K2HUF, technical editor
Jack Darr, CET service editor
Leonard Feldman

contributing high-fidelity editor
Karl Savon, semiconductor editor
Herb Freidman, communications editor
Gary H. Arlen, contributing editor
David Lachenbruch, contributing editor
Earl "Doc" Savage, K4SDS, hobby editor
Ruby Yee, production manager
Robert A. W. Lowndes, production

associate

Marie J. Stolfi, production assistant

Gabriele Margules, circulation director

Arline R. Fishman, advertising coordinator

Cover photo by Robert Lewis

Radio-Electronics is indexed in Applied Science & Technology Index and Readers Guide to Periodical Literature.

Gernsback Publications, Inc. 200 Park Ave. S., New York, NY 10003 President: M. Harvey Gernsback Vice President: Larry Steckler Secretary/Treasurer: Carol A. Gernsback

**ADVERTISING SALES 212-777-6400** 

Larry Steckler Publisher

#### EAST

Stanley Levitan Radio-Electronics 200 Park Ave. South New York, NY 10003 212-777-6400

#### MIDWEST/Texas/Arkansas/Okla.

Ralph Bergen Co. 540 Frontage Road — Suite 361-A Northfield, Illinois 60093 312-446-1444

#### PACIFIC COAST Mountain States

Jay Eisenberg
J.E. Publishers Representative Co.,
8732 Sunset Blvd.,
4th Floor,
Los Angeles, CA 90069
213-659-3810
San Francisco, CA 94124
415-864-3252

#### SOUTHEAST

Paul McGinnis Paul McGinnis Company 60 East 42nd Street New York, N.Y. 10017 212-490-1021







#### **ADVANCE IS PROUD TO INTRODUCE**



## Non-Linear Systems, Inc. NEW TOUCH TEST 20 D M M A PORTABLE LAB IN ITSELF

The remarkable Touch Test 20 DMM. With the Touch Test 20, Non-Linear Systems introduces the 2 lb. 4 oz. test lab. Now, with 20 key test functions at your fingertips (plus the ability to measure 10 electrical parameters and 44 ranges), you can take one lab to the field instead of a cumbersome collection of individual testers.

Another bright idea. The Touch Test 20 is the only DMM with light pressure touch function selection. No more dials to fiddle with. Instead, an LED shows the function you choose. And when you switch, you get an audible bleep and visual blip to let you know.

This small wonder is miniaturization at its best. The new Touch Test 20 is the most innovative portable/bench-type multimeter in the industry today.

Or, you can choose from Non-Linear Systems' eight other



Remarkably light and versatile, the Touch Test 20 DMM is perfect in-shop or on-site.

sophisticated DMMs. And rest assured that you'll be getting the kind of performance and value-packed instrument we've been making for nearly thirty years.



At 3 lbs. 10 oz., the MS-230 is the lightest miniscope around. Now you can take the scope to the problem. Or bring the problem to the scope

#### MS-230. A whale of a miniscope.

With our ingenious, new MS-230, 30-megahertz, battery-operated, dual-trace miniscope, portability's suddenly not a problem anymore. At 3 lbs. 10 oz., it's the smallest, lightest miniscope in the field today.

The state-of-the art MS-230 works wonders on site or in the shop. Anywhere there's a need to accurately test or measure electronics equipment.

The versatile MS-230 is perfect for TV repairmen. Services microcomputer systems when the chips are down. Maintains avionics equipment with flying colors. And diagnoses sophisticated medical equipment with the precision of a surgeon.

However, if your budget or needs demand something more economical or less sophisticated, chances are the MS-215 dualtrace or MS-15 single-trace will fit the bill. The new Touch Test 20 D M M features:

\*Built in temperature measurement (including probe; F°

\*Capacitance measurement

\*DC Voltage (200 MV-1000V)

\*AC Voltage (200 MV-1000V)

\*DC Current (200 µA—10A)

\*AC current (200  $\mu$ A—10A)

Resistance (200  $\Omega$ —20M $\Omega$ )

\*Diode Test

and C°)

Call For Special Introductory Price Offer





#### satellite tv news

#### MORE NEW HARDWARE



The scramble to come out with more variations on satellite signal receivers was evident during the recent Satellite Users Conference in Denver. At least two new multi-satellite antennas were introduced, along with a new range of equipment from various manufacturers.

Satelco (5540 West Pico Blvd., Los Angeles, CA 90019), the company that has pioneered several low-cost satellite terminal devices, unveiled a new spherical antenna that can pick up five or six birds simultaneously. The \$2,500, five-meter unit includes several LNA mounts, although you have to move the LNA for various satellites, or else buy several LNA's dedicated to each bird. Satelco is also working on a remote-controlled receive package tied in to a home computer, which includes a program for steering the antenna directly to the bird you want to see. That computer-package will cost about \$10,000.

Vidiark Electronics Development (P.O. Box 57, Salem, AR 72576) is now offering an "8-ball" antenna kit, priced at \$750. The 12-foot spherical dish is built with redwood strips that support an aluminum screen reflector surface.

Standard Communications (Box 92151, Los Angeles, CA 90009), a veteran manufacturer of two-way radio equipment, made its entry into the satellite reception market with a new receiver/converter unit capable of picking up 24 channels. Avcom (10139 Apache Rd., Richmond, VA 23235) brought out the latest addition to its line of LNA's, the COM-3 plus a remote-control version.

In other recent equipment developments, Avantek (3175 Bowers Avenue, Santa Clara, CA 95051) introduced a \$795 earth-terminal preamplifier that can handle the 3.7 to 7.2 GHz band, with a 120°K guaranteed maximum noise temperature and 50-dB typical gain.

On the other side of the coin, however, there was a new push to develop signal-scrambling devices. At the Denver conference, Westinghouse Electric unveiled equipment which scrambles every line of video and independently scrambles audio. Oak Systems also showed its satellite-scrambling devices again, a follow-up to last spring's demonstration during the National Cable TV Association convention.

#### SATELLITE BUSINESS CONFERENCE

The first Satellite Business Opportunities Conference will be held in Houston November 17-19; it is an outgrowth of the Satellite Private Terminal Seminars which Bob Cooper has been running for several years. The Houston meeting will concentrate on new business areas created by the boom of low-cost satellite technologies. In addition to covering topics in retailing and distributing home terminals, the sessions will deal with cost-sharing program packages, non-video transmissions and low-cost transmit terminals. Information is available from Cooper, PO Box G, Arcadia, Oklahoma 73007.

Two other major trade shows which are taking an increasing satellite posture are also coming up. The Western Cable Show, a trade convention sponsored by the California Community TV Association, will be held December 10-13 at the Disneyland Hotel in Anaheim, and the Consumer Electronics Show is slated for January 8-11 in Las Vegas.

#### AROUND THE SATELLITE CIRCUIT

Comsat's plans to launch a direct-to-home satellite broadcasting service loom ever closer. The official presentation of the plan is expected to be submitted to the FCC this fall (it was announced in August 1979, but no formal request has ever been made to the FCC, which would have to license the project). Comsat has hired a major ad agency's programming consultant staff to develop an agenda of the type of shows which would be carried on the service. In addition, Comsat is negotiating with the Corporation for Public Broadcasting to come up with ideas for cultural programs which can be incorporated into the program package. Comsat's efforts in this area are now handled by a separate subsidiary called Satellite Television Corp.


NASA confirms that it plans to launch the first Space Shuttle in March 1981; there has been speculation that the launch would be pushed back again because of a recent fire in the Shuttle engine during a test. Early Shuttles will carry communications satellites aloft.

The first Torus multiple satellite antenna will be installed at a new cable-TV system in Anchorage. The 10-meter Torus antenna is capable of picking up signals for several satellites at once; it was developed by Comsat and will be built by Comtech Antenna Corp.

Western Union Broadcast Services has published a booklet about its audio program services, including Single Channel Per Carrier and combined satellite terrestrial facilities. The free brochure can be obtained by writing to WU Telegraph Co., One Lake Street, Upper Saddle River, NJ 07458.

RADIO-ELECTRONICS

GARY H. ARLEN CONTRIBUTING EDITOR



# A.W. SPERRY'S NEW EASY-METER

"Easy does it" says it all! REST-EASY WARRANTY.

A. W. Sperry's new EasyMeters take the misunderstanding out of meter And don't overlook 1980, and we'll send you a FREE \$20 Ever-Ready case.

reading. Simply set the function switch, for example AC volts, and Easy-Meter gives you four autoranges up to 600 VAC. A large, easy-to-read LCD digital readout displays both the precise reading and function.

Best of all, Easy-Meters have easy prices with features found only in more expensive DMMs. As a special bonus, buy before December 31, And don't overlook our unprecedented 5-Year Warranty which tells you how dependable and tough we know Easy Meters will be on the job.

To make your trouble-shooting easier, more accurate, and more dependable, switch to Easy Meter today. See your A.W. Sperry distributor or contact A.W. Sperry Instruments Inc., 245, Marcus Boulevard, Hauppauge, New York 11787, 516 231-7050.

#### A.W. SPERRY INSTRUMENTS INC. The Measurable Advantage.


CIRCLE 76 ON FREE INFORMATION CARD

# At CIE, you get electronics career training from specialists.

If you're interested in learning how to fix air conditioning, service ears or install heating systems — talk to some other school. But if you're serious about electronics...even earning an Associate Degree... come to CIE—The Electronics Specialists.

John & Cunning ham
Special Projects Director

Special Projects Director Cleveland Institute of Electronics



y father always told me that there were certain advantages to putting all your eggs in one basket. "John," he said, "learn to do one important thing better than anyone else, and you'll always be in demand.

I believe he was right. Today is the age of specialization. And I think that's a very good thing.

Consider doctors. You wouldn't expect your family doctor to perform open heart surgery or your dentist to set a broken bone, either. Would you?

For these things, you'd want a specialist. And you'd trust him. Because you'd know if he weren't any good, he'd be out of business.

#### Why trust your education and career future to anything less than a specialist?

You shouldn't. And you certainly don't have to.

FACT: CIE is the largest independent home study school in the world that specializes exclusively in electronics.

We have to be good at it because we put all our eggs in one basket: electronics. If we hadn't done a good job, we'd have closed our doors long ago.

Specialists aren't for everyone.

I'll tell it to you straight. If you think electronics would make a nice hobby, check with other schools.

But if you think you have the cool - and want the training it takes - to make sure that a sound blackout during a prime time TV show will be corrected in seconds - then answer this ad. You'll probably find CIE has a course that's just right for you!

#### At CIE, we combine theory and practice. You learn the best of both.

Learning electronics is a lot more than memorizing a laundry list of facts about circuits and transistors. Electronics is interesting because it's based on some fairly recent scientific discoveries. It's built on ideas. So, look for a program that starts with ideas - and builds on them.

That's what happens with CIE's Auto-Programmed® Lessons. Each lesson uses world-famous "programmed learning" methods to teach you important principles. You explore them, master them completely... before you start to apply them!

But beyond theory, some of our courses come fully equipped with the electronics gear to actually let you perform hundreds of checking, testing and analyzing projects.

In fact, depending on the course you take, you'll do most of the basic things professionals do every dayeven use a Digital Learning Laboratory to apply the digital theory essential today to keep pace with electronics in the eighties.

Plus there's a professional quality oscilloscope you build and use to "see" and "read" the characteristic waveform patterns of electronic equipment.

#### You work with experienced specialists.

When you send us a completed lesson, you can be sure it will be reviewed and graded by a trained electronics instructor, backed by a team of technical specialists. If you need specialized help, you get it fast ... in writing from the faculty specialists best qualified to handle your question.

#### People who have known us a long time, think of us as the "FCC License School."

We don't mind. We have a fine record of preparing people to take . . . and pass... the government-administered FCC License exams. In fact, in continuing surveys nearly 4 out of 5 of our graduates who take

the exams get their Licenses. You may already know that an FCC License is needed for some careers in electronics—and it can be a valuable credential anytime.

#### Associate Degree

Now, CIE offers an Associate in Applied Science Degree in Electronics Engineering Technology. In fact, all or most of every CIE Career Course is directly creditable towards the Associate Degree.


#### Find out more! Mail this card for your FREE CATALOG today:

If the card is gone, cut out and mail the coupon.

I'll send you a copy of CIE's FREE school catalog, along with a complete package of independent home study information.

For your convenience, I'll try to arrange for a CIE representative to contact you to answer any questions you may have.

Remember, if you are serious about learning electronics...or building upon your present skills, tronics specialists - CIE. Mail the card or coupon today or write CIE this magazine), 1776 East 17th



Pattern shown on oscilloscope screen is simulated

Accredited Member National Home Study Council

			_			
	Cleveland	Institute	of	Electr	onics,	Inc.
	1776 Fast 1	17th Street	. Cle	eveland	Ohio 4	4114

Send me my FREE CI	I want to learn from the specialists in electronics – CIE. E school catalog – including details about the Associate s my FREE package of home study information.
Print Name	
Address	Apt
City	
State	Zip
1,60	Phone (area code)

Check box for G. I. Bill information: ☐ Veteran Mail today:

☐ Active Duty

RE-83

### letters

#### **NUMBERS STATIONS**

I was intrigued by your article on numbers stations in the June issue. I logged some offbeat DX myself on a backpacking trip into the Slerras. Our party was at Lake Wiremucca (Tahoe-Yosemite trail) and I was using a coax-fed long-wire dipole strung through the pine trees and into my Yaesu FRG-7

Around 1 PM the second day I got bored and began flipping the dial. The 20-meter hams were at It, as were the 40's. But at 6700 or so kHz, I picked up a noise that I recognized. I've heard it often, yet this time there was an SSB signal under it.

So I tweaked, poked, and prodded my radio into an intelligible signal. I began to hear air-to-ground communications on bombing missions and targetting, kill ratios, etc. Well, the U.S. Army was nearby in Nevada (right over the mountain or so) and I was logging drills. Interesting, to say the least.

Eventually, I went home, but that experience put me onto listening for jamming sounds, then waiting to pull down what I could. That lead to various weird communications, skipping from Hawaii and Florida on the state of the Coast Guard and the Cubans (respectively). Perhaps I should update my logs and do an article on such DX. I've heard some pretty weird and cloakand-dagger stuff (most isn't from the military, by the way).

I just wonder what other insomnlacs have heard, merely by chance-which seems to be how I've done it. TODD

address unknown

#### POPULAR WORKSHOPS

A series of popular workshops is being offered by Virginia Tech, and will be held on the Tech campus in Blacksburg, Virginia. The programs will be directed by Dr. Paul Field, Dr. Chris Titus, Dr. Jon Titus, Mr. Andy Staugaard, and Mr. David Larsen.

The subject matter and dates of the four workshops are:

- 1. Digital Electronics for Automation and Instrumentation: December 8, 9, and 10, 1980.
- 2. Microcomputer Interfacing Programming and Application using the Z80/8085/

8080: December 11, 12, and 13, 1980.

- 3. TRS-80 Radio Shack Microcomputer Interfacing and Programming for Scientific Instrumentation: December 15, 16, and 17,
- 4. Motorola Single Chip Interfacing and Programming Using the 6801, 6809, and 6800: December 18, 19, and 20, 1980.

All workshops are hands-on with the partlcipant designing and testing concepts with actual hardware. For more information, write or call Dr. Linda Leffel, C.E.C., Virginia Tech, Blacksburg, VA 24061, (703-961-5241).

DAVID G. LARSEN Blacksburg, VA.

#### $F = MC^2$

Mr. M. A. Alvarado II's letter "The Radar Detector" in the May 80 issue regulres further comment. If the wavefront simply arrives at the detector earlier or later, depending on the closing velocity of the source, what keeps changing the wavelength after the wavefront arrives?

If scientists are in hot debate about the continued on page 24



DMM + Vari-Pitch + Logi-Trax = MX-333World's Fastest Troubleshooter

- 0.1% Basic Accuracy
- LCD Display In Unique Wide Vue Case
- Uses Single 9V Battery
- Compact Size. Rugged Construction
- Overload Protection
- Exclusive VARI-PITCH Audible Output (MX333)
- Fast LOGI-TRAK Logic Function (MX333)
- 20Ω Range (MX333)

#### plus these popular sellers in stock and available for immediate delivery.



#### Compact Video Generator

- Video output for VTR, CCTV and monitor applications
  • Adjustable RF, channel 2-4
- 11 rock stable patterns 10 step gray scale staircase 3 bar and 10 bar gated rainbows
- Adjustable chroma levels Adjustable chroma levels
   (0-150%) • Crystal controlled
   chroma and timing oscillators
   for stability from-20 to 125
   • Rugged high impact
   thermoplastic case and protective cove

Model 240



Pocket Semiconducter Analyzer

- Automatic, hands-off operation frees both hands for troubleshooting. Instant
- for troubleshooting Instant GOOD-BAD analysis including LEAKAGE of NPN's. PNP's. FET's, diodes & SCR's; in or out-of-circuit. Rugged, all solid state no moving parts. Compact polypropylene case. Will not damage transistors, diodes, or circuits under test. Powered by 2 std. 9 V hattenes (ord ne.) by 2 std. 9 V batteries (not inc

Model 216



LCD Digital Multimeter

- Automatic polarity, zero and overrange indication
- Easy-to-read 12" high L C D
- year battery life in typical use
- 12 oz. including 9V battery Withstands 4 ft. drop without
- Withstands 4 ft. drop without loss of accuracy
   Automatic decimal point, built in low battery indicator diode and transistor testing capability (LX304 only)

LX 304 LX 303


### Order with Confidence and get the Fordham Advantage!

our prices TOLL FREE (800) 645-9518

855 Conklin St. Farmingdale, N.Y. 11735



- Master Charge
- BankAmericard
- VISA COD
- Money Order Check
- COD's extra



PRB-1 DIGITAL LOGIC PROBE

Compatible with DTL, TTL CMOS, MOS and Microprocessors using a 4 to 15V power supply. Thresholds automatically programmed. Automatic resetting memory. No adjustment required. Visual indication of logic levels, using LED's to show high, low, bad level or open circuit logic and pulses. Highly sophisticated, shirt pocket portable (protective tip cap and removable coil cord).

Automatic threshold resetting • DE to > 50 MHZ

Compatible with all logic families 4-15 VDC • 10 Nsec. pulse response

Supply O.V.P. to ± 70 VDC • 120 K Ω impedance

No switches/no calibration • Automatic pulse stretching to 50 Msec.

Open circuit detection . Automatic resetting memory

Range extended to 15-25 VDC with optional PA-1 adapter PLS-1 LOGIC PULSER

The PLS-1 logic pulser will superimpose a dynamic pulse train (20 pps) or a single pulse onto the circuit node under test. There is no need to unsolder pins or cut printed-circuit traces even when these nodes are being clamped by digital cutouts.

test. There is no need to unsolder pins or cut printed-circuit traces even when these nodes are being clamped by digital outputs.

PLS-1 is a multi-mode, high current pulse generator packaged in a hand-held shirt pocket portable instrument. It can

source or sink sufficient current to force saturated output transistors in digital circuits into the opposite logic state. Signal injection is by means of a pushbutton switch near the probe tip. When the button is depressed, a single high-going or low-going pulse of  $2\mu$  sec wide is delivered to the circuit node under test. Pulse polarity is automatic: high nodes are pulsed low and low nodes are pulsed high. Holding the button down delivers a series of pulses of 20 ppe to the circuit under test.

High input impedance (off state) 1 meg ohm • Multi mode-single pulses or pulse trains

Low output impedance (active state) 2 ohms • Automatic polarity sensing

Output pulse width 2  $\mu sec$  nominal  $\bullet$  Automatic current limiting; 7 amps nominal

Input over voltage protection +50 volts • Automatically programmed output level

Finger tip push button actuated • Circuit powered

Power lead reversal protection • No adjustments required

Multi-family RTL, DTL, TTL, CMOS, MOS and Microprocessors.

PRB 1 DIGITAL LOGIC PROBE \$36.95 PA 1 HIGH VOLTAGE ADAPTER \$8.80
PC 1 POWER CORD, Alligator Clips PC 2 POWER CORD, Micro Hooks \$9.95 PLS 1 LOGIC PULSER \$4.805

OK Machine & Tool Corporation

3455 Conner St., Bronx, N.Y. 10475 U.S.A.

Tel. (212) 994-6600 Telex 125091

\*Minimum billings \$25.00, add shipping charge \$2.00 New York State residents add applicable tax



Thinnest Solar Alarm

Chronograph Available at This Low Price!

\$4488

12/24-Hour Quartz Alarm Chronograph

Now with fashionably thin styling, long-lasting solar power, 12- or 24-hour selection, alarm and full

- Famous Quartz Accuracy to ± 5
   Seconds a Month
   Built-in Electronic Calendar
- Night Light for Evening Viewing Constant LCD Display Day of the Week Indicator
- Easily Adjusted "Snap" Type
  Bracelet

Solar Power is now combined with remarkably thin styling and famous quartz accuracy in our best selling 12 24-Hour Alarm Chronograph A combination that Seiko and Citizen can't match. even at \$200 more!

#### See the value you get for only \$44.88

- 24-Hour Alarm Pleasant, but effective, alarm can be preset for any minute of day or night. Constantly read indicator lets you. hen it's set
- know when it's set 

  12/24-Hour Selection You get conventional 12-hour time or 24-hour military time at the touch of buttons. Switch back and forth as often as you choose. Or, leave it on 12- or 24-hour time for as long as you want. A must for pilots, military personnel or anyone who needs the option of 12 or 24 hour time. Powerful Solar Recharger—Fully recharges itself even in artificial light Power that's guaranteed for three full years with life expectancy of many more. No more troublesome battery charges!

life expectancy of many more no more than considerates!

Full 12-Hour Chronograph — With 1/10 second precision, add time and lap time. Add time lets you time everything from a telephone call to a trip up to 12 full hours. Lap time lets you time each component within an event I Ideal for production manifestation. agers, coaches, sports fans, anyone with a critical time depen-



- Continuously Shows:
  Hours, Minutes and Seconds
  Day of Week Flag
  AM/PM Notation in 12-Hour
- Quartz Accuracy to ±5 seconds a month
- Month, Day and Date at the push of a button



#### COMPARE THINNESS!

Thinnest Solar Alarm Chronograph available at this low price

\$250	10 5 mm
\$255	11 0 mm
\$t25	12 0 mm
\$44.88	9 5 mm
	\$255 \$125

Handsome Styling — Crafted, quality stainless steel back and bracelet Optional goldtone model now available with 3 micron quality gold plating at \$49.88
15-Day No-Risk Trial — Try it for 15 days, if you're not completely satisfied with its quality and features, return it to us for a prompt refund of your purchase price. In addition, there's a full One-Year Manufacturer's Warranty against defective parts and workmanship.

workmanship
Easy To Order. Just call our toll free number below, or fill in the
convenient order form. Order yours today!

#### MEDIA MARKETING, INC.

10155-9 Plano Road, Dallas, TX 75238

Name	
Address	
City	
State Check or money order enclosed For even faster service, charge to Master Charge Visa Expires	
Account #	
Signature	

**ORDER TOLL FREE 1-800-527-7066** 

in Texas Call 1-214-349-3120

**LETTERS** 

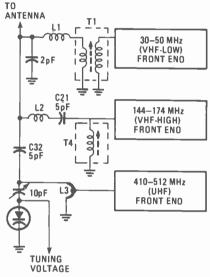
continued from page 22

possibility of electromagnetic energy moving at a speed greater than light why don't they ask about electric and magnetic fields separately? After all it is very easy to divert a magnetic field alternately between a longer and a shorter magnetic path. Then if E=mc2 and c varies we can get energy by changing c instead of m with fission or fusion. Since c is a squared term, that method would be far more efficient than fission or fusion and there would be no detrimental radiation.

JOHN W. ECKLIN Alexandria, VA

#### **0000PS**

In our October issue, readers saw a reference to "Figure 2" on page 116 (Communications Corner), and a few lines below were asked to turn to page 122. Alas, Fig. 2 was inadvertently mislaid when we made up page 122. Here is the missing figure.



In our October issue, Figure 19 on page 93, in the story "Unicorn Robot," is shown without dimensions. Here is the correct Fig.

#### **CABLE TV**

Congratulations on your editorial in the August issue, in which you remind us that the same logic that caused the FCC to require access to sales and service on telephone equipment and independent interconnect companies should also apply to cable TV

Since day one, the National Association of Television and Electronic Servicers of America (NATESA) has been in the forefront of actions to assure that independent electronics' technicians have earned the right to install sets on cable-TV systems. Thus far, to assure that right has required that each franchise had to be treated separately. Advance technology now indicates that cable TV may move ahead much faster; thus, the need for a uniform ruling on the rights of independent servicers is clearly in order.

We shall therefore renew our plea to the FCC for a decision regarding our rights without delay.

Again, congratulations. FRANK J. MOCH **Executive Director, NATESA** Chicago, IL

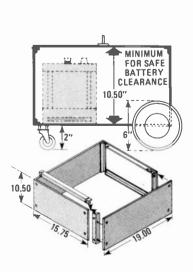
#### MORE ABOUT ETCHANT DISPOSAL

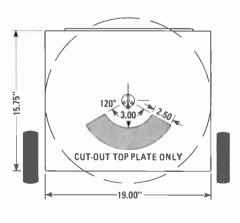
Robert K. Deunk's scathing attack on one of my PC etchant disposal methods was totally unwarranted (Letters, May 1980 issue.). He predicted grave consequences if sodium carbonate is added directly to the expended etchant, which he calls a "strong" acid. If Deunk had done his homework he would have realized that fresh, undiluted ferric chloride etchant contains less than 6% acid (HCI), a relatively weak solution in chemical terms.

A six percent solution of HCl is hazardous to the eyes and skin but is far too weak to cause the predicted violent reaction even if a large amount of sodium carbonate were added en masse to pure etchant. The recommended procedure of diluting the expended etchant with water and adding the sodium carbonate slowly is to control foaming, not because of an overheating problem. The method is both safe and convenient

L. SCOTT HOFER Federal Way, WA

R-F






**ALL DIMENSIONS** IN INCHES

#### Problem:

Build an oscilloscope light enough to carry in the field, yet sophisticated enough to use in the repair shop. And bring it in at under \$600.

Solution: Non-Linear Systems' MS-230. A 3 lb. 10 oz. miniscope.



At 3 lbs. 10 oz., the MS-230 is the lightest miniscope around. Now you can take the scope to the problem. Or bring the problem to the scope.

It's easy to get carried away with the MS-230. Our remarkable, new 30-megahertz, battery-operated, dual-trace miniscope. At 3 lbs. 10 oz., it's the smallest, lightest miniscope in the field today. Suddenly, portability's not a problem anymore.



On a benchtop or a belt, over a shoulder or in a tool kit, the MS-230's ready to go.

Sets up shop. Makes housecalls. The state-of-the-art MS-230 is at home anywhere there's a need to accurately test or measure electronics equipment.

TV repairmen find it works

wonders in the field. Tuck it in the tool kit, sling it over a shoulder or slip it on a belt, and it's ready to make a quick on-site diagnosis.

It's a great benchmate in the shop, too. Checks distortion, compares circuit inputs and outputs, finds faulty components. All with equal ease. And the MS-230 is so compact it doesn't clutter up the work area.

What's more, the versatile MS-230 is perfect for servicing microcomputer systems, maintaining avionics equipment and diagnosing sophisticated medical equipment.

A trio to pick from. If your work demands an oscilloscope that handles virtually all normal applications with unblinking accuracy, we've got your number. The MS-230. A superb value at \$598.15.

We also make miniscopes to match other budgets and needs. Take the MS-215, for example. It's a 15 MHz, dual-trace scope priced

at \$465.45. Or the MS-15, 15 MHz, single-trace at \$349.80.

And each model is available with optional accessories to help you get the job done. Like a 10:1, 10 megohm probe and leather carrying case with shoulder strap and belt loop.

When it comes to portable, affordable, accurate miniscopes Non-Linear Systems leads the way.

#### MS-230 at a glance

Deflection Factor:

Input Impedance:

Vertical Bandwidth: 30 M

10 mV/div to 50 V/div, 12 calibrated ranges 1 megohm in parallel

with 50 pF
Time Base: 0.05 µSec/div to

0.2 Sec/div, 21 calibrated ranges

Horizontal Bandwidth: 200 kHz Trigger Modes: Automatic, Internal,

External and Line
Power Sources:

Internal: Rechargeable lead acid batteries
External: 115 VAC or 230 VA

115 VAC or 230 VAC, 50-60 Hz via plug-in transformer

Size: 2.9" H x 6.4" W x 8.6" D (74 mm x 163 mm x 218 mm)

Weight: 3 lbs. 10 oz. (1.65 Kg)

**Get the word on us.** Non-Linear Systems has been intelligently innovating in the digital testing industry for nearly three decades. From the introduction of the first digital voltmeter to breakthrough products like the MS-230.

To get the whole story, from product facts to philosophy, write for our free 1980 Catalog today. Non-Linear Systems, Inc., Box N, Del Mar, California 92014. Telephone (714) 755-1134, TWX 910-322-1132.



#### Non-Linear Systems, Inc.

Specialists in the science of staying ahead.

€ 1980 Non Linear System. Inc

	Non-Linear Systems, Inc. Box N, Del Mar, Califomia 92014
	Please send me your fre <b>e</b> 1980 Catalog.
-	Name
	Company
1	Phone
i	Address
1	City
i	StateZip
ì	

## equipment reports

#### Heath Co. Model IM-2215 Portable Digital Multimeter



#### **CIRCLE 50 ON FREE INFORMATION CARD**

THE MODEL IM-2215 31/2-DIGIT LCD HAND-HELD digital multimeter is Heath's latest entry into the DMM arena. The operating controls are mounted along the side of the case, in a design that has been popularized by many manufacturers recently. The IM-2215 is available only

Our test sample, however, was received factory assembled and we therefore cannot comment on how difficult it would be to assemble. Since it was pre-wired, the calibration was also done at the factory. There are built-in references for use in the calibration of the multimeter. However, if you have access to labgrade equipment for the calibration procedure, you can improve the accuracy of the IM-2215. According to the specifications provided, that difference is quite small and in most cases can be ignored. For instance, using laboratory standards it is possible to attain an accuracy of ±.25% of reading +1 count. Using Heath's built-in references it is possible to set your meter to an accuracy of  $\pm .35\%$  of reading +1count. Those settings are for the DC voltage ranges but the same basic variation is carried throughout the specifications. In practice, there are few times when more accuracy is needed than what can be found in the Heath IM-2215.

All readings are displayed on a large-sized LCD (Liquid Crystal Display) which can be easily seen from at least 10 to 12 feet away. The digits are approximately 1/2-inch in height and about 1/4-inch wide. The use of LCD readouts allows long battery life, especially important for field work. Speaking of battery life, typically a carbon-zinc battery can be expected to provide 100-150 hours of operation, while an alkaline unit will provide in the neighborhood of 200 hours. In either case, there is a LO BAT indication displayed on the LCD when 80% of the battery life has been consumed. That warning will mean that there should be at least 20 hours of operation still possible with the present battery. Of course, it will depend upon the type installed so that is a minimum amount of operating time.

Heath has provided built-in safeguards to prevent damage to the IM-2215 when the input is subjected to overloads. Those protective devices will prevent damage within certain specified limits. The limits are listed as 1000 volts DC, 750 volts AC on all voltage ranges of the DMM. To that guy who always decides to check voltages while the meter is still set up to continued on page 32

# Reaching is Easier than Searching

The following Organizer Kits are available from stock!



1/4" O.D. Round (Threaded) Standoff **Brass Nickel Plated** Assortment of 1500 pcs.
In %", %", %", %" and 1" lengths

With thread sizes of 4-40, 6-32 and 8-32 100 pcs. of each size complete with cabinet \$140.00 KIT NO. STR-15

1/4" O.D. Round (Threaded) Standoff Aluminum Iridite Finish Assortment of 1500 pcs. in ½", ¾", ¾", ¾" and 1" lengths. With Thread sizes of 4-40, 6-32 and 8-32. 100 pcs of each size complete with cabinet KIT NO. STR-35 \$140.00



1/4" O.D. Round (Clear) Spacer **Brass Nickel Plated** Assortment of 1500 pcs in %", %", %", %" and 1" lengths With clearance holes for #4, #6 and #8 100 pcs of each size complete with cabinet KIT NO. SPR-13 \$110.00



Assortment of 1500 pcs in %", %", %", %" and 1" lengths With clearance holes for #4, #6, and #8 100 pcs of each size complete with cabinet KIT NO. SPR-34 \$110.00



ideal for Engineering Labs, R&D Facilities, Workshops and Repair Shops. Avail yourself of all the practical sizes & types of spacers and standoffs and maintain a neat complete inventory of the most frequently used parts in your day-

to-day operations.

Your choice of "8" different kits of the most popular spacers and standoffs. An assortment of various sizes and styles in Brass, Aluminum and Nylon with tapped or thru-hole. Metal cabinet is designed to be stacked upon one another or can be walf mounted. Clear plastic drawers are labeled for easy identification.



Assortment of 1500 pcs in \4", \3", \5", \4" and 1" lengths With thread sizes of 4-40, 6-32 and 8-32 100 pcs, of each size complete with cabinet KIT NO. STH-14 1/4" HEX (Threaded) Standoff

Aluminum Iridite Finish Assortment of 1500 pcs in 1, 1, 1, 1, 2, 3, and 1" lengths With thread sizes of 4-40, 6-32 and 8-32 100 pcs of each size comple KIT NO. STH-22 \$145.00

1/4" HEX Male/Female Standoffs **Brass Nickel Plated** Assortment of 750 pcs. in ½", ½", 1", 1½", and 1½" lengths With thread sizes of 4-40, 6-32 and 8-32 50 pcs of each size complete with cabinet. KIT NO. STH-19 \$150.00

1/4" Round (Clear) Spacer Nylon 6/6 Assortment of 1500 pcs. in %", %", %" and 1" lengths With clearance holes for #4, #6 and #8. 100 pcs. of each size complete with cabinet. KIT NO. SPR-8 \$70.00



49 BLEECKER ST., NEW YORK, N.Y. 10012 (212) 475-4600 CABLE-KEYELCO NYK TWX: 710-581-2861

# Non-Linear Systems introduces the 2 lb. 4 oz. test lab.



The new Touch Test 20 DMM weighs only 2 lbs. 4 oz. Yet it puts twenty key test functions at your fingertips. Plus exclusive light pressure touch function selection. Shown from above on leather shoulder sling (optional).

Introducing the remarkable Touch Test 20. Now, with its 20 key test functions at your fingertips, (plus the ability to measure 10 electrical parameters and 44 ranges) you can take one lab to the field instead of a cumbersome collection of individual testers.

Another bright idea. The Touch Test 20 is the only DMM with light pressure touch function selection. No more dials to fiddle with. Instead, an LED shows the function you choose. And when you switch, you get an audible bleep and a visual blip to let you know.



Operation's a snap. A light touch chooses the function. An LED shows it.

Functional. Not gimmicky. We believe that in DMM design, form should follow function. For example, it's rare that a DMM is used hand-held. Usually it's placed so the operator's hands are free to manipulate the test leads and the equipment being tested. That's why we developed the Touch Test 20 — to fit where and how it would be used. The result is the

most innovative portable/benchtype multimeter in the industry today.

Small wonder. The Touch Test 20 is designed specifically for mainline electronics measurement and testing. It checks AC and DC voltage, AC and DC current as well as resistance. Analyzes temperature in Celsius and Fahrenheit. Measures conductance and capacitance. It also performs diode/transistor and continuity tests. All with the accuracy that's synonymous with the name Non-Linear Systems.

**Shop-proven. Field-proven.** The Touch Test 20 is ideal for benchtop use. The large, 0.55-inch LED numbers make it easy to read. And its dial-free, light touch selection system prevents the unit from skittering across the tabletop. Light and versatile, it's the perfect, portable road lab, too.

The Touch Test 20 comes with test leads, temperature probe and resistor/capacitor test adapter. It features automatic polarity and overload indication plus in-circuit test capabilities. The Touch Test 20 is available in two models—rechargeable battery or line operated. All parts and labor are guaranteed for a full year. And each model is available with optional accessories like a leather carrying case with shoulder strap and belt loop, to help you get the job done.

#### Touch Test 20 at a glance

#### Measurements 10 µV to 750 VRMS, 6 ranges. AC Voltage DC Voltage $10 \,\mu\text{V}$ to $1000 \,\text{VDC}$ , $6 \,\text{ranges}$ . AC Current 10 µA to 10 A, 4 ranges. DC Current 0.01 µA to 10 A, 7 ranges. 10 milli $\Omega$ to 20 meg $\Omega$ . Resistance 7 ranges. -40°C to 150°C. -40°F to Temperature 302°F, 2 ranges Conductance 0.01 nS to 200 nS (equivalent to 5 megohms to 100,000 megohms) 2 ranges. 1 pF to 200µF, 6 ranges. Capacitance Diode and transistor junctions Diode in conducting and nonconducting directions. Continuity Audible signal 2.9" H x 6.4" W x 7.5" D (74 mm x 163 mm x 191 mm) 2 lb. 4 oz. (1.02 kg) Weight \$425.00 with batteries Price \$399.50 without batteries

8 DMMs. One right for you. Non-Linear Systems also offers eight other outstanding digital multimeters. Trim and low-priced, each of our three, three and one-half and four-digit DMMs is a performance and value-packed instrument.

**Get the word on us.** NLS has been intelligently innovating in the digital instrument industry for nearly three decades. From the introduction of the first digital voltmeter to breakthrough products like the Touch Test 20.

To get the whole story, from product facts to philosophy, write for our free 1980 Catalog today. Non-Linear Systems, Inc., Box N, Del Mar, California 92014. Telephone (714) 755-1134, TWX 910-322-1132.



#### Non-Linear Systems, Inc.

Specialists in the science of staying ahead.

1	004
į	Non-Linear Systems, Inc. Box N, Del Mar, California 92014.
	Please send me your free 1980 Catalog.
i	Name
1	Company
	Phone
	Address
	City
1	State Zip

# THESE ARE NOT HOME-MADE TRAINING DEVICES. THESE ARE PRODUCTION MODEL MICRO-SYSTEMS. NO OTHER HOME STUDY SCHOOL OFFERS THEM EXCEPT NTS.



# 2-Meter FM Transceiver

IN FACT, NTS ELECTRONICS PROGRAMS INCLUDE THE **WIDEST ARRAY OF SOLID-STATE** and digital equipment ever Offered by any home study school.

Now, for the first time, you can learn all about microcomputers by working with your own production model at home. We'll explain the principles of troubleshooting and testing this remarkable instrument and, best of all, we'll show you how to program it to do what you want.

It's the perfect opportunity for you to learn BASIC high level language programming and assembly

language programming.

Then, to learn how to localize microcomputer problems and solve them, you'll experiment and test with a digital multimeter and other testing gear.

But most important, you get to assemble and work with today's most sophisticated microcomputers, not home-made training devices. We believe this makes learning a lot more relevant and exciting.

In fact, production-model equipment is featured in all NTS electronics programs.

Our Color TV servicing program boasts the NTS/HEATH digital color TV (25" diagonal) you actually build and keep.

In Communications Electronics you'll build and keep an

NTS/HEATH 2-meter FM transceiver, along with digital multimeter and service trainer.

Whichever NTS electronics program you choose, you can count on working with much the same kind of equipment you'll encounter in the field.

Find out more in our full color catalog on the program of your choice.



NTS also offers course in Auto Mechanics, Air Conditioning and Home Appliances. Check card for more information.

- The NTS/HEATH H-89 Microcomputer features floppy disk storage, "smart" video terminal, two Z80 microprocessors, 16K RAM memory, expandable to 48K. Available in NTS's Master Course in Microcomputers.
- 2. The NTS/Rockwell AIM 65 Microcomputer A single board unit featuring an on-board 20 column alphanumeric printer with 20 character display. A 6502-based unit 4K RAM, expandable. Available in NTS's Microprocessor Technology Course.
- 3. The NTS/KIM-1 Microcomputer A single board unit featuring a 6 digit LED display with an on-board 24 key hexadecimal calculator-type keyboard. A 6502 based microcomputer with 1K of RAM memory, expandable. Available in NTS's Master Course in Electronic and Industrial Technology.

NO OBLIGATION. NO SALESMAN WILL CALL. APPROVED FOR VETERAN TRAINING



4000 SO, FIGUEROA ST., LOS ANGELES, CA. 90037

NATIONAL TECHNICAL SCHOOLS Dept. 206-110 4000 South Figueroa Street.

Los Angeles, California 90037

Please rush FREE color catalog on course checked below

- ☐ MicroComputers/MicroProcessors ☐ Communications Electronics
- Digital Electronics
- Industrial Technology
- ☐ Auto Mechanics ☐ Air Conditioning ☐ Home Appliances ☐ Color TV Servicing

Name	 Age	
	3	

Address		
Ant	City	

State	Zip

☐ Check if interested in G.I. information. ☐ Check if interested ONLY in classroom training in Los Angeles.





## CURRENT GUN plus

# SELF-CONTAINED 31/2 DIGIT LCD READOUT

**Hand-held Non-contact Current Meter** 





Now the famed Bell Current Gun probe goes a giant step further, and puts the "answer" right in your hand with a built-in readout. Reads dc to 400 Hz from 0 to 200 A. Features automatic reading hold. Has output for use with scope. Utilizes principles tried and proven in Bell's broad line of Hall effect current measuring instruments.

Request full specs, or order direct. Send check or company P.O. for \$249 (plus \$3.50 shipping) to F.W. Bell, 6120 Hanging Moss Rd., Orlando, FL 32807.





CIRCLE 77 ON FREE INFORMATION CARD

#### **EQUIPMENT REPORTS**

continued from page 26

read resistances: Take heart: you can now apply as much as 300 volts AC or DC to any of the resistance ranges without damage. Those figures are taken from the Heath manual and no attempt was made to verify their accuracy. The current ranges are also protected by a combination of clamp diodes and a fuse.

Whenever there is an overload, or when an overrange condition occurs, the display will show only the most significant figure ("1" in the leftmost position) and all other digits will be blanked out. That same overrange indication will be displayed when a resistor being checked is higher in value than the setting selected by the range switch. The fact that an overrange indication is being displayed, however, does not mean that the instrument is being damaged.

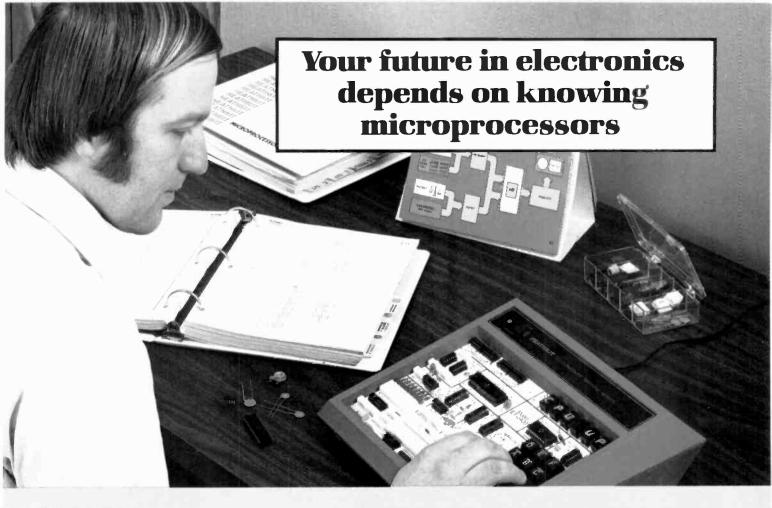
The input connections to the meter are made using the conventional banana plug and jack system. That means that you may still make use of any special test leads you may have already constructed for your old, reliable, analog meter because most of them have used that series of connectors. The leads supplied are of fine quality and are long enough for nearly any normal servicing operation. The leads are coded red and black in the normal fashion, and the black lead is fitted with an alligator clip on the free end, as is often the case. Three jacks are used for connection.

Physical measurements of the IM-2215 are 2"H  $\times$  3"/4"W  $\times$  7"/2"L (5.1  $\times$  8.3  $\times$  19.1 cm), which makes it easy to hold in one hand while using your other hand to attach the probes to a circuit. The range switches are easily operated with the same hand that is holding the unit. There are eight push-type switches, located along the left side of the DMM and recessed slightly to prevent them from being damaged or bent. The tip of the thumb can be used to push the selector switch and still allow the other fingers to maintain a firm grip on the case. (In case one is left-handed, the tip of a finger can be used to select the proper range.)

The selector switches are arranged in a convenient manner. The switch nearest the input jacks is the one that selects the ohmmeter function or the current/voltage scales. The actual choice of current and voltage is made by the connection of the input leads in the proper jacks. By the way, the current ranges are called-out on the panel by a pink background while the voltage sections are highlighted in blue. A green-colored background is used to highlight the ohms ranges.

Other physical features of the Heath *1M*-2215 include a display that is tilted forward slightly with respect to the main body of the unit. That feature aids in allowing better visability of the readout when the case is lying flat on the workbench. If a steeper angle is required for viewing, there is a bail-type stand attached to the rear side of the case. That stand allows the unit to be placed at an approximately 45-degree angle with reference to the bench's surface.

Ranges include four current choices from 2 mA to 2000 mA, AC and DC. The five voltage ranges cover from a low of 200 mV to 1000 volts on DC. AC voltage measurement is limited to a maximum of 750 volts. The resistance ranges include a low range of 200 ohms full scale and a maximum of 20 megohms full scale. The resistance measurements are spread over six ranges. The top switch on the front continued on page 36



To advance in the electronic-oriented world of today—and tomorrow—you need to understand microprocessors. Now, Heath/Zenith Educational Systems brings everything together in one complete, easy-to-follow self-instructional course on microprocessors—so you can gain the knowledge needed to secure your future in electronics.

**Heath/Zenith's Microprocessor Course** — as does every program in the Heath/Zenith Electronics Education line — reinforces each concept FOUR ways:

- 1. You READ clear, concise text material.
- 2. You SEE large, colorful visuals.
- 3. You HEAR audio cassette tapes which reinforce material presented in the text material and visuals.
- You PERFORM programming and interfacing experiments, which give you hands-on experience in programming and interfacing microprocessors.

**Sixty-two different electronic components** are included, to make the Heath/Zenith Course an even better value. These parts are used in the hands-on programming and interfacing experiments.

The Heath/Zenith Microprocessor Course is backed by a Microprocessor Trainer, used to perform the experiments. Based on the popular 6800 microprocessor, this Trainer functions as a miniature digital computer. Built-in 1K ROM monitor program controls operation. Six-digit LED display provides address, data readout.

In the experiments, you work with actual components — to gain hands-on experience and confidence, and to make learning more effective.

Here is what you will know when you finish this easy-to-learn course:

**Programming** — including branching, algorithms and flow-charting.

The 6800 Microprocessor — including architecture, instruction set, addressing modes and interrupts.

Interfacing — with ROM, RAM, displays and switches, D/A and A/D converters; using the Peripheral Interface Adapter (PIA).

Number Systems and Codes, Microcomputer Basics and Computer Arithmetic.

**Turn to pages 74 and 75** of the latest Heathkit Catalog for full details on the Microprocessor Course and Trainer — and our complete line of top-quality Heath/Zenith Courses.

If you don't already have a Heathkit Catalog, send for your free copy at one of the addresses below. Or pick up your copy at the nearest Heathkit Electronic Center\* in the U.S. and Canada, where Heath/Zenith Educational Courses are displayed and sold.





Start on the road to your future in electronics with the award-winning Heath/Zenith Microprocessor Course.

Don't wait until tomorrow for knowledge you can learn today.



#### **Educational Systems**

Dept. 020-713, Benton Harbor, MI 49022

In Canada: contact Heath/Zenith Educational Systems, 1480 Dundas St. E., Mississauga, Ontario LAX 2R7

Also at Heathkit Electronic Centers from coast-to-coast.

(\*See the white pages of your phone book for the location nearest you. In the U.S., Heathkit Electronic Centers are units of Veritechnology Electronics Corporation.)

# RADIO-ELECTRONICS

# Sabtronics Hand-held Digital Multimeters Having such excellent instruments makes it tough to explain our low price.



Accurate performance you can rely on, time after time. That's what you expect from a quality DMM. But don't expect to pay as much for it any more. Because now Sabtronics brings you top quality DMMs with more features and better accuracy than other comparable units on the market today. And ours cost surprisingly less!

We cut the price. Not the quality.

What you get is a precision crafted instrument that features single-chip LSI logic, as well as a laser trimmed resistor network. And a stable band-gap reference element ensures better long-term accuracy. Basic DCV accuracy is 0.1%. The Model 2035A gives you 32 measurement ranges and 6 functions. The Model 2037A has an additional temperature measurement function and comes complete with a sensor probe.

First in features. First in price.

Both models feature touch-and-hold capability with the optional probe—it's so convenient, you'll wonder why the expensive models don't have it yet! And two-terminal input for <u>all</u> measurement functions—this eliminates lead switching and makes your job easier.





Of course, auto zero, auto polarity and overload protection are standard. And you get 200 hour operation from a single 9V transistor battery. A low battery indicator warns you of the last 20% of battery life. And the big, sharp LCD readouts allow easy viewing in bright sunshine or low ambient light. Built-in calibration references let you calibrate the unit any time, any place.

You can buy Sabtronics multimeters assembled or in kit form with simple step-by-step instructions.

Why the low price?

We sell what we manufacture, directly to <u>you</u>.

Send in the coupon and order your new digital multimeters now. Credit card holders may call.

**BRIEF SPECIFICATIONS** 

DC Volts:  $100\mu$ V to 1000V, 5 ranges; AC Volts:  $100\mu$ V to 1000V, 5 ranges; DC Current:  $0.1\mu$ A to 2A, 5 ranges; AC Current:  $0.1\mu$ A to 2A, 5 ranges; Hi-Ohms:  $0.1\Omega$  to  $20M\Omega$ , 6 ranges; Lo-Ohms:  $0.1\Omega$  to  $20M\Omega$ , 6 ranges; Lo-Ohms:  $0.1\Omega$  to  $20M\Omega$ , 6 ranges; Temperature:  $-50^{\circ}$ C to  $+150^{\circ}$ C ( $-58^{\circ}$ F to  $+302^{\circ}$ F), 2 ranges (Model 2037A only); Dimensions:  $3^{1}/2^{"}$  wide X 6¾" long X 1¾" deep (89 X 171 X 36mm); Weight: 11 oz. (excl. battery); Overload Protection: 1000V DC or AC peak all voltage ranges, 250V DC or AC peak all Ohms ranges, 2A/250V fuse all current ranges.

Making Performance Affordable



Sabtronics International, In	c. 5709 N. 50th Street. Ta	mpa FL 33610 (	813) 623-2631
Please send me the following	o., 0700 71. 00111 011001, 70	pa, , c 000 io, (	010/020 2001
_	ultimeter kit(s) @ \$74.95 each		\$
Model 2035A Hand-held M			\$
Model 2037A Hand-held M			\$
Model 2037A Hand-held M			\$
THP-20 Touch-and-Hold Pr			\$
Shipping and handling @ \$	5.00 per instrument*		\$
For delivery in Florida, add	4% Sales Tax		\$
10% deposit for C.O D. ord	ers		\$
enclose 🗆 check 🗆 money orde	er (Allow 2 to 3 weeks for person	nal checks to clear )	
harge.  Visa  Master Charge	9		
ccount No		Exp. Date	
lame			
		<u> </u>	
ddress			
City	State	ZIP	
Continental U.S. only. AK, HI & I	PR \$6.00 Canada \$7.50: overse	as air mail \$21 00	R

# A superb frequency counter is frequently not counted-just because it doesn't have a high price-tag.



The truth is, our 8000B 1 Gigahertz is an excellent counter. In fact, it's preferred by many engineers, technicians, and electronic enthusiasts. Not a single competitor on the market today can surpass our price/performance ratio.

And we've deliberately kept our prices down. First, we've refused to join everybody else in their high mark ups. Instead of "charge what the market will bear," for us it's "charge a fair price." Second, we sell what we manufacture, directly to you. So extra costs of extra steps are automatically eliminated. Third, we have to build a lot of frequency counters to meet the demand. Because we do sell so many, we don't have to charge a high price to make a profit.

And about quality . . . Sabtronics frequency counters always have the most innovative features available. For example, our 8000B 1 Gigahertz Frequency Counter has a 10 Megahertz precision crystal timebase. But most important, the 8000B, using the most advanced LSI circuitry, has a guaranteed sensitivity of 30 millivolts up to 1 Gigahertz, with 20 millivolts typical. The three-stage differential amplifier IC makes this possible. Altogether, the 8000B uses only 6 IC's, making the chance of failure virtually nonexistent.



VISA

Three selectable gate times provide the measurement speed you need — and greater resolution. The resolution is further enhanced by our counter's 9-digit display.

Like the 8000B, Sabtronics' 8610B is a high-quality precision frequency counter. It features only 4 IC's, and offers a frequency range up to 600 Megahertz.

The cases of both counters are high strength impact-resistant ABS plastic. Elegant but very rugged. Sabtronics doesn't believe in skimping on the high quality construction that brings excellent performance. But we're not about to charge a high price just because we could get it!

Send in the coupon and order your new frequency counter now. Credit card holders may call.

**BRIEF SPECIFICATIONS:** 

Frequency Range: 10 Hz to 1 GHz (Model 8000B), 10 Hz to 600 MHz (Model 8610B); Timebase: Frequency: 10 MHz, Stability: ± 1 ppm (20 to 40C°.), Aging Rate: < 1ppm/year; Sensitivity (adjustable): Input A < 15 mV to 100 MHz, Input B < 30 mV, 100 MHz to 1 GHz (Model 8000B), < 30 mV, 100 MHz to 600MHz (Model 8610B); Gate Times: .1 sec., 1 sec., 10 sec.; Resolution: 0.1 Hz to 10MHz, 1 Hz to 100 MHz, 10 Hz to 1 GHz; Display: 9-digit LED 0.4"; Power Requirements: 4.5 to 6.5 VDC (4 C-cells) or optional AC adapter; Dimensions: 8" wide X 6.5" deep X 3" high (203 X 165 X 76 mm), 1.3 pounds (590 g) excluding battery.

Making Performance Affordable

sabtronics &
--------------

INTERIVATION	DIVALING.
Sabtronics International, Inc., 5709 N. 50th Street, Tampa, FL 33610, (813 Please send me the following	\$
Address	
CityStateZIP	
*U S only Canada \$7 50, overseas air mail \$25 00	RE
Lananaanaaanaaanaaaaaaa	

NOVEMBER 1980

#### **EQUIPMENT REPORTS**

continued from page 32

panel is the AC/DC selector, and the on/off switch is located on the left side of the case for ease in turning the unit on or off with the DMM being held in the one hand.

Testing diodes and transistors has been considered and the 2K, 200K, and the 20 Meg ranges contain terminal voltages in the .800 to 1 volt range which is sufficient to turn-on most solid-state devices. The balance of the resistance ranges will not provide enough current to cause a diode to conduct and therefore are handy for making in-circuit measurements.

All in all, when it comes to digital multimeters, the *1M-2215* is hard to beat especially for the price. The large digits, coupled with a 3½ digit resolution, and the accuracy that is built into the Heath portable DMM should provide the professional service technician, maintenance worker, or serious hobbyist with a measuring capability in excess of his normal needs.

A heavy leather carrying case is available that allows the unit to be carried on your belt. Line-voltage operation is also possible with an optional AC adaptor. Two AC adaptors are available for either 120-volt or 220-volt use.

The 1M-2215 sells for \$94.95. The model PS-2350 adaptor for 120-volt operation sells for \$4.95 while the 220-volt model PS-2450 adaptor costs \$14.95. The handsome leather carrying case sells for \$14.95.

The rugged-looking 1M-2215 should be able to stand up to anything in its price range. The calibration on the unit tested was well within the published specifications. No deviations were noticed. The instruction manual is repre-

sentative of all Heath manuals in that they are construction manuals, service manuals, user's manuals, and theory-of-operation manuals all combined into one booklet. Since there are many charts showing how to construct and assemble the unit, identifying the parts and their locations should not be difficult if that issue should arise. Parts and service (if needed) are also readily available from the Heath Company, Benton Harbor, MI 49022.

#### B&K-Precision Model 820 Digital Capacitance Meter



#### CIRCLE 101 ON FREE INFORMATION CARD

THE B&K-PRECISION DIVISION OF THE DYNAscan corp., 6460 West Cortland St., Chicago, IL 60635, has proudly issued a new test instrument. It's a portable digital capacitance meter. With a 4-digit LED display and ten ranges, the model 820 will read capacitance directly over a range that really amazed me. The lowest is a 1,000 picofarad range (pF) with a resolution of 0.1 pF. The highest range is 1 Farad.

Being one of the older types who started in thinking that a "big capacitor" was about an  $8-\mu F$ , this simply boggles my mind. That is one million microfarads. Wow! It means that you can read the actual capacitance of any capacitor you're likely to find in electronic equipment, all the way from trimmers to filters.

You can read the total capacitance of a piece of coaxial cable, or read the stray capacitance between conductors on experimental or production type boards, or anything else that calls for direct reading of capacitance. Circuits that require two precisely matched capacitors are a snap with this instrument.

The test hookup is about as easy as you can get. There is a special socket with slots and spring-loaded contacts on the front panel. All capacitors with leads can be checked by pushing the leads into the slots. Polarity should be observed, although with good electrolytics I didn't see any difference when I reversed them. For others, there's a pair of banana jacks that can be used with test-leads. To check very small capacitors with the test leads, accurately, you can zero out the capacitance of the leads with the zero-adjust control. That is also used to set up the display to zero, for maximum accuracy. Those, and a switch, and that's all the controls—except for the range switch.

This is a 10-position type, calibrated in a 10-100-1,000 sequence. The lowest is the 1,000 picofarad range. Then three nanofarad ranges, 10, 100 and 1,000 nF, then three microfarad ranges ( $\mu$ F) and then the last three, calibrated in millifarads (mF), up to the 1,000 mF range or one Farad. (A word of caution to

# Now-two RCA replacement guides custom-tailored to fill your solid state replacement needs!

the oldtimers like me, who were taught that one 'mfd' is a microfarad. The mF here is millifarad, or one thousandth of a Farad! Or, 1.000 microfarads.)

Display readout on all of the lower ranges is very fast. On the two highest, the 100 mF and 1,000 mF, a longer delay may be noted. However, I read some good-sized capacitors, and it didn't seem to be as long as the instruction manual indicated it would. If you get a delay, just clip the leads to the capacitor and wait. The manual cautions that on very large capacitors, the first reading may not be quite right. That's because of the long charging time and the fact that the capacitor may have been hooked up in the middle of the charge cycle. The second reading will be precise, so wait if you're critical. Overrange indication is shown by all of the digits going out except the bottom lines. A 'row of dashes' means switch to the next higher range.

The Model 820 is built in a neat plastic case, not much bigger than a DMM—so it really is portable. Power is from 4 C-size cells of any kind. If nickel-caduiums are used, they can be recharged by an optionally available charger. That plugs into a jack on the top of the case. It can also be used to check the battery voltage with non-rechargeable types. Battery life should be very good since the circuitry uses only minute currents and low voltages. It will work with voltages as low as 4.0 volts before the accuracy is affected. That is claimed to be 0.5% and I believe it. Checks out on our bench, anyhow.

All in all, a very useful and accurate little instrument, and one that should be ideal for any application in service shops, labs, production line and experimental work, and most especially in electronics schools. Evidently it's popular, for it took them almost three months to grab one off the production line (that wasn't already sold) so that I could get a sample to make these tests! The *Model 820* has a suggested retail price of \$155.

## Bearcat BC-211 Programmable Scanner



CIRCLE \*02 ON FREE INFORMATION CARD

PROBABLY IN NO OTHER AREA OF CONSUMER electronics has such a dynamic evolution of products been seen as in those using microprocessors. Cameras, TV tuners, home computers, stereo receivers, and many other appliances and conveniences are feeling the impact of digital technology.

One of the most dynamic and fiercely competitive markets is that of scanner radios. Pro-

grammable, crystal-less scanners have virtually wiped out crystal scanners except in low-cost pocket portables. Only a handful of scanner manufacturers remain, and Electra, manufacturer of the Bearcat line, is certainly a dominating trendsetter in the field.

Among a flurry of new Bearcat products to be released within the last year, the BC 211 is finally in production after several months advance advertising.

A look-alike to the venerable *model 210*, the *BC-211* is advanced over that earlier instrument. The *BC-211* has a typical sensitivity of .4 microvolt on both the low and high band. Frequency coverage on those two bands is 30-50 MHz and 144-174 MHz. UHF coverage is 420.475-512 MHz. Sensitivity is typically .6 microvolts on UHF.

Like its predecessors, pushbutton simplicity highlights the BC-211. Some of the more popular older features are still retained: automatic or manual squelch, rescan delay, random channel selection or automatic scan, lockout of temporarily unwanted channels, manual stepping through sequential channels, 12-volt DC/120-volt AC power options, and external speaker jack.

A few recently introduced features are also included: clock display including seconds, slow/fast search and scan rates, 18-channel operation, a search hold, and simplified search-limit programming.

There is no priority feature on the *BC-211*; probably that omission will not be missed by too many owners. The memory is volatile, and an internal battery must be provided to secure the memory during power outages. That minor inconvenience is certainly tolerable, since the

continued on page 38



To fill your solid state replacement needs, see your RCA SK distributor for copies of the 1980 RCA SK Replacement Guide, SPG-202Y and the 1980 RCA MRO Replacement Manual 1K6386.

SK Replacement Solid State

For a list of SK Series distributors write to Marketing Services, RCA Distributor and Special Products Division. P.O. Box 100, Deptford, N.J. 08096.

battery need be changed only infrequently

IF selectivity is a sharp 60-dB down for 25kHz adjacent channel rejection. Audio output is an ample 2 watts into 8 ohms, either internal or external speaker. Distortion is only 10% maximum at full output.

The size and weight are typical of the 200series:  $10^{3}/_{4} \times 3^{1}/_{2} \times 8$  inches; 5 pounds. The cabinet is still vinyl-clad steel (or painted texture, depending upon the particular run). Power required for the unit is 117 VAC at 20 watts, or 13.8 VDC at 9 watts.

An internal telescoping antenna is supplied, and is recommended for most metropolitan listening. For mobile operation, or if distant weak signals are to be monitored, a Motorola-type

The 14 modular units in the

are color-coded and cross-

indexed. Projects go faster,

starter packs. One for inte-

10 project booklet.

hooked.

For the beginner, there are two

grated circuits, one for discrete

components. Each has its own

Once you get into Hobby-Blox, look out. You're going to get

solderless, Hobby-Blox<sup>TM</sup> system

jack is supplied on the rear apron for connection of an external antenna.

The clock uses the 60-Hz time base of the AC line current; it is not operable in mobile applications. The clock is easily reset by direct time entry into the keyboard, and displays seconds as well as minutes and hours.

Microprocessors use a great deal of current in their operation. For that reason, if the scanner is to be left unplugged for more than 24 hours, the 9-volt battery must be removed. Even an alkaline battery will be virtually drained of its power after that length of time. The only purpose of the internal battery is to provide continuity in power to preserve instructions in the memory during brief power outages such as power-line dropouts.

It will not last indefinitely.

Occasionally, programmable scanners are

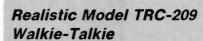
tricked by their own spurious signals (often called "birdies"). They may latch onto one while in the search mode looking for signals. Search may be quickly restored by pressing the search key.

Additionally, oscillator radiation will interfere with other nearby receivers, especially other scanners tuning the same frequency ranges as the BC-211. Some of the oscillations from the busy circuitry may be heard on shortwave and broadcast band radios as well.

As with all other Bearcat products, the BC-211 is warranted against defects for one year. An accessory mounting-bracket with accompanying hardware and wiring are included.

The accompanying manual is easy to understand. Once the basic function of the pushbuttons is grasped, the user will find that the radio very nearly works itself. Operation becomes quite automatic.

We may have a tendency to become somewhat numbed by the fast-paced release of products in a competitive market like scanner manufacturing. But keeping everything in perspective, this latest release from the Electra factory is nicely engineered, a hot performer, and competitively priced. The BC-211 programmable scanner has a suggested retail price of \$329.95. Manufactured by the Electra Company, 300 South of East County Line Road, Cumberland, IN 46229.





#### CIRCLE 103 ON FREE INFORMATION CARD

THERE ARE SEVERAL REASONS WHY FEW 5-WATT, 40-channel CB walkie-talkies are offered by manufacturers: battery consumption, high cost, relatively large size and weight, and limited range.

The model TRC-209 walkie-talkie by Realistic is an exception. The unit weighs in at 23/4 pounds and measures only 21/2 X 3 X 10 inches. It fits comfortably into an adult hand. While you hold it, your fingers press against a set of metal grounding panels; thus you are using your own body as part of the radiating system, which increases the transmitting range.

Standard "AA" batteries may be used to power the transceiver, but because of the high battery drain during transmission (nearly 11/2 continued on page 40



RADIO-ELECTRONICS

For a free catalog and the name of your nearest Hobby-Blox dealer, call Toll Free 800 321-9668. In Ohio call collect (216) 354-2101.

Patents Pending. ©AP PRODUCTS INCORPORATED 1980

A P PRODUCTS INCORPORATED 1359 West Jackson Street Painesville, OH 44077 [216] 354-2101

TWX: B10-425-2250
In Europe, contact A P PRODUCTS GmbH
Baeumlesweg 21 • D-7031 Weil 1 • W. Germany

Free Project-of-the-Month to Hobby-Blox purchasers! CIRCLE 12 ON FREE INFORMATION CARD

# Yesterday you could admire all-band digital tuning in a short wave receiver.\* Today you can afford it.



Tune in the Panasonic Command Series™ top-of-the-line RF-4900. Everything you want in short wave at a surprisingly affordable price. Like fluorescent all-band readout with a five-digit

frequency display. It's so accurate (within 1 kHz, to be exact), you can tune in a station even before it's broadcasting. And with the RF-4900's eight short wave bands, you can choose any broadcast between 1.6 and 31 MHz. That's all short wave bands. That's Panasonic.

And what you see on the outside is just a small part of what Panasonic gives you inside. There's a double superheterodyne system for sharp reception stability and selectivity as well as image rejection. An input-tuned RF amplifier with a 3-ganged variable tuning capacitor for excellent sensitivity and frequency linearity. Ladder-type ceramic filters to reduce frequency interference. And even an antenna trimmer that changes the front-end capacitance for reception of weak broadcast signals.

To help you control all that sophisticated circuitry, Panasonic's RF-4900 gives you all these sophisticated controls. Like an all-gear-drive

tuning control to prevent "backlash." Separate wide/narrow bandwidth selectors for crisp reception even in crowded conditions. Adjustable calibration for easy tuning to exact frequencies. A BFO pitch

control. RF-gain control for improved reception in strong signal areas. An ANL switch. Even separate bass and treble controls.

And if all that short wave isn't enough. There's more. Like SSB (single side pand) amateur radio. All 40 CB channels. Ship to shore. Even Morse communications. AC/DC operation. And with

AC/DC operation. And with Panasonic's 4" full-range speaker, the big sound of AM and FM will really sound big. There's also the Panasonic RF-2900. It has most of the features of the RF-4900, but it costs a lot less.

The Command Series from Panasonic. If you had short wave receivers as good. You wouldn't still be reading. You'd be listening.

Short wave reception will vary with antenna, weather conditions, operator's geographic location and other factors. An outside antenna may be required for maximum short wave reception.

Panasonic 
just slightly ahead of our time.

CIRCLE 41 ON FREE NFORMATION CARD

A!) heavy-duty alkaline or rechargeable nickelcadmium batteries are recommended (an optional charger is available).

The model TRC-209's 31/2-watts output provides considerably greater transmission range than that of most hand-held units; and for limited range and lower battery consumption, a slide switch selects reduced 11/2-watt power (at a saving of some 30% of current drain).

The two randomly selected units we tested showed very low output power; the cause was determined to be poor alignment in the driver and final output stages of the transmitter; a quick realignment by a licensed technician restored full output. It would be wise to request a wattmeter check before buying the unit.

In actual use, a center-loaded telescoping whip antenna is extended, the volume control is advanced about halfway, and the squelch is adjusted to remove background noise. When the transceiver is first switched on, a large LED display shows the channel selected; the display turns off automatically after about two seconds to conserve battery power. The display may be re-illuminated by pressing a small button next to the transmit bar or by changing channels, after which it will again turn off automatically.

The volume control is a little tricky to use. Once it is turned up far enough for a transmission to be heard, the slightest rotation of the control results in an enormous change in speaker output; add to that the fact that when the receiver is squelched, some audio hiss comes from the speaker regardless of the volume-control setting, and you have the perfect combination for missing a call. That will take some getting used to, but occasionally readjust the squelch to make sure that you can hear incoming signals and that the volume control has been set properly.

Because a separate electret-condenser microphone is built in well below the speaker, the model TRC-209 can be held like a telephone handset. Modulation is automatically adjusted to about 90% while the user is speaking in a normal voice two or three inches away. Audio quality is crisp and clear during both transmit and receive modes.

The receiver's specifications are impressive: sensitivity is 0.5 microvolts (10 dB S+N/N); and selectivity is ±3 dB at 6 dB down, thus resulting in an adjacent-channel rejection of about 90 dB. Squelch will trigger with signals as low as 0.5 microvolt.


The transceiver can be used either as a base unit or as a mobile rig by using an external 12-VDC power source. In a car, that supply would be provided by the battery bus (the model 270-1533, power cord is an optional accessory); while in a home or an office, an AC adapter (model 22-124, also optional) can provide the DC voltage. When an external antenna is used, an adapter will be required between the transceiver and a standard PL-259 coax

A 5-pin DIN microphone connector allows using an external push-to-talk microphone such as the Realistic model 21-1172.

A small meter indicates low battery voltage and relative output power; unfortunately, the meter does not double as an S-meter.

In sum, we rate the model TRC-209 as quite satisfactory where total portability is required. The transceiver should provide reliable communications for a camping trip or hunting expedition. The unit is available from local Radio Shack retail outlets, and costs \$169.95. For more information, write to Radio-Shack, 1300 One Tandy Center, Fort Worth, TX

#### Daiwa Models CS-201, CS-401 VHF Coaxial Antenna **Switches**



#### **CIRCLE 104 ON FREE INFORMATION CARD**

WHILE COAXIAL SWITCHES ARE PLENTIFUL in the CB antenna market, most of them decline rapidly in their frequency performance above 50 MHz or so.

With the proliferation of VHF/UHF radios, it is refreshing to know that a suitable coax switch has become available to handle those upper frequencies.

J. W. Miller (a division of Bell Industries). an old and respected name in amateur radio, is producing the Daiwa line of RF equipment. Two items in this line are the model CS-201 (two-position) and the model CS-401 (fourposition) coaxial antenna switches.


As soon as you unbox these switches, their difference from standard CB-type coax switches becomes apparent. First, they are heavy. Ar. internal inspection reveals that the internal circuit paths are coaxial cavities, carefully engineered to preserve constant impedance. That is accomplished by manufacturing the units from heavy-gauge metal castings. Second, they are rugged. The heavy-duty contacts are mounted on leaf springs that are aligned coaxially through the cavities. Spring-loaded ball bearings provide positive detent positions during switching. The unused terminals are automatically grounded, thus assuring excellent isolation from stray RF pickup.

Rubber foot pads provide nonskid, nonscratch placement at the operating position, and integral screw holes are included for permanent installation. The switches also come with standard SO-239 coaxial connectors for both input and output connections to the transmission lines.

The operational specifications are quite impressive: Adjacent terminal isolation is better than 45 dB at 500 MHz. At the lower frequencies isolation improves even more, becoming 80 dB below 10 MHz.

The nominal impedance is the standard for radio communications-50 ohms. Insertion loss measures less than 0.2 dB; maximum VSWR at 500 MHz is 1.2:1, and contact resistance is less than 20 milliohms. The low contact resistance and the cavity spacing permit maximum amateur RF power levels of 1000 watts continuous, 2500 watts PEP.

While the specifications seemed good, orly an actual test would tell the whole story. So several test frequencies of up to 500 MHz were selected for monitoring with a VHF/UHF continued on page 44



CRYSTALS

CONNECTORS HEAT SINKS FUSEHOLDERS

TEST

CLIPS

BOOKS

KITS

DIP JUMPERS

CABLE

**ASSEMBLIES INTEGRATED CIRCUITS** 

**ASSEMBLIES INTEGRATED** 

CABLE

JUMPERS

름

KITS

BOOKS

CLIPS

**FUSEHOLDERS** 

**HEAT SINKS** 

CONNECTORS

#### **FUNCTION** GENERATOR KIT

Provides three basic waveforms: sine, triangle & square wave. Freq. range from 1Hz to 100K Hz. Output amplitude from 0volts to over 6 volts

(peak to peak). Uses a 12V supply or a ±6V split supply. Includes chip, PC board, components and instructions.

JE2206B . . . . . . . . \$19.95



#### VARIABLE POWER SUPPLY KIT

Full 1.5 amp @ 5-10V output. Up to .5 amp @ 15V output. Heavy duty transformer, 3-terminal I.C. voltage regulator. Heat sink provided for cooling efficiency. PC board construction, 120VAC input. Size: 3½" x 5" x 2" H

JE210 . . . . . . . . . . . \$19.95



#### 4-DIGIT CLOCK KIT

Bright .357" h. red display. Sequential flashing colon. 12 or 24 hr. operation. Extruded aluminum case (black). Pressure switches for hrs., min. and hold functions. Incl. all components, case and wall transformer. Size: 3%"x 1%" x 1%"

JE730 . . . . . . . . . . . \$14.95



Digital Thermometer Kit

Dual sensors, control switch for indoor/outdoor or dual monitoring can be extended to 500 ft. Continuous LED .8" ht. display. Range: -40°F to 199° F. -40° C to 100° C. Accuracy: ±1° nominal. Calibrate for Fahrenheit or Celsius, Simulated walnut case, AC wall adapter included. Size: 34"h x 5-5/8"w x 1-3/8"d.

JE300 . . . . . . . . . . \$39.95

Available Today At Your Local JIM-PAK® Distributor! JIM-PAK® Belmont, Calif. 94002



#### **One-Stop Component Center** AUTHORIZED DISTRIBUTORS

ALABAMA	
Birmingham Birmingham	J.L.S. Electronic Inc. Micrologic Inc.
Huntsville	Industrial Electronic Supply
Huntsville	W&W Electronics
Mobile Tuscaloosa	Lefayette Radio Electronics Radio Parts Inc.
ALASKA	718070 7 8713 774.
Anchorage	The Electronic Company
Anchorage ARIZDNA	TV Mart
Flagstaff	Jim's Audio & Stereo Repair
Green Valley	Radio Shack
Sierra Vista	B&S Electronics
Tucson Yuma	Electronic City Yuma Electronics
ARKANSAS	Tame Electronics
Little Rock	Southern Electronics Co.
CALIFDRNIA	Heathkit Electronic Center
Anaheim Anaheim	R.F. Electronics
Atescadero	R.F. Electronics Coast Electronics
Azusa	Amco Electronics
Bakersfield Barkeley	Jay-Kern Electronics
Buena Park	Al Lasher Electronics Ford Electronics
Buena Park	S.J. Electronics Lion Electronics SCR Electronics
Chula Vista	Lion Electronics
Cypress Davis F	Parady ne Consumer Electronics
Fontana	Fontana Electronics
Fresno	Electronic Brain
Fresno Glendale	Sparky Electronics Eagle Electronics
Helf Moon Bay	Radio Shack Buff's Electronics
Harbor City	Buff's Electronics
Hawaiian Garden Hollywood	s Carson Electronics Pacific Radio Exchange
Inglewood Re	dioland/Indewood Electronics
Le Habre	dioland/Inglewood Electronics A.B.C. Electronics
Le Mese	Heathkit Electronic Center
Lancaster Modesto	Consumer Electronics Computer Magic
Modesto	Computer Magic Pacific Radio
Monterey	Zackit
Morro Bay National City	Coast Electronics Willy's Electronics
Northridge	Pacific Radio Electronics
Oceanside	Electronic Center
Dxnard	Dow Redio
Palmdele Palo Alto	Redio Sheck A.S.C. Pelmdale U.S. Electronics Zeck Electronics
Palo Alto	Zack Electronics
Pasadena	Dow Radio Inc.
Paso Robles Pomone	Mission Electronics Heathkit Electronic Center
Redding	Radio Mart
Secremento	Zackit
Salinas	Selines Redio
San Carlos San Diego	J&H Dutlet Store Radio Shack A.S.C. Mira Mesa
San Fernando	San Fernando Electronics
San Francisco	Zack Electronics
San Jose P San Jose	eninsula Electronic Supply Inc. United Radio & TV Supply
San Luis Dhispo	Mid-State Electronic Supply
San Rafael	Flortronics Plus
Sente Berbere	Lombard Electronics Santa Cruz Electronics Industrial Electronics
Santa Cruz Santa Fa Springs	Industrial Electronics
Santa Maria	Cao's Communications
Sente Rose South Lake Tahi	Electronics Inc. De CalPine Electronics
Sunnyvale	Sunnyvale Electronics
Torrance	Sunnyvale Electronics SE Electronics
Torrance	Torrance Electronics A-B&B Electronics
Tustin Vallejo	Zackit
Van Nuys	Thrifty Electronics Supply Inc. JK Electronics D&S Electronics
Westminster	JK Electronics
Whittier Whittier	Whittier Electronics Co.
Woodland Hills	Heathkit Electronic Center
COLORADO	
Aurora Colorado Spring	Aurora Electronics
Denver	Mt. Coin Distributing Co.
Denver	Micro World Electronics
CONNECTICUT	
Avon New Haven	Heathkit Electronics Center Customized Computer Systems
Westport	Computerworks
DELAWARE	Outs and American Supply
New Castle Newark	Delaware Amateur Supply Computeriand
Wilmington	Laraco
Wilmington	Wholesele Electronics Inc.
FLORIDA	AG! Elentron
Clearwater Ft. Lauderdale	AGL Electronics Computers For You
Ft. Lauderdale Ft. Lauderdale	Lafayette Radio Electronics
Gainesville	Lafayette Radio
Hialeah Jacksonville	Heathkit Electronic Center Laraco of Florida Inc.
Lakeland	Lakeland Specialty Electronics
Miami	Lakeland Specialty Electronics Herman Electronics
Miami Oakland Perk	N&G Distributors Lafayette Radio
Driendo	Southeast Micro-Date Corp.
Pensecola	Grice Electronics Inc.

```
FLDRIDA (Continued)

Tomna AMF Microcomputer Center Inc.

AMF Microcomputer Center Inc.
  Tampa
Tampa
Tampa
GEDRGIA
                                                                                       Heathkit Electronic Center
Microcomputer Systems
    Atlanta
                                                                                                       Atlanta Computer Mars.
CompuShop
    Atlanta
                                                                                        CompuShop
Heathkit Electronic Center
Radio Wholesale
    Atlanta
    Columbus
                                                                                                             Coleman & Electronics
    Stone Mountain
    HAWAII
                                                                                                Industrial Electronic Inc.
Integrated Circuit Supply
    IDAHD
                                                                                                                       Custom Electronics
A-Gem Supply Inc.
    Boise
Celdwell
    ILLINOIS
    Chicago
 Chicago
Chicago
Evanston
Geneva
Groveland
Mount Prospect
                                                                                             TriState Electronit Corp.
Melvin Electronics
                                                                                            Melvin Electronics
Mayer Electronics
Tri-State Electronic Corp.
Computer Land
 Mount Prosp
Niles
Peorie
Peorie
Rockford
Schaumburg
Skokie
                                                                               Computer Land
Computer Land of Peorle
Warren Radio Co.
Cemputer Store of Rockford
Deter Domain of Scheumburg
Lilipate Computer
Meleja Electrogics
                                                                                   Standor Radio Co. Inc.
Chesterron Electronics
Acro Electronic Corp.
Michael Electronic Corp.
Calumet Electronic Supply
Hauthir, Electronic Danter
Precedificatrolics
Radio Distributing inc.
    INDIANA
 Bloomington
Chesterton
East Chicago
Evansville
Gary
Indianapolis
  Muncu
  South Bend
  IOWA
 Ames
Devenport
Des Moines
                                                                                 Electronic Supply Inc.
Memory Benk
(Billions Brown Incorporated)
Radio Trade Supply Co.
  Des Moines
KANSAS
                                                                    Hytchinagn Electronics
Electronic Surplus Sales
Electronic Conter
Electronics Inc.
Ameteur Redio Equipment Co.
 Kansas City
Mission
Salina
Wichita
  Wichite
KENTUCKY
Lexington
Louisville
Richmond
LOUISIANA
                                                             Radio Electronic Equipment Co.
Peerless Electronic Equipment Co.
W. Medison County Electronics
                                                                       Deris Electronics Supply Co.
Menerd Electronics inc.
Pelican Electronics
Heethalt Electronic
Gett Power & Controls
Webissle Radio & Equipment
Wing B. Allen Supply Co.
Industrial Electronic Supply
  Baton Rouge
Baton Rouge
Baton Rouge
 Lake Charles
New Drieans
Shreveport
MARYLAND
                                                                                                                 J&M Electronics Inc.
  Annapolis
Baltimore
                                                                                                            erlean Distributing Co.
Everything Electronic
Harto Electronics
 Baltimore
Baltimore
Churchville
                                                                                                       Tritronies, Inc.
Churchville Electronics
Damascus CB
Revilloto
                                                                                     Camascus CB
Revillete
J&M Electronics
Heathkit Electronic Center
Computers Etc.
Baynasvilla Electronic Inc.
 Damascus
Glen Burnie
La Vale
Rockville
Silver Spring
Towson
Towson
Towson
Towson
                                                                                                                                      Computers Etc.
                                                                                                     Computers Etc.
Computers Unlimited
athkit Electronic Center
Computer Crafters
                                                                             Fel-Cam Inc.
Hoethkit Electronic Canter
Pitsteid Radio Co. Inc.
Computer Mart Inc.
Heathkit Electronic Conter
Norbil's Electronics Inc.
Right Electronics Inc.
E&B Electronics Inc.
E&B Electronics Inc.
  Wheeton
MASSACHUSETTS
                                                                 í
  Wellesley
West Springfield
    Worcester
MICHIGAN
MICHIGAN
Adrian
Allen Perk
Ann Arbor
Battle Creek
Bay City
Centon
Clawson
Coldwater
Detroit
Detroit
                                                                         Electronic Parts Oa.
Wedemayer Electronic Supply
Warren Redio Co.
Kinde Distributing Co.
The Electronic
                                                             Rinde Distributing Co.
The Electronic Connection
Redro Supply & Engineering Co.
88.M Electronics
Heathkit Electronic Center
Redro Supply & Engineering Co.
S&S Electronics
Oxford Software Co.
Heathkit Electronic Center
Shand Electronics Inc.
Computer Connect Conn
                                                                                         The Electronic Con
 Detroit
Detroit
 Dxford
East Detroit
 Flint
Garden City
                                                                                                       Computer Center
Micro Computer World
Redio Perts Inc.
 Grand Rapids
Grand Rapids
                                                                                                                                                                                                                                          Salem
PENNSYLVANIA
                                                                                                             Warren Radio Co.
Fulton Radio Supply
 Jackson
Kalamazoo
                                                                                                                                                                                                                                          Braddock
Chambersburg
```

```
MICHIGAN (Continued)
                                                                                                                                                                                                                                                                                                                                                Fulton Redio Supply Inc.
                                                                                                                                                                                                      Lansing
Livonia
                                                                                                                                                                                                                                                                        Lefayette Radio
Radio Supply & Engineering Co. Inc.
Werren Radia Co.
Computronix Corporation
C&S Electronics Mart Ltd.
                                                                                                                                                                                                        Madison Heights
                                                                                                                                                                                                      Midland
Milan
                                                                                                                                                                                                Pontisc
Pontisc
Pontisc
Port Huron
Saginaw
St. Claire Shores
St. Joseph
                                                                                                                                                                                                                                                                                                                  Bell Electronics
Bell Electronics
Heath Customer Center
Electronic World
Clastronic Supply
                                                                                                                                                                                                        St. Joseph
Taylor
                                                                                                                                                                                                      Traverse City Traverse City Electronic Supply
MINNESOTA
Picks Electronics

MINNESOTA

Dilub.

Observed Selectronics

Minnesotis

Minnesotis

Minnesotis

Minnesotis

Minnesotis

Minnesotis
                                                                                                                                                                                                    Minneapolis Pel Electronic Center
St. Paul Heath It Electronic Center
Wingna Hwathe Electronics Inc.
                                                                                                                                                                                                                                                                                                                                Ellinaton Electronic Supply
                                                                                                                                                                                                        Jackson
MISSOURI
                                                                                                                                                                                                                                                                                        Farty the Computers
Beckman Electronics
Computer Country
                                                                                                                                                                                                        Bridgeton

El Darado Balings

Flarsy the Computer

Beckman Electronics

Computer Country

Computer Country

MONTANA
                                                                                                                                                                                                                                                                                                                                                                          Contey Redio Supply
                                                                                                                                                                                                        Billings
Boteman
Great Falls
NEBRASKA
                                                                                                                                                                                                                                                                                                                      Electronic Service & Dist. Inc.
Arts Electronics
                                                                                                                                                                                                        Lincoln
Lincoln
North Platte
Omaha
Omaha
                                                                                                                                                                                                                                                                                                                  Computer Systems
Seott Electronic Supply Inc.
Seott Electronic Supply Corp.
Midwest Computer
Spott Electronic Supply Corp.
Heathkit Electronic Center
                                                                                                                                                                                                        Omaha
NEVADA
Las Vegas
Las Vegas
Vehery Hill
Englewood
Fair Lewn
Ocean
Pennsauken
Pompton, Lokee
Ramsey
Trenton
Vineland
NEW York
                                                                                                                                                                                                                                                                                                                                                                                                                                       Century 23
                                                                                                                                                                                                                                                                                                                                The Computer Emposium
Rediomerters
Heathikit Electronic Center
Heathikit Electronic Center
Lafayette Radio
Omputer Carner
Typetronic Computer Store
Lefeyette Redio Electronics
Lefeyette Redio Electronics
                                                                                                                                                                                              Vineland
NEW YORK
Albany
Albany
Albany
Amha
                                                                                                                                                                                                                                                                                                                                      Lefeyette Radio Electronics
Astrona Audio Inc.
Fort Orange Electronics
Grayleck Electronics
Grayleck Electronics
Grayleck Electronics
Radio Equipment Corp.
Action Audio Inc.

                                                                                                                                                                                                      Albany
Amherst
Buffalo
Cortland
Gurfalo
Cortland
Gurfalo
Cortland
Gurfalo
Cortland
Gurfalo
Gur
                                                                                                                                                                                                                                                                                                                                                                      Troisin Electronics
Am Com Electronics
Central Electronics
Action Audio Inc.
The Computer Corner
                                                                                                                                                                                                          Wappingers Falls
White Plains
NORTH CAROLINA
                                                                                                                                                                                                                                                                                                                                                                            Byte Shop of Releigh
                                                                                                                                                                                                            Raleigh
NORTH DAKOTA
                                                                                                                                                                                                                                                                                                                                                                                                            S&S Electronics
                                                                                                                                                                                                                                                                                                                                      Heathalt Electronic Center Micro-Solution Heathalt Electronic Center Heathalt Electronic Center Universal Amateur Rudio Meathalt Electronic Center Warren Rudio Amateur Electronic Supply Ross Redio Company
                                                                                                                                                                                                        Cincinnati
Cincinnati
Cleveland
Columbus
Reynoldsburg
Toledo
Toledo
                                                                                                                                                                                                            Wickliff
                                                                                                                                                                                                            OKLAHOMA
                                                                                                                                                                                                                                                                                                                                          Bits, Bytes & Micros
Heighkit Electronic Center
Trice Wholesale Electronics
                                                                                                                                                                                                            Oklahoma City
OREGON
                                                                                                                                                                                                                                                                                                                Dregon Ham Sales
Norvac Electronics
Zero-Gee
Eugene Amateur Radio Supply
Portland Radio Supply
Comm-Shack
```

Leff Electronics Sunrise Electronic Dist. Co.

05 11 10 11 11 11 11	IIA (Consissed)
Drexel Hill	IIA (Continued)  Kass Electronics Distributors
Drums	Mr. D's Digital Electronics
Erie Frazer	Warren Radio Heathkit Electronic Center
Horsham	Mighty Byte Computer Centers
Paoli Philadelphia	Personal Computer Corporation Heathkit Electronic Center
Philadelphia	Resco Electronics
Phoenix ville Pittsburgh	Stevens Electronics Heathkit Electronic Center
Pittsburgh	South Hills Electronics
Wilkes Barre York	Hamline Electronics G.Y.C. Company
RHODE ISLA!	ND D
Cranston Pawtucket	Jebbour Electronics City Jebbour Electronics City
Warwick	Heathkit Electronic Center
TENNESSEE Cookeville	Wagnon's Stereo Center
Kanyvilla	Shields Flactronics Supply Inc.
Memphis Memphis	Bluff City Electronics Sere-Rose & Spencer Electronics
Memphis	Warren Radio Company
Nashville	Eddie Warr.er's Parts Company Electra Distributing Co.
Nashville Dakridge	National Electronics
Tullahoma	H&H Electronics Co. Inc.
TEXAS Beaumont	Electro-Hut
Brownsville	George's Electronics Mart
Dallas Dallas	CompuShop Heathkit Electronic Center
Dallas	Ram Micro Systems
Fort Worth Houston	The Ingenuity Concept Heethkit Electronic Center
Houston	Interactive Computers
Lubbock McAllen	Trice Wholesale Electronics Carlos Franco Electronics
San Antonio	Appliance & Equipment Co. Inc.
San Antonio San Antonio	C&K Electronics Inc. Heathkit Electronic Center
Waco	L&M Wholesale Electronics
UTAH Midvele	Heethkit Electronic Center
Provo	Alpine Electronic Supply Co.
Salt Lake City Salt Lake City	Best Distributing Computerland of Salt Lake
VERMONT	
Essex Junction	Lafayette Radio
VIRGINIA Alexandria	Computers Plus Inc.
Alexandria	Heathkit Electronic Center
Annadale Arlington	Arcade Electronics Arlington Electronic Wholesalers
Blacksburg	Scottv's Radio & TV Inc.
Charlottesville Falls Church	Graves Electronics Crossroad Electronics
Hampton	Electronic Sales Inc.
McLean Norfolk	Tyson's Computer Emporium Avec Electronics Corp.
Norfolk	Priest Electronics
Portsmouth Richmond	Electronics Unlimited Avec Electronics Corp.
Rosnoke	Avec Electronics Corp.
Vienna Virginia Beach	Electronic Equipment Bank Heathkit Electronic Center
Warrenton	Radio Shack
WASHINGTO	N ASC Communications
Bellevue Everett	ABC Communications ABC Communications C&J Electronics Inc.
Kennewick	C&J Electronics Inc. Progress Electronics
Longview Moses Lake	Ron's Electronics
Pasco	Riverview Electronics C&J Electronics
Richland Seettle	ABC Communications
Seattle	Amateur Radio Supply
Seattle Spokane	Empire Electronics Don's Stereo Center
Spokane	Personal Computers
Tacoma Tacoma	C&G Electronics Northwest Redio Supply
WEST VIRGI	AIV
Fairmont Morgantown	TPS Electronics Inc. The Computer Corner
Morgantown	Electro Distributing Co. Inc.
Wheeling WYOMING	Lafayette Radio Associate Store
Cheyenne	Computer Concepts
CANADA	
Alberta: Calgary	CompuShop Alberta Ltd.
Ontario:	
Toronto GUAM	House of Computers Marianas Electronics
ENGLAND	
Berkshire GUATEMALA	NewBear Computing Store Electronica Pan-Americana
PANAMA	Tropelco, S.A.
SINGAPORE	Applied Digital System Sys-Tech
SWEDEN	
Stockholm WEST INDIES	LSI Electronics HB
Port of Spain,	

Werren Radio



#### TRIPLETT



#### **PHILIPS**

#### HICKOK



#### **New Portable Digital Capacitance Meter**

#### PRECISION



**IDATA PRECISION** Model 938

CAPACITANCE

METER

LX304 DIGITAL MULTIMETER

**AVAILABLE NOW** 

\$8995

0.1%, 31/2-Digit, LCD DIGITAL

**MODEL 820** 

- Measures capicitance from 0 1pF to 1 Farad
- · Resolves to 0 1pF
- t0 ranges for accuracy and resolution
- 4 digit easy-to-read LED
- 0 5% accuracy
- Special lead insertion jacks or banana jacks
- Fuse protected
- Uses either rechargeable or disposable batteries
- Overrance indication

pushbutton ranges Just plug in and read EXCEPTIONALLY ACCURATE — provides ±01% basic accuracy



Model 8022A:

**DIGITAL MULTIMETERS** 


· Six functions • 31/2-digit resolution

The Troubleshooter

dc voltage ac voltage dc current ac current resistance diode test

- . 0 25% basic dc accuracy
- · LOD display
- Overload protection

\$139





Model 8024A: The Investigator

\$219



- EASY READING big, clear, high-contrast 3½-digit LCD display, a full 0.5" high, readable
- VALUE PACKED Outstanding measurement capability and dependability. Outperforms DC time-constant meters, and even bridges costing 2 to 5 times as much
- RELIABLE warranteed for 2 full years



Seven functions

dc voltage ac voltage dc current ac current resistance diode test conductance (1/R)

- 3½-digit resolution
- · 0 1% basic dc accuracy
- LCD display
- Overload protection
- Free case
- Two year parts and labor warranty

PAK PRECISION



NEW

 Nine functions dc voltage ac voltage dc current ac current resistance diode test conductance (1/R) logic level and

continuity detect temperature (K-type

thermocouple)

- Peak hold on voltage and current functions
- · Selectable audible indicator for continuity or level detection
- 31/2-digit resolution
- 0 1% basic de accuracy
- · LCD display
- Overload protection

#### **New Low Distortion Function Generator**

**NEW** 

#### PRECISION

\$179

HICKOK

FAST, EASY,

**OPERATION** 

**ONE HAND** 



**MODEL 3010** 

- Generates sine, square and triangle waveforms
- Variable amplitude and fixed TTL squarewave outputs
- 0 1 Hz to 1MHz in six ranges
- Push button range and function selection
- Typical sine wave distortion under 0.5% from 0 1Hz to 100kHz
- Variable DC offset for engineering applications
- VCO external input for sweep-frequency



**New Sweep/Function Generator** 

#### **MODEL 3020**

· Four instruments in one package—sweep generator, func-tion generator, pulse generator. tone-burst generator

• Covers 0 02Hz-2MHz

1000 1 tuning range

Low-distortion high-accuracy outputs

- Three-step attenuator plus vernier control
- internal linear and log sweeps
- . Tone-burst output is front-panel or externally programmable





LEADER





Non-Linear Systems

WESTON



#### **PORTABLE** OSCILLOSCOPES

BATTERY OPERATED



Non-Linear Systems





**Dual Trace 15 MHz** Reg. price \$465. \$39995

MS-15



Single Trace 15MHz Reg. price \$349. \$29995

MS-230



**Dual Trace 30MHz** Regular price \$598 \$49995

#### **KEITHLE**

Model 169 BENCH/PORTABLE DMM

- 31/2 Digit liquid crystal display
- 0.25% basic accuracy
- 26 Ranges

\$159.00



#### THESE 1980 B&K OSCILLOSCOPES ARE IN STOCK AND AVAILABLE FOR IMMEDIATE DELIVERY



**BK** PRECISION

1479A Dual-Trace

30 MHz

1477 Dual-Trace

15 MHz

1432 Dual-Trace

15 MHz Portable

1476 Dual-Trace

10 MHz

1405 Single-Trace

1466 Single-Trace 10 MHz 5 MHz

CALL FOR OUR EARLY BIRD SPECIAL LOW PRICE



### WESTON

The Roadrunner **Model 6100** 

- 5 Range audible signaling function
- 0.5" LCD display
- 6 Functions
- 29 Ranges

\$139.00

#### 80MHz Counter with Period Function



MODEL 1820

- 5Hz to 80MHz reading guaranteed— 100MHz typical
- Period measurements from 5Hz
- Period average, auto and manual
- · One PPM resolution
- · Totalizes to 999999 plus overflow
- Elapsed time measurements from .01 to 9999.99 seconds plus overflow
- · One-megohm input resistance
- . Bright .43" high LED readouts



THE TEST EQUIPMENT SPECIALISTS

**TOLL FREE HOT LINE** 800-223-0474

54 WEST 45th STREET, NEW YORK, N.Y. 10036 212-687-2224

NOVEMBER 1980

receiver, to evaluate the system.

Coaxial transmission lines were connected both to a Daiwa switch and a competitive CBtype coaxial switch. We alternated between direct-coupling the transmission lines to the receiver and routing them through the coaxial

The upper limit of the CB switch seemed to be about 150 MHz. Beyond that frequency, losses became quite noticeable, as indicated by both decreasing signal indication on an Smeter and increasing background hiss on the signal itself.

With the Daiwa unit no losses could be detected up to nearly 500 MHz. At that frequency a barely perceptible decrease in the S- meter reading was noted.


It is apparent that a number of applications would benefit from the low losses of either Daiwa coaxial switch. Amateurs working the VHF band (144 MHz and 220 MHz) can select from among a variety of antennas with virtually no loss right up through maximum legal power. Even at 420 MHz, power loss and SWR would be inconsequential.

Scanner listeners will find that the unit is handy for switching between antennas cut for various bands, or between an omnidirectional multiband monitor antenna and a directional beam.

Electronic technicians could use the switches to select inputs to VHF/UHF test equipment using standard probes. Even low-frequency amateurs will welcome the high power ratings, since they are certainly superior to those of CB-style coaxial switches.

The models CS-201 and CS-401 coaxial switches are available from J. W. Miller, Division of Bell Industries, 19070 Reyes Avenue, Box 5825, Compton, CA 90224. The model CS-201 has a suggested retail price of \$20.95; the CS-401 retails for \$65.95.

#### Netronics Elf II Microcomputer



#### CIRCLE 105 ON FREE INFORMATION CARD

THE ELF II IS AN EXPANDABLE MICROCOMPUTER learning-tool. It is designed around the RCA COSMAC 1802 microprocessor and is controlled through three toggle switches and a 17key hex keypad. One of the advantages of a COS/MOS system like this is the low current drain. Program output is displayed on an onboard two-digit LED display and through a video output provided by an 1861 video graphics integrated circuit. The 64-bit by 32-bit graphics format is particularly nice for game programs where selected screen elements are illuminated. A demonstration program displays the overworked Enterprise of Star Trek fame.

The Elf concept gets you started in the addictive world of microcomputers with a minimum of complication and expense. The basic Elf II kit sells for only \$99.95. However, you will need a 5-volt power supply and a television RF modulator. (The modulator can be bypassed if you have the necessary skills to connect into the TV video circuits directly.) Those are both low cost items; the power supply costs \$5 and the modulator is \$8.95.

The unexpanded Elf is programmed in machine language, but several publications can help you through that important stage. A Short Course in Programming by Tom Pittman is a Netronics publication that will get you started. Even if your eventual goal is to use a high-level language such as BASIC, you should be familiar with the machine-language operation of the host computer. There are going to be times when you will want to write a machine-language routine to do something that has not been built into the high-level language, or to do it faster than the relatively clumsy language interpreter will allow.

The Elf II is constructed on a large  $7\frac{1}{2}$  X 111/2 inch printed-circuit board that also acts as a mother board for up to 5 plug-in modules. As with all other microcomputer kits, soldering is a vital part of the assembling process; if you are not yet expert at soldering, find someone to help, or pay the extra dollars for an assembled board. The construction is straightforward, but the potential for solder bridges is high. Large, complete schematics and board layouts are included, a definite plus when encounter-

continued on page 103



### ...your **Sprague distributor.**

Sprague distributors have MORE to offer . . . more component types. more styles, more ratings, more sizes, more quality, more value. With Sprague distributors, you save time by getting what you want when you want it, faster and easier.

For the name of your nearest Sprague distributor and a copy of Catalog C-622, write to:

Sprague Products Company Distributors' Division of the Sprague Electric Co. 81 Marshall Street North Adams, Mass. 01247.

Where MORE is more than a promise. CIRCLE 38 ON FREE INFORMATION CARD a subsidiary of QK Technologies



RADIO-ELECTRONICS

The Hieronymus Machine Voice Stress Computer, U.S. made. It can help you tell the difference between truth and falsehood in more ways than one.

## VOCAL "TRUTH" ANALYZER

The Hieronymus Machine Voice Stress Detector

It's almost beyond belief. This tiny solidstate instrument measures 3" x 6" x1½" and fits in a pocket. Yet it contains sophisticated electronic circuitry, a microphone, and three red diodes. It analyzes the human voice for stress.

Once you learn, In about 30 minutes, how to use the Hieronymus Machine, you will be able to discover whether a person is calm or stressful — merely by monitoring his or her voice.

#### DEFINITELY NOT A "LIE DETECTOR"

The Hieronymus Machine is not a lie detector. Nor is it a "truth" device. Even the famed polygraph machine is not a lie detector, plain and simple. The polygraph can be used to monitor a person's pulse, respiration, blood pressure, and galvanic skin response, bodily functions affected by stress.

And in the hands of a skilled operator, the polygraph can be used to gain insights about a person's stress levels when talking about certain topics. But a very real part of the polygraph's usefulness is the "Hieronymus Effect," which we'll get to in a moment.

#### SPIES AND COUNTERSPIES

During wartime, counterintelligence experts wondered if science could come up with something simpler than the polygraph to help ferret out spies. Researchers became attracted to the theory that human voices emit "microtremors," low-frequency vibrations that are generally inaudible or masked by other voice components.

An article in **Popular Electronics** (April 1980) describes the theory in detail. But the short story is that after spending millions of dollars, researchers developed a voice stress analyzer. Now, the authors of the definitive article in **Popular Electronics** have perfected a personal voice stress analyzer, which we call the Hieronymus Machine.

#### WHAT IT DOES, HOW YOU USE IT

The Hieronymus Machine electronically measures changes in voice microtremors. The read-out is simple: one red diode indicates normal, two show moderate stress, and three reveal greater stress, ranging from mild to severe anxiety.

You, as the operator, could use the Hieronymus Machine like a thermometer, checking the "fever level" of stress. As you gain skill, your judgment will im-

prove, enabling you to pursue or avoid a line of questioning or discussion that produces stressful responses.

#### MANY USES AT HOME OR WORK

You can use the Hieronymus Machine at home to have fun with your family. You'll discover how it responds to different people's voices, what effect laughter and singing have on it, and even evaluate politicans' speeches over TV or radio. It works quite well on transmitted voices, as well as over the telephone or with tape recordings.

Next, try It on friends. See how well someone's favorite fish story holds up when you point out that the Hieronymus Machine doesn't believe a word of It. And watch that poker face disappear as the "stress" diode steadily insists you're not getting the whole story.

#### **BIOFEEDBACK FOR YOU**

If you're required to talk in front of groups or need to speak convincingly to one person at a time, you can use the Hieronymus Machine to monitor your voice and learn a more relaxed, self-assured, persuasive style of delivery. If you wanted to learn hypnotism, a relaxed voice would be a real asset — and the Hieronymus Machine could help you achieve it.

At work, there are numerous situations in which the Hieronymus Machine could work wonders. Here's how: Hieronymus Bosch was a 15th-century painter known for his startling originality. He was also something of a medical practitioner, and he believed that patients could be cured by passing stones over their bodles. Bosch achieved success because his patients believed that a cure was taking place.

Nearer our own time, a couple of science fiction writers concocted a devise they named after Bosch: it produced varying sensations in the user depending on where a dial was set, from zero to 100. The amazing thing was that this machine worked on subjects even when it wasn't plugged in — a perfect Hieronymus Effecti

Now we have a true Hieronymus Machine, the Voice Stress Analyzer. It actually works, and among other things of a scientifically verifiable nature, it produces the Hieronymus Effect. In its presence, people suddenly become more forthright. In some cases, with such a machine present, employees being



asked about office theft became very cooperative in answering questions truthfully. Naturally, you'll want to use the Hieronymus Machine in plain sight and tell people what it does. This actually gets more cooperation from them.

#### 30-DAY TRIAL, MONEY-BACK QUARANTEE

The potential uses of the Hieronymus Machine are ilmited only by your imagination. Try it at no risk for 30 days. We'll send you one or more with complete instructions (9v. battery not included). You'll be able to try it, experiment, even conduct your own "investigation."

Governments and police departments and huge corporations are already using large (briefcase-sized) versions of this kind of machine, and they have to pay \$3,000 or so for theirs. But you can have a personal Hieronymus Machine for only \$119.95. If you're not satisfied, send it back (insured) for a full refund, no questions asked. If you want two, the cost is \$109.95 each. And if you want three or more for business use, it's only \$99.95 each. You're also protected by a 1-year parts and labor warranty.

#### **EXCLUSIVE BY MAIL FROM MERCURY**

The Hieronymus Machine cannot be obtained in stores or from any other source. To order, send check or money order to the address below. Or charge it on American Express, Carte Blanche, Diners Club, Master Charge or Visa. You can also call us toll free:

800-526-2801 or 800-257-7850

in New Jersey, call toll free 800-322-8650. Include \$2.50 insured shipping charge per Machine. N.J. residents please add 5% sales tax.


Or mall your order to:



Dept. **RE11,** Lakewood Plaza Lakewood, N.J. 08701

## óu can't beat The System

The Experimentor System<sup>™</sup> —a quicker transition from imagination through experimentation to realization.



Experimentor Matchboard pre-drilled PCBs.

When you have a circuit idea that you want to make happen, we have a system to make it happen quicker'n'slicker'n ever before: The Experimentor System.

You already know how big a help our Experimentor solderless breadboards can be. Now we've taken our good idea one step farther.

We've added Experimentor Scratchboard workpads, with our breadboard hole-and-connection pattern printed in light blue ink. To let you sketch up a layout you already have working so you can reproduce it later.

With Experimentor Matchboard you can go from breadboard to finished nonstop! We've matched our breadboard pattern again, this time on a printed circuit board, finished and ready to build on. All for about \$2.69\*

There's even a letter-and-number index for each hole, so you can move from breadboard (where they're molded) to Scratchboard™ (where they're printed) to Matchboard™ (where they're silkscreened onto the component side) and always know where you are.


When you want to save time and energy, you can't beat The Experimentor System.

Smarter tools for testing and design.

70 Fulton Terr New Haven, CT 06509 (203) 624-3103, TWX 710-465-1227 OTHER OFFICES San Francisco (415) 421-8872, TWX 910-372-7992 Europe Phone Saffron-Walden 0799-21682 TLX 817477 Canada Len Finkler Ltd , Downsview, Ontario

Call toll-free for details 1-800-243-6077 During business hours

\*Suggested U.S. resale. Prices: specifications subject to change without notice. © Copyright 1980 Global Specialties Corporation



# CIRCUIT DESIGN STATION

Prototyping CMOS circuits becomes a breeze with this Experimenter's Work Station. With it, you're done almost as soon as you start!

#### JAMES BARBARELLO

WHETHER YOU'RE A WEEKEND EXPERImenter wishing to duplicate circuits you've seen elsewhere, or a full-time circuit designer, the CMOS Experimenter's Work Station is for you. The Work Station centers around a solderless breadboard. Commonly called "Q" or "L" sockets, those devices allow components and jumper wires to be plugged in quickly and disconnected easily when no longer needed. That makes for a speedy buildup (and modification) of a circuit. They also allow the same components to be used over and over again.

In addition to a solderless breadboard and battery power-supply, the Work Station includes three features that are commonly used in experimental work. These are:

Buffered light emitting diodes (LED's)

2. Two-phase clock (oscillator)

3. Debounced switches

The Work Station integrates all the above items on a single PC board that also serves as the top cover. When designing or building up a circuit on the Work Station, you need not duplicate clocks, LED's, or debounced switches—they're already right there for your use!

This highly portable project is easy to construct, uses readily available components and can be built for under \$40.00.

#### How it works

The Work Station consists of 12 buffered LED's, two two-phase clocks, four debounced switches, a battery

power supply and the solderless breadboard. Each circuit is independent of each other; so, we'll discuss each separately.

Buffered LED's: Most logic circuits require some type of output indicator, the most common being a LED. Since a LED requires a current of between 10 and 20 mA to glow brightly, direct connection to most CMOS IC's is not recommended (they can't provide sufficient drive). Rather, the LED should be connected to a buffer circuit to allow a small current (in this case, fractions of a milliampere) to cause the LED to glow. The Work Station contains 12 identical buffered-LED circuits, four of which are shown in Fig. 1.

Taking LED1 as an example, current can flow from +V through R1 and LEDI to the output of CMOS NAND gate IC1-a. If pin 3 of IC1-a is high (approximately +V), then no current will flow through LED1 and it will remain dark. If pin 3 of IC1-a is low (approximately ground), current will flow through the LED and it will glow. NAND gate ICI-a can sink (route to ground) greater than 10 mA and, therefore, will suit our purpose well. For IC1-a to go low, both inputs must be high. Under any other conditions, pin 3 of IC1-a will be high. Let's assume that the GATE 1 input (IC1-a pin 2) is high; if we provide a high logic-level input to IC1-a via pins 1 or 8 of socket SO1, the LED will glow.

In most circumstances, the GATE I

input will be connected to R25 by jumpering SO1 pin 2 to SO1 pin 7. This will provide a high logic-level input to pin 2 of IC1-a. The GATE input can be used in another way. Assume that we are designing a game where, at some time, all the LED's that are glowing must blink on and off. By connecting the GATE inputs of all the LED's to the same level, we can make all the LED's that are lit via their input's blink on and off. Access to the 12 LED's is via the six 8-pin DIP sockets, SO1 through SO6

Two phase clock: The term clock is simply another name for an oscillator. A two-phase clock has two outputs that alternate between high and low states. Thus while one output is high, the other is low.

In many applications, it is desirable to be able to turn (or gate) the clock on and off. The Work Station contains two such two-phase clock circuits, as shown in Fig. 2. The two clock circuits are identical. For discussion purpose, we'll look at the Clock-A circuit which consists of IC4-d. IC4-c. R29. R49 and C2. The rate of oscillation is determined by the resistance of R29, and R49 (and the capacitance of C2). Pin 13 of IC4-d is the gating input. If pin 13 is high (as when jumpered to R27), the clock will run. If pin 13 is low (as when jumpered to ground on SO8). the clock will stop. If we were to jumper pin 13 to R27 and then connect a switch between ground and pin 13, we could turn the clock on and off simply by

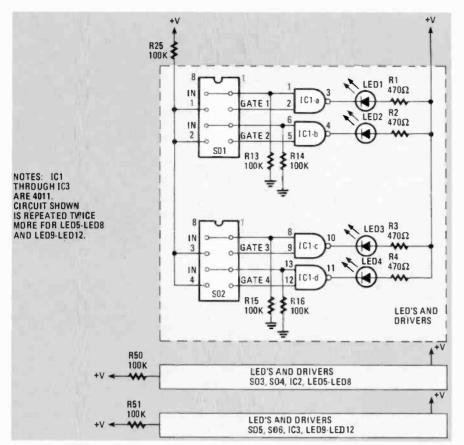


FIG. 1—BUFFERED LED's are included in the Work Station's design for use as output indicators. Buffer circuitry is required because many CMOS IC's cannot drive LED's directly.

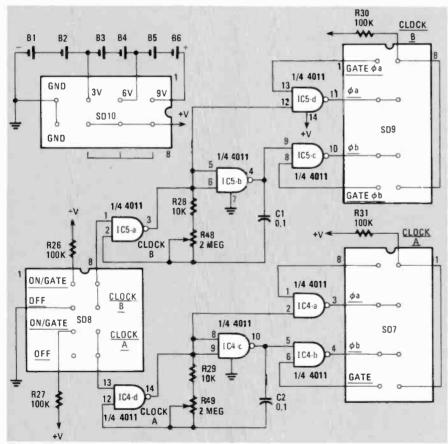


FIG. 2—TWO-PHASE CLOCK circuit includes buffering and permits gating of each phase, allowing a variety of pulse combinations. Power supply provides 3, 6 or 9-volts.

using the switch.

The two phases of Clock A are buf-

fered by IC4-a and IC4-b. Each buffering NAND gate also has available an

additional gating input. That is convenient if you would like to keep one phase of the clock high while letting the other phase run normally.

Figure 2 also shows the Work Station's power supply. Since CMOS devices require very little current. batteries can be used as the power source: that allows the Work Station to be highly portable. The six "C" cells are connected to SO10 so as to provide 3, 6, or 9-volts DC. Jumpering the desired voltage to pins 6, 7, or 8 of socket SO10 will provide that voltage to the Work Station's circuitry. One of the remaining pins of those three can be used to jumper the selected voltage to the solderless breadboard. Power can be removed from the breadboard and the Work Station by removing the jumper in socket SO10.

Debounced switches: No switch is truly ideal. That is, the switch does not make (or break) contact at the instant you activate it. Actually, the mechanical contacts in the switch open and close quickly many times (bounce) before they come to rest. While that may not be of much consequence in your living-room lamp, the CMOS circuits you are using will more than likely see the operation as multiple switch closures. As a result, your circuit might seem to act quite erratically, although it is doing exactly what the switch is telling it to do! For that reason, switches should be debounced, or made to act more nearly in the "ideal" manner.

The Work Station contains four debounced switches as shown in Fig. 3. Taking S1 as an example, we see that prior to pressing S1, C3 is charged to +V. When S1 is closed, C3 rapidly discharges to ground. When the voltage across C3 goes below the CMOS logic-low level (about +V/2), pin 11 of IC8-d goes high. When S1 is opened again, C3 begins charging towards +V through R32. When the charge on C3 goes above the CMOS logic-low level, pin 11 goes low. That "STEP" output is available at pin 1 of socket SO11.

It is also desirable to have a very short duration (pulse) output that does not depend on how long the switch is depressed. The STEP output from pin 11 is processed by IC8-c, C4, R33 and IC7-d to produce a short positive going pulse that is available at pin 1 of SO11.

#### Construction

A PC board is recommended, although any other form of construction will serve as well. The foil pattern is shown in Fig. 4 and the component placement is shown in Fig. 5. When mounting the resistors and capacitors, save the excess leads for jumpers. IC sockets for IC1 through IC8 are recommended. Note that resistors R15 through R24, R28, and R29 are mounted on the *foil* side of the PC board. They are "tack"-soldered by melting a small

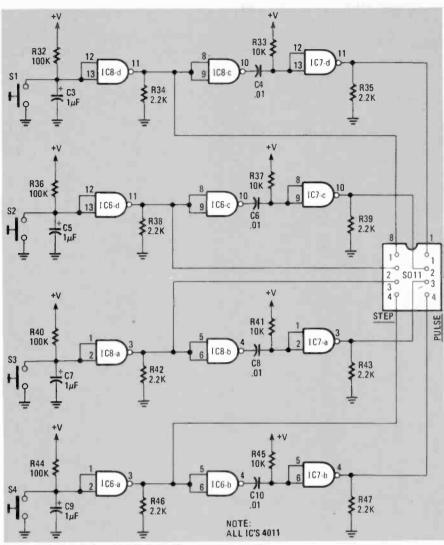



FIG. 3—FOUR DEBOUNCED SWITCHES are provided. STEP outputs remain active as long as switch is depressed; PULSE outputs provide brief, momentary change-of-state.



SOME COMPONENTS are mounted and tacksoldered on foll side of PC board.

amount of solder on the foil area and then reheating that solder while placing the component lead on the foil area. One lead of R28 is tack-soldered to variable resistor R48, and the same is done with R29 and R49. The battery connections are also tack-soldered to the foil side of the PC board. The battery connections should be of sufficient length to allow the PC board to be easily remove when batteries need replacement.

Eighteen "U" shaped jumpers should be formed from the excess component leads. Those jumpers can then be used in sockets SO1 through SO9 when the gating inputs are not being used.

It is advisable to mark the PC board in a fashion similar to that indicated in the photo of the author's mode. That can be accomplished with a felt-tipped pen or transfer lettering. If transfer lettering is used, the PC board should be marked before mounting any components on it.

#### PARTS LIST

All resistors ¼ watt, 5% unless otherwise noted

R1-R12—470 ohms R13-R27,R30-R32,R36,R40,R44,R50,

R51—100,000 ohms R28,R29,R33,R37,R41,R45—10,000 ohms R34,R35,R38,R39,R42,R43,R46,R47—

2200 ohms R48, R49—2 megohms, potentiometer, linear taper

Capacitors

C1,C2—0.1 µF ceramic disc

C3.C5,C7,C9—1  $\mu$ F, 15 volts, electrolytic C4,C6,C8,C10—0.01  $\mu$ F ceramic disc

Semiconductors

IC1-IC8-4011 CMOS quad, 2-Input,

MAND gate

LED1-LED12-jumbo red LED

S1-S4—momentary pushbutton switch, N.O., PC-mount (Digi-Key EQV-P1R or equivalent)

SO1-SO11-8-pin DIP socket

B1-B6-11/2-volt "C" cell

Miscellaneous: solderless breadboard (Global Specialties EXP-300 or equivalent), PC board, case, three dual-"C" cell battery holders, two knobs, hardware, wire, solder, etc.

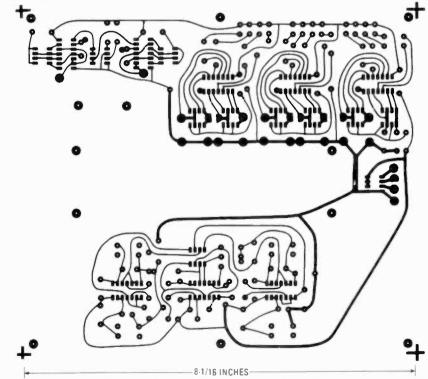


FIG. 4—LARGE PADS on foil side of PC board are used for tack-soldering components. Component side of board also serves as work surface.

TO 3V

POWER

0

Finally, obtain a 12-foot length of No. 20 or No. 22 solid-conductor insulated wire. From that, cut five 1-inch lengths, five 1½-inch lengths and so forth up to five 5-inch lengths. Strip ¼-inch of insulation from each end of each wire. Those 45 wires will serve as jumpers on the breadboard and for connections between sockets SO1 through SO11 and the breadboard.

#### Checkout

Place "U"-shaped jumpers between the pins of the sockets indicated in Table 1. All these connections are done from the top sides of the sockets. of course. Place an insulated jumper between pins 2 and 7 of POWER socket SO10. That will supply six volts to the Work Station. Place one end of a 5inch jumper into pin 6 of SO10. Starting with SO1, touch the other end of the jumper to pin 1 and then pin 8. In both instances, LED1 should light. Repeat that procedure for the remaining 11 LED's. Again starting with SO1, move the end of the "U"-shaped jumper connected to pin 7 over to pin 8. Similarly move the jumper-end at pin 5 to pin 6. Now, place the free end of the 5-inch jumper into pin 7. You should see LED1 light. Move the 5inch jumper end to pin 5. Now, LED2 should light. Repeat that procedure for the remaining 10 LED's. Finally, reposition the "U"-shaped jumpers.

01 ★ 14F Next we will check for proper oper-MOUNTING HOLES LED 1 THROUGH LED 12 B26R27 -R31 -R30 ₹ 2 MEG FIG. 6—TARGET-SHOOTING GAME circuit calls for among other things, seven integrated circuits. ten LED's and two push-button switches. Com-0 pare this with circuit in Fig. 7. 0 R49 R-18 R 19 R 20 0 SDLDERLESS BREADBOARD

0

≥ 2 MEG

**≹**100K

1µF

10K **₹** 

RESET

SHOOT

**₹**100 K

FIG. 5—SOLDERLESS BREADBOARD is mounted in middle of board using four sets of 6-32 hardware.

MOUNTING HOLES

SDII

PULSE R42

R33 - - R35

-R34-

₩C3-

R39-

₽R47~

R36 R45

DOTTED LINES INDICATE PARTS TACK SOLDERED

ON FOIL SIDE OF BDARD

ation of the switches. Place one end of a 5-inch jumper in pin 1 of SO6 (LED11). Place the other end into pin 8 (Switch 1 STEP output) of SWITCH OUTPUT socket SO11. Press and hold S1. As long as S1 is depressed, LED11 should glow. Move the jumper end to pin 1 of SO11 (Switch 1 PULSE output). When S1 is depressed, LED11 should glow very faintly for an instant and then go dark. Release S1. Repeat that procedure for the remaining three switches.

470Ω

CLK

4017

RESET

ENABLE

.8.

15

"A"

Now we will check the operation of the clocks. Place a jumper between pin 8 of SO6 and pin 2 of SO7. Place another jumper between pin 6 of SO6 and pin 3 of SO7. That connects LED11 to  $\phi$  a of Clock A and LED 12 to  $\phi$  b of Clock A. Rotate R48 fully counterclockwise. You should see LED11 and LED12 blink alternately. As you rotate R48 clockwise, the rate should increase until both LED's appear to be on con-

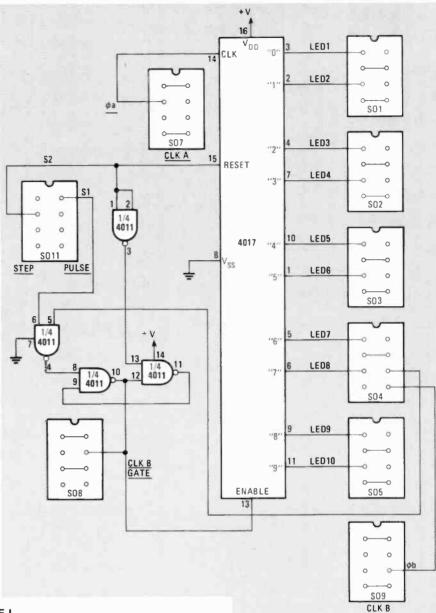
tinuously. Place one end of a jumper into pin 8 of SO11 (Switch 1 STEP output). Rotate R48 fully counterclockwise and remove the "U" jumper from pins 4 and 5 of SO7. Place the jumper from \$1 into pin 5 of \$07. That should result in LED12's staving lit. Pressing S1 should cause LED12 to blink again. Repeat that procedure with the S1 jumper in pin 8 of SO7 for LED11. Rotate R48 clockwise. Finally. move the jumper from \$1 to pin 5 of SO8 (CLOCK A GATE). You should see LED11 go dark. Pressing \$1 should cause LED11 to glow again. Repeat that procedure for Clock B, after replacing the jumpers in SO7.

At this point, we have determined that all circuits are operating properly. Now let's try out the Work Station.

#### Putting it to work

Let's make a target shooting game. We'll have 10 LED's in a row. When we start the game, LED1 will come on for a short time. When it goes dark, LED2 will come on for a short time. and so forth. After the tenth LED goes dark, the sequence will start again with LED1. We'll select one LED which we want to be the target (say LED8). If we press a switch when LED8 is on. the sequence will stop and LED8 will start to blink, indicating a "hit". Otherwise the LED's will continue circulating. We must also have a RESET switch that restarts the game when we want to continue.

One possible circuit for that game is shown in Fig. 6. You will note that seven IC's are required. Let's breadboard that circuit on the Work Station. The breadboard connections are shown in Fig. 7. Notice that with the Work Station, only two IC's are required.



along with jumper wires.


FIG. 7-GAME CIRCUIT shown in Fig. 6, as constructed using Experimenter's Work Station. The only components required are two IC's,

Once the circuit has been breadboarded, rotate R48 and R49 to midposition and apply power. LED's 1 through 10 will begin lighting in sequence. Pressing S2 will reset the circuit and LED1 will remain lit as long as \$2 is depressed. Release \$2 and the sequencing will begin again. If S1 is depressed when LED 8 is lit, the sequencing will stop and LED8 will blink on and off. By rotating R49 more clockwise, the sequencing rate will increase, making the game more difficult. The blinking rate for LED8 can be adjusted with R48.

That is just one example of the use of the Work Station. From it you can see how the Work Station allows you to create circuits, quickly and easily. modify them at will, and reuse the components when the circuit is no longer needed. R-E

TABLE I

Socket	From pin	To pin	Function
SO1	2 4	7 5	LED1 GATE LED2 GATE
SO2	2 4	7 5	LED3 GATE LED4 GATE
SO3	2 4	7 5	LED5 GATE LED6 GATE
SO4	2 4	7 5	LED7 GATE LED8 GATE
SO5	2 4	7 5	LED9 GATE LED10 GATE
SO6	2 4	7 5	LED11 GATE LED12 GATE
S07	1 4	8 5	φa GATE (Clock A) φb GATE (Clock A)
SO8	1 3	8 6	Clock B GATE Clock A GATE
SO9	1 4	8 5	φa GATE (Clock B) φb GATE (Clock B)



## METAL DETECTORS

Searching for buried treasure can be a profitable—and sometimes expensive—pastime. Before you purchase any equipment, know its capabilities.

**ROBERT F. GALLAGHER** 

MOST PEOPLE WHO USE METAL DETECtors don't seem to be too concerned with what makes their detectors detect. After reading over the instructions, they blithely set out to make their fortunes.

Many coin collectors are using their metal detectors for what is called "coin shooting." Other hobbyists are concerned with digging up artifacts—things that were popular during Revolutionary times—like cannon balls as big as shotputs, or tools and eating utensils from that era. Other treasure hunters look for valuable objects on the bottom of streams and lakes.

Some experts say it doesn't matter whether you're using an inexpensive or expensive detector. But as we see it, the construction of a detector, and its circuitry, are important in the production of a quality product, and in doing the job for which it has been purchased.

We spoke with a man who decided about a year ago to make "coin shooting" a hobby. His advice is to gather as much literature as possible on various types of metal detectors before you make a decision to buy one. He selected a detector that has helped him dig up about 1500 coins during the past year.

That's prudent—when you figure that metal detectors cover a price-

range from \$40.00 to \$350.00-plus. It's much like any other hobby or sport. Initially, you wouldn't buy the most expensive golf clubs after making the decision to become a weekend golfer.

Today, there are a number of amateur treasure hunters who not only are concerned with what they find, but who want to know something about the circuitry that stirs up the buzzing sounds that indicate when they should start digging.

#### Kinds of metal detectors

There are two basic types of metaldetector circuits—the transmitter/ receiver (T/R) and the very low frequency (VLF) type.

The T/R type is where a transmitter circuit radiates a signal, that, when bounced back, is detected by the receiver circuit. When a conductive target interrupts the field, an audio response is generated.

Basically, the VLF unit is a T/R type circuit that operates below 30 kHz. It is typically more sensitive and has greater depth capabilities than the higher-frequency T/R type circuit.

The word "discrimination" is important to the treasure hunter. He doesn't want to spend half of his free time digging up bottle caps, pull tabs, foil, or other useless objects. The dis-

criminator is a circuit with a built-in ability to tell the differences among an extremely wide variety of objects while rejecting trash.


Metal detectors are much more sophisticated today than they were a few years ago. There were no discriminators, and no matter what the detector cost, it could not tell the difference between trash and treasure.

Today, leading manufacturers offer a diversity of detectors with prices falling in the range of \$40.00 to \$440.00.


#### What's available

Metal detectors are available from many sources. We have listed the most available ones at the end of this article. For more information circle the appropriate numbers on the Free Information card in this issue.


Although considered low-priced, the \$79.95 Deluxe TR Earth Challenger has a sensitivity found in higher-priced models. Features include a 10-turn metal/mineral tuner, 6-inch water-proof search coil, a ¼-inch stereo ear-phone jack for plugging into the user's own headset, eight "AA" batteries with snap-lock battery door, and an adjusting telescope shaft which extends to 44 inches. It's of all-metal construction and weighs two pounds, five ounces. Its circuit is shown in Fig. 1.



ALMOST LIKE SELECTING golf clubs. Prospective metal detector buyer checks them out.



GROUNDTRACK metal locator from Heathkit is said to work in up to two feet of water.



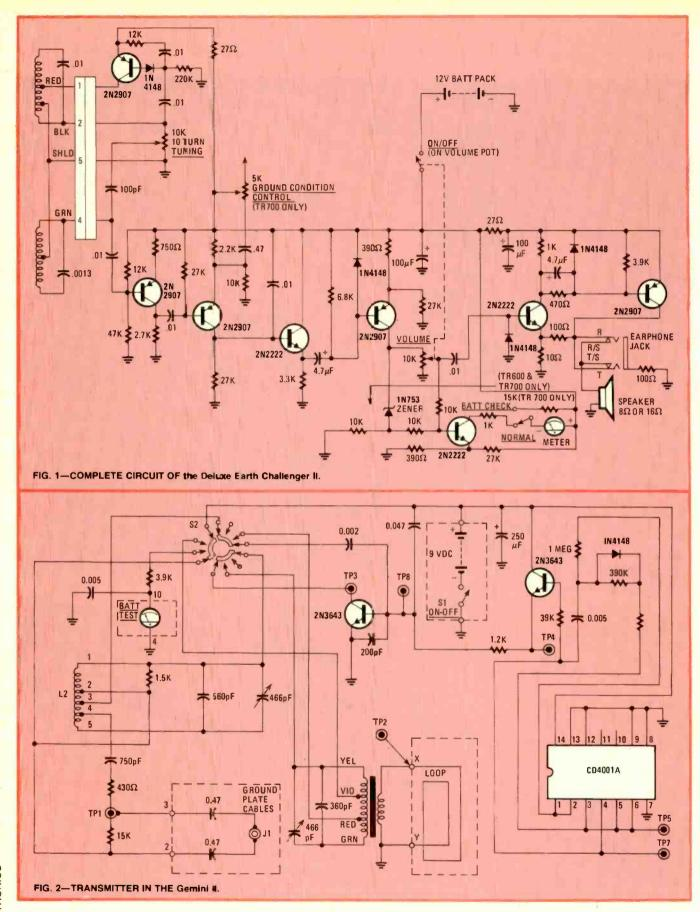
COIN SHOOTING is the function of the Heath GD-1190, Search coll is optimized for this.

Bounty Hunter, a Tempe, Arizona based detector manufacturer, has introduced a unit called the *Red Baron*. Considered high-priced, it sells for about \$400.00 and comes with an eight-inch coil.

A versatile detector, mode changing, and retuning are combined in one control button. It handles mineralized and non-mineralized soil in all-metal or discriminate modes.

The Red Baron's synchronousphase discrimination circuitry enables discrimination at VLF depths. It's a technique that uses a type of analog computer that reads the sensing signal of the combined targets and matrix (supporting soil around the target) then subtracts the effects of the matrix—leaving only the sound of the target itself to analyze.

Recently, Bounty Hunter added a



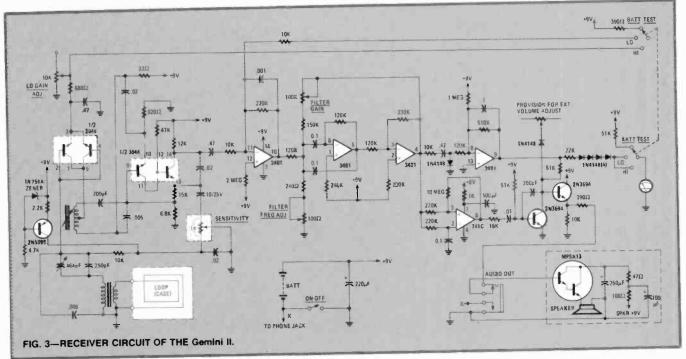
TR discriminator to the *Red Baron*, and now offers a selection of three modes: VLF (normal mode) SPD (ground-reject discrimination) and TR discrimination (for standard TR

operation with good depth and stability in non-mineralized ground).

Another popular Bounty Hunter offering is the 840 VLF/TR. A discriminator with pushbutton tuning, it in-

cludes a battery check and a sensitivity meter. It weighs only 3¾ pounds and reportedly is ideal for those who fancy "coin shooting."

Edmund Scientific has a unit priced





HUNTING UP THE RIGHT SPOT to dig takes practice to fine-tune your skill in using the device.

at about \$40.00. It is recommended for the beginner who wants a fully transistorized detector offering quality performance.

Another respected name in the metal detector field is "Fisher." The Fisher Research laboratory at Los Banos, California, has developed an effective research and development program.

One of their most popular T/R detectors is called *Gemini II*, and sells for about \$350.00. (See schematic. Transmitter in Fig. 2, receiver in Fig. 3.) It fills the needs of an enthusiastic group of serious treasure hunters, who actively search for—and sometimes locate—major treasures.

Gemini II users have come up with

hoards of coins, gold and silver bullion, treasure chests, ore veins, and other deep treasure caches. This unit also has industrial uses, as it is capable of tracing water, gas, and sewer pipes—and electrical or phone cables—whose whereabouts have been forgotten.

When assembled, it measures 51 inches, weighs just 11 pounds, and has an output frequency of 82 kHz + 5 kHz. Housed in a closable, two-section, high-impact plastic case, it features moisture-proof solid-state circuits and offers quite a good penetration sensitivity.

Fisher's top-of-the-line model is listed as a VLF 555-D. The VLF discriminate mode rejects unwanted targets while still detecting deep coins that other detectors miss, claims the manufacturer.

Edmund Scientific reports many

#### METAL DETECTORS

For more information, circle the corresponding number on the Free Information card inside the back cover.

Bounty Hunter, Inc. 1309 West 21st Street Tempe, AZ 85282 CIRCLE NO. 96

Edmund Scientific 101 E. Gloucester Pike Barrington, NJ 08007 CIRCLE NO. 97

Fisher Research Laboratory 1005 I Street Los Banos, CA 93635 CIRCLE NO. 99

Heath Company Benton Harbor, MI 49022 CIRCLE NO. 98 compliments on its Wildcat VLF Discriminator. Priced at about \$280.00, it boasts instant tuning and true discrimination when used in just about any kind of terrain.

Batteries are included with this unit, which features a 61/4-inch, water-proofed search coil, a sensitivity adjuster, 31/2-inch intensity meter, battery tester, and push-button tuning for making quick adjustments.

The Heath Company, a well known manufacturer of electronic kits, also has a line of metal detectors. All of their detectors are available only in kit form. The top-of-the-line model GD-1290 features a VLF circuit, adjustable discrimination, 6-inch search coil, and collapsible shaft. It contains both a meter and speaker for the detector output plus a headphone jack. Power is supplied by 6 "AA" cells or an optionally available nickel-cadmium battery pack. The model GD-1290 sells for \$189.95.

There are two more metal detectors in the Heath Company line. The model GD-1190 has many of the features of the model GD-1290, but it sells for \$119.95. Known as the "Cointrack," its purpose is obvious from its name.

The lowest-priced model in the Heath line is the *GD-348* and it sells for

It seems to us that there is a metal detector available in just about anybody's price range. But all of the experts emphasize: Don't invest too much money until you really know what you're doing, or what you're looking for. Everyone agrees that treasure hunting is fun and profitable—and the more knowledge you gain, the more profitable it becomes. And we mean that in more than one sense of the word.

## RADIO-ELECTRONICS

## TTL DESIGN: TRICKS & TIPS

Designing with TTL? Check out the tip sheet in this article before you go one step further. If you aren't aware of all of the notes in this article, learn them before you continue.

JOSEPH E. POWELL, JR.

DURING THE LAST FIVE YEARS. THE Integrated-circuit industry has made tremendous technological advances and has created new and exciting IC families. We now have CMOS, PROM's, ROM's, and a host of other families; but the designer's "workhorse" is still the old reliable TTL (Transistor-Transistor Logic).

Texas Instruments introduced the first TTL package to the electronics industry in 1964. From that early beginning, the TTL logic family has become so economical, versatile, and easy to use that today almost all digital circuits contain at least one of the packages.

Even though TTL chips are relatively easy to use, designers, (particularly the first-time user), often overlook simple but critical design procedures. This article identifies those procedures and offers tips and short-cuts for implementing them.

All TTL inputs and outputs exist either in a HIGH or as a LOW condition. These two conditions are often referred to as states. A HIGH, or positive state is any input or output that is between +2.4 volts and +5.0 volts. A HIGH state must also allow for leakage currents. An input or output is called LOW any time its voltage is between +.8 volt and ground. A LOW input also needs a lowimpedance path to ground that can handle 1.6 mA. A good rule of thumb to follow when dealing with inputs is: Input swings must not exceed the positive supply voltage (+5.0V) or go below ground (0 volts).

When selecting a power supply, remember that each gate in an IC pack-

age draws current. A practical method of determining how much current each gate draws is to divide the total supply current (I<sup>cc</sup>) by the number of gates contained in that package. The most reliable method, however, is to check the data sheet for each component.

Every gate has a fan-in (input requirements or capabilities) of one and an output (fan-out) that can drive up to ten different loads. If more than ten loads are connected to any one output line, that gate's noise margin is severely impaired. Once the noise margin is impaired, the voltage and current swings become too small to operate all the loads properly. A gate's output voltage (HIGH state) is typically 3.3 volts but it can be boosted to a full +5.0 volts by adding a 2.2K pull-up resistor as shown in Fig. 1. An output transistor and a 1K resistor added to a gate's output (Fig. 2), will provide more current.

If a gate is used as a line driver, remember to use it for that purpose only. Also, never connect the inputs of other gates directly to the output of a gate that is being used as a line driver. If a receiving gate is hooked directly to the output of a line driver, line reflections can cause false inputs. The line-driving gate itself may become excessively

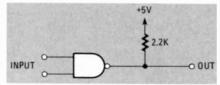


FIG. 1—ADDING A PULL-UP RESISTOR, 2.2K, is all it takes to boost a gate's HIGH output to a full 5.0 volts.

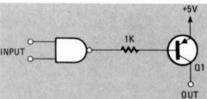


FIG. 2—IF YOU NEED MORE CURRENT from the gate's output add an output transistor and a 1K resistor.

loaded and cause long delay times. Therefore, the line driver's output must first be properly terminated through a resistor network or by some other means. Always decouple line driver and receiver gates by placing a 0.1- $\mu$ F capacitor across the IC package ground and supply voltage.

Most TTL gates are high-speed devices that can switch at speeds of 20 MHz or more. That rapid switching causes high-frequency current spikes to appear on the power lines. Even though those current spikes are noise, some gates (flip-flops and counters) may see them as trigger pulses. Noise caused by current spikes is only one of the many problems that TTL gates are susceptible to. In a real circuit, noise can come from crosstalk, line reflections, the power supply, or from the environment itself.

Those noises and other associated problems don't have to be "hair-raisers" or "eye-rollers" if the simple and practical design procedures outlined below are followed:

1. USE A REGULATED +5 VOLT SUPPLY! The key word here is regulated. TTL circuits are usually designed to operate from a single +5-volt sup-

NOVEMBER

ply. Manufacturers usually guarantee the proper operation of their IC's as long as the supply voltage is between +4.75 and +5.25-volts ( $\pm$  5%). Therefore, a regulated +5-volt supply must be one of your most important design considerations.

2. USE HEAVY WIRE FOR ALL POWER CONNECTIONS. For your circuit to operate properly, it must first receive all the power that it requires. Number 20 AWG wire works in most TTL power-line applications. These power lines should be laid out so the transmission path impedance is

as low as possible.

3. USE GROUND AND POWER PLANES-IF POSSIBLE. As we said before, TTL circuits are high-speed switching devices. To minimize current spikes caused by that fast switching, keep power and ground planes (PC board areas) as large as possible. A large ground plane acts as a low inductance return for the supply voltage. A ground plane is used if it is not essential to avoid ground loops.

4. USE BYPASS CAPACITORS. The internal design of most regular TTL circuits uses the totem-pole output arrangement shown in Fig. 3. As the TTL gate switches from one state to the other, there is a short time period when both internal output transistors, Q1 and Q2, will be ON. When that occurs, there is a direct low-impedance path between the supply voltage and ground. The result can be 10-to

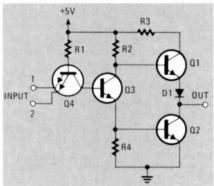


FIG. 3—TOTEM-POLE ARRANGEMENT is used in the internal design of most TTL IC's.

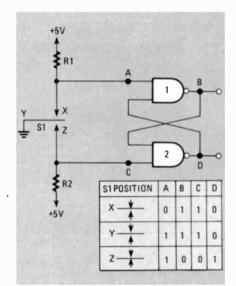


FIG. 4—DEBOUNCING CIRCUIT quickly and easily eliminates the problems of contact bounce.

100-mA current spikes. To solve this problem. place a  $.01-\mu F$  capacitor between the IC's supply input and ground. Keep capacitor leads short and locate it as close as possible to the IC package. If two to five packages are close together, a single capacitor connected across the +5V and ground lines is needed to do the job.

5. AVOID CROSSTALK! If wires that carry similar current or voltage signals are grouped too closely together, you'll get crosstalk. The magnetic or static field created by one wire interacts with the fields created by adjacent wires. To avoid crosstalk don't use wires that are longer than 10 inches. If you must use wires that are 10 to 20 inches long, route them close to a ground plane and do not bundle them tightly together with sim-

Twisted-pair wire and coaxial cable also effectively reduce crosstalk. Coax cable, however, is usually used only in very noisy environments.

6. DECOUPLE SUPPLY AGES. A power supply is not an ideal voltage source; therefore, it must be decoupled. An electrolytic capacitor that is rated for at least 10 volts and has a value of 4 to 100 µF will do this job nicely. The capacitor must be placed across ground and the point where the supply voltage first comes

into the board.

7. DEBOUNCE GATES THAT ARE CONNECTED TO MECHANICAL SWITCHES. The contacts of a mechanical switch actually strike each other several times before they finally close. Each time those contacts "bounce", a pulse is created. Flipflops, counters, and other triggerdependent gates interpret those pulses as signals. Two NAND gates placed between the switch and the receiving gate (Fig. 4) act as a "contact debouncer

When setting up a debounce circuit, always follow these four rules:

- A. Use a SPDT 'break-before-make' switch.
- B. Cross-couple the two NAND gates by using the output of gate one as input of gate two and vice-versa.
- C. Connect the switch input of gate one and gate two to +5 volts through a 1K resistor.
- D. Ground the switch to signal ground.

As a final precaution, never leave an unused input unconnected. An unconnected input will rise to a HIGH and become susceptible to noise.

Therefore, tie all unused inputs either to logically similar inputs or to +5V via a 1K resistor. Unused output pins can be left unconnected.

On most schematics, the connections for +5 volts and ground are not shown. Every TTL IC, however, needs those connections to work properly. If the guidelines set forth in this article and in the IC data sheets are followed, then the procedure of going from design to breadboard will be a snap.

#### REFERENCES:

- 1. Ott, Henry W., Noise Reduction Techniques, John Wiley & Sons, New York, 1976.
- 2. Lancaster, Don, TTL Cookbook, Howard W. Sams, Indiana. Pgs. 7-23. 1975.
- 3. Texas Instruments, Inc., Designing with TTL Integrated Circuits, McGraw-Hill, New York, 1971.

### MICROPROCESSOR

## use a *PIA* for SIMPLER µP-BASED

The peripheral interface adaptor is a versatile IC that allows a microprocessor to communicate with the outside world with ease. This article explains how it transfers data back and forth.

#### **DAVID R. ANDERSON**

THE PERIPHERAL INTERFACE ADAPTER (PIA) is one of the family of chips associated with a microprocessor. It operates as an I/O port interfacing the microprocessor with peripheral devices such as video terminals and cassette recorders. It is especially useful in computers and microprocessor-based projects. The PIA contains registers that can transfer data between the microprocessor data bus and the peripheral data bus under microprocessor control. Those registers provide the ins and outs that we will discuss here.

#### PIA in a computer system

Figure I shows how the PIA is connected in a typical computer system. The peripheral device could be any external device—such as a video terminal or cassette recorder. The peripheral data bus is an eight-line bus that is connected between the peripheral device and the PIA. It is a bidirectional bus—which means that it can move data in either direction.

The microprocessor data bus is also connected to the PIA. That bus is an 8-line bidirectional bus. As shown in Fig. 1, the microprocessor data bus is also connected to the random access memory (RAM) and read only memory (ROM).

An address bus is connected to the PIA, RAM, ROM, and the microprocessor. That enables the microprocessor to address the registers in the PIA which transfer the data between the microprocessor and peripheral data busses.

#### PIA operation

To understand how the PIA operates, let us assume that the microprocessor is ordered by the program to transfer a data byte from RAM to the cassette recorder. The first thing the microprocessor will do is to address the RAM byte and place it on the microprocessor data bus. Then, the micro-

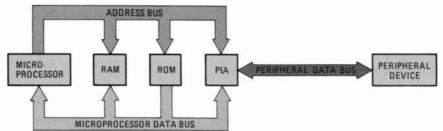


FIG. 1—HOW THE PIA IS CONNECTED in a typical computer system.

processor will set up the PIA registers as output interfaces. That causes the RAM data byte to appear on the peripheral data bus and to be applied to the cassette-recorder input.

If the microprocessor is ordered to write a data byte into RAM, the process just described is reversed. The microprocessor sets up the PIA registers as input interfaces and the data byte from the peripheral data bus is transfered by the PIA registers to the microprocessor data bus. From there the data is written into a specific RAM address.

As can be seen from Fig. 1, the PIA registers can input and output data bytes between the microprocessor data bus and the peripheral data bus. The PIA registers that perform the actual transfer of data can be programmed to function as inputs, outputs, or both at the same time. To see how that is possible let us examine a typical PIA.

#### A look at a typical PIA

A functional diagram of a typical PIA is shown in Fig. 2. The PIA has two sides, the microprocessor side and the peripheral side. The microprocessor side connects to the microprocessor data, address, and control bus lines. Those bus lines connect to their respective data, address, and control circuits.

The data circuits process the data from the microprocessor data bus and load it into the I/O data register on the

peripheral side of the PIA. Or, the data circuits read the data contained in the I/O data register and load it onto the microprocessor data bus. The address circuits process the address information received from the microprocessor. The address information is used to address the desired registers on the peripheral side of the PIA.

The control circuits receive information from the microprocessor. That information consists of control and timing signals necessary for the operation of the PIA.

There you have it, a very brief description of the microprocessor side of the PIA. If more detail is desired about the microprocessor side of the PIA see the data sheets for the PIA in question.

As shown in Fig. 2 the peripheral side of the PIA is divided into two parts, A and B. Each part contains three main registers. They move data between the peripheral data bus and the microprocessor data bus.

#### PIA registers

Figure 3 shows the main registers of a typical PIA. I/O data registers A and B transfer the data between the microprocessor data bus and the peripheral data bus.

Data-direction register A controls the direction in which data flows through I/O data-register A. If all eight bits of data-direction register A are

## NOVEMBER 1980

## **CIRCUITS**

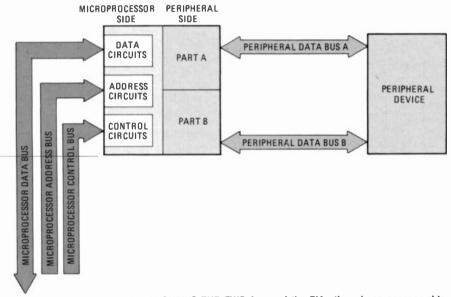


FIG. 2—FUNCTIONAL DIAGRAM SHOWS THE TWO faces of the PIA—the microprocessor side and the peripheral side.

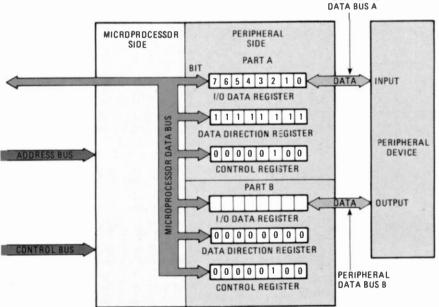


FIG. 3—MAIN REGISTERS OF A TYPICAL PIA. They include both data and control registers.

set to 1, all eight bits of I/O data-register A will output data to the peripheral data bus. If all eight bits of data-direction register A are set to 0, data flow will be from the peripheral data bus to

the microprocessor data bus.

Each bit of I/O data-register A can be controlled individually by loading a 1 or 0 into the corresponding bit of data-direction register A. For example, if the binary number 11110000 is loaded into data-direction register A bits 0, 1, 2, and 3 of I/O data-register A will be inputs, while bits 4, 5, 6, and 7 will be outputs.

In Fig. 3, data-direction register A is shown loaded with all ones. That sets up I/O data-register A to output eight bits of data to the peripheral data bus. Data-direction register B is shown loaded with all zeros. That sets up I/O data-register B to input eight bits of data from the peripheral data bus.

The number loaded into controlregister A determines whether datadirection register A or I/O data-register A is addressed. If control-register A is loaded with binary number 0000-0000 data-direction register A will be addressed. Any data from the microprocessor data bus will be loaded into data-direction register A. If controlregister A is loaded with binary number 00000100, as shown in Fig. 3, then I/O data-register A is addressed.

The microprocessor can then read data from I/O data-register A or load data into it depending on the number loaded into data-direction register A. The same principles apply to control-register B which is shown loaded with binary number 00000100 in Fig. 3.

#### **Addressing PIA registers**

The PIA registers with typical addresses assigned are shown in Fig. 4. As can be seen, both the I/O data registers and the data-direction registers have the same address. That makes it possible to change the direction of data flow through the I/O data register at any time during the running of a program.

To show how that works, let us assume we are running a program. During the first half of the program we want the I/O data register to function as an input (transfer data from the peripheral data bus to the microprocessor data bus). During the second half of the program we want the I/O data register to function as an output (transfer data from the microprocessor data bus to the peripheral data bus).

To do that, first we initialize the

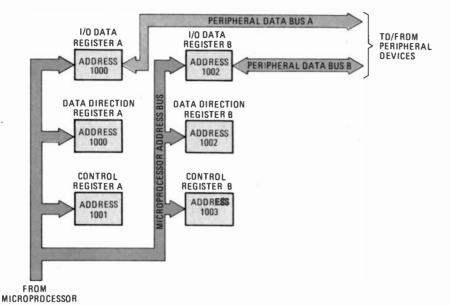


FIG. 4—PIA REGISTERS WITH TYPICAL addresses assigned. Both the I/O data registers and the data-direction registers have the same address.

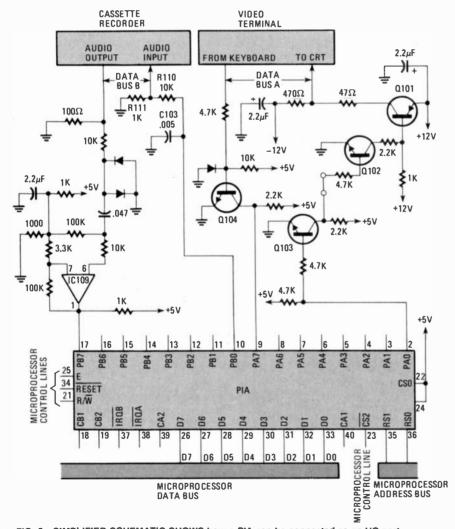


FIG. 5-SIMPLIFIED SCHEMATIC SHOWS how a PIA can be connected as an I/O port.

PIA with the following program instructions:

- Reset all PIA registers to zero. 2. Load number 4 into address

Resetting PIA registers to zero sets up the eight bits of the I/O data register to input data from the peripheral data bus. That is so because the data-direction register which determines the direction of flow through the I/O data register contains all zeros. The second instruction loads the number 4 into the control registers. That causes data sent to address 1000 to be applied to the I/O data register instead of the data-direction register.

After half the program has been run. the I/O data register may be programmed to output data to the peripheral data bus using the following instructions:

- 1. Load zero into address 1001.
- 2. Load 255 into address 1000.

3. Load 4 into address 1001.

With zero loaded in address 1001 all control-register bits are set to zero. That causes address 1000 to be assigned to the data-direction register. Loading 255 into address 1000 sets all eight bits of data-direction register to 1. That causes all eight bits of the I/O data register to output data to the peripheral data bus.

Loading 4 into address 1001 causes address 1000 to be assigned to the I/O data register. Any data sent to address 1000 is stored in the I/O data register. Since that register is configured as an output, the data stored in it will appear on the peripheral data bus.

#### Using the PIA

There are many uses for the PIA in microcomputer systems. For example. assume we want to use the PIA as an I/O port which can interface the microprocessor to a video terminal and a cassette recorder. Figure 5 shows how it can be done.

The video terminal is connected by peripheral data-bus A to the I/O data register in part A of the PIA. Since the video terminal requires a serial input. only one bit of I/O data-register A is required to output data to the video terminal. Transistors Q101, Q102, and Q103 act as buffers between the PIA output and the terminal input.

The video-terminal keyboard outputs serial data and only one bit of I/O data-register A is required to input data to the microprocessor data bus. Transistor Q104 acts as a buffer between the video-terminal keyboard output and PIA bit-7 input.

The cassette recorder is connected by data-bus B to the I/O data register in part B of the PIA. Since the cassette recorder audio input requires serial data, only one bit of I/O data-register B is required to output data. Resistors are part of R111, and R110 form a voltage divider to limit the signal level applied to the audio input. Capacitor C103 filters unwanted noise signals.

The audio output of the cassette recorder outputs serial data and is connected to one bit of I/O data-register B. The network between the audio output and I/O data-register B limits the signal to a level compatible with the input requirements of I/O dataregister B.

Once the ins and outs of the PIA are understood, finding new applications should be relatively simple.

## BUILD THIS

## UNICORN-1 ROBOT



## Assembling the Body

Part 4—Here's the first of two installments dealing with how to construct a body for the robot. This part describes the body frame and rotation mechanism.

JAMES A. GUPTON, JR.

SO FAR. WE'VE DISCUSSED THE DESIGN and construction of the *Unicorn-1* robot's manipulators (arms), end effectors (hands) and mobility base (legs). We are now past the most difficult aspects of its construction. This part of the series will deal with the body, and that is where the robot will begin to look like a robot.

#### **Body frame**

As shown in Fig. 27, Unicorn-1's body dimensions allow plenty of interior space for whatever hardware-up to, and including, a computer-you desire to add. The prototype body is 19 inches in diameter and about 20 inches in height. That has been more than adequate for the author's needs, but does not restrict you from using other designs; after all, one of the aims of this project is to allow you to use your own ingenuity. The skin of the robot will be made of Formica (which comes in standard widths of 30 inches) so you will easily be able to make a body 30 inches in height, if it suits you. That is an increase of 50% in height over the original specs.

And, of course, you don't have to be restricted to the R2D2 format. You can use just about any shape you desire.

If you haven't already done so, take an evening or two to decide what your robot will finally look like. That will not require any significant changes in the frame of the body, the principles of which we'll discuss here, but may affect you in the long run.

In any event, your robot's body will

need a supporting structure, and a mechanism to turn it from side to side. That's what this section is about.

Whether the ultimate form of the body is cylindrical or otherwise, a reinforcing structure will be needed. What's shown here is for a cylindrical body, although it can easily be adapted to other shapes. Figure 28 illustrates the top and bottom bulkheads, along with the locations of the eight supporting columns. The bulkheads are made from 5/8-inch particle board, cut to dimension with a saber saw. If you have no saber saw, inscribe the circumference of the bulkheads on the board, and drill a closely-spaced series of 1/4-inch holes along its outside as shown in Fig. 29. After those holes are drilled, the piece can be knocked out with a chisel. Whichever way you proceed, allow a bit extra for wastage—that part of the material that gets turned into sawdust or is chipped away in the process.

When the bulkheads have been roughcut, they can be dressed to their final dimensions with a wood rasp. Who says that robots are made entirely of metal!

If you make the effort, you will probably be able to find pieces of particle board at your local lumberyard as scrap at a very reasonable price. Should you have to purchase brand-new material, you may be able to get a "special cut," if you tell the person in charge exactly what you need.

The dimensions for the interior bulkheads for *Unicorn-1* were given in Fig. 28. The top bulkhead is nothing more than a ring-shaped section of particle board, while the bottom bulkhead has a three-legged shape, to support the body during rotation. The larger bulkhead opening in that bottom part permits maximum freedom for the cables running between the body and the mobility base.

After the two bulkheads have been cut to their final shape, the locations of the bulkhead support-columns should be marked (refer again to Figs. 27 and 28). First, draw a pencilled line completely around the bulkheads' circumference. That should be done .040-inch from the perimeter. The holes drilled along that line will be used to attach the columns to the bulkhead. Figure 28 identifies the specific holes that will be required.

Some of those holes, as has been indicated, will have to be countersunk (Fig. 30). That allows the screw heads to sit flush with the outside surface, and eliminates awkward bumps or bulges when the skin is fitted.

The eight wooden bulkhead-support columns are attached to the bulkhead with wood glue or epoxy, wood screws, and aluminum angle-braces. We don't take any chances.

After drilling the bulkheads for the support columns, drill "lead holes", top and bottom, to start the wood screws. That will help prevent splitting the columns. The lead holes should be about one-third the diameter of the wood screws themselves. Then, drill through those holes for attachment of the aluminum braces shown in Fig. 27. Lubricate the screws with soap to permit them to

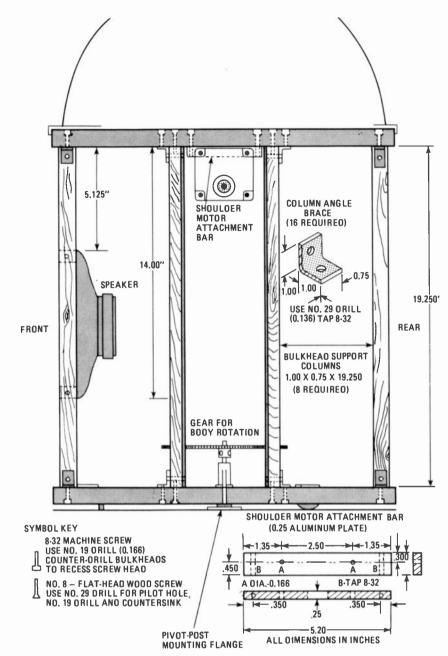


FIG. 27—ROBOT BODY supporting structure is of wooden construction. Note pivot-post mounting flange and ball-bearing wheels beneath the bottom bulkhead.


penetrate more easily, and to prevent splitting.

#### **Body rotation**


Unicorn-1's body turns on ball-bearing wheels that ride on the steel plate forming the top of the mobility base. The size of those wheels is not particularly significant, as long as the body maintains its clearance from the base. The units used in the original Unicorn-1 had a diameter of .875-inches, giving the bulkhead a clearance of .125-inch from the mobility base. One of these is shown in Fig. 31.

As we have done previously, we stress the fact that nothing about this robot is critical. Since you may be "scrounging" many of the components for this section, we'll present a list of allowable parameters, along with the dimensions we've found to be most satisfactory.

- Ball-bearing wheels: .375-inch to 1.125-inches diameter. For wheels larger than .5-inch, turn the mounting plate upside down (bearing mounting-flange facing up).
- Pivot-post mounting flange: .062-inch to 1-inch thick. Mount any flange thicker than .125-inch inside the top of the mobility base.
- 3. Pivot-post diameter: .250-inch to 1-inch (.250-inch to .375-inch preferred).



BENEATH THIS RUGGED EXTERIOR lies a frame of wood. Next installment will describe skin.



COMPLEX GEAR TRAIN used to slow 10,000-RPM motor to 11-RPM for body rotation.

- Gear-shaft bore diameters: .125inch to .750-inch (.250-inch preferred)
- 5. Body rotation speed: 4 to 22 RPM (10 to 12 RPM preferred).

Just as in the design of the mobility base, there is a choice of methods to drive the body. An inexpensive, high-speed motor may be used if its speed is reduced through a series of gears. A speed-reduction of about 1000:1 is required with this method to obtain a rotational speed of 11 RPM. That, it should be obvious, requires several gears.

The amount of speed reduction is a factor of the number of teeth on each gear. If one gear has 16 teeth and another has 48, the gears have a ratio of 1:3 and driving the second gear with the first will reduce the speed by that factor (the second gear will only make one revolution for each three made by the first). A train of such gears would eventually reduce the small motor's 10,000 RPM to a useable rate, but, as Fig. 32 shows, could turn out to be somewhat complex.

Also, the speed of rotation will be affected by the weight of the load (the robot's body, in this case)—the motor speed could be slowed by 10 to 20 percent by that factor.

As in the case of using gears to drive

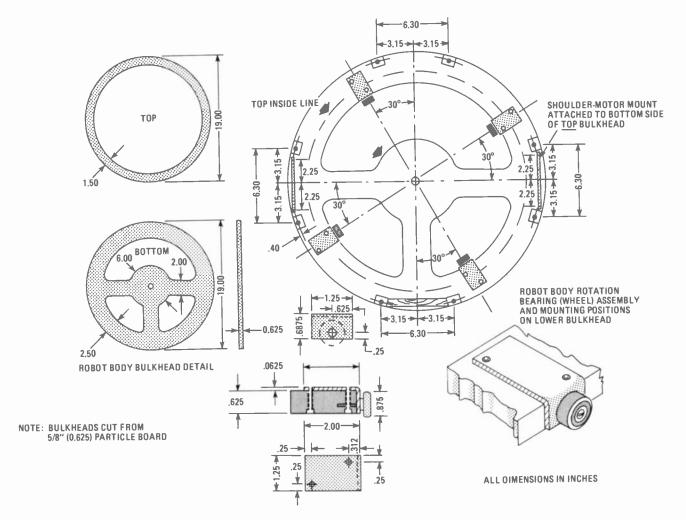


FIG. 28—TOP AND BOTTOM BULKHEADS are cut from particle board. Bottom bulkhead is sturdier to bear body weight. Bearing mounting brackets are made from %<sub>4</sub>-inch aluminum.




FIG. 29—A SERIES OF SMALL HOLES can be drilled to rough-cut bulkheads to shape.




FIG. 30—COUNTERSINKING holes in the bulk-head prevents screwheads from protruding.

the mobility base, this method presents more problems, perhaps, than it solves.

A much simpler method uses the same type of low-speed gear motor that was used to drive the mobility base. As shown in Fig. 33, this motor can be mounted directly on the bottom bulkhead and its shaft connected directly to the pivot post and/or the pivot-post mounting flange, located on the mobility base.

Mounting of this type of motor is fairly straightforward and presents the least number of complications. A 22-RPM gearmotor may be used, or, if you can locate it, a slightly slower-speed one (about 10 or 12 RPM) may prove to be preferable.




FIG. 31—BALL-BEARING WHEELS mounted on bottom bulkhead support body as it rotates.



FIG. 32—COMPARE complexity of this speed-reduction train with drive shown below.




FIG. 33—22-RPM gear motor provides simplest and most direct means of rotating body.

Motor connection will be made to a small terminal strip mounted in the body.

#### **Shoulder motors**

When the manipulators and end effectors were described, the robot was given

PARTS LIST											
Item	Size	Quan- tity	Supplier's part no.	Supplier	Item	Size	Quan- tity	Supplier's part no.	Supplier		
Particle board	19 × 19 in. mini- mum	2		Local	gears (for use with high-speed motor)	teeth, 1/2-in. face, 1/4-in. bore		023			
Wood strips	.25 × 1 × 19.25 in.	8		Local	motor)	48 pitch, 120	3	C48A18-	(A), (B)		
Aluminum plate	.25 × .75 × 5.2 in.	2	AP52	A or local		teeth, 1/a-in. face, 1/4-in. bore		120	0.0		
Aluminum angle	.0625 × 1 × 1 × .75 in.	16		Local	Pivot post	See text. Length to suit design	1		Local		
	(make from .0625 × 1-in.				Pivot-post mounting flange	See text	1		Local		
Aluminum sheet	angle, 13 in. long)		400		Body motor (high-speed)	3-amp, split phase, 12 volts	1	61.085	©		
Aluminum sneet	in.	4	AS3	(A) or local		DC or					
Ball bearing wheels	.875 in. diameter, .375 in. shaft di- ameter	4	B11-10	<b>A</b> . <b>B</b>	Body motor (22- RPM gearmo- tor)	22-RPM gearmo- tor, 12 volts DC	1	715-900153	<b>A</b> , <b>D</b>		
	or				Shoulder motor	22-RPM gearmo-	2	7 15-900 153	(A), (D)		
	.625 in. diameter, .25 in. shaft di- ameter	4	B11-9	A,B		tor, 12 volts DC			0.0		
Wheel mounting screws (known as "shoulder screws")	To fit wheel centers	4		Local	A The Robot Mart Room 1113 19 W. 34th St. New York, NY 10001						
Shoulder motor mounting screws	8-32	4		Local	(Catalog \$3.00)  (B) Winfred M. Berg, Inc.						
Gearmotor mounting screws	8-32, length as needed	4		Local	499 Ocean Avenue E. Rockaway, NY 11518						
Machine screws	8-32 × 1, Fillis- ter-head	44		Local	© Edmund Scientific Co. 101 East Gloucester Pike Barrington, NJ 08007						
Wood screws	#8 flat-head × 1 in.	20		Local	0	) Gledhill Electron P.O. Box 1644	nics				
Precision spur	48 pitch, 23	3	C48A18-	A.B		Marysville, CA 95901					




FIG. 34—SHOULDER MOTOR mounting plate is visible at very top of photograph. See Fig. 27 for body location.

the ability to bend his arms at the elbow and to open and close his hands. It would be useful to add another degree of freedom, which would allow the arms to be raised and lowered. That is easily accomplished with the same 22-RPM gearmotors we've already used.

A five-ohm, 20-watt resistor can be used to drop the motor's supply-voltage, thus slowing it down to a more suitable speed. (The same can be done for the body motor.)

The last cross-bar rod (at the shoulder hinge) on the manipulators has already been drilled to accept a shaft of the type found on these motors (refer back to Part 1, August 1980 issue). A simple bracket, shown in Fig. 27, allows the motor to be attached to the body. An actual installation of that sort is pictured in Fig. 34. Be sure that the mount is positioned so the surface of the gearmotor will be flush with the surface of the top bulkhead since, when the robot's skin is attached, a cutout will have to be made for the shoulder gearmotors, and their faces should be

flush with the skin's surface.

Again, the shoulder-motor wiring will be connected to a local terminal strip.

Alternatively, the manipulators may be affixed to .250-inch rods that are attached to the body frame, without motors. The motors can always be added later.

Bear in mind that, although the skin will be removable, as much interior work as possible should be completed before it is attached. Some of the things that remain to be added are:

- "Local" terminal strips for motor wiring and connections from them to the master terminal strip in the mobility base.
- 2. Speaker and LED installation.
- Installation of supports and brackets for radio control and/or computer equipment.

In the next section of this series, we'll complete the work described above and attach the skin. In addition, we'll describe the construction of the control box that will allow you to operate the robot by means of a cable running to the mobility base.

## A BYTE OF POWER

Triacs are one way of switching alternating current. Because they are solid-state and operate from logic-level signals, they are well-suited to interfacing computers with electrical devices. Here are plans for an 8-channel board to do just that.


#### L. STEVEN CHEAIRS

WITH THE ADVENT OF MICROCOMPUTERS a whole new world has opened up wide for the home-electronics enthusiast. processing are but a few of the uses that have become routine. An often overlooked area, and one where microprocessors excel, is in household controllers. Those may be environmental controls, room-lighting sequencers, darkroom aids, fire alarms, burglar alarms, appliance controls, sprinkler system controls, etc.... The list is bounded only by your imagination. One common requirement for most of those controls is the need to switch household AC power. The circuit described in this article contains eight separate AC power switchesa byte of power.

Each switch is isolated from the other seven. All of them use triacs to provide true bidirectional current flow. By choosing the appropriate resistor/capacitor values, either sensitive ( $I_{GT}$  <15 mA) or non-sensitive (15 mA < $I_{GT}$  < 50 mA) triacs may be used. ( $I_{GT}$  is the gate trigger-current.) Two of the eight power switches have all three triac lines brought out to the edge of the printed circuit card: that permits those on-board triacs to trigger two high-current triacs external to the PC board. The latter would be mounted on heat sinks and their terminals cabled to the printedcircuit board. The triacs are turned on or off with a logic gate—10 mA maximum current. The logic input is photooptically isolated from the AC poweroutput stage.

#### **About the circuit**

As stated earlier, the printed-circuit card contains eight identical switching circuits. Figure 1-a shows the circuit to use for an inductive load with a sensitive-gate triac, Fig. 1-b provides



BYTE OF POWER AC CONTROLLER board uses eight optoisolator-driven triacs to provide computer control of "outside world" AC-operated devices.

the inductive load-configuration for the non-sensitive-gate triac, and Fig. 1-c illustrates the setup for resistive loads. Each triac is driven by a MOC3011 optically-isolated triac driver which, in turn, is driven by a 74125-type buffer acting on instructions from a computer.

The optically-isolated triac drivers are fabricated using a gallium-arsenide, infrared light-emitting diode that is optically coupled to a silicon bilateral switch. The electrical insolation is about 7500 peak volts. The LED trigger current required to latch the output is typically 5 mA; the maximum is 10 mA. Since the input is driven by a open-collector gate operating at +5 volts, then the value of resistor R1

is chosen to provide greater than 10 mA of current through the diode. The value calculated for that circuit was 390 ohms.

The output driver has a terminal voltage, off-state, of 250 volts. At 70°C, the on-state current (full-cycle 60 Hz) is 50 mA; at 25°C the on-state current is 100 mA. Resistor R2 sets the current level for the output driver. For the sensitive-gate inductive-load circuit in Fig. 1-b, resistor R3 has a value of 2,400 ohms and capacitor C1 is equal to  $0.1 \mu f$ . For the nonsensitive inductive-load circuit, resistor R5 is 1.2 K and capacitor C1 is 0.2 µf. Resistor R4 and capacitor C2 are used to reduce false triggering due to line transients caused by the inductive load

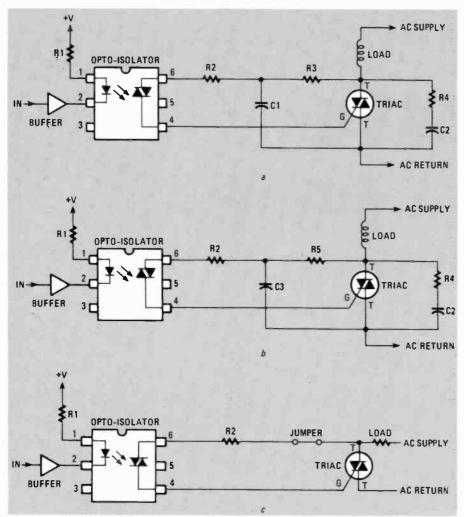


FIG. 1—USE THE TOP TWO CIRCUITS, a and b, with sensitive and non-sensitive-gate triacs, respectively, for inductive loads. Circuit c is for use with resistive loads.

element. A value of 10 ohms for R4 and 0.1  $\mu$ f for C2 seems to do the job quite well.

If a non-inductive load is to be switched, then the circuit can be simplified as shown in Fig. 1-c. Capacitor C2 and resistor R4 are not needed since no inductive "kick-back" will be seen. Also, resistor R3 and capacitor C1 are unnecessary. Place a jumper wire where resistor R3 would have been located.

#### Thermal considerations

On the printed-circuit board, space is provided for a small, 1 x 1-3/16-inch. TO-222-style heat sink. The maximum current that can be passed through the AC switch is a function of its power dissipation. That factor is defined by the thermal resistance between the silicon chip and its environment, the ambient temperature, and the maximum junction temperature. Before beginning construction, one must decide the amount of power needed. If more power is needed for the load than can be handled by the triac and its heat sink, then a heavier-duty, offcard triac and heat sink must be connected to the board.

To determine how much current

can be passed through a triac, you must first determine the amount of power that can be dissipated by the silicon chip into its environment. Heat (power) can be removed by any of three means: conduction, convection, or radiation. Heat transfer by conduction is very effective in moving energy from the chip to the heat sink. Convection is the mode of transfer that transfers heat from the heat sink into the air. A portion of the heat is also radiated from the heat-sink fins.

Since most readers are familiar with the basics of electrical energy

flow, a comparable model will be used to illustrate heat flow. Electrical resistance is defined by Ohm's law. Ohm's law states that resistance to the flow of an electrical current (in ohms) will equal the potential divided by the current (R=E/I).

The potential will be measured with reference to ground; that is, potential will be the difference in voltage available from the energy source and the ground level ( $E=E_S-E_G$ , where E is the potential,  $E_S$  is the potential level of the source, and  $E_G$  is the potential level at ground. Thus, an equation for the electrical resistance is  $R=(E_S-E_G)/I$ . Generally  $E_G$  will be zero since it is defined as system ground. Current flow is represented by I

For thermal resistance, a similar equation exists: potential is the difference between the source temperature and the ambient temperature; energy flow is the power (heat) dissipation. Therefore,  $\theta_{JA} = (T_J - T_A)/P_D$ ; where  $T_J$  is the junction temperature in degrees Celsius,  $T_A$  is the ambient temperature in degrees Celsius,  $P_D$  is the power dissipation in watts, and  $\theta_{JA}$  is the thermal resistance from the silicon chip's junction to its environment in degrees Celsius per watt.

Heat must flow from the junction of the chip to the triac's case, then from the case to the heat sink, and then from the heat sink to the air. At each of those interfaces a certain amount of thermal resistance is encountered. If we were discussing electrical energy flow, a simple resistor network as seen in Fig. 2-a could be drawn. Let us use an analogous method to represent the thermal energy flow in Fig. 2-b. Three resistors, the thermal interfaces, are connected in series. One end is connected to the heat source and the other is the environment, which is at a lower energy potential. The first resistor would represent the thermal resistance from the chip's junction to the triac's case,  $\theta_{IC}$ : from Motorola's specification sheet for the 2N6349A triac, a value of

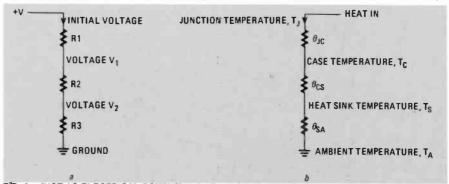


FiG. 2—JUST AS ELECTRICAL POTENTIAL (voltage) is referenced to ground (a), so can the temperature of a semiconductor junction be referenced to the temperature of the air in its vicinity (b).

 $2^{\circ}C/W$  is given for  $\theta_{\ 1C}$  . The next resistor represents the thermal resistance between the 2N6349A's case and the heat sink. Assuming that thermal grease is used, the value of  $\theta_{CS}$  is 0.8°C/W. The author used a heat sink with an OSA (thermal resistance from sink to environment) rating of 19°C/W. Therefore, the total thermal resistance is a sum of these three resistances:  $\theta_{JA} = \theta_{JC} + \theta_{CS} + \theta_{SA}$ . The value of  $\theta_{JA}$  is 21.8°C/W.

If we assume a temperature of 60°C inside the cabinet that the printed circuit will be housed in, and use the maximum junction temperature from the thermal equation presented earlier. then the maximum power dissipation at the junction will be 21/4 watts. From the curve shown in Fig. 3, one can determine that the maximum current. I<sub>T</sub>, at 60°C will be on the order of 21/2 amps. This means that, at 117 volts AC, devices up to about 290 watts can be switched. That is a maximum rating; For practical applications keep your current level to between 11/2 and two amps. If more current is required, use the triac off-card on a heat sink with a lower  $\theta_{SA}$  rating. Note: Two of the eight switches have all three of the required lines brought out to the edge of

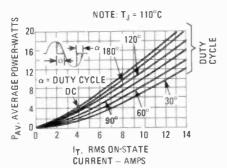


FIG. 3—POWER DISSIPATION plotted against current. Use DC curve for your calculations.

#### PARTS LIST—AC SWITCH

All resistors 1/2 watt, 10%, unless otherwise noted

R1-R8-390 ohms, 1/4 watt, 5%

R9-R16--180 ohms R17-R24--2400 ohms or 1200 ohms (see

note below)

R25-R32-10 ohms

Capacitors

C1-C8, C17-0.1 µF or 0.2 µF (see note below)

C9-C16-0.1 µF

Semiconductors

IC1-IC8-MOC3011 optoisolated triac driver (Motorola)

IC9-IC16-2N6349A or eqivalent triac IC17, IC18-74125 quad bus buffer

Miscellaneous: PC board, heatsinks (8),

hardware, etc.

Note: The part numbers above are related to those given in the text and in Fig. 1 as follows: R1-R8 = R1, R9-R16 = R2, R17-R24 = either R3 or R5, R25-R32 = R4. C1-C8 = either C1 or C3, C9-C16 = C2.

the card so that extra triacs and heat sinks can easily be employed.

#### Construction

Construction is relatively simple

because the circuit is so straightforward. On his prototype, the author used 2N6349A devices. Since the typical gate current (IGT) for this triac can be as high as 25 mA, it is clas-

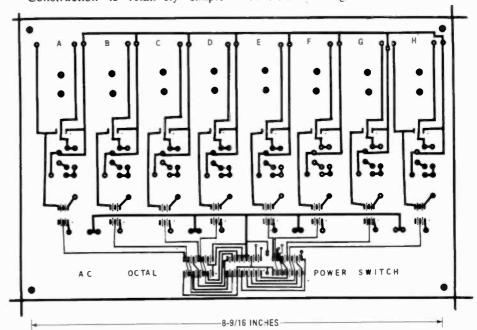
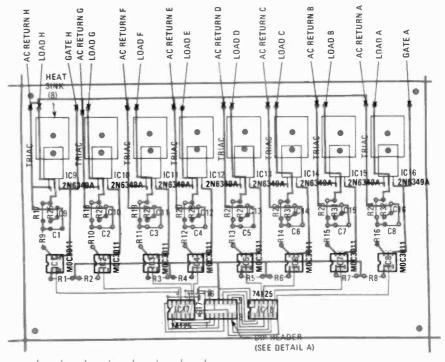


FIG. 4—AC CONTROLLER is built using an easily laid out PC board.






FIG. 5-ALL THREE LEADS of the outermost triacs are brought out to edge of board (see text). Detail "A" shows pinout of DIP header for connection to computer.




FIG. 6—CONNECTION to the AC controller is made through DIP header. Ribbon cable may be used instead of individual wires.

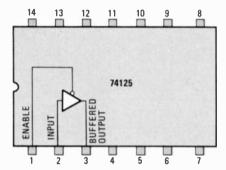


FIG. 7—ONE GATE of 74125 quad buffer. No output will be obtained unless both INPUT and ENABLE are at logic "O".

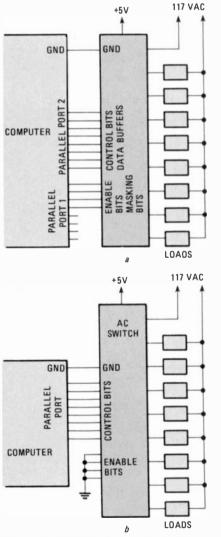


FIG. 8—IF SEVERAL PARALLEL PORTS are available at computer, use hookup shown in a; with only one port, use that in b.

sified as a non-sensitive gate type, and the circuit from Fig. 1-b was used.

If you have a sensitive-gate triac with similar pinouts (on the 2N6349A, pin 1 is main terminal 1, pin 2 is main terminal 2, pin 3 is the gate, and the tab is connected to pin 2), then use the resistor/capacitor values recommended for that gate-current range. (Refer back to Fig. 1-a.) And if only resistive loads—such as toasters, lamps, and coffee pots—are to be used, then you may omit capacitors C1 and C2 along with resistors R3 and R4 and install a jumper in place of resistor R3 as shown in Fig. 1-c.

The circuit uses a single-sided PC board, whose foil pattern is given in Fig. 4. It is quite simple to fabricate; but for those who don't have the facilities, a source for the etched board is given in the parts list.

When installing the triacs on the printed circuit card as per Fig. 5, use a liberal amount of thermal grease between the triac and its heat sink. Also, make sure that the fins of each heat sink clear the fins of its neighbor. The optoisolated triac drivers may be soldered to the board or plugged into sockets. Make sure they are oriented as shown.

After all the components have been installed and soldered into place perform a final inspection. Use Figs. 5 and 6 to check your work. Now connect a TTL driver, a 74125, to one of the input lines via the DIP header (refer to Fig. 5).

At the appropriate triac output connect the common AC line via a fuse to one wire of a line cord; from the other AC output line run a wire to an appropriate load. Connect the other terminal of the load to the remaining line-cord wire. Plug the line cord into an AC outlet. By toggling the input of the 74125 driver, the AC load should be turned on and off. Repeat that procedure for the other seven power switches. Be careful—the output portion of this circuit has live 117-volt AC power!

#### Interfacing to a computer output port

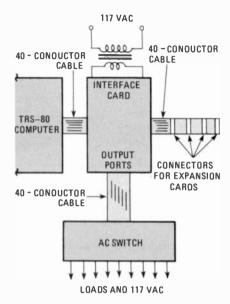
The AC switch is connected to the computer by means of the 16-pin DIP header located between the two 74125's. A control-bit input for each of the eight triacs is provided for, as well as four enable bits—one enable bit for each pair of triacs.

The reason for using two bits (control and enable) for each triac is, primarily, for the sake of security. Even if the computer outputs a control bit to turn on a given triac, the triac will not turn on until an enable signal is also sent. Figure 7 shows one section of a 74125 and Fig. 5 illustrates the DIP header configuration.

Figure 8-a shows the best way to control the AC switch, using two 8-bit

parallel ports. One port sends out the control (input) bits for the triacs you want to turn on, and half of the other is used to send the enable bits for those triacs

If your computer has only a single parallel port, you'll have to do things somewhat differently. That port will



NOTES:

+5 VOLT POWER FOR AC SWITCH IS ON PINS 37 & 39. OUTPUT PORT ENABLE LINES MUST BE GROUNDED

FIG. 9—INTERFACE CARD allows AC controller to be used with TRS-80 while providing buffering for addition of other boards.

#### PARTS LIST—TRS-80 INTERFACE

Resistors, 1/4 watt, 5% R1, R2-2200 ohms R3-100 ohms Capacitors C1—100  $\mu$ F, 25 volts, electrolytic C2, C3—2.2  $\mu$ F, 20 volts, tantalum C4-C8, C10--.01 µF C9-100 pF Semiconductors D1-D4-1N4003 IC1-74LS30 IC2-7805 five-volt regulator IC3, IC5, IC6-74LS244 IC4-74LS04 IC7-74LS245 IC8, IC9-74LS364 IC10-74LS15 IC11-74LS02 IC12-74I S25

Miscellaneous: PC board, IC sockets, 40-pin ribbon-cable sockets (3), ribbon cable with connectors, hardware, etc.

The following are available from Quest-Star Electronics Co., 5412 Burntwood Way, Las Vegas, NV 89108: AC SWITCH: Kit of all parts \$115, PC board only \$14.95, MOC3011 \$5.50 each.

TRS-80 INTERFACE: Kit of all parts (except case and cables) \$102.75, PC board only \$21.95. Cables are about \$20 each—write for exact prices.

Please add \$1.75 for shipping and handling. Nevada residents add 31/2% tax.

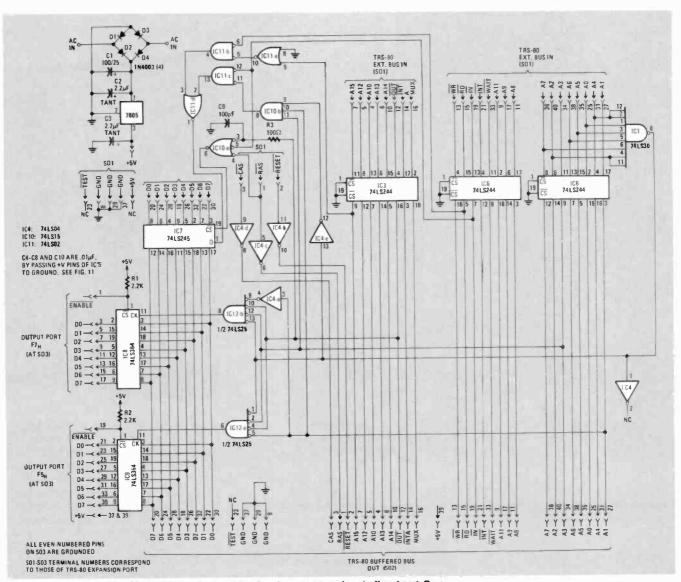


FIG. 10—BUFFERS on TRS-80 Interface card prevent loading down computer's unbuffered port. Bars over signal designations indicate logic "O" control signals.

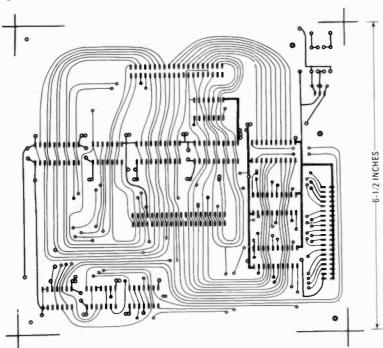


FIG. 11—SINGLE-SIDED PC BOARD is used for construction of TRS-80 buffered interface.

be used to send the control (input) bits. but all the triacs will be permanently enabled by tying the ENABLE lines at the DIP header to ground. (The 74125 will not pass a signal—such as a control bit—unless the ENABLE line is low.) Any bit-masking—making sure that only the bits you want the computer to output actually are—will have to be done in software, rather than through use of the ENABLE lines. That approach is illustrated in Fig. 8-b.

#### Interfacing the AC switch to a TRS-80

The Radio Shack TRS-80 computer has no external I/O ports to use for interfacing with the AC switch card, but it does have an external bus. Unfortunately, the bus is only rated for a single TTL load, but it's adequate if you only want to drive a single IC, and in our case we could do just that. You will probably want to use that bus for further expansion of the system, though. To accomplish that, you'll have to add output ports and buffer the external bus. Figure 9 shows how the final hookup would appear.

A schematic of the TRS-80 bus

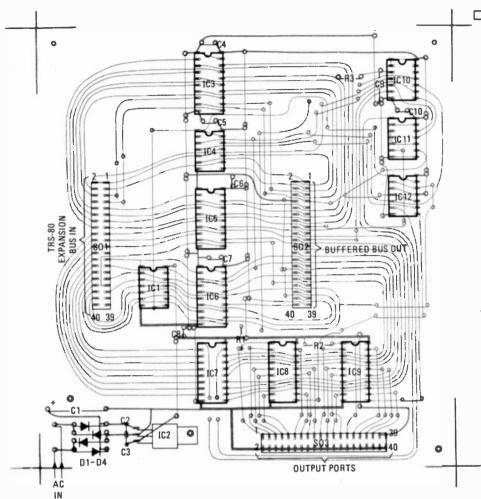


FIG. 12—EXTENSIVE USE OF JUMPERS makes single-sided design possible. They should be the first parts installed. One-ampere, 8 to 12-volt transformer is required.




FIG. 13—USE THE TRS-80 INTERFACE as shown or, better, enclose it in a protective case for security.


buffer and output-port expansion circuit is presented in Fig. 10. It isn't as complex as it looks. Basically, each line coming in from the TRS-80 expansion port has a buffered counterpart leaving the interface board. The data lines are buffered bidirectionally. so that data can flow in both directions. Since the TRS-80 already uses the lower 32K of memory and I/O port FF (hex), the interface board is set up to permit only data transfers to and from the upper 32K of memory, and to use the remaining 255 I/O ports. The two output ports used for the AC switch are F5 and F7 (hex), using IC9 and IC8, respectively.

The foil pattern for that board is shown in Fig. 11, although an already-prepared board is available (see parts list). A parts-placement guide is given in Fig. 12. The board requires a number of jumpers, being single-sided, and those should be installed first. The IC sockets may then be mounted and, after that, the resistors and capacitors. When they have all been soldered in place, the three 40-pin ribbon-cable sockets can be installed. Finally, insert the IC's into their sockets and double-check everything.

You may want to add feet or legs to the board, or mount it in an aluminum chassis box, to prevent anything from shorting out on the bottom. The completed board should look like the one in Fig. 13. The board is powered by an outboard 8- to 12-volt transformer, rated at about one amp.

You will need three 40-conductor ribbon cables to attach the board to the computer and AC switch, and to provide expansion capabilities. Their connection is shown in Fig. 9, referred to earlier.

Whether you use this AC controller with a large computer, a TRS-80 or a single-board, dedicated control system, it will serve you well.



MANY THINGS WITHIN A TV SET CAN INterfere with its picture. Unfortunately, there are several things that can interfere with the picture from *outside*, too! It won't help to tear down a set looking for trouble that's coming in from outside. You must be able to recognize outside interference when you see it.

Outside interference (TVI) is generally lumped under the term *noise*—random-frequency signals generated by electrical apparatus, or even power lines themselves. That is normally *radiated* into the TV antenna. It's possible for some to get in by way of the AC line cord (conduction), but that seldom happens; most of it is radiation.


Luckily there's a simple test that will separate internal from external noise. Just try another TV set. If you see the same symptoms on a second screen, the problem is definitely external. That is a useful test for sets on master-antenna systems in apartments, etc. As an alternative, check with neighbors to see if they're having the same kind of trouble.

A few interference problems can be caused by simultaneous troubles in and outside the set. Here again, a substitute TV set will help you separate them. The photos in this article show the typical appearance of each major noise source. Your picture may not look exactly like those, but if you check the basic pattern characteristics, you'll be a long way toward identifying the cause.

#### AC line noise

If the screen shows two lines of dots, which may float up or down, that means

## NOVEMBER 1980




## TV

## INTERFERENCE

## **CAUSES and CURES**

Nobody's immune to TVI. In most cases, though, there's a simple cure, if you know the cause. Some of the situations you're likely to encounter are described in this article, together with suggestions for combatting them.

JACK DARR SERVICE EDITOR



F G. 1—DOUBLE LINES of hash indicate 120-Hz rate of AC power-line noise.

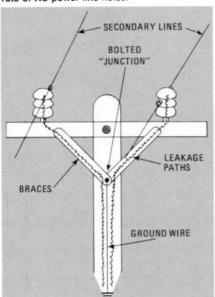


FIG. 2--LEAKAGE PATHS develop on line-pole hardware and generate RFI.

that the source is a 120Hz signal (see Fig. 1). That is often due to loose or faulty hardware on a pole carrying the

secondary AC lines. It's often called "line noise," but a more accurate name is "hardware noise."

Figure 2 shows the cause: A small leakage path has formed from the line, over or through the insulator, to the crossarm, and down the metal brackets to the ground wire. Industrial smog deposits, etc., with high carbon content can cause that. The plated metal hardware can oxidize and form tiny "rectifiers" at points where it is bolted together. That can cause noise by a form of "diode oscillation."

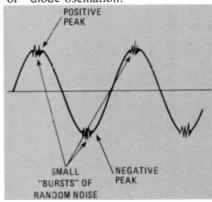


FIG. 3—RF BURSTS of random noise occur twice in each 60-Hz AC line cycle.

The 120-Hz pattern is due to the fact that leakage is greatest at the peak of each half-cycle. If you could see the waveform, it would look like Fig. 3. The small RF "bursts" on the peak of each half-cycle have frequency components in all bands up through the VHF TV bands.

For a quick check, disconnect the antenna. If the noise disappears, that's it.

If the set has a directional antenna with a rotator, turn it. You'll generally find one direction where the noise is stronger. If so, the antenna is aimed directly at the noise source. Two antennas like that, several blocks apart, get a very accurate bearing on the noise location. Draw lines on a map; where they cross, that's the source.

In cases of severe interference, use a car radio. Set the tuner to about 800 kHz, off station, and turn the volume up. Listen for a loud, buzzing roar. Cruise the area and when you find a place where that noise can be heard over the entire dial very loudly, you're very near the source. If the noise peaks at around 800 kHz, you're still quite a way off

Report such interference to the power company. They will send a crew out to find the offending pole, clean it up and tighten the hardware. A second clue to that type of noise is that it will disappear or be drastically reduced in wet weather. The moisture provides a much lower resistance path for the leakage, and it doesn't generate so much RF hash. If that type of noise gets much worse in wet weather, there is a cracked insulator somewhere on a secondary line. The water makes a path through the crack, setting up a heavy arcing and generating strong RF interference. TVI like that has caused problems at distances of up to five miles.

Figure 4 shows a similar type of interference, often mistaken for hardware noise. Notice, however, that the pattern is different. That type of TVI is due to an old fluorescent lamp without RFI fil-



FIG. 4—FLUORESCENT LAMPS without filters can cause this type of problem.

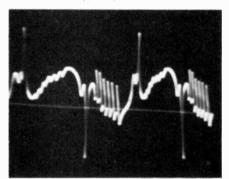


FIG. 5—SCOPE PROBE held near radiating lamp revealed this jagged waveform.

tering. The scope waveform in Fig. 5 shows why. It was picked up on a probe held *near* the bulb.

Interference often found if the antenna is near, or pointing across, a busy highway is shown in Fig. 6. That is ignition noise from old cars and trucks. It will show up as a jittering display of dashes, sometimes in heavy horizontal bars. The TVI will often be accompanied by a buzzing roar. Later-model cars with suppressors in the ignition will not cause that trouble.

If one of the lead-in interference filters on the market doesn't stop it, there's really only one cure: Move away from the highway! The noise is picked up by the antenna, not by the lead-in, so shielded cable won't help. A test was run on two antenna test towers. One tower had no antenna mounted at the time, only a lead-in all the way to the top. The tower with the antenna picked up the noise, but another TV set connected only to the lead-in didn't. Aiming the antenna directly away from the highway got rid of almost all noise.

Figure 7 shows a puzzling type of intermittent interference. There will be a high-frequency beat in the picture, usually jittering quite rapidly. This type of interference may also cause a color picture to (temporarily) revert to black-and-white. There may be squawks in the sound. That happens at irregular intervals and lasts only about 15—30 sec.

The cause is simple: You're picking up the high-powered FM transmitter of a passing police car. That signal is often in the 40-50-MHz band, and will be picked up directly, by the TV set's IF stages. In some cases, tuner cross-

modulation will cause beats to get through to the IF. Ordinarily, that will happen only when the police cruiser is transmitting within about ¼ mile of the antenna and in front of it. It doesn't happen often enough to be really annoying, but many viewers want an explanation.

A similar kind of interference can be generated by nearby CB or amateur radio transmitters. You'll also get a herringbone pattern, but the audio may be a littler clearer. A good high-pass filter installed at the TV set's antenna terminals will usually clear up the problem.

#### The Fake-Outs

A confusing kind of trouble can be caused by faulty power supplies in home antenna boosters, master antenna systems and even CATV line amplifiers. That is not, strictly speaking, "noise," but is due to hum-modulation of the RF signal. The same symptoms can be produced by a heater-cathode short in the RF amplifier, mixer tube, or even the



FIG. 6—IGNITION NOISE from vehicles without suppressors may cause this.



FIG. 7—FM TRANSMITTERS in police cars may cause occasional interference.



FIG. 8—S-BENDING in picture due to hum modulation of RF signal. Low-value capacitor in a booster caused distortion.

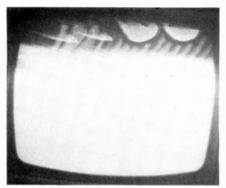


FIG. 9—WHITEOUT caused by severe hum modulation. An open-filter capacitor in antenna-booster power supply was source.

IF tubes. Also, AC ripple in the power supply to RF stages in transistor TV sets will cause that problem.

In mild cases, the picture will show severe S-bending, as in Fig. 8. If the hum is bad enough, half of the screen may be blacked out or whited out as in Fig. 9. Again, try a different TV set. If it shows the same symptoms, the trouble is in the input signal. Rabbit-ear antennas can be used in secondary areas, or any place where you can get even a bad picture on them. However, if the picture is clean with no hum bars, the trouble isn't in the set itself.

In some cases the picture will not show hum bars without an input signal; disconnecting the antenna leaves a clean raster. Of course, if you can see hum bars without the antenna, then the problem is definitely in the set.

Tube-type boosters generally have the power supply in the top unit. So, if it shows either 60-Hz or 120-Hz hum, lower the antenna. Solid-state boosters usually have the DC power supply in the bottom unit, making things much easier. Figures 8 and 9 were taken from sets with solid-state boosters. In Fig. 8, the filter capacitor was low in value; in Fig. 9, the capacitor was completely open.

Master-antenna systems, with full-wave bridge rectifiers or full-wave rectifiers in their DC power supply, can produce a 120-Hz ripple in the picture. At times, that will make two dark bars across the picture similar to hardware noise but quite a bit sharper and more distinct.

If the fault is in one of the line amplifiers, all TV sets fed from that amplifier will be affected. If the fault is in one of the head-end amplifiers at the antenna, all sets in the system will be affected. If tube amplifiers are still used, heater-cathode shorts in any of the amplifier tubes will cause a 60-Hz hum bar to appear on the screens of all sets after that amplifier.

When you see any of those particular symptoms in a TV picture, check out the antenna and any external noise. That can save hauling a set to the shop only to find it works perfectly.

## The Ins & Outs Of Interfacing System Components

If you're the owner of a stereo system using separate components, here's the way to get it all together.

LEONARD FELDMAN
CONTRIBUTING HI-FI EDITOR

THE ALL-IN-ONE HOME RADIO-PHONOgraph console began to give way to separate audio components just about 30 years ago; and today, almost anyone who wants a high-quality music reproduction system at home will select either a set of individual components or, at the very least, a group of components chosen by a single manufacturer and sometimes referred to as a compact system. For those who choose separate components, the number of possible combinations and choices is awesome. And even if the neophyte chooses a set of components in which each element is compatible with every other one, the problem of correct or optimum interface still looms.

#### **System options**

The simplest stereo component system, both in terms of hookup and in terms of ultimate use is one that uses an integrated receiver as its central component. The components of a basic system using a receiver are shown in Fig. 1. The receiver includes three basic sections, each of which might also have been purchased as a separate component: a tuner (usually AM and FM), a preamplifier control section (that combines the needed extra amplification required for phonograph record reproduction and the controls and switches required for program selection and signal processing), and a power amplifier that further steps up the signals to directly drive a pair of loudspeakers.

Since all three sections of a receiver can be built as separate components, it follows logically that another approach to component assembly would be to purchase a separate tuner and a separate integrated amplifier (which combines the preamplifier/control circuitry and

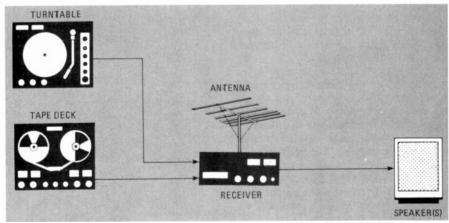


FIG. 1—BASIC HI-FI SYSTEM uses a receiver as its main component. The receiver contains the tuner, preamplifier, and power amplifier.

the power amplifier circuitry on a single chassis). A diagram illustrating the basic hookup using those two main components plus a variety of possible program sources is shown in Fig. 2.

Finally, the most elaborate approach to component-system assembly, shown in Fig. 3, uses a separate tuner, a separate preamplifier/control unit, and a separate power amplifier. Such systems generally cost the most (for a given level of system power and control features) but also offer a great degree of flexibility and the oportunity to upgrade one element of the system at a later date without having to discard all of the electronic componentry of the system.

#### Matching the electronics

In the case of a system that uses a receiver as its central component, there is little or nothing that the user need do about interface between the integrated sections of that receiver. You hope that the designers and manufacturers will have seen to it that when you switch

from one program source to another (e.g. from phono to tuner), loudness levels will not change dramatically, nor will signal-to-noise ratios or overall distortion levels. If, however, the system involves a separate tuner, plus an integrated amplifier (Fig. 2), or a preamplifier and amplifier (Fig. 3), it is advisable to consider the input-level/out-put-level relationships of the different components.

If the tuner is equipped with its own output-level control, then you can easily adjust the tuner output levels so that they match the input-level requirements of the integrated amplifier or the preamplifier. Let's illustrate with a couple of examples. Suppose that an integrated amplifier has a tuner-input sensitivity of 150 millivolts (stated in the specification sheet for the product) for rated output. This means that, with the volume control fully clockwise on the amplifier, a signal input of 150 millivolts applied to the tuner-input jacks will produce full rated power into the speakers connected to the amplifier.

Now suppose that the tuner being used is equipped with its own outputlevel control and that with that level control turned fully up, the tuner-signal output level will be 1.0 volt. If you were to operate the tuner with its control to maximum, the chances are very good that you would have to lower the master volume control on the amplifier to a point where other program sources. such as phonograph cartridge, would sound too quiet when switching over to them. On the other hand, if you turn down the level control on the tuner too far, you will find that you have to turn up the master volume control on your amplifier to too high a setting, thereby increasing residual noise and hum levels and again requiring readjustment (this time downward) of the control when switching to other program sources.

The ideal setting of the tuner's outputlevel control is somewhere between those two extremes, and a good way to determine just where that is is to experiment by switching to the other most-often used program source (phono, in most cases) and adjusting the tuner's level control until the loudness level from records or FM broadcasts is virtually the same.

It follows that if the separate tuner you intend to buy is not equipped with a level control of its own, you should attempt to purchase a tuner whose rated output is not greatly in excess of, or less than, the rated input sensitivity of the associated amplifier or preamplifier. The same rule applies to the purchase of a tape deck, if such a deck is not equipped with its own output-level controls. Don't confuse record-level controls on a tape deck with outputlevel controls. The former are, of course, present on even the least expensive tape decks, while the outputlevel control is generally found only on medium to higher priced machines.

#### Phono cartridge selection

The most important, and most often used program source in any stereo high-fidelity system remains the phonograph record. To be sure, the LP vinyl record of today is but the forerunner of possible digitally recorded, optically tracked discs of the future; but for the moment, at least, selection and proper installation of a phonograph cartridge is of vital importance in assembling any hi-fi component system. And while choosing a phono cartridge to suit your system includes intelligent selection of its output-level rating, there are many other criteria by which a phono cartridge should be judged.

Let's take a look at the simpler problem of output levels first. Moving-magnet cartridges (the type most widely used in hi-fi systems) will have rated output levels ranging from about 1.0 to 5.0 millivolts or even a bit higher for a

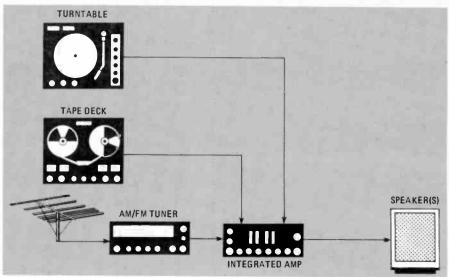


FIG. 2—INTEGRATED AMPLIFIER contains preamplifier and power amplifier. In this case, the tuner is an additional component.

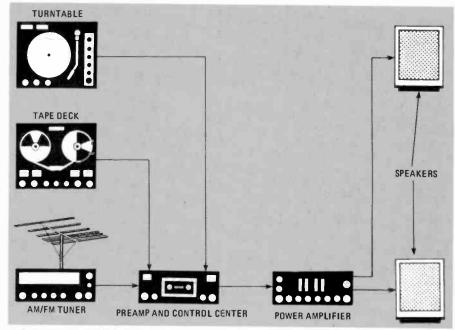


FIG. 3—THE MOST VERSATILE hi-fi system consists of a separate tuner, amplifier, and preamplifier. That approach lets you upgrade any individual portion of the system.

reference groove-modulation velocity of 3.54 cm-per-second. The specifications given for an integrated amplifier or a preamplifier will include a phonoinput sensitivity. If that sensitivity is referenced to full output of the component, it may range from around 1.0 to 3.0 millivolts.

In choosing a phono cartridge, it is a good idea to choose one whose nominal output is somewhat higher than the rated sensitivity of the phono-input stage of the preamp or amplifier with which it will be used. If the nominal output of the selected cartridge is *less* than the rated input sensitivity of the component to which it is connected, you may have difficulty driving the system close to its rated output and may find yourself always turning up the master volume control of the amplifier close to its highest setting.

There is another aspect to this

matching problem that should be considered, and that is the matter of possible phono-stage overload. If you select a cartridge having an output that is too high, it is possible that when peaks in a musical selection are traced by the stylus, the output of the cartridge may be so great as to overload the lowlevel input stages of the preamplifier circuitry. Typically, the loudest moments in a recording may be 20 or more dB greater than the nominal levels of that same recording. With today's greater dynamic ranges of recordings recorded from digital master tapes, or by the popular direct-to-disc methods, the differences between average levels and peak levels may even be greater: 30 or 40 dB. A change in level of 30 dB represents a voltage difference of around 30 to 1, so that a cartridge having a nominal output rating of 3 millivolts may well deliver 90 to 100 millivolts united that the preamplifier or amplifier selected for use with such a high-output cartridge be able to handle such high-input voltages without producing overload distortion.

More important than the level matching of a phono cartridge to its associated electronic equipment is the proper loading of that cartridge. Most phono-input stages provide a resistive termination for moving magnet cartridges of 47,000 ohms, a value that is perfectly suitable for 99% of currently available moving magnet pickups. However, that type of cartridge also requires a very specific amount of capacitance to be placed across each channel output pair of terminals. The value of that capacitance may range from a low of around 100 pF to a high of 600 pF or more per channel.

Although the manufacturer of the cartridge nearly always specifies the optimum value of capacitance with which his product should be loaded, few users bother to insure that the cartridge is properly loaded capacitively. Yet the variation in response, particularly at the high-frequency end

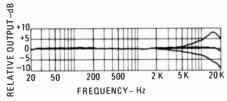


FIG. 4—A PHONO CARTRIDGE must be properly loaded to obtain optimum response. The frequency-response curve shows the effect of too little (top curve) and too much (bottom curve) load capacitance.

of the spectrum, that can occur because of errors in cartridge loading can be quite severe, as illustrated in the frequency-response plots of Fig. 4. The upper curve shows a severe peak in the high-frequency response of a cartridge that requires 500 pF of loading capacitance per channel but has only 100 or 150 pF of capacitance across its terminals. The center curve is for a properly terminated cartridge while the low curve, which shows a sharp attenuation of high frequencies, is for a cartridge which required only 200 pF of loading capacitance but which was loaded with more than 500 pF of capacitance per channel.

The audio cables normally supplied with turntable systems have a given number of picofarads (pF) of capacitance per foot, and most users of turntable/cartridge systems rely solely upon the cable-associated capacitance to properly load their cartridges. Capacitance per foot may vary greatly, however, from one type of shielded audio cable to another. More often than not, the retail salesperson will not be able to tell you how much capacitance is being contributed by the included audio cables, but that information is now more often found in the owner's manual that accompanies your turntable.

If the information cannot be obtained from the owner's manual or by writing a letter to the manufacturer of the turntable system, the only alternative is to purchase or borrow a low-cost capacitance meter. The Heath Company offers an inexpensive RLC Bridge, *model IB-5281*, in kit form for under \$40.00. Besides enabling you to read values of

TAPE TAPE TAPE MONITOR OUT CIRCUIT **GAIN OR** PHONO PHONO BUFFER PREAMP STAGE TAPE 6 TUNER SOURCE AUX 1 PROGRAM AUX 2 SELECTOR TONE AMP **STAGES POWER** AMP

FIG. 5—THE TAPE-MONITOR CIRCUIT is actually a point of access to the signal path within the preamplifier. Although originally used for connecting a tape deck, many signal processors and add-on accessories are connected to the hi-fi system at this point.

capacitance from 10 pF to  $10 \mu$ F, it can also serve as an accurate bridge for measuring inductance and resistance.

To measure the capacitance of audio cables and internal pickup-arm wiring (the two must be considered together. as one overall loading value of capacitance) be sure to remove the cartridge from the pickup arm and make certain that there is no continuity between the outer shield and the inner conductor of the audio cable/pickup arm wiring. In most cases, the small amount of parallel capacitance that exists at the phono inputs of the amplifier or preamplifier can be ignored, but if you want to add that amount in to your calculations, this low value of parallel capacitance can be measured separately and added to the results obtained when measuring the combined audio cable/pickup arm wiring capacitance.

If the total capacitance-per-channel is less than the amount required for proper cartridge loading, it is a simple matter to wire a fixed capacitance across the input jacks of the preamplifier or amplifier to make up the difference. If the total capacitance measured is greater than that required for your cartridge. you may be able to obtain audio cables having lower capacitance-per-foot than the cables supplied, or you may be able to shorten the cable lengths between the turntable system and the phono inputs on your preamplifier or amplifier or receiver. If that is not possible, your only remaining alternative is to purchase a cartridge whose capacitanceloading requirements are consistent with the minimum loading capacitance which you are able to achieve with your existing cables and turntable.

#### Room for expansion—the tape-monitor switch

Originally intended as a simple circuit-interruption point so that a tape deck could be interposed in the signal path of a high-fidelity component system, the tape-monitor circuit on your amplifier, preamplifier or receiver has become an important access point to the system. It is at this access point that a growing variety of add-on components can be connected, thereby increasing the effectiveness of the system itself. In another article in this series, we will examine the many accessory items that can be connected to a hi-fi system via this useful circuit point and unscramble the mystery of which of the many signal processors goes ahead of which other ones. For the moment, however, it is important to understand just how a tape monitor in/out system works and where it is positioned in the signal path.

As shown in Fig. 5, the tape monitorcircuit or circuits (some receivers and amplifiers may have two or even three such complete circuits) is nothing more continued on page 111



## Shure Bros. Model M97HE Phono Cartridge

CIRCLE 108 ON FREE INFORMATION CARD

LEN FELDMAN CONTRIBUTING HI-FI EDITOR

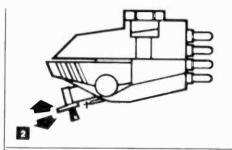
SINCE SHURE BROTHERS INTRODUCED THEIR popular V-15 Type IV cartridge a couple of years ago, the design innovations incorporated into that pickup have been praised by audio testers and consumers alike. That state-of-theart cartridge now carries a suggested retail price of \$165.00—a price that even the affluent audiophile may find a bit beyond his reach.

More recently, Shure announced their M97 ERA IV series of more moderately priced cartridges. All the models in this series incorporate many of the design innovations previously found only in the company's V15 Type IV. The top cartridge in the new series is the model M97HE, shown in Fig. 1. Two of the features carried over from the Type IV design into all of the M97 cartridges are a viscous-damped dynamic stabilizer (visible in the photo of Fig. 1) and a telescoped stylus-shank structure.

The viscous-damped dynamic stabilizer minimizes or completely eliminates recordwarp related problems such as fluctuating tracking force, groove skipping, cartridge bottoming, signal wow, and even amplifier or speaker overload, according to Shure Brothers. The entire stabilizer, suspended from two viscous bearings, acts much like a shock absorber to maintain a constant cartridge-to-record distance and uniform tracking force, even on severely warped records. In addition, the viscous-damped stabilizer tends to attenuate pickup-arm/cartridge resonance effects. A second benefit derived from the stabilizer is its ability to discharge static build-up on record surfaces while sweeping away dust particles. A line drawing of the dynamic stabilizer used in the cartridge is shown in Fig. 2.

A unique telescoped-stylus shank, as illustrated in Fig. 3, is standard on the M97HE cartridge. According to Shure, that telescoped-stylus shank structure reduces effective mass of the stylus assembly without sacrificing strength, and thereby helps to improve trackability in the mid- and high-frequency range.

The hyperelliptical stylus used in the M97HE is also carried over from the V15 Type IV design and, again according to Shure, is designed to provide an optimized contact area within the record groove to reduce both





RADIO-ELECTRONICS AUDIO LAB

SHURE M97HE PHONO CARTRIDGE



Copyright © Gernsback Publications Inc., 1979

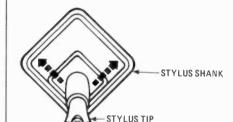
harmonic and intermodulation distortion.

Another new and important feature of all the M97 Series cartridges is the stylus protection provided by the viscous-damped stabilizer, as well as a new development called the Side-Guard. The stabilizer protects the stylus against vertical impact, while the Side Guard, shown in Fig. 4, protects against stylus damage sometimes caused by sliding a cartridge across the surface of a record or by hitting the edge of a record. If that happens to the M97HE cartridge, the entire stylus assembly withdraws into the stylus housing before the stylus is bent or distorted.

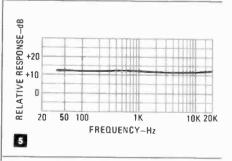
#### Lab measurements

For our tests of the Shure M97HE cartridge, we mounted it in an SME 3009 Improved pickup arm. We chose a tracking force of 1 gram but it should be noted that to achieve that downward tracking force it is necessary to calibrate the system for 1.5 grams. That is because the action of the dynamic stabilizer in effect subtracts 0.5 grams from the downward force, for a net tracking force of 1 gram.

We found that flattest frequency response



4



(shown in Fig. 5) was obtained under those conditions with a capacitance load of 300 pF in addition to the usual 47,000 ohms of resistive loading. The frequency response of the M97HE, as measured using a CBS Test Record (STR-130) was totally free of any major irregularities in the audio range and varied by no more than +0.5 dB and -1.0 dB from 20 Hz to 20,000 Hz.

Additional major performance measurements are listed in Table 1. Besides the mea-

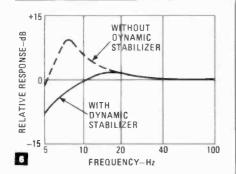
#### MANUFACTURER'S PUBLISHED SPECIFICATIONS

Frequency Response: 20 Hz to 20 kHz (no tolerance given). Channel Separation, 1 kHz: Better than 20 dB. Stylus Tip Type: hyperelliptical. Tracking Force Range: 0.75 to 1.5 grams. Output at 3.54 cm/sec, 1 kHz: 4.0 millilvoits. Optimum Load Resistance: 47,000 ohms. DC Resistance: 1550 ohms. Inductance: 700 millihenries. Cartridge Weight: 6.4 grams. Suggested Retail Price: \$112.50

surements shown, we were anxious to determine the benefits, if any, of the dynamic stabilizer. For those experiments, we used a CBS STR-120 test record. The M97HE cartridge was once again mounted in the SME pickup arm and, with that combination, arm/cartridge resonance occurred at around 8 Hz or so. When resonance was hit, it was clear that the arm/cartridge combination exhibited a significant amount of vertical oscillation (as would any arm/cartridge combination) when the dynamic stabilizer was pivoted out of the way and not used. When that section of the test record was played again, with the dynamic stabilizer in place, it was equally clear that the amount of vertical vibration of the arm/cartridge combination diminished considerably. Since it was not possible for us to measure those differences quantitatively we rely upon information supplied by Shure regarding the actual reduction of arm/cartridge resonance. Figure 6, supplied to us by Shure Brothers, shows what happens with and without the dynamic stabilizer. The lowered output (solid line) indicates that the dynamic stabilizer reduced the amplitude of oscillation at resonance. Conditions of the test were the same as those conducted in our own laboratory and, since we observed the same sort of improvement as is depicted in this graph, we are willing to accept Shure's results

insofar as to the degree of improvement.

The trackability of an M97HE has also been plotted by Shure Brothers, as shown in Fig. 7, across the entire audio spectrum as well as in the sub-audible spectrum in terms of peak



#### TABLE 1

#### RADIO-ELECTRONICS PRODUCT TEST REPORT

Manufacturer: Shure Brothers Model: M97HE

#### PHONOGRAPH CARTRIDGE MEASUREMENTS

FREQUENCY RESPONSE (Hz-kHz, ± dB)	R-E Measurement 20-20, +0.5, -1.0dB See Fig. 5	R-E Evaluation Excellent
STEREO SEPARATION Separation, 1 kHz (dB) Separation, 10 kHz (dB) Separation, 30 kHz (dB)	25 25 N/A	Excellent Superb N/A
CHANNEL BALANCE, 1 kHz (dB) TRACKABILITY MEASUREMENTS Stylus velocity at 1 kHz (cm/sec.) Stylus velocity at 10 kHz (cm/sec.)	0.5 dB 30 N/A	Excellent Excellent N/A
COMPONENT MATCHING CHARACTERISTICS Output level, 1 kHz, 3.54 cm/sec. (mV) Optimum load impedance (ohms) Tracking force range (to grams) Cartridge weight (grams)	4.0 47K ohms, 300 pF 0.75 to 1.5 6.4	
OVERALL PHONO CARTRIDGE RATING		Excellent

#### TABLE 2

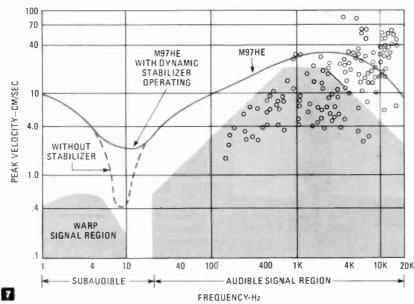
#### **OVERALL PRODUCT ANALYSIS**

Retail price	\$112.50
Price category	Medium/High
Price/performance ratio	Excellent
Styling and appearance	Excellent
Sound quality	Superb
Mechanical performance	Excellent

Comments: Since the M97HE cartridge is basically a "spln off" from Shure Brothers' higher-priced V-15 Type IV pickup, we were interested in finding out how the lower-priced unit compared, in terms of sound reproduction and mechanical characteristics, with the higher-priced predecessor. Frequency response characteristics proved to be virtually the same and, in blindfold listening tests we and, our invited listening panel were hard-pressed to tell which cartridge was which. Only when we compared measured trackability did we find any substantial differences between the two cartridges. The V15 Type IV, as might be expected, did a bit better in that regard, being able to handle higher velocities at 1.0 gram than the M97HE was able to do at 1.25 grams of downward tracking force. There are few records, however, where those differences would show up audibly. The fact that Shure was able to Incorporate their dynamic stabilizer as well as their low-mass ultra-rigid stylus cantilever construction in this lower-priced cartridge makes it a very worthwhile investment for those audio enthusiasts who can't quite afford Shure's top-of-the-line unit.

#### ■ THEORETICAL RECORDED VELOCITIES

#### ACTUAL MEASURED RECORDED VELOCITIES



velocity at the stylus tip. Trackability shown is for a downward tracking force of 1 gram. The ability to track high-recorded velocities is shown by the solid-line curve in the diagram. Theoretical and actual measured maximum recorded velocities are also shown and, at a 1-gram tracking force, it will be noted that there are still some high-energy high-frequency peaks that cannot be successfully tracked. As Shure points out, however, at slightly higher forces, (maximum recommended force is 1.5 grams), even more of those unusually high-velocity groove modulations can be successfully tracked.

#### Summary

In our listening tests, we were pleased with the uncolored and clean sound delivered by the Shure M97HE cartridge playing a wide variety of lately-made digitally mastered discs. The M97HE offers many of the benefits of the more expensive V15 Type IV and the only sacrifice that seems to be inherent in choosing the lower-priced cartridge is somewhat lower ultimate trackability for a given downward tracking force. Our own evaluation of this new cartridge suggests that it merits an R.E.A.L. rating of Superb.

#### CAPPLICATIONS

#### μA783 AUDIO AMPLIFIER

Little IC's can solve big problems. This uA783 is a dandy audio amplifier with a thousand-and-one applications.

#### JIM ESSEX

WHEN MANUFACTURERS ANNOUNCED the early "microamplifiers"—about 15 years ago—we thought the millenium had come. Yet, compared to today's offerings, they left a lot to be desired. I recall my first experiment, still, with some trepidation.

I had a huge heat sink whose giant fins literally leaped out in all directions; and although the "module" itself was about the size of a large overcoat button, we thought miniaturization had at last come. It would put out about 1½ watts at about the same figure of distortion (1½%), which jumped up to 5% if you pushed it for three watts!

The power supply was mounted on a separate chassis and left a lot to be desired, considering that extreme filtering was necessary with a hefty "back-up" in available power. When you considered—all that just to drive that seemingly insignificant "button"—you wondered if we were really heading in the best direction. Now we know. For, archaic as it first appeared, the button has given way to "chips", and the results are more than pleasing.

Look at Fairchild's  $\mu$ A783 IC, for example. In one small, 12-pin, power package less than an inch long and quarter-inch wide and the thickness of a wafer, they've packed a 9-watt capability! And the total harmonic distortion is only 0.3%! What does this mean to music lovers? It means that compact record or tape players are within your reach, now!

For amateur musicians who play an instrument and have become tired of the perennial "pick-up" cord running from your guitar or whatever, you can have the whole package, conceivably, mounted in the instrument. The largest thing about it would be the "heat sink", and even that can be reduced to manageable proportions by using a good-quality

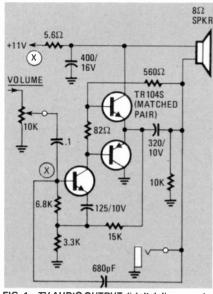


FIG. 1—TV AUDIO OUTPUT didn't deliver an adequate signal. I replaced it with the circuit in Fig. 2. Just clipped out the old and wired in the new at the X's.

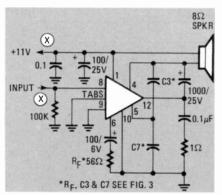


FIG. 2—SIMPLE AUDIO AMPLIFIER BUILT around the  $\mu$ A723. It can also be used in children's phonographs and almost anywhere else a high-level input is available.

copper plate. Either form a "U" affixed to each tab, or bolt it to a frame as part of the PC-board support. (In TV chassis, I have seen ordinary aluminum plate—

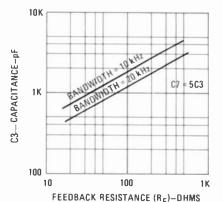



FIG. 3—USE THIS TABLE TO determine values for C3 and C7 in the circuit of Fig. 2.

about 1/16" thick—connecting the tabs to the chassis itself for an adequate heat sink.)

Be careful when soldering to the lugs. 260°C is maximum, and if the IC is wired, be sure to choose light wire. I had occasion to hook one up (similar to  $\mu$  A783) in a portable B & W TV that was having difficulty delivering adequate output. I had had no experience with the new IC's, so I used available wire. It proved too "stiff" and, through vibra-tion and handling, the input clip was soon broken. But the "heat sink" worked. That was made merely by bending the clip under a nearby screw. That dissipated the heat into the chassis adequately. The circuit replaced is shown in Fig. 1. I replaced it with the μA783 circuit shown in Fig. 2.

With this versatile IC, other applications will no doubt come to mind. In my case, a once tired-sounding TV has been enhanced with a minimum of trouble. And I'll know what to do with that next portable record player which needs a "lift." Remember, existing loudspeakers can be used, as this IC works superbly into any standard 8- or 16-ohm speaker.

#### **ADVANCE IS PROUD TO INTRODUCE** The HITACHI Line of High Quality Oscilloscopes **All Hitachi Instruments** Are Backed by A Two-Year Warranty



#### Hitachi Oscilloscope V-302 DC-30MHz dual-trace

- 1, TV sync-separator circuit
- 2. High-sensitivity 1mV/div (5MHz).
- 3. Signal delay line
- 4. X-Y operation
- 5. Sweep-time magnifier (10 times)
- 6. Trace rotation
- 7 7-axis input (Intensity modulation)

(Also available in single-trace)

- TV sync-separator circuit facilitates rapid video signal measurement.
- Extra-high sensitivity; vertical sensitivity of 1mV/div. now available.
- Built-in signal delay line for leading edge observation of quick-rising waveforms (V-301 and V-302).
- X-Y operation very convenient for measuring phase difference of two waveforms.
- Sweep-time magnifier effective for precise measurement; sweep time magnifying 10 times with one-touch operation.
- · Trace rotation system for easily adjusting bright-line inclination caused by terrestrial magnetism.
- Z-axis input provided-possible to use as CRT display.
- 0.2μs~0.2s-wide sweep range setting.
- One-touch shifting waveform slopes.
- Five modes of vertical deflection operation (Type V-152 and V-302).
- · Panel layout with color-coding of respective functions.

#### HITACHI V-302 & V-152


Put a proven Hitachi dual trace oscilloscope on your bench for as little as \$695. Our V-152 15MHz model includes unprecedented sensitivity (1 mV/div.)...10X sweep magnification...front panel XY operation...trace rotation...Z-axis input...and more. Need greater bandwidth? Our V-302 model is the only 30MHz dual-trace scope with signal delay line priced under \$1000, with all the above features, to make your testing operations fast, easy, and accurate. Reliability is exceptional too. (As you'd expect from a manufacturer with over 20 years of experience "outscoping" the competition.) So exceptional, in fact, that Hitachi quality is backed by a 2-year warranty...the longest in the industry. Whether you use it for teaching or repairs, for video, audio, or computer testing, you can't find more scope for your dollar than at Hitachi. Call for more details.

Normal Price

☐ V-152B 15 MHz Dual Trace \$735\* ☐ V-302B 30 Mhz Dual Trace \$995\* \*Probes included.

Call For Special Introductory Price Offer

Hitachi...The measure of quality.



#### Hitachi Oscilloscope V-152 DC-15MHz dual-trace

- 1. TV sync-separator circuit
- High-sensitivity 1mV/div (5MHz)
- 3. X-Y operation
- 4. Sweep-time magnifier (10 times)
- 5. Trace rotation
- 6. Z-axis input (Intensity modulation)

(Also available in single-trace)



THE TEST EQUIPMENT SPECIALISTS

TOLL FREE HOT LINE

800-223-0474

54 WEST 45th STREET, NEW YORK, N.Y. 10036 212-687-2224 ELECTRONIC



#### new ideas

#### AUTOMATIC LIGHT CONTROLLER FOR CARPORT

MY WIFE WORKS EVENINGS AND GETS home well after dark. Because no one is at home to greet her upon her return, we used to leave the carport light on for many energy-wasting hours, just so she could avoid tripping over bicycles or stepping on the dog's tail when she returned in the evening.

To save my marriage—and conserve electricity—I devised the following circuit. It is simply a 555 timer IC, operating in the one-shot mode, that is triggered by light striking photoresistors. These normally have a resistance of several megohms but, in the presence of light, that resistance drops to several hundred ohms, permitting current from the sixvolt source to flow in the circuit. The R-C combination shown gives an on-time of about two minutes. Photoresistors PC3 and PC4 are mounted at headlight-height on the carport wall (one for each of our two cars).

Now, when my wife pulls into the car-

port at night, the headlights illuminate the photoresistor, and the timer starts. That actuates a relay, RYI, in parallel with the carport light switch, and the lights are turned on long enough for her to get safely into the house. The lights are automatically turned off when the timer's two minutes are up.

We also have a push-button switch mounted inside the house and, when we go out at night, that allows us to turn on the outside lights to see our way out to the car, knowing they'll turn themselves off after we've left.

Photoresistors PC1 and PC2 are mounted on the outside of the house where they are in the sun much of the time. That keeps the timer from triggering during daylight hours. Resistors R1 and R2 establish the thresholds for proper on/off control.

My unit has been in service for over a year and has not given me any problems. I've also installed quite a few of these for friends, and they are pleased as can be.

All the components used are stock items.—Ronald Picard

#### 6 VOLT SUPPLY RI R3 3.3 MEG 555 5 NC R2 330A INDOOR CARPORT VOLT LIGHT SWITCH PCI-PC4 RADIO SHACK 276-116 OR EQUIVALENT CARPORT 117 VAC

FIG. 1

#### **NEW IDEAS**

This column is devoted to new ideas, circuits, device applications, construction techniques, helpful hints, etc.

All published entries, upon publication, will earn \$25. In addition, Panavise will donate their model 324 Electronic Work Center, having a value of \$49.95. It combines their circuit-board holder, tray base mount, and solder station (see photo below). Selections will be made at the sole discretion of the editorial staff of Radio-Electronics.



I agree to the above terms, and grant Radio-Electronics Magazine the right to publish my idea and to subsequently republish my idea in collections or compllations of reprints of similar articles. I declare that the attached idea is my own original material and that its publication does not violate any other copyright. I also declare that this material had not been previously published.

Title of Idea		
Signature		
Print Name		Date
Street		
City	State	ZIP

Mail your idea along with this coupon to: New Ideas Radio-Electronics, 200 Park Ave. South, New York, NY 10003

#### FINGER FONE

The unique Finger Fone brings you advanced solid-state wizardry, with total hands free conversation, speak and listen without lifting a finger. The total communications instrument for home and office.

Imagine you're a design engineer. You've just been assigned to come up with a smaller, simpler-to-use, more streamlined telephone with basic memory that can handle 99% of the ways people actually use a phone on a day-to-day basis.

You have a research laboratory with a support staff at your disposal. Plus access to the latest transistors, memory chips, and microprocessors. And you are given only one limitation: Keep the consumer's cost under \$100.

Now, since you're something of a maverick, your mind is not trapped in the right way / wrong way syndrome. And you were too independent to take that job with the Bell System a while back. Because you didn't want all your ideas to come out "Bell-shaped."

#### THE ANATOMY OF DESIGN

So you set to work — but not with wires, bells and whistles. Because your approach is different: You're going to discover how people actually use a telephone today and then design the instrument from the outside in, basing your conception around real communication needs in a way quite unlike anything ever before achieved.

#### INTRODUCING THE FINGER FONE

When you're finished, you realize you've come up with a minor revolution in design! Your new instrument is actually a miniature telephone: the entire unit measures a scant 234" wide, 834" long, and 234" high (at the speaker end), scarcely any bigger than the handset on an ordinary phone. Your Finger Fone has a nearly standard alphanumeric keyboard plus a couple of special benefits we'll get to in a minute. It also has an omnidirectional microphone, volume selector key, automatically control the volume of incoming voices, with four LED indicator lamps to display each volume level, and even a bright red on-off light.

What's more, it plugs into the new miniconnector Ma Bell provides for all its phones these days — with no additional wires for any other power source (which make the Finger Fone unlike those other multi-wire "speaker-phones" that sell for more but do less).



Finger Fone: modular, sophisticated, smarter than your present telephone. Comes with an ivory fascia.

#### WHY PICK A PHONE UP EVERY TIME IT RINGS?

Let's face it, your hands are often occupied when the phone rings. So to answer, you've got to stop at least half of what you're doing. With a Finger Fone, all you do is reach out and tap the "On" key with one finger. And since you needn't pick the instrument up, you can place it conveniently on a desk, counter, or table — or hang it on the wall.

#### MORE FINGERTIP CONVENIENCE

When Finger Fone announces an incoming call with its pleasant electronic chirp, tap the "On" key and begin speaking. If the caller is someone the whole family wants to hear, simply tap the volume control key and select one of the four sound levels and your caller's voice will be audible to everyone in the room. This benefit is great for the office as well, making it possible to replace an ordinary telephone, separate speakerphone, and their complicated controls.

If you wish to speak with complete privacy, press the volume control key for low level volume. Yes, for strictly private calls you'll have to hold Finger Fone up to your ear. You won't mind, however, because the entire unit is a mere 11½ ounces, just a featherweight more than ordinary telephone handsets.

#### YOU HEAR THEM, THEY DON'T HEAR YOU

Need to put your caller on "hold" for a moment? Easy. Tap "hold" key. All five LED indicator lamps will be blinking, indicating your caller is on hold. The other person won't be able to hear you, but you'll be able to hear him or her. We recommend you tell people about this so they don't make unguarded comments they think you can't hear. When you're ready to resume your call, simply tap "off" key, the LED lights will stop blinking, and you can continue.

#### **BUSY SIGNAL? FORGET IT!**

Because Finger Fone automatically remembers the most recently dialed "busy" number. When you want to call that number again, tap the "RE" (Recall) key once. Finger Fone dials the number for you, as often as needed until you get a clear line.

#### WHY WAIT FOR PUSH BUTTON DIALING?

Finger Fone is compatible in areas of the country where push-button dialing is already in use. But if you live in the 30% or so of the country where only rotary-dial phones can be used, wait no longer. Finger Fone automatically converts from musical tones to rotary-dial signals. This way, you can have the speed and advantages of push-button dialing without waiting for your local phone company to install central equipment.

#### NOW AVAILABLE AT INCREDIBLE LOW COST

Finger Fone costs only \$79.95 compared with prices of similar-looking telephones (but not similar in performance) costing \$109, \$130 or more. Want two? Then it's only \$74.95 each: Three? Save even more at \$69.95 each. Add a \$2.50 charge to your total order for insured shipping, and if you live in New Jersey, include 5% tax.

#### MONEY-BACK GUARANTEE

You can try one or more Finger Fones in your own home for 30 days, protected by our unconditional money-back guarantee. If you're not satisfied with Finger Fone for any reason, simply return it (insured) for a full refund, no questions asked. Finger Fone is also covered by a 1-year parts and labor guarantee.

To order Finger Fone, call toll-free now. We're open 24 hours a day. You can charge it on Master Charge, Visa, American Express, Carte Blanche or Diners.

> 800-526-2801 800-257-7850

In New Jersey, Call: 800-322-8650

N.J. residents please add 5% sales tax. You can also mail your order with check or money order to:



Dept. RE11 Mercury Bldg., 404 Madison Avenue Lakewood, NJ 08701

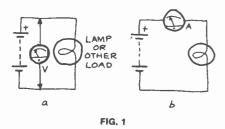
#### hobby comer

How to modify the full-scale reading of an existing meter. Plus two new nifty catalogs.

EARL "DOC" SAVAGE, K4SDS, HOBBY EDITOR

SEVERAL OF YOU HAVE RAISED QUESTIONS recently about analog meters. It would seem that in these days of digital meters of all types, folks forget the basics of the old meters-how to use them, change their ranges, and so on. So perhaps it is time for a quick review. As we do that, keep in mind that the same principles apply equally to digital meters.

A voltmeter is a high-resistance device that measures the difference in voltage between two points. It is connected in parallel with the circuit as shown in Fig. 1-a. Note that if the voltmeter had a low resistance, most of the current would flow through it and not through the load-in the process it would probably burn out the meter.

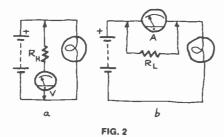


An ammeter is a low-resistance device that measures the amount of current flowing through it. It is connected in series with the circuit as shown in Fig. 1-b—in other words, the circuit must be "broken" to insert the ammeter. Note that if it had a high resistance, it would "use up" most of the power, leaving little for the load.

So far, so good. Now let's see how to change the range or sensitivity on those meters. For our present purposes, we will keep it simple and not get involved with internal multipliers and shunts. We will do what we can without taking the meters apart.

First, consider the voltmeter. Compare Figures 1-a and 2-a and notice that we have added a resistor in series with the meter. One way of thinking of that circuit is that the resistor "uses up" some of the voltage. The higher the resistance, the lower the meter reading or, from the other viewpoint, the higher the full scale reading.

For example, suppose the resistor has a value equal to the resistance of the meter. It will "use up" half of the voltage; that



is, the voltage drop across the resistor and the meter would be equal. If the applied voltage were 10 volts DC, the meter would read 5 volts (half the total). So, if that meter had a full-scale reading of 12 volts DC, the combination would indicate 24 volts DC at full scale.

In that way, the measurement range of a voltmeter can be extended.

Now, let's look at the ammeter—actually in our work it is usually a milliammeter or microammeter. Comparing Figs. 1-b and 2-b, you can see that a resistor has been placed in parallel with the meter. Recalling that a current meter has very low resistance, the resistor, too, must have a low value in this case. Part of the current flows through the meter and part through the resistor. Thus, the meter reading is less than the actual current flow in the circuit.

As an example, let's say that the resistor value is one-half that of the meter resistance. Twice as much current would go through the resistor and, so, only onethird of the total would go through the meter. (If the "twice as much" and "onethird" don't seem to match, think it over more carefully!) Thus, if the meter reads 30 mA, the load is actually drawing 90 mA from the battery.

Now we have extended the range of an ammeter. What about decreasing the

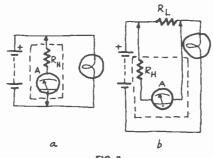


FIG. 3

range of meters? Without taking them apart, that cannot be done as easily. In fact, your best bet is to use an ammeter (milli- or micro-) for both voltage and

The circuit in Fig. 3-a shows a lowresistance ammeter in series with a high resistance. Resistor R<sub>H</sub> protects the meter from the large current that otherwise would flow through it. It does pass a small current that the meter measures. What we have done, in effect, is to make a voltmeter inside the area in the dashed box in Fig. 3-a.

Remember that we are dealing with a DC circuit and the current and voltage are proportional:  $E=1\times R$  (Ohm's law). For that reason, you can read the current, plug the values of I (current) and R (resistance) into the formula, and determine the voltage. If this is to be a permanent set-up, you can re-mark the meter scale in volts and thereafter read it directly.

Note that the full-scale reading can be made anything you wish simply by adjusting the value of resistor R<sub>H</sub>. You can have a millivolt meter or a kilovolt meter or anything in between.

Next, let's make a very-low-range current meter. It can be done as shown in Fig. 3-b. A low resistance, R<sub>L</sub>, is placed in series with the circuit and there is a small voltage drop across it. All we have to do is measure that voltage drop and apply the values to Ohm's law to find the current.

Since the purpose is to measure small currents with "big" meters, it is probable that you will be dealing with voltage drops in the millivolt range. If you have a suitable millivolt meter, use it, but likely you will have to build one as discussed above and shown in Fig. 3-a. Again, you can letter on an appropriate scale.

As you move into the changing of meters, be aware that there are formulas for determining meter and resistor values for any particular application. A word of caution: If you want to determine the resistance of a meter, do not slap an ohmmeter indiscriminately on the meter terminals. That is a good way to burn it out. Use indirect-measurement methods or trial-and-error experimentation for the external resistors. The latter method will work well if you keep in mind the fundamentals outlined above.

There are, of course, many other ways to change the range of meters. The most effective involve changing the resistors built into the meters themselves. That discussion will have to wait for another continued on page 84

# NOW SONY TEACHES YOU THE THEORY BEHIND VIDEO COLOR SYSTEMS AT THE TOUCH OF A BUTTON.

It's a whole new way of getting an education in color video technology-Sony-style.

The classroom is home or shop. The seat—your most comfortable. The hours—your own. The method—five videocassettes and five accompanying booklets that make up

a complete, self-paced learning program. With Sony teaching.

Called "Color Systems." this second course in Sony's Video Fundamental Series is designed for those who require a thorough background in all aspects of color theory as it applies to the video

industry today.

You'll see clear demonstrations that unravel the mysteries of color circuitry—from cameras to CRT's. You will learn about the equipment and signals used for testing, plus useful techniques for troubleshooting color video systems. Each cassette comes with its own study booklet, whose self-review questions show you when you're on top of the material and ready to move on.

You can order a preview tape, individual tapes on a specific subject or the entire Color Systems course in Betamax

or U-matic format.

Course Contents: 1. Properties of Color. 2. Color Camera Systems. 3. Video Display Systems. 4. Encoding NTSC Color. 5. Decoding NTSC Color.

Whether you own, sell or service video equipment, or have an overall electronics background, "Color Systems" will make you thoroughly at home in the world of color video technology.



SONY

#### **SONY COLOR SYSTEMS COURSE**

V/SA*

COLOR SYSTEMS SI (5 cassettes/booklets, c Betamax	ng color video technology. Please send me: ERIES – COMPLETE ustomized album and binder supplied)  1 hr. 2 hr
INDIVIDUAL LESSO (Price per cassette/boo Betamax 34" U-matic Circle lesson # and ind	
U-matic Add appropriate sales t	□1 hr. □2 hr

Name		MasterCard
Address		
City	State_	
Zip Code	Phone #	
VISA/MasterCard	Number	Exp. Date

#### Signature

Mail to: Sony Video Products Company, Tape Production Services, 700 W. Artesia Blyd., Compton, California 90220.

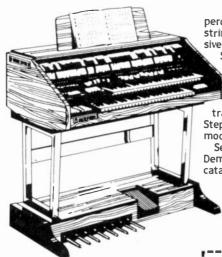
☐ Please send additional information.

NOTE: Tapes returnable if defective when received. Please allow two weeks for delivery.



Video Communications
Sony, Betamax and U-matic are registered trademarks of the Sony Corp.

#### BUILD A MASTERPIECE OF SOUND



percussion and sustain. Wersi's famous string orchestra and bass guitar. Exclusive Sound Computer for 32-128 "One Stop Sounds" (total organ presets). Transposer. And lots more.

Build your own masterpiece of sound. No technical knowledge required. Just follow the clearly illustrated, easy to understand instructions. Step by step. Choose from at least 10 models. (Also factory assembled.)

Send \$6.00 with coupon for your Wersi Demo-Package (LP with 104-page color catalog).

**OWERSI** 

Wersi has combined select features of the electronic music field, added its own creations and years of research by top engineers and musicians, to produce an incomparable line of organs.

Space-age technology. True-to-life voicing with full drawbar system. Polyphonic

Wersi Electronics, Inc	Wersi Organs & Kits
Dept 21	Depl 21
1720 Hempstead Road	14104 E. Firestone Blvd
Lancaster PA 17601	Santa Fe Springs CA 90670
Enclosed is \$6.00 for m 104-page color catalog.	y Demo-Package (LP with )

ddress\_\_\_\_\_

**CIRCLE 23 ON FREE INFORMATION CARD** 

#### In An Instant. YOU CAN SAFELY PLUG AWAY WITHOUT OVERLOADIN OR COMING UP SHOR You can do it thanks to SGL WABER® multiple outlet strips. There are over 100 versatile models with unsurpassed quality workmanship. Each exceeds National Electrical Code standards and is safety tested. Ideal for organizing your work area and having extra outlets exactly where you want them. Over 2,000 electronic distributors carry the SGL Waber line. Send for our free 24-page catalog, today! **SGL WABER Electric** A division of SGL Industries, Inc. Dept. H-300 Harvard Avenue Westville, New Jersey 08093 (609) 456-5400 **IDEAL FOR RACK MOUNTS**

continued from page 82

time. For now the information provided is sufficient to enable you to modify meters to fit most applications.

For AC circuits, just put a diode in series with the meter but don't expect a linear scale to result.

What about digital meters? The same methods apply except that you will have great difficulty putting new scale markings on a digital meter!

#### Reader needs

A. P. Lingo of Dierks, AR is looking for a 4-switch circuit with corresponding LED indicator lights arranged to:

- apply 12 volts DC to one of 4 circuits and light the LED for that circuit;
- remove the 12 volts but leave the LED on when the switch is released:
- turn off that LED when another switch is pressed to apply 12 volts to another circuit and turn on that LED;
- 4. and so on.

What is the minimum-component circuit, other than mechanical latching relays, that you can design to do the job? I'll pass it along to A.P., who will appreciate your help.

#### Recently available

"Instruments for Testing and Design"—this catalog from Global Specialties Corp., contains pictures, specifications and prices on their full line. If your test/design capability can stand improvement, you can get this catalog by calling 1-800-243-6077. Global even pays for the call!

General Catalog—Fuji-Svea Incorporated (P. O. Box 40325, Cincinnati, OH 45240) stocks a wide variety of parts and equipment. You'll find it all in their latest catalog.



#### A LIFETIME GUARANTEE AND 11 OTHER REASONS TO BUY AN "OPTOELECTRONICS" FREQUENCY COUNTER

- 1. SENSITIVITY: Superb amplifier circuitry with performance that can't be matched at twice the price. Average sensitivity of better than 15 mV from 10 Hz to 500 MHz on every model and better than 30 mV from 500 MHz to 1.1 GHz on the Series 8010A and 8013
- 2. RESOLUTION: 0.1 Hz to 12 MHz, 1 Hz to 50 MHz, 10 Hz over 50 MHz
- 3. ALL METAL CASES: Not only are the heavy gauge aluminum cases rugged and attractive, they provide the RF shielding and minimize RFI so necessary in many user environments
- 4. EXTERNAL CLOCK INPUT/OUTPUT: Standard on the 8010/ 8013 series and optional on the 7010 series is a buffered 10 MHz clock time base input/output port on the rear panel. Numerous uses include phase comparison of counter time base with WWVB (U.S. National Bureau of Standards). Standardize calibration of all counters at a facility with a common 10 MHz external clock signal, calibrate scopes and other test equipment with the output from precision time base in counter, etc., etc.
- 5. ACCURACY: A choice of precision to ultra precision time base oscillators. Our ±1 PPM TCXO (temperature compensated xtal oscillator) and ±0.1 PPM TCXO are sealed units tested over 20-40°C. They contain voltage regulation circuitry for immunity to power variations in main instrument power supply, a 10 turn (50 PPM) calibration adjustment for easy, accurate setability and a heavily buffered output prevents circuit loads from affecting oscillator. Available in the 8010 and 8013 series is our new ultra precision micro power proportional oven oscillator. With ± .05 PPM typical stability over 10-45°C, this new time base incorporates all of the advantages of our TCXO's and virtually none of the disadvantages of the traditional ovenized oscillator: Requires less than 4 minutes warm-up time, small physical size and has a peak current drain of less than 100 ma

period. At a 1 second gate time the counter will display a new count every 1.2 seconds, on a 10 second gate time a new count is displayed every 10.2 seconds. (10.2 seconds is the maximum time required between display updates for any resolution on any model listed).

7. PORTABILITY: All models are delivered with a 115 VAC adapter, a 12 VDC cord with plug and may be equipped with an optional ni-cad rechargeable battery pack installed within its case. The optional Ni-Cac pack may be recharged with 12 VDC or the AC adapter provided.

8. COMPACT SIZES: State-of-the-Art circuitry and external AC adapters allowed design of compact easy to use and transport instruments,

Series 8010/8013: 3" H x 7-1/2" W x 6-1/2" D Series 7010: 1-3/4" H x 4-1/4" W x 5-1/4" D

- 9. MADE IN U.S.A.: All models are designed and manufactured at our modern 13,000 square foot facility at Ft. Lauderdale, Florida
- 10. CERTIFIED CALIBRATION: All models meet FCC specs for frequency measurement and provided with each model is a certificate of NBS traceable calibration.
- 11. LIFE TIME GUARANTEE: Using the latest State-of-the-Art LSI circultry, parts count is kept to a minimum and internal case temperature is only a few degrees above ambient resulting in long component life and reliable operation. (No custom IC's are used.) To demonstrate our confidence in these designs, all parts (excluding batteries) and service labor are 100% guaranteed for life to the original purchaser. (Transportation expense not covered).
- 12. PRICE: Whether you choose a series 7010 600 MHz counter or a series 8013 1.3 GHz instrument it will compete at twice its price for comparable quality and performance.

MODEL 8010A/8013 1.1 GHz/1.3 GHz



MODEL	RANGE	10 M	10 MHz TIME BASE		AVG. SENSITIVITY		GATE	RE	SOLUTI	ON	EXT. CLOCK	SENSITIVITY	NI-CAD
III O D L L	(From 10 Hz)	STABILITY	AGING	DESIGN	10 Hz to 500 MHz	500 MHz to 1.1 GHz		12 MHz	60 MHz	Max. Freq.	INPUT/OUTPUT	CONTROL	BATTERY PACK
7010A 7010 1A	600 MHz	± 1 PPM ± 0.1 PPM	< 1 PPM/YR	TCXO	15 mV	N/A	(3) 1, 1, 10 sec.	1 Hz		10 Hz (600 MHz)	YES OPTIONAL	ОИ	YES OPTIONAL
8010A 8010.1A 8010.05A	1 1 GHz	± 1 PPM ± 0.1 PPM ± .05 PPM	<1 PPM/YR	texe.	15 mV	30 mV	(4) 01. 1. 1. 10 sec	1 H2	1 Hz	10 Hz 1.1 GHz)	YES STANDARD	YES	YES OPTIONAL
8013.1 8013.05	1 3 GHz	± 0 1 PPM ± 05 PPM	< 1 PPM/YR	OCXO.	15 mV	<b>30</b> m∨	(4) 01, 1, 1, 10 sec	лна	II Ho	10 Hz 11.3 GHz)	YES	YES	YES OPTIONAL

TCXO = Temperature Compensated XIal Oscillator

\*OCXO = Proportional Oven Controlled Xtal Oscillator

\$ 9.95

	E	OI	0	2	7	n	9	0/	A
×.		العا	.5	-	100	v	ш	UP	33

#EC-70

#CC-70

600 MHz Counter - 1 PPM TCXO \$199,95 #7010A #7010.1A 600 MHz Counter - 0.1 PPM TCXO \$249.95 OPTIONS Handle/Till Bail (not shown) \$2.95 #70-H #NI-Cad-701 Ni-Cad Battery Pack & Charging Circuitry Installed Inside Unit

\$19.95 External Clock Input/Output \$35.00 Carry Case - Padded Black Vinyl \$9.95

#### SERIES 8010A/8013

1.1 GHz Counter - 1 PPM TCXO #8010A \$399.00 \$450.00 1.1 GHz Counter - 0.1 PPM TCXO 1.3 GHz Counter - .05 PPM Oven 1.3 GHz Counter - 0.1 PPM TCXO #8010.05A \$499.00 \$550.00 #8013.1 1.3 GHz Counter - .05 PPM Oven **OPTIONS** \$49 95 #Ni-Cad-801 Ni-Cad Battery Pack & Charging Circuitry Installed Inside Unit

#### ACCESSORIES

#TA-100 Telescope antenna with right angle BNC \$ 9.95 \$ 3.95 #P-100 Probe 50 Ohm, 1X #P-101 Probe, Lo-Pass Audio Usage \$16.95 #P-102 Probe, Hi-Z \$16.95 General Purpose #LFM:1110 Low Frequency Multiplier X 10, X 100, X1000 \$119.95 For High Resolution of Audio Freq



otoelectronics 5821 N.E. 14th Avenue, Fort Lauderdale, Florida 33334

Carry Case - Padded Black Vinyl

1-800-327-5912


#### Are YOU prepared for the **ELECTRONIC EIGHTIES** ... the decade that promises exciting

advances in a still-young field?

Not many are. But you could be through ETI's advanced home study training methods. It's not an easy field but we make it easier to learn . . . and easier on your bank account, too. We're a small school but we're BIG on service and our staff is dedicated to helping you IF you're ambitious, qualified and eager to learn

Select from our basic courses, career programs or advanced courses. Mix and match to fit your needs and goals.

Send TODAY for our FREE catalog or for faster service, use the toll free telephone number below, day or night.







Ohio License 0683H

City/State/Zip

**ELECTRONICS TECHNICAL INSTITUTE** Dept. 20110 153 West Mulberry St

Lancaster, Ohio 43130

ı

ETI Home Study, Dept. 20110 153 West Mulberry Lancaster, Ohio 43130

Please rush FREE catalog on electronics opportunities and training I'm interested in


Basic	Career	Specialized Advanced
Name		_
Address		

------------**CIRCLE 56 ON FREE INFORMATION CARD** 

#### new products

More information on new products is available. Use the Free Information Card inside the back cover.

WIRE JUMPER KIT, model WK-1, designed for use in preparing circuits for solderless breadboards, is an assortment of insulated solid hookup wire in 14 different color-coded lengths. The AWG No. 22 wire is precut, prestripped, and the ends are bent 90 degrees, so no cutting, strip-



**CIRCLE 151 ON FREE INFORMATION CARD** 

ping, or bending of the leads is necessary. The lengths are coordinated with the insulation color to provide standard jumper-length identification, and range in size from 0.1 to 4.0 inches. 25 pieces of each of the 14 lengths are sorted into compartments in a hinged-lid plastic case. Price is \$10.00.—Global Specialties Corp., 70 Fulton Terr., New Haven, CT 06509.

SOLDER, Flowsolder Triple-Core Wire Solders, for electronic hand soldering, feature a constant flux-to-metal ratio to eliminate flux voids. Requiring shorter iron dwell-time and lower idling temperatures, a thin solder wall permits faster



**CIRCLE 152 ON FREE INFORMATION CARD** 

melting, flux flow, and thorough wetting. The solders are extruded and drawn to all standard diameters from .125 to .020 inches with flux percentages from .5% to 4%. Available in 1, 5, and 25 pound spools.-Fry Metals, Inc., 50 Sims Ave., Providence, RI 02909.

CARD GUIDES AND MOUNTING STRUTS, the BR-20 Series, is a line of press-in plastic card guides and extruded aluminum mounting struts designed for installing circuit boards within custom-designed enclosures. The guides support all 1/10-inch-wide cards up to 8-inches long and they have 60° entry channels on both ends so cards can be inserted from either end. The grooves are 0.072-inches wide by 0.1-inches deep and the guides bow slightly upward in the middle to stop the cards from vibrating



#### **CIRCLE 153 ON FREE INFORMATION CARD**

For installation, the mounting pins are snapped into 0.156-inch diameter holes. A 0.1-inch diameter section on the pin allows easy alignment while a 0.163-inch knob secures the guides in place. The guides can be mounted directly on flat surfaces up to 0.125-inches thick. Alternately, the guides can be mounted on TS-series struts. The struts are pre-punched 0.292-inch thick by 1-inch wide. Made of flame-resistant nylon material, the guides are available in 3.42, 4.72, 5.42, 6.82, and 8.52-inch lengths. The T-struts are available in 8.12, 16.85, and 20.85-inch lengths. Prices for the card guides are from \$.27 to \$.34 each; the mounting struts are \$2.65 to \$4.60 each.-Vector Electronic Co., 12460 Gladstone Ave., Sylmar, CA 91342.

RF PROBE, the DP750P, allows the user to read the RMS voltage value of signals from 100 kHz to 750 MHz on a wide variety of DMM's and VOM's and provides a 1-volt DC output with a 1-volt RMS input for instruments having a 10-megohm input resistance. Features include a voltage range from 250 millivolts P-P to 100 volts P-P and has a break-resistant center conductor and a heavy-duty tip (BNC pin diameter).

Other features are retractable safety-sleeved banana plugs that fit standard banana jacks and a 200-volt (DC and peak AC) maximum input volt-



#### **CIRCLE 154 ON FREE INFORMATION CARD**

age. Insulated female/female adaptor sleeves are also available for use with instruments such as the Triplett model 630 VOM. The DP750TP comes complete with sprung hook, BNC adaptor, IC tip and insulating tip. Price is \$45.00.-Test Probes, Inc. P.O. Box 2113, La Jolla, CA 92038.

SOLAR-POWERED LCD CALCULATOR, Stock No. 42,928, operates on the power of normal light and never needs batteries. It works from the light of an ordinary light bulb and is on when the lights continued on page 88

Good news for you and your customers. NESDA/ISCET rates RCA serviceability:

## 'Excellent'

"The RCA CTC 108 and CTC 109 chassis have earned the highest possible serviceability rating category...

Excellent ... by incorporating serviceability features required in the ISCET Serviceability Rating Form.

"RCA's many years of cooperation with ISCET's Serviceability Committee has helped produce excellent results."

-Dean R. Mock, Chairman, NESDA/ ISCET Serviceability Committee

ISCET's 92% (CTC 108) and 93% (CTC 109) ratings were good news to us. Because they mean that some of the most demanding critics in the industry agree that we've succeeded in de-

signing chassis that not only give your customers a first rate picture, but are easy to repair too. Here are some reasons why they think so:

All subassemblies plug into chassis. No tools are needed to remove chassis (main circuit board). Just remove the cabinet back, unplug subassemblies and the chassis is ready for removal.

Roadmapping on both sides of the board.

Although the XL-100 chassis use single-sided circuit boards, double road-mapping means you can easily trace circuits from either side.

Circuits and voltages directly identified. Major circuit areas as well as power supply source and key pulse voltages are labeled by name on the board. So you can find them fast.

That all means that when you do have to repair our new XL-100 chassis, in most cases you can fix them quickly and easily.

And you won't have to waste your valuable time trying to find out where to go to fix what you already know is wrong.

Because to us that's what really counts. Making your job easier and your customers happier.

RCA IS MAKING
TELEVISION
BETTER AND BETTER.

For your free subscription to RCA
COMMUNICATOR our magazine of news
and advace for service technicians, write: RCA,
Dept. 1-455, 600 North Sherman Drive, Indianapalis, IN 46201.



### IN-CIRCUIT OUT-OF-CIRCUIT Transistor tester Model 3R ONLY \$49.95

FAST EASY TESTING OF BIPOLAR AND DARLINGTON TRANSISTORS FETs, SCRs, UJTs, LEDs, DIODES and Continuity

Positively identifies emitter, base and collector;
Determines whether device is pnp or npn and silicon
or germanium

Completely portable with long battery life - use 4 "AA" cells.

☐ Will pulse CMOS logic

Terms We pay shipping on prepaid orders in the continental USA, COD, VISA/MASTER CHARGE welcome Phone (914) 423-7600.

Group Technology Systems, Inc. 44 Warburton Ave , Yonkers, NY 10701						
at \$49 95	Please send model 3R transistor testers at \$49.95 each COD Check enclosed or charge my VISA Master Charge					
Acc No		Exp Dt	4			
Name						
Address						
City New	State York State residents	Zip add applicable sale	es tax			

CIRCLE 48 ON FREE INFORMATION CARD

## TEST UP TO 100 WATTS/STEREO 200 WATTS/MONO

#### AUDIO POWER CONTROL TPC-100 \$140

Now test an amplifier or receiver's maximum power, crosstalk, distortion, and much more. The TPC-100's monitor output provides the interconnection between the amplifier and your test equipment. The TPC-100 distributes 2 channel audio signals into 4, 8, or 16 ohm dummy loads (which are MIL grade non-inductive), or to the external speakers.

To order, or for more information, contact:

#### testek

6910 HAYVENHURST AVENUE/VAN NUYS/CALIFORNIA 91406 213 786-6890

**CIRCLE 9 ON FREE INFORMATION CARD** 

#### **NEW PRODUCTS**

continued from page 86

are on, so there is no worry of accidental release of power. Features include full memory function, full floating decimal point, and easy-to-read LCD digits. It adds, subtracts, multiplies, divides, and calculates percentages and square roots. The



**CIRCLE 155 ON FREE INFORMATION CARD** 

calculator is a self-contained unit with a flip-up lid that houses a bank of ten solar panels. It measures only 3½ × 2½ inches and will fit into your shirt pocket. Price is \$29.88 plus \$2.50 packing and guaranteed delivery.—Edmund Scientific Corp., 2069-7082 Edscorp Bldg., Barrington, NJ 08007.

ELECTRONIC BLOOD-PRESSURE TESTER, I-Health Digital 8000, is a portable and easy-to-use instrument with three functions—systolic, diastolic, and pulse. The user attaches the cuff around the arm, switches on the indicator, and pumps air into the cuff with the rubber ball. The



**CIRCLE 156 ON FREE INFORMATION CARD** 

large digital display will enable the user to read blood pressure and pulse quickly and accurately. This light, compact unit has a two-way power supply; either battery or AC adapter is required. Price is \$249 plus \$2 postage and insurance.—Advance Equipment Sales, Inc., 6418 Cambridge St., Minneapolis, MN 55426.

SMART DMM, model 8860A, is a 5½-digit unit with standard multimeter functions, plus many more made possible by the addition of two micro-processors. One controls the analog circuitry, making the actual measurement. An optical coupler is used to pass the measurement to the outside processor, which then interfaces the analog function with the front panel, processes the measurement and displays the result.

The model 8860Å features 2- and 4-terminal ohms-measurement capability, manual and autoranging, pushbutton DC, pushbutton ohms zero, and two measurement modes—continuous and single trigger. The microprocessor also provides special functions such as offset, limits, and



**CIRCLE 157 ON FREE INFORMATION CARD** 

storing the highest and lowest measurement made. The unit is equipped with an IEEE-488 interface option that is fully programmable with a learning mode. It also has a calculating-controller option which is a keystroke-programmable calculator with plug-in memory modules. It has 100 fully merged steps and a complete set of algebraic, trigonometric, and logarithmic functions. Price is \$1,395.—John Fluke Mfg. Co., Inc., P.O. Box 43210, Mountlake Terrace, WA 98043.


SPEAKERPHONE, model KX-T1020, features a condensor microphone that picks up sound from all directions and an automatic switching circuit. It hooks up to a telephone, but may require an optional AC adaptor (KX-A01), depending upon the area. Other features are large-button con-



**CIRCLE 158 ON FREE INFORMATION CARD** 

trols, a mute button that allows user to cut-off outgoing transmissions while still receiving incoming calls, an LED indicator for On and Mute, adjustable slide-volume control, and a simulated wood cabinet. Suggested retail price is \$69.95.—Panasonic, One Panasonic Way, Secaucus, NJ 07094.

FLAT CABLE HARNESS TESTER, Model 3650, is designed for production-line testing of flat cable harness assemblies. It can test a variety of Scotchflex brand and related harnesses—14 and 16-pin DIP connectors, Delta and Delta Ribbon series connectors, 20 through 50 contact cardedge connectors, 10 through 50 contact sockets and 26 through 50 contact PCB transition connectors. This portable, easy-to-use unit is housed in a rugged thermoformed case and is operated with a 9-volt battery. A test probe and LED readout will identify troublesome shorted and open connectors to insure harness reliability. The test-



**CIRCLE 159 ON FREE INFORMATION CARD** 

er comes complete with the module, the interface bed, 50 position card-edge interface board, 14/ 16-pin DIP interface board, and related accessories. Price is \$387.50.—3M, Dept. EP80-12, P.O. Box 33600, St. Paul, MN 55133.

#### THE NEW EXPLORER/85 SYS

Special! Full 8" floppy, 64k system for less than the price of a mini! Only \$1499.95! (Also available wired & tested, \$1799.95)

Imagine — for only \$129.95 you can own use serving level of Explorer/85, a computer that's expandable into full business/development capabilities — a computer that a computer with the computer for only \$129.95 you can own the starting full business/development capabilities — a computer that can be your beginner system, an OEM controller, or an IBM-formatted 8" disk small business system. From the first day you own Explorer/85, you begin computing on a significant level, and applying principles discussed in leading computer magazines. Explorer/85 features the advanced Intel 8085 cpu, which is 100% compatible with the older 8080A. It offers on-board S-100 bus expansion, Microsoft BASIC in ROM. plus instant conversion to mass storage disk memor with standard IBM-formatted 8" disks. All for only \$129.95, plus the cost of power supply, keyboard/terminal and RF modulator if you don't have them (see our remarkable prices helow for these and other, accessories). With a Hex Keypad/display front panel, Level "A" can be programmed with no need for a terminal, ideal for a controller, OEM, or a real low-cost



Level "A" is a complete operating system perfect for heginners, hobbyists. industrial controller

#### LEVEL "A" SPECIFICATIONS

Explorer/85's Level "A" system features the advanced Intel 8085 cpu, an 8355 ROM with 2k deluxe monitor/ operating system, and an advanced 8155 RAM I/O ... all on a single motherboard with room for RAM/ROM/ PROM/EPROM and S-100 expansion, plus generous

prototyping space.
PC Board: Glass epoxy, plated through holes with solder mask. I/O: Provisions for 25-pin (DB25) con-nector for terminal serial I/O, which can also support a paper tape reader . . . cassette tape recorder input and output . . . cassette tape control output . . . LED output output ... casserte tape control output ... LED output indicator on SOD (serial output) line ... printer interface (less drivers) ... total of four 8-bit plus one 6-bit I/O ports, • Crystal Frequency: 6.144 MHz. • Control Switches: Reset and user (RST 7.5) interrupt ... additional provisions for RST 5.5, 6.5 and TRAP interrupts onboard. • Counter/Timer: Programmable, 14-bit bi-nary. • System RAM: 256 bytes located at F800. ideal nary. - System RAIM: 230 tytes totated at rout, tear for smaller systems and for use as an isolated stack area in expanded systems. . RAM expandable to 64K via \$-100 bus or 4k on motherboard. System Monitor (Terminal Version): 2k bytes of deluxe system monitor ROM located at FØMP, leaving

deluxe system monitor ROM located at FMM. leaving MMM free for user RAM/ROM. Features include tape load with labeling. examine/change contents of memory...insert data... warm start... examine and change all registers... single step with register display at each break point, a debugging/training feature... go to execution address... move blocks of memory with a constant... display blocks of memory... automatic baud rate selection to 8600 baud... variable display line length control (1-255 characters/line)... channelized I/O monitor routine with 8-bit parallel output for high-speed printer... serial console in and console out channel so that monitor can communicate with I/O out channel so that monitor can communicate with I/O

System Monitor (Hex Keypad/Display Version): Tape load with labeling . . . tape dump with labeling . . examine/change contents of memory . . . insert data . warm start — examine and change all registers

Full 8" disk-system for less than the price of a mini-(shown with Netronics Explorer#85 computer and new terminal) System features floppy drive from Control Data Corp., world's largest maker of memory storage systems (not a hobby brand!)



single step with register display at each break point go to execution address. Level "A" in this vers makes a perfect controller for industrial applications and is programmed using the Netronics Hex Keypad/ Display. It is low cost, perfect for beginners. HEX KEYPAD/DISPLAY SPECIFICATIONS

Calculator type keypad with 23 system-defined and 16 user-defined keys. Six digit calculator-type display, that displays full address plus data as well as register and status information.

LEVEL "B" SPECIFICATIONS

Level "B" provides the S-100 signals plus buffers/ drivers to support up to six S-100 bus boards, and in cludes: address decoding for onboard 4k RAM expansion selectable in 4k blocks . . . address decoding for ctiones' address descring for oniwhite 4k KAM expan-sion selectable in 4k blocks — address decoding for onboard 8k EPROM expansion selectable in 8k blocks — address and data bus drivers for onboard expansion wait state generator (jumper selectable), to allow the use of slower memories ... two separate 5 volt regula-

LEVEL "C" SPECIFICATIONS

Level "C" expands Explorer/85's motherboard with a card cage, allowing you to plug up to six S-100 cards directly into the motherboard. Both cage and card are orrectly into the motherboard, both cage and card are nearly contained inside Explorer's deluxe steel cabinet. Level "C" includes a sheet metal superstruc-ture, a 5-card, gold plated S-100 extension PC board that plugs into the motherboard Just add required number of S-100 connectors



Explorer/85 With Level "C" Card Cage

LEVEL "D" SPECIFICATIONS

Level "D" provides 4k of RAM, power supply regula-tion, filtering decoupling components and sockets to expand your Explorer/85 memory to 4k (plus the original 256 bytes located in the 8155A). The static RAM can be located anywhere from #### to EFFF in 4k blocks

LEVEL "E" SPECIFICATIONS

Level "E" adds sockets for 8k of EPROM to use the popular Intel 2716 or the TI 2516. It includes all sockets, power supply regulator, heat sink, filtering and decoupling components. Sockets may also be used for 2k x 8 RAM IC's (allowing for up to 12k of onboard RAM). DISK DRIVE SPECIFICATIONS

- Data capacity 401,016 bytes (SD), 802,032 bytes (DD), unformatted Access time 25ms (one track).

DISA DRIVE SPECIFICATIONS

8"CONTROL DATA CORP

professional drive
US: controller

Write protect

Single of double density

DISK CONTROLLER/ I/O BOARD

- SPECIFICATIONS Cantrols up to four 8" drives 1771A LSI (SD) floppy disk
- controller

  Onboard data separator (IBM compatible)

  2 Serial I/O ports

  Autohoot to disk system

2716 PROM socket included

 2716 PROM SOURCE INCLUSIONS
for use in custom
applications
 Onboard crystal controlled
 Onboard I/O baud rate
generators to 9800 baud.
 Double-sided PC board
foliage arroys: 1 when system rese

DISK DRIVE CABINET/POWER SUPPLY Defuse steel cabinet with individual power supply for max-imum reliability and stability

#### ORDER A COORDINATED **EXPLORER/85 APPLICATIONS** PAK!

Beginner's Pak (Save \$26,00!) — Buy Level "A" (Terminal Version) with Monitor Source Listing and AP-15-arrap Power Supply: (regular price \$199.95), now at SPECIAL PRICE: \$169.95 plus post. & insur. Experimenter's Pak II (Save \$33.40!) — Buy Level "A" (Hex Keypad/Display Version) with Hex Keypad/Display, Intel 8085 User Manual, Level "A"

Keypad/Display, Intel 8085 User Manual, Level "A" He> Monitor Source Listing, and AP-1 S-amp Power Supply: (regular price \$279.35), all at SPECIAL PRICE: \$219.95 plus post. & insur. Special Microsoft BASIC Pak (Save \$103.00!) — Includes Level "A" (Terminal Version), Level "B", Level "D" (4k RAM), Level "E", 8k Microsoft in ROM, Intel 8085 User Manual, Level "A" Monitor Source Listing, and AP-15-amp Power Supply. (regular price \$439.70), now yours at SPECIAL PRICE: \$323.95 plus post. & insur.

\$329.95 plus post. & insur. ADD A TERMINAL WITH CABINET, GET A FREE RF MODULATOR: Save over \$114 at this SPECIAL PRICE \$499.95

plus post. & insur. Special 8" Disk Edition Explorer/85 (Save over \$104!) Special o Drak Control Explorer/as (save over slow)—
Included disk-version Level "A". Level "B", two
S-180 connectors and brackets, disk controller, 64k
RAM, AP-15-amp powersupply, Explorer/85 deluxsteel cabinet, cabinet fan, 8" SD/DD disk drive from
famous CONTROL DATA CORP, (not a hobby brand!), drive cabinet with power supply, and drive cable set-up for two drives. This package includes everything but terminal and printers (see coupon for them). Regular price \$1630.30, all yours in kit at SPECIAL PRICE: \$1499.95 plus post. & insur. Wired and tested, only \$1799.95.

Special! Complete Business Software Pak (Save \$625.00!) — Includes CP/M 2.0. Microsoft BASIC General Ledger, Accounts Receivable, Accounts Payable Payroll Package (regular price \$1325), yours now at SPECIAL PRICE, \$699.95.

Please	send	the	items	checked	below:	
-1	A month		da cor	1.67		á

- Explore/SE Level "A" ldt (Terminal Version) \$120.05 plus \$3 post & insur Explorer/SE Level "A" ldt (Terminal Version) \$120.05 plus \$3 post & insur Explorer/SE Level "A" ldt (Hex Keypad/Display Version) \$120.05 plus \$3 post & insur I is Microsoft #ASEC in cassette tape. \$84.05 postpaid I is Microsoft #ASEC in ROW ldt (requires Levels "B"." D" and "E") \$900.05 plus \$2 post & insur Level "B" (\$-100 the Second Explorer) ldt \$300.05 plus \$2 post & insur I level "C" (\$-100 0-cord expander) ldt \$300.05 plus \$2 post & insur I level "C" (\$-100 0-cord expander) ldt \$300.05 plus \$2 post & insur I level "C" (\$-100 0-cord expander) ldt \$300.05 plus \$2 post & insur I level "C" (\$-100 0-cord expander) ldt \$300.05 plus \$2 post & insur I level "C" (\$-100 0-cord expander) ldt \$300.05 plus \$2 post & insur I level "C" (\$-100 0-cord expander) ldt \$300.05 plus \$2 post & insur I level "C" (\$-100 0-cord expander) ldt \$300.05 plus \$2 post & insur I level "C" (\$-100 0-cord expander) ldt \$300.05 plus \$2 post & insur I level "C" (\$-100 0-cord expander) ldt \$300.05 plus \$2 post & insur I level "C" (\$-100 0-cord expander) ldt \$300.05 plus \$2 post & insur I level "C" (\$-100 0-cord expander) ldt \$300.05 plus \$2 post & insur I level "C" (\$-100 0-cord expander) ldt \$300.05 plus \$2 post & insur I level "C" (\$-100 0-cord expander) ldt \$300.05 plus \$2 post & insur I level "C" (\$-100 0-cord expander) ldt \$300.05 plus \$2 post & insur I level "C" (\$-100 0-cord expander) ldt \$300.05 plus \$2 post & insur I level "C" (\$-100 0-cord expander) ldt \$300.05 plus \$2 post & insur I level "C" (\$-100 0-cord expander) ldt \$300.05 plus \$2 post & insur I level "C" (\$-100 0-cord expander) ldt \$300.05 plus \$2 post & insur I level "C" (\$-100 0-cord expander) ldt \$300.05 plus \$2 post & insur I level "C" (\$-100 0-cord expander) ldt \$300.05 plus \$2 post & insur I level "C" (\$-100 0-cord expander) ldt \$300.05 plus \$2 post & insur I level "C" (\$-100 0-cord expander) ldt \$300.05 plus \$2 post & insur I level "C" (\$-100 0-cord expander) ldt \$300.05 plus \$2 post & insur I leve
- □ Level "D" (4k RAM) kit . 860.95 plus \$2 post & insur □ Level "E" (EPROM/ROM) kit 85.05 plus 50c p&h □ Deluze Steel Cabinet for Explorer/85 849.95 plus \$3 post
- & insur

  | Fan For Cabinet | \$15.00 plus \$1.50 post & insur
  | ASCH Keybound/Computer Terminal ldf: features a full 128 character set, u81 case, full cursor control, 75 ohm video output, convertible to baudot output, selestable baud rate RS232-C or 20 ma 1/O, 32 or 64 character by 16 line formats
- RS232-Cor 20 ma I/O, 32 or 68 character by 16 line formats and can be used with either a CRT monitor or a TV set if you have an RF modulator) \$140.95 plus \$3.00 post & insur | Declares Steel Cubinet for ASCII Syboard/ierminal \$10.95 plus \$2.50 post & insur | Mewt Terminal/Monitor; (See photo) Same features as above except 12" monitor with key board and terminal is in deluxe single cabinet, kit \$390.95 plus \$7 post & insur | Hazertine terminals/printers; Our prices too low to quote CALL IS | Lear-Stigler terminals/printers; Our prices too low to quote CALL IS | Mex Keynod/Display kit | \$99.95 plus \$2 post & insur | Mex Evynod/Display kit | \$99.95 plus \$2 post & insur |
- ☐ Hex Keypad/Display kit \$00.95 plus \$2 post & insur

- ☐ AP-1 Power Supply Kit ±8V Ø 5 amps) in deluxe steel cabinet
- 839.95 plus \$2 post & insur Gold Plated S-100 Bus Connectors \$4.85 each, postpaid RF Modulator ldf (allows you to use your TV set as a monitor)
- ...\$8 95 postpaid.

  ☐ 16k RAM kir (\$-100 toard expands to 64k) \$199.95 plus \$2
- post & insur 32k RAM kill
- | District | District
- □ Beginner's Pak (see above) \$189.95 plus \$4 post & insur □ Experimenter's Pak (see above) \$218.95 plus \$6 post &
- | Special Microsoft BASIC Pak Without recommend |
  | S20,85 plus \$7 post & insur
  | Same as alsove plus ASCII Keyboard Terminal With Cabinet,
  | Get Free RF Modulator (see above) | \$499.85 plus \$10 post
- K insur Special 8" Disk Edition Explorer/85 (see above) 31489.95
- \$499.95 plus \$12 post & insur Orive \$60.95 plus \$3 post & insur
  □ Drive Cable Set-up For Two Drives \$25 plus \$1.50 post &

- ☐ Disk Controller Board With I/O Ports \$199.95 plus \$2 post

#### Continental U.S.A. Credit Card Buyers Outside Connecticu CALL TOLL FREE: 800-243-7428 To Order From Connecticut Or For Technical

	Assistance (att (203) 354-9375
	sed (Connires addisales tax) \$
id Bv	an 1 7 0 1 1 0 1 1 1 1 1 1 1 1 1 1 1 1 1 1
	Check  Cashier's Check/Money Orde
	☐ Master Charge (Bank No Exp. Date
int	
ime	_
ldress _	

Zip. NETRONICS Research & Development Ltd. 333 Litchfield Road, New Milford, CT 06776

#### COMMUNICATIONS COMMON

#### Why pay extra for the features and performance we may never use? HERB FRIEDMAN, COMMUNICATIONS EDITOR

ONE OF THE GUIDING PRINCIPLES OF both American life and business is that "Bigger Is Better." Part of our greatness lies in that fact that we have always offered something better as a goal; whether it was in terms of lifestyle or a better ice-cube tray for the freezer. More important, people could make their own decision as to how much bigness they wanted. If somebody wanted to drive a basic Chevy but take photographs with a Hasselblad-which cost almost as much as the car when accessories were added into to the price of the camera—so be it. If a friend wanted an inexpensive shortwave receiver so he could use the cash he had left to entertain, or for any other purpose, that was also his prerogative.

The fact is, "trading up" was also the American way, whether it was education, jobs, household appliances, or whatever, we could always aspire to more, higger, or best. At least we could do that until business discovered the MBA—the Master of Business Administration.

Taught to maximize business profits, the MBA's who now run American business no longer give us consumers the option of starting small and "trading up" when the budget permits. Rather, we must purchase the whole kit and kaboodle whether we do or don't need maximized features and performance, for the MBA's simply phase out the lower-profit "basic" equipment.

A good illustration of what I mean is the microprocessor, the latest darling of those who manufacture consumer equipment. The microprocessor, which, to most, is synonymous with computer, is the consumer's latest toy. We build microprocessors into microwave ovens "remember" cooking time-we could do the same with an ordinary mechanical timer that costs a lot less. We "computerize" FM receivers, providing features that few of us will ever need (but not necessarily better sound quality), and we computerize radiotelephone transceivers, again providing features we could just as well do without if given the option of trading off the features and saving a hundred or more dollars.


The problem is, we no longer get a choice. With rare exceptions, communications gear suffers from "kitchensinkitis", a contagious disease that

results in manufacturers incorporating every possible feature that can be extracted from a microprocessor. If the fictitious Space Traveler 2-meter transceiver has four memories, the next model from a competitor will have 10 memories, etc. Pity the poor amateur trying to squeeze modern gear into an inflation-restricted budget. He might like to have digital frequency selection and display, but maybe he doesn't need to pay extra for memory, or a Touch Tone keypad he'll never need. Must he pay for features he doesn't need? You bet he does, because the available computerized transceivers come only one way, with all the bells and whistles-"kitchensinkitis."

There is nothing wrong with selling equipment with every possible feature as long as a basic, and/or intermediate option is also available. For example, there is a computerized Bearcat VHF/ UHF scanner that provides modest computerized features. Basically, it permits digital programming of a reasonable number of channels; the unit is essentially an "old fashioned", relatively low-cost scanner with a microprocessor controlling the frequency-determining device. For those who want, or need, additional features there is a model that will search a band of programmed frequencies, or specifically, the marine or aircraft frequencies. And for the serious VHF/ UHF enthusiast there's the model 300, with 2000+ preprogrammed frequencies that can be searched in groupings such as police, telephone, forestry, etc. It has 50 user-programmable channels, and just about every other feature you can possibly imagine for a scanner. It also costs a bundle, but the point is that Bearcat provides a whole series representing a broad price range: You need purchase only what vou need.

Bearcat is the exception to the rule. Few other manufacturers in any field give you the option of purchasing less than "the most expensive."

Consider test equipment for a moment: After many years of faithful service, my laboratory-grade AM signal generator expired. I still haven't been able to locate a replacement. Every model with suitable performance includes AM, FM, pulse, and SSB coverage into the gigahertz range, and costs continued on page 92



forward and reflected power for CW, AM, FM, and SSB (peak envelope power), automatically calculated VSWR, %-AM modulation, and return loss. It keeps track of maximum/minimum values, and identifies a rise or fall in measured values. Though jam-packed with features, just about all are a "must" for the modern service technician.

An in-depth look at the only "plug-in" remote control system



You're in control by remote control.

16 UNIT CODE KEYS

Simply plug in The Controller™ and the BSR System X-10 modules, and control lights and appliances anywhere in the house by pressing a few buttons. So it's easy to take control.

#### There's no end to all of the control you've got.

You can turn on the TV, radio or stereo in the morning to help you wake up without getting up from bed. Or at night, turn on the lights before going downstairs so you don't have to fumble in the dark. Turn off unnecessary lights and help get your electric bill under control. Or, dim the lights and save energy, too.

And when it's time to turn in, just push a button and turn everything off. And sleep soundly. But, if you hear a strange noise in the middle of the night, you can press a button to turn on all the lights and scare the daylights out of an intruder.

#### The Controller is designed to control every room in the house.

By pressing the buttons on the Command Console keyboard, command signals are transmitted over

existing household wiring to the module of your choice. The Lamp Module turns on, off or dims any incandescent lamp up to 300 watts. The Appliance Module turns appliances like TVs, window fans or stereos on and off. And the Wall Switch Module is designed to turn on, off or dim any light or lamp up to 500 watts normally operated by a wall switch.

There's even a Cordless Controller that transmits signals to an Ultrasonic Command Console from up to 30 feet away. So there's plenty of control for everyone.

#### Simplicity is built into the system.



No special wiring is needed. Simply plug The Controller Command Console into any wall outlet in any room of the house.

Then plug your lamps and appliances into the appropriate modules. Plug in

BSR X-10 SUPER SPECIAL DELUXE ULTRASONIC CONSOLE REGULARLY \$49.95 NOW \$29.95

the modules. And you're ready to

FUNCTIONS: ON, OFF, BRIGHTEN

take control.

ND DIM

With the purchase of three or more modules

Modules normally \$17.00 ea.
Modules of your choice
3 for \$47.95 6 for \$83.95
Ultrasonic Hand Unit
Normally \$24.95 Now \$18.95
Please add \$3.00 for shipping

TOLL FREE HOT LINE 800-223-0474

THE TIMER™ Automatically Programs Lights, Appliances. Just plug in The Timer and the BSR X-10 modules and you can program up to 8 lights and appliances to go On and Off up to twice a day. UL listed. \$74.95 if purchased separately. If purchased with 3 or more modules \$59.95

## ADVANCE = ELECTRONICS 54 West 45 Street, New York, N.Y.10036 212-687-2224



#### **COMMUNICATIONS CORNER**

continued from page 90

slightly more than a new car. I don't need all that much performance and features. A few hundred dollars should give me what I need, but there just isn't a basic, low-cost lab generator made any more. It's as if all test gear was intended for a government job based on time and material costs.

How about shortwave receivers? Where is a basic .550- 30 MHz receiver at a price affordable by some young man saving up from his newspaper route? (That's the way many of us got started.) Today, we get the whole

kitchen sink: FM, perhaps tuneable public service (VHF) coverage (absolutely useless if tuneable), maybe a digital clock, AC, battery, and "auto" power source, and an assortment of tone controls that can't possibly do much with the sound coming out of an itty-bitty speaker. Get rid of all the excess garbage that's next to useless and it might turn out to be a decent receiver at a moderate price, but no one is eliminating the unnecessary features. The way the MBA's have it figured, everyone buys the high-profit item.

Of course, there are times when every feature possible through computerization is valuable, and probably

worth every penny. For example, consider bi-directional wattmeters for transmitter/antenna checks, tests, and installation. Below the power output used by most broadcasting stations, the Bird model 43 has been more or less accepted as the "standard of reference." It's a great meter, particularly for AM and CW transmitters. But it doesn't measure %-modulation, or peak envelope power. For that, we call on the "computerized" Bird 4381 RF Power Analyst. That gem takes two power elements so you don't have to flip them around for forward and reflected measurements. Then, at the touch of a button, it gives a digital display of: the forward or reflected power from 1/10 watt to 10 kW in watts or dBm; automatically calculated VSWR; dB return loss: forward and reverse peak envelope power (SSB); percent AM modulation, and a delta function that identifies a rise or fall in displayed value(s). A minimum/maximum memory recalls optimum conditions during adjustments so you can tell if you are "tweaking" in the right direction. Frequency range is 0.5 to 2300 MHz using plug-in elements for 50-ohm lines.

Now all that is a lot of formidable features at an equally formidable price (about \$590), but the point is that the instrument provides precisely the functions needed for modern transmitter installations. There is not one unnecessary frill or a feature you could do without: If you're servicing communications gear you'll use them all. You will not be paying for "computerized" features for which you'll find that you have no use.


As far as purchasing computerized consumer and professional equipment is concerned, you'll get the maximum value at the lowest cost if you can take the time after being overwhelmed by the myriad features provided by spaceage technology simply to ask the question: "Do I really have need for all this?" If your answer isn't an unqualified yes, then you probably don't really need it.

UNFAIL

MATE

BY COMPUTER





VIZ means value...DC to 40 MHz

**Pulse Generator** WR-549A \$130 · Ideal for logic design or digital circuit trouble

shooting  $\bullet$  Output 5 Hz to 5 MHz  $\pm$ 5%, 0-15 V into  $600\Omega$ . 0-6 V into  $50\Omega$ 

· Pulse width adj. 100 ns to 0.1 sec., rise and fall time 20 ns

. TTL and CMOS compatible, on and off time independently adj.



from the

Wizard of VIZ

**Function Generator WR-550B** \$150 · Sine, sawtooth and square wave output, 1Hz

 $\bullet$  Output 0-20 V peak to peak at 600  $\!\Omega$  plus 10 V adj. offset

 10 to 1 freq, sweep with ext, sweep voltage of any wave form

• Freq. stability 200 ppm/° C

 Accuracy to 100 kHz ± 5% of dial. Above 100 kHz, ±8%

 Separate fixed 4 VDC square/sawtooth wave outputs compatible with TTL and CMOS.



Audio Generator WA-504B/44D

· Switch selectable sine or square wave output

 Output 20 Hz to 200 kHz in 4 ranges Stability better than ± 0.5%

 $\bullet$  Voltage output 4 ranges .01 to 10 V at  $600\Omega$ 

Sine wave harmonic distortion 0.15%

Square wave rise and fall 150 nsec. Tilt 2%



**RF** Generator **WR-50C** \$130

• RF output tunable 85 kHz to 40 MHz in 6 ranges

Special sweep output at 455 kHz and 10.7 MHz, plus external xtal

• RF output .05 V rms, 2 step 10 to 1 plus fine adi, attenuator

Internal modulating freq. 600 Hz adj. to 80%

Audio output 6 V rms across 15 kΩ load

See your VIZ distributor







#### fact: you can choose your microphone to enhance your sound system.

Shure makes microphones for every imaginable use. Like musical instruments, each different type of Shure microphone has a distinctive "sound," or physical characteristic that optimizes it for particular applications, voices, or effects.

Take, for example, the Shure SM58 and SM59 microphones:

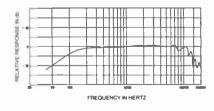


#### **SM59**

#### Mellow, smooth, silent...

The SM59 is a relatively new, dynamic cardioid microphone. Yet it is already widely accepted as a standard for distinguished studio productions. In fact, you'll often see it on TV . . . especially on musical shows where perfection of sound quality is a major consideration. This revolutionary cardioid microphone has an exceptionally flat frequency response and neutral sound that reproduces exactly what it hears. It's designed to give good bass response when miking at a distance. Remarkably rugged — it's built to shrug off rough handling. And, it is superb in rejecting mechanical stand noise such as floor and desk vibrations because of a unique, patented built-in shock mount. It also features a special hum-bucking coil for superior noise reduction!

#### Some like it essentially flat...




#### **SM58**

#### Crisp, bright "abuse proof"

Probably the most widely used on-stage, hand-held cardioid dynamic microphone. The SM58 dynamic microphone is preferred for its punch in live vocal applications . . especially where close-up miking is important. It is THE worldstandard professional stage microphone with the distinctive Shure upper mid-range presence peak for an intelligible, lively sound. Worldrenowned for its ability to withstand the kind of abuse that would destroy many other microphones. Designed to minimize the boom ness you'd expect from close miking. Rugged, efficient spherical windscreen eliminates pops. Lightweight (15 ounces!) hand-sized. The first choice among rock, pop, R & B, country, gospel, and jazz vocalists.

#### ...some like a "presence" peak.



FREQUENCY IN HERTZ


#### professional microphones...by



Shure Brothers Inc., 222 Hartrey Ave., Evanston, IL 60204, In Canada: A. C. Simmonds & Son Limited Manufacturers of high fidelity components, microphones, sound systems and related circuitry.

#### FREE...

#### Catalog of great gift ideas



You'll find the right gift for all the electronics buffs on your Christmas list - from clocks and radios to gas-saving car accessories to computers - all in easy-to-build,

money-saving kits. Prices start at under \$20.

This year, shop the fast, easy way in the Heathkit Catalog.

#### **leathkit**

If coupon is missing, write Heath Co., Dept. 020-712, Benton Harbor, MI 49022

Send to: Heath Co., Dept. 020-712, Benton Harbor, MI 49022.

Send my free Heathkit Catalog now. I am not currently receiving your catalog.

Name.

Address.

City\_

CL-745

Zip

#### 000/75

#### More information on new books is available. Use the Free Information Card inside the back cover

VIDEOCASSETTE RECORDERS. THE COM-PLETE HOME GUIDE, by David Lachenbruch. Everest House, 1133 Avenue of the Americas, New York, NY 10036. 235 pp. 51/4 × 81/4 in. Softcover \$6.95.

This comprehensive guide tells you how and where to buy as well as operate a VCR. Written in nontechnical language, the book examines the history, operating principles and potential impact of VCR's, as well as the legal aspects. Some of the topics covered include how to shop for a VCR; how to install your own system and troubleshoot it; VCR accessories; and how to transfer home movies, make home tapes and do your own duplicating. The book contains many illustrations and an appendix listing available prerecorded programs.

CIRCLE 91 ON FREE INFORMATION CARD

MOTOROLA COMMUNICATIONS PARTS & **DATA HANDBOOK. Motorola Communications** & Electronics, Inc., 1313 E. Algonquin Rd., Schaumburg, IL 60196. 224 pp. 81/4 × 111/2 in. Hardcover \$14.95 (plus tax & shipping charges; slightly higher outside U.S.).

This book provides communications mainte-


nance and installation technicians with the basic data (such as conversion and electronic formulas and test-equipment data) needed to service Motorola products. The book contains three sections: The first is a condensation of the elementary theory and practices required to modify circuits or systems. The second section contains parts lists and photographs of certain product lines. The third section provides a list of replacement components together with a description of their applications

CIRCLE 92 ON FREE INFORMATION CARD

CALCULATING WITH BASIC, by Raymond Guido. SCELBI Publications, P.O. Box 133 PP STN, Milford, CT 06460. 80 pp. 83/16 × 101/4 inches. Softcover \$7.95. + 75¢ postage/handling.

This book provides routines and programs written in BASIC to assist students, engineers and hobbyists apply the BASIC computer lanquage to practical problems. It presents typical problems in math, finance, statistics, mechanical engineering and electronics and provides suggested solutions. On the lighter side, two games continued on page 96

## oducing arkon's exclusive line!



An S-100 system card, wired and

tested that will outperform the mass market systems in versatility, price

and speed. It has all the CPU (8080) disc control (1771) and IO (8255) needed for a disc based CPM sys-

tem. Interfaces, to all common 8" and

51/4" drīves. (Shugart, Memorex, BASF, Siemens, Wang). Also fea-

tures EIA RS232 port (110 to 9600

baud), fully vecored interrupts (TMS5501), on board digital data

separator, 2K bytes EPROM, 24 fully

handshaked tO lines, dual mapped

IO, cassette interface on board, fully

CP/10-1

#### arkon

All ARKON kits are complete with PCB. Logic Probe Kit, with case.... \$24.95 RS232 to TTL Converter Kit..\$ 9.95 VD-1 Video Modulator Kit.....\$ 8.95 ETI Sound Generator Kit ....

#### **ASC II KEYBOARD KIT**

60 key complete ASCII character set. Highest commercial quality key switches. Uses a KR 2376 ST encoder IC. Output compatible with TTL. Caps lock for upper case alpha characters. Repeat key. Parity and/ or data invertable. Positive and negative keypressed and strobe signals. Requires +5V to +30V at 100mA Complete kit all parts.

#### **COLOR VIDEO MODULATOR**

The ultimate APPLE II color modulator. Provides proper level shifting to clean up the familiar smearing effects of simpler modulators. Available at the same price.

Assembled and tested with die cast case. \$49.95 \$24.95

#### S-100 MOTHER BOARD

Exclusively ARKON's, the A6S100 6 slot mother board, designed for the system builder using modern boards where few slots are required. Provision for semi-active termination A6S100 \$24.95

S-100 edge connector \$5. ea/6 for \$25.00.

#### **SUPER S-100 XFORMER**

Designed by ARKON, built by HAM-MOND. A transformer that fits almost all requirements in building a computer power supply. Transformer no. 120165 uses standard line voltage and provides 3 outputs: 8V at 18A for +5V supply. 28Vct at 4.5A for ±15V supply.

22V at 4.5A for disc drives. \$49.95 A unique value .

Send certified cheque, money order, Chargex, Master Charge...include expiry date, card number and signature. We process only prepaid orders. Minimum order \$10.00 Add 5% (minimum \$2.00) for sh pping and handling. Ontario residents add 7% sales tax. All prices subject to change.

409 Queen Street West, Toronto, Ontario Canada, M5V 2A5. Tel. (416) 868-1315.

\$495.00



State

#### **WATT WIZARD**

POWER FACTOR CONTROLLER CUTS THE COST OF RUNNING ELECTRIC APPLIANCES BY AS MUCH AS 50% -- AND YOU CAN EVEN SEE THE SAVINGS!

For over a year now, in magazines and newspapers the world over, there have been enthusiastic write-ups on a remarkable new device that can cut your electric bill while helping the U.S.

save huge quantities of fuel.
"The NASA/Nola power wrote a Popular Science senior editor, was developed by Frank Nola at NASA's Flight Center in a program to reduce power consumption in spacecraft motors. Nola calls it a PFC power-factor controller. I prefer to call it a power saver, however, because that's what it does."

**NASA TESTED IT** 

According to NASA documents, "The device has been tested at Marshall Center on over 40 types of motors, with power savings ranging up to 60%, depending on the loading. The motors tested were both single-phase and three-phase, ranging from ½ H.P. to 5 H.P. Most motors will show up to 40 -50% savings when running lightly loaded or unloaded, and some will show 5-to-7% savings at rated load."

NASA's Technical Support Package showed that "The Power Factor Controller applies to induction type electric motors - the most commonly used type in all major home appliances and the most commonly used by industry.

**HOW IT SAVES POWER** 

Popular Electronics explained it this "AC induction motors characteristically run at a nearly constant speed that's fixed by power-line frequency and independent of load and supply voltage. When heavily loaded, the motor draws line current that is nearly in phase with the applied voltage. age...Under light load conditions, the motor develops less torque by allowing more lag between the voltage and the current. This reduces the power factor while leaving the current essentially the same in magnitude.

"To minimize this waste, Nola's device monitors the motor's power factor and when it detects light load conditions, it reduces the supply voltage..... The current, now more nearly in phase with the voltage, therefore does as much useful work as before, but it and the voltage are smaller, resulting in a net savings of electric power.

THE SAVINGS CAN ADD UP

The cost of electric power keeps going up. In 1980-81 and beyond you'll pay more and more for the privilege of running your electric appliances.

Right now, the typical consumer pays

about \$8 per month to operate a 16.5 cu. ft. frost-free freezer...\$10 to run a 17.5 cu ft. frost-free refrigerator...and

National Aeronautics and Space Administration Patent No. 4,052,648

about \$60 for an air conditioner used during summer months. That's what you're paying to run just one of these appliances per year.

Nola's power saver can soon pay for itself, then start reducing your electric bills. Until now, the device has not been available - except for industrial models priced at \$80 or more.

INTRODUCING THE WATT WIZARD

Cynex, an American manufacturer of electrical and electronic products and a prime contractor for the U.S. Army, has been licensed by NASA to manu-

facture Frank Nola's power saver. Cynex calls it the Watt Wizard.

The "Watt Wizard" says Ray
Beauchea, the firm's Marketing Director, regulates the voltage fed into an induction motor making the motors run more efficiently and quieter, while lengthening motor life.



The Watt Wizard features a unique, constant power saving readout. So you can constantly monitor you're energy savings.

SIMPLE TO USE

Cynex makes several models of the Watt Wizard (all with solid state dewatt Wizard (all with solid state design), including the 110 v. AC plug-in model we're offering. It's for single phase fractional H.P. motors (less than 1 H.P.) used in most freezers, refrigerators, fans, swimming pool pumps, vacuum cleaners, sewing machines, etc.

Simply plug the Watt Wizard into any electrical outlet, then plug the appliance into the Watt Wizard. There's no wiring required. Unlike some competitor's models (if and when available), the appliance does not have to be turned on before being plugged into the power saver. You can leave the appliance - whether on or off - plugged into the Watt Wizard all the time. Or you can move the Watt Wizard to

OTHER MODELS AVAILABLE

Air conditioners, washers and dryers require wire-in model. If you lack mechanical skill, you probably need an electrician to install it. We also offer it in 220 VAC single or three-phase.

**CIRCLE 51 ON FREE INFORMATION CARD** 



MERCURY

The Watt Wizard also includes two more unique features which no competitor has. It's fused so if you accidently overload the device, it won't burn out. Just change the fuse, which is available at any auto supply store.

And Watt Wizard features a unique LED readout, so you can actually tell, at any moment, exactly how much power you're saving — 10%, 20%, 30%, 40% or 50%. This feature is available only on the Watt Wizard.

There's a "power-on" light, too. And

the Watt Wizard comes with the manufacturers 1 year limited warranty.

LOW COST — AND A TAX CREDIT We're offering the Watt Wizard for only \$39.95, with immediate delivery. Want two? Then its just \$37.95 each. Or splurge and get three at \$34.95 each. Wire-in models for heavy duty motors are \$6 more for each unit. Add just \$2.50 postage/handling for each order (not each unit).

And next year, when you fill out your tax return, you can deduct a full 15% energy tax credit - for additional savings.

**30-DAY MONEY-BACK GUARANTEE** 

Try the Watt Wizard for up to 30 days. If not completely satisfied, return it (insured) for a full refund.

The sooner you send for the Watt Wizard, the more you can save on your electric bills. To order, send your check or money order to the address below. Or charge it to your Visa, MasterCharge, American Express, or Carte Blanche credit card. If using your charge card, you can also order via our toll-free phone number:

800-257-7850

(In New Jersey, Call: 800-322-8650) N.J. residents, add 5% sales tax.

> Or mail your order to: INTERNATIONAL SALES GROUP



Dept. RE11, Lakewood Plaza Lakewood, New Jersey 08701

## RADIO-ELECTRONICS

#### **NEW 16K-RAM PERSONAL** COMPUTER \$299

(What a smart Christmas present)

#### SPECIAL FACTORY PRICE!!

For \$299. you get new Interact Model "R" Computer, 16K-RAM, 2K-ROM. 8080A Microprocessor, color, sound, full 53 keyboard, high speed cassette deck, AC adapter, R.F. Modulator, Black Console Case, 90 day parts and labor warranty, owners guide, FCC approval, UL LISTED.

#### **SPECIAL FACTORY PACKAGE PRICE \$399.**

(Lists for over \$740.00)

Everything you get for \$299. plus: Level II Users Manual, Level II basic program tape, Level II command cards, Level II basic examples book. Two 8 axis action controllers. 3 program tapes. Diagnostic instruction program tape, Diagnostic manual, Service manual, Cassette head alignment tape, Schematics and parts list, Money saver service and warranty card. (everything you need to learn to operate, program and service your computer)

(15 DAY FREE TRIAL) - Return within 15 days complete and undamaged for refund of purchase price. Don't miss this sale - order now for Christmas!! Send certified check, money order, or personal check to PROTECTO Enterprises, Box 502, Franklin Park, II 60131 (312/382-5244) Add \$15 for shipping and insurance via United Parcel. Illinois residents add 6% sales tax. WE SHIP C.O.D. AND HONOR VISA - MASTER CHARGE ORDERS.

**CIRCLE 67 ON FREE INFORMATION CARD** 

#### **Cover Story Kits**

"Build this Audio Power Level Meter" from 2/80 Radio

Electronics for

"Graphic Equalizer for your stereo system" from 5/78 Radio Electronics for

(12 band/channel)

#### \$165 custom assembled, allow 60 days delivery.

Clever design and efficient packaging allow us to offer these attractive (SOLID unfinished walnut and brushed aluminum) high performance kits at unbeatable prices. Len Feldman reported on our equalizer's performance in the May 1978 issue: "excellent signal-to-hum-and-noise readings . . . THD measured .005% with a 1kHz input signal .... Intermodulation distortion measured .009% ... response was flat from 20Hz to 20kHz, within .5dB offers graphic equalization capabilities of more expensive commercially built units at just a fraction of the cost."



SYMMETRIC DEPT. R2, 912 KNOBÇONE PLAÇE LOVELAND, CO 80537 SOUND SYSTEMS

Phone Orders: (303) 669-1567



#### **BOOKS**

continued from page 94

are also presented-Space Capture and Hang-

**CIRCLE 93 ON FREE INFORMATION CARD** 

AUDIO AND VIDEO INTERFERENCE CURES, by Larry Kahaner. Hayden Book Company, Inc., 50 Essex Street, Rochelle Park, NJ 07662, 114 pp including index.  $5\% \times 8\%$  in. Softcover \$5.50.

This book covers all types of noise generators, both transmitter (radio stations, TV stations, amateur radio operators, etc.) and non-transmitter (hair dryers, washing machines, electric shavers, etc.) and provides information needed to stop the interference. Whatever the source of the noise may be, you will be given step-by-step instructions on how to find the offending source and cure the interference. Schematic wiring diagrams of filters for all types of receivers and transmitters are included. There are also simple filter designs which will eliminate radio and TV interference caused by motors, neon lights, etc. And if your particular trouble is especially difficult, there is a list of outside resources to assist you.

**CIRCLE 94 ON FREE INFORMATION CARD** 

32 BASIC PROGRAMS FOR THE COMMODORE PET COMPUTER, by Tom Rugg and Phil Feldman. Dilithium Press, Box 92, Forest Grove, OR 97116. 267 pp. 51/4 imes 81/4 in. Softcover \$15.95.

This book contains a wide variety of PET programs, ranging from computer games to mathematical applications. Programs include a road race, dice games, educational Flashcard and Vocab programs; plus Biorhythm and Checkbook. All programs can be run on 8K; some can run on 4K. The book also includes a bibliography to provide needed background information.

**CIRCLE 95 ON FREE INFORMATION CARD** 

REFLECTOR ANTENNA ANALYSIS AND DE-SIGN, by P. J. Wood. Peter Peregrinus Ltd. (on behalf of the Institution of Electrical Engineers), Southgate House, Stevenage, Herts, SG1 1HQ, England. In USA: INSPEC, 445 Hoes Lane, Piscataway, NJ 08854. 221 pp + index. 51/2 × 8% in. Hardcover. \$35.00.

Volume 7 in the IEE Electromagnetic Waves Series, this book starts with a review of the geometrical optics, aperture field integral, induced current, plane-wave spectrum, GTD and integralequation theories as applied to reflector antennas. The vector spherical wave expansion technique is then introduced as a vehicle for treating reflector scattering problems, incorporating measured pattern data and carrying out synthesis operations. Selected topics follow, more specifically oriented towards particular applications. They have in common a spherical wave analytic base. Topics include the characterization of the feed horn, vector representations appropriate to calculating polarization response, and a profilesynthesis procedure for dual reflector antennas. There are many diagrams, and some photos. illustrating each topic; in addition, numerical data taken from actual applications is included wher-

**CIRCLE 89 ON FREE INFORMATION CARD** 

FROM TELEVISION TO HOME COMPUTER: THE FUTURE OF CONSUMER ELECTRONICS, Edited by Angus Robertson, Blandford Press; distributed by Sterling Publishing Co., Inc. 2 Park Avenue, New York, NY 10016. 323 pp. including index. 51/2 × 81/4 in. Hardcover \$19.95.

Edited by video expert Angus Robertson, this book covers the increasingly wide scope of today's consumer electronics: large-screen TV, VCR's and video discs, amateur and CB radio, television and electronic games, video program production, home computers, in-car entertainment, electronic watches and calculators, new advances in hi-fi, electronic home protection, world-wide cable TV, and further electronic marvels that are already visible on the horizon.

There are 300 photographs and drawings and a comprehensive glossary.

**CIRCLE 90 ON FREE INFORMATION CARD** 

take of these 24 unique any electronics books (values to \$101 $^{10}$ ) for only

with a Trial Membership in the Book Club that guarantees to save you 25% to 75% on a wide selection of electronics books

TIS-SEE DESCRIPTION OF STANDING STANDIN

#### Facts About Club Membership

 The 6 introductory books of your choice carry publisher's retail prices of up to \$101.70. They are yours for only \$2.95 for all 6 (plus postage/handling) with your Trial Membership.

◆ You will receive the Club News, describing the current Selections, Alternates, and other books, every 4 weeks (13a a year) 
— If you want the Selection, do nothing, it will be sent to you automatically. If you do not wish to receive the Selection, or if you want to order one of the many Alternates offered, you simply give instructions on the reply form land in the envelope) provided, and return it to us by the date specified. This date allows you at least 10 days in which to return the form if, because of fate mail delivery, you do not have 10 days to make a decision and so receive an unwanted Selection, you may return it at Club expense.

bense To complete your Trial Membership, you need buy only four additional monthly Selections or Alternates during the neit, 12 months. You may cancel your Membership any time after you purchase these four books.

 All books —including the Introductory Offer — are fully return able after 10 days if you're not completely satisfied.

• All books are offered at low Member prices, plus a small

postage and handling charge

Continuing Bonus It you continue after this Tria. Membership, you will earn a Dividend Certificate for every book rou purchase. Three Certificates plus payment of the nominal sum of \$1.95 will entitle you to a valuable Book Dividend of your chace which you may choose from a list provided Members.

May we send you your choice of 6 of these practical time-and-money-saving books as part of an unusual offer of a Trial Membership in Electronics Book Club?

Here are quality hardbound volumes, each especially designed to help you increase your know-how, earning power, and enjoyment of electronics. Whatever your interest in electronics, you'll find Electronics Book Club offers practical, quality books that you can put to immediate use and benefit.

This extraordinary offer is intended to prove to you through your own experience, that these very real advantages can be yours...that it is possible to keep up with the literature published in your areas of interest, and to save substantially while so doing. As part of your Trial Membership, you need purchase as few as four books during the coming 12 months. You would probably buy at least this many anyway, without the substantial savings offered through Club Membership.

To start your Membership on these attractive terms, simply fill out and mail the coupon today. You will receive the 6 books of your choice for 10-day inspection. YOU NEED SEND NO MONEY. If you're not delighted, return the books within 10 days and your Trial Membership will be cancelled without cost or obligation.

ELECTRONICS BOOK CLUB, Blue Ridge Summit, Pa. 17214

#### **ELECTRONICS BOOK CLUB**

Blue Ridge Summit, Pa. 17214

Please open my Trial Membership in ELECTRONICS BOOK CLUB and send me the 6 books circled below. I understand the cost of the books I have selected is only \$2.95 for all 6, plus a small shipping charge. If not delighted, I may return the books within 10 days and owe nothing, and have my Trial Membership cancelled. I agree to purchase at least four additional books during the next 12 months after which I may cancel my membership at any time.

800 806 861 887 971 1006 1059 1066 1097 1113 1119 1136 1146 1167 1168 1169 1196 1199 1212 1222 1225 1234 1255 8224

Name	Phone	
Address		
City		
State	Zip	
(Valid for new Members only, Forei	gn and Canada add 15%	.) RE-1180

#### state of solid state

New high-efficiency photovoltaic solar panels brings everyday applications closer to reality.

KARL SAVON, SEMICONDUCTOR EDITOR

WOULDN'T IT BE NICE TO MAKE AN INVESTment of a few thousand dollars, say as part of your mortgage, and then sit back and know you had free electricity for 20 years or so? I'm afraid you can't do it today, but the idea may not be too farfetched. Motorola's announcement of relatively high-efficiency solar panels in 10-, 20- and 40-watt sizes, although specifically aimed at a different market, brings such possibilities to mind.

The 40-watt unit is a matrix of  $33, 4 \times 4$ -inch square solar cells that account for almost 85% of the total 13.2-inch by 47.2-inch surface area. Equivalent round wafer designs use only 69% of the total available area. The type-304 stainless framed panels are 1.5 inches thick. Great emphasis was obviously placed on module

life—localized solar-cell failures do not significantly affect panel performance. Redundant interconnects and across-thecell contacts keep the power flowing even when cracked cells break current paths.

The MSP43A40 has three rows of 11 cells that are wired in series to give a useful output-voltage level. At 28°C cell temperature, the open-circuit charging voltage is 19.5 volts. In typical silicon fashion, the voltage drops about 2 millivolts per cell for each degree of temperature rise. The output voltage is reduced to 16.4 volts at a 65°C cell temperature. The nominal 40-watt rating is specified at a 28°C cell temperature, and the power rating drops off to 27.1 watts at 65°C.

The Motorola solar modules are covered with a tempered *Solatex* 0.125-inch

cover glass; they're encapsulated with polyvinyl butyral, backed with aluminized *Tedlar* (polyvinyl fluoride) and are edge-sealed with butyl rubber. The frame has a insulation resistance of 1600 volts AC minimum.

The solar modules are designed to operate at ambient temperatures from -40°C to +60°C. They will withstand constant wind velocities of 100 mph and gusts to 125 mph.

The MSP13A10 10-watt module uses quarter-size cells and the MSP23A20 20-watt module uses half-size cells as shown in Fig. 1. All three modules use 33 series-connected cells to generate the same open-circuit voltage.

Suggested applications for the squarecell solar modules include village power supplies, remote communications equipment, and offshore and forestry equipment. Clearly, those applications have been selected where their special nature justifies the presently high solar-module prices.

The large-quantity price of the 40-watt module is \$476, or \$11.90 per watt. If we assume that the cells work for 12 hours a day at their full output, and that a kilowatt-hour costs 6 cents, it would take about 200,000 hours or 45 years to pay for the system—if it lasted that long. However, considering the present low-volume production and the still-improving technology, the future outlook for such a home-energy system is far from unimaginable.

The advantages of electric energy with clean, inverter-based, electronic-control systems, adds to the desirability of a solar-cell system. Such a system is not subject to leaks, nor to the antifreeze and overheating problems of the currently available hot water solar panels.

The three modules are available from stock and in hundred-quantities are priced at \$199, \$298, and \$476 each, which converts to \$19.90, \$14.90, and \$11.90 per watt, respectively. For more information, write to: Motorola Semiconductor Products Inc., P.O. Box 20912, Phoenix, AZ 85036.

#### Universal display driver

This is the age of the digital display. It is used in clocks, radios, temperature indicators, games, test equipment, and automotive products. Rapid drops in the cost of displays accounts for their popularity, and has caused a similar exponentially growing demand for display drivers.


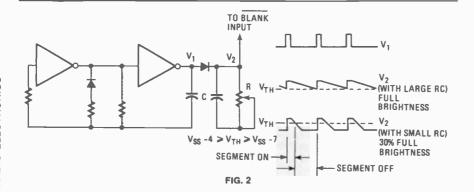


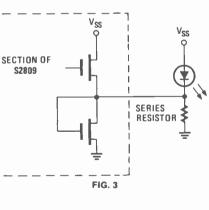
FIG. 1

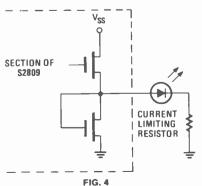


American Microsystems' S2809 Universal Display Driver IC has 32 static, high-current outputs that can directly drive LED, LCD, and vacuum-fluorescent displays. The IC can source 1 milliamp at V<sub>ss</sub>, 4 milliamps at 1 volt below V<sub>ss</sub>, and 9 milliamps at 3 volts below V<sub>ss</sub>. When used to drive four non-multiplexed 7-segment display digits, four outputs remain for single-element indicators.

The 40-pin AMI S2809 uses a serialinput format to load 32 bits of information through a shift register. The PMOS design includes circuitry that makes it possible to cascade two or more units to expand output capability. On-chip capacitors have been included to suppress RF interference generated by the clock and by other switching signals. Input logic signals can have either positive or negative sense, and are accommodated by using EXCLUSIVE OR gates on the parallel outputs to invert all 32 output signals when the invert control input is switched high. While data is being clocked in, the outputs are held at the same logic level as the invert-control input. The clock input must be high for at least 3 microseconds and low for 6.5 microseconds. Data is loaded when the chip-select input goes high.

The blanking-input pin can be used to control display brightness. If the pin is driven by a variable duty-cycle oscillator, the input waveform determines the output on-off ratio and the resulting average display intensity. The suggested circuit shown in Fig. 2 is an astable oscillator that feeds a peak-detector circuit with variable discharge-time control. If the discharge-time constant is relatively long,





the voltage (V<sub>2</sub>) on the blanking pin never falls below the trigger threshold and full brightness is maintained. As the control's resistance is decreased, the voltage falls more rapidly and reaches the turn-off threshold, turning the output display off periodically and thus lowering the average display brightness.

The output drivers can drive a LED anode as shown in Fig. 3 by direct drive; the current is limited by the resistor in series with the LED. Since the output devices have unsymmetrical current capability, the cathode of a LED is driven by biasing the diode normally on with a series resistor as shown in Fig. 4. The upper, higher-current output device

drives the cathode high, cutting off the LED. In effect, the positive output current from the display driver takes over the current normally supplied to the series resistor through the LED. This configuration requires higher total circuit power since current is always flowing in the resistor, whether the display is on or off. For vacuum-fluorescent and liquid-crystal display drive, the display segment is driven directly from the output. The LCD backplane is returned to the invert signal which provides the AC drive necessary for liquid crystal displays.

For more information, you can write to: AMI, 3800 Homestead Road, Santa Clara, CA 95051.

#### ADVANCE IS PROUD TO INTRODUCE the KEITHLEY Line of High Quality Digital Multimeters Featuring The New 130 Hand-Held DMM

Take a look at Keithley's new Model 130 measurement problem-solver.

#### Easy to use

- Two rotary switches instead of eight pushbuttons
- Large, easy to read 1.8cm (.6") LCD digits—larger and sharper than competitors'

#### Rugged

- High-impact ABS plastic case
- Shock-mounted LCD
- Tough polycarbonate plastic window and front panel

#### **Performance Plus**

- Convenient size and weight—only 10 oz. (7.0"x 3.1"x 1.5")
- 200 hour battery life
- Low battery annunciator
- Easy to maintain—all components on one board
- · One-year guarantee on specifications
- · Only one calibration adjustment, only once
- 25 Ranges and five functions: DC volts, AC volts, DC amps, ohms
- 100 $\mu$ V, 1 $\mu$ A, 0.1 $\Omega$  sensitivity
- 1000V DC, 750V AC, 10A and 2CM  $\Omega$  upper range limits



\$109 Case \$10.00 Shinning \$2.00

#### **SPECIFICATIONS**

	RANGE	ACCURACY
DC VOLTAGE	200mv, 2V, 20V, 200V, 1000V	.5%
AC VOLTAGE	200mV, 2V, 20V, 200V, 750V	1%
DC CURRENT	2mA, 20mA, 200mA, 2000mA, 10A	2%
AC CURRENT	2mA, 20mA, 200mA, 2000mA, 10A	3%
RESISTANCE	$200\Omega$ , $2k\Omega$ , $20k\Omega$ , $200k\Omega$ , $20M\Omega$	.5%



ADVANCE. ECTRONICS

#### Simulair Multimeters

Repeatable Quality at Unrepeatable Prices! Take advantage of this super special offer of professional quality DMMs.



\$39.95

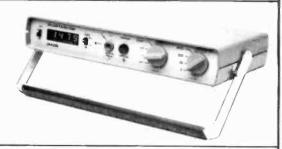
#### **PDM35**


Hand-held 3½ digit LED Multimeter 1% basic DCV Accuracy 16 ranges: DC/AC Volts. DC Current, Ohms. Resolution 1mV / 0.1nA / 10hm Ranges to 1000V / 100mA / 10M Battery operated (PP3) or AC Adaptor Complete with test leads and carrying pouch

#### **DM235**

Bench/Portable  $3\,\%$  digit LED Multimeter 0.5% basic DCV Accuracy 21 ranges: DC and AC Volts and Current, Ohms Resolution 1mV / 1 $\mu\text{A}$  / 10hm Ranges to 1000V / 1A / 20M Battery operated (4 °C' cells) or AC Adaptor Complete with test leads

\$69.95





\$99.95


#### **DM350**

Bench/Portable 3½ digit LED Multimeter 0.1% basic DCV Accuracy 34 ranges: DC and AC Volts and Current, Ohms Resolution  $100\mu V$  / 1nA / 0.1ohms Ranges to 1200V / 10A / 20M Battery operated (4 °C' cells) or AC Adaptor Complete with test leads

#### **DM450**

Bench/Portable 4½ digit LED Multimeter 0.05% basic DCV Accuracy 34 ranges: DC and AC Volts and Current, Ohms Resolution 10µV / 0.1nA / 0.01 ohms Ranges to 1200V / 10A / 20M Battery operated (4 'C' cells) or AC Adaptor Complete with test leads

\$129.95



please send me	
PDM35 Hand-held DMM @ \$39.95 each : \$	☐Money Order ☐Master Charge ☐ Visa
DM235 Bench/Portable DMM @ \$69.95 each : \$ (Allow 2	- 3 weeks clearance time for personal checks
DM350 Bench/Portable DMM @ \$99.95 each : \$ Credit Ca	ord No. Exp. Date
DM450 Bench/Portable DMM @ \$129.95 each : \$ NAME_	Exp. Doily
AC Adaptor for PDM35 @ \$4.95 each : \$	
AC Adaptor for DM235 @ \$4.95 each : \$ STREET	
AC Adaptor for DM350 @ \$4.95 each : \$	
AC Adaptor for DM235 @ \$4.95 each : \$ STREET  AC Adaptor for DM350 @ \$4.95 each : \$ CITY  AC Adaptor for DM450 @ \$4.95 each : \$ CITY	STATE ZIP
Shipping/Handling at single rate per order \$ 5.00°	
New Jersey residents add appropriate Sales tax: \$ SEND TO	D: NJS Technology Inc.
· · · · · · · · · · · · · · · · · · ·	P.O. Box 8247
TOTAL:\$	Haledon
<del></del>	New Jersey
*Continental USA only N.J. Residents and other inquiries call: (201) 790-3141	

100

#### service clinic

Here are several hints from our mailbag. Maybe one of them will help you on your next "tough dog."

JACK DARR, SERVICE EDITOR

EVERY SO OFTEN I WIND UP WITH A GROUP of short items, none of them long enough to make a whole column, but important enough to be passed along. So, I've combined several of those items into this column.

The first is inspired by far too many letters saying, "I put in a new horizontal output transistor, turned it on and the new one blew!" (The following is a re-run of at least two previous columns, plus a couple of "memory-joggers".) So, when you find one of the big transistors blown out, especially the horizontal output, and replace it, don't slap the full line voltage on the set immediately. The odds are too great that the new one will go the same way.

Put a current-meter in series with the DC supply, in place of the fuse that should have blown, and/or a DC voltmeter on the B+ output as shown in Fig. 1. Now, plug the set into a variable-voltage line transformer, and bring the line up very slowly. Watch the current. If you see almost the normal rated current, and the line is only about 50%, look out!

Start looking for the overload. Check all the low-voltage power supplies taken from the flyback; the yoke; the high-voltage tripler (if used) and any and all loads on this stage. A suitable variable voltageline transformer costs about the same as one of those big power transistors! If you save only one of them, the transformer is a freebie.

#### **Fast-recovery diodes**

The second item deals with an unusual problem we recently ran into. This appeared in an SCR-type flyback circuit, such as RCA's. The commutating diode across the SCR was bad. It was replaced with a good fast-recovery diode, and the new diode blew out in a very short time! After quite a bit of head-scratching, and a couple of phone calls, we finally found one that would work. That is a new special RCA power-switching diode; the part number is 142569. It will hold up in this application.

The 142569 diode will work across either the trace or retrace SCR. Frankly, we have not been able to find out why a stock fast-recovery diode blew out so fast, though its ratings were ample. That one will do the job. Make a note of the number and put it up over your bench.

#### **Admiral parts**

We get quite a few letters asking about parts for Admiral TV sets, since they

000 YOKE 000 25.5KV HORIZ HV TRIPLER/ OUTPUT 5.6KV RECT **FOCUS** BEAM LIMITER +800V BOOST +18V **CONVERGENCE** AGC<sup>1</sup> FC, SEARCH, CHROMA **FUSE** +115V INSERT CURRENT

FIG. 1

closed up shop. We finally found out: They still have a parts depot, with a WATS line. The number is 1-800-447-8361. Be sure you have the correct Admiral part number, chassis number, and all other data needed at hand.

#### Vacuum tubes.

After printing a question from a reader needing an old-type vacuum tube, I got lots of letters from readers who had some, as well as some useful addresses. For the older tube types, try these companies:

Richardson Electronics, Ltd., 3030 North River Road, Franklin Park, IL 60131. They, too, have a WATS line: 1-800-323-6860. (Thanks to George J. Falkenbach for this one)

John L. Groezinger sends in this one: Thor Electronics Corp. 321 Pennsylvania Ave, P.O. Box 7070, Linden, NJ 07036. Phone numbers: NY Area, (212) 239-4510; NJ Area, (201) 486-3300. All others, 1-800-526-4052.

Doug Stevens of Hawaii, and several others, sent in this one, which surprised me a bit: Fair Radio Sales, Inc., 1016 East Eureka, P.O. Box 1105, Lima, OH 45802. This company deals in surplus radio and electronic equipment, but it turns out that they have quite a stock of the older tubes, at some very good prices.

Finally, although there were a few others, Edward J. Modie, 141 West Main St. Barnesville, OH 43713 says that he has a few RCA/Sylvania type 75 tubes, if anyone needs them.

#### Toshiba vacuum tubes

This is another re-run; it originally came up some time ago. A friend in California found the answer and told me. Problem is very short life of 23JS6 tubes used in Toshiba Chassis TAC-6410. The cure is using a 23JS6 tube manufactured by Toshiba. In this and similar chassis, the tube is subjected to a tremendous heater-to-cathode voltage. The US types will not withstand it, although they work perfectly well in all other sets, and are within spec.! The Toshiba tubes are built with a very high heater-to-cathode breakdown voltage. Company address is: Toshiba America, Inc., 280 Park Ave, New York, NY 10017. If you can't locate the nearest Toshiba distributor, they can tell you where it is.

Here's a clarification of a statement made in this column, some time ago, about using the scope to check filter capacitors by looking for signs of hash on continued from page 101

the terminals. Reader wanted to know where his vertical gain should be set on the scope. In general, as high as possible, so that you'll catch even the smallest pulse or glitch on the B+.

However, some of the newer scopes are so dang sensitive that you see all kinds of stuff on the pattern even on good capacitors. That can be due to stray pickup, or even to having the probe ground on the wrong point (or leaving it off, which is one of my pet goofs!) I suppose that a good medium setting would be at a point that gives you almost full-screen when you are reading the ripple on the input filter; somewhere around 2-3 volts for full screen deflection. That should be sensitive enough to pick up anything that can cause troubles.

That's about it for this time. I hope that some of those items will be of at least a little help, and good luck.

#### service questions

**BAD FLYBACK** 

The question was about excess current and the horizontal output transistor blow-

ing in an RCA CTC-97. I suggested some checks to see that other things were OK. Reply was: "We found the answer and it was what you said! The new integrated-type flyback was bad. New one and new output transistor and it worked. Thanks!"

Thanks to J.T. Durland of Elk City, OK, for that one.

#### PICTURE TUBE GOES OUT

Here's a cutie! In this Motorola Quasar T938-A16-1, the heater of the picture tube will light dimly in the off position. Turn the switch on, and the heater goes out! I've tried to trace out things on the switch, but I get lost. Sams shows 6 wires to T800 (Heater transformer) and the one in here has only four. I'm lost! Can you help—B.H., Modesto, CA.

I hope so! Quasar's CTV-8 manual shows the 4-lead transformer, which is T801 here (T800 in the Sams; different run, or something). That transformer does only one thing: In the OFF position, it feeds a low AC voltage to the heater of the picture tube for instant-on operation. The on/off switch has an SPDT switch in the *secondary* of this transformer. That switches the heater from the yellow lead of T801 over to pins 19 (common) and 20, on the JA panel. In normal operation, those are the picture-tube heater supply, derived from the flyback.

The brown lead from the heater goes to

the slider of the switch, the blue lead to pin 20 (hot). Check those.

#### **HOT RESISTOR**

Here's one I ran into in a Magnavox T991. If Q6 on the regulator board runs too hot and eventually self-destructs, check the waveform on the collector. Although that isn't shown in the service data, and should be, it's a square 150-volt P-P pulse about 20 microseconds in duration. If that pulse is distorted in any way, check the mating pins 11-12 on the mother board for possible bad solder joints. That prevents the full feedback pulse from T101 getting to where it must be to develop the proper bias on Q6. Must be a clean square pulse or it won't do!

(Thanks very much to John Gorman, of South Plainfield, NJ. I've run into a few similar cases, but not many. Problem is due to incorrect pulses on regulator stages, letting them go "out of control." One had the opposite symptom. The pulse was a squarewave, but should have been a sharp spike! Bad capacitors in differentiating circuit caused it. That waveform was not shown in the service data either!)

#### SHORT-LIVED BOOST CAPACITOR

First there was smoke, then narrow raster and finally no raster at all. Boost capacitor C111 was burned beyond recognition. New capacitor and replaced



weak output tube. Ran two days in shop and two weeks in the home. Came back. C111 burned up again! Tell me what the obvious solution is!-B.A., Lindenhurst,

From the length of time the set did work well, it seems to me that the replacement capacitor must have been defective. Two things could have made this happen—one would be excessive pulse-voltage from the flyback. That would have shown up as high boost voltages, high voltage sweep, and so on. So, we don't have much left except for a bad capacitor.

Be sure you use a type that will withstand high RF currents. Polycarbonate dielectric and others. That capacitor gets quite a high pulse voltage, and from the symptoms, it suffered a gradual heating until it broke down. The original is rated for 6 kV. Be sure your new one has at least that much rating.

#### QUICK AND DIRTY FIX FOR ARCING

J.S. Belcher of Greenup, KY, sends along this hint for arcing between the grounding spring and bell of a CRT. He says it's a quick and dirty fix but it works! Just push a wad of aluminum foil between the ground strap and the dag coating of the tube. J.S. says he wrapped up a small plastic bag with the foil to give it more "spring," and it worked.

Thank you sir; suggestions are always welcome.

#### **NO-COLOR PROBLEM**

Thanks for the help on the RCA CTC-27X with the no-color problem. I finally located a 3.16 megohm resistor in the collector of the ACC transistor that was open. That caused the ACC stage to kill the color. Couldn't find that odd value, and it was a 1% type, so I used a 3.0 Meg and 160K in series, and it worked. It's R172 and it's among quite a bag of worms in that circuit! Had to take it all apart before I caught the open one.

Thanks to W. J. McLain of Phoenix, AZ, for the feedback. (That was a goodie!)

#### **GRID DRIVE FLATTENING**

This Motorola-Quasar TS929 chassis was working only fairly well. The 6LF6 horizontal-output tube was drawing over 350 mA. Boost voltage is quite low, and so on. The drive waveform looks odd, but I've noticed that lot of them do. Any ideas?--A.O., Adel, IA.

I told him to do the standard things. He replied: "I kept checking things and finally got it. For one thing, the drive waveform on the 6LF6 grid didn't look right. New tube did not help." (That was one of the stock tests, for possible grid emission in 6LF6, that I suggested.) "Got over into the horizontal oscillator stage. Voltages there off enough to be suspicious.

#### **EQUIPMENT REPORTS**

continued from page 44

ing system problems or in planning your own modifications.

The Elf II includes 256 bytes of memory; enough for elementary programming exercises. Using the 1802's DMA (Direct Memory Access) facility starts program loading at address 0000 with a minimum of hardware.

If you want greater convenience an additional \$39.95 buys the Giant board module that includes a ROM-based monitor. That monitor lets you examine and change any section of memory; you are no longer confined to starting at address 0. It also gives you an 8-bit input and an 8-bit output port to control external circuitry, a serial input/output port for connection to a printer or terminal, and a tape recorder interface to be used for saving and loading programs.

Netronics has a catalogue of expansion items, including a color and music board, a light pen, a prototyping board, 4K memory boards, and an ASCII keyboard and companion video-display board. Available software includes a disassembler, and the Elfbug monitor that lets you insert breakpoints into a machine language program. A cassette text editor is available to prepare mnemonic assembly language source programs that can be processed by the cassette assembler to produce executable machine code. Also available is a

full BASIC interpreter. While the Elf II is an excellent and inexpensive way to learn about the 1802 microprocessor, and processors in general, at their most fundamental level, other alternatives should be explored before beginning a large systems

Additional information is available from Netronics Research and Development Ltd., 333 Litchfield Rd., New Milford, CT 06776. R-E

"Resistors, etc. checked out OK. I tried a new 6BL8 oscillator tube. Voltages much closer to normal. Looked over at cathode-current monitor and it was down to normal 225 mA! DC voltages all back up to the right value! I didn't try a new 6BL8 earlier because it was almost new; I'd put it in only about 90 days ago!'

That is indeed a valuable hint. This is the first time that I've heard of a driveflattening problem caused by the oscillator tube! There have been many cases like that, but till now, they've all been due to grid emission in the horizontal-output

#### **ODD RASTER**

In this Philco black-and-white set, I needed a new deflection yoke-76-14170-1, or Thordarson Y-94. Put one of those in and got an odd raster, with about two inches of black on both sides. Checked everything else. No luck. Here's the answer. The magnets glued to the sides of the yoke were installed so the polarity was backwards. They opposed the sweep and distorted it! Taking both of them off cured the problem.

Thanks to John Conti, of Texas City, TX, for that oddball case.

#### Get A GNOME

the original micro-synthesizer

Every day more people discover that PAIA's GNOME is the most versatile, cost effective special effects device on the market today.

John Simonton's time-proven design provides two envelope generators, VCA, VCO and VCF in a low cost, easy to use package. Use alone with it's built in ribbon controller or modify to use with guitar, electronic piano, polytonic keyboards, etc.

The perfect introduction to electronic music and best of all, the Gnome is only \$59.95 in easy to assemble kit form. Is it any wonder why we've sold thousands?



) Send GNOME MICRO- SYNTHESIZER Kit. (\$59.95 plus \$2.00 postage)

GNOME MICRO-SYNTHESIZER
(Fully Assembled) \$100.00 plus \$2 postage Send FREE CATALOG

FREE SHIPPING and dress

ma ( 'A card no. (405) 843-9626 1020 W. Wilshire Blvd. Oklahema City. OK 73116

**CIRCLE 16 ON FREE INFORMATION CARD** 

## on your own computer!

You Learn How To:

You Learn How To:
Design & code microprocessor software
Use logic & Bit
Manipulation Techniques
Enter & execute programs
on your own computer
Understand Microprocessor
wichitecture & Support
Chos

Architecture & Support
Chips 8085 MICROPROC
TRAINING UNIT:
httput Output Ports
Dimplement Real-Time Interrupt Handling & Data Transfer
Ersign your own microcomputer 8085 MICROPROCESSOR TRAINING UNIT \$299.95

#### You Will Receive:

A fully tested and assembled 8085A Microcomputer with 1K RAM. 1K EPROM and 1K PROM Memory. Programmable I/Q. Keyboard Unit CPU Caro Display and Operating System 44 pin edge connector can be configured to any bus structure area on CPU Card for Custom wire-erap design or user defined interface circuitry, campletely expandable. ■ Complete Step-by-Step Instruction Manual

Complete User's Manual with programs included

■ 52 page 80854 Cookbook lakes you from basic microprocessor concepts to actual design of an 80854 Microcomputer 

■ 544 page 8080 8085 Software Design Book 1 with over 190 executable program examples plus detailed examination of a 1244 instructions and typical assembly language program for the 8080/8085 Microprocessor

Satisfaction Guarantised. If not completely satisfied you may return the product within 30 days for a full refund. RATED BEST VALUE BY INSTRUCTORS

CREDIT CARD ORDERS CALL TOLL-FREE 4905 NE 40th Dept RE11 1-800-426-6254 EXT YESI I want to start learning Microprocessors. Please rush me.

□ 8085 AAT Microprocessor Training Unit at \$295.95 plus \$3.00 P&H. NAME

DVISA DMSTCD **ADDRESS** ΖIP CITY ST CARD NO EXP DATE SIGNATURE

## LCD Digital Multimeter




#### Model WD-747

- Large 3½ digit 0.5" LCD readout.
- Side switches for easy one-hand
- Accuracy better than 0.8% DCV.
- Resolution down to 100µV, 100µA DC, 0.1Ω
- Only DMM with built-in socket for transistor h<sub>FE</sub> testing
- 10MΩ input impedance, 10 amp DC range
- Auto zero polarity. Full overloadprotection.
- All functions color coded.
- Rugged orange-colored ABS plastic case.
- Complete with battery, deluxe test probes and spare fuse.

#### **Power Supplies**

WP-29 Monitor Isotap



 Supply line: 105 to 130V, 48 to 500Hz • Isolated output: 0 to 150V 48 to 500Hz • Leakage: Less than 0.1mA • Power rating (resistive load): 400VA • Meter: Taut band 3½" ±2% • Size: 33%" x 81/4" x 83/4" • Weight: 141/2 lb. • Comes with output cable.

#### WP-708 Triple Output



Two 0-20 VDC supplies, 0-2A full load. May be used in series to provide 0-40 VDC, 0-2A. One 5 VDC (0.4A full load) fixed supply. Two digital voltmeters 0-99.9 VDC with separate inputs

#### Order with Confidence and get the Fordham Advantage!

our prices TOLL FREE (800) 645-9518

855 Conklin St. Farmingdale, N.Y. 11735

- BankAmericard
- VISA . COD Money Order
- Check

COD's extra

CIRCLE 37 ON FREE INFORMATION CARD

#### **LEARN ELECTRONICS**

#### Unique, low-cost, home-study course prepares you for the electronic 80's!

Here's What You Learn!

Value-packed course teaches you the fundamentals of AC and DC electricity and power supplies, circuits and circuit assembly, amplifiers and oscillators, digital electronics and integrated circuits...plus you learn to solder, read schematics, read resistor color codes, know all the latest components, design circuit boards, use engineering Protoboards, assemble electronic projects and kits! It's a bonanza of everything you always wanted to know at an unheard of low price you can't afford to pass up!

#### Here's What You Get!

No other comparably priced home study course offers so much for so little! This amazing course, taught in U.S. Government, CETA-sponsored classrooms, includes 230 electronic components, which you use to perform 20 exciting, instructive training activities. In addition, you build six permanent projects, including highly useful 3-stage AC-DC power supply, LED blinker, component substitution board, audio amplifier, audible continuity tester and logic probe for use in digital electronics. All activities and projects are fully documented in four concise, easy-to-read, step-by-step activity manuals. Course-work is presented in four, thoroughly illustrated lesson manuals.

#### Moneyback Guarantee!

To prove to you there is no better value in electronics education anywhere we are offering you an unconditional, money-back guarantee! If you are not fully satisfied after examining your PPG Basic Electronics Course for ten days, just ship it back to us and we will refund your money, less only shipping charges.

#### How The Course Works

PPG's Basic Electronics Course is designed for home study. You learn step-bystep at your own pace. You read the lessons, do the activities, take the self-test quizzes provided. Then, if you need help, you contact PPG for assistance. Our training counselors will respond promptly and courteously with complete answers to your questions. You learn electronics the easy way!

#### Free Tool Offer

You've always wanted to know more about electronics. Well now's your chance



#### Complete course only \$169.95!

to do so without signing up for a costly, long-range program. This proven method covers it all from basic electricity to digital electronics and there's an excellent chance it will quality for employer reimbursement where you work. Join the more than 50,000 students, hobbyists and technicians who yearly enjoy PPG electronic kits and courses. Place your order before October 31, 1980 and receive FREE needlenose pliers and dikes as a bonus.

To Order your PPG Basic Electronics Course, send check or money order for only \$169.95 plus \$5.00 shipping charges; OR if you want to take advantage of our special 10-payment, Pay-As-You-Learn program, send only \$21.50 to receive your first packet of


Name		7
Address		
City	State	ZIP

VISA and Master Charge accepted. California residents add 6% sales tax.



Electronics Co., Inc. 14663 Lanark St. . Van Nuys, CA 91402 (213) 988-3525

your



This book tells you

Understanding Microprocessors. From the Texas Instruments Learning Center, 288 pages. \$4.95.

Learn quickly and easily about the explosive impact microprocessors have had on electronics technology

How the "miracle chip" works to make those things you use everydaycalculators, appliances, microwave ovens, stereos, tv, automobiles—even toys and games — do the remarkable things they do.

Understanding Microprocessors is the latest addition to the Texas Instruments Understanding Series. All TI Understanding Series books are ideal for those who want to learn about today's technology - without having to devote years to the study.

Written in bright, clear, down-to-earth language, and fully illustrated, you'll find these books to be invaluable tools for your personal entry into the microelectronics revolution. See coupon for all details.

© 1980 Texas Instruments incorporated



LC83361 Understanding Solid-State Electronics 270 pages — New 3rd edition. Individualized ap-proach for learning microelectronic basics.

LCB3311 Understanding Digital Electronics 265 pages. The springboard for a look into the fascinating world of today's electronic logic de-vices, circuits and systems.

■ LCB4023 Understanding Microprocessors 288 pages. For the newcomer to microprocessors. What they are, what they do and how they

LCB3321 Understanding Calculator Math 224 pages. Jnlocks the real power of your handheld calculator - loaded with practical applications.

□ LC84521 Understanding Communications Systems

288 pages. Electronic Communications Systems — what they are, what they do, how they work.

Add sales tax, except AK, DE, MI, NH, OR.

Mail check or money order to Texas Instruments, P.O. Box 3640, M/S 84, Dallas, Texas 75285

Orders in Continental U.S. shipped prepaid. Foreign orders: Prepaid in U.S. dollars only. Include shipping costs

Prices subject to change without notice.



\$3.95

\$3.95

\$4.95

\$3.95

\$4.95

Address

City \_

State


RF-1180

#### Texas Instruments


INCORPORATED

...............

.................



C. Elch



INDUSTRIES NBOW

> 4994 Olympia Drive Indianapolis, Indiana 46208

\$5.00 Minimum Order PLEASE ADD POSTAGE



MASTER CHARGE PHONE **ORDERS WELCOME** 317-297-2717

Etching Con-tainers . 10 for 95c

Are you tired of the hours of small, detailed, eye-straining art work that goes into making printed circuit boards? "STAMP circuit boards? "STAMP IT, ETCH IT" is intro-ducing a NEW product called "STAMP IT, ETCH IT" Kit. This kit will take the tedious art work and many tiresome hours out of printed circuit board preparation. In just board preparation. In just a few short minutes you have a professional look-ing etched printed circuit board ready for drilling! The "STAMP IT, ETCH

The "STAMP IT, ETCH IT" Kit is exactly as the name implies. Following name implies. Following the step by step simple instructions, you can have a printed circuit board and have saved hours of frustration. As easy as you use a rubber stamp to stamp messages on paper, you stamp your component connections on contract and a riched and a printed contract. per clad printed cir-boards. 1 your "STAMP IT,

in your "STAMP IT, ETCH IT" kit we supply all component stamps shown in SE-2 Kit. In the SE-2 kit we also have resist ink enough for months and months of experimenting, ink stamp pad, resist pen, and etching containers. The most

ing containers. The most revolutionary item in your "STAMP IT, ETCH IT" Kit is. . The Fool Proof System of etching your printed circuit boards. With our kits and our etching containers, you are able to etch a printed circuit board as fast as bubble etching machinery and the results are as good or better.




111111111111111111111111

AT LAST ..... STAMP-IT ETCH-IT DIP IC SOCKETS A DREAM COME TRUE No Previous PCB Experience Necess

ı					
ı	111111111111111	::::: ::::::	:::::::::::	:::::::	885568
ı	IC-40 " 17 4"	н	C-36 " (IIII)"	IC-28 7	SOCO
I	:::::::::::::::::::::::::::::::::::::::	::::::::		1000000	2028
I		2222223	:::::::	8383233	1000
I		IC-18 127	IC 16 SERT	IC-14 PROST	IC-8
I	IC-24 Taniff			* POR	COMPLETE
I			PRICE EACH	III.	T ORDER
J			60 \$4.93 KC 14	120 1 1	

RAINBOW INDUSTRIES MADE UP A SE-D 400 KIT FOR THE PRINTED CIRCUIT BOARD MAKER WHO WANTS EVERY-THING . . . And Just For You . . . . One Complete Package Pictured Below



PRINTED CIRCUIT BOARDS


G-10 FIBERGLASS						
Size	1 Side	2 Side				
2"x 4"	.25					
3"x 6"	.50					
4"x 6"	.65					
6"x 6"	.90	1.3				
6"x12"	1.50	2.5				
12"x12"	2.95	3.9				

3.95

See March '79 "Radio-Electronics" Hobby Corner for additional information on Stamp It, Etch It Method.

#### **COLLEGE DEGREE**

in your Electronics Career through



by correspondence, while continuing your present job. No commuting to class. Study at your own pace. Learn from complete and explicit lesson materials, with additional assistance from our home-study instructors. Advance as fast as you wish, but take all the time you need to master each topic.

The Grantham electronics degree program begins with basics, leads first to the A.S.E.T. degree, and then to the B.S.E.T. degree. Our *free* bulletin gives complete details of the program itself, the degrees awarded, the requirements for each degree, and how to enroll. (We are located at 2500 S. LaCienega Bl., Los Angeles, Calif.) Write to our mailing address shown below for *Bulletin R-80* 

Grantham College of Engineering P. O. Box 35499 Los Angeles, California 90035

Worldwide Career Training thru Home Study

#### stereo products

More information on stereo products is available.

Use the Free Information Card inside the back cover.

AXIAL DOME 2-WAY CAR SPEAKER, the *model* 4128, consists of a 4 × 10-inch woofer and a 1-inch Super Dome tweeter. The woofer boasts a 20-oz, ceramic magnet and 1-inch hi-temp voice



CIRCLE 131 ON FREE INFORMATION CARD

coil. The 4128 has a power handling capacity of 50 watts and a frequency response of from 70 to 15,000 Hz.—Heppner Mfg., Belvidere Rd., Round Lake, IL 60073

STEREO HEADPHONE, model 60A, offers high quality sound at an affordable price. It features individual volume and balance controls, a sensi-

17 Slate Lane Central Islip, NY 11722

tivity of 110 dB at 1,000 Hz with 1 mW, a matching impedance of 8 to 16 ohms, and a maximum input



CIRCLE 132 ON FREE INFORMATION CARD

of 0.5 watt. Other features are leathery soft ear cushions and a 10-foot coiled connecting cord with a 3-circuit phone plug. It's packaged in a 3-color display carton. Suggested retail price of model 60A is \$14.95. —BP Electronics, 855 Conklin St., Farmingdale, NY 11735.

No Canadian Orders

# HOW TO BUILD WE FALSURE INTRODUCTIONS A PRACTICATION SO SO SELECTRONIC LEAR OF THE PROJECT PROJECT

#### Electronics Paperback Book Club Quality Paperbacks at Affordable Prices Buy two, get one free!

Select the books you want or join the club now. Either way you earn a free book and can qualify for discounts of up to 20% for the next year.

Here are 5 great books to start your membership. Select the ones that you want to read

		,				
Ol	RDER FORM					
Tve checked off three books that I want price. I understand the third book is FR	to buy. I've included payment for t EE.	wo of them at the ful				
\$15 for a 15% discount I've checked off the book I want FREE and have included my \$15 membership fee. I understand this fee makes me a member of your book club for one year and that during that time I can order many books as I want and deduct 15% from the list price.						
S25 for a 20% discount I've checked off the free book and have a makes me a member of your book club books as I want and deduct 20% from membership fee as a credit toward future	for one year and that during that the list price. I further understan	time I can order as m				
Signature						
Name						
Address						
City.	State	Zip				
Title	Quantity	Total Price				
How To Build Your Own Metal & Treasure Locators \$2.95     A Practical Introduction To Digital IC's \$2.95     Electronic Calculator Users Handbook \$2.95     Popular Electronic Projects \$3.50						
Electronic Music & Creative Tape Recording \$3.50 \$15/15% Membership	SubtotalShipping (35¢ per book)					
\$25/20% Membership	Sales Tax (NY State residents) _					
MAIL TO:						
<b>ELECTRONIC TECHNOLOG</b>	V TODAY INO					

#### computer products


#### More information on computer products is available. Use the Free Information Card inside the back cover.

ADAPTER/MOTHERBOARD, the Basic 8100, is designed to be used with the TRS-80 computer. It provides an interface to the S-100 Bus, with six S-100 card slots and converts the TRS-80 signals to S-100 signals. The Basic 8100 includes an extension connector for adding another motherboard. Each basic unit provides six connectors and card-guide sets. There is an options kit for the Basic 8100 for providing both additional I/O and RAM capabilities. The RAM option includes support circuitry for eight 16K or 4K dynamic RAM chips, DIP switches, bypass capacitors, sockets for all IC's, and instructions. The options kit also provides either standard RS-232-C I/O interface or 20 mA serial teletype I/O interface. That option comes with everything needed for the Interface circuitry-sockets, IC's, DB-25 connector, parallel connector, and software. The Basic

CIRCLE 121 ON FREE INFORMATION CARD

8 100 features selectable odd, even, or no parity. and 5, 6, 7 and 8-bit word length with I, 11/2, or 2 stop bits. It is available either assembled and tested or in kit form. Suggested retail price is \$245.—California Computer Systems, 250 Caribbean Dr., Sunnyvale, CA 94086.

GRAPHICS INTERFACE, model SDI, is a highresolution unit designed for Cromemco computer systems. It displays color or black-and-white images with up to 756 by 484 point resolution. Features include color-map selection, dual-page windowing function, automatic area fill mode, and NTSC broadcast compatibility. The SDI consists of two circuit boards that plug into the S-100 bus of the system, and uses direct memory access to display the contents of display memory. Each pixel of the display can be mapped from one bit of



CIRCLE 122 ON FREE INFORMATION CARD

the display memory and 12K or 48K of memory can be used. in the nybbie-mapped mode, any 16 of 4096 possible colors can be displayed in one picture. In the bit-mapped mode, any two colors can be displayed, and in black-and-white nybbiemapped mode there can be 16 shades of gray. The SDI has three separate analog output signals to drive the Red, Green, and Blue guns of an RBG monitor and a composite sync signal is switchselectable on any of the three outputs. Suggested retail price is \$595.-Cromemco, inc., 280 Ber-R-E nardo Ave., Mountain View, CA 94043.



#### More information on new lit is available. Use the Free Information Card inside the back cover

RCA SK SOLID STATE REPLACEMENT GUIDE 1980 is 368 pages and offers 1,080 solid state replacement devices that replace more than 161,000 domestic and foreign types. There is a dual numbering system which shows both the SK stock number and the stock number in the systems used by EGC, REN, and TM.

There is Information on RCA's full line of replacement transistors, rectifiers, thyristors, integrated circuits, and high-voltage triplers, including many MRO (Maintenance and Repair Operation), replacements. The guide also includes an index and a comprehensive data section with listings grouped according to the type of device. The price of the guide is \$1.50 .- RCA Distributor and Special Products, PO Box 597, Woodbury, NJ 08096.

#### **CIRCLE 141 ON FREE INFORMATION CARD**

VIDEO/AUDIO SUPPLIES AND ACCESSORIES CATALOG, contains 80 pages describing hundreds of unique and Innovative Items for audio and video users. Featured products include custom cables, video cassettes, tape labels, hardto-find connectors and adaptors, microphones, test charts, audio cassettes, tape cleaning supplies, cable markers, splicing kits, books and service manuals, tool kits, storyboard pads, and many other Items. The catalog also introduces the pocket cable tester and the Littlite. Namebrand items are offered, such as Memorex, Switchcraft, Belden, Maxell, Shure, Vaco, Brady, and many others.-WIDL Video, 5245 W. Diversey Ave., Chicago, IL 60639

#### **CIRCLE 142 ON FREE INFORMATION CARD**

ALUMINUM SOLDERING GUIDE, Alu-Sol Multicore Solder, is a 4-page brochure that provides information on soldering aluminum using the multi-cored solder, Alu-Sol 45D. Alu-Sol 45D is a combination of a flux and silver-loaded tin-lead solder that contains no bismuth, zinc, cadmium or aluminum. The brochure provides complete applications, technical data, joint design recommendations and soldering techniques. Detailed performance information is also given including a table on the solderability of various wrought and cast aluminum alloys, different aluminum finishes as well as other metals and alloys using Alu-Sol 45D.-Multicore Solders, Westbury, NY 11590.

#### CIRCLE 143 ON FREE INFORMATION CARD

**ELECTRONICS CATALOG, contains 80 pages** crammed with hundreds of bargain-priced electronic parts and equipment. Listed are factory surplus items plus many unusual and hard-to-find parts. This catalog will be of Interest to everyone in the field of electronics-teachers, students, hams, hobbyists, as well as technicians, dealers and manufacturers.-Etco Electronics Corp., Dept. 113, Box 796, Plattsburgh, NY 12901.

#### CIRCLE 144 ON FREE INFORMATION CARD

KEYBOARD-SWITCH CATALOG, is a 4-color, 12 page catalog featuring the complete Series T-5 line of mechanical contact keyboard switches. The catalog covers 12 basic switch types, electrical specifications, mechanical dimensions, PCboard layout and mounting requirements. It also covers dimensions, styles, and colors available of stock and custom keytops and lighted-switch lenses.-MEI, Inc., Park Center, Sterling, VA 22170

#### CIRCLE 145 ON FREE INFORMATION CARD

CROSS REFERENCE FOR VARIABLE TRANS-FORMERS, Interchangeability Chart, is a sixpage two-color guide covering over 400 models. The listing shows the equivalent catalog numbers for similar types made by other variable transformer manufacturers. The guide lists current ratings from 0.8 amps to 540 amps as well as model numbers.-Staco Energy Products Co., 301 Gaddis Blvd., Dayton, OH 45403. R-E

CIRCLE 146 ON FREE INFORMATION CARD

# PRECISION

Microcomputer-Controlled Autoranging DMM Model 2845

- Computer stabilized accuracy to 0.1%
- Auto-perfection
- Selects range for maximum resolution
- Audible continuity indicator Built-in audible tone generator
- G-MOV overload protection Provides AC and DC voltage range protection to 1000 VDC or AC peak
- Shielded In RF fields Accuracy maintained in RF fields
- Long life, high rellability
  - Four hermetically sealed reed relays perform range switching with virtually no contact wear.
- Microcomputer Intelligence

Designed around 4-bit microcomputer. Analyzes stored data and range that provides greatest display resolution. Program memory capacity 1024 x 8 bits of ROM supported by 48 x 4 bits of data memory RAM

#### in stock and available for immediate delivery.

**Dual Trace 5** 30 MHz Triggered Scope Model 1479A



Sweep/Function Generator Model 3020



Semiconductor **Transistor Tester** Model 520B



Portable Digital Capacitance Meter Model 820



Order with Confidence and get the Fordham Advantage!

our prices TO

855 Conklin St. Farmingdale, N.Y. 11735



- Master Charge BankAmericard
- VISA . COD
- Money Order
- Check
- COD's extra

#### radio products

More information on radio products is available. Use the Free Information Card inside the back cover.

KILOWATT LINEAR AMPLIFIER, model 444 Hercules, features instant break-in and requires no tuning—the front panel uses just four switches (power, mode, meter, and band). Behind the black-out upper panel are two large meters that light up when AC power is turned on. One measures collector current, the other measures collector voltage or power (forward and reverse). There are also six status indicators with LED's that can show the following conditions: overdrive, improper control-switch setting, heat-sink temperature, SWR, overvoltage, and RF output balance. The amp will shut down when set limits are exceeded.


The model 444 uses two 500-watt push-pull transistor amplifier modules, operating at 45-volts DC at 22.2 amps, and providing 600 watts RF output. Frequency range is 1.8 MHz through 21.5 MHz, and input and output impedance is 50



#### CIRCLE 111 ON FREE INFORMATION CARD

ohms. The separate power supply provides 45 volts DC at 24 amperes and an automatic line-voltage correction circuit eliminates the possibility of applying too high a voltage to the final transistors. Price is \$1575.—TEN-TEC, Inc., Highway 411 E., Sevierville, TN 37862.

MARINE CB ANTENNAS, models MC277 and MC270, are designed for use on fiberglass, wood, plastic, or metal boats and recreational vehicles and do not require ground planes. Both antennas feature a molded, hinged base that locks in an upright position for transmission and folds 180° for out-of-the-way storage when not in use. Both include a prewired coax assembly sealed into the base for moisture protection. The model MC277 Sea King is a nine-foot fiberglass whip that pro-



CIRCLE 112 ON FREE INFORMATION CARD vides maximum range and performance and is

priced at \$39.95. The model MC270 Sea Sprite is a loaded fiberglass stick-type that combines the convenience of short height (39 inches) with high-

performance characteristics. It is priced at \$31.95.—Antier Antennas, P.O. Box 40526, Fort Worth, TX 76140.



NOVEMBER

1980

## Test computer terminal \_\_\_\_CRTs\_\_\_

## with a B&K-PRECISION portable CRT analyzer



Now you can save time and reduce call-backs by field testing most any monitor or computer-terminal CRT. The B&K-PRECISION 467 CRT restorer/ analyzer provide a definite "yes or no" answer to tube condition on an easy-to-read meter. It offers fast set-up and testing and measures true dynamic beam current. All CRTs are checked identically—including all color "in-line" and "one-gun" types. Checks virtually all types of terminal CRTs.

In addition, the 467 offers a powerful digitally controlled CRT restoration method so that you'll be able to extend the life of many "bad" CRTs and quarantee results.

- Exclusive multiplex technique tests all three guns of a color CRT simultaneously
- Exclusive circuit tests focus-electrode lead continuity
- Obsolescence proof: perpetual set-up charts available
- Improves profitability by reducing callbacks—repair a terminal in one trip instead of two!
- Entirely self contained; weighs only 10 pounds

For additional information and the name of your local distributor, call toll-free 800-621-4627.



6460 West Cortland Street Chicago, Illinois 60635 • 312/889-9087

Intl. Sis., 6460 W. Cortland St., Chicago, IL 60635 Canadian Sales: Atlas Electronics, Ontario

#### next month

#### **DECEMBER 1980**

#### ■ Build This Hi-Fi Minispeaker

Complete construction plans for a low-cost subcompact speaker system that delivers high-fidelity performance.

#### ■ How To Locate Faults in Coaxial Cables

Nifty troubleshooting method locates open or shorted conductors in hard to reach coaxial cables.

#### **PLUS:**

**Hobby Corner** 

**Communications Corner** 

#### How To Build Your Own Robot

Part 5. Complete details on how to wire the body and build a remote control box.

#### ■ A Potpourri of Useful Information

Hints, tricks and circuits to help you troubleshoot and repair circuits. Included are actual case histories along with troubleshooting procedures.

Service Clinic
Equipment Reports
and more . . .

## ISOTTIP for soldering control and convenience



#### temperature control

50W iron maintains any temperature between 400-750°F with  $\pm 2\%$  accuracy to solder delicate components without damage. Allen key for temperature adjustment included. Heats in 45 seconds, indicated by thermostatically controlled lamp. Production 50 — No. 7200



#### cordless convenience

High capacity nickel cadmium battery power lets you take low-voltage soldering anywhere! Complete recharge in 3-4½ hours. Partial recharge in less time. Isolated tip design with a wide range of "snap-in" tips available. Quick Charge — No. 7700

Available at most electronic parts distributors.

WAHL CLIPPER CORPORATION
ORIGINATORS OF PRACTICAL CORDLESS SOLDERING
Sterling, Illinois 61081 • (815) 625-6525
"Manufacturing Excellence Since 1919"

than a switchable circuit-interruption point in the long signal path from program source to loudspeaker terminals. Usually, the tape-monitor interruption point occurs immediately after the program-source selector switch. In some components, an additional stage of gain or a stage used as a buffer amplifier may be added, as shown by the dotted lines of Fig. 5. In either case, the jack labelled "tape out" (only one channel is shown for convenience, but in a stereo component, the identical configuration would appear for the alternate channel) is intended for connection to the input of an accessory component or a tape deck, while the jack labelled "tape in", "monitor" or "tape play" connects to the output of either a tape recorder/deck or the output of one of the many auxiliary devices or accessories.

If nothing is connected to the tapemonitor circuit and the front-panel tapemonitor switch is depressed or moved to the "tape" setting, it is clear from Fig. 5 that the signal path will be completely broken or interrupted and nothing will be heard from the system's loudspeakers. On the other hand, if a tape deck (for example) is connected to the tape-monitor loop and the "tape" position of the front-panel tape-monitor switch is chosen, only the output of the tape deck will be fed to the succeeding amplification stages and ultimately to the loudspeakers, regardless of the setting of the main-program selector switch on the front panel of your receiver or amplifier.

Often, users forget those important facts and, when they turn on their systems and discover that no sound is coming from the loudspeakers, they panic and place a call to their local service technician. Only when he arrives and simply restores the tape-monitor switch to its "out" or "source" position do they realize that they have wasted a service call.

#### Put your money where your Heart is.



## Technicians – RCA Flameproof Film Resistors simplify your replacement problems.



More and more technicians are switching to RCA Flameproof Film Resistors. Here are 4 important reasons why:

- Many of today's circuits require flameproof resistors.
- High quality service demands high quality replacement parts.
- They're available in the popular wattage ratings — ¼, ½, 1 and 2 watts.
- Values run from 0.1 Ohm to 1.5 Megohms. Altogether there are 643 film resistors to choose from.

And, RCA's convenient, preloaded and prelabeled Flameproof Resistor Kit makes it easy to store and locate your resistors.

See your RCA Distributor for details or write to RCA Distributor and Special Products Division, 2000 Clements Bridge Road, Deptford, NJ 08096.

REA Flameproof
Film Resistors

## HIGH STABILITY CRYSTALS FOR FREQUENCY OR TIME \_\_\_\_\_ USE THE BEST BUY JAN CRYSTALS

- (
- CB • CB standard
  - 2 meterScanners
  - Amateur Bands
     General Communication
    - Industry
    - Marine VHF
  - Micro processor crystals

Send 10° for our latest catalog. Write or phone for more details.

Jan Crystals 2400 Crystal Drive Ft. Myers, Florida 33907 all phones (813) 936-2397

easy to charge







CIRCLE 22 ON FREE INFORMATION CARD

## CB, AMATEUR or COMMERCIAL COMMUNICATIONS

#### Hustler has the antenna you're looking for!

Mobile or base station. Whatever your needs, Hustler has the quality for exceptional mechanical and electrical performance. The result of unique engineering expertise and innovation, respected throughout the industry. For outstanding antenna quality, look to Hustler!

Clearly the choice of those who know quality.

See your dealer or write:



3275 North B Ave Kissimmee, Florida 32741



**CIRCLE 28 ON FREE INFORMATION CARD** 

CLASSIFIED COMMERCIAL RATE (for firms or individuals offering commercial products or services). \$1.50 per word prepaid (no charge for zip code) . . . MINIMUM 15 WORDS. 5% discount for 6 issues, 10% for 12 issues within one year, if prepaid.

NON-COMMERCIAL RATE (for individuals who want to buy or sell a personal item) 85¢ per word prepaid . . . no minimum.

ONLY FIRST WORD AND NAME set in bold caps, Additional bold face (not available as all caps) at 10¢ per word. All copy subject to publisher's approval. ADVERTISEMENTS USING P.O. BOX ADDRESS WILL NOT BE ACCEPTED UNTIL ADVERTISER SUPPLIES PUBLISHER WITH PER-MANENT ADDRESS AND PHONE NUMBER. Copy to be in our hands on the 26th of the third month preceding the date of the issue (i.e., August issue closes May 26). When normal closing date falls on Saturday, Sunday, or a holiday, issue closes on preceding working day.

#### SATELLITE TELEVISION

ANTENNA azimuth and elevation for all Western Hemisphere geostationary satellites. \$4.00 and your latitude and longitude. Free sample SASE. DAVID FREY, Box 2591, Satellite Beach, FL 32937

AUTHORIZED TRS-80® DEALER A301

COMPUTER SPECIALISTS



Up to

15% Discount on TR\$-80's

26-1051 4K LEVEL I.....\$424.00

26-1066 16K LEVEL II...... \$670.00

1-800-841-0860 TOLL FREE

MICRO MANAGEMENT SYSTEMS, INC.

Downtown Plaza Shopping Center 115 C. Second Ave., S.W. Coiro, Georgia 31728 (912) 377-7120 Ga. Phone No.

#### SATELLITE TV FANTASTIC 80 TV CHANNELS

Better than Cable TVI A must for all homeowners and Do-it-jourselfers. Build a Video System the whole family can enjoy! No commercials, FREE movies, sports and Vegas Shows - worldwide, crystal clear reception connects to any TV set 100 pages (8 x 11) loaded with photos, plans, luts—TELLS EVERYTHING! Satisfaction Guaranteed. Send \$7.95 TOOM!? Add \$2.00 for 1st class (air mail) or call our 24 hour C.O.D. rush-order line (30%) 862-5068. GLOBAL TV ELECTRONICS, P.O. Box 219-V, Maitland, FL 32751

#### **PLANS & KITS**

SPEAKERS. Save 50%. Build your own speaker system. "Free catalog" write: MC GEE RADIO, RE 1901, McGee Street, Kansas City, MO 64108

PROJECTION TV . . . Convert your TV to project 7 foot picture. Results equal to \$2,500 projector.
Total cost less than \$20.00. Plans & lens \$16.00.
Illustrated information free. MACROCOMGC, Washington Crossing, PA 18977

DIGITAL multimeter kits handheld, best quality 0.1% accuracy. The lowest price in America \$67.50 write: E. G. TRONICS, 8254 Greenleaf Circle, Tampa FL 33615

To run your own classified ad, put one word on each of the lines below and send this form along with your check for \$1.50 per word (minimum 15 words) to:

Radio-Electronics, 200 Park Avenue South, N.Y., N.Y. 10003

PLEASE INDICATE in which category of classified advertising you wish your ad to appear. For special headings, there is a surcharge of \$10.

) Plans/Kits ( ) Business Opportunities ) Education/Instruction ( ) Wanted

( ) For Sale

Special Category: \$10

#### (PLEASE PRINT EACH WORD SEPARATELY, IN BLOCK LETTERS.)

1	2	3	4	5
6	7	8	9	10
11	12	13	14	15
16	17	18	19	20
21	22	23	24	25
26	27	28	29	30
31	32	33	34	35

PLEASE INCLUDE FOR OUR FILES YOUR PERMANENT ADDRESS AND PHONE NUMBER.

#### Satellite TV

Sick of Network TV?

Our receiver lets you get over 75 channels of televi-sion directly from earth-orbiting cable TV satellites!: HBO, Showtime, super sta-



#### We don't just sell information! We Manufacture Hardware!

Our 94-page catalog and information book tell the whole story! Inexpensive dishes, high profeeds, computer aiming software! Specs, kits and more! Send \$7.95 today!

24-hour C.O.D Hotline (305) 339-7600



SPACECOAST RESEARCH Dept. T, P.D. Box 442, Altamonte Springs, FL 32701

PRINTED circuit boards from sketch or artwork. Kit projects. Free details. DANOCINTHS INC., Box 261, Westland, MI 48185

TELEVISION alignment—in minutes—while observing revolutionary pattern on screen. Check RF, IF, video, instantly! So simple and inexpensive it's incredible. Complete plans—\$6.00. Free details. JOHN KOZULKO, Box 2702R, Clearwater, FL 33517

SAVE 90%. Build your own minicomputer. Free details. DIGITRONICS CORPORATION, 2723E W. Butler Dr., Phoenix, AZ 85021

NEW plans. Telephone memory dialer, negative ion generator, burglar alarm, \$3.00 each. Subscription television decoder, \$10.00. Plans include detailed instructions and circuit board patterns. COLLINS ELECTRONICS, Box 6424, San Bernardino, CA 92408

DECODE Morse and RTTY signals off the air with new Morse-a-Word or RTTY reader. Morse keyboard also available. Kits or factory wired. Send for details. MICROCRAFT, Box 513R, Thiensville, WI 53092 (414) 241-8144.

one • CAPACITANCE METER 1pF to 999KuF in • FREQUENCY COUNTER 35MHz kit • SQUARE WAVE GEN. 1Hz to 99KHz• CHMMETER - 3.58MHz Xtal - Regulated PS- Five .8" Readouts-Low cost TTL Circuits-Automatic Decimal Placement-Be AMAZED - Build it for \$50 or less. | Purchase the plans, etched P.C. board 4-3/4" by 6-3/4" and front panel decal for \$15.291 BAGNALL ELECTRONICS, Refund 179 May Street, Fairfield, Conn. 06430 any Kit

TELEPHONE calls recorded automatically, unattended, build yourself for less than \$10.00. Detail plans \$2.50. GARRETT ELECTRONICS, 6451 Imperial Avenue, San Diego, CA 92114

ELECTRONIC toys and games. Build your own and save. Plans for 10 toys \$5.00. MICRON, 210 E. Belcrest Road, Belair, MD 21014

CABLE TV descramblers and converters. Build or buy. For information send \$2.00, C&D COMPA-NY, POB 26, Hudsonville, MI 49426

BUILD electronic burglar alarm. Most versatile and practical home alarm available. Fantastic features. Build for \$130.00. Complete plans, schematics, parts lists \$12.00. Specifications sheet and photo \$1.00 (deductible when ordering plans). BUSH ALARMS, 501 Prada Dr., Milptis, CA 95035





Z80-CPU 25 MHz	9.85	Z80-SIO/0 2.5 MHz	30.50
280A-CPU 4 0 MHz	12.05	Z80A-SIO/0 4 0 MHz	36.70
Z80-PIO 2.5 MHz	6.65	Z80-SIO/1 25 MHz	36.00
Z80A-PIO 40 MHz	8.00	Z80A-SIO/1 40 MHz	44.10
Z80-CTC 2.5 MHz	6.65	Z80-SIO/2 25 MHz	36.00
Z80A-CTC 4 0 MHz	8.00	Z80A-SIO/2 4.0 MHz	44.10
ZBD-DMA 25 MHz	22.35		
Z80A-DMA 4.0 MHz	28.00		

# THE PERFECT CHRISTMAS GIFT. ORDER EARLY WHILE SUPPLIES LAST!

# 1980 IC MASTER

over 2700 PAGES

Complete integrated circuit data selector. Master guide to the latest I C.'s including microprocessors and consumer circuits. 45,000 device types listed 5,000 new device types added. Complete new section on MPU boards & Systems.

"VERY SPECIAL \$29.95"



# Are you receiving our mailers regularly? if not,

Please return this form

CITY\_

NAME	 _
ADDRESS_	

\_\_ ZIP CODE STATE\_

TIP31

TIP41 TIP42

TIP115 TIP120

TIP122 TIP125 TIP127

PLASTIC POWER **TRANSISTORS** 

> 39 PNP 1 AMP 100V 42 NPN 3 AMP 100V

> .43 PNP 3 AMP 100V 59 NPN 6 AMP 100V

.64 PNP 6 AMP 100V .59 PNP 2 AMP 60V

64 NPN 5 AMP 60V

.74 PNP 5 AMP 60V .85 PNP 5 AMP 100V TIP2955 .83 PNP 15 AMP 60V TIP3055 .70 NPN 15 AMP 60V

.59 NPN 10 AMP 60V

### OPTO SALE

	L.E.D. LAMPS	
LED209	T-1 2 mm Red	.09
LED211	T-1 3 mm Green	.19
LED212	T-1 3 mm Yellow	.14
LED220	T-1% 5 mm Red	.11
LED222	T-1% 5 mm Green	,24
LED224	T-1% 5 mm Yellow	,16
	DISPLAYS	
FND357	.375" Common Cathode	.99
FND500	.500" Common Cathode	.99
FND507	.500" Common Anode	.99
DL704	.300" Common Cathode	1.29

# DL707 300° Common Anode 1.2 DL747 .630° Common Anode 2.2 DL1416 4 digit, 16 segment alphanumeric display 16° ht. .300" Common Anode .630" Common Anode 1.29

	ISOLATORS	3	
ILD		1500V 1500V	1.29 3.95

	ISOLATORS		
1	Dual Opto Isolator Quad Opto Isolalor	1500V 1500V	1.29
6	Dual Opto Isolator	1500V	1.29
1	Opto Coupler Opto Isolator	1500V 2500V	.54
1	Opto Isolator	1500V	.65

		CMOS				
CD4000BE .29 CD4001BE .23 CD4006BE .23 CD4006BE .39 CD4007BE .39 CD4009BE .49 CD4010BE .49 CD4011BE .29 CD4011BE .29 CD4011BE .29 CD4011BE .39 CD4011BE .39 CD4011BE .39 CD4011BE .57 CD4013BE .57	CD40218E 1.59 CD40228E 1.29 CD40238E 2.29 CD40238E 2.7 CO40248E 3.7 CD4028BE 3.7 CD4028BE 3.7 CD4028BE 3.7 CD4033BE 2.50 CD4033BE 2.50 CD4033BE 3.7 CD4034BE 3.50 CD40434BE 3.74	CD4047BE CD4049BE .4. CD4053BE .1. CD4053BE .1. CD4053BE .1. CD4066BE CD4066BE CD4066BE CD4066BE CD4073BE CD4073BE CD4073BE CD4075BE	9 CD4508BE	.22 .59 .69 .79 1.98 1.99 1.79 .74 .69 .79 1.95 1.95 1.95 .89	CD45278E CD4528BE CD4532BE CD4532BE CD4532BE CD4553BE CD4553BE CD4555BE CD4556BE CD4581BE CD4582BE CD4582BE CD4582BE CD4582BE CD4582BE CD4582BE	1.85 .84 .89 1.09 .79 1.72 2.89 .69 .66 1.99 .88 .48 .86 8.89

1		I	INEAR	I.C.'s	3	
	LM301AN48	.34	LM324N	.54	LM741CN-8	.39
	LM304CH	.89	LM339N	.54	LMT47CN-14	.59
	LM307N-B	.29	LM348N-14	.99	LP. /48CN-8	.39
	LM308N-8	.89	LM358N-8	.79	LM1458N-8	.42
	LM308CH	.95	LM555N-8	.32	LM1488N-14	.69
	LM309K	1.29	LM556N-14	49	LM1489N-14	.69
	LM310HC	1.49	LM723CH	.89	LM3046N-14	.99
	LM311N-B	.59	LM723CN-14	.49	LM3302N-14	.55
		1.49	LM725CN-8	1.75	LM3403N-14	.89
	LM317T	1.49	LM733CN-14	1.59	LM3900N	.49
	(TO-220)		LM739CN-14	1.29	LM4136N-14	.99
	LM318N-8	1.45	LM741CH	65	ULN2003AN	.89

22 PIN .	.21
	-41
24 PIN	.23
	.27
40 PIN	.35
	28 PIN 40 PIN

TTILLS		ALL CIRCUIT	UITS IN STOCK FOR GUARANTEED	IMMEDIATE DELIVERY.		
74L 500N .23 74L 520 74L 530 74L 531 74L 531 74L 531 74L 533 74L 534 7	4 29 74LS73N 4 39 74LS74N 4 34 74LS75N 5 19 74LS76N 6 19 74LS76N 74LS76N 74LS78N 74LS83N 74LS85N 74LS85N 74LS80N 74LS92N 74LS92N 74LS91N 74LS91N 74LS91N 74LS91N 74LS92N		**LS136N	74LS191N 1,29 74LS245N 2,75 74LS192N 68 74LS247N 69 74LS193N 89 74LS248N 1,69 74LS194N 72 74LS248N 1,69 74LS196N 1,12 74LS249N 29 74LS249N 99 74LS253N 2,55 74LS197N 99 74LS253N 3,59 74LS247N 1,18 74LS259N 4,76 74LS247N 1,18 74LS259N 4,76 74LS247N 1,14 74LS249N 4,76 74LS248N 1,13 74LS259N 1,09 74LS248N 1,13 74LS259N 1,09 74LS248N 1,13 74LS259N 1,09 74LS248N 1,13 74LS259N 1,09	74LS298N 1.19 74LS367N 1.98 74LS63	ON 2.29 3N 2.75 5N 1.95 7N .37 ON 1.95 ON 85.00 1N 85.00 9N .96

MOS MEMOF	RIES
Part No.	Price
2102-25	1.75
IK (IK x 1) 250NS 16 PIN	
P2111-35	3.95
IK (256 x 4) 350NS 18 PIN	
P2112-35	3.45
1K (256 x 4) 350NS 18 PIN	
2114L	4.45
Low Power 4K (1024 x 4) 300NS	
2147	16.95
4K (4K x 1) 55NS	
2147	12.95
4K (4K x 1) 70NS	
UART's	
AY5-1013A	3.95
0 to 40K BAUD 40 PIN	
COM8017	Special 3.95
40 Khz Single 5V Supply 1K CMOS RAM	
5101	\$4.95
1K (256 x 4) 450NS 22 PIN Low Power 4K CMOS RAN	1
P6504	12.95
4K (4K x 1) 550NS 18 PIN 110MW	
P6514	12.95
4K (1K x 4) 450NS 18 PIN 110MW	
SHIFT REGISTE	RS
3341APC FIFO 1 MHz	5.50
3342PC 64 Bit Shift Register	4.45
3347PC 80 Bit Shift Register	3.95
ECL RAM	
10410ADC/HM2106	Special 6.95
256 v 1 Bit Fully Decoded 15NS 16 PIN	

CHIP SETS						
Price	Part No.	Price	Part No.			
\$5.65	6800	\$6.50	6502			

Part No. 8080A 8085	Price \$5.65 11.95	Part No. 6800 6802	Price \$6.50 11.95	Part No. 6502 6504 6505	9.95 9.95
8212 8214 8216 8224 8226	2.75 3.95 2.95 3.45 2.95	6810 6820 6821 6850 6582	3.75 4.95 3.75 3.95 3.75	6520 6522 6532 6551	6.99 9.99 13.99 13.99
8228 8238 8251 8253 8255	4.98 4.98 6.95 10.95 6.95		IAI	FST	

# SCR's and TRIAC's C106D .34 SCR 5 amp 400V TO-220 TIC116B .97 SCR 8 amp 200V TO-220

		et O				
TIC236D TIC246D	1.45	Triac 12 Triac 16	amp	400V	TO-220	
TIC216B TIC226D	.99	Triac 6	amp	200V 400V	TO-220 TO-220	
TIC126B	1.09	SCR 12	amp.	500A	10-220	

TL064CN 2.75 Quad low power TL081CP .49 J-FET input TL071CP .59 Low noise TL082CP .99 Dual J-FET in TL072CP .119 Dual low noise TL084CN 1.95 Quad J-FET in TL074CN 2.35 Quad low noise

# IN **TECHNOLOGY**

16K MOS DYNAMIC RAM'S	(16 PIN)
416-3 (200ns) Ceramic	\$5.45
416-5 (300NS) Ceramic	3.45
4K MOS DYNAMIC RAM'S	
	pecial 2.95
4K (4K x 1) 300NS 22 PIN	2.05
TMS4060-20	3.95
4K (4K x 1) 200NS 22 PIN	

# "Memory Specials" EPROM'S \$ 5.95

1K x 8 450 ns	
TMS2532	\$ 36.00
32K (4096 x 8) 450 ns	
TMS2716	\$ 18.95
16K (2K x 8) 450 ns	
(3 power supplies) T.I. Version	
C2716/TMS2516	\$ 10.45
16K (2K x 8) 450 ns	
(Single 5V supply — Similar to Intel version)	
TMS2564	\$395.00
64K (8K x 8) 450 ns	

# IN CANADA VISIT OUR NEW CALGARY LOCATION



# P.O. BOX 1035 FRAMINGHAM, MASSACHUSETTS 01701 MINIMUM ORDER \$10.00 . ADD \$3.00 TO COVER POSTAGE & HANDLING

Over-the-counter sales.
12 Morcei Rd., Natick, Mass 01760
Behind Zayres on Rte. 9
Telephone Orders & Enquiries (617 urries (617) 879-0077

10.95

BAXTER CENTER 1050 BAXTER ROAD OTTAWA, ON ARIO K2C 3P2 Tel. (613) 820-9471 5651 FERRIER ST MONTREAL, QUEBEC H4P 2K5 Tel.: (514) 731-7441

Foreign customers please remit payment on an international bank draft or international postal money order in American dollars 10 our Montreal addicess.

5809 MacLEOD TRAIL S UNIT 109 CALGARY, ALBERTA 4800 DUFFERIN ST. DOWNSVIEW, ONTARIO M3H 5S9 Tel.: (416) 661-1115 T2H 0J9 Tel.: (403) 259-6437

VISA AND MASTER CHARGE ACCEPTED

3070 KINGSWAY VSR 5J7 Tel. (604) 438-3321 Auto-Ranging Cap-meter kit \$79.95

Phone 415 - 447 - 3433
Write or Phone for FREE CATALOG.
Average 1 minute Saturday call is 21¢

DAGE SCIENTIFIC INSTRUMENTS

# **PLANS & KITS**

RECORD all telephone conversations automatically. Simple circuit starts your cassette recorder whenever your phone is in use. For construction plans send \$3.00 to: BIX, Dept. B1 17801 Devonshire, Northridge, CA 91325

KIRLIAN camera kit, dynamite photographs, amaze friends, science fair projects, anyone can assemble. Send \$5.00 plans, \$29.95 kit. CRE-ATIVE PHOTOGRAPHY 403 Grand Blvd. Half Moon Bay, CA 94019

SUBSCRIPTION TV decoder circuits. Detailed plans \$4.60, JOE PO Box 61, Cumberland, RI 02864

SATELLITE spherical TV antenna easy to build from local parts for \$200.00. Detailed plans \$20.00. GEMINI T.V., 183 Lamport Blvd., S.I., NY 10305

BUILD your own descrambler for pay TV circuit plans \$4.50. DECODERCO, Box 8930, Warwick, RI 02888

SOUND EFFECTS SYNTHESIZER. Uses voltage controlled oscillator and filter plus noise to make pure tones, wind, space-out sounds. Unlimited possibilities. Super model also makes bells, gunshots. Etched, drilled, bare board with complete plans. Regular model \$6.95. Super model \$9.95 or send SASE for Information. WAVEFORM PROCESSING, 7 Bradford Ave, Pittsburgh, PA 15205

\$3.85

=1010

FACTORY WARRANTY

900

TECHNOLOGY, INC

MSM5A32

# WANTED

RECEIVING tubes, old fashioned types, unused and boxed. TSUTOM YOSHIHARA, C1-105, Deguchi-cho 34, Sulta, Osaka 564, Japan

URGENTLY needed: 12AP4 (1803-P4) picture tubes and parts for RCA pre-war television, call collect: (203) 521-5280

WANTED: pre-1928 radios and tubes, also pre-WWII televisions. DAVID SMITH Rt. 2 Box 698 Rustburg, VA 24588, 804-821-2068

# PROFITABLE ELECTRONIC

MENTER'S EQUIP

# ONE-MAN FACTORY

Investment unnecessary, knowledge not required, sales handled by professionals, Ideal home business. Write today for facts! Postcard will do. Barta-RE-I, Box 248, Walnut Creek, CA 94597.

# **BIOPHYSICAL MONITORING**

TELEMETRY transmitter detects arterial pulses with pressure sensitive transducer placed over wrist artery. Each detected pulse transmitted as audio tone, (beep), to standard FM radio. Flashing LED provides visual indication. Completely assembled. Transducer, wrist strap, and battery included. Size: 4.4" x 2.4" x 1.2". Order model BPT-17. \$39.50 plus \$2.00 shipping. OMNI-TEK, Box 1318, Longmont, CO 80501

### Burglar · Fire Protection



video

12900

Leedex Corp

LOW COST VIDEO

MONITOR

BLACK & WHITE

Protect Your Life, Home, Business, Auto, etc

 Our catalog shows how. Install your own alarm systems and devices and save \$\$\$\$. We affer FREE write-in engineering service.

FREE CATALOG Lawest Prices on Reliable, High Over

Burdex Security Co. Box 82802-RE Lincoln, Ne. 68501

2. EMM 4200A, 4K Static RAMs, Ceramic A local memory boards manufacturer closed. We bought the new memory boards and took these 4200A static RAMs out. They are tested and 90-day guaranteed 100% good.

Prime tested 4200A 4K RAMs \$5.50 ea.

3. Super Saver. Micro PD411, Ceramic 4K x

WE BUY SURPLUS ELECTRONIC INDUSTRIAL INVENTORIES

DELTRONIKS
5151 BUFORD HIGHWAY > 024
ATLANTA, GA 30340
404-458-4690

404-458-4690

### FOR SALE

SCANNER/monitor accessories—kits and factory assembled. Free catalog. CAPRI ELECTRONICS, Route 1R, Canon, GA 30520

FREE catalog, IC's, semi's, parts. CORONET ELECTRONICS, 649A Notre Dame W., Montreal, Que., Canada H3C 1H8. U.S. inquiries.

SAVE up to 50% on name brand test equipment. Free catalog and price list. SALEN ELECTRON-ICS, Box 82-M, Skokie, IL 60077

GOVERNMENT surplus receivers, transmitters, snooperscopes, parts, fantastic 72 page catalog 25¢. MESHNA, Nahant, Mass. 01908

CABLE TV converters \$39.95. Incredible 96-page catalog free. ETCO, Box 762, Plattsburgh, NY 12901

GIANT communications gulde. Info thru 1980. Worldwide LW- AM- FM- SW- RTTY- CW- Fax-satellite-VOLMET- marlne- NOAA- QSL'S- etc. \$20.00 ppd. GCG, 11625 W. McKInley, Fresno, CA 93711

2495

APPLE EXPANSION KIT

MEMORY ADD-ON KIT

16K Memory Add On \$444

### CONCORD 74LS Series 74LS00 74LS155 74LS158 74LS00 74LS02 74LS03 74LS04 74LS08 74LS09 COMPUTER 74LS150 74LS161 74LS161 74LS162 74LS163 MPONEN 74LS10 74LS20 74LS164 74LS165 74LS165 74LS170 74LS174 74LS175 74LS190 74LS195 74LS196 74LS241 74LS240 74LS241 74LS243 64900 1971 SOUTH STATE COLLEGE ANAHEIM, CA. 92806 VISA MASTERCHARGE MINIMUM DRDER \$1900 base2 inc. (714)937-0637 74LS32 CHECK OR M D 400 \$1 50 FOR FRT 74LS32 74LS38 74LS42 74LS48 74LS51 74LS54 74LS74 stock and self-over 12 900 types of lemi-conductors 40 COO CAL RES AND 64 APPLE II Computer CPU CRYSTALS **TRS-80 EPROM'S** with full 48K of memory! 74LS244 74LS245 74LS253 74LS257 74LS258 74LS259 1.00 MPu 6800 MC14411 \$4.50 4LS75 6 K Memory Add On MC14411 G-8/TVgms TV gms 34702baud 4004/4040 8038 \$1089°° 2.00 2.01 2.4576 2708 . . \$6.75 14666 KIT 1K×8 450NS 5.60 4.50 5.60 74LS259 74LS279 74LS283 74LS293 74LS298 74LS366 74LS367 74LS368 8 FOR \$48.50 4.00 4LS93 instructions 1.194304 4LS107 misc.CPU's Com 5016 misc MPU's 2716 . \$14.95 4.50 4.50 4.50 4.50 500 5.0688 6K(2K x 8) 450NS 8 FOR \$142.95 2732 \$5995 74LS123 74LS126 Plexiglass cover 14.31818 4.50 \$ 5995 74LS373 74LS374 74LS386 18.0 8080/8008 5.60 4LS138 as shown 22.1184 32K (4096×8)

With the purchase of the APPLE II 48K select from the below

SPECIAL PRICING!

Base<sub>2</sub> printer...\$599

Disk II W/cont .... 535° Disk II ...... 475° Firmware Card. 149° UHFto RCA Cable. 5°

PASCAL Card...399°°

Ser. Printer Cd... 179<sup>oo</sup>

SupRMod..... 23<sup>∞</sup>

3way I/O Select.. 3300

Video 100 12".... 119∞

CAPACITOR kits: Direct from factory beats dis-tributor costs. Aluminum, tantalum. Send \$3.00 for info and 3 samples. STEELE INC, Box 422, McKenzie, TN 38201

MICROWAVE yagi antenna for MDS complete with hardware, type N connector \$49.95. SIGNAL ELECTRONICS, 4027 18th Avenue, Brooklyn, NY

SATELLITE VISION

We manufacture the highest spec 3-meter date & vided dish in the world 41db gain! We also sell direct immediate delivery or you pick up. Composet editive or the proposet of t DIRECT

SATELLITE television Information—build or buy your own earth station \$3.00 U.S.—SATELLITE TELEVISION, R.D. 3, Oxford, NY 13830

RF spectrum analyzer, ASL model 8622, 10 to 1,000 MHz, 3-inch CRT, manual and application notes, weight 22 lbs. Excellent condition. \$895. M.W. ROBERTS, 3694 East Tompkins, Las Vegas, Nevada 89121. 702-451-3517

LASER handbook with burning, cutting, Ruby Reds, Co's, complete plans, books, and parts Send \$4.00 to FAMCO, dept re, box 1902 Rochester, NH 03867

RYDER'S radio manuals pre-WWII no's 2 to 14. Best offer. CHARLES ZENTS, Rt 3, 1950 Rock Rd., Mansfield, OH 44903

PRINTED circuit boards: Your artwork, quick delivery, reasonable. Quantity discounts. ATLAS CIRCUITS, Box 974, Waynesville, NC 28786. (704) 456-3739



ORDER No. 171AE047

ROUTE 9N, PLATTSBURGH, N.Y. 12901 rel.: (518) 561-8700.

FREE! UNUSUAL 96 PAGE ELECTRONIC PARTS & IDEAS CATALOGI

GET MORE CB CHANNELS AND RANGEI Frequency expanders, boosters, speech processors, interference filters, how-to books, plans. Catalog \$1. CB CITY, Box 31500 RE, Phoenix, AZ 85046

TELEVISION downconverters and decoders \$99.95 up. Details for stamp. GW ELECTRON-ICS, POB 688, Greenwood, IN 46142

PRINTED circuit board—double sided epoxy, approximately 2.5 sq. ft., min. size 6"x12", \$5.00 plus \$2.00 postage and handling; send certified cheque or money order: CYCLOPS ELECTRON-ICS LTD., P.O. Box 4089, Vancouver, R.C. Canada V6B-3Z6 TEST equipment lowest prices B&K Leader, Hitachi, Viz, Beckman, OK Tool, Blonder Tongue, RCA parts transistors others, write call collect L. I. Electronics, 981 Sunrise Highway, Bay shore, NY 11706. 516-666-7360

AMAZING ELECTRONIC PROJECTS and PRODUCTS:

AMAZING ELECTRONIC PROJECTS and PRODUCTS: Lasers Super Powered, Burning Cutting, Rifle, Pistol. Pocket. See in Dark—Shotgun Directional Mike—Unscramblers—Giant Tesla—Stunwand—TV Disrupter—Energy Producing, Surveillance, Detection, Electrifying, Ultrasonic, CB, Auto and Mech. Devices. Hundreds More—All New Plus INFO UNLTD PARTS SERVICE, Catalog \$1. Information Unlimited, Dept. R8 Box 716 Amherst, N.H. 03031.

RATIOTRANS Gertsch RTIIR \$316.00 Mod. 241, equiv., RT 9R, \$466.00, ST248, equiv., ST200, \$90.00, or make offer. Call 813-867-5300

BEARCAT scanners. Dealer prices. Blg savings. Free price list. RADIO SALES. 3462 Oakland, Oshkosh, WI 54901



TEST equipment, new and used. Catalog \$1.00. PTI, Box 8756, White Bear Lake, MN 55110

VIDEO recorder and camera with zoom lens. Use for surveillance, closed circuit monitoring etc.
Accessories including movies are available both recorder and camera for only \$325.00—supply limited. MEDIA ASSOCIATES, 616 National Ave. Mt. View, CA 94043 415/968-2444

# **GET YOUR COLLEGE DEGREE** IN ELECTRONICS at home in your spare time

Now you can train for a money-making career in electronics and get your College Degree. No need to quit your job. No time wasted on subjects you don't need... or traveling to class. Learn electronic measurements, circuitry, instrumentation—everything you need to qualify for a degree in electronics. Instructors are as close as your phone... and we pay the bill. No obligation. No salesman will call. MAIL COUPON TODAY.

Electronics

Center for Degree Studies, Dept P1000 ICS College Center, Scranton, PA 18515

Yes! Rush me free facts telling how I can train for a career in electronics and get my college degree at home in spare time.

Name Address City/State/Zip



MC1330A1P

MC1350P

MC1358P

LM380N

NE565N

MC1458P

\$1.60

1.15

1.50

1.75

1.25

# MSM5832 MICROPROCESSOR REAL-TIME CLOCK/CALENDAR GENERAL DESCRIPTION

\$745

"Glitches", Surges Or Interference

er EMI fil

**VOLTAGE REGULATORS** 

OSITIVE 7805/5V

7806/6V

7808/8V

7812/12V

The MPD 117 is the low-cost

power distribution problems

NEGATIVE

7905(5V) 7908(8V)

7918 (18V.



7815/15V/

7818/18V/ 7824/24V/

75¢

(x1 SaticRAM AMD 89¢

> Timer 27¢

日

TASA's Solid State Micro Proximity Keyboards

Full 128 position 8 bit ASCITOUT part continuous strode Jan It y selec

Completely solid state washable sealed construction 55 micro proximity sensor positions three, color coded to function

involume to static charge or external noise

LOW plower reckillement (8), DC 35mAr065 watti built in regulator

\$7500 FROM STOCK

EXPANDER with SELECTOR

Allows continuous

onnection of any three

of the Apple game port

PLE CAME PORT REMOTE PLUC-IN

13995

S-100 16K ADD-ON BARE BOARD

WITH DOCUMENTATION AND \$2895

8038C \$255



MULTI-OUTLET STRIP UL2078C-SWITCH, PILOT \$1999 and BREAKER.

TTL SN7482N SN7492N SN7493N SN7495N SN7496N SN74122N SN7400N SN7402N SN7404N SN7408N 20 22 22 1.05 .50 .48 .60 .70 .39 .95 .65 .65 .85 .85 .85 .85 .87 .95 .69 .75 .85 24 SN7410N SN7412N SN7413N SN7414N SN7416N 28 35 49 29 SN74122N SN74136N SN74141N SN74151N SN74153N SN74154N SN74155N SN7417N SN7423N .28 .25 .23 .29 .24 .22 SN7425N SN7425N SN7430N SN7437N SN7438N 5N74155N SN74157N SN74160N SN74161N SN74164N SN74164N SN74165N SN74174N SN7440N SN7442N .57 .78 .78 .20 .20 .32 SN7443N SN7445N SN7451N SN7454N SN7454N SN7474N SN7475N SN74175N SN74180N SN74181 N SN74393N

Static RAMS 150 200ns \$5.50

Logic Probe

1980 IC Mastei \$4795

PROJECTION TV . . . Make \$200.00 + per evening assembling projectors . . Easy . . . Results equal to \$2,500 projectors . . . Your total cost less than \$15.00 . . . Plans, lens & dealer's information \$14.00 . . . Illustrated information . MACROCOMGCX, Washington Crossing. PA 18977

\$700 per month earnings possible filling out source tax forms at home or tax office during tax season. We show you how. Simple, quickly learned. Details mailed free. No salesmen. Hurry. Big demand. FEDERATED TAX, 2015 Montrose,

# **EDUCATION & INSTRUCTION**

UNIVERSITY degrees by mail! Bachelors, Mas-. Free revealing details. COUN-SELING, Box 317-RE11, Tustin, CA 92680

SWITCHING power supplies, learn how they operate, send 2.95 plus 50¢ handling. Calif. residents add 6%. SDG Research, 3947 Delta, Rosemead, CA 91770

# COMPUTERS/DP

COMPUTERS/DATA PROCESSING clearly explained. Cassette learning seminar presented by consultant/college instructor. Listen while driving or relaxing. Send \$19.95 (plus \$2.00 shipping) for learning module R-10. Receive first module and capsule summary of complete series plus booklet. Contains 2 hours informative and practical instruction. CAREER ENHANCEMENT INSTITUTE, 361 Virgina Street, Crystal Lake, IL 60014

# **MUSIC PUBLICATIONS**

ELECTRONIC musicians: For monthly reviews, schematics, equipment modifications and more, read DEVICE! Now in 2nd year. \$15/12 issues (USA); sample \$1.50. DEVICE, Dept. RE, 1085 Broadmoor, Napa, CA 94558

# DON'T **FORGET**



USE YOUR READER **SERVICE** CARD


4Kx16 MEMORY BOARD with 64 IC chips (2102) in sockets. Super deal at \$50 the complete board.

\$29 AUTO SECURITY SYSTEM alarm system \$7.00

SPACE MAN toy module PC board w/musical IC synthesizer chip. ROM has 5 programs, wierd noises blinking LEDs \$3.00 each

DATA STATION CONSOLE w/keyboard,9 inch monitor, power supply. Logic boards broken. \$80 Send for details on this one.

Computer video monitor chassis 9 inch, 12 volt used \$40 Computer video monitor chassis 12 inch, new \$50 Hy Gain CB chassis, trunk mount \$9.00



Govt surplus walky talky, used cond. 47-55.4 mc range. Ant. \$5 each extra. With data.

\$25 ea 2 for \$45

AN/PRC-6



SEE IN THE **DARKNESS** 

IR viewer, portable, new with choice of one lens...close up, telephoto or gen. purpose. Requires 6 volt DC btry. \$250

Parailel ASCII-II Keyboard

Unused ...... \$50.00 Red LED's large ..... 10/\$1.00

Shipping extra on all merchandise

Meshna Inc., PO Box 62, E. Lynn, Mass. 01904

CIRCLE 15 ON FREE INFORMATION CARD

### NPN HIGH VOLTAGE 1.59



VCEO = 450 VDC IC = 3A (5A Peak) FOR TV HORIZONTAL SECTIONS, HIGH VOLTAGE REGULATORS

REPLACES: 2N5076, 2N5077, 2N5838, 2N5665, BDY94, BU126, 2SC2121, 2N5840, 2SC1046, 2N5466, TIP556 AND MANY OTHERS.

LM3046	(CA3046) Transistor Array	75
RCA 40430	400V 6A TRIAC TO-66	75
CA3086	RCA Transistor Array	80
LM567	Tone Decoder	99
CD4046	PLL CMOS	99
LM3302	Quad Comparator	89
2SC1849	High Freq NPN TO-92 6/1.	00
MPS A20	NPN GEN PUR 8/1.	

Sound Effects Kit \$18.50

The SE-01 is a complete in that contains all the parts to build a programmable sound effects generator Designed around the new Texas Instituments SNP4877 Sound Chip, the board provides banks of MINI DIP switches and pois to program the various combinations of the SLF Oscillator VCO Node. One Shot and Envelope Controls A Chad Op Amp IC is used to implement an Adjustable Pulse General Multiplex Oscillator for men and expensive services and the supplementation of the SLF Oscillator to the SLF Oscillator

76477 CHIP IS INCLUDED. EXTRA CHIPS \$3.16 EACH

# AY3-8910 PROGRAMMABLE SOUND GENERATOR

The AY3-8910 is a 40 pin LSI chip with three oscillators. three amplitude controls, programmable noise generator, three mixers, an envelope generator, and three D/A converters that are controlled by 8 BIT WORDS. No external pots or caps required. This chip hooked to an 8 bit microprocessor chip or Buss (8080, Z80, 6800 etc.) can be software controlled to produce almost any sound. It will play three note chords, make bangs, whistles, sirens, gunshots, explosions, bleets, whines, or grunts. In addition, it has provisions to control its own memory chips with two IO ports. The chip requires +5V @ 75ma and a standard TTL clock oscillator, A truly incredible

\$14.95 W/Basic Spec Sheet (4 pages) 60 page manual with S-100 interface instructions and several programming examples, \$3.00 extra

# 1/2W RESISTOR ASSORTMENT od mix of 5% and 10% values in both full lead and PC lead devices. All

(Asst.) 200 pieces 2.00

7 WATT AUDIO AMP KIT

SMALL SINGLE HYBRID IC AND COMPONENTS FIT ON A 2° ± 3° PC
BOARD INCLUDEDI RUNS ON 12VDC GREATFOR ANY PROJECT THAT
NEEDS AN INEXPENSIVE AMP LESS THAN 36 THO @ 5 WATTS
COMPATTRIE WITH SE-01 SOUND KIT SIS 4.

ULTRASONIC RELAY KIT INVISIBLE BEAM WORKS LIKE A PHOTO ELECTRIC EYE. USE UP TO 25 FT. APART. COMPLETE KIT. ALL PARTS & PC BOARDS. \$21.50



THE PERFECT TRANSFORMER
117VAC primary, 12VAC secondary @ 200ma Great for all you CMOS, or low power TTL projects. PC board mount, 99¢ ea. 3/\$2.50 Size: 1.5" W x 1.25" D x 1.25" H

# XAN SUPER DIGITS 68°20 COMMON CATHODE 6640 COMMON ANODE 6640 COMMON ANODE 6640 COMMON ANODE 7 SEGM RED

7 SEGMENT

NOW A SUPER READOUT AT A SUPER BUY! These are fectory fresh prime LED readouts, not seconds or rejects as sold by others. Compare our price and send for yours today, but hurry, the supply is limited! SPECIFY: COMMON ANODE OR COMMON CATHODE

# Gerland TX 75040

PO Box 401244R

NEW! MUSIC FOR YOUR EARS MUSIC FOR YOUR EARS

Builet's Electronic Music Maker' Kil has a single 28 Pin Microprocessor Chip with ROM that has been programmed to play the first6 to 10 notes of the 25 popular times listed below. Each tune can easily be addressed individually or played sequencially at the push of button. The 3 chime sequences are activated at any time by separate switch closures so when used as a dopell, one door can play songs while two others will opply different chimes. The unit has a 5 watt audio Amp and will run on either 12VAC or 12VDC. Optional 117VAC transformer is available Construction is very simple, works with any8 or 16 ohm speaker, or horn speaker (NQ1 included). Tunes can be remotely programmed using a single faltary switch, (not included), if desired.

Complete Kit \$16.95 Transformer \$1.35 (For operation on 117VAC)

Tutnes: Toreador \* Wälliam TeB \* Hallefujah Chorus \* Star Spangled Banner \* Yankee Doodte \* America America Deutschland Leid\* \* Wedding March Beethoven's Star March \* Star \* Sta

# PARTS

TL490	Bar/Graph Driver
7805	5V 1A Regulator
78M05	%A TO-5 Reg 5V (Hse #)
LM3911	Temp Transducer
555	Timer IC
723	Voltage Reg. 14 Pin Dip
7812	1A 12V Reg
2N6028	1A 12V Reg PUT W/Specs
IL-1	Opto isolator W/Specs

SEND CHECK MO OR CHARGE CARD NO PHONE ORDERS ACCEPTED ON VISA AND MASTERCHARGE ONLY

(214) 278-3553

ADD 5% FOR SHIPPING TX RES ADD 5% STATE SALES TAXS

FOREIGN ORDERS ADD 10% (EXCEPT CANADA) (20% AIRMAIL) U.S. FUNDS-ONLY

catalog free on request

ECTRONICS

RADIO-EL

The unique and valuable components of the MicroAce

The MicroAce is not just another personal computer. Quite apart from its exceptionally low price, the MicroAce has two uniquely advanced components: the powerful BASIC interpreter, and the simple teach yourself BASIC manual.

The unique versatile BASIC interpreter offers remarkable programming advantages:

- Unique 'one-touch' key word entry: the MicroAce eliminates a great deal of tiresome typing. Key words (RUN, PRINT, LIST, etc.) have their own single-key entry.
- Unique syntax check. Only lines with correct syntax are accepted into programs. A cursor identifies errors immediately. This prevents entry of long and complicated programs with faults only discovered when you try to run them.
- Excellent string-handling capability takes up to 26 string variables of any length. All strings can undergo all relational tests (e.g. comparison). The MicroAce also has string input - to request a line of text when Strings do not need to be necessary. dimensioned.
- Up to 26 single dimension arrays.
- FOR/NEXT loops nested up 26.
- Variable names of any length.
- BASIC language also handles full Boolean arithmetic, conditional expressions, etc.
- Exceptionally powerful edit facilities, allows modification of existing program lines.
- Randomise function, useful for games and secret codes, as well as more serious applications
- Timer under program control.

PEEK and POKE enable entry of machine code instructions, USR causes jump to a user's machine language sub-routine.

- High-resolution graphics with 22 standard graphic symbols
- All characters printable in reverse under program control.
- Lines of unlimited length.

# 'Excellent value' indeed!

For just \$149.00 (excluding handling charge) you get everything you need to build a personal computer at home... PCB, with IC sockets for all ICs; case; leads for direct connection to a cassette recorder and television (black and white or color); everythina!

Yet the MicroAce really is a complete, powerful, full-facility computer, matching or surpassing other personal computers at several times the price.

The MicroAce is programmed in BASIC, and you can use it to do quite literally anything, from playing chess to managing a business.

The MicroAce is pleasantly straightforward to assemble, using a fine-tipped soldering iron. It immediately proves what a good job you've done: connect it to your TV ... link it to the mains adaptor and you're ready to go.

# Fewer chips, compact design, volume production-more power per Dollar!

The MicroAce owes its remarkable low price to its remarkable design: the whole system is packed on to fewer, newer, more powerful and advanced LSI chips. A single SUPER ROM, for instance, contains the BASIC interpreter, the character set, operating system, and monitor. And the MicroAce 1K byte miniature computers

# A COMPLETE COMPUTER for \$149.00 for 1K Kit

Post and Packing FREE (Add 6% Tax for Shipments inside California)

RAM (expandable to 2K on board) is roughly equivalent to 4K bytes in a conventional computer - typically storing 100 lines of BASIC. (Key words

occupy only a single byte.) The display shows 32 characters by 24 lines.

And Benchmark tests show that the MicroAce is faster than all other personal computers.

No other personal computer offers this unique combination of high capability and low price.

# The MicroAce teach-yourself **BASIC** manual.

If the features of the BASIC interpreter mean little to you-don't worry. They're all explained in the specially-written book free with every kit! The book makes learning easy, exciting and enjoyable, and complete course in BASIC programming-from first principles to complex programs. (Available separately-purchase price refunded if you buy a MicroAce later.)

A hardware manual is also included with every kit.

# The MicroAce Kit: \$149.00 with IK COMPLETE \$169.00 with 2K

Demand for the MicroAce is very high: use the coupon to order today for the earliest possible delivery. All orders will be despatched in strict notation. If you are unsuccessful in constructing your kit, we will repair it for a fee of \$20.00, post and packing FREE. Of course, you may return your MicroAce as received within 14 days for a full refund. We want you to be satisfied beyond all doubt - and we have no doubt that you will be

# Sockets for Z80 A microprocessor chip, widely recognised as the best ever made. TV, cassette recorder, supply. Expansion SUPER UHF TV modulato BOM. Rugged, flush, Keyboard

### Your MicroAce kit contains...

- Printed circuit board, with IC sockets for all ICs.
- Complete components set, including all ICs-all manufactured by selected world-leading suppliers
- New rugged keyboard, touch-sensitive, wipe-clean.
- Ready-moulded case. Leads and plugs for connection to domestic TV and cassette recorder. (Programs can be SAVEd and LOADed on to a portable cassette recorder.)
- Mains adaptor of 600 mA at 9VDC nominal unregulated.
- FREE course in BASIC programming and user manual

# JOIN THE REVOLUTION - DON'T GET LEFT BEHIND - ORDER YOUR MICRO ACE NOW!!

antity		Unit Price	TOTAL	Amex.
10	MicroAce Kit 1K	\$149.00		Check
	MicroAce Kit 2K	\$169.00		Money Order
	Manual	\$10.00		Master Charge Visa
	1K Upgrade Kit	\$29.00		Card No.
hipmen dd 6%	ts înside California TAX	TOTAL		Exp. Date
lame .				CXP. Date

Dynamic Bias Class "A" circuit design makes this unit unique in its class. Crystal clear, 100 watts power output will satisfy the most picky fans. A perfect combination with the TA-1020 low T.I.M. stereo pre-amp.

Specifications:

- Output power: 100W RMS into 8-ohm 125W RMS into 4-ohm
- Frequency response: 10Hz 100 KHz T.H.D.: less than 0.008%
- S/N ratio: better than 80dB
- Input sensitivity: IV max.
  Power supply: ±40V @ 5 amp



TA-1000 KIT \$51.95 Power transformer \$15.00 each

# **PROFESSIONAL 10 OCTAVE STEREO** GRAPHIC EQUALIZER!!



Graphic equalizer have been used for years in sound Graphic equalizer have been used for years in sound studios and concert arenas but were too expensive to be considered for home use. Now we offer you the facility at an affordable price. This unit can extend your control of your H-Fi system by minimizing the non-linearities of the combined speaker/room system. Fantastic features as follows:

- 10 double slide controls for two channels
- Cut out rumble, surface noise and hiss Minimizes speaker/room non-linearities
- Frequency response from 30Hz to 16KHz
- 10 tone controls plus defeat, monitor and tape selector.
- Control range ± 12dB in 10 octaves (30Hz, 60Hz, 120Hz, 240Hz, 500Hz, 1KHz, 2KHz, 4KHz, 8KHz, 16KHz.1
- Operating voltage 117V 50/60Hz FACTORY ASSEMBLED UNIT, NDT A KIT SPECIAL PRICE \$69.50 ea

# SUB MINI SIZE FET CONDENSER MICROPHONE



Specification: Sensitivity: -- 65dB ± 3db FEQ. Response: 50 Hz 8 KHz Dutput Impedance: 1K ohm max. Polar Pattern: Omni-directional Power Supply: 1.5V 10V Sound Pressure Level: Max. 120dB EM4RP \$2.50 ea. or 2 for \$4.50

**ENEW MARK III** 9 Steps 4 Colors LED VU

Stereo level indicator kit with arc-shape display panel!!! This Mark III LED level indicator is a new design PC board with an arc-shape 4 colors LED disdesign PC board with an arc-shape 4 colors LED dis-play (change color from red, yellow, green and the peak output indicated by rose). The power range is very large, from —30dB to +5dB. The Mark III In-dicator is applicable to 1 watt - 200 watts amplition operating voltage is 3V - 9V DC at max 400 MA. The circuit uses 10 LEDs per channel. It is very easy to connect to the amplifier. Just hook up with the speaker cultur! speaker output!

IN KIT FORM \$18.50

# 2 WATT AUDIO AMP

Pre assembled units. All you need is to hook up the speaker and the volume control. Supply voltage from 9~ 15V D.C. measures only 2" x 31/2", making It good for portable or discrete applications. Comes with hook up



BUY 2 FOR \$4.99

# MARK IV 15 STEPS LED POWER LEVEL INDICATOR KIT

This new stereo level indicator kit consists of 36 4color LED (15 per channel) to indicate the sound level output of your amplifier from -36dB ~ +3dB. comes with a well-designed silk screen printed plas-tic panel and has a selector switch to allow floating or gradual output indicating. Power supply is 6-12V D.C. with THG on board input sensitivity con-trols. This unit can work with any amplifier from 1W to 200W!

Kit includes 70 pcs. driver transistors, 38 pcs. matched 4-color LED, all other electronic components, PC board and front panel.



MARK IV KIT \$31.50

# HEW

# **MARK V 15 STEPS** LED POWER OUTPUT INDICATOR KIT

All functions same as Mark IV but this is with heavy duty aluminum front plate and case. Can be easily slot into the front panel of your auto, truck or boat. Operates on 12V DC



\$41.50 EACH KIT

# BATTERY POWERED **FLUORESCENT LANTERN**

MDDEL 888 R

**FEATURES** Circuitry: designed for operation by high efficient, high power silicon transistor which enable Illumination maintain in a standard level even the battery supply drops to a certain low voltage. 9" 6W cool/daylight miniature fluores-

cent tube. East slobe. 8 x 1.5V UM-1 (size D) dry cell battery. Easy sliding door for changing batteries Stainless reflector with wide angle increasing lumination of the lantern.

# 30W+30W STEREO HYBRID AMPLIFIER KIT

It works in 12V DC as well! Kit includes 1 PC SANYO STK-043 stereo power amp. IC LM 1458 as pre amp, all other electronic parts, PC Board, all control pots and special heal



\$32.50 PER KIT

sink for hybrid. Power transformer not in-cluded. It produces ultra watts (30 watts per channel) yet gives out less than 0.1% total har-monic distortion between 100Mz and 10KHz.

# **5W AUDIO AMP KIT**



2 LM 380 with Volume Control Power Suply 6 18V DC ONLY \$6.00 EACH

# **PROFESSIONAL** PANEL METERS



0-50UA 0-30VDC 8.50 ea. B. 0-50VDC 0-3ADC 9.00 E. 0-100VDC 9.00 ea.

All meters white face with black scales. Plastic cover. Type MU-52E

# SPECIAL 0.5" LED SALE ALARM CLOCK MODULE

ASSEMBLEDI NOT A KIT!

Features: • 4 digits 0.5" LED Displays • 12 hours real time format • 24 hours alarm audio output countdown timer . 10 min. snooze control. 59 min



## # 7 . ONLY \$7.00 EACH SPECIAL TRANSFORMER FOR CLOCK \$2.50

# **DIGITAL AUTO** SECURITY SYSTEM

4 DIGITS PERSONAL CODE!! SPECIAL \$19.95

proximity triggered

voltage triggered mechanically triggered

This alarm protects you and itself! Entering tected area will set it off, sounding your car horn or siren you add. Any change in voltage will also trigger the alarm into action. If cables within passenger compartment are cut, the unit protects itself by sounding the alarm.

y sounding the alarm. 3-WAY PROTECTION!
All units factory assembled and tested — Not a kit!

# **SANYO HYBRID AUDIO** POWER AMPLIFIER I.C.



100 WATTS

Typical ratings Typical rating case temp. 85°C.

T.H.D. = 0.5% f = 20~20KHZ

Input resistance Po = 0.1W 30K.

Power band width 20HZ~20KHZ

Freq. response 10HZ~100KHZ

Output resistance = 8. With built in protection circuit

Will mills	COLLIG MITTER OF	ita sneet.	
PART	OUTPUT (W)	SUPPLY VOLTA	GE PRICE
STK040	10W+10W	Stereo±16V D.C.	\$14.50
		Stereo±20V D.C.	\$18.50
STK043		Stereo ±22V D.C.	\$22.50
STK054	23 WATTS	±23V D.C.	\$13.50
		±22V D.C.	\$18.50
		±35V D.C.	\$26.50
	70 WATTS		\$32.50
STK 105	0 100 WATTS	+50V D.C	\$40.50

# PROFESSIONAL FM WIRELESS MICROPHONE

ECT model WEM-16 is a factory assembled FM wireless microphone powered by an AA size battery. Transmits in the range of 88-108MHz with 3 transistor circuits and an omni-directional electric condenser. Element built-in plastic tube type case; mike is 61/4" long. With a standard FM radio, can be heard anywhere on a one-acre lot; sound quality was judged very good. = --

\$16.50

# FLASHER LED

Unique design combines a jumbo red LED with an IC flasher chip in one package. Operates directly from 5V-7V DC. No dropping resistor neded. Pulse rate 5V-7V DC. No di 3Hz @ 5V 20mA.

2 for \$2.20

# BIPOLAR LED RED/GREEN

2 colors in one LED, green and red, changes color when reverse voltage supply. Amazing! 2 FOR \$1.60

# LCD CLOCK MODULE!

\* 0.5" LCD 4 digits display \* X'tal controlled circuits \* 0.6. powered (1.5V battery) \* 12 hr. or 24 hr. display \* 24 hr. alarm set \* 60 min. countdown timer On board dual back-up lights • Oual time zone display
 Stop watch function.

NIC1200 (12 hr) \$24.50 EA. NIC2400 (24 hr) \$26.50 EA.



## SANYO UHF **VARACTOR TUNER**

For UHF CH 14 ~83
Tuning voltage + 1V ~+ 28V/D.C. Input impedance 75
OHM. I.F. band width 7 ~16 MHZ. Noise figure 11.5 dB
MAX. Size 29% x 11% x 3% Supply voltage t5V D.C.
Sound I.F. = 58.0 MHZ. Video I.F. = 62.5 MHZ



All units are brand new from Sanyo. MODEL 115-B-405A \$35.00 EACH



With Case Only \$6 50 Per Kit

12V DC POWERED Lights up 8 → 15 Watt Fluorescent Light Tubes. Ideal for camper, outdoor, auto or boat. Kit includes high voltage coil, power transistor, heat sink, all other electronic parts and PC Board, light tube not included!

# SUPER FM WIRELESS MIC KIT - MARK III



FMC-105

This new designed circuit uses high FEO. FET transistors with 2 stages pre amp. Transmits FM Range (88-120 MHz) up to 2 blocks away and with the ultra sensitive condenser microphone that comes with the kit, allows you to pick up any sound within 15 ft. away! Kit includes all electronic parts, OSC coils, and P.C. \$11,50 PER KIT Board. Power supply 9V D.C

PRESS-A-LIGHT SELF GENERATED FLASHLIGHT

FXCLUSIVE!! \$3.95 ea Model F-179

Never worry about battery, because it has none! Easy to carry in pocket and handy to use. Ideal for emergency light. It generates its own electricity by squeezing grip lever. Put one in your car, boat, camper or home. You may need it some time!

# **ELECTRONIC DUAL** SPEAKER PROTECTOR



Cut off when circuit is shorted or over load to protect your amplifier as well as your speakers. A must for OCL

\$8.75 EA.

# "FISHER" 30 WATT STEREO AMP



Only \$18.50

MAIN AMP (15W x 2) Kit includes 2 pcs. Fisher PA 301 Hybrid IC all electronic parts with PC Board Power supply + 16V DC (not included). Pow band with (KF 1% ± 3dB). Vo age gain 33dB. 20Hz - 20KHz.

### SPACE WAR SOUND **GENERATOR BOARD**



Brand new preassembled module out 6 different selectable space sound with LED light effect. Sounds

include UFO take-off, space gun blast, wave, and space chime. 7 LED on the board will work with the sound. Regulres 9V battery to operate. Speaker not included. SPECIAL \$3.99 EACH SPEAKER \$1.25 EACH

# BEEP BUZZER



Unique surplus %" Dia. piezo ceramic disc on circult board gives a distinct high freq. buzz. Unit contains an I.C., 2 caps, 6 resistors and is already preassembled. Requires 9V battery to operate. SPECIAL 2 FOR \$2.99

# 2 BIT COUNTER, WARBLE **PULSE ALARM BOARD**



This new assembly easily converts to a counter, stop watch, warble and pulse alarm generator by adding a few components. We supply the data and typical applications.
Requires 9V battery to operate.
SPECIAL 2 FOR \$1.99

# **PUSH-BUTTON SWITCH**



N/Dpen Contact Color: Red. White, Blue, Green, Black 3/\$1.00 N/Close also Available 50¢ each LARGE QTY, AVAILABLE



10 pairs — 5 colors Alligator clips on a 22" long lead. Ideal for any testing. \$2,20/pack

### BATTERIES

PK/\$10.00 2 PKS/\$19.00

LLUSTRATED LESS COVER

**NICKEL CADMIUM** BATTERY PACK 'D' SIZE

Output: 3.6 Volts @ 3.0 Amp/Hour. Consists of three each, 1.2 Volt "D" size Nickel Cadmium Cells stacked and plastic film encapsulated. Tabs are provided at each end for elec-trical connections. The individual cells can be cut apart if Rated recharge rate is 30 mA, 14-18 hours. a. x 7" long. New. Shpg. Wt. each pack, 1 lb

# "C" SIZE BATTERY PACK



10 C size nI-cd battery in dng pack gives out 12.5V D.C. 1.8 amp per hour, All fresh code, pull-out from movie cameras. Can be disconneced to use as single c cells. Hard to find \$15.00 per pack of 10 batteries

# NI-CD BATTERY SALE



12V Pack 450 MZ/HR Size 3" x 1" x 2" \$8.00 PER PACK

> 4 AA Pack 450 MA/HR \$3.50 PER PACK

All above batteries are used but late date code and we quarantee to take back all bad ones for exchange.

# **ELECTRONIC PIN BALL** MACHINE



That sounds and plays like the real thing. All units are brand new but without the case. Functions of the game include double flipper control, kicker control, 1-4 players, 3 speed ball control, tilt switch, automatic score, exfra bonus cave and many more. All solid state with LED panel, no moving parts. Requires 9V battery to operate, speaker not included.

A perfect gift for yourself or friends. SPECIAL \$8.99 EACH SPEAKER \$1.25 EACH

# ULTRASONIC SWITCH KIT

Kit includes the Ultra SonIc Transducers, 2 PC Boards for transmitter and receiver. All electronic parts and instructions. Easy to build and a lot of uses such as remote control for TV, garage door, alarm system or counter. Unit operates by 9-12 DC. \$13.50

# COMPLETE TIME MODULE



0.3" digits LCD Clock Module with month and date, hour, minute and seconds. As well as stop watch function!! Battery and back up light is with the module, Size of the module is 1" dia. Ideal for use in auto panel, computer, instrument and many others! \$8.95 EACH and many others!

# SOUND ACTIVATED SWITCH



All parts completed on a PC Board SCR will turn on relay, buzzer or trigger other circuit for 2 - 10 sec. (adjustable). Ideal for use as door alarm, sound controlled toys and many other projects. Supply voltage 4.5V 9V D.C. 2 for \$3.00 2 for \$3.00

# FM WIRELESS MIC KIT



It is not a pack of cigarettes. It is a new FM wireless mic kit! New design PC board fits into a plastic cigarette box (case included). Uses a condensor microphone to allow you have a better response in sound ck-up. Transmits up to 350 ft.! pick-up. Transmits up to 350 ft.! With an LED Indicator to signal the unit is on #FMM2 KIT FORM \$7.95

California in Calif. (includes Mexico & Canada)

# REGULATED DUAL VOLTAGE SUPPLY KIT

±4 30V DC 800 MA adjustable, fully regulated by Fairchild 78MG and 79MG voltage regulator I.C.

Kit includes all electro-nic parts, filter capaci-tors, I.C., heat sinks and P.C. board. heat sinks

\$12.50 PER KIT SPECIAL SALE

AA SIZE NI-CD 4 FOR \$6.00

RECHARGEABLE BATTERIES LIMITED QUANTITY AVAILABLE

### SUB MINIATURE **TOGGLE SWITCH** SAMD 125VAC

OAMP	1231 A.O.
SPDT	\$1.20
SPDT MOMENTARY	\$1.40
DPDT	\$1.80
DPDT MOMENTARY	\$1.80
DPDT (CENTER OFF)	\$2.20
3PDT	\$2.20
3PDT (CENTER OFF)	\$2.50
4PDT	\$2.80
4PDT (CENTER OFF)	\$3.80

# POWER SUPPLY KIT

0-30V D.C. REGULATED Uses UA723 and ZN3055 Power TR output can be adjusted from 0-30V, 2 AMP. Complete with PC board and all electronic parts Transformer for Power Supply, 2 AMP 24V x 2 \$8.50



0-30 Power Supply \$10.50 each

# I.C. TEST CLIPS Same as the E-Z clips \$2.75

\$2.75 With 20" Long Leads In Black and Red Colors per pair

# SOUND GENERATOR I.C.

Creates almost any type of sound — gun shot, explosion, train, car crash, star war, birds, organ ext. A built-in audio amplifler provides high level output. Operates from one 9V battery, 28 pin dip; we supply the datas. \$2.90 EACH

### ELECTRONIC **SWITCH KIT**

CONDENSER TYPE Touch On Touch Off uses 7473 I.C. and 12V relay \$5.50 each



# 1 WATT AUDIO AMP/

parts are pre-assembled on a i PC Board. Supply Voltage 6 9V D.C. SPECIAL PRICE \$1.95 ea.



# LOW TIM DC STEREO PRE-AMP KIT TA-10 20

Incorporates brand-new D.C. design that gives a frequency response from OHz — 100KHz ±0.5dB! frequency response from OHz — 100KHz ±0.5dB! Added features like tone defeat and loudness control let you tailor your own frequency supplies to eli-minate power fluctuation!

Specifications: • T.H.D. less than .005% • T.I.M. less than .005% • Frequency response: DC to 100KHz ±0.5dB • RIAA deviation: ±0.2dB • S/N ratio: bet-±0.508 • RIAA deviation: ±0.208 • 3/4 ratio. ±0.208 • 3/4 ratio. ±0.208 • Sensitivity: Phono 2MV 47K/Aux. 100MV 100K • Output level: 1.3V • Max. output: 15V • Tone control: bass ±10dB @ 50Hz/treble ±10dB @ 15Hz • Power supply: ±24 D.C. @ 0.5A Kit comes with regulated power supply, all you need is a 48V C.T. transformer @ 0.5A

**ONLY \$44.50** \$4.50 ea.



# SOLID STATE **ELECTRONIC BUZZER**

Mini size 1" x ¾" x ¾" Supply voltage 1.5V - 12V Ideal for Alarm or Tone Indicator





# FORMULA INTERNATIONAL

12603 CRENSHAW BLVD., HAWTHORNE, CA 90250 PHONE: (213) 973-1921 + (213) 679-5162

SHIPPING Under \$50.00 For Detailed Catalogue um Order \$10.00/Calif. Residents Add 6% Sales Tax.
Orders Accepted on Visa or MC ONLY, NO C.O. 0./Store Hours 10-7 Mon. thru Sat.

NOVEMBER 1980

Top quality AC-DC cassette recorder, modified to provide 5 continuous hours of recording and playback of true fidelity, distortion-free sound on each side of cassette for a total of 10 hours. Unit has many special built-in fea. tures. TDK D-C180 cassette supplied.



ONLY :\$125.00 \*

# PHONE RECORDING ADAPTER

Record incoming and outgoing calls automatically with this all solid state unit connected to your telephone jack and tape recorder. Starts recording when phone is lifted. Stops when you hang up, making a permanent record. Easily installed. No monthly charges. \$24,50\* FCC APPROVED



VOX VOICE ACTIVATED CONTROL SWITCH

Solid state. Self contained, Excellent adjustable sensitivity. Voices or other sounds activate and control recorder. Uses recorder mike or remote mike.

21/4 x 13/4 x 3/4"

\$24.95\*

Phone call Adapter \$24.50°, VOX \$24.95°, (\* plus \$1.00 ea. shipping & handling), 10 hr. Recorder \$125.00° (\* plus \$4.00 shipping & handling). California residents add tax. Mail Order, VISA, M/C, cod's okay, quantity discounts available. Money back guar. Free data

AMC SALES, Dept. 19 9335 Lubec St., Box 928 Downey, CA 90241, Phone (213) 869-8519

CIRCLE 4 ON FREE INFORMATION CARD

You come out ahead with our specials ... just look at these great prices and stock up your lab!

SOLDERTAIL 8 pin 100/\$5,95 14, 16, & 18 pin 50/\$4,95 SOCKETS 20 pin 40/\$4,95 24, 28 pin 30/\$4,95 40 pin 20/\$4.95

# **SEMICONDUCTORS**

Gen purp signal diodes 50/\$2 GT5306 NPN darlington 100/\$8,95 NPN slm 2N3904 100/\$7.95 PNP sim 2N3906 100/\$8.95 4N28 opto-isol. 5/\$2 SN76477 sound IC 1/\$2.50 MA1003 12V DC clock module \$14.95

# **16K DYNAMIC RAM 8/\$39!**

Expand memory in TRS-80 -l and -ll, as well as machines made by Apple, Exidy, Heath H89, newer PETs, etc. Low power, high speed (4 MHz). Add \$3 for 2 dip shunts plus TRS-80 conversion instructions

# DC ROBOT MOTOR

DC fractional horsepower motor runs on about 1 to 5V. Not a serve motor by any means, but good for experimenting with robots, toys, games, etc. 10/\$2.95

REE CATALOGUE: Find out more about our product line.

TREMS: Call resident print out more about our product line. TREMS: Call res add lax. Allow 5% for shipping, excess re-funded, Orders under \$15 add \$1 handling, VISA\*Mastercard\* orders (825 min) call (415) \$24-248. 2 Are. Please Includ-street address for UPS delivery, Sale prices good through cover-month of magazine, other prices subject to change without hotice.



CIRCLE 8 ON FREE INFORMATION CARD

Quality Electronics For Less!



# SELECTABLE VOLTAGE **SOLAR PANEL**

# UNIQUE!

- Snap-On Reflectors
- 1st Multiple Yoltage Solar Power Supply!
- Excellent Battery Substitute
   3, 6, or 9 VDC @ 50 mA!

Cet. No. 92CU6413

Cet. No. 22CU6413

Attractilye 4'x 5'n x 5'n black plastic case houses 24 creacent shaped silicon silvers, arranged under a plastic faceplate consisting of 100s of bubble maphies which enhance the lond in the companies of the constant of the constant of the companies of the constant of

Send For Our FREE Catalog Today!

Featuring the Largest Selection and the Lowest Prices on a wide variety of quality electronic products, including: Computer Peripherals, Solar Devices, Speakers, Audio Equipment, and much much more! Take advantage of our 25 years as America's foremost supplier of discount electronics



For Faster Service Order By Phone 1-617-245-3828



Poly Pake COMPLETE COUPON AND MAIL TO-POI PARS
P.O. BOX 942, RE 11 SOUTH LYNNFIELD, MA. 01940
Send me \_\_\_\_\_Soler Panels @ \$18.88 ea.
Plus \$3 each for Postage & Handling ADDRESS

STATE Enclosed is CHECK, MONEY ORDER Charge my MASTERCARD TVISA

Send me your FREE catalog

EXP. DATE

FLASHING L.E.D. Litronix FRL-4403 diffused red fed with built

T t % package -pulse rate 3hz a: 5v 20 ma.

2 for \$1.70

AXIAL ELECTROLYTIC CAPACITORS

8,000 MFD 15VDC \$1,50 ea 37/6" long x 1-1/16" diameter 500 MFD, 100 VDC \$1,00 ea 2-11/16" long a 1" diameter 4.700 MFD 16 VDC 2 for \$1.50

DUAL 50K SLIDE POT



knobs for slide pots 20s each

50K SLIDE POT 75e Each audio taper Pots 20¢ each

● 3-1/2 inch long ● 2-3/4 inch s **TRANSFORMERS** 115 volt primaries



VOLTS # 200MA 6 VOLTS @ 250MA. 12.6 VOLTS C.T. @ 250MA. 12.6 VOLTS C.T. @ 1 AMP. 12.6 VOLTS C.T. @ 1 AMP. 16.5 VOLTS @ 3 AMP

ALL ARE BRAND NEV 1,700 MFD. 150 VDC \$2.0 2½ in. dia. x 4½ in. 3,000 MFD.

**COMPUTER GRADE** 

CAPACITORS

150 VDC. \$2.00 3 In. dla, x 41/2 In. \$2.50

6,400 MFD. 60 VDC. 1-3/8 in, dla, x 4 1/4 in 22,000 MFD, 15 VDC. 2 in, dia, x 2 1/2 in. 22,000 MFD. 50 VDC 3 in. dis. x 4 1/2 in. \$3.50

CLAMPS TO FIT CAPACITORS SOC OR

# POTTER BRUMFIELD

\$1.50 each

specify coil voltage LARGE QUANTITIES AVAILABLE 22/44 EDGEBOARD CONNECTOR TIN SOLDERTAIL .156"# .200"

LARGE QUANTITIES AVAILABLE \$1.35 each 10 for \$12.50

PHOTO — FLASH CAPACITOR 1100 MFD 330 VOLTS

34"x1%" \$1.50 Each 3x5" OAKTRON

SPEAKER
3 Qz. Magnel
8 OMM Impedance
\$2.50 each
LARGE QUANTITIES AVAILABLE

# ALL ELECTRONICS CORP.

905 S. Vermont Ave. SEND FOR OUR FREE CATALOG Los Angeles, CA 90006

(213) 380-8000

Store & Warehouse Hours 9 AM - 5 PM Monday thru Friday Saturday 10 AM - 3 PM

- Ouantities Limited
  Min. Order \$10.00
  Add \$2.00
  Shipping USA
  Calif. Res. Add 6 % · Prompt Shipping

CIRCLE 69 ON FREE INFORMATION CARD

# **ECTRONICS** CATALOG!

Over 1,500,000 Parts in Stock!

- No minimum order
- Volume discounts
- Orders shipped same day

100% money-back guarantee Phone orders accepted

We carry semiconductors capacitors, resistors, switches, potentiometers, transformers, hardware, and much, much more.

WRITE OR CALL TODAY for your FREE CAL WEST catalog! Collect Calls Accepted!

(213) 889-2209

Mastercharge

Bankamericard

CAL WEST

31320 Via Colinas, Suite 105 Westlake Village, CA 91361

CIRCLE 79 ON FREE INFORMATION CARD

ACCT. #

......

. Floating or Gradual Output Indicating

Kit Includes transistors, leds, capacitors, resistors, PC Board, and silk screened metal front panel



# DATA PRECISION TEMPERATURE METER

- Wide-Ranging −65°C to +150°C -85° f to 302° F
- Accurate ±0.4°C/±0.7°F
- Fast Assends to 99% of inal change in reading
- Versatife switch-selectable resolution (0.1° or 1°) and degrees C or F.

\$189.00

Т		XAI			x8-2203CP	1.18	.94	.79	
		AAI			XR-2204CP	1.18	.94	79	
		1-24	28up	100un	XR-2205CP	4.22	3.38	2.81	
	KR-DB2 CP	\$ 1.39			XR-2207CP	3.28	2.63	2.19	
	X8-083CP	1.50		1.00	XB-2208CP	2.79		1.86	
	XR-084CP	1.99		1.33	XR-2209CP	2.63		1.75	
	XR-094CP	1,74		1.16	X8-2211CP	4.93		3.29	
	XR-095 CP	1.74		1.16	XR-2212CP	4.31	3,45	2.88	
	XR-098CP	1.74		1.16	XR-2216CP	3.21	2.57	2.14	
	XR-246P	2.61		1.74	XR-2228CP	2.79		1.88	
	XR-346CP	1.95	1.58		XR-2240CP	1.99	1 59	1.33	
	X8-346-2CP	1.95	1.56		X8-2242CP	1.91	1.53	1.27	
	XR-205 CN	6.00	4.80	4.00	XR-2271 CP	1.16	.93	.78	
	XR-210CN	4.22	3,38		XR-2272CP	1.16	.93	.78	
	X8-215 CN	4.22			XR-2276CP	1.99	1.59	1.33	
	XR-C240	10.22	8.18	6.81	XR-2284CP	3.66	2 93	2.44	
40	XR-C262	9,28	7.43	6.19	XR-2288CP	B 72	6 98	5.81	
4	XR-C277	8.06	6.45	5,36	XR-2524P	4.03	3 22	2.69	
	XR-320P	1,39	1.11	93	XR-2558CP	2,14	1.71	1,43	
	XR-555CP	.64	.51	,43	XR-2567CP	1.88	1 50	1 25	
	XR-L555CP	1.11	.89	.74	XR-3403CP	1.20	.98	80	
	XR-556CP	.96	.77	.64	XR-3524CP	3 1 1	2 49	207	
	XR-L556CP	1 89	1.51	1_26	XR-4136CP	1.24	99	.83	
	XR-55BCP	2.01	1.61	1.34	XR4151CP	1.29	1,03	86	
	XR-559CP	2.01	1.61	1.34	XR-4195CP	1.37	1.10	.91	
	XR-567CP	1,18	.94	79	XR-4212CP	1.28	1.02	.85	
	XR-L567CP	1.13	.90	.75	XR-4558CP	.79	.63	.53	
	XR-1458CP	84	.67	.56	XR-4741CP	1.29	1 03	.86	
	XR-1468CN	2.57	2.06	1.71	XR-6533P	2.42	1,94	1.61	
	XR-1488P	1.09	.87	.73	XR-5533AP	3,13	2.50	2 09	
	XR-1489AP	1,09	.87	.73	XR-5534CP	1,99	1.59	1,33	
	XR-1524M	13.93	11.14	9.29	XR-5534ACP	2.64	2,11	1.76	
	XR-1568N	3 36	2,69		XR-6118P	2.25	1.80		
	XR-2200CP	1,18	.94	.79	XR-6128P	2,25	1.80	1.50	
	XR-2201CP	1,18	94	.79	XA-BO3BCP	3.75	3 00		
	VB 3303CB	1.10	0.4	7.0	VB-13400CB	1 0 2	1.44	1 21	

MITEL -	– Sl	JPER CN	105
M074SC137AE	\$5,16	MD745C374A8	\$7.2
MD74SC138AE	6.16	M074SC533AE	7.23
MD74SC139AE	5.16	M074SC534A8	7.2
MD745C237AE	5.16	M0745C540A8	6.91
MD745C238AE	5.16	MD745C541A8	5.91
MD24SC239AE	5,16	MD745C563A6	7.23
MD74SC240AE	5.91	MD745C564A8	7.23
MD74SC241 AE	5.91	M074SC573AE	7.23
MD74 SC244 AE	5.91	MD745C574AE	7.2

MD74SC373AE 7 23		
MITEL		TONE RING!
KEYPAO PULSE OIALER		MLB204AE
MT4320AF	\$14.50	MLB205AE
MT4322AE	14.50	7- SEGMENT
M14325AE	12:04	ORIVER/LAT
MT4326AE	12,04	MD40558E
B a 4 LATCHING ANALOG		MD40568E
SWITCH ARRAY		QUAG LV-HV
MT8804AE	\$14.45	MD4104BE
MT8804BE	19.50	7-SEGMENT
DTMF OIGITAL OECODER	S	DECODER/D
MTBB2OAE	\$22.40	MD4368BE
MTBBBOAE	20.15	M043118E
MT8862AE	22.40	MD45118E
MT8863AE	22.40	30-SEGMEN
DTMF FILTER		M04330BE
MT8865AE	\$29.85	32-SEGMEN
HYBRID DTMF RECEIVER	OECODER	MD43328E

		-
	TONE RINGER	
	MLB204AE	\$4,20
	MLB205AE	4.20
	7- SEGMENT LCO OECOOER/	
	ORIVER/LATCH	
Į	MD40558E	\$4.10
	MD40568E	\$4.10
ļ	QUAG LV-HV TRANSLATOR	
ł	MD4104BE	\$4.46
	7-SEGMENT, HEXAGECIMAL	LEO
	DECODER/DRIVER	
	MD4368BE	\$3,42
	MO43118E	3.44
	MD45118E	2.48
	30-SEGMENT LCO ORIVER	
	M04330BE	\$6.70
	32-SEGMENT LCO DRIVER	7
	MD43328E	\$6.84
	OCTAL BUS TRANSCEIVER	
	99 1142 1140 11111111111111111111111111111	

**EPROM** 5990

**EPROM** 

\$1680

2708

MH88210 MH88205	TMF RI	CEIVE	8	DER 98 00 86.00	oc	43328 TAL B 74C24	US TRA	NSCEIV	\$6.8 ER \$6.7		A28G A38G A40G	1.	01 41 55		.99 1.39 1,53	.98 1,38 1.52		1 200Ω 11 115KΩ 20K			
CI	LIC	ON				1-24	25 up	100up		1-24	25up	100up			1-24	26up	100up		1-24		100up
31	LIC	OIA		SG340-0			1,70	1,45	SG1468N	1.90	1,45	1,25		3549M	2.20	1.70		SG7824C&	2.20	1.70	1,45
CE	NE	DAI	1	SG 340-0			1.70	1.45	SG148BJ	2.10	1,60	1,40		3627J	4:00	3.10	2,65	SG7824CP	1,30	1.00	86
GE	IAE	DA	_	5G340-0			1.00	.85	SG1488N	1,70	1.30	1.15		3629T	3.00	2.30		SG 7905 CT	3.00	2.30	2.00
	1-24		100up	5G340-0			1.70	1,45	SG1489J	2.10	1.80	1,40		30187	1 80	1.40	1,20	SG 7905 CK	3.60	2,75	2.40
5G300T \$	3.00 1	2.30	5 2.00	5G340-0			1,70	1,45	5G1489N	1.70	1.30	1.15		3818AT	2,40	1,85	1,60	SG 7905 CP	1.70	1,30	1.15
5G300N	2.70	2.05	1.60	SG340-0			1.00	85	\$61489AJ	2 30	1,75	1.55		3821N	1.50	1.15	1.00	SG7905_2CT	3.00	2 30	2.00
5G301AT	1.30	1.00	85	SG340-0			1.70	1,45	SG1489AN	1.90	1,45	1.25		38227	1.90	1,45	1.25	SG7905_2CK	3 60	2,75	2.40
SG 301 AN	1.25	95	.80	SG340-0			1.70	1,45	SG1495N	1,90	1.45	1,25		3822N	1.60	1.25	1.05	SG7905_2CP	1.70	1.30	1.15
SG 301 AM	90	.70	.80	SG340-0			1.00	85	SG14961	1.80	1,40	1.20		3823N	1.80	1,40	1.20	SG7908C7	3.00	230	2.00
SG 302T	3 50	2.70	2.35	SG340-1			1.70	1,45	SG1496N	1,50	1.15	1.00		3851J	4.70	3,60	3.15	SG7908CK	3.60	2.75	2,40
5G302M	2 50	1.90	1.65	SG340-1			1.70	1,45	5G2003J	3.00	2 30	2.00		3852J	4,70	3.60	3.15	SG7908Cl <sup>2</sup>	1.70	1 30	1.15
SG 305T	2.20	1.70	1,45	SG340-1			1.00	85	SG3045J	1.70	1.30	1.15		3853J	4,70	3,60	3.15	5G7912C*	3.00	2.30	2.00
5G305 AT	4.00	3.10	2.85	5G340+1			1.70	1.45	SG3048N	1.30	1.00	85		3896N	1.10	.85	.75	5G 7912CK	3 60	2.76	2.40
SG305 M	1.50	1.15	1.00	5G340-1			1,70	1,45	5G305BJ	3 50	2.70	2,,35		4136CN	2.10	1.80	1,40	567912C <sup>®</sup>	1.70	1 30	1.15
SG307T	1,30	1.00	.85	SG340+1			1.00	85	5G3059N	2.50	1.90	1.65		4194J	5.50	4.25	3.65	SG 7915C1	3 00	2.30	2 00
SG307M	1.00	.75	.65	\$6340+1			1,70	- 1,45	SG3079N	1 80	1.40	1.20		4194CJ	4 00	3.10	2.85	SG7915CX	3.60	2.75	2.40
SG308T	1.70	1.30	1.15	5G340-1			1.70	1.45	\$G3081N	1 60	1.25	1 05		4250T	5.50	4.25	3.85	SG 7915CP	1.70	1 30	1.15
5G308M	1.20	90	80	SG340-1	18P	1.30	1.00	.85	SG3082N	1.60	1.25	1.05		4250CT	2.80	2.00	1.75	SG 7918CT	3.00	2.30	3.00
SG308AT	4.00	3.10	2.85	SG340-2			1.70	1.45	\$G3063N	1.70	1.30	1.15		4250CM	2.10	1,60	1.40	SG7918CK	3.60	2 75	2,40
SG308 AM	3.00	2.30	2.00	SG340-2			1.70	1.45	SG31187	2 50	1.90	1.85		4501T	2.95	2.25	1.95	567918CP	1.70	1,30	1.15
SG309T	1.90	1.45	1.25	56340-			1,00	.85	\$G3118M	1,70	1 30	1.15		4501N	2.95	2.25	1.95	SG7920C1	3.00	2.30	2.00
SG 309 K	2.30	1.75	1.55	5G340-2	24 T	2.20	1.70	1,45	\$G3118AT	8.00	3.85	3.35		GIIBN	4.30	3.30	2.85	SG 7920CK	3.60	2.75	2,40
SG310T	2.70	2.05	1.80	SG 340-2	24K	2,20	1.70	1.45	SG311BAM		2.70	2 35		7520N	2 50	1.90	1,65	SG 7920CP	1.70	1 30	1,15
SG310M	2,20	1.70	1,45	5G340-2	24 P		1.00	85	SG3146N	1.40	1,05	95		7521N	2.00	1.65	1.35	SG 751 38 J	4.70	3.60	3.15
SG311T	2.10	1,60	1,40	5G 350 K		8.00	6,15	5.35	SG3183N	2.30	1.75	1.85		7522N	2.50	1.90	1,65	SG 751 38 N	3.50	2.70	2.39
SG311M	1.50	1.15	1.00	\$G353-	510	7.50	6.75	5 00	SG3217T	1 90	1,45	1.25		7123N	2.00	1.55	1.35	SG75154J	3.50	2.70	2.3!
SG317T	2.80	2.15	1 85	SG353-		7,50	5.75	5.00	5G3260T	2.90	2.26	1.95		7524N	2.50	1.90	1.65	SG 75154 N	2.50	1.90	1,69
5G317K	3.20	2.45	2.15	SG353-	12K	7.50	5,75	5.00	SG3250M	2.10	1.60	1.40		7525N	2.00	1.55	1,35	SG 75325 J	3.50	2.70	2.38
5G317P	2.00	1.65	1.35	SG353-	161	7.50	8.75	5.00	\$G3252J	6.50	4.25	3.65		7\$28N	2.50	1.90	1.65	SG75325 V	2.50	1.90	1.65
SG 320-05 T	3.00	2.30	2.00	SG353-	BK.	1.50	5.75	5.00	SG3253J	750	5.75	5.00		7129N	2.00	1.55	1.35	5G754508N	1.60	1.25	1.05
SG320-05K	3.60	2.75	2.40	5G353L	1 1	10.00	7.70	6.65	SG3302J	2.50	1.90	1.65		71.34N	2 50	1.90	1.65	SG754518M	1.60	1.25	1.08
SG320-05P		1 30	1 15	SG5550	T	1.60	1.25	1 05	SG3302N	2.10	1.60	1,40		7135N	2.00	1.55	1.35	SG75452BM	1.60	1.25	1.05
SG320-5.21	3.00	2,30	2.00	SG\$550	N/I	1,00	.76	65	\$G3401T	2.70	2.05	1.80		7538N	2,50	1.90	1.65	SG754538M	1.60	1.25	1.05
SG320-5,21	3.60	2.75	2,40	SG5860	Pil	1,40	1.05	95	\$G3401N	2.50	1.90	1,65		7639N	2.00	1.55	1.35	SG754548M	1.60	1.25	1.05
SG320-5,21	1.70	1,30	1.15	\$G7100		1,60	1,25	1.05	5G3402T	3.20	2.45	2.15		7H05CT	2.20	1.70	1,45	SG75460N	1 80	1.40	1,20
SG320-08T	3.00	2.30	2 00	567100		1,20	.90	.BG	5G3402N	3.00	2 30	2 00		71105CK	2.20	1.70	1,45	SG75461M	1.80	1.40	1,20
SG320-08K	3.60	2.75	2.40	SG7110		1.80	1,40	1.20	SG 3423 M	2,70	2 05	1,80		7005CP	1,30	1.00	85	SG75462M	1 BO	1,40	1.20
SG320-08P	1.70	1.30	1.15	SG7110		1 30	1.00	.85	5G3423AM		3.90	3.40		7:306CT	2.20	1.70	1,45	SG75463M	1 BO	1,40	1,20
SG320-12T		2 30	2,00	SG7230		1.60	1.25	1,05	SG3501AT	5.90	4 55	3.95		7/806CK	2.20	1.70	1,45	SG75464M	1 80	1,40	1.20
5G320-12K	3.60	2.75	2.40	5G7230		1.20	.90	80	SG3501AN	5.85	4.50	3.90		7806CP	1.30	1.00	,85	SM600	6.80	5.25	4.00
SG320-12P	1.70	1 30	1,15	SG 733 C		1 50	1.15	1.00	SG 3502 N	6.85	4,50	3 90		7508CT	2.20	1.70	1,45	SM601	7.70	5.90	4.50
SG320-15T	3.00	2.30	2 00	5G7330		1.70	1,30	1.15	SG3503T	2 60	2 00	1.75		7.908CK	2.20	1.70	1,45	SM610	6,40	4.90	3.76
SG320-15K	3.60	2.75	2,40	SG7410		1.00	.75	.65	SG3503M	2.20	1,70	1.45		7808CP	1,30	1.00	85	SM611	7.30	5,60	4.30
SG320-15P		1,30	1.15	SG7410		1 10	.85	.75	SG3511T	2.50	1.90	1.65		7812CT	2,20	1.70	1,45	SM625	13.60	10.45	B 00
SG320-18T		2.30	2.00	SG 7410		1.50	1.15	1.00	SG3523AY	9.00	6,95	6 00		7812CK	2.20	1.70	1,45	SM626	15,40	11.85	9,01
5G320-18K	3 60	2.75	2.40	SG 7415		1.90	1,45	1.25	SG3523V	4 20	3.25	2 80		7812CP	1 30	1.00	.85	SM635	12.70	9,75	7,45
SG320-18P		1.30	1.15	SG7415			1.15	1.00	SG3524N	5 00	3.85	3.35		7815CT	2.20	1.70	1,45	SM636	14.60	11,25	8.55
SC 320-20T		2.30	2.00	\$G7470		1 90	1.45	1.25	SG3525AJ		8 60	7,45		7815CK	2.20	1,70	1,45	SM645	15.60	12,00	9,11
SG 3 26 20 K	3.60	2.75	2.40	SG 7476	T	2.20	1.70	1.45	SG3526J	21.20	16,30	14,10	1 SG	7915CP	1.30	1,00	.85	SM646	17.70	13,60	10.40

# The Link Kit. . .for exploring the advantages of FIBER OPTICS.

# from MOTOROLA



- provides an optical link capable of x-mitting data at NRZ rate to 20 mb/s
- allows familiarity with fiber optics while experimenting with actual circuits & systems
- equations and examples
- Illustrates general applications of fiber optics

Only....\$99.00

# HYBRID AUDIO POWER AMPLIFIERS



P/N SI-1010G(10W) \$ 6.95 TR10 \$ 7.90 SI-1020G(20W) \$13.95 A-SI-B(Socket for above)

SI-1030G(30W) \$19.00 TR30 \$12.90 TR50 \$17.90 \$1-1050G(50W) \$27.80 A-SI-10(Socket for above) mer can power two audio ar

# Intersil LED or LCD 31/2 DIGIT PANEL METER KITS

BUILD A WORKING DPM IN 1/2 HOUR WITH THESE COMPLETE EVALUATION KITS Test these new parts for yourself with Interait's lov cost prototyping kits, complete with A/D converter and LCD display (7106) or LED display (7107). Kris provide all materials, incl PC board, for a functioning panel meter ICL7106EV (LCD) ... \$28.78



WIRE WRAP Level 3

# SOCKETS

A10WG A14WG A18WG A18WG A20WG A22WG A24WG A28WG A36WG A40WG TIN

# Standard

1-24	25up	50up	100up
\$ 30	\$ .29	\$ ,28	\$ .27
.36	.35	.34	33
.38	37	.36	.35
,44	.43	.42	,41
.72	.71	.70	.69
.52	.51	.60	.49
.7B	37	.76	.75
83	82	81	60
1.08	1.07	1.06	1.05
	\$ 30 .36 .38 .44 .72 .52 .78 .83	1.24 25up \$ 30 \$ .25 .36 .35 .38 .37 .44 .31 .72 .71 .52 .51 .78 .37 .83 .82	.38 37 .36 .44 .83 .42 .72 .21 .70 .52 .51 .60 .78 .27 .76 .83 .82 .81



	1-24	25up	SOUP	TOOUD
ABZT-TT	\$ .17	\$ .16		
A14ZT-TI	-20	.19	.18	.12
A16ZT-TI	22	.21	20	.19
A18ZT-TI	.29	28	.27	.26
A20ZT-TI	33	32	.31	.30
A22ZT-TI	36	35	34	.33
A242T-TI	.37	36	.35	34
A28 ZT - T1	.43	.42	,41	.60
A40ZT-TI	.46	.45	,44	.43
GOLO				
	1-24	2hup	50 up	100up
A8G	\$ .38	\$ 37	\$ ,36	\$ .35
A14G	.85	54	.53	52
A16G	.83	.82	.81	.80
AIBG	,69	.68	.67	.86
A22G	,81	.80	.79	.78
A24 G	91	.90	.89	8.8

# 1% METAL FILM RESISTORS 10 for \$1.95

# Capacitance Meter

- Easy to use plug in capacitor, push range button and read the value to 0.1% 0.5 in. Gipuid crystal display 6.5 in. Gipuid crystal display 9. Eaclusive "Acharge/Avolt" measurement circuit (patent pending) holds: 20.1% basic accuracy for a full year. 9 Ipu to 200 hrs operation on standard 94 values 8.8 asaty pushbutton ranges cover 0.1pf 1999 microfarads. 9. Best of all H's easy on the budget only

MODEL 938 \$179

# Power Supplies from ADTECH POWER







Litro	nix	DL-707R DL-721	440 3	10 265	FRE-4403		75 .65
EI CI OI	1174	DL-722			IRL-60		60 .52
		DL-727		10 265			46 ,40
1 99 1	100up 1000up	DL-728		.10 2.65			46 ,40
IL-1 5 1 02 S		DL-746		30 2.00			46 ,40
IL-5 1 1 3	02 72	DL-747		.30 2.00			46 .40
IL-12 '98	70 .61	DL-750		.30 2 00			40 .32
1L-15 98	.70 .61	Dt-1415	30:00 25	0022 50	RL50		21 .17
11.16 1 07	75 .65	DL-7750		.60 1 30			21 .17
IL-74 96	.68 59	DL-7751		.60 1,30			20 .18
ILD-74 1,96	1.36 1.20	OL-7756		.60 1.30			25 .21
ILQ-74 412	2.89 2,52	DL-7760	1.85 1	.60 1,30	RL5064-2	33	23 20
4N25 98	71 .61	_		_		_	
4N26 .98	.71 .61	DEC.	TIFIE	29	114935	200V	.53
4N27 .90	.65 .57				1N4336	400V	.57
4N2B .78	.58 .51	MOTOR	DLA 6 AN	AP	1 N4937	600V	64
4N32 1.58	1.13 98	MR750	50V	\$ .84	1 AMP		
4N33 7.63	1.18 1.03	M8751	100V		1 N4301	50V	12/1.00
		MR 752	200V			100V	12/1 00
DISPLAY®		MR754	400 V			200V	12/1 00
DL-10 \$ 9.00	7.50 6 30	MR756	600V			400V	12/1.00
DL-10A 6 30	5.25 4.65	MR758	800 V			600V	10/1.00
OL-101 9.00		MR760	1000V	3.21		800V	10/1,00
DL500 7.45	1.15 95	MOTORO				000V	10/1 00
DL-507 '.45	1.15 .95	HIGH VO			35 AMP		
DL-521 3.70	2 60 2.25	MR250-1	1000V		1N1183	50 V	\$1,60
DL522 3.70	2.60 2.25	MR250-2			1N1184	100V	1.70
DL-527 3.70		MR250-3			1N1185	150V	1.80
DL528 3.70		MR250-4			1N1186	200V	2,10
DL-7D1 2.34		MR250-5			1N1187	300V	2.90
Oc.702 2:34	1 80 1.50	1 AMP F				400V	3.00
DL-704 334	1 80 1.50	1 N4933	50V		1N1189	500V	4.40
DL-707 2.34	1.80 1.50	1N4934	100V	,46	1N1190	600V	6.80
MOTOROLA	IMCRAOR	1.50	IMC3325		2 to IMDA	808	13.97

DL528 3.1			MH320-4				2,10
DL-7D1 2.3			MR250-5		OB 1 N11		2.90
OL-702 20				ST RECOVE			3.00
DL-704 U.S			1 N4933	50V \$ .			4.40
DL-707 1.	14 1	.80 1.50	1N4934	100V .	46  1 N1 1	90 600V	6.80
MOTORO	LA	MC840P	1.50	MC3325P	2.10	MDA806	13.97
		MC8481.	3.17	MC3340P	2,10	MDA920-A2	2.61
MBD101 MC78L05CP	\$ 73	MC857L	2,46	MC3340P MC3360P MC3408L	2.10	MDA920-A3	3.02
MC78L05CP	57	MC857P	1.50	MC340BL	3,55	MDA920-44	3.60
MC78L12CP	.57	MCB62L	2.27	MC3416L	31,42		
MC78L15CP				MC3423P1			
MC78L24CP				MC3438L			
MC78MO5CT							
MC78MOSCT				MC4024P			
MC78MOSET	1 75	MC1350P	1,44	MC4026P	3.05	MDA1201	
MC78M12CT	1 75	MC1355P	2.10	MC4044P	5 7 5	MDA1202	8.87
MC78M12CT MC78M15CT MC78M18CT	1.75	MC1358P	1,91	MC4558NCP	1 3.18	MDA1204	10.08
MC78M18CT	1 75	MC1364P	2 01	MC7805CT	1.75	MDA1206	11.66
MC78M24ET	1.75	MC1322P	6.48	MC7812CT	1.75	MDA2500	4.06
MC79LD5CP				MC7902CT		MDA2501	
MC79L12CP							
MC 79 L15 CP						MDA2504	4.58
MC79L24CP		MC1408LB		MC8311P			4.46
MC681P	1,91	MC1408L7 MC1408L8	4.75	MC9819P	2,73	MDA3501	4.58
MC663P MC664P MC685P	3.20	MC1408LB	6.55	MC14490VP	4,23	MDA3502	471
MC664P	320	MC1439L	4.62	MCM6674P			4.83
MC685P	191			MCR103	.79	MDA3506	6.62
MC667P		MC1455P1		MONTOOA	1.65		7,88
MC568P		MC1458P1			2 03	MDA3510	10.06
MC680P		MC1488L		MDA108A	2,67	MJE340	1.57
MC684P		MC1489L		MDA200		MJE3055T	
MCB3OL	2.27	MC1489AL	1,89	MDA202	2.03	MJE3439	1.32
MC832L	2.27	MC1494L	8 5 3	MOA204	2.17	MOC3010	
MC833P \$	1 36	MC1496G	2.07	MDA210	3.30	M003011	2.85
MC835L				MDA800	7.82	MOC3020	3 15
MC836P	1 50	MC1808P	1 36	MDA801	8.66	MOC3021	3 52
MC839L	5.88	MC1809P	1 36	MDA802	9.50	MPF102	66
MC839₽	3.56	MC30621	5 25	MDA804	11.17	MV209	1.13

# MICROPROCESSOR COMPONENTS 100up \$2.55 P2114L 5-60 CRT CONTROLLER 5037P \$39.50



	our charge card num per and expiration d		(213) 641-4064
TUCSON 8518 E Brostwey Tucson AZ 85711 (802) 405 2348	CULVER CITY 11090 setterson Bivil Slover City CA 90230 12131 300-3665	SANTA ANA 1300 E Ellinger Ava Sente Ana CA 92705 (714) 547,8424	PORTLAND 1125 N E 82nd Ave Fortland OR 87220 18039 284-8841
CAMADA B C ANCRONA 5654 F-400 St Vancauve: B C V5W2 V6 1806) 324-0707	SUNNYVALE 1054 E. Eli Camino Repi Sunnyupie, CA 8408 7 1460 243-4121	ATLANTA 3330 Fiedmont Rd. In I Atlanta, GA 30305 14041-263-7100	HOUSTON 2649 Richmond Houston, TX 77098 17131 529-3469

# Why Wait for Mail Order Delivery? Make The Shack® Your Parts Place!

# **Dual Gate MOSFET**

**NEW!** 

TO-72



High performance at a low price! RF amp, mixer or oscillator to 450 MHz. Low noise — ideal for the converter you're planning. Vps: 27V. Diss.: 360 mW. 276-2045



# Computer Connectors and Ribbon Cables

Mounts on perfboard with .100x .100' centers. Polarized. 276-1556 B 20-Pin Cable Connector. Reusable insulation-displacement type. Mates with above. 276-1557 © 40-Pin Card Edge Connector. Insulation-displacement type. Mounts at ends or along cable. 276-1558 . . . 5,9

278-770 40-Conductor Ribbon Cable, 5 ft. E DBM 25 Connector, Insulation-

Digital Logic Probe

A 20-Pin Header with Ejectors.

D 20-Conductor Ribbon Cable, 5 ft.

displacement type, mounts on end or along cable. 276-1559

Detects one-shot, low rep rate pulses scopes may miss (up to 1.5 MHz). Detects logic levels high, low or pulsed. with a minimum detectable pulse width of 300 nanoseconds. Features an easyto-interpret 3-LED readout, built-in overvoltage and reverse-polarity protection. Powered from circuit un-

der test. 63/8x3/4x13/16 22-300 26.95

36" Power Leads

· Illustrated Manual



**NEW!** 

# 16K Dynamic RAM

Type MM5290-055/4116. For microprocessor projects. 16,384x1 bits in 16-pin DIP. Access time: 250 nanoseconds. 1 millisecond refresh. Requires +5. +12. -5VDC. TTL compatible. 276-2505

# VMOS Power FETs

A VN10KM. Fast switching time, hi-Z Input. Ideal for TTLor CMOS-to-high current interface, 1W, TO-92 case 276-2070 . . 1,59

B VN67AF Great for RF amps and power switching. 15W. TO-202AA case. 276-2071 . . . 2.49

NEW!





# Auto-Range 3½-Digit **LCD** Multitester

NEW!

• 10-Megohm Input

· Easy to Read 0.4"-High Display

You select DCV, ACV, K-Ohms or DC mA. this Micronta \* tester selects the correct range and polarity, automatically! Measures to 1000V DC, 500V AC, 200 mA DC and 2 megohms resistance. Overload protected. Range hold overrides auto-range when de sired. With leads, instructions. Req. 9V bat-tery or AC adapter. 22-196 99.9 AC Adapter, U.L. listed, 273-1431 4 95

# **Deluxe Carrying Case**



Ideal for field work Protects your tester and holds leads, manuals, extra batteries.

**Disc Capacitors** 

# Mini DPDT Switch

Save 27%

Diodes

276-1740

TO-3 case, 276-1777

TO-220 case. 276-1778

Reg. 2.19

Rated 6A @ 125V

Mini DPDT. Ideal for PC board mounting. Positions: On-Center Off-On. 1/2x 1/2x 3/4" body. Includes nut and washers for panel mounting.
Sale 1.59

10 Small-Signal

1N914/4148. Silicon switching

diodes. 100% prime. 75 PRV. 1.0 VF. 276-1122 . . . Pkg. of 10/99¢



Adjustable Voltage Regulators

A LM723. Adjustable from 0 to 40VDC output. 14-pin DIP

**LM337T.** Negative regulator. Adjustable - 1.2 to - 37VDC, 1.5 A. TO-220 case. **276-1779** 

B LM317K. Adjustable from 1.2 to 37VDC output at 1.5 Amps.

C LM317T. Positive regulator. Adjustable 1.2 to 37VDC, 1.5 A.

# 350 1/4W Resistors

995

5% Tolerance. Popular values, 10 ohms to 10 megohms. Includes \$1,99value see-through box, color-code chart and list of values. Ideal for builders, experimenters and service technicians. \$27.30 individual parts value! 271-602 Pkg. of 350/9.95

095

50WVDC Ceramics. Fifteen μΕ. 10 each of: 100, 220, 470 pF. .001, .002, .01, .02, .05, .1 μΕ. Five each of: 5, 47, 68, 330 pF plus 25 other popular values. See-thru box included. \$22.75 Individual parts value! 272-601

Pkg. of 150/9.95

# **Photoresistor**



Hi Sensitivity to Yellow-Green Light (2870°K)

Cadmium sulfide photoresistor. 5 megohms in darkness to 100 ohms in bright light. 200 mW at 170V, maximum. ½" dia. x ¼." 276-116

# Mini DPDT Switch



125VAC Mini DPDT. Solder lugs, ideal for panel mounting in ¼" dia. hole. Positions: On-None-On. 1/2x 1/2" body. With hardware. 275-669

# 3" Silicon Solar Cell



High Efficiency

**199** 

Easy to solder cell converts sunlight into electrical power. Deliv-

ers up to 0.45V at 1 Amp. Use several in series/parallel for higher voltage/current.

# LOW PRICES AND NEW ITEMS EVERY DAY! IN STOCK NOW AT OUR STORE NEAR YOU


Come In for Your FREE Copy of Our 1981 Computer Catalog RSC-4



A DIVISION OF TANDY CORPORATION - FORT WORTH, TEXAS 76102 **OVER 7000 LOCATIONS IN 40 COUNTRIES** 

Prices may vary at individual stores and dealers

122



NOVEMBER 1980

# GET 1980 CATALOG

STATIC RAM BOARDS 4) Least tot! Kit 1/s t per bot! 450ns. 469.00 250ns. 499.00 • 8-100 32K (uses 2114) ASSEMBLED Kit 11/5 (2) (450ns. 499.00 450ns. 469.00 250ns. 539.00 250ns. 499.00 Bare Board 49.95 Bare Board w/all parts less mem. 99,95 5-100 16K (S-100 Compatible) WOW! • Assembled & Tested 2 MHz. \$250.00 4 MHz. \$265.00 LOGOS | 8K ASSEMBLED
450 ns. 149.95 KIT 450ns.
250ns. 169.95 250ns.
Vector Graphic 8K Kit \$139.95

Bare PC Board w/Data \$21 95 "Special Offer" Buy (4) 8K 450ns. The VISTA V-80

TRS80 ADD-ON SALE \$299.00

THE VISTA V-200 FOR EXIDY

**ATTENTION VIDEO HOBBYISTS!!!** 

\* BOX BUILDERS
\* USE AS REMOTE TUNER/TIMER
\* FULL SCHEMATICS AVAILABLE
"# FOR ONLY \$5.90! - FREE W/PURCHASE

**NEW, UNUSED COMPONENTS** From The RCA VOT-201 Videocassette Recorder

 UNE/WE Ture: Subseasorbly with all zinch and Video Demodulator
 RE Madulator with Audio & Water injusts. Channel 3 or 4 Output.
 Digital Clack Module AM/PME Europiciant Handwald (Germy)
 4, 300 Other to 75 Other Matching. 839,96 \$19.96 5.000 8125.54 \$74.95

Please Call For Volume Discounts

RAM BOARDS SPECIAL 18K Altair Mits Dynamic RAM Boar im. 8 Tested \$119.95 Unlested 16K LOW COST FLOPPY

**DISK SUBSYSTEM** 

ainut Wood Sides 81400.

BEECK OND FLOPPY DIEK PRICING ON THIS PAGE
SAVE \$300.00 (\$1799.00 VALUE)

WATANABE MIPLOT

IMS STATIC RAM BOARDS 450 ns 8K Static 16K Static 32K Static

CENTRONICS PRINTER

Centronics complete ph...
The 137 has everything Check and combare the feature's 835,00

SALEI SD SYSTEM BOARDS
TAKE 10% OFFI NT
SSC 100 Single Board Computer (MMID 20%) 0 3 34000
3700 Single Board Computer (MMID 20%) 0 3 34000
3700 Single Board Computer (MMID 20%) 0 3 34000
3700 Single Board Computer (MMID 20%) 0 39000
3700 Single Board Computer (MMID 20%) 0 390000
3700 Single Board Com

6800 MICROMODULE™ PRICE LIST DESCRIPTION
Single Board Microcompuler
Advanced Single Bd. Comp (BKI
Slot Mother Board
Card Cage
8 Sold Mother Board
Card Cage
8 Sold Mother Board
DC. Input Power Supply
Unity Priot Board
Anth PracMemon, Module
Buffered Unity Priot Board
23°K EPROMI RAM Module
Sensial Parallel I/O Module \$495.00 175.00 175.00 100.00 275.00 325.00 325.00 39.00 495.00 250.00 250.00 325.00 335.00 335.00 335.00 335.00 335.00 335.00 335.00 335.00 335.00 335.00 Serial-Parallet I/O Module 16K Static RAM Module 470ns 32K Static RAM 450ns 32K Static RAM 200ns Card Extender Multiple Programmable Timer 8 Channel Duples Serial I/O Mod Intelligent Tarse Controller

RETAIL STORES OPEN MON-SAT

RE 1310 "B" E. Edinger STORE 674 El Camino Real Santa Ana, CA 92705 #2 Tustin, CA 92680 wrooms, Retall, Warehouse Specializing in Systems

APPLE/EXIDY/EXPANDO TRS 80 16K-UPGRADE KIT \$49.95 TRS-80/APPLE \$49.95

MEMORY EXPANSION KITS, 4116's, 16K (200/250 ns.) 8 pcs for \$49.95 w/instructions & lumpers Call For Volume Pricing

\* Special: TRS80 Schematic.

EXPANDORAM II MEMORY KITS

Expando 64 Kit (4116) Assem. & Tested Add \$50

16K \$269.00 32K \$349.00

SOROC TERMINALS SALE IQ 120 .... \$ 695.00 IQ 140 995.00

48K \$435.00 64K \$505.00

UV "Eprom" Model UVs-11E \$69.95 Holds 4 Eprom's at a Backed by 45 years Model S-52T...\$265.00

EMAKO-20.. Reg \$777 00 \$599.00

JNBELIEVABLEII 125 Caps, 60 irm



EMAKO-22....\$799.00
Prints a 132 col/irie. Available with parallel or serial custout at same orce.

VISTA PRINTER



25 CPS, Full Character Dalsy Wheel, 136 Column Model

No. FP1500 \$1995.00

BASE II PRINTER

S ACP PRICE \$575.00 creen Buffer (1920 Char) \$50.00 i Paper Advance & Graphics. WITH ALL OPTIONS Option "M" Terminal Sc Option "S" High Speed Owlann "T" Tractor Feed

Z-80/Z-80A/8080 CPU BOARD

SOSOA Kit S-100 MOTHERBOARD SPECIAL

reg \$69.95..... NOW \$52.95

SIEMEN'S FLOPPY

# CHECK OUR FLOPPY ON THIS P

ACQUSTIC MODEM 33 1, Originata \$149.95

1000-1554DEMN 119.95



DATA BOOKS . COMPUTER BOOKS INTEL Data Book Intro to Micros Vel. 0, Intro to Micros Vel. 1 8080 A Programming. 5800 Programming. 280 Programming. Vol. II Some Real Microprocessors w/Binder Vol. III Some Real Microprocessors w/Binder Intro to Micros Vel. III

SALE . SYBEX COMPUTER BOOKS . SALE

AY5-2376 AY5-3600 HD0165 74C922 74C923 P.O. Box 17329 Irvine, Calif. 92713 Direct Order Lines: (714) 558-8813 (800) 854-8230 or (800) 854-8241

FIRST TO OFFER PRIME PRODUCTS TO THE HOBBYIST AT FAIR PRICES!

1. Proven Quality Factory tested products only.

2. Guaranteed Satisfaction

3. Over \$1,000,000,00 Inventory 1980 CATALOG NOW AVAILABLE.

end \$2.00 for your copy of the most complete catalog of computer pro must for the serious computer user.

MICROPROCESSORS STATIC RAMS Z80..... Z80A F-6 (3850) 2650.... CD1802... 2101-1 2114L-250ns (4045) 2114L-450ns (4045) 4044 250 ns 4044 450ns EMM/200X . 8,50 19,95 14,95 14,95 . 9,90 14,95 29,95 49,95 39,95 11,75 16,95 29,95 11,75 17,95 4.75 8.90 4.78 7.95 8.25 2.25 7.25 9.25 7.25 8.25 7.25 2.50 18.95 EMM44200A EMM4402 74599 5101C-E AMD9140/41 AMD9130/31 1101 P2125/93425 (45ns.) 6506 1K x 1 CMOS 6518 1K x 1 CMOS 745198 64 bit Ram 2147 Low Power 4K Static

DYNAMIC RAMS 418/4116 16K (16 Pm). Ser of 8 416's. 4115 8K (16 Pm). 4050 4K = 1 (18 Pm). 4050 4K = 1 (16 Pm). 4094 4K = 1 (16 Pm). 2104 4K = 1 (16 Pm). 4027 4K x 1 (16 Pm). ADVANCED SUPPORT 195 64K 195 RAMS 495 RAMS 1245 \$159.95 Z-80 SUPPORT CHIPS

Z-80 SUPPOR
Z80-PIO 2.5 MHz
Z80-CTC 2.5 MHz
Z80-CTC 2.5 MHz
Z80-SIO/0 2.5 MHz
Z80-SIO/0 2.5 MHz
Z80-SIO/1 2.5 MHz
Z80-SIO/2 2.5 MHz
Z80-SIO/2 2.5 MHz .8.75 12.96 .8.75 12.96 29.96 38.96 35.96 35.96 35.96 35.96 35.96 35.96 35.96 35.96 SOCKETS 8080/8085 SUPPORT 8080/8085 SI 195/8156 I/O with Egrorn 195/20 Dyn Ren Cork. 8202 Dyn Ram Cork. 8202 Dyn Ram Cork. 8202 Dyn Ram Cork. 8204 Dyn Sylver 195/20 Dyn Ram Cork. 8216 Bus Driver 8214 Penginy Int. 8216 Bus Driver 8224 Clock Gen. 8226 Dyn Control. 8226 Dyn Control. 8226 Dyn Cork. ZERO INSERTION FORCE

LED READOUTS 49.95 15.90

6800 SUPPORT CHIPS 9961 PIX. 9828 Prontity Int. 9834-1 \$12 x 8 Eprom. 6845/PIA96505 CRT Cont. 6847 Color CRT. 6850 ACId. 6852 Senal Adapter. 6860 Modulator. 6878 Modulator. 6878 Druse. 6880 Bus Driver MC68488

SHIFT REGISTER SALE

8502 SUPPORT CHIPS 6520 PIA 6522 Mult 6530-002,003,004,006 6632 6551 .7.50 11.95 21.95 18.95 18.95

50 ns. . . 650 ns. . 1702A 2732 2718-SV 2718-SV 2718-SV 2758-SV 5203AQ 5204AQ M 5610 M 5610 M 5610 S2S123 32 # 8 82S123 32 # 8 82S123 32 # 8 82S123 32 # 8 82S123 558 # 4 (TS) 82S130 512 # 4 (OC) 82S23

CHARACTER GEN.

UARTS/BAUD RATE 4702 WD1941 COM 5016

\$77-01 Soft Sectioned TAS 80 to 10 Hote Hard NS Appre 577-16 16 Hote Hard Marcondid 277-16 To Hole Hard Micropolis

■ el TRACES BRURES SIDIE DOUBLE DINSTY 51e
550-01 4601 Sectioned SA 450 MP1 52
550-10 10 Hole Hard BASE WANGCO
550-16 16 Hole Hard Micro? # 100%, CERTIFIEB BISILETTES
FD800-01 Soft Surge Gensity 3
FD800-32 32 Mard Single Gensity
FD800-01 Soft Double Density
FD850-01 Soft Double Sided Density
FD850-01 Soft Soft Density
FD850-01 Soft Soft Double Sided Density
FD850-01 Soft Soft Double Sided Density
FD850-01 Soft Soft Soft Density Soft Density
FD850-01 Soft Soft Soft Density Soft Density
FD850-01 Soft Soft Density
FD850-01 Soft Double Density
FD850-01 Soft Density
FD850-01 Soft Density
FD850-01 Soft D KEYBOARD ENCODERS

IC SPECIAL PURCH

IF 19508 JFET Anelog Midth 10

ICM 1908 JFET Anelog Midth 10

ICM 1909 JFET

. 35 TRACES DOUBLE OF BEITY 4:0614-SIDED 5%

IC SPECIAL PURCHASE

VOLUME DEALER PRICING AVAILABLE WE ALSO STOCK DYSAN-CALL

FLOPPY DISK I/O 1771-01 8" & Minifloop uPd372 Nec Floppy 1781 Dual Floppy 1791-01 Dual Floppy... uPd 785 Floopy... A/D CONVERTERS

TV CHIPS/SOUND

AY38500-1 6 Games B/W AY38515 Color Converter AY3863-1 Roadrace Gam AY38605-1 Warfare Game AY38605-1 Wipeout Game AY38607-1 Shooting Gaile AY3807-1 Shooting Gaile

WAVEFORM GEN

8038 Function Gen. MC4024VCO LM566 VCO XR2206 Function Ge

SHIFT REGISTERS MM500H Dusi25 MM5056N Dusi 256 MM5060N Dusi 128 2510A Dusi 100 2847 Ouad 80 3351 40 x 9 FIFO 3357 Quad 80 9403 18 x 4 FIFO 9408 10 Bit Sequence

CTS DIPSWITCHES

CONNECTORS (GOLD) Hood ... Set w/Hood, Sake ... 22/44 W/W, 6/T, KIM ... 43/86 W/W, 5/T, MOT 50/100 S-100 Connector w/tr ... 50/100 S-100 Connector s/t. ...

NAKED PC Z-80 CPU (Ithaca), 80-80 A CPU IN Statile RAM (Logos), 16K Statile RAM (2114), 3M Static RAM (2114) 3M Static RAM (2114) 702 Eprom Board 2708/2716 Eprom (WMC), Restitine Clock ACP Proto Bo (JM Conn), Vactor 8800 Proto. Vector 8803 311 stat M8 ACP Extender (JCmn), Video Interface (SSM) 34 95 24 95 29 95 29 95 24 95 30 00 34 95 30 70 34 95 27 95 22 20

Proc-Tech Bare Boards WMC Floppy PCB.....

COMPLITER SPECIALS

DISCOUNTS! 

VERBATIM DISKETTES
100% CERTIFIED ERROR-FREE!

SOCKET SPECIALS

FOR INTERNATIONAL ORDERS: 1401 E. Borchard (714) 953-0604 Santa Ana, CA 92705 TWX: 910-595-1565

STORE

	74	00	
SN7400N	19	SN74123N	.59
SN7401N	22	SN74125N	39
SN7402N	22	SN74126N	44
SN7403N	22	SN74128N	59
SN7404N	22	SN74132N	69
SN7405N	.23	SN74136N	95
SN7406N	.23	SN74139N	95
SN7407N	23	SN74141N	69
SN7408N	.26	SN74142N	2 95
SN7409N	.23	SN74143N	2 95
SN7410N	55	SN74144N	2 95
SN7411N	.29	SN74145N	62
SN7412N	29	SN74147N	1.95
SN7413N	.39	SN74148N	1.20
SN7414N	59	SN74150N SN74151N	99
SN7416N SN7417N	29	SN74151N	.67
SN7417N	58	SN74152N	.67
SN7421N	35	SN74154N	1.19
SN7422N	29	SN74155N	82
SN7423N	29	SN74156N	89
SN7425N	58	SN74157N	69
SN7426N	.29	SN74158N	1.65
SN7427N	29	SN74160N	95
SN7429N	.45	SN74181N	.95
SN7430N	.23	SN74162N	89
SN7432N	29	SN74163N	.87
SN7437N	29	SN74164N	.97
SN7438N	29	SN74165N	.97
SN7439N	29	SN74166N	1.20
SN7440N	.24	SN74167N.	1.95
SN7441N	.79	SN74170N	169
SN7442N	57	SN74172N	5.95
SN7443N	.79	SN74173N SN74174N	.79
SN7444N SN7445N	.79	SN74174N	89
SN7446N	.79	SN74176N	85
SN7447N	59	SN74177N	85
SN7448N	.79	SN74179N	1.80
SN7450N	23	SN74180N	.75
SN7451N	.23	SN74181N	1.75
SN7453N	23	SN74182N	.75
SN7454N	23	SN74184N	1.95
SN7459N	29	SN74185N	1.95
SN7460N	23	SN74186N	9.95
SN7470N	39	SN74188N	3.90
SN7472N	.34	SN74190N	1.15
SN7473N	38	SN74191N	1.15
SN7474N	.36	SN74192N	85
SN7475N	38	SN74193N	65
SN7476N	36	SN74194N	85
SN7479N SN7480N	4 60 .59	SN74195N SN74196N	85 85
SN7481N	1,10	SN74197N	85
SN7482N	1.10	SN74198N	1 39
5N7483N	55	SN74199N	1 39
SN7485N	65	SN74221N	1 39
SN7486N	39	SN74251N	95
SN7489N	1.75	SN74273N	1.05
SN7490N	39	SN74279N	89
SN7491N	65	SN74283N	2.15
SN7492N	.52	SN74284N	3.90
SN7493N	,49	SN74285N	3.90
SN7494N	.72	SN74290N	1.25
SN7495N	.85	SN74298N	.95
SN7496N	.72	SN74365N	68

7400

# 74LS365N 74LS366N 74LS368N 74LS373N 74LS373N 74LS373N 74LS373N 74LS375N 74LS395N 74LS395N 74LS399N 74LS39N 74LS3N 74L 3.10 99 .32 .53 1.95 .29 39 68 .79 .79 1 90 1 90 SN74366N SN74367N SN74368N SN74390N SN74393N SN74490N 74LS160N 74LS161N 74LS162N 74LS163N INEAR

	ΞM	105					_
•				78H05	5.95	LM1414N	1.90
D4000	35	CD4093	99	78M06	1.49	LM1458CN/F	
CD4001	35	CD4094	2.95	78M.G	1,49	MC1488N	1,49
D4002	35	CD4098	2.49	LM105H	99	MC1489N	1,49
D4006	1.39	CD4099	2.25	LM108AH	295	LM1496N	89
<b>20</b> 4007	29	MC14408	12,95	LM300H	.79	LM1556N	1.50
104008	1 39	MC14409	1295	LM301CN/H	.35	LM1800N	.79
D4009	.49	MC14/10	12 95	LM304H	98	LM1820N	95
D4010	49	MC14412	12.95	LM305H	89	LM1850N	.95
04011	.35	MC14415	8.95	LM306H	3.25	LM1889N	3.95
D4012	29	MC14419	4.95	LM307CN/H	.29	LM2111N	1 75
D4013	.49	CD4501	.39	LM308CN/H	98	LM2900N	99
D4014	1 39	CD4502	1,65	LM309K	1,49	LM2901N	2.50
D4015	1.15	CD4503	69	LM310CN	1.25	LM2917N	2.95
D4016	59	CD4505	8 95	LM311D/CN/	H 98	CA3013T	2.29
D4017	1.19	CD4506	.75	LM312H	1.75	CA3016T	1.99
D4018	99	CD4507	.95	LM317T	2.75	CA3021T	3.49
D4019	.49	CD4508	3.95	LM318CN/H	1,49	CA3023T	2 99
04020	1.19	CD4510	1 39	LM319N/H	1,25	CA3035T	2.75
D4021	1.19	CD4511	1 39	LM320K-XX*	1.49	CA3039T	1,49
D4022	1.15	CD4512	1 39	LM320T-XX	1,25	CA3046T	1.29
D4022	38	CD4515	3.95	FW350H-XX	1.25	LM3053N	1,49
	.79	CD4516	1 69	LM323K	4.95	CA3059N	3.25
D4024			1 39	LM324N	1 25	CA3060N	3.25
D4025	36 .65	CD4518		LM339N	95	CA3062N .	4.95
D4027		CD4520	1 39				
D4028	85	CD4555	4.95	LM340K-XX*	1.49	LM3065N	1.49
D4029	1.29	CD4556	.99	LM340T-XX	1.25	CA3080N	1 29
CD4030	.45	CD4566	2.25	LM340H-XX	1.25	CA3081N	1.69
D4031	3.25	74C00	.39	LM344H	1.95	CA3082N	1.69
D4032	2.15	74C02	39	LM348N	1.85	CA3083N	1 99
CD4034	3.25	74004	39	LM358CN	98	CA3086N	1 29
D4035	95	74C08	,49	LM360N	1.49	CA3089N	2.75
D4037	1.95	74C10	.49	LM372N	1 95	CA3096N	2,49
D4040	1,29	74C14	1 65	LM376N	3.75	CA3097N	1.99
CD4041	1.25	74C20	39	LM377N	375	CA3130T	2,49
CD4042	95	74C30	39	LM380CN/N	1.25	CA3140T	2.49
CD4043	85	74C32	.99	LM381N	1.79	CA3146N	2.49
CD4044	85	74C42	1 85	LM383T	1 95	CA3160T	1,49
D4046	1.75	74G48	2 39	LM386N	1,49	CA3190N	1 95
D4047	1.25	74C73	85	LM387N	1,49	CA3401N	,89
CD4048	99	74C74	.85	L M390N	1,95	MC3423N	1,49
204049	69	74C85	2.49	NE531V/T	3.75	MC3460N	3.95
CD4050	69	74C89	4.95	NE555V	39	SG3524N	3.95
CD4051	1.10	74C90	1.85	NE556N	.98	CA3600N	3.50
D4052	1.10	74C93	1.85	NE561T	19.95	LM3900N	.59
D4053	1.10	74C95	1.85	NE5628	7 95	LM3905N	1.49
CD4055	3.95	74C107	1.19	NE565N/H	1,25	LM3909N	96
CD4056	2 95	74C151	2,49	NE566H/V	1.75	RC4131N	295
D4059	9 95	74C154	3 50	NE587V/H	1.50	RC4136N	1.10
D4060	1 39	74C157	2.10	NE592N	2.75	RC4151N	4.50
D4066	.75	74C160	2 39	LM702H	2.99	RC4194	4.95
D4069	35	74C161	2.30	LM709N/H	,29	RC4195	4.40
D4070	49	74C163	2.39	LM710N/H	98	UL N2001	1.25
D4071	35	740164	2.39	LM711N/H	39	UL N2003	1.50
	35	74C173	2.59	LM715N	1 95	SN75450N	,51
D4072							
CD4073	35	74C174	2.75	LM723N/H	J5	SN75451N SN75452N	.45
D4075	35	74C175	2.75	LM733N/H			,49
CD4076	1 29	74C192	2 39	LM739N	1.15	SN75453N	,45
CD4077	.35	74C193	2.39	LM741CN/H	-33	SN75454N	,49
CD4078	35	74C195	2 39	LM741CN-14		SN75491N	89
CD4081	35	74C922	7.95	LM747N/H	.79	SN75492N	89
CD4082	35	740923	6.95	LM748N/H	.39	SN75493N	89
D4085	1 95	MM80C95	1.50	LM780CN	2 95	SN75494N	89
CD4089	2.95	MM80C97	1 25	LM1310N	1.90		

# 18K UPGRADE ONLY \$49.95 SPECIFY

74LS00

74L508N 74L509N 74L510N 74L511N

74LS11N 74LS12N

74LS13N 74LS14N 74LS15N 74LS20N 74LS21N 74LS22N

74LS26N 74LS27N 74LS27N 74LS30N 74LS30N 74LS37N 74LS36N 74LS40N 74LS46N 74LS46N 74LS48N 74LS54N 74LS54N 74LS78N 74LS78N 74LS78N 74LS78N 74LS78N 74LS98N 74LS98N

74LS123A 74LS124N 74LS125N 74LS164N 74LS165N 74LS166N 74LS168N 74LS169N 74LS170N

74LS173N
74LS175N
74LS175N
74LS1610N
74LS161N
74LS161N
74LS162N
74LS162N
74LS162N
74LS162N
74LS162N
74LS162N
74LS162N
74LS162N
74LS221N
74LS221N
74LS221N
74LS223N
74LS263N
74LS363N

# NEW! We Now Have **Apple Silentype**

IN STOCK

With Apple Intelligent Interface Card Reg. \$595.00 terface Card Has I Software For Reg. Graphics Pascal Use.

\$549.00

# BECKMAN

Digital Multimeters DELS TECH SON AND TECH SU



HERT DATES.							
TECH 300 Digital I	duttime	to:					1
TECH 310 Digital I	Multime	ter					9
VC-201 Vinyl Carry	ing Cas	d					
DC-21)2 Deluxe Ca	rrynng (	ase .					
HV-211 High Voltag	ge Prob	4					
RP-221 RP Probe.							
CI-231 AC Current	Clamp.						
DL-241 Detuxe Ter	Deed It	Kit					
TL-242 Spare Test	Leads						



ASSESSMENT AND TRETTED

\$129.95

# THE BONE FONE



SKIERS JOGGERS • SKATERS CYCLERS

You must hear it and feel it to believe it! AM/FM steruc



fills your body with sound No earplugs. You wear it

# FLOPPY DISK DRIVES

WANGO/SIEMENS 82	. 290 00
WANGO/SIEMENS 282 Dual 5%"	
MPI 862 51V" Dual	348 00
WANGO/SIEMENS 51/4" Drive	
PERSCI Model 277 Dual	
FDD-120-8D	
Siemens Shugart Compatible Model	
Shugart 800/801R 8"	475 00
Shugart SA400-5 1/2 35 tracks	
MIP1 B51-5%, 40 tracks	578.00

# CONTINENTAL SPECIALTIES

Made LIF-1 Logs Monitor   14700   14		
WAI-186 100 MHz Portable Frequency Counter 14900 Model UP-1 Digital Logic Probe 50.00 Model UP-2 Economy Logic Probe 28.00 Model UP-3 High Speed Logic Probe 77.00 Model UP-3 Logic Probe Kft 2195	Made LM-1 Logic Monitor.	60.00
WAIF-180 100 MHz Portable Frequency Counter 14900 Mode UP-1 Digital Logic Probe 50.00 Mode UP-2 Economy Logic Probe 28.00 Model UP-3 High Speed Logic Probe 77.00 Model UP-3 Logic Probe Kft 2195	Made LIB-2 Logic Monitor.	147.00
Motes LP-1 Digital Logic Probe 50.00 Marie LP-2 Economy Logic Probe 28.00 Motes LP-3 High Speed Logic Probe 77.00 Marie LPI-1 Logic Probe Ki1 21.95		
Node UN2 Economy Logic Probe 28.00 Node UN3 High Speed Logic Probe 77.00 Node LPS-1 Logic Probe Kit 21.95		149.00
Medal LP-3 High Speed Logic Probe 77 03 Meda LPR-1 Logic Probe Kit 21 95	Model UP-1 Digital Logic Probe	
Mode LPS-1 Lagic Probe Kit 21.95	Mede UP-2 Economy Logic Probe	28.00
	Medal LP-3 High Speed Logic Probe	7700
Moder LTC-1, LTC-2 Logical Analysis Kits 220/250	Meder LPS-1 Logic Probe Kit	. 2195
	Moder LTG-1, LTG-2 Logical Analysis Kits.	. 220/250

# **Proto Clips** 14-Pin Clip PC-14 16-Pin Clip PC-16 24-Pin Clip PC-24 40-Pin Clip PC-40

Proto Boards

# ADVANCED APUTER

# Apple II. 16K or Apple II. Plus \$990 DISK SYSTEM SPECIAL

Apple II Plus w/48K Supermod Video Modulato

Reg.	\$2,220.0	O, ACP Price \$18	19.00	SAVE \$401.00	
Hi-Speed Serial VO. Centronics Printer VO. Applesoft II Firmware. Apple Clock. Introl X-10 System. Introl X-10 Controller Air Music Synthesizer 16 Ch. Analog Input. 2 Ch. Analog Output. 13-Key Keypad Visi Calc.		DS65 Digi-Sector Appie Graphics Tablet DC, Hayes Modern II, Disk III: w/Controller Disk III: per Disk III: Paccal Lang, System Pacale Profer Card Communications Card Business Software Pkg. Corvus 10 Megabyte D	349 95 559 00 459 00 450 00 165 00 189 00 625 00	Integer ROM Card Proto Card M & R Modulator Samyo Cassette. 16% Upgrade Kit Desktop Plan 8" Flooppy Controller Heuristics Speechlab Romplus + Supertalker Cashier	\$189 00 21 95 29 95 54 95 54 95 98 00 350 00 179 00 169 00 279 00 250 00

# AATARI 800 & 400 **Personal Computer System**

ATARI 800 \$825.00 ATARI 400 \$449.00

ATARI 800 Includes: Computer Console, BASIC Lang, Cartridge, Education System Master Cartridge, BASIC Language Programming Manual, 800 Operator's Manual w/Notebook, Atari 410 Program Recorder, 16K RAM Module, Power Sunoliv TV Swirtch Box:

Peripherals		Education Systems Copanilla Programa		Spelling	35 00
Disc Orse	599.00	U.S. History	35 00	Basic Electricity	35 00
Preside	499.00	U.S. Government	35 00	Basic Algebra	35.00
Program Rerzyder	69.00	Supervisory Skills	35 00	Date from sal Propos Country	
Sefferer - 800 Cartetom		World History (Western)	35.00	Guide to BASIC Proparaming .	18.00
Education Swaters Master Cartedon.	28.00-	Basic Sociology	35.00	BASIC Garre Programs	19.00
Allori BASIC	55.00	Counseling Procedures	35 00	Add-to Manage	
Appended Debug	55:00	Principles of Accounting	35 00	BK RAM Memory Micoure	110.80
Resetted .	42.00	Physics	35 00	16tt RAM Merrory Module	225.00
Life .	42.00-	Great Classics (English)	35 00	Detailer	
Super Bressout TM .	42.00·	Business Communications .	35 00	Blam Disnettes .	
Music Composer	55.00	Basic Psychotopy	35.00	Dieti File Manager	5.00
Super Bug <sup>TM</sup>	42.00·	[Rective Writing	35 00	Assessing Controllers	
Computer Charas	55.00	Auto Mechanics	. 35.00	Driving Controller Plats	18 00
Horse Finance .	55 00·	Previoples of Economics .	35.00	Paddle Controller Par	18.00
				Joystick Controller Pair	18 00



TEXAS INSTRUMENTS

99/4 PERSONAL COMPUTER

Superior Color, Music, Sound and Graphics - and a Powerful Extended Basic - All Built In. Ti 99/4 Console only available for \$659.00 \$1099.00

### (zcommodore PET AS \$775.00

DISCOUNT PRICES 775.00 2023 80-Cot Plain Paper Pleater 975.00 2040 Dual Mini Dels Dine 975.00 Plat to EEE Cable 1250.00 EEE to EEE Cable 1250.00 C29 External Cannotte Dack



# *Compucruse*

\*\* Zemon inc

-1
- 1

\$174.95

Madel 41 \$154.95 without cruise control

# **AUDIO DISC**

SUGG RET \$89.95 HE PAI

NOT A SPEAKER

# **BACK TO SCHOOL SPECIALS** ON CALCULATORS

NATIONAL SEMI COMPUCTOR NS 8010 Metric Converter...... .17.98 BHARP EL 8100 EL 506. EL 211. 98,95 26.95

# TOTAL VEHICLE

**AUTOLOCK-7** 



ACP PRICE ONL \$99.95
THE PROFESSIONAL
DIGITAL VEHICLE SECURITY SYSTEM

# SINGLE BOARD COMPUTER SELECTION GUIDE

BOARD	PROCESSOR	ACP PRICE	ENCLOSURE
KIM-1	6502	169.00	Add 29.95
SYM-1	6502	239.00	Add 39.95
Cromemco	<b>Z8</b> 0	409.00	N/A
SD-SBC100	Z80	239.00	N/A
AIM 65	6502	375.00	Add 49.95
Cosmac Vip	1802	199.00	Inc.

RETAIL STORES OPEN MON-SAT

STORE #1 Shows 1310 "8" E. Edinger STORE Santa Ana, CA 92705 #2 ms, Retail, Warehouse Spe

674 El Camino Real Tustin, CA 92680 icializing in Systems

Irvine, Calif. 92713 P.O. Box 17329 Direct Order Lines: (714) 558-8813 (800) 854-8230 or (800) 854-8241

FOR INTERNATIONAL ORDERS: 1401 E. Borchard (714) 953-0604 Santa Ana, CA 92705 TWX: 910-595-1565

Free Soldering Iron with any order totalling \$25 to \$99. Free Speaker Kit K350D6 with any order totalling \$100 to \$249. Free Speaker System B300C10 with any order totalling \$250 or more. Above premiums are listed in this ad.

# TUBES

78% OFF Sleeves of 5. International Servicemaster Brand Send for Complete Range of 2,000 Receiving, Industrial and Antique Ty

	12	6CJ3/ 6DW4B	Net Ea: 1:58 1:58	5JUSA 6KD6	Net Ea. 1.87 3.56	7ype 2329 33GY7A	2 26 2.73		
Type	Net Ea	6EA8	1.66	6KE8	2 56	36KD6/	3 55		
1V2	1.09	6EJ7/	1.55	6KT8	2 30	40KD6	3 55		
2AV2	1 33	EF184	1.55	6KZ8	1.72	38HE7	3,10		
3A3G/	1 69	6EW6	1 53	6LB6	3.40				_
3AW3/	1 69	6FQ7/	1.28	6LF8/	3,37	SE	MIC.	Japane	000
382	1 69	6CG7	1,28	6MH6	3.37	36	MIJ	Japane	300
3AT2B	1.65	6GF7A	2.24	6010	1.74	Hem	Not Ea.	Hem	Net Es
30B3/	1 86	6GH8A	1.33	6Z 10/	2 56	1N34	.11	2SC710	.25
JCY3	1.86	6GJ7/	1.52	6,110	2 56	1N60	111	2SC756	1,60
3DJ3	1.79	ECF801	1.52	8FQ7/	1.28	2SA473	50	2SC799	1,90
3HM5/	1.62	6GM6	1.77	BCG7	1,28	25A509	35	25C897	2.00
3HA5	1.62	6GU7	1.76	12AT7/	1,44	2SA564	25	2SC1014	.64
5GH8A	1 99	6HB7	1,65	ECC81	1.44	2SA634	.40	2SC1018	.65
6AQ5A/	1.44	6HM5/	1.63	12AU7A/	1.30	2SA673	.38	2SC 1096	55
6GM5	1.44	6HA5	1.63	ECC82	1.30	2SA678	35	2SC1166GI	R .27
6BA11	2 08	6HZ6	1.34	12AX7/	1 33	2SA725	.30	2SC1172	3.40
6BK4C/	3 15	6,185	2 02	ECC83	1.33	2SA733	25	2SC1173	.50
6EL4A	3,15	6HE5/	2.02	12BY7A/	1,51	2SB324	.30	2SC1239	2.50
6BL8	1 19	6JC5	2.02	12BY7/	1.51	2SB405	.30	2SC1306	1.45
ECF80	1.19	6JC8A	1.88	12007	1.51	2SC372	,23	2SC1678	1.25
6CG3/	1.58	6JE8C/	3.53	12HG7/	2 35	2SC394	23	2SC1973	.75
6CE3	1.58	6LQ6	3.63	12GN7	2 35	2SC454	.30	2SD235	.70
6CD3	1 58	6JS6C	3,14	17JZ8	1.80	2SC458	.25	2SK19GR	.55
-						2SC509	.40	2SK34	.64
For	quantities	under 5 a	dd 10% t	o above pr	ices_	Send for au	r complete ra	inge el semicono	ductors

# SPEAKERS

### SYSTEMS

B450T10 3-WAY Electronic Crossover • 4

alr suspension woofer • 2" mid-range • 11/2" tweeter Mtg. Bkt. • Input
Power: 50 watts max

\$115.95 pr.



 3" 5 oz. acoustic suspension woofer • 2" cone type tweeter • Input Power; 30 watts max. • Mtg. Bkt.





 Variable brilliance control • Mtg. Bkt. • 4" woofer 2" tweet

B400C10





			Kit *	Unit	
K6X9T20	6 x9	20 oz.	\$32.00	\$13.95	
K4X10T20	4"x10"	20 oz.	32.00	13.95	
K500T10	5"	10 oz.	28.95	12.50	
K525T20	5%"	20 oz.	29 95	13.50	
K5X7T20	5"x7"	20 oz.	29.95	13 50	
	CO-	AXIAL			
K400C10	4"	10 oz.	\$18.95	\$ 8.70	
K525C20	5%"	20 oz.	20.95	8 95	
K6X9C20	6 x9"	20 oz.	27.75	11.95	
K4X10C20	4 x 10	20 oz.	27.75	11.95	
	DUAL	CON	E		
K350D6	31/9"	6 oz.	\$ 8.95	\$ 4.50	
K400D10	4"	10 oz.	13.95	5,95	
K525D10	51%"	10 oz.	11.95	6.20	

DELUXE 3-WAY

5%" 10 oz. 6"x9" 10 oz. 4"x10" 10 oz. K4X10010 \* Includes: 2 speakers, grilles, hardware, winng,

SENO FOR COMPLETE RANGE OF PROFESSIONAL/DEM & MINIATURE TYPES

# COMPONENT KITS

# Experimenter/ Technician



\$7.95 ea. in plastic box

MRO \$24.95 ea. in 9-drawer cabinet

Service/

TD-1S 25 in kit Mini Axial Lead Alum. TD-1M 75 in kit Electrolytic Capacitors 1 to 470 MFD 16 to 50 VDC Min1 Radial Lead Alum. Electrolytic Capacitors 1 to 1000,MFD 16 to 35 VDC PD-S 25 in kit PD-M 75 in kit RM25-S 300 in kit Carbon Fixed Resistors RM25-M 1000 in kit 4 watt ± 5% ± 10% 10 Ohms to 10 MEGOHMS Carbon Fixed Resistors RM50-M 1000 in kit RM50-S 300 in kit 1/2 wat1 ± 5% ± 10% 10 Ohms to 10 MEGOHMS

RESISTOR SPECIAL \$3.95

30-watt Soldering Iron \$2.75 Lightweight • Ideal for P.C. work and kits • 250° tip

P.O. Box 698, Melville, N.Y. 11747

To order call collect (516) 752-0060

 VISA • MASTER CHARGE
 CHECK • MONEY ORDER
 N.Y. STATE RESIDENTS ADD APPROPRIATE SALES TAX

Add for Shipping & Insurance	e	
to \$250.00		
\$251.00 to \$500.00	5.00	
\$501.00 to \$750.00	7.50	
\$751.00 to \$1000.00	10.00	
Over \$1000.00	12.50	
C.O.D.'s extra		

# CIRCLE 64 ON FREE INFORMATION CARD

# CFR Associates EXCLUSIVE!

# **SURPLUS COMPUTER BARGAINS**

# 8 INCH FLOPPY DRIVES

Used, removed from systems. Mfd. by MPI Division of Control Data. These are the CDC floppy! Includes schematics & I/O data. Sold 'As-Is' but complete and whole! An incredible BARGAIN, easy to Interface with most commercial controllers. Features "hard" sectoring.

..... Only \$229.00 ea Buy 3 and SAVE BIG! ...... 3/\$599.00



DAISY TERMINALS featuring the DIABLO HyType Dalsy Printer. This exciting terminal features: RS232C ASCII. 110-1200 BAUD, KSR operation plus fantastic PLOTTER mode with bi-directional horiz. & vert'l movement, 1/60"H & 1/48"V increments, 15" platen, prints at 10, 15 & 30 cps! Uses plastic printwheel and has many more exciting features. Includes operator's manual & schematics. Used & refurbed.

Now Only Add \$30.00 for Shipping Crate. Pay Shipping On Deln

# **SELECTRIC Typewriter Terminals**

USED, off-lease. Features IBM Selectric Printer RS232 I/O. Takes BCD code type elements. Whole and complete. "AS-IS" (may need some adjustments). SEE OUR OCT. 1980 ADVERTISEMENT In this magazine. 15" carriage, type ball included. 110 VAC includes power supply, I/O and printer circuits and more.

Maintenance Manuals Available... \$25,00

GET YOUR COPY OF OUR LATEST FLYER! Circle the Bingo Card Number or Send a 1st Class Stamp for a Free Copy.

# CFR ASSOCIATES, INC. 18 Granite Street Haverhill, Mass. 01830

617-372-8536 Phone Orders Welcome

18

Rotin

Ropp

2/1750

### CIRCLE 32 ON FREE INFORMATION CARD

# INTERNATIONAL ELECTRONICS UNLIMITED

IMMEDIATE DELIVERY OF QUALITY RESISTORS

CARBON FILM RESISTORS 1/4 & 1/2 watt

PRICIPAL

PRICIP CARBON FILM 25% 1/weatt (R.Ohm R25) .095"die X.250"long (body) 1/weatt (R.Ohm R50) .146"die X.354"long (body)

Specify any assortuse

3901. 1.6M \*6.2M

3908. 1.6M \*6.2M

5100. 2.0M \*6.2M

5100. 2.0M \*6.2M

5100. 2.0M \*6.2M

5100. 2.0M \*6.2M

5100. 3.0M \*9.1M

6200. 2.0M \*10M

7500. 3.3M \*12M

9100. 3.9M \*15M

1.1M 4.7M

1.3M 5.6M

1.3M 5.6M 91K 100K 110K 120K 130K 150K 160K 200K 220K 240K 270K 330K 330K 5.1K 5.6K 6.2K 6.8K 7.5K 8.2K 10K 11K 12K 13K 15K 16K 18K 20K

# METAL FILM RESISTORS.

METAL FILM 11% RN60 (R.Ohm CR860FY) 1/4watt Low temp coef - 50ppm/0; .138°dia X .355°long (body) color banded

10 or more resistors - not individually pac mi-mi - specify any assortment of values packaged -ues \$.15ea

VALUES STOLKED (chems)

17. metal fills walues free 10 ohm to 375K ohm
17. 8 22.6 27.4 31.2 40.2 48.7 59.0 71.5
18.7 23.7 28.0 34.0 41.2 49.9 60.4 73.2
18.7 23.7 28.7 34.8 42.2 51.1 61.9 75.0
19.1 24.3 29.4 35.7 43.2 52.3 34.7 6.8
19.6 24.9 30.1 36.5 44.2 53.6 64.9 80.6
20.2 55.5 30.9 37.4 45.3 54.9 65.6 82.5
20.5 26.1 31.6 38.3 46.4 55.2 68.1 83.6
20.1 25.2 31.2 43.2 47.5 57.5 69.8 66.6

VOLTAGE REQULATORS 10% OFF ON \$25.00 15% OFF ON \$50.00

Negative 5 V reg (7905) Negative 12 V reg (7912) Negative 15 V reg (7915) Positive 5 V reg (7805) Positive 8 V reg (7808) Positive 12 V reg (7812) Positive 15 V reg (7815) M320T-12 M320T-15

10/\$1.50 25/\$3.00 100/\$11.00 2N3904 NPN TO-92 2N3906 PNP TO-92

Payment by check, M.O., UPS-CDD, M/C or VISA. Add \$1.00 shipping/handling in US, Canada & Mexico, Other countries \$1.00 \* 5" of order. California residents add sales tax. Minimum order \$10.00

# DISCRETE LED'S

DUMBO LED

. 20°dia, diffused
Red, Clear or White
Green or Yellow

7/\$1.00 25/\$2.00 100/\$7.50

7/\$1.00 25/\$2.00 100/\$7.50

1.25°dia, diffused
Red or Clear
Green or Yellow

7/\$1.00 25/\$2.00 100/\$7.50

1N4148 400mw 15/\$1.00 100/\$5.00 1N4001 rectifier 12/\$1.00 100/\$7.00 1N4007 rectifier 10/\$1.00 100/\$9.00

INTERNATIONAL ELECTRONICS UNLIMITED

225 Broadway Jackson Co phone 209 223 3870

# the first name in Counters!

\$129.95

ranty AC-1 AC adapter RP 1 Nicad pack +AC Adapter/Charger OV-1, Micro-power Oven 12.95

The CT-90 is the most versatile, feature packed counter available for less than \$300.00! Advanced design features include, three selectable gate times, nine digits, gate Indicator and a unique display hold function which holds the displayed count after the input signal is removed Also, a 10mHz TCXO time base is used which enables easy zero beat calibration checks against WWV. Optionally, an internal nicad battery pack external time base input and Micropower high stability crystal oven time base are available. The CT-90, performance you can count on!

9 DIGITS 600 MHz SPECIFICATIONS:

20 Hz to 600 MHz Fange: Sensitivity. Less than 10 MV to 150 MHz Less than 50 MV to 500 MHz

0.1 Hz (10 MHz range) Resolution 1.0 Hz (60 MHz range) 10.0 Hz (600 MHz range)

9 digits 0.4" LED Display: Standard-10.000 mHz, 1.0 ppm 20-40°C. Optional Micro power oven-0.1 ppm 20-40°C

8-15 VAC @ 250 ma

# 7 DIGITS 525 MHz $$99\frac{95}{30}$



20 Hz to 525 MHz Range Less than 50 MV to 150 MHz Sensitivity: Less than 150 MV to 500 MHz 1.0 Hz (5 MHz range) Resolution

10.0 Hz (50 MHz range) 100 0 Hz (500 MHz range)

7 digits 0.4" LED Display: 1.0 ppm TCXO 20-40°C 12 VAC @ 250 ma Time base Power.

The CT-70 breaks the price barrier on lab quality frequency counters. Deluxe features such as three frequency ranges - each with pre-amplification, dual selectable gate times, and gate activity indication make measurements a snap. The wide frequency range enables you to accurately measure signals from audio thru UHF with 1.0 ppm accuracy - that's .0001%! The CT-70 is the answer to all your measurement needs, in the field, lab or ham shack.



PRICES:

CT-70 wired, I year warranty \$99.95 CT-70 Kit, 90 day parts war 84.95 3.95

AC-I AC adapter BP-1 Nicad pack + AC 12 95 adapter/charger



# DIGITS 500 MHz \$79 95 WIRED

PRICES

adapter/charger

MINI-100 wired, I year warranty MINI-100 Kit 90 day part

59.95 AC-Z Ac adapter for MINI-RP-Z Nicad pack and AC

Here's a handy, general purpose counter that provides most counter functions at an unbelievable price. The MINI-100 doesn't have the full frequency range or input impedance qualities found in higher price units, but for basic RF signal measurements, it can't be beat' Accurate measurements can be made from 1 MHz all the way up to 500 MHz with excellent sensitivity throughout the range, and the two gate times let you select the resolution desired. Add the nicad pack option and the MINI-100 makes an ideal addition to your tool box for "in-the-field" frequency checks and repairs.

SPECIFICATIONS:

1 MHz to 500 MHz Range Sensitivity: Less than 25 MV 100 Hz (slow gate) Resolution: 1.0 KHz (fast gate) Display 7 digits, 0.4" LED

2.0 ppm 20-40°C Time base: Power. 5 VDC @ 200 ma

# 8 DIGITS 600 MHz \$159 95



# SPECIFICATIONS:

\$79.95

Range: Sensitivity 20 Hz to 600 MHz 1.0 Hz (60 MHz range)

2.0 ppm 20-40°C

110 VAC or 12 VDC

Resolution 10.0 Hz (600 MHz range) 8 digits 0.4" LED

Display. Time base Power

The CT-50 is a versatile lab bench counter that will measure up to 600 MHz 20 Hz to 600 MHz
Less than 25 mv to 150 MHz
with 8 digit precision. And, one of its best features is the Receive Frequency
Less than 150 mv to 600 MHz
Adapter, which turns the CT-50 into a digital readout for any receiver. The adapter is easily programmed for any receiver and a simple connection to the receiver's VFO is all that is required for use. Adding the receiver adapter in no way limits the operation of the CT-50, the adapter can be conveniently switched on or off. The CT-50, a counter that can work double duty!



CT-50 wired, I year warranty \$159.95 CT-50 Kit, 90 day parts warranty 110.05 RA-1, receiver adapter kit 14.95

RA-1 wired and pre-programmed (send copy of receiver schematic)

29.95

# DIGITAL MULTIMETER \$99 % WIRED

PRICES: \$99.95 DM-700 wired I year warranty DM-700 Kit, 90 day parts warranty AC-1, AC adaptor 3.95 BP-3, Nicad pack +AC 19.95 adapter/charger MP-1, Probe kit

The DM-700 offers professional quality performance at a hobbyist price. Features include: 26 different ranges and 5 functions, all arranged in a convenient, easy to use format. Measurements are displayed on a large 31/2 digit. 1/2 Inch LED readout with automatic decimal placement, automatic polarity, overrange indication and overload protection up to 1250 volts on all ranges, making it virtually goof-proof! The DM-700 looks great, a handsome. jet black, rugged ABS case with convenient retractable tilt bail makes it an

SPECIFICATIONS:

DC/AC volts: 100 uV to 1 KV, 5 ranges

DC/AC current

0.1 uA to 2.0 Amps, 5 ranges 0.1 ohms to 20 Megohms, 6 ranges Resistance

Input impedance Accuracy:

10 Megohms, DC/AC volts 10.1% basic DC volts

4 'C' cells Power.

# **AUDIO SCALER**

2.95

For high resolution audio measurements, multiplies UP in frequency.

- Great for PL tones
- Multiplies by 10 or 100
- 0.01 Hz resolution! \$29.95 Klt \$39.95 Wired

**ACCESSORIES** 

5 7.95 Telescopic whip antenna - BNC plug. . . . . High impedance probe, light loading 1595 Low pass probe, for audio measurements 12.95 Direct probe, general purpose usage Tilt bail, for CT 70, 90, MINI-100. Color burst calibration unit, calibrates counter against color TV signal.

**COUNTER PREAMP** 

For measuring extremely weak signals from 10 to 1,000 MHz. Small size, powered by plug transformer-included

- Flat 25 db gain
  BNC Connectors
- Great for sniffing RF with pick-up loop \$34.95 Kit \$44.95 Wired

ransey electronics, inc. BOX 4072 • ROCHESTER NY 14610



TERMS

Satisfaction guaranteed - examine for 10 days, if not pleased, return in original form for return. Add 5% for shipping insurance to a maximum of \$10. Overseas odd 15%. COO. add \$2. Orders under \$10., add \$1.50. NY residents add 7% tax.



Now you can pinpoint defective transistors and their circuit troubles speedily with a single, feature-packed instrument instead of a costly elaborate set-up. Performance-proven by thousands! Checks all transistor types, hi or low power, for DC current gain (beta) to 200 in 3 ranges, and leakage.


Universal test socket accepts all base configurations. Identifies NPN or PNP transistors. Dynamically tests all transistors (oscillator check) and AF, IF, RF circuits.

No external power needed. Measures DC currents to 80 ma. Complete with test leads, instruction manual and transistor listing

> Write for FREE catalog of the world-famous EMC line of test instruments.



# **ELECTRONIC DESIGN LAB CA-16**



Components not included

- Variable function generator
   HZ to 100 KHZ TTL, CMOS logic levels
- Six regulated supply voltages, all short circuit proof, including 5 volt 1 amp
- Four logic indicators and debounce switches
- Two CMOS to TTL convertors
- Two large breadboards, all point to point connections—no soldering

Everything is at the users finger tips. Our Design Lab will soon pay for itself in time and component savings. An excellent aid for engineers, technicians, students, and hobbvists. \$99.95.

Free brochure

# **CASCADE LABS**

4156 South Alder Avenue Freeland, Washington 98249

(206) 221-7483

CIRCLE 18 ON FREE INFORMATION CARD



STROBE LIGHT SCHEMITICS INCLUDED C24081 \$1.75



SOUND EFFECTS GENERATOR BASIC KIT

NOS 11'S POSSIBLE TO BUILD YOUR OWN SOUND SFFECTS CHEMINION WITHOUT SPENDING & FORTUNE, NE SUMMELY YOU WITH THE 1176477 OWN CHING THE SEMENT OF THE SEMENT O

SVDC MODEL

C23207 \$6.95

C23003

Basic Mit CONTAINING
1176477, PC SGIRD
AND INSTRUCTIONS.

2N2222 TRANSISTOR FOR ABOVE

ELECTRONIC WARNING FLASHER KITS



C23808 SR

12 VDC MODEL C23978 BIO.95

C24070

100

**ELECTRONIC** STROBOSCOPE KIT

120 VAC Xenon Strobe Kit

SAID \$29.95 Wheel of Fortune ( . \$8.99

CHANEY Y electronics inc

1 5 to 24v POWER SUPPLY KIT

MODEL # EKBOPS024

POWER SUPPORT 120

Model # FKR0PLC120

Model # E K80PS028

0-28 VOLT POWER SUPPLY KIT

work. An ideal supply for the experimenter

**5 WATT IC AUDIO AMPLIFIER KIT** 

variable Power Supply suitable for many digital and linear applications. Delivers are output current of 100ma, from 1.5v to 15v, and 500ma, from 16v to 24v.

A 120 volt power board which allows you to connect regular lamps to our LED Chaser Kits 8 channels are supplied per board with 150 watts per channel. They can be easily inter-faced for 16 channels.

A true 0 to 28 volts capable of delivering 1 amp continuous Full wave rectification, filtering and capacitance multiplication provides a clean do source for sensitive audio and digital

A general purpose 5 watt amplifier with Thermal Overload and Short Circuit Protection. Because of its low operating voltage and high power output, it allows the user to use it as an add on amplifier for car stereo

P.O. BOX 27038 DENVER CO. B0227 (303) 781-5750

Send for our free giant catalog of unique items!

CIRCLE 13 ON ERFE INFORMATION CARD

NEW . . . PRE-DRILLED PCB's FOR ALL KITS

# nnounci CRYSTAL RADIO KIT

A self powered radio which uses a resonant circuit and deter tor for AM radio reception. An ideal project for the beginner

Model # EK80CR001

PRICE \$8.95

# STROBE LITE KIT

Fantastic for special effects. Variable speed Xenon flash gives you a STILL MOTION' effect A real attention getter

Model # EK80SL001

PRICE \$21 95

# 16 CHANNEL LED CHASER KIT

A very familiar sight seen at discos, department stores, and on neon signs. 16 LED's flash in sequence up down or alter nate. Adaptable to 120 vac. (Extra)

Model # E K80L C016

PRICE \$22 95

# 16 CHANNEL MULTI-MODE LED CHASER KIT

We're proud to add this to our line. It's similar to our 15 channel led chaser but with many extra features. There are over 60 selectable modes. A few are: Up. Down, Skip, Pulse. Scramble: Single Pulse, Multi-Pulse and many more. An optional 120 vac board is available. (Extral...)

Model # EK80LCM16

PRICE: \$32.95

LTD.

Edu-Kit Ltd. P.O. Box 147 Buffalo, N.Y., 14201

**Niagara Square Station** 

Frequency Response Power Output Distortion

Specifications

Load Impedence V Supply 12 to 15vdc

Model # EK80A005

40Hz to 15KHz B(-3dB) 5 watts at 4 ohms 7 watts at 2 phims 5% at 7 watts at 20hms 2 to 16 ohms

PRICE \$19 95

PRICE \$24.95

PRICE \$39 95

RADIO-ELECTRONICS







P.O. Box 4430E Santa Clara, CA 95054 Will calls: 2322 Walsh Ave.

(408) 988-1640

INTEGRATED CIRCUITS

Same day shipment. First line parts only. Factory tested. Guaranteed money back. Quality IC's and other components at factory prices.

740017L		LM323K-5	5 95	CD4026	2 50	4116 200ns	7.95	CONNECTORS	KEYBOAROS
7400N 7402N	19	LM320K-12 LM320K-15	1.50	CD 4027 CD 4028	66 85	8/4116 200ns 45 25138	5 30	30 pin edge 2.50 44 pin edge 2.75	56 key ASCII keyboard kil \$67,50 Fully assembled 77.50
7.404N	25	LM320K-15	1 35	CD 4029	1 35	MM5262	40	100 pm edge 4 50	53 key ASCH keyboard list 60 00
7409%	23	LM320T B	1 35	CD4030	45	MM5280	3 00	100 pin edge WW 5 25	Fully assembled 70 00
7410N	20	LM3201 12	1.35	CD4035	1 35		9 95	IC SOCRETS	Enclosure Plastic 14 95
7414N	70	LM3201 15	1 35	CD4040	1 35		5 94 4 DO	Spider Tin Law Profile	Metal Enclosure 29 95
7420N	20	LM324N LM339N	1,40	CD 4042 CD 4043	85		5 00	PIN 1 UP PIN 1 UP	LEOS
7422N 7430N	39	LM339N	1 35	CD4043	85	P5101L	8 95	8 15 22 30	Red T018 15
7442%	58	LM340H 8	1 35	CD 4046	1.67	4200A	9.95	14 14 24 35	Green, Yellow T018 20
7445N	7.4	LM340H-12	1.35	CD 4849	.45		2 90	16 16 28 42 18 27 36 58	Jumbo Red 20
7:47N	58	LM340K-15	1.35	CD 4050	49		1 50 6 95	20 29 40 57	Green, Orange, Vellow Jumbo 25 Clipitis LEO Nounting Clips 8:\$1.25
7448N	77	LM340K-24 LM340T-5	1 35	CD 4051 CD 4050	1 13		6 95	2 touri 14 pm are 20	(specify red amber green yellow, clear)
7450N 7474N	35	LM340T-8	1 25	CD4066	73		9 95	WIRE WRAP LEVEL 1	debeth and super diese, Accordingly
747586	.49	LM340T-12	1.25	CD4068	40		9 95	PIN PIN	CONTINENTAL SPECIALTIES IN STOCK
7485N	.88	LM3407-15	1.25	CD 4069	40		3 50	14 32 24 86	Complete kne of breadboard test equip
74896	1.85	LM340T-18	1.25	CD 4070	50		0 00	16 33 28 1 00	MAX-100 B eigil Frec Ctr \$128.95
7490N	43	LM340T-24	1.25	CD 4071	45	415 1	6 00	10 57 40 1.23	OK WIRE WRAP TOOLS IN 110CE
7492N 7493N	43	LM350	7.50	CD4072 CD4073	45			CRYSTALS	Portable Multimeter \$18,00
7493N 7495N	69	LM377 LM379	3.50 5.00	CD4075	45	CLOCAS	5 50	1 MHz 4 50	Complete use of AP Products in stock
7.4100N	1 20	LM380N	1 00	CD4075	1 65	MM5311 MM5312	3 90	2 MHz A 50	Complete line of AP Products in Stock
74107N	35	LM381	1 60	CD4078	40	MM5314	3 90	4 MHz 4 25 5 MHz 4 25	SPECIAL PRODUCTS
74121N	34	LM382	1.60	CD 4081	35	MM5369	2 10		MMS865 Stopwatch Timer
741230	59	LM703H	65	CD4082	35	MM5841 1	4.45	10 MHz 4 25 18 MHz 3 90	with 10 po spic 9 00
74125N 74145N	45 77	L\$4709H	28	CD4916 CD4490	5 50		7 95	20 Merz 3 90	PC board 7.50
74145N 74150N	1.20	LM723HIN LM733N	50 85	CD4507	1 00	CT7010 CT7015	8 95 8 95	32 MHz 3 90	Switches Morn Fushbutton 27 3 nos slute 25
74151N	.59	LM741CH	35	CD4508	4 25	MM5375AA/N	3 90	32768 Hz 4,00	3 pos. slide .25 Encoder HD0165-5 6.95
74154N	2 00	LM241N	38	CD4510	1 02		4.90	1 8432 MHz 4 50	Pagatronics 100A Legic
74157%	.69	LM747H/8	75	CD4511	94	7205 1	6 50	3 5795 MHz 1 20	Snatyzer \$425.00
74161h	87	LM748N	1 75	CD 4515	2 52	7207	7 50	2 0100 MHz 1 95	Model 10 Tripper
74162%	1 25	LM1303N EM1304	1 75	CD4516 CD4518	1.10		15 95	2 097152 MHz 4 50 2 4576 MHz 4 50	Expander Kit \$229 00
74163N 74174N	96	LM1305	1 27	CD4518	1 02	7209	3 75	3 2768 MHz 4 50	Model 150 Bus Grapher Nr. 5369 00
741758	95	LM1307	2 00	CD4527	1 51	DS0026CN DS0056CN	3 75	5 0688 MHz 4 50	0.000
74190N	1 15	LM1310	2 75	CD4528	79	MM53104	2 50	5 185 MHz 4.50	Clock Calendar IU1 \$23.95
74192N	87	LM1458	47	CD4553	3.50	MICROPROCES		5 7143 MHz 4 50	2.8 MHz Frequency
74193N	85	LM1812	7 50	CD4566	2 25		0.95	6 5536 MHz 4 50	Counter Bit \$37.50
74221h *	2 75	LM1889 LM2111	3 00	CD4583 CD4585	2 35		0 05	14 31818 MHz 4 25 18 432 MHz 4 50	30 MHz Frequency Counter Kit \$47.75
74298N 74365N	1.65	LM2902	2 25	CD40192	3 00		9 95	22 1184 MHz 4 50	Conclusion and Control
7.4366N	89	LM3900N	60	74000	35	6800	6 95		TRANSFORMERS
74367N	89	LM3905	1.75	74004	40	6802 1	1 95	REYBOARD ENCODERS AV5-2376 \$12.50	6v 300 ma 3 25
		LM3909%	95	74010	35		4.95	AV5-2376 \$12 50 AV5-3600 17 95	12 Volt 300 ma transformer 1 25
74L SOO TTL		MC1456V	50	74C14	1 95	6850 6080A	5.95 5.95	AV5-9100 10 50	12 6V CT 600 m 3 75 12V 250 ma wall plug 2 95
74LS00N	.35	NESSON NESSSV	1 00	74020	35	9085 1	2 95	AY5-9200 16 50	12V 250 ma wall plug 2 95 12V CT 250 ma wall plug 3 50
74LS02N 74LS04N	.35	NE555A	85	74030 74048	2 25	8086 7	5 00	740922 5 50	12V CT 250 ma wall plug 3 50 24V CT 400 ma 3 95
74LS05N	40	NESSOA NESSSA	1 00	740.74	.85	280	9 95	740923 5 50	
74L 508N	45	NE566V	1 50	74076	1.75	Z80A 1	8 95	HD0165-5 6 95 AV5-9400 10 50	12V 6 amp 12 95
74LS10N	45	NE567V	1.00	74090	1.75	8212	2 90	VA3-A400 10.20	12V 500 ma wall plug 4 75
7-4LS13N	55	NE5708	4 75	74093	1 75	8214	3 95 2 90	D Connectors RS232	12V 1 amp wall olug 6 50
74LS14N	1 25	781.05	60	740154	3 00	8224	3 45	DB25P 3 62	10/15 VAC 8/16 VA wall plug 9 75
74LS20N 74LS22N	45	78L08 78M05	85	74C160 74C175	2 00	8228	4 95	DB25S 5 20	
74LS28N	45	75108	1 75	740192	2 25	8251	6 95	Cover 1 67 DE9S 1 95	DISPLAY LEOS
74LS30N	45	75491CN	50	74C221	2 50	8253 1	5 00	DA15P 2 10	MAN1 CA 270 2 90
74L533N	75	75492CN	55	740905	6 00		5 75 0 95	DA15S 3 10	MAN3 CC 125 39 MAN72/74 CA CA 300 1 00
74L538N	75	75494CN	89	74C905 74C914	75 1.95	8259 1	4 95	Complete Set 9 50	DL704 CC 300 1 25
74LS74N 74LS75N	1 25			740914	1 95	BROZER NAS B	3 95		DI 207/01 707D CA 300 1 00
74L573N	1 00	A to 0 CO	VERTER	740923	6 00	1802 DP plas 1	7.95	Hickob 3's Digit LEO mul-	DL727/728 CA/CC 500 1 90
74LS93N	1 00	80388	4 50	740925	7 50	1861P 1	1.50	Signweich Mit 24,95	
7.4LS95N	1 10	6700CJ	13 95	740926	6 95	CDP1802CD 2	8 95		
74LS107N	65	8701CW	22 00	740927	6 95	CDP18020 3 CDP1861 1	5 95		
74LS112N	65	8750CJ LD130	13 95			AND LOCAL I			
74LS113N 74LS1329L								Digital Clock Bit 14.95	FMD503/510 CC/CA 500 90
74LS136N	A C	9400CJW/F	9 95	INTERFACE 8095	65	DART FIFO		#8/16E Eprom Bit	FND503/510 GC/GA 500 90 FND800/807 GC/GA 800 2 20
	65	9400CJV/F ICL 7103	7 40	8095 8096	65 .65	AVS. 1013	5 50	BE/16E Eprom Eri (loss PROMS) - \$89.00	FND503/510 CC/CA 500 90 FND800/807 CC/CA 800 2 20 3 digit Bubble 60
74LS151N	1 10	9400CJV/F ICL7103 ICL7107	7.40	8095 8096 8097	65	AY5-1013 AY5-1014	5 50	86/166 Eprom Eit (loss PROMS) 589 00 Metherheard 539 00	FND503/510 CC/CA 500 90 FND600/807 CC/CA 800 2 20 3 digit Bubble 6 digit Bubble
74LS155N	1 10 1 10	9400CJV/F ICL7103 ICL7107	7 40	8095 8096 8097 8098	.65 65	AY5-1013 AY5-1014	5 50	BE/16E Eprom Eri (loss PROMS) - \$89.00	FND503/510
74LS155N 74LS157N	1 10 1 10 1 10	9400CJV/F ICL7103 ICL7107 DMOS	7 40 9 50 14 25	8095 8096 8097 8098 8109	.65 65 1.25	AY5-1013 AY5-1014 3341	5 50	all/168 Eprom BH (less PROMS) \$89.00 Methorheard \$39.00 Extender Board \$15.00 RESISTORS \( \text{watt 5} \)	MiDS03/510   CC/CA 500 90   FND800/807   CC/CA 800 2 20 3 digit Bubble 80   CG/CA 800 2 20   CG/CA 800 2
74LS155N 74LS157N 74LS162N	1 10 1 10 1 10 1 65	9400CJV/F ICL7103 ICL7107 DMDS CD4000	7 40 9 50 14 25	8095 8096 8097 8098 8109 8110	.65 65 1 25 4 50	AY5-1013 AY5-1014 3341 PROM	5 50 7 50 6 95	######################################	#\(\text{M\tilde{\text{M\tilde{\text{S}}}}\) \(\text{M\tilde{\text{Ci-CA}}}\) \(\text{500}\) \(\text{90}\) \(\text{90}\) \(\text{800}\) \(\text{90}\) \(\text{3 digit Bubble}\) \(\text{80}\) \(\text{4 digit Bubble}\) \(\text{80}\) \(\text{60}\) \(\text{Fluorescent}\) \(\text{1.75}\) \(\text{03}\) \(\text{70}\) \(\text{70}\) \(\text{70}\) \(\text{60}\) \(\text{70}\) \(\text{70}\) \(\text{60}\) \(\text{70}\) \(\text{70}\) \(\text{60}\) \(\text{70}\) \(\text{70}\) \(\text{60}\) \(\text{60}\) \(\text{70}\) \(\text{70}\) \(\text{60}\) \(\text{60}\) \(\text{70}\) \(\text{70}\) \(\text{60}\) \(\text{70}\)
74LS155N 74LS157N 74LS162N 74LS163N	65 1 10 1 10 1 10 1 65 1 65	9400CJV/F ICL7103 ICL7107 DMDS CD4000 CD4001	7 40 9 50 14 25	8095 8096 8097 8098 8109 8110 8113	.65 65 65 1 25 4 50 3 00 5 50	AY5-1013 AY5-1014 3341 PROM 1702A	5 50 7 50 6 95 4.95	### ##################################	#MD503/s10 CC/CA 500 90 FND600/907 CC/CA 500 90 3 dight Bubble 60 4 dight Bubble 80 DD6 Floorescent 1.75 DG10 Floorescent 1.75 T1 dight display 1 25 7520 Clarex phintocells 39 II 111 the 95 50
74LS155N 74LS157N 74LS162N 74LS163N 74LS174N 74LS190N	65 1 10 1 10 1 10 1 65 1 65	9400CJV/F ICL7103 ICL7107 PMDS CD4000 CD4001 CD4001 CD4002 CD4006	7 40 9 50 14 25 25 35 35 1 10	8095 8096 8097 8098 8109 8110 8113 8120 6723	.65 65 65 1 25 4 50 3 00 5 50 3 10	AV5-1013 AV5-1014 3341 PROM 1702A 25138 upper c 2708	5 50 7 50 6 95 4,95 ase 8 7 75	### ##################################	FNIDS03510 CCCA 500 90 FNIDS0407 CCCA 500 2 20 3 dopt 8ubbse 60 DG6 Fluorescent 1.75 DG10 Fluorescent 1.75 10 dopt display 125 7520 Clares phistocells 39 71,311 Her DG105 110
74LS155N 74LS157N 74LS162N 74LS163N 74LS174N 74LS190N 74LS221N	65 1 10 1 10 1 65 1 65 2 00 1 25 2 50	9400CJV/F ICL7103 ICL7107 PMDS CD4000 CD4001 CD4001 CD4002 CO4006 CD4007	7 40 9 50 14 25 25 35 35 1 10 35	8095 8096 8097 8098 8109 8110 8113 8120 8723	.65 65 65 4 50 3 00 5 50 3 10 3 50	AV5-1013 AV5-1014 3341 PROM 1702A 25138 upper c 2708 2716T1	5 50 7 50 6 95 4.95 ase 8 7 75 18 00	### RESIDENCE	FNIDS03510 CC/CA 500 90 FNIDS03807 CC/CA 500 90 3 digit Bubble 60 DGB fluoresceril 1.75 DG 10 fluoresceril 1.75 10 digit sopial 175 10 digit sopial 175 1757 Cares philocells 33 TLIST File CC 130 50 MM44-610 CA 0 120
74LS155N 74LS157N 74LS162N 74LS163N 74LS174N 74LS190N 74LS221N 74LS258N	65 1 10 1 10 1 10 1 65 1 65 2 00 1 25 2 50 1 60	9400CJV/F ICL7103 ICL7107 PMDS CD4000 CD4001 CD4002 CD4006 CD4006 CD4007 CD4008	7 40 9 50 14 25 25 35 35 1 10 35 28	8095 8096 8097 8098 8109 8110 8113 8120 8123 8124 8125	65 65 1 25 4 50 3 00 5 50 3 10 3 50 3 20	AV5-1013 AV5-1014 3341 PROM 1702A 25138 upper G 2706 271671 2716 Intel	5 50 7 50 6 95 4,95 ase 8 7 75 18 00 23 00	#E/18E Egram BH (lass PROMS) \$89 00 Metharbard \$39 00 Estender Board \$15 00 RESISTORS \( watt 5 \) 10 per type 035 7 25 per type 025 100 per type 015 1000 per type 015 1000 per type 015 1000 per type 015	FNIDS03510 CCCA 500 90 FNIDS04807 CCCA 500 90 2 0 3 digit Bubble 60 DGB Fluorescent 1.75 10 digit sisple philoses 39 TL311 her 1131 her 11
74LS155N 74LS157N 74LS162N 74LS163N 74LS174N 74LS190N 74LS221N	65 1 10 1 10 1 65 1 65 2 00 1 25 2 50	9400CJV/F ICL 7103 ICL 7107 PMDS CD 4000 CD 4001 CD 4002 CD 4006 CD 4007 CD 4008 CD 4009	7 40 9 50 14 25 25 35 35 1 10 35 28 45	8095 8096 8097 8098 8109 8110 8120 8123 8124 8125 8126	65 65 1 25 4 50 3 00 5 50 3 10 3 50 3 20 1 69	AV5-1013 AV5-1014 3341 PROM 1702A 25138 upper of 276679 2716 Intel 8-2716 Intel 18	5 50 7 50 6 95 4.95 ase 8 7 75 18 00 23 00 60 00	#E/15E Egesm Bit (less PROMS) Motherhand \$39 00 Extender Board \$15 00 RESISTORS % wast 5% 10 per type 0.3 75 25 per type 0.25 1000 per type 0.15 1000 per type 0.15 5 per type 6.75 5 per type 6.75	PHID0031-10 CCCA 500 90 PhiD00070 CCCA 500 90 PhiD00070 CCCA 500 90 PhiD00070 CCCA 500 90 PhiD00070 CCCA 500 PhiD00070 CCCA 500 PhiD00070 CCCA 500 PhiD00070
74LS155N 74LS157N 74LS163N 74LS163N 74LS174N 74LS174N 74LS221N 74LS258N 74LS258N 74LS367N	65 1 10 1 10 1 10 1 65 1 65 2 00 1 25 2 50 1 60	9400CJV/F ICL7103 ICL7107 CD4000 CD4000 CD4001 CD4002 CD4006 CD4007 CD4008 CD4009 CD4010	7 40 9 50 14 25 25 35 35 1 10 35 28 45 45	8095 8096 8097 8109 8110 8110 8120 8120 8124 8124 8125 8126 8126	65 65 1 25 4 50 3 00 5 50 3 10 3 50 3 50 1 69 2 75	AV5-1013 AV5-1014 3341 PROM 1702A 25138 upper G 2706 2716 Intel B 2716 Intel B 2736 Intel	5 50 7 50 6 95 4,95 ase 8 7 75 18 00 23 00 60 00 65 00	#E/18E Egram BH (lass PROMS) \$89 00 Metharbard \$39 00 Estender Board \$15 00 RESISTORS \( watt 5 \) 10 per type 035 7 25 per type 025 100 per type 015 1000 per type 015 1000 per type 015 1000 per type 015	FND9039310 CCCA 500 90 Ph PD8009807 CCCA 800 90 Ph PD8009807 CCCA 800 90 Ph PD8009807 CCCA 800 92 Ph PD8009807 Ph PD8009
74LS155N 74LS157N 74LS162N 74LS163N 74LS174N 74LS190N 74LS221N 74LS258N 24LS367N LIMEAR	65 1 10 1 10 1 10 1 65 2 00 1 25 2 50 1 60 1 65	9400CJV/F ICL 7103 ICL 7107 PMDS CD 4000 CD 4001 CD 4002 CD 4006 CD 4007 CD 4008 CD 4009	7 40 9 50 14 25 25 35 35 1 10 35 28 45	8095 8096 8097 8098 8109 8110 8120 8123 8124 8125 8126	65 65 1 25 4 50 3 00 5 50 3 10 3 50 3 20 1 69	AV5-1013 AV5-1014 3341 PROM 1702A 25138 upper c. 2706 2716179 2716 Intel 8-2716 Intel 8-2732 2758 8741A	5 50 7 50 6 95 4.95 ase 8 7 75 18 00 23 00 65 00 22 50 60 00	### 200   ### 20	FBD9039310 CCA 500 90 2 PM PBD903907 CDCA 800 90 2 PM PBD903907 CDCA 800 90 2 PM PBD903907 CDCA 800 2
74LS155N 74LS162N 74LS162N 74LS163N 74LS190N 74LS221N 74LS221N 74LS2568N 74LS367N LINEAR CA3045 CA3046	65 1 10 1 10 1 10 1 65 2 00 1 25 2 50 1 60 1 65	9400CJV/F ICL7103 ICL7107 EMDS CD4000 CD4001 CD4002 CD4006 CD4007 CD4008 CD4009 CD4010 CD4011 CD4011 CD4011	7 40 9 50 14 25 25 35 35 1 10 35 28 45 45 45 35 28 28 27	8095 8097 8097 8098 8109 8110 8113 8120 8123 8124 8125 8126 8126 8127	65 65 1 25 4 50 3 00 5 50 3 10 3 50 3 20 1 69 2 75 1 69	AY5-1013 AY5-1014 3341 1702A 25138 upper of 2708 2716 Intel 8:2716 Intel 8:2716 Intel 8:2736 2736 8:7418 8:7448	5 50 7 50 6 95 4,95 8se 8 7 75 18 00 23 00 65 00 65 00 65 00 65 00	### 158 Eprism EH (lass PROMS)	Felbools-in CCCA 500 90 Physiological CCCA 500 Physiological P
74LS155N 74LS162M 74LS162M 74LS163N 74LS177-N 74LS190N 74LS221N 74LS258N 74LS367N LINEAR CA3045 CA3046 CA3081	65 1 10 1 10 1 10 1 65 1 65 2 00 1 25 2 50 1 60 1 65	9400CJV/F ICL 7103 ICL 7107 CM DS CD 4000 CD 4001 CD 4002 CD 4006 CD 4007 CD 4008 CD 4009 CD 4011 CD 4011 CD 4012 CD 4013 CD 4013 CD 4013	7 40 9 50 14 25 25 35 35 10 35 28 45 45 35 28 45 28 45 28 45	8095 8096 8097 8098 8109 8110 8113 8120 8123 8124 8125 8126 8126 8127 8128	65 65 1 25 4 50 3 00 5 50 3 10 3 50 3 20 1 69 2 75 1 69	AY5-1013 AY5-1014 33-61 PROM 1702A 25138 upper c 2708 2716 Intel 8,2716 Intel 12732 2756 8,2716 Intel 8,7418 8,7418 8,74	5 50 7 50 6 95 4.95 8 8 7 75 18 00 23 00 65 00 65 00 65 00 65 00 65 00 65 00	### SEPROMS - \$89.00 km   \$89.	FHIDDOSISTO   CICCA SOD 90   PD00007807   CICCA SOD 90   2 PD   PD0007807   CICCA SOD 90   2 PD   PD0007807   CICCA SOD 90   2 PD   PD0007807   CICCA SOD 90   PD007807807   CICCA SOD 90   PD007807807   CICCA SOD 90   PD007807807807   CICCA SOD 90   PD0078078078078078078078078078078078078078
74LS155N 74LS162N 74LS162N 74LS163N 74LS163N 74LS190N 74LS221N 74LS258N 74LS367N LIMEAR CA3046 CA3046 CA3081 CA3082	65 1 10 1 10 1 10 1 65 2 00 1 25 2 50 1 60 1 65 1 65 1 65 1 65 1 65	9400CJV/F ICL7103 ICL7107 CD4000 CD4001 CD4001 CD4006 CD4006 CD4008 CD4009 CD4010 CD4011 CD4011 CD4013 CD4013 CD4013 CD4014 CD4014 CD4014 CD4015	7 40 9 50 14 25 25 35 35 35 28 45 35 28 45 26 17 1 26	8095 8096 8097 8096 8110 8110 8110 8120 8120 8124 8125 8126 8126 8127 8128 8128 8128 8129 8138 8148 8148 8148 8148 8148 8148 8148	.65 65 65 1 25 4 50 3 00 5 50 3 50 3 50 3 50 1 69 2 75 1 69	AV5-1013 AV5-1014 3341 PROM 1702A 2513B upper of 2706 2706 2706 Tritle B 2716 Intel 11 2732 2758 B 7448 B 740 B B 8748 B 748 B	5 50 7 50 6 95 4.95 8 7 75 18 00 23 00 65 00 65 00 65 00 65 00 65 00 65 00	### 158 Eprism EH (lass PROMS)	Felboobs16 CCCA 500 90 FhD0009807 CDCA 800 92 3 dight Bubbe si might Bubbe si mig
74LS155N 74LS157N 74LS162N 74LS163N 74LS193N 74LS221N 74LS221N 74LS227N LINE AR CA3045 CA3046 CA3081 CA3082 CA3082 CA3089	65 1 10 1 10 1 10 1 65 2 00 1 25 2 50 1 60 1 65 1 65 1 65 2 90 1 65 1 65 2 90 1 65 1 65 2 90 1 65 1 65 1 65 1 65 1 65 1 65 1 65 1 65	9400CJV:FICL.7103 ICL.7103 ICL.7107 CM-DS CD.4000 CD.4001 CD.4002 CD.4006 CD.4007 CD.4008 CD.4009 CD.4009 CD.4011 CD.4011 CD.4011 CD.4013 CD.4014 CD.4015 CD.4016	7 40 9 50 14 25 25 35 35 35 35 28 45 45 45 45 125 125 155	8095 8096 8097 8098 8109 8110 8113 8120 8123 8124 8125 8125 8126 6128 8197 8198 MOSIME MO 2101-1	.65 65 65 1 25 4 50 3 00 5 50 3 50 3 50 3 50 1 69 2 75 1 69 1 69	AY5-1013 AY5-1014 3341 PROM 1702A 25138 upper ci 2708 2716 Intel 82716 Intel 87418 8748 8 16745 8 16745 8 16755 8 168523	5 50 7 50 6 95 4,95 ase 8 7 75 18 00 23 00 65 00 65 00 65 00 65 00 65 00 65 00 65 00 65 00 65 00	### 38   ###	FHIDD039310 CCCA 500 90 FD0007807 CDCA 800 20 3 digit Bubbe graph of the properties
74LS157h 74LS157h 74LS162N 74LS163N 74LS174h 74LS190h 74LS221N 74LS258h 74LS367h LINE AR CA3046 CA3046 CA3081 CA3082 CA3082 CA3014N AI	65 1 10 1 10 1 10 1 65 2 00 1 25 2 50 1 60 1 10 1 80 1 10 2 95 4 35	9400CJV:FICL 7103 ICL 7103 ICL 7107 PMDS CD 4000 CD 4000 CD 4002 CD 4000 CD 4007 CD 4008 CD 4009 CD 4010 CD 4011 CD 40	7 40 9 50 14 25 25 35 35 1 10 35 28 45 35 28 45 35 27 1 25 1 00 5 1 00 5 1 00 6	8095 8096 8097 8096 8110 8110 8110 8120 6123 8124 8125 8126 8197 8198 MOSIME MO 2101-1 2102-1	.65 65 65 1 25 4 50 3 00 5 50 3 50 3 50 3 50 1 69 2 75 1 69	AV5-1013 AV5-1014 3341 PROM 1702A 2513B upper of 2706 2706 2706 Tritle B 2716 Intel 11 2732 2758 B 7448 B 740 B B 8748 B 748 B	5 50 7 50 6 95 4.95 8 7 75 18 00 23 00 65 00 65 00 65 00 65 00 65 00 65 00	######################################	February 2018 - 1 - 1 - 1 - 1 - 1 - 1 - 1 - 1 - 1 -
74LS157h 74LS157h 74LS162N 74LS162N 74LS174h 74LS190h 74LS27h 74LS258N 74LS367h LIME AR CA3045 CA3046 CA3046 CA3082 CA3082 CA3083 CA3083 CA3083 CA3084 CA307h LM307h LM307h	65 1 10 1 10 1 10 1 65 2 00 1 25 2 50 1 65 1 65 1 65 1 65 1 65 1 80 1 90 2 95 4 35 8 35	9400CJV/F ICL7103 ICL7107 PM95 CD4001 CD4001 CD4002 CD4006 CD4007 CD4009 CD4009 CD4010 CD4010 CD4013 CD4013 CD4014 CD4015 CD4015 CD4017 CD4017 CD4019 CD4019	7 40 9 50 14 25 25 35 35 10 35 28 45 45 35 28 17 1 25 1 05 9 44 45	8095 8096 8097 8098 8109 8110 8113 8120 8123 8124 8125 8125 8125 8126 6128 8198 8198 8198 8198 8198	.65 65 65 4 50 3 00 5 50 3 10 3 50 1 69 2 75 1 69 1 69	AV5-1013 AV5-1014 3341 PROM 1702A 25138 upper of 2706 2706 E 2716 Intel 8 2716 Intel 12 732 E 748 B 74	5 50 7 50 6 95 4.95 8 4.95 8 7 75 00 66 00 66 00 00 66 00 22 50 66 50 00 66 55 00 2 95 6 50 3 7 5 6 50 3 7 5 6 50 3 7 5 6 50 3 7 5 6 50 50 50 50 50 50 50 50 50 50 50 50 50	### 38   ###	FND003910   CCCA 500 90   PD0000807   CCCA 800 90   PD0000807   CCCA 800 90   PD0000807   CCCA 800   PD000807   CCCA 800   PD000807   CCCA 800   PD000807   PD00080
74LS157b; 74LS157b; 74LS162b; 74LS163b; 74LS177b; 74LS197b; 74LS22b; 74LS28b; 74LS367b; LIMEAR CA3045 CA3045 CA3082 CA3082 CA3082 CA3082 CA3082 CA3084 CA3064 CA3064 CA3064 CA3064 CA3064 CA3064 CA3064 CA3064 CA3064 CA3064 CA3064 CA3064 CA3064 CA3065 CA3065 CA3064 CA3065 CA3066 CA306	65 1 10 1 10 1 65 1 65 2 00 1 25 2 50 1 60 1 65 2 95 4 87 35 87 35 1 00	9400CJV/F ICL7103 ICL7107 D4DS CD4001 CD4001 C04006 CD4007 CD4009 CD4011 CD4011 CD4013 CD4013 CD4014 CD4013 CD4014 CD4019 CD4019 CD4019 CD4019 CD4019 CD4019 CD4019 CD4019	7 40 9 50 14 25 25 35 35 100 35 28 45 45 45 28 125 100 505 94 45 105	8096 8097 8098 8097 8098 81709 8170 8171 8120 8123 8124 8125 8126 8127 81798 8199 8190 8101-1 2102-1 2102-1 2102-1 2104-1	.65 65 65 1 25 4 50 3 00 5 50 3 10 1 69 2 75 1 69 2 95 1 69 2 95 3 34 1 69 4 96	AV5-1013 AV5-1014 3341 PROM 1702A 25138 upper of 2706 2716 intel 8.2716 intel 8.2716 intel 8.2716 intel 8.7418 8.7418 8.748 8 8.7418 8.748 8 8.748 8	5 50 7 50 6 95 4,95 8se 8 7 7 7 18 00 23 00 65 00 65 00 25 50 65 00 25 50 65 00 25 50 65 00 25 50 65 00 85 0	### A Transport   1	February 1
74LS1579- 74LS1579- 74LS162N- 74LS162N- 74LS190N- 74LS21N- 74LS221N- 74LS267N- LIMEAR- CA3046- CA3046- CA3046- CA3081-	65 1 10 1 10 1 10 1 65 1 65 2 00 1 65 2 50 1 60 1 60 1 90 2 95 4 35 87 35 1 00 1 50	9400CJV/F ICL7103 ICL7107 ICL7	7 40 9 50 14 25 25 35 35 35 28 45 35 28 45 27 1 25 1 05 9 45 1 05 9 45 1 05 1 05 1 05 1 05 1 05 1 05 1 05 1 0	8096 8097 8096 8097 8099 8110 8110 8123 8123 8123 8124 8125 8126 8126 8127 8128 8129 8129 8129 8129 8129 8129 8129	.65 65 65 125 450 300 550 310 350 320 169 275 169 169 295 134 160 495	AY5-1013 AY5-1014 3341 PROM 1702A 25138 upper of 2706 2718 triple 2716 triple 12732 275 triple 87418 8748 8748 8748 8748 8748 8748 874	5 50 7 50 6 95 4,95 8se 8 7 7 18 00 23 00 65 00 65 00 65 00 65 00 3 75 8 50 8 50 8 50 8 50 8 50 8 50 8 50 8 5	### 1948 Epinon ### 1949   5840 00   1840 00	Feb003/3-10 C/CA 500 90 70 PA09007807 C/CA 500 PA09007807 C/CA 500 PA09007807 PA09007807 PA0900780780 PA0900780780 PA0900780780 PA0900780780 PA0900780780 PA0900780780 PA0900780 PA09000780 PA0900780 PA
74LS157b; 74LS157b; 74LS157b; 74LS162b; 74LS162b; 74LS197b; 74LS22b; 74LS258b; 74LS258b; 74LS258b; 74LS258b; 14S3045; CA3045; CA3046; CA3081; CA3089; LM301Ab; LM305b; LM305b; LM3098; LM3098; LM31998; LM31998; LM31998; LM3114b; M3114b;	65 1 10 1 10 1 10 1 65 1 65 2 00 1 65 2 50 1 60 1 65 2 95 1 60 1 90 2 95 35 87 35 87 90	9400CJV/F ICL7103 ICL7107 ICL7103 ICL7107 ICL7103 ICL7107 ICL7103 ICL7107 ICL7103 ICL7107 ICL7	7 40 9 50 14 25 25 35 35 1 10 35 28 45 35 28 45 35 28 45 35 1 25 1 05 9 10 9 10 9 10 9 10 9 10 9 10 9 10 9 10	8096 8097 8097 8109 8109 8110 8110 8123 8123 8123 8124 8125 8126 8126 8127 8129 8129 8129 8129 8129 8129 8129 8129	.65 65 65 1 25 4 50 3 00 5 50 3 20 1 69 2 75 1 69 1 69 9 34 1 60 4 95 3 75	AYS-1013 AYS-1014 3341 7702A 7702A 2718 upper c 2718 or 2718 intel 82716 intel 17248 87418 87418 87418 8825123 8825123 8825123 8825123 8825123 8825123 8825123 8825123 8825123 8825123	5 50 7 50 6 95 4.95 7 750 6 95 4.95 8 7 75 60 00 65 00 22 50 65 00 22 50 65 00 8 50 8 50 8 75 8 75 8 75 8 75 8 75	### Common Process of Common P	FRIDOSISTI CICCA 500 90 FRIDOSISTI CICCA 500 10 FRIDOS
74LS157b; 74LS157b; 74LS162b; 74LS162b; 74LS162b; 74LS190b; 74LS221b; 74LS228b; 74LS228b; 74LS28b; 74LS367b; LWEAR; CA3046; CA3046; CA3081; CA3082; CA3081; LM305b; LM305b; LM305b; LM307b; LM311b; LM307b; LM311b; LM3177k; LM31177k;	65 1 10 1 1 10 1 1 65 5 2 2 50 0 1 1 60 1 1 90 0 2 4 35 87 7 3 7 5 9 0 3 7 7 5	9400CJV/F ICL7103 ICL7107 DH05 CD4001 CD4001 CD4001 CD4002 CD4006 CD4007 C04008 CD4007 CD4013 CD4013 CD4013 CD4013 CD4013 CD4013 CD4014 CD4014 CD4015	7 40 9 50 14 25 25 35 35 35 28 45 35 28 45 27 1 25 1 05 9 45 1 05 9 45 1 05 1 05 1 05 1 05 1 05 1 05 1 05 1 0	8096 8097 8097 8109 8110 8110 8123 8123 8123 8124 8125 8126 8126 8127 8129 8129 8129 8129 8129 8129 8129 8129	.655 65 65 65 65 65 65 65 65 65 65 65 65	AY5-1013 AY5-1014 3341 PROM 1702A 25138 upper of 2706 2718 triple 2716 triple 12732 275 triple 87418 8748 8748 8748 8748 8748 8748 874	5 50 7 50 6 95 4,95 8se 8 7 7 18 00 23 00 65 00 65 00 65 00 65 00 3 75 8 50 8 50 8 50 8 50 8 50 8 50 8 50 8 5	### Common Process of Common P	FRIDOSISTI CICCA 500 90 FRIDOSISTI CICCA 500 10 FRIDOS
74LS157b; 74LS157b; 74LS157b; 74LS162b; 74LS162b; 74LS197b; 74LS22b; 74LS258b; 74LS258b; 74LS258b; 74LS258b; 14S3045; CA3045; CA3046; CA3081; CA3089; LM301Ab; LM305b; LM305b; LM3098; LM3098; LM31998; LM31998; LM31998; LM3114b; M3114b;	65 1 10 1 10 1 10 1 65 1 65 2 00 1 65 2 50 1 60 1 65 2 95 1 60 1 90 2 95 35 87 35 87 90	9400CJV/F ICL7103 ICL7107 ICL7103 ICL7107 ICL7103 ICL7107 ICL7103 ICL7107 ICL7103 ICL7107 ICL7	7 40 9 50 14 25 25 35 35 35 28 45 35 28 47 1 20 55 94 45 1 35 1 28 28 28 28 28 28 28 28 28 28 28 28 28 2	8096 8097 8097 8109 8109 8110 8110 8123 8123 8123 8124 8125 8126 8126 8127 8129 8129 8129 8129 8129 8129 8129 8129	.655 65 65 65 65 65 65 65 65 65 65 65 65	AY5-1013 AY5-1014 3341 PROM 17027A 25138 upper of 2716 Tritol 8.2716 Intel 8.2716 Intel 8.2716 Intel 8.2716 Intel 8.2716 Intel 8.2716 Intel 8.2716 Intel 8.240.8 87418 8748.8 8748.8 8625123 8625123 8625123 8625123 8625126 8625136 8625136 8625136 8625136 8625136 8625136 8625136 8625136	5 50 7 50 6 95 4,95 8se 8 7 75 123 00 60 00 65 00 65 00 66 00 65 00 66 0	### 1948 Epinon ### 1949   5840 00   1840 00	FRIDOSISTI CICCA 500 90 FRIDOSISTI CICCA 500 10 FRIDOS

# **PROM Eraser**

assembled. 25 PROM capacity \$37.50 (with timer \$69,50), 6 PROM capacity OSHA/ UL version \$69,50 (with timer \$94,50).

Z80 Microcomputer
16 bit I/O, 2 MHz clock, 2K RAM, ROM Bread-board space. Excellent for control. Bare Board
\$28.50. Full kit \$99.00. Monitor \$20.00. Power
Supply Kit \$35.00. Tiny Basic \$30.00

S-100 Computer Boards

8K Static Godbout Eco	no IIA Kit 145.00	
16K Static Godbout Eco		
24K Static Godbout Econ	o VIIA-24 Kit 435.00	
32K Static Godbout Eco	no X-32 Kit 575.00	
16K Dynamic RAM KIt	199.00	
32K Dynamic RAM Kit	310.00	
64K Dynamic RAM Kit	470.00	
Video Intertace Kit	\$135.00	

80 IC Update Master Manual \$55.00 Comp. IC data selector, 2700 pg. master reference guide. Over 51,000 cross references. Free update service through 1980. Domestic postage \$3.50.

# Modem Kit \$60.00

State of the art, orig., answer. No tuning necessary. 103 compatible 300 baud. In expensive acoustic coupler plans included

# LRC 7000 + Printer \$389.00

40/20 column dot matrix impact, std. paper Interface all personal computers.

64/40/32/20 version \$405.00. Optional cables

LRC 7000 printer Interface cable for Super Elf with spftware \$26,00

# NiCad Battery Fixer/Charger Kit

Opens shorted cells that won't hold a charge and then charges them up, all in one kit w/full parts and instructions.

# Rockwell AIM 65 Computer

6502 based single board with full ASCII keyboard and 20 column thermal printer, 20 char, alphanumenc display, ROM monitor, fully expandable. \$375.00, 4K version \$450.00, 4K Assembler \$85.00, 8K Basic Interpreter \$100.00.

Special small power supply for AIM65 assem, in frame \$54.00. Complete AIM65 in thin briefcase with power supply \$499.00. Molded plastic enclosure to fit both AIM65 and power supply \$47.50. Special Package Price: 4K AIM, 8K Basic,

ower supply, cabinet \$599.00
AIM65/KIM/VIM/Super Elf 44 pin expansion board; 3 female and 1 male bus. Board plus 3 connectors \$22.95.

60 Hz Crystal Time Base Kit \$4.40 Converts digital clocks from AC line frequency to crystal time base. Outstanding accuracy.

Video Modulator Kit Convert TV set into a high quality monitor w/o affecting usage. Comp. lut w/full instruc.

Multi-voll Computer Power Supply 8v 5 amp, ±18v .5 amp, 5v 1 5 amp, -5v .5 amp, 12v .5 amp, -12v option, ±5v, ±12v are regulated Basic Kit \$29.95. Krt with chassis and all hardware \$43.95. Add \$4.00 shipping. Kit of hardware \$14.00. Woodgrain case \$10.00. \$1.50 shipping



# RCA Cosmac 1802 Super Elf Computer \$106.95

Compare features before you decide to buy any other computer. There is no other computer on the market today that has all the desirable benefits of the Super Elf for so little money. The Super Elf is a small single board computer that does many big things. It is an excellent computer for training and for learning programming with its machine language and yet it is easily expanded with additional memory, Full Basic, ASCII Keyboards, video character generation, etc.

Before you buy another small computer, see if it includes the following features: ROM monitor State and Mode displays; Single step; Optional address displays, Power Supply; Audio Amplifier and Speaker; Fully socketed for all IC's; Real cost of in warranty repairs: Full documentation.

The Super Elf includes a ROM monitor for pro gram loading, editing and execution with SINGLE STEP for program debugging which is not included in others at the same price. With SINGLE STEP you can see the microprocessor chip operating with the unique Quest address and data bus displays before, during and after executing in-structions. Also, CPU mode and instruction cycle are decoded and displayed on 8 LED indicators.

An RCA 1861 video graphics chip allows you to connect to your own TV with an inexpensive video modulator to do graphics and games. There is a speaker system included for writing your own music or using many music programs already written. The speaker amplifier may also be used to drive relays for control purposes.

A 24 key HEX keyboard includes 16 HEX keys

# Super Expansion Board with Cassette Interface \$89.95

This is truly an astounding value! This board has been designed to allow you to decide how you want it optioned. The Super Expansion Buard comes with 4K of low power RAM fully addressable anywhere in 64K with built-in memory pro-tect and a cassette interface. Provisions have been made for all other options on the same board and it fits neatly into the hardwood cabinet alongside the Super Eff. The board includes slots for up to 6K of EPROM (2708, 2758, 2716 or Ti 2716) and is fully socketed. EPROM can be used for the monitor and Tiny Basic or other purposes.

A IK Super ROM Monitor \$19.95 is available as an on board option in 2708 EPROM which has been preprogrammed with a program loader editor and error checking multi file cassette read/write software, (relocatable cassette file) another exclusive from Quest. It includes register save and readout, block move capability and video graphics driver with blinking cursor. Break

Announcing Quest Super Basic

Announcing Quest Super Basic now available. Quest was the first company worldwide to ship a full size Basic for 1802 Systems. A complete function Super Basic by Ron Center including floating point capability with scientific notation (number range ± .17E<sup>30</sup>), 32 bit integer ±2 billion; multi dim arrays, string arrays, string manipulation, cassette I/O, save and load, basic, data and machine language programs; and over 75 statements functions and operations. 75 statements, functions and operations

# Gremlin Color Video Kit \$69.95

32 x 16 alpha/numerics and graphics; up colors with 6847 chip; 1K RAM at E000. I Into Super Eff 44 pin bus. No high res. graphics On board RF Modulator Kit \$4.95

1802 16K Dynamic RAM Kit \$149.00

Expandable to 32K, Hidden refresh w/clocks up to MHz w/no wait states. Addl. 16K RAM \$63.00 Super Elf 44 pin expansion board; 3 female and 1 male bus. Board plus 3 connectors \$22.95 Tiny Basic Extended on Cassette \$15.00

(added commands include Stringy, Array, Cassette I/O etc.)

\$ 9.95 S-100 4-Slot Expansion Super Monitor VI.I Source Listing

plus load, reset, run, wait, input, memory prolect, monitor select and single step. Large, on board displays provide output and optional high and low address. There is a 44 pin standard connector slot for PC cards and a 50 pin connector slot for the Quest Super Expansion Board. Power supply and sockets for all IC's are included in the price plus a detailed 127 pg. instruc-tion manual which now includes over 40 pgs. of software info. including a series of lessons to help get you started and a music program and graphics target game. Many schools and univer-slities are using the Super Elf as a course of study. OEM's use it for training and R&D

Remember, other computers only offer Super Elf features at additional cost or not at all. Compare before you buy. Super Elf Kit \$106.95, High address option \$8.95, Low address option \$9.95. Custom Cabinet with drilled and labelled plexiglass front panel \$24.95. All metal Expansion Cabinet, painted and silk screened, with room for 5 S-100 boards and power supply \$57,00. NICad Battery Memory Saver Kit \$6,95.
All kits and options also completely assembled and tested.

Questdata, a software publication for 1802 computer users is available by subscription for \$12.00 per 12 issues. Single issues \$1.50. Issues 1-12 bound \$16.50.

Tiny Basic Cassette \$10.00, on ROM \$38.00, original Elf kit board \$14.95. 1802 software; Moews Video Graphics \$3.50. Games and Music \$3,00, Chip 8 Interpreter \$5,50.

points can be used with the register save feature to isolate program bugs quickly, then follow with single step. If you have the Super Expansion Board and Super Monitor the monitor is up and running at the push of a button.

Other on board options include Parallel Input and Output Ports with full handshake. allow easy connection of an ASCII keyboard to the input port. RS 232 and 20 ma Current Loop for teletype or other device are on board and if you need more memory there are two S-100 slots for static RAM or video boards. Also a 1K Super Monitor version 2 with video driver for full capability display with Tiny Basic and a video interface board. Parallel I/O Ports \$9.85, RS 232 \$4.50, TTY 20 ma I/F \$1.95, S-100 \$4.50. A 50 pin connector set with ribbon cable is available at \$15.25 for easy connection between the Super Ell and the Super Expansion Board.

Power Supply Kit for the complete system (see Multi-volt Power Supply

# SECOND GENERATION

Enhancements Include Increased speed, built-in provisions for Stringy Floppy, Floppy Disc, Printer Driver, 1/0, user definable command library and statement renumbering.

Easily adaptable to most 1802 systems. Requires 16K RAM minimum for Basic and user programs. Source listing for both Serial and Parallel I/O Included.

Super Basic on Cassette \$40.00

# Elf II Adapter Kit \$24.95

Plugs into Elf II providing Super Elf 44 and 50 pin plus S-100 bus expansion. (With Super Ex-pansion). High and low address displays, state ind mode LED's optional \$18.00.

# Super Color S-100 Video Kit \$129.95

Expandable to 256 x 192 high resolution color graphics, 6847 with all display modes computer controlled, Memory mapped, 1K RAM expandable to 6K, S-100 bus 1802, 8080, 8085, Z80 etc. Editor Assembler \$25.00

(Requires minimum of 4K for E/A plus user

1802 Tiny Basic Source listing Super Monitor V2.0/2.1 Source Listing \$20.00

TERMS: \$5,00 min. order U.S. Funds. Calif residents add 6% tax.
\$10,00 min. order BankAmericard and Master Charge and COD. \$1,00 insurance optional.
Shipping charges will be added on charge cards.

FREE: Send for your copy of our NEW 1980 QUEST CATALOG. Include 48c stamp.

12VDC AUTOMOTIVE/ INSTRUMENT

INSTRUMENT CLOCK APPLICATIONS: In-dash autoclocke After-market auto/ RV clocks

- RV clocks

  Aircraft-marine clks.

  12VDC oper, Instru.

  Portable/battery
  powered instrumnts.

Features: Bright 0.3" green display. Internal crystal time-base. 2.0.5 sec./day accur. Auto. display brightness control logic. Display color filterable to blue, blue-green, green & yellow. Complete—just add switches and lens.

MA1003 Module .....\$16.95

MA1023 .7" Low Cost Digital LED Clock Module
MA1026 .7" Dig. LED Alarm Clock/Thermometer
MA5038 .3" Low Cost Digital LED Clock/Timer
MA1002 .6" LED Display Dig. Clock & Xformer
9.95



2 National Semiconductor

# RAM SALE

MM5290J-2 (MK4116/UPD416)...\$6.95 each 16K DVNAMIC RAM (150NS) (8 EACH \$49.95) (100 EACH \$550.00/lot)

MM5298J-3A ......\$3.25 each 8K DYNAMIC RAM (LOW HALF OF MM5290J) 200NS (8 EACH \$23.95) (100 EACH \$250.00/lot)

MM2114-3 ......\$5.95 each 4K STATIC RAM (300NS) (8 EACH \$43.95) (100 EACH \$450.00/lot)

MM2114L-3 ......\$6.25 each 4K STATIC RAM (LOW POWER 300NS) (8 EACH \$44.95) (100 EACH \$475.00/lot)

# EPROM Erasing Lamp



- Erases 2708, 2716, 1702A, 5203Q, 5204Q, etc.
  Erases up to 4 chips within 20 minutes.
  Main tains constant exposure distance of one inch.
  Special conductive foam liner eliminates static build-up.
  Suilt-in safety lock to prevent UV exposure.
  Compact only 7-5/8" x 2-7/8" x 2-7"
  Complete with helding trey for 4 chips.

UVS-11E ..... \$79.50



# Jumbo 6-Digit Clock Kit Four ,630"ht, and two ,300"ht, common anode displays Uses MM5314 clock chip

- · Switches for hours, minutes and hold functions
- Hours easily viewable to 30 feet
   Simulated walnut case

- Simulated walnut case
  115VAC operation
  12 or 24 hour operation
  Includes all components, case and well transformer
  Size: 6%" x 3-1/8" x 1%"

JE747 ..... \$29.95

# 6-Digit Clock Kit



- Bright .300 ht. comm. cathode display
   Uses MM5314 clock chip
   Switches for hours, minutes
   and hold modes

- and hold modes
   Hrs. easily viewable to 20 ft.
   Simulated wainst case
   115 VAC operation
   12 or 24 hr. operation
   incl. all components, case & wall transformer
   Size: 6%" x 3-1/8" x 1%"

JE701.....\$19.95

# Regulated Power Supply

Uses LM309K. Heat sink provided, PC board construction. Provides a solid any 6 5 volts. Can supply up to ±5V, ±9V and ±12V with JE205 Adapter, Includes components, hardware and instructions. Size: 3½" x 5" x 2"H



ADAPTER BOARD -Adapts to JE200-±5V, ±9V and ±12V

DC/DC converter with +5V input. Toriodal hispeed switching XMFR. Short circuit protection. PC board construction. Piggy-back to JE 200 board. Size: 3%" x 2" x 9/16". H

JE205 .....\$12.95

# MICROPROCESSOR COMPONENTS

8080A/8080A SUPPORT DEVICES CPU 8-Bit Input/Output Priority Interrupt Contro 8I-Directional Bus Driver Clack Generator/Oriver 

D-881 B-Directional Receiver

00/8800 SUPPORT DEVICES MPU

MPU with Clock and RAM

1884 State: RAM

1884 State: RAM

Priority Interval Controller

(00%8-B-81 ROM (Mc68A)

Asynchronous Comm. Adapter

Synchronous Serial Data Adapter

6400po 104(tal MC06A)

7000ps Modulator 14.98 19.96 4.98 7.43 10.96 16.96 6.95 8.99 10.92 12.96 2.39 2000ps Modulator Quad 3-State Bus, Trans. (MC8T26) MICROPROCESSOR CHIPS-

Z80 (789C) Z80A (780-1) CDP1882 CPU
MPU
CPU—Bit Slice (Com, Temp. Grade)
MPU—Gitch (BitK Bytes Memory)
MPU—Bit (MMHz)
CPU—Ser. Chip Bit (1/8 bytes RAM)
CPU (38 Bytes RAM)
CPU
CPU—Git (MHz)
CPU
MPU—MHX
MPU—MHX
MPU—MHX
MPU—MHX
MPU—MHX
MPU—MHX
MPU—MHX
MPU SHIFT REGISTERS .50 .50 .50 .10 1.95 1.95 9.95 1.95 4.95 2.95 4.00 4.00 5.95

DATA ACQUISITION

DATA ACQUISITION

AF IBDICN Unreal Active Fitze 25%
AF IBDICN Unreal Course (IL 158)
DA COMMITTEE 25%
AF IBDICN UNREAL COURSE (IL 158)
AF IBDICN UNREAL

DATA ACQUISITION (CONTINUED)

ADCESSICON 8-Bit A/O Converter (B-Ch. Multi.)
ADCESSICON 8-Bit A/O Converter (B-Ch. Multi.)
DACISSICON 8-Bit D/A Conv. Micro. Comp. (6.20)
DACISSICON 8-Bit D/A CONV. Micro. Comp. (6.20)
DACISSICON 8-Bit D/A CONVERTE (BSR Lin.)
DACISSICON 8-Bit D/A CONVERTE (BSR Lin.)
DACISSICON 8-Bit D/A CONVERTE (BSR Lin.)
DACISSICON 8-Bit D/A CONVERTE (BSR Lin.) - Belt AVD Converter (B-Ch. Multi.)
- Belt AVD Converter (B-Ch. Multi.)
- Belt AVD Converter (B-Ch. Multi.)
- Belt OVA Conv. Micro. Comp. (0.8%)
- Belt OVA Conv. Micro. Comp. (0.8%)
- Belt OVA Converter (B.20% L.in.)
- Channel Multiplexage
- Both BAVD VIARTY
- OVARTY CD481N AY-5-1013

Bick BAUD UART

TRAM'S

TRAM'S

IRAN'S

IRAN'S 2101 (0101) 2102 2111 (0111) 2112 2112 2116 21161 21161-21161-21161-21161-2117 8101 84M2(107) 5101 84M2(107) 84M5(107) 84M5(10

- PROMS/EPROMS-PROMS/EPROMS

X UV Exabable PROM

BX EPROM

BX EPROM (4V, \*5V, \*12V)

BX EPROM (4(single \*5V)

ZX EPROM

BX EPROM (400s) (8 inspe \*5V)

ZX EPROM

BX EPROM (400s) (8 inspe \*5V)

ZX EPROM

BY EXAM

ZX EPROM

BY EXAM

ZX EPROM

BY EXAM

BY -ROM'S 2513(2140) 2513(3021) 2516N MM5230N HOW'S
Character Generator (Upper Case)
Character Generator (Lower Case)
Character Generator
2008 Bit Read Only Memory

OS READ ONLY MEMORIES
138/19/7 ASCII Snifted w/Greek
138/19/7 Math Symbol & Pictures
138/19/7 Aiphe, Control Cher, Gen MC M65710P MC M65750P MC M65750P - MICROPROCESSOR MANUALS M-280 M-CDP1802 M-3860

User Menual
SPECIAL FUNCTION
Dual MOS Clock Driver (MAZ)
Floody Disk Controller
Floody Disk Controller
Floody Disk Controller
Floody Disk Controller
Microphysical Child
Microphysical Chi D5003CN D5003CN IN5177IN-1 IN5305IN MM5057N MM501NN COP002N CDPMMN

5.96 COP418N 19.95 19.95 AV-5-9100 AV-5-9200 A COMM -TELEPHONE/KEYBOARD CHIPS PHONE /KEYBOARD CMIP
Push Button Telephone Dialel
Repertory Dialer
CMOS Clock Generator
Keyboard Encoder (Bis keys)
Keyboard Encoder (Bis keys


# **DESIGNERS' SERIES** Blank Desk-Top Electronic Enclosures



- High strength epoxy molded end pieces in mocha brown finish.
- Sliding rear/bottom panel for service and component accessibility.
- Top/bottom panels.080 thk alum. Alodine type 1200 finish (gold tint color) for best paint adhesion after modification.
- Vented top and bottom panels for cooling efficiency.
- Rigid construction provides unlimited applications.

CONSTRUCTION: CDNSTRUCTION:

The "DTE" Blank Desk Tep Electronic Enclosures are designed to blend and complement today's modern computer equipment and can be used in both industrial and home. The end pieces are precision molded with an internal shot (all around) to accept both top and bottom panels. The panels are then fastened to K" thick tabs inside the end pieces to provide maximum rigidity to the enclosure. For ease of equipment servicing, the rear/ bottom panel slides back on slotted tracks while the rest of the enclosure remains intect. Different panel widths may be used while maintaining a common profile outline. The molded end pieces can also be painted to match any panel color scheme.



	Model No.	Panel Width	PRICE
¬	DTE-8	8.00"	\$29.95
	DTE-11	10.65"	\$32.95
1	DTE-14	14.00"	\$34.95

\$10,00 Min. Order — U.S. Funds Only Calif, Residents Add 6% Sales Tax Postage — Add 5% plus \$1 Insurance (if desired)

11/80

Spec Sheets - 25d 1981 Catalog Available - Send 41¢ stamp

PHONE

ORDERS

WELCOME (415) 592-8097



MAIL ORDER ELECTRONICS - WORLDWIDE 1355 SHOREWAY ROAD, BELMONT, CA 94002 PRICES SUBJECT TO CHANGE

# COMPUTER CUBETM



COMPUTER CRT MONITOR & ACCESSORY CASE

COMPUTER CRT MONITOR & ACCESSORY CASE

One piece hasey duty moided construction

Fainted to match Apple II & III (L. beige, textured finish)

Bullstin shelf holds (CRT and allows room for 2 Apple
disk drives below shelf
Three 2½" holes provided in bottom of case for addition
of fan if needed.

Fan hole positioned above Apple motherboard location.
Hookup cables can be run through other 2 holes.

Case eccommodates most 88W and Color uncased CRT
monitors made by Motorola, Bell Bros, Zenith, Sanyo,
Panasonic, Hitzehi, etc. or any monitor that will fit into
10-3/8" H× 14%" W× 13%" of spece.

\$Ize: 15" x 15" x 15" 0.D, 14%"H x 14%"W x 13%".I.D,
Weight: approximately 12 ibs.

CUBE-1 ..... \$99.95

# **TRS-80** 16K Conversion Kit

Expand your 4K TRS-90 System to 16K.

Kit comes complete with:


\* 8 sech MM5290-2 (UPD416) (16K Dynamic Rams)

(250NS or less)

• Documentation for conversion

TRS-16K ..... \$49.95

JE610 ASCII



The JE610 ASCII Keyboard Kit can be interfaced into most any computer system. The kit comes complete with an inclustral grade keyboard evolvich assembly (82-keys), IC's, sockets, connector, electronic components and a double-sided printad wilring board. The keyboard essembly requires +5V © 185mA and -12V © 10 mA for operation. Features: 80 keys generate the 126 characters, upper and lower case ASCII set. Fully buffared. Two user/define keys provided for custom applications. Caps lock for upper-case-only alpha character. Utilities a 2375 (40-p) a nooder read-only memory only. Outputs directly compatible with TTL/DTL or MOS Oligic arrays. Easy Interfacing with a 18-pin dio or 18-pin edge connector.

JE610 (Case not included) \$79.95 K62 (Keyboard only) ......\$34.95

Desk-Top Enclosure for JE610 ASCII Encoded Keyboard Kit

Compact desk-top enclosure: Color-coordinated designer's case with light tan aluminum panels end molded end pieces in mochs brown, Includes mounting hardware. Size: 3%"H x 14%"W x 8%"D.

DTE-AK .....\$49.95 SPECIAL: JE610/DTE-AK PURCHASED TOGETHER (Value \$129.90) . . . . . . . . . . . . . . . . . \$124.95

# **JE600** Hexadecimal Encoder Kit

FULL 8-BIT LATCHED OUTPUT 19-KEY KEYBDARD



The JES00 Encoder Keyboerd Kit provides two separate hexadecimal digits produced from sequential key entries to ellow direct programming for 8-bit microprocessor or 8-bit microprocessor or 8-bit microprocessor or 8-bit memory circuits. Three additional keys are provided for user operations with one having a bistable output available. The outputs are latched and monitored with 9 LED readouts. Also included is key entry strobs. Features: Full 8-bit teched output for microprocessor use. Three user-define keys with one being bitable operation. Debounce circuit provided for all 18 keys. It should be a separate for the service of the strong with standard 1-bit in C. connector. Only +5VDC required for operation.

JE600 (Case not included) \$59.95 K19 (Keyboard only) ......\$14.95


Desk-Top Enclosure for JE600 Hexadecimal Keyboard Kit

Compact desk-top exclosure: Color-coordinated designer's case with light tan aluminum panels and modded end pieces in mocha brown, Includes mounting hardware. Size: 3%"H x 8%"U x 8%"D.4

..\$44.95 DTE-HK ..... SPECIAL: JE600/DTE-HK PURCHASED TOGETHER (Value \$104.90) . . . . . . . . . . . . . . . \$99.95

						1	_
1	47	nun)	)	-			
	S. P. FOOD N S. FOOD N S. P. FOOD N S. P. FOOD N S. F	202522222222222222222222222222222222222	7400 SN1472N SN1473N SN1473N SN1473N SN1475N S	.29 .35 .36 .49 .50 .59 .69 .49 .15 .45 .45 .46 .49 .49 .49 .49 .49 .49 .49 .49 .49 .49	SN 74185N SN 74185N SN 74160N SN 74161N SN 74161N SN 74161N SN 74165N SN 74165N SN 74166N SN 74166N SN 74166N SN 74170N SN 741	.79 .79 1.49 .79 2.25 .79 2.49	The JE pystem (E808) and (E808) a
	SN 7430N SN 7432N SN 7437N SN 7438N SN 7480N SN 7460N SN 7460N SN 7465N SN 7465N	.25 .29 .25 .40 .25 .20 .39 .59 1.10 1.10 .79 .79 .20 .20 .20 .20 .20	5N74121N 5N74122N 5N74122N 5N74123N 5N74123N 5N74123N 5N74135N 5N74145N 5N74145N 5N74144N 5N74144N 5N74145N 5N74145N 5N74145N 5N74145N 5N74145N 5N74145N 5N74145N 5N74145N 5N74145N 5N74155N 5N74155N 5N74155N 5N74155N	1.95 .38 .59 .49 .49 .75 .75 .25 3.49 3.49 1.25 1.25 .69 .79	5 N74193 N 5 N74193 N 5 N74195 N 5 N74196 N 5 N74196 N 5 N74196 N 5 N74196 N 5 N74219 N 5 N74276 N 5 N742	.89 .89 .89 .89 .89 .109 1.49 1.40 1.25 .79 1.49 1.55 .79 1.49 2.95 2.95 2.90 .80 .80 .80 .80 .80 .80 .80 .80 .80 .8	Tym
	\$N/460N \$N/4760N \$1/4.500 \$14.500 \$14.502 \$14.506 \$14.502 \$14.506 \$14.	2012 2012 2012 2012 2012 2012 2012 2012	3N/4058N 74L592 74L592 74L593 74L596 74L5197 74L5197 74L511	.79	3-17-4300-17  74 L. 5192  74 L. 5193  74 L. 5194	1.15 1.15 1.15 1.15 1.15 1.15 1.15 1.15	M. M
	74 \$600 74 \$602 74 \$603 74 \$603 74 \$604 74 \$604 74 \$606 74 \$606 74 \$100 74 \$111 74 \$15 74 \$202 74 \$2	.50 .50 .50 .55 .56 .56 .50 .50 .50 .50 .50 .50 .50 .50 .50 .50	74513 745134 745136 745136 745136 745130 745130 745137 745	.55 .69 1.19 1.75 1.38 1.35 1.35 1.35 1.35 1.59 4.95 1.95 3.95 2.95 3.25	745264 745261 745261 745263 745266 745266 745266 745267 745267 745317 745417 745417 745417 745417 745417 745670 745570 745571 745571 745571 745571 745571 745571 745571	1,25 1,45 1,45 1,15 1,15 1,15 1,15 2,95 4,95 1,95 1,95 21,95 21,95 21,95 21,95 19,95	11112223344
	CA3013H CA3023H CA3039H CA3046N CA3059N CA3060N CA3060H	2.15 3.25 1.35 1.30 3.25 1.25 1.25	CA-LI CA301N CA3012N CA3013N CA3006N	2.00 2.00 1.60	CA3099N CA3096N CA3130H CA3140H CA3160H CA3601N CA3600N	3.75 3.95 1.39 1.25 1.25 .59 3.50	1
WE .	C D4000 C D4001 C D4002 C D4005 C D4005 C D4009 C D4010 C D4011 C D4012 C D4014 C D4015 C D4016 C D401	.39 .39 .39 1.19 .25 .49 .39 .25 .49 1.39 1.19	CD-0	1,49 .99 .89 .89 1,79 2,50 1,36 .69	C D4082 C D4098 C D4508 C D4508 C D4507 C D4510 C D4511 C D4514 C D4518 C D4518 C D4518 C D4518 C D4518	.39 .99 2.49 .75 .99 3.95 1.39 1.29 3.96 2.96 1.49 1.79	
	C D4018 C D4019 C D4029 C D4021 C D4022 C D4022 C D4023 C D4026	.99 .49 1.19 1.30 1.19 .29 .79 .23 2.96 .49 .49 .99	CD4052 CD4053 CD4056 CD4059 CD4060 CD4066 CD4069 CD4069	1.19 2.96 9.96 1.49 .79 .39 .45 .55 .49 .39 1.30	CD4528 CD4529 CD4543	1.79 1.79 1.95 2.79 11.95 2.79 2.49 1.95 1.95 14.95 14.96 14.96	1

# **JE608 PROGRAMMER** 2708 EPROM PROGRAMMER



QUAD Programmer is a compliantly self contained unit which is independent of computer control and in operation. The EPROM can be programmed from the Nexidecimal Keyboard or from a pier program termination and programmed EPROM by the use of its winners BAM occurs. This will allow in years price to programme EPROM by the use of its winners BAM occurs. This will allow in years price to programming a chip. Any changes in the program can be interest directly write the insert blood on that muniting the interest program will not be messary. The EPROM Programmer contains id including power supplies of 5V -5V +12V and +26V. The He sedecimal Keyboard and LEO/Test milles within the system.

	bled and tested	
XC556R .200" red XC556G .200" green XC556Y .200" yellow XC556C .200" clear XC22R .200" red XC22Q .200" green	4/\$1 XC209Y .125" yellow 5/\$1 XC526R .185" red 4/\$1 XC526G .186" green	6/51 XCIIIR 190" red 5/51 5/51 XCIIIR 190" green 4/51 4/51 XCIIIV 190" yellow 4/51 4/51 XCIIIV 190" clear 4/51 5/51 INFRA-REO LEO
XC22Y .200' yellow MV10B .170" red	4/\$1 X C526Y .185" yellow 4/\$1 X C526C .185" clear	4/\$1 16"x %"x 1/16" flat 4/\$1 1RL = 5/\$1

	M A 10D '11	0 100 7/01 1	,,,,,,,,,,,,,,,,,,,,,,,,,,,,,,,,,,,,,,,			,			-, -, -	
Ì	C.A	Common Anode		DISPL	AY L	EDS	c.c. –	Comm	on Ca	thode
ь	Type	Polarity	Ht	Price	1 Type		Polarity		Ht	Price
п	MAN I	C.A.—red	.270	2.95	DL74		C.A. red		.600	1.25
1	MAN 2	5x7 D.M.—red	.300	4.95	DL74		C.Ared	± 1	.630	1.49
п	MAN 3	C.C.—red	.125	.25	DL74		C.Ared		.600	1.49
п	MAN 52	C.Agreen	.300	1.25	OL75		C.Cred		.600	1.49
а	MAN 54	C.C.—green	.300	1.25	DL3	IB.	C.Cred		.110	. 35
п	MAN 71	C.A.—red	.300	.75	FND		C.C.		.250	.69
4	MAN 72	C.Ared	.300	.75	FND		C.C. ± 1		.367	.99
Ц	MAN 74	C.C.—red	.300	1.25	FND		C.C.		.357	.75
٦	MAN 82	C.A.—yellow	.300	.49	FND		C.C. (FNI	O500)	.500	.99
п	MANM	C.C.—yellow	.300	.99	FND		C.A. (FN		.500	.99
1	MAN 3620	C.A. orange	.300	.49			C.Ared		.800	1.50
1	MAN 3630	C.A.—orange ± 1	.300	.99	HDS	P-3403	C.Cred		.800	1.50
-	MAN 3640	C.C.—prange	.300	.99	5082-	7613	C.C., R.H.	D. —red	.300	1.25
-	MAN 4610	C.Agrange	.400	.99	5082-	76.20	C.A., L.H.	Dyel.	.300	1.25
-	MAN 6610	C.Aorange-DO	.560	.99	5082-		C.C., R.H.			1.25
-1	MAN 6630	C.Aprange ± 1	.960	.99	5082-	7730	C.A.,L.H.	O. red	.300	.99
-1	MAN 6640	C.Corange-DD		.99	5082-		C.A., R.H.		.300	1.25
-1	MAN 6650	C.Cprange : I	.560	.99	5082-	7750	C.A., L.H.	D.—red	.430	1.75
-1	MAN 6660	C.Aorange	.560	.99	5082-		C.A., R.H.		.430	1.25
-1	MAN 6710	C.Ared-DO	.560	.99	5082-	7760	C.C., R.H.	O.—red	.430	1.75
Н	MAN 6750	C.Cred : 1	.560	.99	5082-	7300	Ax7 sql, die	RHO	.600	22.00
	MAN 6780	C.C.—red	.560	.99	5082-	7302	4x7 sqi, di	. LHO	.600	22.00
	DL704	C.C.—red	.300	1.25	5082-	7304	Overnge.			19.95
	DL707	C.A.—red	.300	1.25	LIT-	1	Photo Xsi			
	DL728	C.C.—red	.500	1.49	MOG	3010	Optically	isoi.Tria	c Orlv	er 1.25
1			_			.=0.0	1 010			

# RADIO CONTROL CIRCUITS

Ideal for remote control systems which use pulse amplitude modu-lation (toy cars, boats, tanks, etc.) Features: five function control, adjustable steering angle, suitable for 27 and 47MHz bands and low power consumption.



1-24

RE-4228 TAANSMITTER
Abs. max. rating (TA625°C, Supply voit.: Vccl 12VDC.
Power Disslot. PD: 300mW; Temp. range: Oper. 0+80°C –
Forege: 30 – +125°C. Rec. oper. voit.: 7-11V. Crystal or
CR Oscillation circuits acceptable.

'I 75V Power	tine (TARS*C), Sur	\$5.95 pply voit.: Vccl: 11V. Vcc2: mp, range: Oper. 0 ± 50°C. VOP2 3-6V.
LOW PROFILE (TIN) SOCKETS	r	SOLDERTAIL STANDARD (TIN)

pin LP pin LP pin LP pin LP pin LP	.22 .29 .34 .37 .38 .45	.21 .28 .32 .36 .37	.20 .27 .30 .35 .36	18 pin ST 24 pin ST 28 pin ST 36 pin ST 40 pin ST	.35 .49 .99 1.39 1.59	.32 .46 .90 1.26 1.45	.30 .42 .81 1.15 1.30
pin LP	.60 .63	.59 .62	.58 .61			NRAP SO	
þ	SOLDI S	ERTAIL TANDAI	(GOLD)	8 pin WW	1-24 .59	25-49 .54 .63	50-100 .49 .58
	1-24	25-49	50-100 .31	14 pin WW 16 pin WW	,79 .85	.73 .77	.67
pin SG pin SG pin SG pin SG pin SG pin SG pin SG	.39 .49 .54 .59 .79 1.10 1.66	.36 .46 .49 .53 .75 1.00 I.40	.41 .44 .48 .69 .90	18 pln WW 20 pln WW 22 pin WW 24 pin WW 25 pin WW 36 pln WW	.99 1.19 1.49 1.39 1.69 2.19	.90 1.08 1.35 1.26 1.53 1.99	.81 .99 1.23 1.14 1.38 1.79
pin SG	1.75	1.59	1.45	40 pln WW	2.29	2.09	1.89

25-49 50-100

.16 .15 14 pin ST .19 .18 16 pin ST

1/4	WATT	RESISTOR	<b>ASSORTMENTS</b>	-5%
		18 Ohm 12 Ohm 15	Ohm 18 Ohm 22 Ohm	04.05

ASST. 1	5 ea.	27 Ohm	33 Ohm		47 Ohm	56 Ohm	50 pcs.	<b>\$1.95</b>
ASST. 2	5 ea.				120 Ohm 330 Ohm		50 pcs.	\$1.95
ASST. 3	5 00.	470 Ohm 1 2K	560 Ohm 1.5K	680 Ohm 1.8K	820 Ohm 2.2K	1 K 2,7 K	50 pcs.	\$1.95
ASST. 4	Sea.	3 3K 8.2K	3,9K 10K	4,7K 12K	5.6K 18K	6.8K 18K	50 pcs.	\$1.95
ASST. 5	5 00.	22K 86K	27K 68K	33K 82K	39 K 100 K	47K 120K	50 pcs.	\$1.95
ASST. 6	500.	150K 390K	180K 470K	220K 560K	2701< 6801<	330K 820K	50 pcs.	\$1.95
ASST. 7	5 00.	IM 2. PM	1.2M 3.3M	1.5M 3.9M	1.8M 4,7M	2.2M 5.6M	50 pcs.	\$1.9 <u>5</u>
ASST. 8	R	Includ	es Resi	stor Ass	ts. 1-7 (	350 pcs.)	\$1	0.95 ea.

\$10,00 Min. Order — U.S. Funds Only Calif, Residents Add 6% Sales Tex Postage — Add 5% plus \$1 Insurance (if desired) Spec Sheets - 254 1981 Catalog Available - Send 41¢ stamp



11/80

**PHONE** ORDERS WELCOME (415) 592-8097

MAIL ORDER ELECTRONICS — WORLDWIDE 1355 SHOREWAY ROAD, BELMONT, CA 94002 PRICES SUBJECT TO CHANGE

	imiršil	
		- ·
Part No.	Function	Price
7045 IPI	CMOS Precision Timer	14.95
7045EV/KIt*	Stopwatch Chip, XTL	22.95
7106CPL	31/2 Digit A/D (LCO Orive)	36.95
7106EV/KIt*	IC, Circuit Board, Display	34.95
7107CPL	31/2 Digit A/D (LED Orive)	15.95
7107EV/KIt*	IC, Circuit Board, Oisplay	28.95
7116CPL	31/2 Digit A/D LCD Dis. HLD.	18.95 17.95
7117CPL	31/2 Digit A/D LED Dis. HLD.	2.25
7201 I O R	Low Battery Volt Indicator	
72051PG	CMOS LEO Stopwatch/Timer	12.95 19.95
7205EV/KIt *	Stopwatch Chip, XTL	
7206CJPE	Tone Generator	5.15 9.95
7206CEV/KIt*	Tone Generator Chip, XTL	6.50
7207AIPD	Oscillator Controller	11.10
7207AEV/KIt*	Freq. Counter Chip, XTL	17.95
72081P1	Seven Decade Counter	3.95
7200 I P.A	Clock Generator	13.95
7215 IPG	4 Func. CMOS Stopwatch CKT	19.96
7215EV/KIt*	4 Func. Stopwatch Chip, XTL	32.00
7216 A I J I	8-Digit Univ. Counter C.A.	26.95
7216C1J1	8-Digit Freq. Counter C.A.	21.95
7236D1PI	8-Digit Freq. Counter C.C.	12.95
72171J1	4-Digit LED Up/Down Counter 4-Oigit Univ. LEO Orive	10.95
7218C1J1	LCO 4½ Oigit Up Counter ORI	11.25
72241PL	8-Oigit Univ. Counter	31.95
72%AIJL 72%AEV/KIt*		74.95
7280IJE	CMOS Bin Prog. Timer/Counter	4.95
72421JA	CMOS Divide-by-256 RC Timer	2.05
72501JE	CMOS BCO Prog. Timer/Counter	
72601JE	CMOS BCO Prog. Timer/Counter	
7565 IPA	CMOS 555 Timer (8 pin)	1.45
75661PD	CMOS 556 Timer (14 pin)	2,20
7611BCPA		AV 2.25
7612BCPA	CMOS Op Amp Ext. Cmvr. 5A	4 V 2.95
7621BCPA	CMOS Dual Op Amp Comp. 58	AV 3.95
MICCPE		AV 5.35
7641CCPO	CMOS Quad Op Amp Comp. 104	AV 7.50
7642CCPO	CMOS Quad Op Amp Comp. 104	AV 7.50
7660CPA	Voltage Converter	2.95
8069CCQ	50ppm Band-GAP Volt Ref. Old	de 2.50
#211CPA	Volt Ref/Indicator	2.50
B212CPA	Volt Ref/Indicator	2.50

ı		INTERS	HL'S EVA	LUATION	KITS	
	14C00 34C02 34C06 74C08 74C10 74C10 74C20 74C30 74	.39 .39 .39 .39 .75 .39 .39 .195 .99 6.95 1.29 1.29	74C106 74C107 74C151 74C154 74C155 74C161 74C161 74C163 74C163 74C164 74C173 74C174 74C174 74C175 74C192 74C193	.75 1.89 2.95 3.95 2.25 1.60 1.60 1.59 1.39 1.39 1.30	MC196 MC221 MC240 MC240 MC240 MC370 MC371 MC371 MC901 MC901 MC901 MC911 MC912 MC912 MC912 MC922 MC922 MC925	1.59 1.95 2.25 2.25 2.49 2.59 1.15 10.95 1.69 5.75 7.50 7.50 7.79
	LH0002CN	6.85 4.50	LINE	AR	NES70N LM702H	4.95

	LMIICLH	4.75			LIVI763C14	-07
i	LH0070-OH		LM340T-5	1.25	LM709N	.29
	TL071CP	.79	LM340T-12	1.25	LM710N	. 79
	TL072CP	139	LM340T-15	1.25	LM711N	.79
	TL074CN	2.49	LM341P-5	.75	LM723N	.69
	LH0082CD	35.80	LM341P-12		LM 733N	1.00
	TL082CP	1.19	LM341P-15		LM739N	1.19
	TL0MCN	2.19	LM342P-5	.69	LMMICN	.35
	LH0094CO	35.80	FW345b-15	.69	MCIMISCG	
	LM300H	.99	LM342P-15		LM747N	.79
	LM301CN	.35	LM348N	1.25	LM 748N	.59
	LM302H	1.95	LM350K	5.75	LM1014N	2.75
	LM304H	1.95	LF351N	.60	LM1310N	1.95
	LM305H	.99	LF353N	1.00	LM1468CN	.59
	LM307CN	.45	LF356N	1.10	LM1488N	1.25
	LM308CN	1.00	LF356N	1.10	LM1489N	1.25
ı	LM309H	1.95	LM358N	1.00	LM1496N	1.95
L	LM309K	1.25	LM 359 N	1.79	LM1556V	1.75
ı	LM318CN	1.75	LM370N	4,49	LM1800N	2.96
L	LM311H	.90	LM373N	3.25	LM1877N-9	3.25
1	LM312H	2.49	LM377N	2.95	LM 1889 N	3.20
l	LM317MP	1.15	LM380N	1.25	LM1896N	1.75
	LM317T	1.75	LM381N	1.95	LM2002T	1.49
ı	LM317K	3.95	LM382N	1.79	LM2877P	2.06
	LM318CN	1.95	LM384N	1.95	LM2878P	2.25
ı	LM319N	1.95	LM386N-3		LM2895P-1	2.25
L	LM320K-5	1.36	LM387N	1.45	LM3189N	
L	LM320K-12	1.35	LM389N	1.35	LM3900N	.69
L	LM320K-15	1.36	LM392N	.69	LM3906CN	1.25
L	LM320T-6	1.28	LF398N	4.00	LM3909N	1.15
L	LM320T-12		LM399H	5.00	LM3934N	3.95
ı	LM320T-15	1.25	TL494CN	4,49	LM3915N	3.95
ı	LM323K-5	5.95	TL496CP	1.75	LM3936N	3.95
ı	LM324N	.99	NESIOA	6.00	RC4136N	1.25
ı	LM3290Z	.65	NE529A	4.95	RC4151NB	
	LM331N	3.95	NE531H	3,96	RC4194TK	
ı	LM334Z	1.30	NE536H	6.00	RC4196TK	
ı	LM335Z	1.40	NES40H	6.00	K B4428	4.25
ı	LM336Z	1.75	NE544N	4.95	KB4429	5.95
î	LM337T		NESSOA		LM4500A	3.25
ı	LM337MP		NESSEV	.39	ICL8038B	4.95
		6.06				

LM340K-12 LM340K-15	1.36	ITOR	1.25	75461CN
LM338K LM338N LM340K-5	6.95 .99 1.35	LM556N NE564N LM566N LM566CN	.99 3.96 1.25 1.96	LM13000N LM13600N 7513BN 75460N

7,810 e 10 p f 22 p f 47 p f 00 p f 20 p f 70 p f	.08 .08 .08 .08 .08	.06 .06 .06 .06 .06	.05 .05 .05 .05 .05	.001µF .0047µF .01µF .022µF .047µF .1µF	.08 .08 .08 .09 .09	.06 .06 .05 .07 .07	.05 .05 .06 .06
		T MY		FILM CAP4	ACITO	RS .11	.08
0022mf 0047mf 01mf	.12 .12 .12	.10	.07 .07	.047mf .1mf .22mf	.21 .27 .33	.17 .23 .27	.13 .17 .22
+20% DIF	PED	TAN	TALL	M6 (Solid)	CAPA	CITO	RS .29
1/35 V 15/35 V 22/35 V 33/35 V 47/35 V 68/35 V .0/35 V	.39 .39 .39 .39	.34 .34 .34 .34 .34	.29 .29 .29 .29 .29	2.2/50V 3.3/25V 4.7/25V 6.6/25V 15/25V 22/6V	.51 .53 .63 .79 1.39	.45 .47 .56 .69 1.25 .69	.34 .37 .45 .56 .95
MINI. AL	UMI	NUM	ELEC	TROLYTIC	CAP/	CIT	ORS
47/50V Ax	let La	ad .14	.10	.47/25V Ra	dial L	.l3	.12
1.0/50V 1.3/50V 1.3/50V 1.0/25V 10/25V 10/25V 10/25V 17/25V 17/25V 10/25V 10/25V 10/25V 10/25V 10/25V 10/25V 10/25V 10/20/25V 10/20/25V	.19 .17 .18 .19 .24 .25 .29 .41 .39 .54 .79	.16 .15 .15 .16 .16 .20 .21 .25 .24 .37 .34 .49 .49	.12 .11 .11 .12 .12 .18 .19 .23 .23 .34 .41 .45 .61	47/50V 1.0/16V 1.0/25V 1.0/25V 1.0/25V 1.0/25V 1.0/25V 10/16V 10/25V 10/25V 10/25V 10/25V 10/25V 10/25V 10/25V 10/25V 10/25V 10/25V 10/25V 10/25V	.16 .15 .16 .17 .15 .16 .17 .15 .21 .25 .21 .25 .37	.14 .13 .14 .15 .13 .14 .15 .13 .14 .15 .21 .17 .23 .34 .21	.13 .12 .13 .14 .12 .13 .14 .19 .14 .21 .21 .31 .19 .27

# GET IT

# ALL! Subscribe today, and don't miss a single issue.

When you subscribe to the best electronics magazine of all-Radio-Electronics-you're making sure that you'll get all the news of electronics you want, every month from now on. Issue after issue, you'll get equipment news, test reports, projects to build, computer technology, servicing tips and more, including regular columns on computers, solid state, hi-fi, hobbies and servicing. And every one is written by the experts, the outstanding authorities in the most exciting, fastestgrowing field in the world todayelectronics.




And...you save money, too, as much as \$5. off the newsstand price of Radio-Electronics when you select one of the subscription offers listed on the handy coupon. More important—you'll be assured of having your copy reserved, even if it runs out on the newsstands. You save money and time. Make sure you get all the excitement in every issue of Radio-Electronics, every month, by filling in and mailing the coupon, today.

WE SHIP OVER 95% OF OUR ORDERS THE

DAY WE RECEIVE THEM

# GET THE BEST!—Radio-Electronics 1 Year—12 issues ONLY \$13.00 (You save \$2.00 off newsstand price.) 2 Years—24 issues ONLY \$25.00 (Save More! \$5.00 off newsstand price.) Payment enclosed Bill me Extra Shipping: Canada \$3.00 per year, all other countries \$5.00 per year. State Zip Code

Mail to: Radio Electronics SUBSCRIPTION DEPT., P.O. BOX 2520, BOULDER, COLO. 80322



Send 25¢ for our catalog featuring Transistors and Rectifiers 145 Hampshire St., Cambridge, Mass. SOLID STATE SALES

SOMERVILLE, MASS. 02143 TEL. (617) 547-7053



CT71 Curve Tracer, Versatile Tracer, Curves, Transistors, Fets, Dlodes and more. Reg. 1495.00/Now 1200.00.



DM64 Oscilloscope 10 MHz Storage Single Shot. Reg. 1495.00/Now 1295.00.



D66A 25 MHz Dual Trace Scope 20Ns Div. Reg. 1095.00/Now 795.00.



Model D34 Scope Battery Operated Dual Trace 15 MHz and more. Reg. 1295.00/ Now 700.00.

# BUY NOW. Savings From 200.00 To 300.00 and more...

That's right. We purchased the entire Tektronix Telequipment inventory and will pass the savings along to you. Single and Dual Trace models. Frequencies from 5-30 MHz, portable battery operation to storage models, as well as curve tracers.



D32 Oscilloscope Battery Operated Dual Trace, Reg. 995.00/Now 599.00.





**D67A** General Purpose Scope 25 MHz Dual Trace. Reg. 1400.00/Now 1095.00.





S61/D61 5 or 10 MHz Single or Dual Trace. Single Trace Reg. 400.00/Now 265.00. Dual Trace Reg. 600.00/Now 350.00.



D1015 Oscilloscope 15 MHz Dual Trace Rise time 23Ns and so much more. Reg. 800,00/Now 650.00.

Matching accessories include: X10 Probes, Scope Carts, Carrying Cases, Cameras and much more. All models operate on 120/220 Volts 40-60 Hz. All come with a full one year warranty. Remember CTG has NLS, Gould, Hewlett-Packard, Tektronix, B&K, Leader, Hameg, Kikusul, Hitachi, Phillips, Hickok, RCA, Lectrotech, and so much more. Come in, call or write for free prochures. Export inquiries invited.



Communications
Technology
Group, Incorporated

448 Merrick Road, Oceanside, N. Y. 11572 U.S.A. (516) 536-5724 Communications for Worldwide Use

**TA 7205P** 2SC 1308K

	М	IN. 10 PIECE	S PER TYPE
EXACT	REPLAC	EMENT '	TO ECG
1 - 9	1 - 9	1 - 9	1 - 9
100 1,00	169 1.50	258 3.50	336 25.00
101 1.00	170 3.90	259 2.70	337 15.00
102 1.10	171A 0.90	260 4.70	338 16.00
102A 0.75 103 1.10	172A 0.40	261 1.40	339 23.00
103 1.10 103A 0.80	173BP 6.00 175 1.30	262 1.40 263 1.60	340 1.90 373 1.45
104 2.00	176 1.00	264 2.00	373 1.45 374 1.55
105 2.20	177 0.25	265 1.00	375 1.80
106 0.40	178MP 0.50	266 0.90	376 2.30
107 0.60	179 5.00	267 1.00	380 3.60
108 0.75 109 0.30	180 4.00 181 2.90	268 1.20 269 1.30	381 3.60
109 0.30 110MP 0.50 111 1.20	182 2.50	269 1.30 270 3.30	396 2.10 397 2.30
111 1.20	183 3.00	271 4.50	409 1.30
112 0.80	184 1.00	272 0.80	416 1.10
113A 0.80	185 1.20		428 0.80
114 0.80	186 0.90	274 2.60	519 0.40
115 0.80 116 0.30	186A 1.20 187 1.10	275 3.00 276 7.75	524 1.50
117 0.30	187A 1.30	277 9.80	551 1.60 601 0.25
118 1.30	188 1.50	278 2.50	703A 1.20
119 1.00	189 1.40	279 5.00	708 1.50
120 0.90	190 1.80	280 3.40	709 2.60
121 2.70 122 4.00	191 2.00	281 4.60 282 3.10	710 2.60
	192 0.45 193 0.45	282 3.10 283 6.00	712 1.80 713 1.50
123A 0.55	194 0.45	284 4.20	714 2.80
123AP 0.70	195A 1.90	285 5.70	715 3.00
124 1.60	196 1.20	286 5.50	718 1.50
125 0.30 126 1.20	197 1.30	287 0.60	719 1.50
126 1.20 127 4.00	198 1.40 199 0.40	288 0.70 289 0.60	720 1.50 722 1.50
128 0.85	209 0.30	290 0.60	723 1.50
129 1.00	210 0.85	291 1.30	724 2.60
130 1.30	211 1.00 213 10.00	292 1.50	731 3.80
131 1.00	213 10.00	293 0.80	737 3.50
132 0.60 133 0.55	218 2.70 219 3.50	294 1.00 295 0.60	738 4.10 740A 2.20
134A 0 50	2.20 1.60	297 0.90	740A 2.20 742 3.90
135A 0 50	221 1.50	298 1.00	743 3.30
136A 0.50	222 1.50	299 0.75	748 2.00
137A 0.50	223 3.00	300 0.70	780 2.50
138A 0.50 139A 0.50	224 3.00 225 4.50	302 1.30 306 1.30	783 3.00
140A 0.50	226 1.80	307 0.60	788 2.80 790 2.60
141A 0.50	226MP 4.90	308 6.80	791 2.80
142A 0.50	228A 1.00	309K 3.20	801 2.00 807 3.20
143A 0.50	229 0.60	310 6.50	807 3.20
144A 0.50 145A 0.50	230 4.20 231 3.80	311 2.00 312 0.60	917 2.90
146A 0.50	232 0.60	312 0.60 313 1.90	955M 1.20 977 1.20
147A 0.50	233 0.50		1002 1.30
148A 0.50	234 0.45	315 0.90	1003 1.20
149A 0.50	235 1.50 236 4.90 237 2.40	316 250	1006 2.00
150A 0.50	236 4.90 237 2.40	317 26.00 318 20.00	1009 2.15
151A 0.50 152 0.90	237 2.40 238 3.30 239 2.70	317 26.00 318 20.00 319 1.10 321 3.60	1010 2 15 1011 2 20 1014 2 20
153 1.00	238 3.30 239 2.70	321 3.60	1011 2.20 1014 2.20
154 1.40	241 2.00	1322 1 90	1015 2.60
155 2.20	242 2.00 243 2.10	1323 2.20	1016 2.20
156 0.45 157 1.10	243 2.10 244 2.20	324 2.50 325 29.20	1019 1.20 1020 2.90
158 0.90	245 3.00	326 0.90	1020 2.90
159 0.60	246 4.20	327 17.00	4,20
160 1.80	247 4.00	328 9.00	1025
161 0.90	248 4.00 249 7.00	329 3.70	то
162 4.60 163A 5.60	250 7.00	330 12.80 330W 10.00	
163A 5.60 164 3.20		331 1.90	6400
165 3.30	252 7.00	332 2.00	CALL
166 0.70	253 1.30	333 20.00	FOR
167 0.95	254 1.50 257 1.80	334 20.00 335 25.00	PRICE
168 1.00	237 1.00	335 25.00	,oc

FOR 10 PIECES AND UP, SEE CATALOG PARTIAL LIST, ASK FOR OUR FREE CATALOG

1500 TYPES ORIGINAL **JAPANESE TRS & ICS** 1000 TYPES **ECG REPLACEMENT** 

OTHER ELECTRONIC

PARTS FOR TV, STEREO.

CB, CAR STEREO ELECTRONIC PARTS SUPPLY TOLL FREE: 800 227-0104 IN CALIFORNIA (415) 532-2711 P.O. BOX 5356 BERKELEY. CALIFORNIA 94705 VISA, M/C, PREPAID, COD, M/O

CIRCLE 14 ON FREE INFORMATION CARD

### ADVERTISING INDEX RADIO-ELECTRONICS does not assume any responsibility for errors that may appear in the index below. **Free Information Number** Page AMC Sales ...... 120 12 ATV Research ...... 115 Active Electronics......113 10,68 Advanced Computer Products ... 124-125 Advanced Electronics 15,42-43,79,91,99 69 All Electronics ...... 120 5 American Antenna ......Cover 4 70 Ancrona ...... 121 75 Arkon Electronics Ltd...... 94 29 B & K Precision Dynascan Corp. ... 110 Bagnall Electronics...... 112 Karel Barta......114 77 Bullet Electronics ...... 116 Burdex Security......114 32 CFR Associates ...... 126 69 Cal West Supply Co. ..... 120 13 Chaney Electronics ...... 12# Channellock ...... 107 24 CIE—Cleveland Institute of Electronics......18-21 Command Productions ...... 134 60 Communications Electronics ...... 2 78 CTG—Communications Technology 71 Concord—Computer 58 The Cooper Group— Electronic Division ......Cover 2 Dage Scientific......114 Deltroniks ...... 114 Digi-Key ...... 123 35 27 Discwasher.....Cover 3 61 Dominion Radio Electronics ........... 128 EMC-Electronic Measurements .... 128 ETCO......115 11 Electronics Book Club (TAB)........... 97 14 Electronic Parts Supply ...... 134 56 Electronics Technical Institute .......... 86 Electronic Technology Today ....... 106 72 33,34,36,37 Fordham Radio Supply...22,102,104,108 Formula International ...... 118-119 6,7 66 Global Specialties ...... 46 Global TV Electronics...... 112 Godbout Electronics ...... 120 Grantham College of Engineering .... 106 48 Group Technology Systems ...... 88 25,26,62 Heath ...... 13,33,94 28 Hustler, Inc......111 ICS......115 Information Unlimited......115


International Electronics Unitd...... 126

_	JS&A1,5
20,21	Jameco Electronics130-131
22	Jan Crystal111
53	Jimi-Pak 40-41
45	Key-Stone Electronics Corp 26
19	McKay Dymek 109
57	Media Marketing 24
51,54,55	Mercury International 45,81,95
15	Meshna 116
_	Micro-Ace 117
_	Micro Management Systems 112
81	NJS Technology Inc100
_	NRI-National Radio Institute 8-11
_	National Technical Schools 28-31
31	Netronics
46,47	Non-Linear Systems 25,27
40	O.K. Machine & Tool
3	Optoelectronics 85
16	Paia 103
_	PPG, Inc
52	Pac-Com 103
41	Panasonic
42	Poly Paks 120
67	Protecto Enterprises96
17	Quest129
73	RCA 36-37,87,111
59	Radio Shack 122
74	Rainbow Industries105
39	Ramsey Electronics 127
_	Sabtronics 34,35
30	SLG Waber 84
63	Shure Brothers93
43	Solid State Sales
2	Sony 83
_	Spacecoast Research 112,115
76	A.W. Sperry Instruments Inc
38	Sprague 44
64	Steven Products 126
_	Symmetric Sound Systems 96
9	Testek 88
_	Texas Instruments
44	VIZ Mfg. Co 92
80	Wahl Clipper 110
23	Wersi Electronics 84
DAC	S FCC FYAMS









# A NEW STANDARD OF RECORD CARE

# **NEW D4 FLUID**

Inherently more active against record contamination.
Inherently safe for record vinyl. Preferentially absorptive formula carries all contamination off the record.

# **NEW D4 FABRIC**

Unique directional fibers preferentially remove fluid and contamination. D4 fabric results in clearly better cleaning, better drying and ultimately residue-free surfaces.

# **UNMATCHED VALUE**

The Discwasher D4 System is enhanced by the durability and aesthetics of the hand-finished walnut handle. Included in the D4 System are the DC-1 Pad Cleaner and new instructions.



Discwasher, Inc., 1407 N. Providence Rd., Columbia, MO 65201

# In one year our K40 antenna has become the largest selling CB antenna in the world!

expensive...

\$42.50 suggested retail

And when you pay more. vou expect more!

# **MORE PERFORMANCE:**

The K40 is guaranteed to transmit further or receive clearer than any antenna it replaces. We know it will. We've tested it with 771 CB'ers just like you for one vear

# MORE FLEXIBILITY:

You can fit your K40 to any mounting surface. It will fit any vehicle you'll ever own! That includes choppers, dune buggles, gutters, mirror mounts, luggage racks, trunks, hatchbacks, through roofs. semis, pick ups and RV's.

# MORE QUALITY:

It's not imported. It's not made in Taiwan, Korea or Japan, It's American made in an American town. It's made with better materials that cost more and by professional people we pay more. And we designed it right here in the U.S.A.

\*Including optional mounts at extra

... This Antenna is so DYNAMITE you receive a ...

# DOUBLE QUARANTEE

GUARANTEE II: Unconditionally guaranteed for months. Guaranteed against cracking, chipping, or rust guaranteed against mechanical failure. Guaranteed months declinical failure. Guaranteed against accidental breakage.

better...

# 1. It's more 2. It's made 3. It's proven best!

...Here's what the leading CB publications said.

CB TIMES: "... it's not often that a product bursts onto the market scene, dominates and improves CB'ing for everyone. American Antenna and the K40 are doing it-repeated tests showed the K40 could out-perform the major competitive brands."

RADIO-ELECTRONICS: "The results of our tests showed that, in three different positions of the monitoring receiver, the model K40 equaled or out-performed the competitive antenna. Apparently, American Antenna's advertising is not merely Madison Avenue showmanship."

PERSONAL COMMUNICATIONS: "... an impressive 95% of the trials, the K40 out-performed the existing mobile antennas. We had to try one for ourselves.

in every case, the K40 either equaled or out-performed its

"No its, ands, or buts! The K40 Antenna from American Antenna would have to be just about the best antenna around.

CB MAGAZINE: "Introduced in the core, 1977, the K40 quickly became the top seller and in mid 1978, became the number one selling antenna in the nation."

# ... Here's what CB'ers all across the country said.

ANTENNA SPECIALISTS: "... truck driver and CB'er for 10 years ... 50% further than my M410 'Big Momma'.

-J.H. Collett, 207 McFee, Bastrop, LA

AVANTI: "I'm an electronic technician with a Second Class FCC license . . . I was able to transmit 70% further and tune the SWR 75% lower than my Avanti."

-H.R. Castro, VRB, Monserrante D-67, Salinas, Puerto Rico

PAL: "... 20% better in transmission and reception than my 5/8 wave Pal Firestik."

-John A. Blum, Box 446, Zelienolpie, PA

SHAKESPEARE: "... I've been a CB'er for three years and the K40 is the best I've ever had. Better in reception and transmission than my Shakespeare."

-H. Bachert, Jr., 15 King Rd., Park Ridge, NJ

**HUSTLER:** "Compared to my Hustler XBLT-4, the K40 can consistently transmit 40% further and the reception was better. The K40 is the perfect way to complete a CB system."

-Jerome R. Brown, 7800 S. Linder, Burbank, IL

# (SPECIAL NOTE) IF YOU'RE A **BEGINNER:**

Our K40 Dealers will be happy to sell you any of the older style and less expensive antennas that are great bargains for any beginning CB'er.

AMERICAN ANTENNA

**ELGIN, IL 60120** 

ODPYRIGHT AMERICAN ANTENNA 1979

... Sold exclusively by 3500 American K40 Dealers throughout the U.S. & Canada.