

\$3,50 December 1984 Volume 15 — Number 6

----

IC

136

Pages

\*

RODUCING AUDIO FOR • TAPE • RECORDS • FILM • LIVE PERFORMANCE • VIDEO 🐼 BROADCAST

BOB CLEARMOUNTAIN INTERVIEW — page 16 OLYMPICS SOUND — page 62 CONSOLE AUTOMATION — page 78 MICROPHONE ASSESSMENTS — page 94 NASHVILLE SPOTLIGHT — page 118

# VANNELLI ON AMEK

Getting the sound you hear in your head takes time, patience and a little sweat. Having the *right* console at your fingertips makes life a little easier.

– Gino Vannelli

Clarity, depth, resonance and full spectrum of sound is what we strive for in our recordings. that's why Gino and I chose AMEK.

– Joe Vannelli

Joe and Gino Vannelli at their 36X24 AMEK ANGELA Hear it on Gino Vannelli's

upcoming album "Black Cars"

Call or write for more information about AMEK's complete line of consoles.



In the US: AMEK CONSOLES, INC. 10815 Burbank Boulevard, Ncrth Hollywood, CA 91601 Phone (818) 508-9788 ● Telex 662526

In Canada: AUDIO CONCEPT 4460 Thibault, St-Hubert, Qué., Canada J3Y 7T9 Phone (514) 445-2662 ● Telex 05-268728

In the UK: AMEK SYSTEMS & CONTROLS, LTD. Islington Mill, James Street, Salford M3 5HW, Encland Phone (061) 834-6747 ● Telex 668127



# MICRO-TECH-NOL-O-GY

A select few amplifiers on the market tocay will offer 1000 watts in 3.5 inches of rack space. But dc not be enticed by power ratings alone, for power is not the only measure of a successful product.

The Micro-Tech<sup>™</sup> series has been in development for over 2 years. We would not consider its introduction until we were certain the final product would match the demanding criteria of the professional tour. With rigorous testing and evaluation, both on the bench and in the field, the Micro-Tech has proven its performance value.

1000 watts of dependable power result from an exhaustive search for excellence and efficiency. CROWN's patented groundedbridge circuitry, reversible forcedair cooling and patented ODEP (Output Device Emulator Protection) design come wrapped in a 3.5 inch chassis with 33 years of proven dependability behind it.

12.230

The precision of Micro-Technology: It was a matter of perfecting the concept before introducing the product.



1718 W. Mishawaka Rd. Elkhart, IN 46517 (219) 294-8000 C reative choice is what TASCAM's broad line of professional mixing consoles is all about. Whether you're polishing your musical skills or polishing your fourth gold album, opening up your audio to video, or opening up your own studio, TASCAM's comprehensive mixer selection lets you focus on your specific music needs.

Starting with our M-30, we've packed more artistic choice into a modestly-priced package than any console in the industry. This versatile 8x4 is ideal for everything from basic recording to video production and comprehensive small studio applications.

Increased flexibility highlights the M-30's big brother, our M-35. This durable 8x4 combines wideranging function capabilities with operating ease. The M-35 features 4 separate sub groups, solo, independent monitoring, built-in effects loop, and much more.

For more elaborate production demands, our rugged new M-520 console gives exceptional precision and complete control of your 8 and 16 track recording, overdubbing and mix down. The M-520's creative options include multiple inputs per channel, 8 independent subgroups, stereo solo-in-place, PFL, balanced and unbalanced inputs and outputs, multiple auxiliary mixes, and long-throw faders.

And if you're recording needs are met by 8 tracks, our M-512 console gives you the sophisticated functions, easy operation, and technical quality of the M-520, with fewer input channels.

See your TASCAM dealer today. He'll tell you about these and a wide range of other professional TASCAM mixers, and get you hands-on with the console that was built for you. Or write for more information to TASCAM, TEAC Professional Division, 7733 Telegraph Road, Montebello, CA 90640, (213) 726-0303. Copyright 1984-TEAC Corporation of America

Wherever you want to go with your music, TASCAM's extensive console line has the mixer to take you there.

# Tascam Recording Consoles. Mix With The Professionals.



or additional Intermation and e #:

December 1984 Volume 15 — Number 6

## - Contents -

Production Viewpoint -Recording and producing audio for records, film, video and broadcast . BOB CLEARMOUNTAIN . . . working with Hall & Oates, Roxy Music, Huey Lewis and the News, Rolling Stones, Bruce Springsteen, Bryan Adams, and building a reputation as the consummate remix engineer/producer. Interviewed by Mel Lambert and Sam Borgerson page 46 Live-Performance Sound -SOUND-SYSTEM DESIGN FOR THE SUMMER OLYMPIC GAMES Panasonic RAMSA Sound-Reinforcement Systems Installed and Operated by dB Sound by David Scheirman page 62 (Broadcast Audio Distribution for the Olympics by Douglas Howland – Page 74) Studio Technology -**RECENT ADVANCES IN SERVO-CONTROLLED CONSOLE AUTOMATION SYSTEMS GML Moving Fader Automation System** by Denis Degher page 78 Neve NECĂM 96 Servo-Fader Automation System by B. Morgan Martin page 78 Microphone Evaluations -PERFORMANCE ASSESSMENTS OF STUDIO MICROPHONES Additional Stereo Evaluations of 15 Models at The University of Iowa School of Music by Lowell Cross page 94 Regional Spotlight -NASHVILLE IN THE EIGHTIES: BACKWATER OR BELLWEATHER? A Look at the Changing Recording and

A Look at the Changing Recording and Production Scene in Music City, USA by Sam Borgerson

page 118

page 148

page 156

# AUDIO PRODUCTION FOR BROADCAST - A Special Report -

FACILITY SPOTLIGHT: NBC'S new PPS-1 post-production facility and Mix Magic, an independent film/video post house by Adrian Zarin page 136

#### THE GROWING IMPORTANCE OF HIGH-QUALITY STEREO AUDIO FOR VIDEO by Jim Dolan, Jr.

In. Use Operational Assessment – QUANTEC ROOM SIMULATOR Reviewed by Bob Hodas

— Departments —

□ Letters — page 6 □ Exposing Audio Mythology, by John Roberts — page 18 □ Visual Music Scene, by Adrian Zarin — page 31 □ Travels with the Editor: Digital Developments at the New York AES Convention, by Mel Lambert page 36 □ MIDI Update: A Report on the Midi-Equipped Outboard Equipment and Synthesizers on show at the AES Convention, by Bobby Nathan — page 44 □ Studio Update — page 106 □ Final Stage — page 113 □ New Products — page 160 □ News — page 173 □ Classified — page 174 □ People on the Move — page 178 □ Advertiser's Index — page 178

- the Cover -

Why the mega-buck equipment investment in a "marginal" phonograph record production market?... a conversation with **MASTER SOUND**'s **Bob Richardson**... exploring his decision-making process. (The questions asked by R-e/p that elicited the following statements should be fairly obvious.)

"To fully understand why we made the decision to buy SSL, it's important to understand the Atlanta market, our history in this market, and our objectives for the future.

"We came to Atlanta in 1964 to open a major music recording studio. We did our first session on June 4, 1964 — 'Hey Girl Don't Bother Me,' by The Tams for Lowery Productions and ABC Records. It was an instant hit and made the Top Ten. We had opened this facility with the best equipment available at the time: three-track, two-track ... continued on page 173 —



 the magazine to exclusively serve the RECORDING STUDIO and CONCERT SOUND industries ... those whose work involves the engineering and production of commercially marketable product for:

- Records and Tape

- Film
- Live Performance

- Video and Broadcast

- the magazine produced to relate recording ART... to recording SCIENCE... to recording EQUIPMENT.



- Consulting Editors -ROMAN OLEARCZUK ... Technical Operations DOUGLAS HOWLAND ... Broadcast LARRY BLAKE ... Film DAVID SCHEIRMAN ... Live Performance

Art Director HOLLY	FERGUSON
Production EditorROB	ERT TUFFLY
Advertising Manager LA	UREL CASH
Business Manager V	
Circulation/Subscription	
Manager	. BONI WISH
Special Projects RHON	



"RECORDING Engineer/Producer" (ISSN 0034-1673)

is published six times a year by GALLAY COMMUNICATIONS, INC., 1850 Whitley Avenue, Hollywood, California 90028, and is sent to qualified recipients in the United States. One year (six issues) subscriptions may be purchased at the following rates: United States (Surface Mail) \$21.50 United States (First Class) ..... \$23.00 \$23.00 Canada .............. Foreign ... \$42.50 ................ (Foreign subscriptions payable in U.S. funds

only by bank check or money order.)



RECORDING Engineer/Producer is not responsible for any claim by any person based on the publication by RECORDING Engineer/ Producer of material submitted for publication. Material appearing in RECORDING Engineer/Producer may not be reproduced without the written consent of the publisher.



Second Class Postage paid at Los Angeles, California and Additional Post Offices. Send address corrections to: RECORDING Engineer/Producer P.O. Box 2449 Hollywood, California 90078 (213) 467-1111



#### **OTARI MTR-12 REVIEW**

## from: David Carlstrom service manager ElectroMedia Service Farmington Hills, MI

Peter Butt's detailed "Equipment Assessment" of the Otari MTR-12 [published in the October issue of R-e/p] is slightly flawed by inaccurate speculation on the cause or cure of a small amount of flutter.

The Otari's 9.95mm capstan diameter would yield a flutter component at 24.4 Hz, so the capstan is not responsible for the 27 Hz flutter Mr. Butt observed. 27 Hz more closely corresponds to the diameter of the inner race of the pinchroller bearings. The small 0.035% to 0.063% flutter Mr. Butt measured seemed to me more likely to be a slight cogging in the MTR-12's pair of pinch roller bearings.

I checked the flutter of one new MTR-10-4 (four-track, half-inch). It read slightly lower than the machine Mr. Butt tested, but did have the 27 Hz component: it measured 0.02% flutter while recording, and 0.04% flutter after rewinding and playing.

Reducing the pinch-roller force from 2.5 kg to 1.9 kg removed the 27 Hz component from the flutter residual, confirming the pinch-roller bearings were responsible for this flutter. This MTR-10-4 now reads at most 0.02% on a tape recorded, rewound, and played.

Otari recommends fine tuning pinchroller force for optimum starting in the range of 2.5 kg to 1.7 kg. The only possible harm of optimizing pinch-roller force for low flutter might be a less than optimal start, which may not be important to users requiring minimal flutter. Those interested in obtaining the lowest possible flutter from an Otari MTR-10-12 should experiment with reduced pinch-roller force and possibly selection of pinch roller bearings.

#### Reply from: Barry Ross manager of field service/ engineering, Otari Corporation

In the three years of MTR-10 history, and the recent tests we performed on the MTR-12 (using similar wow and flutter test equipment to Peter Butt and Dave Carlstrom) we concur that Dave Carlstrom's findings regarding the location of the 27-Hz flutter component and adjustment cure are most accurate. Although, as Dave mentioned, by adjusting the pinch-roller pressure to a value just below 2.5 kg, the machine will respond with a slightly slower start-up time. The slower start is more apparent, of course, when using half-inch tape due to the increased weight, which we feel is a factor just as important to some Otari users as wow and flutter. Otari does support the adjustment of the pinchroller pressure to suit the customer's needs, although we ship all MTR-10s and MTR-12s set up with 2.3 to 2.5 kg of pinch-roller pressure, in an attempt to split the difference and please all users. It should be noted that in our service manual, which accompanies each machine, there is no mention of this fine pressure adjustment. To simplify the procedure, the manual just clearly states that the user should set the roller pressure to 2.5 kg.

We invite our MTR-10 and MTR-12 users to call on us if they require any assistance in the above-mentioned pressure adjustment.  $\square\square$ NB: An additional reply from Peter Butt can be found on page 178 - Editor.

# **STUDER HEADS**

#### from: Thomas E. Mintner VP and general manager Studer Revox America, Inc. Nashville, TN

While reading through the October issue of R-e/p, we have noticed an advertisement which requires clarification. The Sprague Magnetics advertisement on page 32 asks the question "Do you know who manufactures the audio heads for your recorder manufacturer?" Apparently Sprague does not, as they attribute our Studer audio heads to Woelke of Germany.

Willi Studer AG manufactures its own audio heads in our main factory in Regensdorf, Switzerland. Woelke is certainly a fine company, and in fact we do utilize them for our *erase* heads. However, our entire audio head manufacturing department in Switzerland would be quite disturbed to learn that representations (apparently acci-

#### "Letter to the Editor" from Weiton H. Jetton and Jeff Paulius, October Issue — A Correction

A serious typographical error in a "Letter to the Editor" published on page 16 of the October issue of R-e/p may have resulted in a misleading parameter being assigned to the frequency-response capability of Auditronics' products. In the additional comments section by Jeff Paullus to a reply by Welton H. Jetton, president of Auditronics, Inc., we inadvertently referred to the fact that a "flat lowfrequency response to 5 kHz (-1 dB) would suffice in the real world." This should, of course, have read: "flat lowfrequency response to 5 Hz (-1 dB) would suffice in the real world."

Our apologies to Welton Jetton and Jeff Paullus for any embarrassment that may have been caused by the error — Editor.

dental) were being made that the heads for which we feel Studer is justly famous were made other than by Studer.

Thank you for the opportunity to set the record straight.

## WEATHER PROTECTION

#### from: Y. Brevda, president Yale Audio of Florida Tampa, FL

I read with interest David Scheirman's article "Anatomy of an Injunction" in the August issue of  $R \cdot e/p$ .

Per the lawn area speakers, I note the mention that their amplifiers and crossovers are housed in weatherproof cases. What is in the design of this system to protect the speaker enclosures and their drivers from adverse weather? And what is done to protect the main stage area speakers from adverse weather?

And how are *both* sets of speakers protected from damage during a show when it starts raining? From the photographs published in the article, the stage speakers at both sides appear to be located out in the open with no overhead coverage.

Also, the article mentions that there are seven lawn speaker towers. What kind of a problem does this pose for any viewing obstruction?

#### **David Scheirman replies:**

As this system is used only during the summer months at a seasonal performance venue in relatively dry Southern California, protection from adverse weather is not nearly such a critical concern as it might be in other parts of the country. For a good explanation of precautionary measures taken with a permanently installed system that operates in a harsher climate, refer to Paul D. Lehrman's excellent article, "High-Quality Sound System Design for New England's Sullivan Stadium," published in the April 1984 issue of  $R\cdot e/p$ .

#### Michael Adams of Sound Image, contractor for the Pacific Amphi theatre's new sound system, replies:

All of the speaker cones were treated with Scotchgard<sup>TM</sup> at the beginning of the season. The main speaker stacks are shielded by nylon-mesh black scrim. Those loudspeaker units atop the delayline towers are faced with a weather resistant grillcloth. We did have one or two cloudbursts, but in general the weather was so hot and dry for this past season that rain damage was not a problem.

As for the viewing obstruction problem posed by the lawn-speaker towers, we *continued on page 11* 

# Worth Its Wait In Gold.

# For Harrison Reliability

Sure, Harrison has waited to enter the U.S. broadcast market. When you're a stickler for precise engineering and a perfectionist when it comes to quality performance – you've got to take your time to get it right. Get it just right for you.

# No Compromises

It can be tough getting the right console to match your specifications. About as easy as fitting a square peg in a round hole, right? Harrison Systems has anticipated your need for versatility. A good deal of time and research goes into our consoles in order to bring you the smartest, most efficient technology and service. We've got the system that fits the size and scope of your needs, whether it be:

Teleproduction

- Video Sweetening and Post-Production
- Video Edit Suite
   Film Sound

Post-

- Production
- On-Air Broadcasting
- Broadcast Production
- Live Sound Reinforcement
- Music Recording and Scoring

At Harrison Systems, we give you choices – not excuses or unnecessary fluff. Our systems are designed to bring you long-lasting, clean performance and reliability.

# Harrison Puts You In Good Company

Organizations like Swiss Broadcasting and Belgian Radio and Television have believed in the superior quality of Harrison Stereo Broadcast Audio Consoles for years and have chosen Harrison for multiple broadcast installations. Swedish Television has selected 8 TV-3 consoles and has committed to several more. This year's Winter Olympics in Yugoslavia received the main audio feed from a TV-3.

# At Last

At Harrison, we take the time to listen to your needs. We design our consoles with the flexibility to fit your operation. And although our standards may be high for our consoles – our prices are very, very reasonable. We think you'll find it's been worth the wait – in golden, Harrison-true performance. Call us for a demonstration and see for yourself.

# For Harrison Innovation

Introducing Harrison's TV-3, PRO-7 and TV-4, the broadcast consoles you've been waiting for:

> TV-3 For large scale TV audio, remote production, studio production, post-production and sweetening Adapts to wide range of tasks Adapts to wide range of tasks Adapts to reariety of configurations for customization Plus many options.

PRO-7 De-

signed for comprehensive use in

broadcast, live sound,

motion picture teleproduc-

tion Two major configura-

tions Simple to operate Cost-effective Independent mix decision capability Long-term performance achieved through thickfilm laser-trimmed resistor networks Plus many options.

TV-4 For medium scale on-air production, remote production, studio production, sweetening and post-production Three major, simplified configurations Easy to install Highspeed, low noise, low distortion amplifiers allow for best possible electronic performance Plus many options.

Harrison's new VSI Fader Section, which allows for simultaneous interface with automation and video editor/switcher, is available for TV-4 and PRO-7 consoles.

Why wait any longer? Call or write Harrison Systems, Inc., P.O. Box 22964, Nashville, TN 37202; (615) 834-1184, Telex 555133.





For additional information circle #4

Now Available AIR-7 For on-air ster=0 radio broadcasting, combining sophisticated technology with simple operation.

# DIGITAL REALITY IN AMERICA:



Audio Affects – LA Audioforce - NY Clinton - NY Criteria - Miami Digital Assoc. - Nashville **Digital Music - NY** Editel - Chicago ERAS - NY Fantasy - SF Future Disc - LA Larrabee - LA Legonks - LA Lion Share - LA Muscle Shoals - AL Soundcastle - LA Sound Summit - WI Soundworks - NY Sterling - NY The Burbank Studios - LA The Village Recorder - LA United Western - LA Universal - Chicago Thomas Vicari - LA Woodland - Nashville

# THE MITSUBISHI X-80 IS THE DIGITAL STANDARD.

# Waiting For A Better System?

A better recorder will eventually come along. It's a matter of time. Our future competitors sometimes say ate 1984, sometimes early 1985. They say sometimes their prices will be lower, sometimes higher. But the real question is: Will it be better? We believe not. Not for a long time, if ever. To our knowledge, they have not built even one real production unit of their two track DASH compatible machines yet. While they are planning their first limited production run. Mitsubishi is delivering X-80 Digital Master Recorders with incomparable performance and eliability. The best is here now. And it will stay the best for many years to come. Join the World Class Studios at the peak of the pyramid now. If you wait for a better system, you may wait a long time.

# **New Features And Options**

The X-80 can now easily synchronize with other video and audio recorders through the new optional VCO nterface, allowing lock-up in less than three seconds with the more popular synchronizers. The VCO also provides optional vari-speed of the X-80 including a unique digital-analog-digital copy mode giving you a 48 kHz fixed sampling rate first generation digital copy of the vari-speed master.

# X-80 is Affordable

While the other professional digital audio 2-track recording systems require video tape recorders and complicated outboard systems costing as much as \$100,000 (for a practical system), the reel-to-reel X-80 is available for about \$25,000. And it is simple to operate as a regular tape recorder. And more reliable.

# **Best Digital Sound**

The X-80 is regarded as the best sounding digital audio recorder in the business. One reason is the wider frequency band available compared to the video cassette based systems, yieldng a natural and more desirable sound.

# Easy Editing

The powerful error correcting system provides for click-free performance even after a conventional cut and splice operation! Yes, the X-80 is the only digital audio studio master machine on the market that allows you to do razor blade editing. No need for an expensive electronic editing system to perform simple edits. Cut, splice and listen. No need to play through an entire tape reel to perfect the edit point as you need to do with the other expensive video cassette based system. No special training is needed to operate the X-80. You use it just like an analog machine, but it's digital.

# **Outstanding Performance**

With a dynamic range in excess of 90 dB, the X-80 beats the  $\frac{1}{2}$ ' analog master recorders by more than 20 dB. That's a reduction in background noise level by a factor of 100. And you can make multiple generation copies where the last copy is as good as the first. Consider tape costs, both in the studio and in the propagation of master copies. The X-80 uses  $\frac{1}{4}$ ' tape at 15 IPS (one hour record time on 10.5'' reel) while the analog master recorders use  $\frac{1}{2}$ '' tape at 30 IPS. That's four times the tape consumption — with 20 dB less dynamic range (or worse). Believe it. Studio digital audio makes a lot of sense, both technically and financially.

# **Compact Disc from X-80**

The X-80 is now the mcst convenient format for Compact Disc studio masters. Easy and inexpensive to edit, sequence, and make digital copies from, the X-80 masters are now being processed by PolyGram in Germany and Denon in Japan for Compact Disc mastering. We believe that you'll hear the difference the Mitsubishi X-80 Digital Mastering System makes. We invite you to call or write for complete details.

# DIGITAL DIGITAL ENTERTAINMENT CORPORATION . A SUBSIDIARY OF MITSUBISHI ELECTRIC SALES AMERICA INC.

Headquarters: 69 North Street, Danbury, Connecticut 06810, Tel. (203) 743-0000. Telex: 703547 • New York City: Suite 1530, 555 W. 57th Street, New York, NY 10019, Tel. (212) 581-6100 • Nashville: 2200 Hillsboro Road, Nashville, TN 37212, Tel. (615) 298-6613 • Los Angeles: 8255 Beverly Blvd., Hollywood, CA 90046, Tel. (213) 651-1699

32 64



# THE PRICE OF BEING A PERFECTIONIST IS HIGH.

We're not out to sell TAD professional loudspeaker components to everyone.

Only those who can afford to eliminate the word "compromise" from their vocabulary.

Obviously, you won't hear that word bandied about amongst the engineers at TAD.

Because our entire existence is dedicated to the perfection of audio. To accomplish this you can't be willing to skimp, to cut corners, to make sacrifices, to settle for less than the best.

That's why every device we make is assembled entirely by hand. With the precision you'd expect of a watchmaker. Our diaphragm assembly, for instance, is mounted with a gap precision of  $\pm 1$  millionth inch to ensure high reliability.

We use tremendously expensive evaluation and testing techniques with the aid of computers and esoteric acoustical equipment like a Doppler Laser, a Laser Holograph, an Impulse Generator, and an Anechoic Chamber, to mention just a few.

Finally, we feel to make first-rate products you can't settle for second-rate materials. So we use the finest money can buy. Such as Beryllium diaphragms and Alnico magnets.

Consequently, the sound we produce is totally uncolored, uncluttered, and unmatched.

Which is why our professional loudspeaker components are preferred by musicians, audio-system designers and recording engineers who are perfectionists when it comes to sound.

And who feel that the price of *not* being a perfectionist is high.



Professional Products Division of Pioneer Electronics (USA) Inc. 5000 Airport Plaza Dr., Long Beach, CA 90815. (213) 420-5700.



## continued from page 6 . . .

found that the only way to get through the crowd during capacity shows was to walk up the narrow aisleways left on the sloping lawn behind the poles. It was certainly not set up that way by design, but, since there are no "skyhooks" to suspend the speakers from, those open lanes made it quick and convenient to get to the rear of the seating area to check sound levels and coverage.

#### ALPHA STUDIOS AND BTX SOFTOUCH

## from: Paul G. Matthews, product manager The BTX Corporation Bedford, MA

Ralph Jones' article on Alpha Studios in the October issue was as comprehensive a piece of reporting as I've yet seen on one studio's response to the demand for high-quality audio-for-video and film. The sidebar on our Softouch system is a good, in-depth look at its versatility and power in many types of audio editing situations. Kudos to R-e/p and Mr. Jones.

The inclusion of several Softkey com-

mand sequences used by [Alpha owner and chief engineer] Gary Brandt was innovative on your part, and one we were understandably delighted to see. It not only provides other Softouch owners with useful Softkeys developed by a knowledgeable user, but also powerfully illustrates exactly what a programmable Softkey is to those who are not familiar with the Softouch Audio Editing System.

In addition to praising your article, I'm compelled to point out a few errors in the command sequence as printed.

• In Program #2, the "minus" key must be pressed after TRIM, so that the 10 seconds are subtracted from the cue point. Also, the ENABLE RECORD (after the MARK IN command) should be moved to replace one of the SLAVE **ASSIGNS entered after LOOP BEGIN.** Otherwise, the loop would not be a Preview, as Gary intended, but a real record. • Gary's Softkeys are good examples of consistency within the Softkeys. In each case, he uses the Softkey to set up a loop, then Preview it, then get the **RECORD** and **ASSIGNs** set for the "live" take. In keeping with this structure, the SLAVE ASSIGNs at the start of Programs #1 and #3 should not be included.

Anyone who would like a complete copy of those Softkeys with the changes and other streamlining included, can contact me at the BTX Corporation, 75 Wiggins Avenue, Bedford, MA 01730. We are proud that our Softouch system, in Gary Brandt's skillfull hands, is playing a part in the success of Alpha Studios. Thanks to R-e/p for documenting the contribution of an audio editing system to a studio's growth.

# **LEAVE IT ON?**

#### from: Brian C. Carr, studio manager Walk On Water Studios, Inc. New Braunfels, TX

I would like to ask a question that always rears its ugly head, yet no one I know can agree on what is safe for the equipment and technically acceptable. Each time I install some studio gear, the guy I put it in for and I have a nice debate — but no mutually acceptable solution is agreed upon — so perhaps if you could pass the question to the people in the know. They can end this debate once and for all.

Should all solid-state electronic devices be left powered up constantly to maintain its temperature, and therefore its thermo-electrical properties, or can we subject the unit in question to the normal surges and discharges made daily during power-up and power-down and expect it to work like a champ with no degradation to the normal life? The question pertains mostly to digital reverbs, consoles, DDLs, power amps and the usual modern outboard gear in



10 YEARS OF DEDICATED SERVICE AND EXPERIENCE IN AUDIO TAPE HEAD RECONDITIONING SAME DAY RECEIVED SAME DAY RECONDITIONED SAME DAY RETURNED

# DO YOU KNOW WHO MANUFACTURES THE AUDIO HEADS FOR YOUR RECORDER MANUFACTURER?

RECORDER MANUFACTURER AMPEX MCI/SONY 3M OTARI REVOX SCULLY STUDER

TEAC

HEAD MANUFACTURER AMPEX APPLIED MAGNETICS/WOELKE 3M OTARI/NORTRONICS/WOELKE REVOX NORTRONICS WOELKE (ERASE & TIME CODE ONLY) TEAC DISTRIBUTOR SPRAGUE MAGNETICS, INC. SPRAGUE MAGNETICS, INC. SPRAGUE REPL. HEAD SPRAGUE MAGNETICS, INC. SPRAGUE MAGNETICS, INC. SPRAGUE MAGNETICS, INC. SPRAGUE MAGNETICS, INC.

TEAC

# SPARE PARTS DISTRIBUTORS FOR:

AMPEX

OTARI

3M

REVOX

 15759 STRATHERN STREET / VAN NUYS, CA 91406 / TLX: 754239

 (800) 553-8712
 (818) 994-6602
 N. CALIF. (800) 325-4243

# Letters

daily use. Of course, capstan motors, incandescent bulbs and fan motors have a shorter life span than the above, and should be turned off where possible (e.g., leaving the half-track tape sensor disengaged when not in use) and are disregarded in this question.

Secondly, my reaction to the article on 12 different microphone "sound" characteristics ("Performance Assessments of Twelve Studio Microphones", published in the April 1984 issue of R-e/p) is that I personally believe the test to be a valid one. When miking vocalists I am not familiar with I rely on the "press conference" technique used by Professor Cross. Remember: Every studio and control room has its own characteristics working against the anechoic specs.

Editor's Note: John Roberts addresses the question of continuous powering of studio equipment in his regular column "Exposing Audio Mythology." Also, a second article by Professor Cross can be found elsewhere in this issue.

# TIMECODE CONFUSION

### from: Steve Krampf VP sales and marketing Otari Corporation Belmont, CA

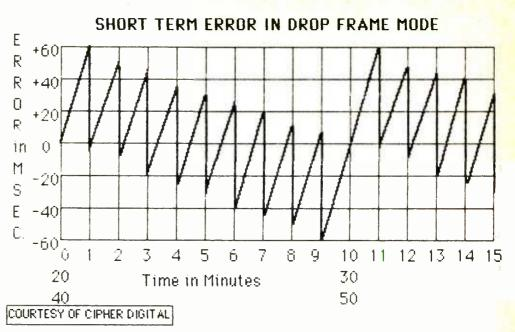
"Is there any difference in the frame rate for Drop Frame and Non-Drop Frame Longitudinal SMPTE timecode in NTSC color video?"

I have informally posed this question recently to a good number of people from the audio industry now working in Audio Post Production. An alarmingly high percentage of some very knowledgeable people have answered that DF and NDF timecode had a different frame rate, *i.e.*, speed. They responded that DF code had a frame rate of 29.97 frames per second (actually 29.97002617\*) while NDF code had a frame rate of 30 fps.

Additionally, many of these same people responded that it really wasn't that important what the code frame rate was because the speed differences could be compensated for at a later date.

It is our firm contention that standard engineering practice calls for both DF and NDF to be the *same* frame rate, and referenced to vertical sync (59.94 Hz and multiples) for NTSC color video and

\* The difference between 29.97 fps and 29.97002617 fps introduces an accumulating error of +75.442 milliseconds per 24 hours. This error is judged to be within the timing requirements of most broadcast and production plants. It is suggested, however, that this "long term" timing error be corrected approximately once a month - SK.



synchronized sound. Unfortunately, studios doing APP must buy an NTSC sync or color bar generator.

For further reference, I would highly recommend that the  $R \cdot e/p$  reader obtain a copy of "The Time Code Handbook" written by Walter Hickman, and published by Cipher Digital, 150 Huntington Ave., Boston, MA 02115. Although it is temporarily out of print, I have been told that Walter Hickman is expanding the book and it will be available in six months. Another source of information is the EECO Corporation's handbook, available from EECO, 1601 E. Chestnut Avenue, Santa Ana, CA 92701. For further information about why NTSC uses 59.94 Hz instead of 60 Hz, we recommend the Ampex Video Training Manual, available from Ampex Corporation, 401 Broadway, Redwood City, CA 94603.

This letter covers only one area of APP, and begs the larger question of mixed time bases, *i.e.*, film rates and conversions. I encourage the media to conduct a forum on practices with regard to all aspects of Audio for Film and Video.

Some Finer Points:

"SMPTE timecode is not timecode (ref: to 59.94 Hz); EBU timecode is timecode." NDF SMPTE timecode generates an

## Voice Design for "Gremlins" — A Correction

Mark Mangini and Larry Blake would like to correct an error that crept into their article on the voice design of *Gremlins*, published in the August issue of *R-e/p*. In the article, they credited Terry Eckton with the editing of Darth Vader's voice in the *Star Wars* films. Instead, Vader was cut by Bonnie Koehler; Ms. Eckton was responsible for Chewbacca the Wookiee. As fate would have it, Ms. Koehler supervised the sound editing of the foreign versions of *Gremlins*. error of 0.03 frames per second between its time count and the "clock on the wall," which amounts to approximately a 60 ms error per minute. DF SMPTE code compensates for these "timing" errors according to the accompanying error chart.

As can be seen, DF timecode is only "timecode" for an instant, every tenth minute.

We therefore suggest that we begin calling SMPTE timecode SMPTE Edit Code.

In the case of 50 Hz-based EBU timecode, none of the above problems exist. Referencing your timecode to line frequency, PAL vertical sync (all 50 Hz) are exact intervals of the frame rate, 25 fps; there is no drop or non-drop frame code. EBU code is *absolute* timecode.


#### SUBJECTIVE LOUDNESS

## from: Thomas D. Rossing Professor of Physics Northern Illinois University DeKalb, IL

In the August 1984 issue is a long letter from Rick Simon, part of an exchange of letters with Alan Fierstein. I shall avoid entering their discussion about power potentiometers, but I would like to correct a couple of errors about the scale for subjective loudness.

So far as I know, S.S. Stevens proposed the first sone scale in 1936 (*Psychol. Rev., 43, 405-16*). In a later paper (*J. Acoustical Soc. Am., 27, 815-829* [1955]), he tabulated the values various observers had reported for a 2:1 loudness ratio. These values ranged all the way from 2 dB to 24 dB, and Stevens suggested using 10 dB as the best value. This of course leads one to the expression recommended by the International Standards Organization for relating loudness S in sones to loudness level Ls

.... continued on page 17 -



Detail for the sake of detail.

Detail for the sake of function.

# Sound Workshop's attention to detail always produces the most

sensible approach.

The design of a professional audio console encompasses a vast array of design decisions. It is Sound Workshop's relentless attention to detail throughout every critical design area that enables our consoles to make total sense.

Metering: This attention to detail has produced the most sensible high-resolution metering system available today. Why bother, when sonic excellence is the most important attribute of an audio con-



Conventional mechancial meters also available

sole? Because the metering system is effectively your "window" into the performance of the console signal path and plays a vital role in making the recording process more accessible and efficient.

Consider what the Series 34 has to offer in terms of metering:

- · Forty segments for high resolution and a wide 40 dB dynamic range
- . Three color display for the best response to peripheral vision
- · Peak and Average modes with no gain scale shifting to permit accurate visual analysis of peak signal content
- One quarter dB resolution at "O Vu" for accurate calibration and tape machine alignment
- · Variable intensity function allows LEDs to be adjusted for optimum brightness in a wide range of control room lighting conditions
- · Individual calibration for Peak and Average modes
- · High-slew balanced input circuit prevents ground loops and high frequency inaccuracies
- · Modular design for easy maintenance access

In addition to metering console and tape machine levels, each Series 34 I/O module also contains an additional input meter to monitor the input channel signal path post the equalizer. This additional meter helps the engineer optimize gain staging throughout the console, vielding maximum headroom and optimum signal/noise.

Some may say that our attention to detail has produced a metering section that seems over-designed. Perhaps, but from a functional standpoint, it will help you make better sounding recordings.

Equalization: Although we pioneered the state-variable design used almost exclusively in today's modern parametric console Eqs, the Series 34 uses a simpler design which is not fully parametric. Why? More attention to detail.

Simply put, the Series 34 four-band sweepable Eq sounds better than any console parametric equalizer we know of. Its wide frequency overlap between bands, low active stage count and intelligent PC layout has vielded an extremely versatile Eq that's easy to use (read: fast) and extremely *musical* and

transparent, whether vou're

altering the frequency balance just a pinch or at its plus/minus 15 dB maximum. Our Series 34 Eq won't notch out a guitar amp buzz-we'll let one of your rack Eqs do that for you. It will simply allow controlled tonal balance changes, whether subtle or extreme, with complete sonic integrity. Some may say that our

attention to detail has produced an equalization section that is under-designed. Maybe, but functionally, you'll be able to make better recordings.

Sound Workshop's metering and equalization are just two examples of our relentless attention to detail throughout the design of the Series 34. Its high performance and extremely wide dynamic range (output clip level exceeds +27 dB) are enhanced by each section

Equalizer combines continuous control and detents for reset-ability

of the console whether it's sonically passive, as in the metering, or sonically active, as in the equalization. Besides giving you that extra edge you need at your next session, the Series 34 is designed to make sense.


The Sound Workshop Series 34... It makes sense.

sound workshop



Sound Workshop Professional Audio Products, Inc. 1324 Motor Parkway, Hauppauge, NY 11788 (516) 582-6210

For additional information circle #9



NBC-TV Post Production #1

# The World Class of '84

Salim Sachedina Sounds Interchange Toronto, Canada (416) 364-8512 Alan Manger Crescendo Audio Productions San Juan, Puerto Rico (809) 792-1970 Ralph and Jennie Arnie Starstudio GmbH Hamburg, West Germany 49-40/40-10-51

Craig Curtis NBC-TV Post Production #1 Burbank, California (213) 840-3260 Jerry Jacob TresVirgos Studios San Rafael, California (415) 456-7666

# The sound choice for the future whether building or rebuilding.

Chips Davis The LEDE Designer (702) 731-1917

For your additional listening pleasure; McClear Place Mastering, Toronto/Radio-TV Caracas, Caracas, Venezuela/Audio Archives, Syracuse Univ., Syracuse, N.Y., Coming soon: Grammy's House, Reno, Nevada, Satellite Television Corp. (Div. of Comsat) Las Vegas, Mennonite Brethren Communications, Winnepeg Alberta Canada, Additional Projects for NBC.

Marketing: Jerry Jacob (415) 457-1070



#### in phons:

#### $S = 2 \times [(L_s - 40)/10]$

from which it can easily be shown that log S = 0.0301 ( $L_s$  - 40), slightly different from the expression in Simon's letter. An equivalent expression for S that avoids the use of  $L_s$  is:

## $\mathbf{S} = \mathbf{C} \times \mathbf{p}^{0,6}$

where p is the sound pressure and C depends on the frequency. This expression may be preferred, because sound pressure is what we measure with a microphone or sound level meter.

Several investigators, however, have found a doubling of loudness for a 6 dB increase in sound pressure level (see, for example, J. Acoustical Soc. Am., 48, 1397-1403 [1970]), rather than a 10 dB increase. This suggests a formula in which loudness is proportional to sound pressure (see Acustica, 30, 247 [1974]):

### $\mathbf{S} = \mathbf{K} \times (\mathbf{p} - \mathbf{p}_0)$

All of this is for tones of a single frequency. Predicting the loudness of complex sounds (such as music) is more difficult. May I refer the interested reader to my book *The Science of Sound* (Addison-Wesley, 1982), pages 86-89? Two well-known methods for predicting the loudness of complex tones are known as "Stevens' method" and "Zwicker's method". Table 6.3 in my book, however, suggests a simple relationship for estimating loudness (sones) from A-weighted sound levels. It is not exact, but it is useful.

The 1937 paper by Harvey Fletcher (not J. Fletcher) and his colleague W.A. Munson (J. Acoustical Soc. Am., 9, 1-10) uses a loudness number N rather than a scale of sones. For loudness levels above 40, N appears to increase by a factor of 10 when the loudness level increases 30 dB. This can be expressed:

 $N = 10^3 \times 10 [(L_s - 40)/30]$ from which log N = 3 + 0.033 (L<sub>s</sub> - 40). But this Fletcher-Munson loudness number N is almost never used nowadays.

The sentence in Simon's letter which begins "what all this means is ..." is quite garbled and should probably be ignored altogether, by the way.

## Rick Simon, president of Simon Systems, replies:

The sentence in my August letter "What all this means..." is unclear and I had planned to write a supplement for it. It was not my original intention to go into a lengthy discussion about subjective loudness (that letter was long enough), but Professor Rossing brings up certain issues which bear qualification, especially as to how they pertain to the original subject of volume control, and more specifically volume control for headphone distribution systems.

One available reference for the equation log L = 0.033 (LL-40) is Kinsler-Frey Fundamentals of Acoustics, Second Edition, (John Wiley & Sons; New York, 1962). I would like to refer the interested reader to pages 392 to 398. Figure 13.12 plots Subjective Loudness (L in sones) versus Loudness Level (LL in phons) for a pure tone. The above equation is an approximation of the graph over the range from 40 to 100 phons (comfortably audible to unpleasantly loud). From this approximation it can be easily shown that:

#### L = C (I)<sup>1/3</sup> = C' $(\Delta P)^{2/3}$

where I = Intensity, P = Pressure, C and C' are frequency dependent parameters.

These equations, which are slightly different from Rossing's letter, can also be found in Introduction to the Physics and Psychophysics of Music, by Professor Juan. G. Roederer (Springer-Verlag; New York, 1973), and Stevens (1970). They indicate that if loudness is proportional to the cubed root of Intensity, doubling the subjective loudness requires that the power supplied to the sound source increase by a factor of eight; or, stated another way 1/8 the power for half loudness. The expression that uses intensity may be preferred because intensity is directly related to power, which can be supplied to a set of headphones under the control of a potentiometer. More recent studies, however, have suggested that the second Stevens Sone Scale and power-law relationship which dominated acoustical thinking for years, was not bias free.

The 1970 paper in J. Acoustical Soc. Am., 48, by Richard Warren, that Professor Rossing refers to, involves subjective testing and attempts to eliminate experimental biasing. This paper concludes that for judgements of 50% loudness, L is proportional to the square root of intensity. Since pressure is proportional to the square root of intensity, this suggests a relationship where loudness is proportional to sound pressure. Figure 3 in the paper shows that 50% loudness judgements correspond to 6 dB attentuations over the range of 45 to 92 dB intensity levels. It also shows, however, that in the ranges above and below the 45 to 92 dB range this linear relation no longer exists. To quote Warren directly: "... Figure 3 shows that for the 100 dB St (St = standard intensity) a 94 dB Co (Co = comparison intensity) is significantly greater than half as loud, and that for the 36 dB St a 30 dB Co is significantly less than half as loud." If we are going to talk about volume control, we need to define these outer ranges, especially in the lower range.

Walton Howes, in his 1974 Acustica paper (Vol. 30 pp. 247 to 259), approaches the issue of loudness from physical rather than psycho-acoustic quantities. He derives a loudness function based on electrical discharge rates in auditory nerve fibers, rather than human judge ments. He summarizes the loudness function by dividing it into four subranges. Figure 5 in his paper plots a curve of Loudness versus Sound Pressure for a 1 kHz tone. The four subrange equations which describe this curve are:

1. Dynamically active subrange

- $(0 \le S \le 34 \text{ dB}) \text{ L} = 10^2 (\ln q + 12.4)$ (q - 2 × 10<sup>-5</sup>)
- 2. Active Subrange
- $(34 \text{ dB} \leq S \leq 90 \text{ dB}) \text{ L} = 5 \times 10^2 \text{ q}$
- 3. Fiber Saturation Range (90 dB≤S ≤120 dB)

 $L = 10^2 (4.4 - \ln q) q$ 

4. Fiber and rate saturation subrange (120 dB≤S) L = 3000

where S = sound pressure level, and q = effective sound pressure.

The issue here is volume control, and that requires a method for adjusting levels from zero to some maximum value, not just cutting loudness in half. I originally brought up the issue of subjective loudness in my August letter, because of Alan Fierstein's recommendation to use linear instead of audio tapered pots for controlling volume in headphone distribution boxes. Power dissipation was his main concern. My August letter fully covers this topic and proves that a properly designed system will not be subject to power dissipation problems. This leaves only the question of which type of taper will help the listener to perceive a more linear amplitude response as a function of percentage pot rotation.

A linear tapered pot has essentially one range and one slope. While this type of taper might suffice for subrange 2 of Howes loudness curve, it would become deficient in subrange 1. In keeping with Warren's findings at low levels, this could explain why using a linear tapered pot as a volume control causes such a drastic level change in the lower region of percentage rotation. The audio tapered pot (such as the type I previously recommended), is divided into two major subranges: the first subrange from 0 to 60% rotation is a somewhat exponential (e to the power of the square root of percentage rotation); in the second subrange from 60% to 85% rotation the pot becomes linear.

I strongly recommend the use of audio tapered pots over linear pots in volume control applications such as the aforementioned. I would suggest that anyone doubting this recommendation perform the simple test of replacing an audio tapered volume control with the equivalent resistance linear pot, and compare results. Those of us who have designed and worked with audio equipment are well aware that the subjective loudness appears to change more linearly with percentage pot rotation when audio tapered pots are used.

Finally, the principles used by Howes can also be applied to predicting the loudness of a complex sound. If you accept this newer theory based on physical quantities, may I suggest you read his 1979 Acustica paper (Vol. 41, #5, 1979, pp. 277 to 320) on this subject rather than Rossing's book. The Stevens Method and Table 6.3 in Rossing's *The Science of Sound* are based on the older psycho-acoustical data (10 dB increase for a doubling of loudness) which Rossing in his letter implies are not valid.

# **EXPOSING AUDIO MYTHOLOGY**

# Laying to Rest some of the Pro-Audio Industry's more obvious "Old Wives Tales"

# by John Roberts

The topic for this month's column is impedance. While most of us are familiar with the definition "Impedance equals resistance plus reactance" (reactance being the part of a component's resistance that changes with frequency), I would like to focus on how impedance considerations relate to interfacing equipment. In Part Two I will attempt to shed some light on the question of leaving equipment on, or turning it off when not in use.

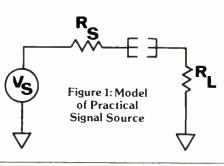
## Matching Impedance

A popular misconception when interfacing audio gear is that the input impedance of one stage should equal the ouput impedance of the preceding. In fact there are only two cases where it is beneficial, so let's take a look at both.

### A. Maximum Power Transfer

It is convenient, when analyzing circuits, to model practical signal sources as perfect voltage sources (zero-ohm output impedance) with a fixed series resistance (Figure 1). This technique reliably predicts the voltage drop caused by internal losses as more current is delivered by such a signal source to a decreasing load resistance.

You will note from Figure 2 that maximum power is delivered to the load  $R_i$ , and thus maximum power transfer occurs for the unique case  $R_i = R_s$ . As profound as this may seem, it holds limited utility for the modern circuit designer. For example, connecting your 10-ohm source impedance moving-coil



cartridge directly to your 8-ohm speaker system will enjoy near-optimum power transfer, but won't get very loud!

Perhaps a better example in which maximizing power transfer does have some merit is the case of a vacuum-tube power amplifier. An output tube with a 1 kohm plate resistance would dissipate 62.5W for every 1W delivered to a 16ohm speaker (8 ohms is even worse). An 8:1 voltage step-down transformer would cause a 64:1 transform in reflected impedance — since impedance varies as the square of the turns ratio — for a good match between speaker load and tube. The 16-ohm load will now receive 16W while the tube dissipates 16W (for the same voltage), in this case maximizing the power output for that particular tube.

Modern power amps, thanks to the low output impedance of semiconductors and benefits of negative feedback, operate with output impedances often less than 0.1 ohm, catering to more practical concerns such as efficiency, damping, and frequency response.

23


page ;

uo

continued

# B. Terminating transmission lines

The other case for matching impedance is when interfacing with transmission lines. As you may recall from my discussion of speaker cables in the October 1983 issue, a simple wire pair will have reactive as well as resistive components. Such a cable will have a characteristic impedance. When termin-



# Introducing the 5th (9th, 17th, or 25th) track.

Orban makes an amazing little device that greatly expands your multitrack capabilities. Our new 245F Stereo Synthesizer uses a patented technique for processing mono tracks into pseudo-stereo during mixdown. So you can save tracks by recording instruments like drums, strings, synthesizer, organ, horns, or electric guitar in mono, and then expanding them into convincing pseudo-stereo during the mix rather than taking two tracks.

The 245F is particularly useful in processing *intrinsically* mono sources—like many electric and electronic instruments. And unlike many other ambiencegenerating techniques, our stereo synthesis is completely mono-compatible: There's no phase cancellation or comb-filtering when the stereo channels are summed.

For \$399, you won't find a better, more cost-effective way to save tracks and get more on your master. Call or write for details.



# The greatest innovation in audio mixing has just gotten better: Necam 96.

Picture courtesy Atlantic Studios, N.Y.

The challenge: Take a technological triumph, Necam II, a computer-assisted audio m xing system, and make it better by making it faster, more informative, more intelligent and loaded with exciting features.

# The result: Necam-96

 Incredible speed: Feather-touch sensitive faders eliminate hundreds of intermediate steps for lightning-fast operation.

• Total Information Color Video Display: Our high-resolution display tells where you are at a glance, including time code, mix names, event times, scene changes and more: all labels, mutes, stores and events can be rabidly changed.



• Unique Intelligent Rollback: With or without updates. The faders move to where they need to be automaticallyno PEC/Direct comparison herded. Sophisticated effects builc up a snap.

• Smart Keys: Our human-engineered software is the fastest ever developed to eliminate repetitive keystrokes.

Technological Sophistication: Necam 96 will interface with any synchronizer as master or slave; read SMPTE time code, foot/frame counts, or even tacho pulses.

Take the next step. For further information call Neve at (203) 744-6230 or write.

# Demand Neve

RUPERT NEVE INCORPORATED: Berkshire Industrial Park. Bethel: CT 06801 (205) 744-6230 Telex 963638 • 7533 Sunset Blvd., Hollywood, CA 90046 (213) 874-8124 • RUPERT NEVE CF CANADA, LTD. represented by: Scinotechnique, 2585 Eates, Suite 304, Montreal, P.Q. H3S 1A9 Canada (514) 739-3368 Telex 055-62171 • NEVE ELECTRONICS INTERNATIONAL. LTD. Cambridge House: Melbourn, Roystor, Hertfordshire, SG86AU England Phone (0763) 60776 • RUPERT NEVE GmbH: 6100 Darmstact Bismarckstrasse 114. West Germany Phone (06151) 81764.

# Studer Audio: Series 900

STUDER

Our consoles have always been quiet. Have we been too quiet about our consoles? Perhaps we have. Thanks to the success of Studer recorders, we're often thought of as strictly a tape recorder company. But, Studer has also been making audio consoles for over 15 years, and dozens of our 169/269 compact mixers are now at work in broadcast and video production facilities all across America. Recently, with the introduction of the Series 900, Studer has become a major supplier of studio production consoles.

So we're not keeping quiet about this any longer.

Name your frame. Series 900 frame sizes from 12 to 50-plus inputs are available for any application, from remote recording and OB vans to sophisticated broadcast production and multi-track recording. Within these frame sizes, we configure the console to fit your requirements. The secret is our wide array of module options.

Mix and Match Your Modules. The 900 is a true system console offering custom configurability at standard



prices. Choose from 10 different metering modules, 3 multi-track monitor options (including separate monitor EQ), mono or stereo faders, audio subgroups, automation compatible VCA groups, video switcher interfaces, subgroup reassignment modules, up to 3 solo systems, multi-function test generator, input selectors, limiters, compressors, patchbays with bantam or 1/4" systems, and up to 10 auxiliary busses.



Basic input modules feature 3 or 4 band EQ, microphone/line inputs, 5 pre/ post-fade auxiliary sends, and channel overload indicators. Options include transformerless mic preamps on a subcard, separate transformerless TAPE input for remix, stereo input modules, stereo EQ, internal stereo X-Y/MS active matrix, stereo blend control, dual line inputs, variable HP and LP filters, user defined panel switches, and the list goes on. Listen to the quiet. The

entire 900 console frame design is consistent with the advanced module design. A completely independent signal reference ground system assures preservation of individual circuit CMRR figures. The result is overall noise performance compatible with digital recording.

As time goes by. All 900 consoles adhere to strict Studer standards for precision and reliability. The frame is built on a rigid channel and brace structure, and each module uses pin-and-socket Eurocard connectors. Frame connectors are mounted on longitudinal master boards with solid support from horizontal and vertical frame members. All components, switches and pots are commercial/industrial grade from the best U.S. and European manufacturers. In sum, a 900 is built to last as long as a Studer recorder.

The Swiss alternative. If you have been considering a high quality mixing console from any American or English manufacturer, you should also look closely at the Swiss-made Studer 900. For quality, flexibility, and reliability, it ranks among the world's finest. Also, you may find the pricing surprisingly competitive.

For more information on Studer consoles, call or write: Studer Revox America, Inc., 1425 Elm Hill Pike, Nashville, TN 37210; (615) 254-5651.



Professional audio from the number one supplier

Westlake Audio Group

# Sales:

Westlake's sales staff is ready to supply you with up-to-date information regarding new equipment, its features, availability and competitive prices.

Ampex, 3M, MCI/Sony, Otari, Soundcraft, JBL, U.R.E.I., Westlake Audio, Aphex, AKG, Neumann, Sennheiser, Shure, White, Eventide, Lexicon, Crown, BGW, A.D.R., Yamaha, BTX, Valley People, DBX, Bryston, Studer/ReVox and many other professional lines.

# **Demonstration Facilities:**

Unequaled in the industry are Westlake's demonstration facilities—from Audio/Video sweetening to demo production, broadcast to world class studio equipment.

# Service:

<u>Before and after</u> the sale, Westlake's technical staff is at work to assure a professional interface of the equipment to your system. Our staff is familiar with all of the various technologies in use today.

rom acoustic design

Audio

Westlake

Professional Audio Sales Group 7265 Santa Monica Boulevard Los Angeles, California 90046 (213) 851-9800 Telex: 698645

#### - continued from page 18

ating such a cable with something other than its characteristic impedance, reflections can cause part of the energy to bounce back up the line, to produce interference and incomplete signal transfer.

To better visualize this phenomenon, imagine two boys holding opposite ends of a long rope. The first boy quickly whips his end causing a pulse to travel down the rope. When it reaches the second boy it reverses and travels back up the rope. The second boy holding the rope rigid is equivalent to a short circuit at the end of a transmission line.

Let's now visualize that the first boy is also part magician, and can hold the rope up by himself. If he again sends a pulse down the rope, when it reaches the free end the pulse will again reverse itself and return back up the rope (where else could it go?). This is equivalent to an open or bridging circuit termination.

Now suppose that boy #2 is also part magician and conjures up and infinitely long rope which he connects to his end. When boy #1 sends the next pulse it disappears down the infinite rope, never to return. This is equivalent to a properly terminated line. (Our infinitely long rope could have been replaced by a specifically damped spring with the same characteristic impedance for an identical result.)

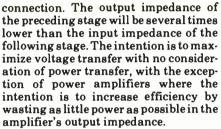
Most electrical transmission lines are terminated with a resistance or a resistance and a suitable reactance, to properly model the characteristic impedance of the line being terminated. The sensitivity of a line to improper termination is a function of how long the line is; how short the wavelength of the signal you are sending; and the propagation speed of the signal.

Audio signals are relatively low frequency to be bothered by this effect, but very long audio lines, such as telephone cables, are *always* terminated. Video and computer networks will usually be carefully terminated; proper termination is also very important at radio frequencies. (You wouldn't want to send 50,000 watts to your radio station antenna, only to have 25,000 reflect back to you!)

While I cannot quote a magic number of feet for which you must begin treating your audio wiring line as a transmission line, if you are sending a signal across the room don't worry about it; if you are sending it across town... worry! (Note: telephone lines want to be driven by 600ohm source impedances and expect 600ohm terminations. Video and highspeed computer lines are designed around 50- or 75-ohm impedances. Good old two-conductor shielded will typically look like 50 ohms should you even encounter a few thousand feet of it in one piece.)

# Interfacing Equipment at Audio Frequencies

The most common "short haul" audio interface is what's known as a bridging



Modern electronic devices are strictly voltage-in/voltage-out devices, and care must be taken when trying to evaluate them by classical yardsticks. Source impedance and output impedance are not always equivalent. Output impedance of active circuitry relies upon negative feedback and linear operation of the internal electronics to remain predictable. Operation outside of design voltage or current parameters will result in non-ideal performance.

For example, a power amp with a 0.1 ohm output impedance will not deliver maximum power into a 0.1 ohm output speaker, not even until it blows up! Likewise, a line-level processor with a 10-ohm output impedance will not be very happy driving a 10-ohm load.

Output impedance is a potentially confusing specification; it is more important to know how low of an impedance the device was designed to drive. Most line-level processing gear falls into two categories: those that will drive 600ohm loads, and those that won't. Since a general purpose op-amp will only drive about 2,000 ohms, most low-cost (semipro?) and almost all hi-fi gear will not appreciate low impedance terminations. For that reason most modern equipment is designed with at least 10,000 ohms input impedance; when a lower input impedance is required it's simple to add a resistive shunt.

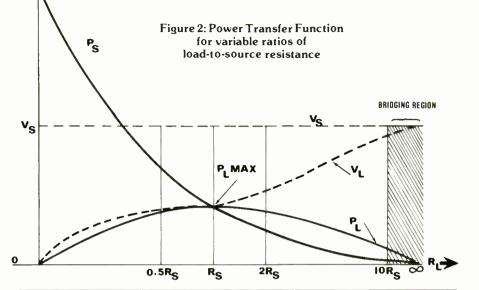
Generally speaking, impedance can be all but ignored when interfacing linelevel gear. However, there is another exception worth discussing. Signal distribution systems that use transformers to balance and isolate lines are commonly operated at a nominal 600 ohms impedance. There are several advantages to running such systems at low impedance, including wider bandwidth, lower distortion, less crosstalk/pick-up, etc. I don't expect transmission line considerations to be a significant factor. The popularity of 600 ohms is a testament to the influence of telephone system engineering on early audio system designs, and the fact that a lot of broadcast audio still gets connected to telephone company land lines.

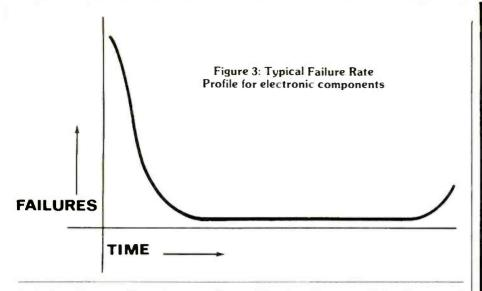
#### TURN OFF OR NOT TURN OFF, THAT IS THE QUESTION!

First, I would like to thank Brian Carr, studio manager of Walk on Water Studio, New Braunfels, Texas, for his excellent question ["Letters to the Editor," page 12], and encourage other Re/p readers to put pen to paper if they have a similar question that has evaded solution. I may not know the answer either, but will try to find out.

The question of whether it is better to leave your studio powered up continuously does not offer any simple answers. In the days of vacuum-tube circuitry, the benefit analysis was pretty straightforward. Not unlike the incandescent light bulb, there is a roughly linear deterioration versus on-time wth an incremental mechanical stress caused by each thermal on/off cycle. For any off period where the linear deterioration would exceed the damage of one on/off cycle, it is desirable to turn the unit off. While this breakeven off-time will vary from unit to unit, I feel confident suggesting that tube equipment be powered down overnight.

It is not so simple in the case of solidstate electronics. The linear deterioration mechanisms are much more gradual, and more likely to be measured in years than hours. An integrated circuit, when operated within its specifications, will probably last a lot longer than our desire for the product around it. In the real world, however, semiconductors





don't last forever. Since they usually don't wear out, an analysis of whey they fail might shed some light on the powering down question.

For the sake of this discussion, I will assume that the semiconductors are being operated within their specified range of conditions, and "infant" or early failures have already been weeded out. A plot of semiconductor failures versus time takes on the shape of a "bathtub" curve, as shown in Figure 3, beginning at some relatively high failure rate but falling steeply and quickly to a very low failure rate that is maintained for most of the semiconductor's life, finally rising up sharply at the end. Most manufacturers will burn-in a product a few days before shipping to catch the bulk of these infant failures.

The two major normal operation failure modes are contamination and mechanical flaws. Contaminationcaused failures will occur as some function of on time, the reason being that such failures are usually the result of a chemical reaction between a foreign substance and the semiconductor. As we all remember from Chemistry 101, chemical reactions are accelerated by elevated temperatures. The reaction may not stop at room temperature but will slow down.

For those interested in a little trivia, the computer failure that scuttled the Space Shuttle launching a few months back was traced to a speck of human perspiration that fell inside one of the integrated circuits during manufacture. Months later (years?) the chip failed. Perhaps that explains why they use three identical computers on the Shuttle; two out of three are bound to work for the whole mission.

Mechanical flaws, a second common failure mode, are insensitive to on-time, and will be aggravated by on/off thermal cycles. Something like a weak wire bond on an IC pad will be stressed only so many times before breaking. There is an exception to mechanical flaws, indpendance of run time, and that is the case of a metalization path (sort of like a p.c. board run on the IC) which, because of the flaw, is too small for the current flow it sees. Eventually, metal will actually migrate down the trace, causing an open-circuit failure.

So far it's a toss-up. But there are other reasons why semiconductors fail. For some cosmic reason, coffee and soda seem almost magically attracted to the faders, while a static spark will run halfway across the console to find a weak IC. Likewise, power line spikes can make it into a console to degrade or blow-up chips.

There are also design-specific factors that can tilt the balance one way or the other. If a design has marginal thermal management (it gets too hot inside), and you turn off the air-conditioning at night, you could be asking for trouble leaving it running. Likewise, just turning your equipment off during a thunderstorm is no guarantee of safety; surges have been known to jump power switches!

Another consideration is the effect on passive components. While I am not aware of any that degrade with use, electrolytic capacitors will lose electrolyte faster at elevated temperatures. This phenomenon is likely to be more noticed in power amplifiers and power supply units where the designer doesn't have the luxury of using a capacitor several times larger than needed (because of size/cost), and there will be a build-up of heat during use.

There is no definitive answer that can be universally applied. Ask the manufacturer; ask other people with similar equipment; and finally use your common sense. If the studio is only down two hours a day, shut it down (and look for some marketing help). Either way, it doesn't hurt to have voltage transient suppression equipment in place.

*PS.* My personal opinion favors shutting the equipment down whenever possible, but, since I can't justify it with hard evidence, do whatever you prefer. There are good arguments for either choice.

*PPS.* The light bulb in my desk lamp just burned out when I turned it on. Hmm...

# If you demand absolutely the best audio transformer...

Superb specifications, consistent performance, and unsurpassed reliability have earned Jensen a solid reputation as the world's preeminent manufacturer of audio transformers.

We control every facet of design and construction, from core alloy up, using sophisticated computer modeling techniques. With 5 years software development background, including an AC circuit analysis for Hewlett-Packard's desk top computers, we now market our own advanced circuit optimization programs. Because Jensen transformers are designed to function as an integral part of the circuit, not as an afterthought, all parameters can be optimized. The result is a clearly audible improvement in transformer technology. For example, our Model JE-115K-E mic input transformer has under 1% overshoot with no RC damping network (bridged output), and exceptional magnitude and phase response.

Our highly qualified technical staff is eager to assist you with expert applications engineering. Discerning engineers have field proven our transformers, by the tens of thousands, in the most demanding environments – professional recording studios, fixed and mobile broadcast facilities, and touring sound systems. That returns and failures are rare is no accident; we place strong emphasis on quality control.

We carefully inspect every transformer before and after encapsulation. Then, in our computerized automated test lab, we verify that each and every transformer meets or exceeds its specs.

We take this extra care because we are dedicated to excellence. So next time you need a transformer, *insist on the best – insist on a Jensen*.

#### JENSEN TRANSFORMERS INC.

10735 Burbank Boulevard North Hollywood, CA 91601 Phone: (213) 876-0059 Closed Fridays, visitors by appointment only.

UK DISTRIBUTION BY:

Scenic Sounds Equipment Ltd. Unit 2, 10 William Rd. London NW1 Phone: (01) 387-1262 (01) 734-2812 Telex: 27 939 SCENIC G

#### FAR EAST DISTRIBUTION BY:

Towa Engineering Co. Ltd. No. 7th Azuma Bldg./1-9, Sakuma-cho, Kanda Chiyoda-ku, Tokyo 101 Phone: (03) 253-3537

#### **AUSTRALIA DISTRIBUTION BY:**

Syntec International Pty. Ltd. 53 Victoria Ave. / Chatswood, N.S.W. 2067 Phone: (02) 406-4700 Telex: SYNTEC AA 70570


NEW ZEALAND DISTRIBUTION BY: Barton Sound Systems Ltd. 18 Norwich St. / Auckland 1, New Zealand Phone: (09) 732-416

# ... insist on a Jensen!

Choose from a wide variety of types and packages

- Computer optimized design
- 100% tested consistent quality
- Low distortion · Wide bandwidth
- Minimum transient distortion





JE-16A

INPUT TRANSFORMERS AND SPECIAL TYPES 2 kHz Square W										1						
Model	Application	Impedance Ratio Pri-Sec	Turns Ratio Pri:Sec	20Hz Max Input Level <sup>1</sup>	Typical THD Below Saturation (%) 20 Hz / 1 kHz	Frequency Response (dB ref. 1 kHz) 20 Hz / 20 kHz	Band- Width <sup>2</sup> -3 dB (@ (ltHz)	20 kHz Phase Response (degrees)	Over- Shoot (%)	Noise Figure (dB)	Magnetic Shield <sup>4</sup> (dB)	of Faraday <sup>4</sup> Shields	Package <sup>5</sup>	1-19	PRICES	100
ICROPH	ONE INPU	r													1	
E-16-A E-16-B	Mic in for 990 opamp	150-600	1:2	+ 8	0.036/0.003	- 0.08/ - 0.05	200	- 8	<1	1.7	- 30	1	A = 1 B = 2	64.21 68.86	42.89 45.99	29.0 31.1
E-13K7-A E-13K7-B	Mic in for 990 or I.C.	150-3750	1:5	+ 8	0.036/0.003	-0.09/-0.21	85	- 19	<2	2.3	- 30	1	A = 1 B = 2	64.21 68.86	42.89 45.99	29. 31.
IE-115K-E	Mic in for I.C. opamp	150-15 K	1:10	- 6	0.170/0.010	-0.50/+0.10	115	- 5	<7	1.5	- 30	1	3	42.03	28.07	21.
INE INPU	т															
E-11P-9	Line in	15 K-15 K	1:1	+ 26	0.025/0.003	-0.03 -0.30	52	- 28	<3		- 30	1	T	103.47	69.1 <mark>3</mark>	47.
E-11P-1	Line in	15 K-15 K	1:1	+ 17	0.045/0.003	-0.03/-0.25	85	-23	<1		- 30	1	3	40.05	26.76	20
E-6110K-B E-6110K-BB	Line in bridging	36 K-2200 (10 K-600)	4:1	+ 24	0.005/0.002	-0.02 -0.09	125	- 12	<1		- 30	1	B = 1 BB = 2	62.86 71.52	42.01 47.79	30 32
IE-10KB-C	Line in bridging	30 K-1800 (10 K-600)	4:1	+ 19	0.033/0.003	-0.11/-0.08	160	- 9	<2		- 30	1	3	41.56	27.76	19
IE-11 <mark>SS</mark> P-8N	Line in / repeat coil	600 / 150- 600 / 150	1:1 split	+ 22	0.035/0.003	-0.03/-0.00	120	: - 9	<3.5		- 30	1	4	151. <mark>90</mark>	101.47	70.
E-11 <mark>SSP-6N</mark>	Line in repeat coil	600 / 150- 600 / 150	1:1 split	+ 17	0.035/0.003	- 0.25/ - 0.00	160	- 5	<3		- 30	1	5	79 <mark>.22</mark>	52.91	36
PECIAL T	YPES															
IE-MB-C	2-way <sup>3</sup> mic split	150-150	1:1	+1	0.050/0.003	-0.16/-0.13	100	- 12	<1		- 30	2	3	34.60	23.13	18.
IE-MB-D	3-way <sup>3</sup> mic split	150-150- 150	1:1:1	+ 2	0.044/0.003	-0.14/-0.16	100	-12	<1		- 30	3	3	60.09	40.15	31
IE- <mark>MB</mark> -E	4-way <sup>3</sup> mic split	150-150- 150-150	1:1:1:1	+ 10	0.050/0.002	-0.10/-1.00	40	- 18	<1		- 30	4	1	96.90	64.73	44
E-DB-E	Direct box for guitar	20 K-150	12:1	+ 19	0.096 0.005	- 0.20 - 0.20	80	- 18	<1		- 30	2	6	43.57	29.11	22
terminated Separate I Except as	ons shown a l in 1000 ohn ead supplied noted, above metal cans w	n (typical m for case a transform with wire lea	nic prear nd for ea lers are ads. 20	np) ach fara cased in NICK Hz Max 0	iday shield n 80% EL CORE C utput 600 Ω	DC Typical T	RAN	SFOR		Band-	2 = 13/10 3 = 11/8 4 = 11/2 5 = 15/8 6 = 11/8 20 kHz	' Diam. ' × 1 ' Diam. ' Diam.	×	3/4"	solder ter	min
	Seat 5	Ratio R	urns latio	Lovel <sup>7</sup> acr	oss (n) Loss	stance <b>Delow Sale</b> Jer (%)	ullas.	Response		Width - 3 dB	Phase Response	Over- Shoot <sup>8</sup>			PRICES	
State of State of State	Construction	Pri-Sec Pr	And and I do	Bu) wi			S	(d) rot. 1 k		10.00.0	(degrees)	(%)	Package <sup>9</sup>	1-19		
a set	0 10	-			ndings (dB) Wi	nding 28 Hz/11	ite	(45 Hz/201	stz @	e (kHz)		1.01	. eccelte	1-14	100-249	100
E-123-BMCF	80% nickel	500-600 150-60 <b>0</b>	1:1 +	-					<b>Str</b> (@	-450 160	- 2 1 - 4 1	<1	7	87 41	44.17	
E-123-BMCF E-123-DMCF	80% nickel Quadfilar 80% nickel	500-600 150-600 500-600 150-600	1:1 + 1:2 + 1:1 +	28	2 -1.1 2	nding 20112/11	002	28 Hz/28 h	Str     @       0     02       0     00	-450 160 -450 230	-21 -41 -12 -25					30.
E-123-DMCF E-12 <mark>3-</mark> BLCF	80% nickel Quadfilar 80% nickel Quadfilar	600-600           150-600           600-600           150-600           500-600           500-600           150-600	$1 \cdot 1$ $1 \cdot 2$ + $1 \cdot 1$ $1 \cdot 1$ + $1 \cdot 2$ + $1 \cdot 1$ $1 \cdot 1$ + $1 \cdot 2$ + $1 \cdot 1$ + $1 \cdot 2$	28	2 -1.1 2 2 -1.0 1	ading 38 Hz/11 0 Ω 0.002/0.	002	28 Hz / 29 H	Hz         @           0         02           0         00           0         00           0         00	-450 160 -450 230 -450 170	-21 -41 -12 -25 -19 -40	<1	7	87 41	44.17	30. 23.
	80% nickel Quadfilar 80% nickel Quadfilar Quadfilar	600-600           150-600           600-600           150-600           600-600           150-600           600-600           600-600           50-600           600-600           150-600	$ \begin{array}{cccccccccccccccccccccccccccccccccccc$	28 21 32	$\begin{array}{c ccccccccccccccccccccccccccccccccccc$	ading         20 ft/2 ft           0 Ω         0.002 / 0.           9 Ω         0.004 / 0.	002 002 003	20 Hz/201	Hz         @           0         02           0         00           0         00           0         01           0         01	-450 160 230 450 230 -450 170 -450 245	- 2 1 - 4 1 - 1 2 - 2 5 - 1 9 - 4 0 - 1 2 - 2 5	<1 <1	7 8	87 41 50 71	44.17 33.88	30. 23. 24.
E-123-DMCF E-12 <mark>3-</mark> BLCF	80% nickel Quadfilar 80% nickel Quadfilar Quadfilar Quadfilar	600-600         150-600           150-600         500-600           150-600         500-600           500-600         500-600           500-600         500-600           500-600         500-600           500-600         500-600	$\begin{array}{c} 1 \\ 1 \\ 1 \\ 2 \\ 1 \\ 1 \\ 1 \\ 2 \\ 1 \\ 1 \\$	28 21 32	2 -1.1 2 2 -1.0 1 2 -1.1 2 2 -1.1 2 2 -1.0 1	ading         30 ftr/11           0 Ω         0.002 / 0.           9 Ω         0.004 / 0.           0 Ω         0.004 / 0.	002 002 003 003	20 Hz / 20 H - 0 02 - 1 - 0 02 - 1 - 0 02 - 1	str         @           0         02           0         00           0         01           0         01           0         01	-450 160 450 230 450 170 -450 245 450 245	$ \begin{array}{r} -2.1\\ -4.1\\ -1.2\\ -2.5\\ -1.9\\ -4.0\\ -1.2\\ -2.5\\ -1.2\\ -2.8\\ \end{array} $	ব ব ব	7 8 7	87 41 50 71 61 30	44.17 33.88 35.79	30. 23. 24. 19.
E-123-DMCF E-12 <mark>3-B</mark> LCF E-123-DLCF	80% nickel Quadfilar 80% nickel Quadfilar Quadfilar Quadfilar	600-600           150-600           500-600           500-600           500-600           500-600           500-600           500-600           500-600           500-600           500-600           500-600           500-600           500-600           500-600           500-600           500-600	$\begin{array}{c} 1 \\ 1 \\ 1 \\ 2 \\ 1 \\ 1 \\ 1 \\ 2 \\ 1 \\ 1 \\$	28 21 32 27	$\begin{array}{c ccccccccccccccccccccccccccccccccccc$	ading         38 fb/21           0 Ω         0.002/0.           9 Ω         0.004/0.           0 Ω         0.041/0.           9 Ω         0.055/0.	002 - 002 - 003 - 003 - 003 -	20 Mz / 20 M - 0 02 - 1 - 0 02 - 1 - 0 02 - 1 - 0 02 - 1 - 0 02 - 1	Str.         @           0         0.2           0         0.0           0         0.01           0         0.01	-450 160 -450 230 -450 170 -450 245 -450	$ \begin{array}{r} -2 \\ -4 \\ -4 \\ -1 \\ 2 \\ -2 \\ 5 \\ -1 \\ 9 \\ -4 \\ 0 \\ -1 \\ 2 \\ -2 \\ 5 \\ -1 \\ 2 \\ -1 \\ 2 \\ \end{array} $	<1 <1 <1	7 8 7 8	87 41 50 71 61 30 39 61	44.17 33.88 35.79 26.45	30. 23. 24. 19. 15.
E-123-DMCF E-123-BLCF E-123-DLCF E-123-SLCF	80% nickel Quadfilar 80% nickel Quadfilar Quadfilar Quadfilar Quadfilar Quadfilar	500-600           150-600           500-600           500-600           500-600           500-600           500-600           500-600           500-600           500-600           500-600           500-600           500-600           500-600           500-600           500-600           500-600           50-600           50-600           50-600	$\begin{array}{c} 1 \\ 1 \\ 1 \\ 1 \\ 2 \\ 1 \\ 1 \\ 1 \\ 1 \\ 2 \\ 1 \\ 1$	28       21       32       27       23 5       20 4       26 5	$\begin{array}{c ccccccccccccccccccccccccccccccccccc$	ading         38 fb/21           0 12         0.002 / 0.           9 12         0.004 / 0.           0 12         0.004 / 0.           9 12         0.041 / 0.           9 12         0.065 / 0.           0 12         0.065 / 0.	002 002 003 003 003 003 003	20 Hz / 20 H           0 02         -           0 02         -           0 02         -           0 02         -           0 02         -           0 02         -           0 02         -           0 02         -           0 02         -           0 02         -           0 03         -	Str         @           0 02         0           0 00         0           0 01         0           0 01         0           0 01         0           0 01         0           0 01         0           0 01         0           0 01         0	-450 160 450 230 450 170 450 245 450 245 450 245 450	$ \begin{array}{r} -2 \\ -4 \\ -4 \\ -1 \\ 2 \\ -2 \\ 5 \\ -1 \\ 9 \\ -4 \\ 0 \\ -1 \\ 2 \\ -2 \\ 5 \\ -1 \\ 2 \\ -2 \\ 8 \\ -1 \\ 2 \\ \end{array} $		7 8 7 8 9	87 41 50.71 61.30 39.61 33.48	44.17 33.88 35.79 26.45 22.35	100 30. 23. 24. 19. 15. 12. 19.

Multifilar construction has no faraday shield: cannot be used as input transformer. All specifications are for 0 Ω source, 600 Ω load.
 Max output level = 1% THD; dBu = dBv ref. 0.775 V
 Source amplifier - 3dB @ 100 kHz

9 Output transformers are horizontal channel frame type with wire leads,

vertical channel frames available.

T IMPROVED PERFORMANCE \* NEW MODELS

These charts include the most popular types which are usually available from stock. Many other types are available from stock or custom designs for OEM orders of 100 pieces or more can be made to order. Certified computer testing is available for OEM orders. Call or write for applications assistance and/or detailed data sheets on individual models.

					_		-		_
	7	-	11/2"	×	2 5/16"	×	1 15/16	213/16	
	8	-	15/16"	×	115/16"	×	15/8"	2 3/8"	
	9	-12	11/8"	×	111/16"	×	13/8"	2"	
	10	=	1 1/16"	×	1 1/16"	×	13/16"	13/4"	
Prices shown are ef Packing, shipping, a								nge <mark>wit</mark> nout noti	ce.



F



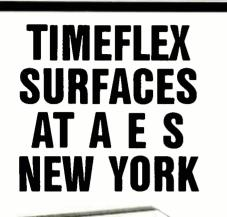
# High Definition Audio For the complete picture

The new 300 Series Audio Production Console has been specifically designed to complement the latest audio and v deo technology. It's the only console in its class, offering mono or stereo inputs each available with or without equalization, output submastering, audio-follow-viceo capability, a comprehensive user-programmable logic system, and a wide range of accessories for custom tailoring to your specific requirements. Available now. Call us collect for further information.



# auditronics. inc.


3750 Old Getwell Rd. Memphis,TN 38118 USA Tel: (901) 362-1350 Telex: 533356





Timeflex is a modified and specialised version of the DMX 15-80S dedicated to time compression or expansion. Whenever audio, film or video is speeded up or slowed down the dual de-glitched intelligent pitch changers within Timeflex can restore the correct audio pitch. The system is housed in a 2 Unit high rack mount case and is capable of either stereo or dual channel operation. Timeflex also incorporates the possibility of programmable delay offsets should sound/vision

# THE HOLLIES DROP IN AT A.M.S.



synchronisation be required. Following the preview at AES New York and subsequent demonstration of the system at certain facilities immediately after the exhibition, A.M.S. received orders for the first 11 units for delivery in December '84.

# REVERB PROGRAME BAR CODE UPDATE

The first issue of barcodes on laminated card for updating existing RMX 16 digital reverberators via their remote terminals were made available in mid October. This software update includes both new programmes and issues of programmmes previously released, but not currently available on REV 3.0 version software. The initial list of programmes available includes: DELAY 8, DELAY 16, ROOM B1, FREEZE, ROOM A0 IMAGE P1, REVERSE 2, NONLIN 1, PLATE B1, HALL A1. Any three of these programmes may be stored at the same time in the soft programme locations, programmes 10, 11 and 12 in the RMX 16 mainframe. This first issue will be supplied free of charge to all RMX 16 owners when updating their remote terminals to accept bar code readers. 📒

Tony Hicks and Bobby Elliot of the Hollies called in at A.M.S. to collect an RMX 16 and a DMX 15-80S which had been purchased by the band for both studio and live work. The Hollies had become familiar with A.M.S. equipment whilst working in studios both in England and America.

# KEYBOARD INTERFACES NOW BEING SHIPPED

The first batch of 50 keyboard interfaces were shipped during October following the demonstration of the first prototype unit at the APRS exhibition in London during mid June.

The keyboard interface is a 1 Unit high addition for any DMX 15-80S DDL Pitch Changer allowing control of various functions by means of any keyboard capable of providing a 1 Volt per octave control voltage and Gate. The unit has currently four major functions:

1. Control of either the A or B channel pitch changers over their 2 octave range by means of any compatible keyboard.

2. Control of Loop Edited Samples over the same range.

 Rotating pot control of both A and B channel pitch changers.
 A new programme called Chorus which when selected automatically randomly varies both pitch changers about the unity setting, the user having control of both speed and depth varation.

The general feeling amongst the first owners of this low priced add-on is that it provides a wealth of additional facilities, particularly in the realms of manipulation of stored sampled sound, for the already versatile DMX 15-805.



PEOPLE IN THE KNOW

"On Leave It I used a Linn and played that through an A.M.S. and delayed it for a full bar".

Alan White, drummer with Yes talking about tracks on the Yes 90125 album with Andy Hughes of International Musician.

\*\*\*

"Being a re-mix room and not a control room, the outboard selection is very special indeed. Offerings include the A.M.S. RMX 16 and 80S units which are almost becoming as essential as the new Dragonslayer Video-disc games!"

# Chris Everard, Editor of sound Engineer magazine.

\*\*\*

"The thing that has been most exciting to me over the last few years has has been the effect of a good reverberation units. I like the sound of the A.M.S. better than anything else. I got terrifically excited when I first tried that out because it's beautiful – one of the deepest and best reverbs I've ever heard. I always look for a unit that gives me that perspective back behind the speakers - the Lexicon does a bit, but the A.M.S. has got real depth to it."

# John Foxx in an interview to HSR magazine.

がかな "The A.M.S. is God. That's all you need to know. Totally the single most revolutionary thing I ever acquired was the A.M.S. digital delay. I've never had a session on my own stuff or anyone else's where my finger's off that button for more than half an hour." William Orbit of Torch Song in an interview with Sum Boltzern

# interview with Sean Rothman.

"One of the things we need most where digital technology has really helped us, is to be able to put a voice in a room; considerable numbers of clients ask for the sound effect of an empty room. You tweak the old A.M.S., define a room of a certain size and suddenly yes! - you've got a room. At first we were seriously concerned whether the cost of the unit would be recouped. Well now we've got four A.M.S. systems.

From the manager's point of view, the way to get the best employees is not only to pay good salaries; it's got a lot to do with the equipment the engineers are going to work with. I think it's absolutely certain that if an engineer was offered another job with a higher wage which meant switching from the latest good equipment to old rubbish, he wouldn't move. If they are working eight or nine hours a day in a studio the equipment is very important to keep the motivation high and maintain excitement and interest. If we had a staff meeting and said do we want five pounds a week more each or shall we buy a couple of A.M.S. harmonizers, another reverb unit or whatever



# THE FIXX

Pictured above are the Fixx whilst spending some time on the A.M.S. stand at the APRS exhibition in London. Being produced by Rupert Hine means they are no strangers to A.M.S. equipment and their time was valuably spent examining the keyboard interface for the DMX 15-805.

I honestly think there would be no contest. Staff prefer new equipment and are willing to make five pounds extra a week on overtime when we get more bookings. Modern, high technology equipment enables you to attract and keep the best engineers.

Robbie Weston, M.D., Silk Sound – one of the U.K.'s four major companies in the field of audio for T.V. or Radio talking to Alvin Gold, International Broadcasting.

# **USA DEALERS IN THE KNOW**

"A.M.S. is Hot: I've got a studio with three rooms who bought an RMX 16, they then bought another and they are used all the time. I even have a studio who've got all their existing outboard gear up for sale to finance the purchase of A.M.S. systems."

Nigel Branwell. Audio and Design/Calrec... A.M.S. dealer Washington State.

# ትትት

"A.M.S. products are proven products universally well received in the marketplace. Each customer's evaluation has turned into a purchase."

Courtney Spencer. Martin Audio Video Corporation... A.M.S. dealer in New York City.

"We feel the A.M.S. product range offers our clients the sound quality and  $\triangleright$ 



KEN TOWNSEND TESTS THE DRIVING SEAT.

Pictured above is Mr. Ken Townsend, studio manager of EMI Abbey Road studios in London during a recent visit to the A.M.S. factories. Not unused to the pressures of management Mr. Townsend is pictured here behind the desk of sales and marketing director of A.M.S. Mr. Stuart Nevison. It should be pointed out that Groucho Marx look-alike Mr. Nevison had opted to remain incognito during Ken Townsend's brief spell of duty at the helm! performance they are looking for in digital audio processing. What more can we say? – They must be great as they are selling like hot cakes on a cold winter morning!"

# John Alderson. Studio Supply Company... A.M.S. dealers in Nashville.

"Everywhere I take A.M.S. equipment producers and engineers get

Humberto Gatica arrived in the U.S.A from Chile in 1968. Thirteen years ago he accidently walked into a recording studio and knew that he wanted to be involved and by his own admission he has been very lucky and very successful. He has been involved in many projects including part of Michael Jackson's 'Thriller', and albums by Kenny Loggins, Fee Waybill, Dan Hardman, Kenny Rodgers and many more. Humberto enjoys his work and was able to confirm the rumour that he was recently spotted running between three control rooms at Sunset Sound studios in Hollywood the simultaneous projects he was involved in at that time were Kenny Rogers, Kenny Loggins and Chicago!!

**A.M.S.:** What was it that alerted you to A.M.S.?

**H.G.:** I listen to a lot of other people's records and I really am a big fan of 'The English Sound'. I've listened to a lot of English records and there was definitely a sound that I considered unique. For instance, there is an English band called The Fixx and they have a source of delay they use that I really love - and I know you'll tell me it's A.M.S.

**A.M.S.:** The Fixx are produced by one of England's most fanatical A.M.S. users - Rupert Hine.

H.G.: Exactly! The same sort of sound that he used on the recent Tina Turner album - and the best way I can describe it is 'unique'. So for three years I've been using A.M.S. units and there isn't a session when I don't use them in one way or another. The most important thing I can say about A.M.S. is that the products are very musical. I can be recording a synthesizer and the musician will say - "Hey, what are you doing to the sound? It's fantastic! - I can't believe it!" - and my easiest explanation is - "Oh... just using a little A.M.S." There is always something in the recording process that if put through A.M.S. units makes it sound better. I recorded a Christmas album for Kenny Rogers and Dolly Parton where many of the A.M.S effects used were very subtle but, if you took the A.M.S. effects out even when used subtly you really

real excited when they get a chance to play with it... it really is fun to show!"

# Ron Timmons. A.I.C. Company... A.M.S. dealer in Northern California.

"A.M.S units are the hottest thing in town! The reasons people are buying them is the quality of sound, their versatility - there is a lot more

# HUMBERTO GATICA



could tell the difference. **A.M.S.:** How do you like to use the RMX 16?

H.G.: I am fanatical over a drum sound. l will use 'Necam' to remove every drum back beat from a snare so all I am left with is the impact of that snare - now feed that to the RMX 16 reverb and the effect is awesome and well worth the time spent. I really like the brightness of the RMX 16 - take the Ambience programme, it's clean with lots of top end which means when you bring the music up in a mix it's still there - that's just not the case with all digital reverbs. I also like very much the Nonlin and Reverse programmes. I recently completed a new Chicago album and there were several cuts where I used the Reverse programme on the brass sound - and they loved it. It really added a new dimension to the sound. For the past 17 years their horn section has been a major part of the record and what do you do if somebody asks you to give a new sound? Somehow a short decay setting on the Reverse programmme does! A.M.S.: What about strings?

**H.G.:** I find it impossible to explain what I want from strings, but by

to them than delay, pitch change and reverb - and of course their reliability factor. What's most exciting is we are really beginning to hear their effect on American productions as well as the European ones that they have dominated for so long."

Harry Harris. Harris Sound. ... A.M.S. distributor and dealer for the Los Angeles area.

using the RMX 16 I can place the strings exactly where I feel they sound best. Taking an RMX 16 everywhere with me I can go into any studio and hardly worry about the room. I can make a big room sound small and a small room sound big! A.M.S. units are everything I need in a mix because they make it so easy to create depth and place for not only strings but everything. I believe it is important to make a record feel like everyone is there and playing at the same time and A.M.S. units are my biggest help in creating this feel whether it be delay, echo, pitch change or reverberation.

**A.M.S.:** And how about the DMX 15-80S pitch changers?

H.G.: A.M.S. have literally changed the whole business with their units. Everywhere I go I make fans for A.M.S. - Julio Inglesias is a very sensitive man and to him the vocals are the most important part of his recording. The last time we worked together it was in America and he just wasn't happy with the result because with American musicians he had been forced to sing right on top of the beat. He was very precise when recording but afterwards we could play around with the DMX 15-80S and program it so that each phrase he sang could be 'layed back' just sufficent for him to feel comfortable again with the end result. And he was right, it made a lot of difference. Julio fell in love with the A.M.S. and was looking for a unit to take everywhere with him!

A.M.S.: Do you use the Loop Editing System?

**H.G.:** There is so much you can do with A.M.S. units but there again there are many things I feel I haven't fully taken advantage of yet. I started work on Quincy Jones's new album and when we sat down to talk about it Quincy was very excited about getting very heavily involved with this new sound - and of course he's talking about A.M.S. sampling! I am a really big fan of A.M.S. and the best way I can put it is - A.M.S. makes recording fun.

# **ELECTRIC** LIGHT ORCHESTRA

In the very early days of A.M.S. it was thought that the DM 2-20 Flanger. because of its stereo outputs and dual channel analog delay function, could successfully replace rotating speaker cabinets for use with electronic keyboards. E.L.O. were the first band approached and asked to consider the DM 2-20 as a valuable piece of equipment for their use. Both Jeff Lynne and Richard Tandy of E.L.O. are now both A.M.S. converts and carry their own units wherever they go.

A.M.S.: After your introduction to A.M.S. when did you next come across any of our units? Richard Tandy: Following our first meeting, which I do remember, I next encountered A.M.S. systems at Ridge Farm. What immediately excited me was the quality of the DMX 15-80S - particularly the bandwidth of the system.

Jeff Lynne: The quality just made it so difficult to use anything else. They are all fabulous, we really do just get so blase and it's not unusual to hear a shout of " just put another 2 hours of delay on this for us!"

- confident that that will not cause any problems.

A.M.S.: Between you what do you really make best use of when you are working with A.M.S. units? R.T.: For me, I do work a lot with drum machines and when writing, the accuracy of the programmability of the DMX 15-80S has made it so easy for me to get the sound I want

J.L.: I am a big fan of the RMX 16 reverb. I really do like the Ambience



programme if only because it is so obviously designed to have very little colour. I love either very short decay settings or very long ones.

A.M.S.: We have talked to people who write tunes around pieces of equipment. Do you work like this or not?

J.L.: No, not really. I do write a song by trying to get a good tune first - that's the most important bit. What's really nice then is that I always find that A.M.S. comes into how the arrangement works and they really

are such a pleasure to work with at that very important level.

A.M.S.: So do you feel A.M.S. plays an important role for you?

J.L: There is no question that A.M.S. really did change our lives! Sampling using the Loop Edit System is amazing. I've actually done a Christmas Record for my friends - it features my father and we really should send you a copy - it's brilliant. There really is no point explaining it to you now because you would never get away with publishing it in any respectable magazine!!



Advanced Music Systems, Wallstreams Lane, Worsthorne, Burnley, England. Tel: (0282) 57011 Telex: 63108

Advanced Music Systems is a trading name of Edendeck Ltd.

A.M.S. Distribution in the U.S.A. Harris Sound, Los Angeles. Tel:	(800) 233-1580
A.M.S. Dealers for U.S.A. Harris Sound, Inc./Los Angeles	(213) 469-3500
Audio Design and Recording/Scattle	(215) $(206)$ $275-5009$

Tiams Sound, mc./ Los Angeles	
Audio Design and Recording/Seattle (206	5) 275-5009
	5) 686-6493
Studio Supply Co./Nashville (615	5) 366-1890
	3) 471-0027
	2) 541-5900
	7) 254-2110
Harris Audio Systems, Inc./Florida (305	5) 944-4448
	6) 873-9050



Discovery Music Network to Utilize Holophonic Audio for 24-Hour Music Video Channel

# by Adrian Zarin

The stage is set for Phase Two of the Video Music revolution to commence in the first months of 1985. In Phase One, as you may recall, the form, content, and consumption patterns of the Visual Music medium were established, to a large extent, by a single force: MTV. The cable network's hegemony as the only 24-hour source of Music Video made it a monolithic power that overshadowed all other forms of Visual Music programming. Its influence was (and is) so pervasive that it even changed the nature of its non-visual sister media, records and radio.

The coming year, however, will see the advent of several new 24-hour Music Video cable channels. Among these are entries from the powerful Turner Broadcasting System, and the Discovery Music Network. The latter operation is being launched by Les Taylor and Karen Tyler, who first blazed cable trails with their Financial News Network. While the original video boom was aimed at the youthful 12- to 25-yearold demographic, these new cable networks offer a CHR/Top-40 format targeted to the more mature 24- to 45-yearold group. The cost of home video hardware and software being what it is, it has become clear that this older group constitutes more of a "video generation" than their young counterparts, who often find it hard enough to come up with the price of a record album. (In recognition of this fact, MTV has also launched a second 24-hour music channel. VH-1, also aimed at the older audience.)

With all of these contenders in the field, competition for viewers' attention naturally will be keen. For the Discovery Music Network, *audio* will play a large role in attracting viewers. The company recently announced that it will be broadcasting 100% of its pro-

## - STOP PRESS -

At press time, it was reported that the Turner Broadcasting System's Cable Music Channel has been purchased by MTV Networks, Inc. for a claimed \$1 million. The agreement involves the transfer to MTV of CMC's subscription list, and also calls for the purchase by MTV of \$500,000 in advertising time on other TBS networks — *Editor*.

**AMS FOUR-PAGE INSERT** 

PRECEDES ON PAGES 27 to 30 For additional information circle #170 gram material in Holophonic<sup>™</sup> sound. Zuccarelli Communications, the originators and sole proprietors of Holophonics, has set up a base within Discovery's West Los Angeles headquarters, which contains production studios to be used for the music channel and on-site satellite uplink facilities.

According to Brian Adams, head of Zuccarelli's licensing group, the Holophonics company "entered into an arrangement with Discovery through their parent company, Amnet, whereby they have provided us with certain facilities here, including demonstration rooms and office space, and we're working with them on the broadcast and transmission of holophonics to as broad an audience as possible."

Holophonics, as many R-e/p readers will know, is a sort of audio equivalent to holographics. By recreating the psycho-acoustic processes of actual human hearing, according to the Zucca-



(213) 664 FAST 🗆 (818) 952 FAST

# Only if You're Serious EFFECTRON II & III

# by DeltaLab


"For years the EFFECTRON<sup>®</sup>, ADM 1024, has provided quality sound with sound quality to become the standard effects unit of the pro's. While others offer you fancy lights & displays, we continue to offer the best sounding systems at any price. After all, you can't hear lights & displays, and sound is what it's all about... isn't it?

Now, we have made the best... better. DeltaLab offers you a choice of high quality units. The EFFECTRON II continues the tradition, while the EFFECTRON III offers the same "good" sound with "common sense" programmability featuring total access for live performances... All of the controls are programmable and each program is instantly and independently accessible.

if you're serious about your sound, visit your local dealer and compare...you will be amazed!"

REDEF

DeltaLab



DICK DIFREITAS <del>~ (En</del>gin<del>g</del>er, Musician) President DeltaLab



relli people, holophonics creates a "three-dimensional" sonic image. Not only can the listener precisely locate the spatial source of sounds anywhere along a two-dimensional plane (front-toback, and left-to-right), he or she can also hear sounds as though they were emanating from above or beneath the listener's location.

## **Holophonic Principles**

Acoustic theorist Hugo Zuccarelli is the inventor of Holophonics, a process that reportedly grew out of his dissatisfaction with previous models of human hearing, which stated that the brain uses information from both ears to locate sounds in space. Noting that he was able to accurately locate the source of sounds with one ear blocked, Zuccarelli devised an alternative theory.

"Zuccarelli feels that the ear is an active participant in locating sound," explains Ken Caillat, the Fleetwood Mac co-producer who has signed on as head of Zuccarelli Communications' Licensee Support Group. "He believes that the ear actually has its own reference tone which is always present as a sort of background noise - a sound that the ear recognizes as constant. It's like the undisturbed surface of water in a swimming pool. When a sound enters the ear, it disturbs the reference tone and actually sets up an interference pattern exactly like the interference pattern in a hologram.

"Based on his theories, Zuccarelli developed a model of the human hearing system, which is what we are now marketing. To the best of my knowledge, it seems to exactly duplicate what a person actually hears."

Holophonic sound can be recorded and played back on conventional audio equipment. The only difference is the conventional microphones are replaced by Zuccarelli's holophonic recording devices, a black box he has whimsically dubbed "Ringo." The exact contents of Zuccarelli's black box is one of the darkest secrets in the audio world; it's a subject that the Holophonics people are curiously reticent to discuss.

"I don't exactly know everything that's inside it," confesses Caillat, "but basically it attempts to duplicate how we hear. In a recording situation, we would go in, listen to the recording environment and material to be recorded, and then place our device or devices in the best spot or spots depending on the application we're going for." Vee Jay segments for the Discovery Music Channel, interviews with artists and other links between clips will be videotaped and holophonically recorded at the Discovery studios. The audio recording will be a simple matter of placing one or more Zuccarelli pickups on the set with the Vee Jays and other personalities. Discovery plans to script and stage these segments in a manner that will take full advantage of holophonics surround-sound properties.

"It will be cute to have somebody like Dolly Parton or Stevie Nicks saying, 'Hi, here I am,' and then coming over and whispering in the listener's ear, walking around in back of him ... that sort of thing," says Caillat. "We really will be able to establish a greater feeling of personal contact with the individual viewer. With holophonics, he will hear exactly what he would hear if he were on the set with the guest star."

### Audio Processing

Imparting the Holophonic effect to audio tracks of video clips will involve their being re-recorded with one or more of Zuccarelli's pickups. This can be done using the stereo audiotracks on the videotape furnished by the record company. The Zuccarelli people, however, say that they can achieve more dramatic effects by using the song's multitrack masters. In either case, the audio would need to be played back through a loudspeaker array and re-recorded holophonically. .... continued overleaf —



On time Delivery Guaranteed. 
Telex: 317298
Delivery Trucks Mobile Phone Dispatched
(213) 664 FAST
(818) 952 FAST

December 1984 
R-e/p 33



"People will no doubt ask, 'What can you do with just two channels?" 'Caillat offers. "We have a matrixing system that will enable us to grab the high frequencies and 'wiggle' them a little bit, rotate them and otherwise move them around. But that's admittedly somewhat limited.

"What we're hoping is that, as the word about holophonics spreads, there will be people who will say, 'Isn't there more you can do? What if we come into the studio with you and remix the multitrack tape putting the snare drum over here, the guitar up there ...?'

"With the multitrack master to work with, we could pick out a particular instrument, send it over your head and down your back on a particular passage leading to a chorus, for example. Holophonics can add a whole new dimension to mixing."

"We want artists to get involved," adds Brian Adams. "We want their creative input into how holophonics can be applied to music. If they work on a clip with us and like the result, maybe we can work on their next record with them and come up with an entire holophonic album."

The re-recording of audio tracks for clips to be aired on the Discovery Music Channel will all be done digitally, although the holophonic effect can also be obtained with analog tape. "We feel that holophonics is going to have a big impact on digital audio by subtantiating why digital exists," Caillat comments. "It becomes *more* than just a matter of having a cleaner recording. With holophonics, you can really appreciate digital's low noise floor, because you are dealing with a perfectly realistic image of acoustic reality."

Apart from clips and studio segments, Discovery also plans to eventually offer the full gamut of specials and concert telecasts — all, of course, accompanied by holophonic sound. The cable outlet even plans to offer its facilities for the production of holophonic commercials. While no definite production plans have been made at this time, the Zuccarelli people point out that there are several differing options for recording programs and commercials holophonically.

A concert, for example, could be recorded "live to holophonic" with one or two Zuccarelli pickup devices. If preferred, however, individual tracks could be recorded (or re-recorded) holophonically. As another option, a conventional multitrack recording could be "remixed to holophonic" by playing back a mix through speakers, and re-recording it with a Holophonic pickup.

#### **Domestic Playback**

Zuccarelli Communications further claims that, if you holophonically record music that is being monitored through a set of high-end studio monitors and then play back the holophonic recording on a modest set of five-inch speakers, the small speakers will precisely reproduce the sound heard over the studio monitors. How, one might ask, is this possible?

"Brain information," responds Caillat. "Because holophonics is an accurate model of human hearing, the brain says 'I am hearing the studio monitors.' *That* is the information the pickup device has 'heard,' and that is what is passed along."

Which brings us to the subject of playing back holophonic sound in the home. It can be done on conventional home audio equipment with completely satisfactory results, say the Zuccarelli people. "You don't have to buy any kind of decoder," Caillat explains. "There are no rear-channel speakers or surround system to be added to your home equipment either."

The biggest problem in holophonic playback, apparently, is phase cancellation. Rooms containing a lot of hard, reflective surfaces do not make good holophonic playback areas because sound waves bounce around and mutually cancel one another, diminishing the holophonic effect of precisely locating sounds in space.

Similarly, multiple-component speaker systems can present problems as well, because the individual speaker components are likely to be out of phase.

"Everybody knows that a three-way speaker has a ridiculous amount of phase shift," says Rich Feldman, also of Zuccarelli Communications. "As you move through a room, your position relative to the tweeters, mid-range and woofer speakers is constantly changing and you're therefore getting phase shift. Manufacturers have known that for a long time. Only now are they starting to go to point-source, phase-coherent speakers. Sony, Technics, Cetec Gauss and Tannoy have all come out with models."

The only equipment acquisition the Zuccarelli people would recommend for holophonic playback at home is a set of phase coherent, point-source speakers, which are less expensive, in many cases, than their three- or four-way counterparts. But even this investment isn't an absolutely necessity, since some holophonic effect will be apparent on any playback system. Also, if the listener owns a pair of stereo headphones, he already has an ideal Holophonic playback system.

Ken Caillat recommends placing the speakers at an angle between 40 and 90 degrees from the central listening point. "It seems," he observes, "that if you are located dead center between your two speakers, you will get a totally even balance between front and back information. Unfortunately, that position makes for a narrower window than if you position the speakers at a 45-degree angle. You will loose a little bit of rear information that way, because you will actually be in the rear a little more. At the same time, though, eight people can sit there and hear the holophonic effect."

As part of the programming material offered between videoclips. Discovery plans to run segments that combine entertainment and holophonic education. Guest celebrities will demonstrate to viewers the best way to place their speakers, and basic principles like phase coherence will be explained. "We feel that one of the main benefits for us of going up on satellite with the Discovery Music Channel is the education about holophonics that we can give to 20 million people all at once," says Discovery's Rich Feldman. "We hope we can achieve something like what has happened with computer technology. Everybody understands terms like 64K or 128K today, because they've been saturated with information about computers. There's no reason why the average person can't develop the same type of sophistication when it comes to audio."

Even the home viewer that has no more audio equipment than the proverbial three-inch speaker mounted in an inexpensive television set will be able to hear the holophonic effect, according to the Zuccarelli people. "It should sound pretty good on a home TV set," says Caillat. "The kind of speaker you would encounter there is a traditional pointsource, phase-coherent speaker. You will definitely get some up and down, some right and left and absolutely some depth information. Holophonics seems to work very well in mono. Our research has shown that even a person totally deaf in one ear can hear sounds moving in space, and can hear the holophonic effect perfectly.

Just as holophonic sound doesn't require two speakers, the Zuccarelli people go on to explain, it also doesn't require that the listener remain stationary at a precise point between two speakers in order to perceive the holophonic effect. As in a hologram, the spatial illusion holds up from any vantage point.

"Sure, there is a sweet spot where you'll have to be if you want to get the exact perspective that was recorded," Feldman clarifies. "But that's not the only perspective to be heard, nor necessarily even the most desirable one. If you are listening to music, you might not even want to hear the same perspective that was recorded. You might want to walk around the room, move among the instruments and pick out a spot that you like better!"

Another peculiarity of holophonic sound that makes it particularly attractive for Music Video telecasts is that it can't easily be pirated. A tape copy of a Holophonic transmission made on consumer equipment would not contain the full sense of spatial dimension as the original. Tests that Zuccarelli Communications made with consumer recording equipment have shown that the holophonic effect degenerates on such equipment just like frequency response, and other parameters that diminish when taping conventional audio sources.

Holophonic sound seems perfectly able to survive transmission intact, however, a fact that has been confirmed by other tests Zuccarelli Communications made in conjunction with the cable outlet. The Discovery Music Channel will transmit its holophonic audio signal via satellite, and will reach viewers either directly by cable or by means of FM simulcast, depending on local facilities.

#### **Digital Transmission**

All programming will originate at the Discovery complex in West Los Angeles. Using their own satellite dish and Wegener Communications uplink equipment, Discovery will distribute two separate stereo signals (one analog and one digital) as video subcarriers. (Negotiations regarding which particular satellite will be used were still underway at the time of writing.)

"Wegener Communications has a very high-quality digitizing system, which we will be using to uplink one audio signal," explains David P. Chandler, Discovery's vice-president/ engineering. "We don't expect a lot of people will be using that signal initially, but it will be there. What we are also going to do is uplink a conventional analog signal, which can be used by those stations which already have that kind of equipment. The truth of the matter is that the analog signal will provide quality that is as good as they can get through most of the local transmission systems."

Along with this, Discovery will transmit a third audio signal to be used in FM simulcasts; this signal will be transmitted from Discovery to IDB, a nearby uplink facility, which will beam the signal to RCA SatCom 1R for general distribution.

"We've tested the holophonic effect with the RCA and Wegener systems, and have broadcasted it via standard FM," says Chandler, "and it seems to muscle up to just about anything."

"The only thing that I'm not 100% sure of are the 'ifs' of the particular station — the transmitter and matters like frequency roll-off and limiting," adds Caillat. "How things like that will affect the holophonic sound will vary from station to station. But even under the worst of circumstances, holophonics will provide better quality sound than conventional audio. The listener will get better dynamics, more sense of spatial movement, and more volume for less amplification."

One is always a little skeptical of technological developments that claim the power to revolutionize the audio world. After all, there has certainly been no shortage of false alarms and failed messiahs in the past. But after listening to Zuccarelli Communications' demonstration tape, this writer was convinced of holophonics' ability to create dramatic acoustic effects, and particularly to create the illusion to sounds moving through space.

Precisely how the "3-D" realism of Holophonic sound will complement the "2-D" fantasy of Music Video remains to be seen. While it may seem something of a novelty or luxury item at present, it's importance could increase significantly with the advent of home television — a development which some observers feel is not *that* far away. It is clear though, that if the spatial illusions of holophonics can be applied to music recordings and successfully transmitted to home audiences, they would be likely to give the Discovery Music Channel a pronounced edge over their competitors. Discovery and Zuccarelli Communications, moreover, are convinced that this "edge" will be particularly meaningful to their audioconscious target demographic, the Woodstock/Rolling Stone generation weaned on high-tech hi-fi ads.

It would be odd if a cable television channel became the catalyst for the next revolution in audio, which the holophonics people seem profoundly convinced they are offering. But looking back on MTV's far-reaching impact on the non-visual media, it's apparent that a precedent already exists.



On time Delivery Guaranteed. 
Telex: 317298
Delivery Trucks Mobile Phone Dispatched
(213) 664 FAST 
(818) 952 FAST

# **TRAVELS WITH THE EDITOR**

# Digital Developments at the New York AES Convention

# by Mel Lambert

Tith the professional audio industry now utilizing digital recording and production technology at an ever increasing pace, The recent AES Convention in New York proved to be a valuable venue at which to catch up with binary developments. In the topend markets, Digital Entertainment Corporation reports that it has now placed a total of eight Mitsubishi X-800 digital 32-tracks in studios around the country - including recent installations at Clinton Recording, New York, Audio Effects, L.A., and Digital Associates, Nashville - and that over 50 X-80 digital two-tracks are now gracing the control rooms in just about every major recording market throughout the U.S. Sony also appears to be making good progress with sales of its DASHformat PCM-3324 24-track, with a total of 24 transports delivered, including recent purchases by Glen Glenn, Hollywood, CBS, New York, Dallas Sound Labs, Texas, Hit Factory, and Blank Tape, New York, Bruce Botnick's Digital Magnetics, Hollywood, and a third multitrack for Village Recorder/MRI, Los Angeles.

Possibly the hottest news on the digital recording front was the U.S. unveiling of Studer's D820 DASH two-track. Utilizing the same basic transport design as that featured in the new A820 analog two-track, the D820 is available in two-or three-head configurations (the latter enabling digital read-after-write for off-tape monitoring), and features selectable 44.1 and 48 kHz sampling frequencies, plus AES/EBU inputs and outputs for direct connection to digital consoles and processors. All transport functions are under full microprocessor control for gentle tape handling and fast location to any point on the tape. As with the A820, audio and transport parameters can be reprogrammed under software control, enabling special functions to be set up via a secondary keyboard and assigned to soft keys. A combined shuttle bar and cue wheel provides precise control of tape position during manual editing and cueing. Deliveries of D820s are expected to begin in the second quarter of next year; pro-user prices will be in the region of \$20,000.

Sony also is expecting to begin shipping of its PCM-3102 DASH two-track by mid-year. I understand that the reason for the delay in market availability of both the Studer and Sony transports stems from recent enhancements to the DASH 7½ ips, quarter-inch two-track format, following technical meetings between Sony/MCI, Studer, and Matsushita. DASH specifications that have now been ratified include symmetrical layout of the 12 data tracks (eight digital data, two cue, and one each for timecode and reference data), and optional PWM encoding of the cue-track information to improve replay quality during editing. (While Sony appears to be opting for a "conventional" analog cue track, Studer DASH two-tracks will offer selectable record/replay of PWM or analog cue data, to ensure compatibilty between tapes recorded on either transport.)

On the digital console front, Neve was showing the DSP Disk Mastering Console destined for delivery in early 1985 to Tape One Studios, London. A full description of the DSP's features, along with a report on my recent visit to DSPequipped CTS Music Center and Tape One will be included in next month's "On the Studio Trail" section of *Studio Update*.

Also on show was Sony's new eightchannel Digital Mixing System, which accepts a combination of analog, direct digital, or 1610-format inputs, and provides three types of output: stereo main, stereo subs, and eight directs. In essence, the system consists of three subunits, the K-1106 eight in/out A/D conversion unit, K-1107 eight in/out D/A conversion unit, and the K-1105 Signal Processor and Control Unit. As a result, for CD mastering and digital mixing of 1610format material, all that is required is the K-1105 processor and console "control surface," which features full equalization, level and pan adjust, plus effects and monitor assigns. Designed primarily for CD mastering duties and highquality digital recording to stereo, shipment of the Digital Mixing System is planned to begin early next year.

If the upper-end market is currently being dominated by Mitsubishi, Studer, Sony, JVC, 3M, and other manufacturers of 16-bit recorders and processors, the potentially more cost-conscious section of our industry is rapidly coming to terms with 14-bit (and 16-bit) EIAJ digital processors. Even though Sony and similar firms may have postured such devices for consumer use, there is no denying that the PCM-F1/701, Nakamichi DMP-100 and related processors are finding applications on more and more sessions.


And, if only to show that Sony isn't the only manufacturer of EIAJ-format processors, JVC recently unveiled the VP101, which offers BNC video inputs and outputs, and built-in sync input port; projected price is \$895. Also available from JVC is the FX900 digital conversion unit, which digitally transcodes 14- or 16-bit EIAJ material to VP-900 16-bit format, and includes CRC, error concealment and mute condition indicators.

Ease of operation, reduced tape and equipment costs aside, working with EIAJ-format digital material is not without its own inherent problems. In particular, because of the way in which the digital bitstream is encoded onto successive video frames, the editing of EIAJ-format material is not a trivial exercise. While it's relatively easy to transfer material in the analog domain from an EIAJ processor to a JVC VP-900 or Sony PCM-1610 16-bit device for more precise digital editing, there exists a potential degradation in signal-tonoise, frequency response, and distortion of the transferred audio. (Not to mention the higher editing costs with VP-900/1610 systems.)

Among the various companies addressing the EIAJ-format editing dilemma, Audio+Design/Calrec, Editel/New York, Harmonia Mundi Acustica, and KEMA Marketing were showing some particularly interesting hardware at the New York AES Show.

A+D/C offers three stages of "professional modifications" for the Sony PCM-701ES processor: Section One comprises electronically balanced, linelevel XLR inputs and outputs, plus CTC (Coincident Time Correction) circuitry to remove the 11.34-microsecond delay introduced between the left and right channels by the processor's single A/D converter; Section Two includes digital inputs and outputs, video sync capability, and switchable copy inhibit and preemphasis, plus the optional Ad-Mix Digital Fader that enables level adjustments during transfers to be made in the digital domain, as well as the ability to add a second digital signal to the one being replayed off-tape, and then record the composite signal onto a second VCR (in essence, the digital equivalent of "sound-on-sound"); and Section Three, which comprises an interface for direct digital-to-digital transfer of the 701's bitstream to 1610 format, and vice-versa, plus remote control of CTC, emphasis, copy inhibit, and NTSC/PAL format. Pro-user prices are

A+DC's modified Sony PCM-701ES



IG URBAN/BLACK GOLD SPANISH GOSPE AOR ALBUM ORIENTED RADIO A/C ADULT CON NTRY BIG BAND CHR JAZZ BEAL ALBUM ORIENTED RADIE ISTENING

SVDM

ROCZ

INT

: ALB LISTE RARY )SPEL IJS C

**EV** ISH FUI DI.

11JSI

151 FUL EASY LISTENING URBAN/BLACK GOLD SPAN PORARY COUNTRY BIG BAND CHR JAZZ BE AOR ALBUM ORIENTED RADIO A/C ADU EASY LISTENING URBAN/BLACK GO DRARY COUNTRY BIG BAND CHR AOR ALBUM ORIENTED RAD SY LISTENING URBAN/BL/ ORARY **COUNTRY** BIG BAN AOR A\_BUM ORIENTED FUL MUSIC EASY LISTENING EMPORARY CO DSPEL AOR A PANISH

From AOR to CHR, Country to Jazz - Whatever the NTEM format, this cart's for you. For autstanding format, this cart's for you. For autstanding frequency sensitivity and headroom, compatibility UTIFUL the all cart machines, the multi-format (A-4) frequency sensitivity and neodoroott, compare 401 with all cart machines, the multi-format AA-DULT delivers the sound that audiences turn en. Vers the sound more bold of the sound more bold of the sound more bold of the sound of the sound

URBAN/BLA

ALL FUL M MELASY

CO AOR A

JRBAN/BLALL GBAND CHR JAZZAD CRIENTED RADIO A/C GUDRANIBLACK GOID SPANIS

10100 AA-4

For additional information circle #21

# Why do the world's leading studios turn to Solid State Logic?

Every day, music of all kinds is being made on this planet. And every week, another studio somewhere in the world switches on their new SL 4000 E to record it. When so many different people agree, there has to be a reason.

Perhaps it's that Solid State Logic lets them hear the sounds and the silences that were missing before. Through short, clean signal paths that add nothing to the source unless the engineer or producer so desires.

Yet when the desire strikes, the SL 4000 E responds with musical precision and a tremendous range of creative power. Only SSL provides the easy flexibility that invites each engineer to shape the console to suit their personal style. And the natural transparency that allows each instrument to speak its distinctive voice.

From the studios of China Records in Beijing to the famed broadcast concert halls of the BBC Symphony Orchestras, Solid State Logic sets the standard for audio integrity. Study the charts. Ask the producers. You'll find SSL at the top in rock and pop, country and western, rhythm and blues, jazz and dance. The world of music turns to SSL. Because, purely and simply, SSL delivers the musicians' intent.

# The Art of Technology

It's one thing to build a collection of audio electronics into a big box. It is quite another to create high technology for the recording musician. In every detail, the SL 4000 E Series supports your artistry with the experience and awareness of the world's leading console design group.

In every channel, SSL presents the tools required to perfect your sound. Superb four band parametric equalisation and filters. Versatile compressor/limiters. Noise gates. Expanders. And virtually unlimited possibilities.

Because the SL 4000 E Series Master Studio System not only helps you shape the sound, it lets you structure the signal flow itself.

Pushbutton signal processor routing provides more than two dozen useful variations within each module. Six master statuses, 32 Output Groups and SSL's unique patchfree audio subgrouping direct the audio paths throughout the desk to serve your individual requirements and preferences.

# Making Life Easier

To give the artist and engineer complete freedom to explore these new potentials, SSL invented Total Recall<sup>™</sup>. At the end of each session, Total Recall scans every knob and button on all Input/ Output modules. Then, in less time than most



people take to find a pen that works, it creates a permanent and portable record of these settings on floppy disc.

Which means that you can stroll into any SSL Total Recall control room anywhere in the

world and recreate last week's monitor and cue mix, or last year's incredibly complicated but not quite final version.

Control accuracy is within a quarter of a dB! Best of all, Solid State Logic has accomplished this without affecting the audio path. Providing a dynamic range and bandwidth that comfortably exceed the performance of the best 16 bit digital converters and recorders.

# A Comprehensive System

Total Recall is just one aspect of the SL 4000 E Series Master Studio System, an integrated range of



Practical innovations such as the SSL Studio Computer provide the world's most versatile mixing automation. The SSL Integral Synchroniser and Master Transport Selector offer computer-assisted control of up to five audio or video transports in perfect lock. Other system elements include events control, programmable equalisation, and a variety of mainframe and metering options to suit many different requirements and budgets.

Whatever your initial specification, all SSL systems are designed so that economical upgrades can be performed on site as your business grows and diversifies. This policy is supported by continuous software development that enables SSL studios to keep pace with an increasingly inventive clientele.

We can build an SL 4000 E Series Master Studio System for your control room in about three months. We'll be happy to assist with your technical and financial planning. We'll provide expert help with installation and training. And we'll back you up with prompt parts support and worldwide field service.

When it comes to keeping a studio booked, nothing is quite so effective as giving your clients the sound they want. And that's where SSL can help the most.

For the full story, just cut the coupon below. Or call Antony David in the UK, or Piers Plaskitt in the USA.

# **Solid State Logic**

Please send me further information on the SL 4000 E Series Master Studio System.

Name	
Position	
Company	
Address	

Telephone Solid Stare Logic, Churchfields, Stonesfield, Oxford OX7 2PQ, England Tel: (099) 389 8282, Telex: 837400 SSL OXG, Facsimile: (099) 389 8227.

Solid State Logic Inc., 200 West 57th Street, New York, NY 10019, USA. Tel: (212) 315 1111. Facsimile (212) 315 0251.



he software wizards stuck a 9-foot concert grand onto a tiny silicon chip . . . a world-class speaker is the way to hear it . Because a system designed only for "traditional" sounds can't live up to the powerful levels and complex timbres of electronicallycreated music.

That's why we created the 380SE.

#### Total Transparency—and Psychoacoustic Satisfaction, too.

The 380SE is a clean and powerful threeway speaker system. Electronic reeds and strings, flutey and brassy tones, percussive accents, special effects . . .all sounds at all levels come through with exacting sonic accuracy. The 380SE illuminates subtle variations in pitch and level, whether handling one note at a time or a full synthesized chorus.

#### **Attention to Detail**

The digital wizards must master every detail of their technology. A speaker designed for electronic music gives them the freedom to concentrate on sound creation rather than sound reproduction.

So we paid attention to every detail of the sound system. That's why the 380SE is constructed entirely from our own highquality components. With continuous power handling of 360 watts. Full range inputs. Bi-amp and tri-amp connectors. Four bridging connectors, Mid- and highfrequency level controls, flush-mounted where you can get right to them.

And as you can see, we didn't overlook the visual details. The 380SE's appearance is visual confirmation of its class. The 380SE's performance proves its ability to handle electronic music.

# That's what being synthable is all about.

For complete technical data, call or write:

107.

**BTOA** 



TOA Electronics, Inc. 480 Carlton Court So. San Francisco, CA 94080 (415) 588-2538 In Canada: TOA Electronics, Inc. 10712-181 Street Edmonton, Alberta T5S 1K8 (403) 489-5511

C 1984 TOA Electronics, Inc.

#### TRAVELS WITH THE EDITOR – continued from page 36

as follows: Section One \$480, Section Two \$525, Section Three \$875, and Ad-Mix around \$1,000.

Also designed for direct digital transfer from F1/701 to 1610 (optional 1600) and AES/EBU digital format, the new BW102 Digital Audio Interface from Harmonia Mundi Acustica GmbH, of West Germany, utilizes internal 24bit processing, and enables the following signal modifications to be made entirely in the digital domain: high-pass filtering (selectable 1, 15, 60 and 120 Hz LF rolloff); DC-offset cancellation; left /right channel reversal; independent level change and phase inversion control for each channel; plus correcting L/R delay time offset, pre- and deemphasis. The unit is entirely modular, and can be set up with any combination of input/output and processing modules; two or more frames may be connected together for special applications. U.S. distribution of the BW102 will be handled on the East Coast by Audiotechniques, in the Midwest by Allied Broadcast, and on the West Coast by Audio Intervisual Design. Pro-user price is expected to be in the neighborhood of \$8,000.

The two EIAJ-format editing systems on show at the AES Convention ranged in complexity from a simple assembly editor developed at Editel/New York by David Smith, to HHB's Computer Logging Unit and Editor (CLUE) for automated control of editing VCRs, plus offline compilation of edit decision lists.

A functional prototype of Dave Smith's D/S-1000E Editing Co-processor, being demonstrated on Audiotechniques' stand, consisted of a Nakamichi DMP-110 with the additional editing circuitry built into the unit's battery compartment. (The basic design principles of the ECOP, including internal conversion of the EIAJ video interleave block format was described on page 81 of the October issue of  $R \cdot e/p$ .)

To perform insert and assembly edits of F1/701 material, the record VCR utilized with the D/S-1000E must be capable of video insert editing - for example, a Sony SLO-383 Betamax or BVU-800 U-Matic — and the video editing system based on control-track operation (such as the Sony RM-440 PAC controller), or a timecode synchronizer (Audio Kinetics Q.Lock, BTX Shadow/ Softouch, Adams-Smith, etc.), or a CMX Video Editor. Edits can be made to the nearest video frame (33.3 ms), which, as Smith readily concedes, may not be accurate enough for tight music editing, but is perfectly satisfactory for film and video sessions. At present, the prototype ECOP is capable of "performing 85% valuable edits," he offers, "although we are working on ways of improving that figure, and expect to have an improved version available by late '84,"

Somewhat more upmarket in terms of control ability, the CLUE System, deve-



BW102 Digital Interface

loped in England by HHB Sales, and available in the U.S. through KEMA marketing, a division of AMEK Consoles, Inc., is a fully integrated F1/701 editor that enables butt copy-editing to be performed in either the analog or digital domain, to an accuracy of one video frame. And where increased accuracy is required, CLUE is said to significantly reduce the amount of time required on a more accurate (and expensive) bit editor, such as the Sony DAE-1100, by providing off-line EDL preparation.

Clue provides comprehensive logging and autolocation facilities, as well as more accurate tape-location counters than those found on most domestic-style VCRs; the unit will also function with standard U-Matic recorders. The only modification needed to connect an F1 or 701 to the system is a single additional wire to provide a control-track output from the processor for timing purposes.

Designed by HHB's David Wilkins, who spent over two years developing the system, CLUE enables up to 200 edit locations per tape to be logged and stored to the unit's 5<sup>1</sup>/<sub>4</sub>-inch floppy disk drives; up to a total of 99 sets of tapelocation data can be recorded on a single floppy. During the recording or mastering session, the system allows the user to log details of each take, including

#### HHB's CLUE F1/701 Editing System



track title, start location, duration, etc., as well as the position of 10 locations during the take (to label, for example, false starts, performance errors, solos, and so on). During playback an additional 10 locations can be annotated. Autolocation is achieved by inputting an absolute counter number, or by reference to a take number or a logged location, thus doing away with the need to input timecode numbers. The program software will also calculate lengths of sessions, takes, or musical passages.

The complete CLUE system comprises a 4U 19-inch rack unit that houses the controlling computer, disk drives, switching circuitry, and interface connections, plus a remote ASCII keyboard. CLUE also provides full access to audio and video outputs of the record and playback VCRs, as well as analog inputs and outputs of the F1 or 701. A front-panel analog fader allows level correction to be made during mastering or editing sessions. Future developments for the system include additional interfaces for audio and video recorders, as well as the ability to read and write timecode. U.S. pro-user price is expected to be in the region of \$8,000: two systems reportedly have been sold to the BBC, plus single systems for Harmann Digital, West Germany, and Stewart Copeland of the Police, for use in his personal-use 24-track studio.

And if your digital manipulation requirements are more complex, the recently developed DSP-2000 Series of digital recorders and mixers from Compu-Sonics is being promoted as an extremely flexible and interactive editing system. Stressing once again that conventional magnetic tape represents an ideal long-term storage medium for digital audio data, CompuSonics president David Schwartz offered that "the real advantage [of the DSP-2000] is its random-access and editing capability. It is not economical to use hard-disk to store an hour of 32-track digital material. Our system is designed to be used to load the material onto hard disk for editing and manipulation, and then to be stored on data cartridge or recording tape.'

The latest generation DSP-2000 enables 20 minutes of 16-bit mono audio to be stored onto a single 140-Mbyte hard disk; up to eight disk drives can be accessed from the central controlling computer. It must be realized, however, that CompuSonics is still developing the system, and has high hopes of increasing the storage capacity — through a combination of data compression and variable sampling frequency—to a maximum of 30 minutes of stereo (or 60 minutes of mono) in the not-too-distant future.

A basic DSP-2000-2 system, which occupies two, seven-by-19-inch rackmount units, consists of a stereo input/output unit; a 140-Mbyte fixed harddisk drive; a 3.3-Mbyte "super floppy" 5¼-inch disk drive for temporary or archival storage and program loading;


44

page

0 U

continued





# a pretty face

NEOTEK consoles have the look and feel of serious professional equipment. Heavy structural extrusions, eighth-inch thick front panels, all metal patch bays, and solid hardwood cabinetry are complimented by a control layout that is easy to reach and easy to use. You may not care what's inside that makes them sound so clean, quiet, and correct . . . or perhaps you do.

**Minimum path design** NEOTEKs employ more complex circuit designs than other consoles, yet they end up with fewer components in the main signal paths. Their state variable equalizers are highly sophisticated, yet critical parameters are less sensitive to component variations than in simpler designs, they are just as quiet, and they are far more stable; the result is better sound at only slightly higher cost. Compared to a Series III, one comparable console when recording and mixing passes a track of audio through 53 more op amps, 49 more unbypassed electrolytic capacitors (none in the NEOTEK), and wastes over 106dB more excess gain. Of course the NEOTEK sounds better!

High speed circuits The rule for circuit speed is 1 volt/microsecond for each peak signal volt. NEOTEK consoles are the only ones which come close to this figure; others trade adequate speed for lower parts cost. The real trick is to achieve high speed without slew limiting, but since NEOTEKs use circuits with power bandwidth in excess of small signal bandwidth, they can never be forced to actually slew. Full output bandwidth from mic preamp input through equalizer and fader to bus out is over 40 kHz, and high frequency squarewave response shows purely exponential signal rise and fall without a trace of slewing, ringing, or other instability. The result is absense of TIM or SID, greater stability, and the clear, sweet high end which distinguishes NEOTEK consoles.

**Solid state switching** The Series III uses FET switches for master status control, but fear not. They are a unique design using discrete devices driven from a separate high voltage supply. At the last AES show, an internationally famous audio critic and recordist guessed that a B&K mic demo was made direct to digital two-track; it was actually made on a Series III . . . now that's transparency. The ramped FET mix mutes silently lift channels completely off the stereo buses. They are far more quiet than VCAs, relays, or mechanical switches, and leave the unweighted output noise below-96dB.

**Logic controlled mutes** NEOTEK consoles provide full professional features without requiring an automation system or VCAs. Series IIIs provide two logic groups for the channel mutes. There is an in-place solo mode in addition to stereo and PFL solos, and it can effect either or both groups. Another logic system sets up a limitless number of grouped mute/unmute events to be enacted by a single switch.

# Subgrouping without VCAs VCA

grouping is an unnecessary added cost for the Series III. Switches on each input allow panning to eight stereo subgroups while adding eight additional auxiliary buses to the standard six. The subgroup masters, which also serve as stereo line inputs, have auxiliary sends, logic mutes, and individual echo returns. Unlike VCA subgroups and automation, this system allows use of a stereo compressor on the entire group. This subgrouping system coexists on automated NEOTEK consoles.

**Have it your way** NEOTEK manufacturers a full range of consoles designed for specific applications. There are console series for four-and eight-channel recording, multitrack recording, broadcast production, theater effects and sound reinforcement, film and television post production, and sophisticated sound reinforcement. Each is built to individual order in the United States. Engineers at the factory are available to tailor each console to the most demanding applications.

If you are about to choose a console, choose NEOTEK.

# Let others compromise.

NEOTEKCORPORATION

1154 West Belmont Avenue Chicago, Illinois 60657 U.S.A. 312-929-6699

### — continued from page 41

### TRAVELS WITH THE EDITOR

a controller/power supply; and CRT and keyboard. Projected prices range from \$34,800 for the basic 2000-2 configuration, to \$55,800 for the 2000-X4, which includes three additional harddisk drives to provide additional data storage.

Currently, the 2000 Series features one Mbyte of internal memory, which provides approximately 10 seconds of storage capacity for locating exact edit points. The system is configured to operate with a 50 kHz sampling frequency, which in future versions will be automatically adjusted by the processor to suit the frequency range of the material being sampled. In this way, the sampling frequency can be dropped to 25 or even 12.5 kHz in the presence of material that consists of predominately lowfrequency information. CompuSonics says that on average — and this is a parameter that obviously depends on the type of material being sampled the unit can provide up to three times its present capacity through the use of an "adaptive" sample frequency. (Hence the projected total storage time, when the variable Fc circuitry is implemented, of  $20 \times 3$  minutes of mono audio.)

Also on display at AES was a prototype CompuSonics four-input stereo mixer that features trackball controls for each level and EQ function. Still

A or B, and control the interval of that

channel's pitch shifter. The controller

will also let you play the "sampled"

sound at different intervals in "Loc"

mode, or enable the pitch rate and cho-

rus depth to be controlled randomly for

both channels A and B from an external

control voltage. Although no MIDI ports

are yet provided on the interface — only

under development, the mixer provides a full-color display on a VDU of EQ, foldback, pan and level settings, and in future versions will have built-in automation capability. (Hence the use of trackballs as control surfaces, since they do not need to be reset to a particular position, plus the fact that they operate in two directions - to provide. for example, simultaneous control of EQ cut boost and center frequency, or level and pan.) CompuSonics recently appointed the following pro-audio dealers for its range of digital consoles and editor recorders: Audiotechniques for the East Coast; Allied Broadcast for the Midwest: and Audio Intervisual Design for the West Coast. 

# MIDI UPDATE

# A Report of the MIDI-Equipped Outboard Equipment and Synthesizers On Show at the New York AES Convention

by Bobby Nathan, Unique Recording Studios, New York

N ow that the dust has settled from the New York AES Convention, at least one thing is apparent: MIDI in the studio is here to stay. In fact, seeing MIDI in/out jacks on outboard gear makes you wonder, "What next?" Included below are details of some of the more interesting MIDI-equipped outboard processors and synths on show at the AES.

The new Publison Infernal Machine 90 is a dual-channel special-effects unit, with each channel capable of functioning as either a mono-in/stereo-out digital reverb, five-second digital delay, a glitch-free pitch shifter, or a digital sampler with up to five seconds of sampled audio. The software developed so far will allow an engineer to use the two MIDI In jacks — one for each channel - for two powerful features. The first enables the unit to be interfaced with any MIDI-equipped keyboard to control the pitch-shift interval. For example, you could play the lead vocal track through one channel of the Publison and bounce it to another track of the multitrack with the appropriate minor or major third harmony (or perfect fourth/dominant fifth, etc). The second feature allows the device to sample a vocal "ah," for example, and play melodies from any MIDI keyboard. Since the unit comprises two, totally independent units in one chassis, both these effects (or any of the other combinations) could be produced simultaneously.

AMS has now added an interface box for its DMX-1580s dual-channel delay/pitch-shifter/sampler. Connected to the DMX, the new Keyboard Interface/Chorus controller provides the user with the ability to select either channel

chine sunit, inctionat digligital dig soft between the states of the states intervention to the st

bx-r, of any other MIDI compatible keyboard that sends preset patch information, preset patches on the synthesizer and delay settings can be changed under MIDI control at the same time. This feature enables particular delay settings to be associated with synthesizers sound patches. It would seem likely that some day soon, we will have the ability to automate delay settings from the multitrack, allowing for a different delay for the chorus than the verse, and so on.

MIDI Out from your studio's acoustic grand piano, Yamaha CP-70/80, Fender Rhodes or Wurlizter? Forte Music has figured it out and, yes, it works! Installation is said to be relatively quick, and with an indiscernible change to the acoustic qualities of the above mentioned instruments. After your instrument has been "Midified," you can control any number of MIDI keyboards at once. As well as note-on/note-offinformation, the velocity of the modified instrument's keyboard is transmitted through the MIDI port; even the keyboard's sustain pedal is MIDI capable, and will sustain all synthesizers equipped to read this date. (For example, Yamaha's DX-7, Roland's Super Jupiter, E-mu Systems Emulator II, etc.) The real splendor of this breakthrough can not be realized until you've played it or heard it!

Garfield Electronics (of Doctor Click fame) has added the MIDI Adaptor sync box to its line of interface units that allows MIDI Clock devices to be synchronized to existing machines via clock pulses (96, 48, 24 beats-per-quarter-note, Roland sync, etc.). Garfield has also added an FSK adapter box to add "syncto-tape" capabilities to many MIDI Clock and DIN sync devices (by KORG and Roland). There are also over a half dozen other new, lower priced interface boxes, designed to solve specific problems. (Of course, where would we be without the Doctor?)

The new Korg KMT60 is a onein/six-out, buffered MIDI Thru Box that reduces any delay caused by patching into one synthesizer and out via its MIDI Thru jack into the next, etc.

J.L. Cooper Electronics, manufacturers of over a dozen different devices for slowing MIDI interface problems, has come up with yet another novel idea, The MIDI Patchbay. This 16 channel-in/eight channel-out patchbay includes LEDs to show routing status of the 16 inputs, and a microprocessor capable of remembering 16 patch presets. The box should prove particularly useful for interfacing several MIDI keyboards, sequencers and/or "On-screen" synthesizer editors, and is configured to allow quick changes of what device is controlling what (master/slave status).

Speaking of "On-screen" editors, Yamaha's DX Pro Software for the Apple II, II+, or IIe is now available. If you've had trouble editing sound patches on a DX-7, your worries are over. Not only is each operator's envelope displayed separately, they can be simultaneously superimposed over each other. Another great feature is the ability to

... continued on page 171 -

# "The DAS-900 speeds our edifing..."

"...without compromising technical excellence."

Principa saccept no payment for this encousement.

JVE

### Grammy-winning producers edit with JVC Digital Audio Mastering System.

Marc Aubort and Joanna Nickrenz, of Elite Recordings, Inc., New York, widely known and highly respected producers, were awarded a 1983 Grammy for "Best Producer of the Year, Classical" for six records: three on the Nonesuch label, and three on the Moss Music, Inc., label. All six were recorded & edited with the JVC DAS-900 Digital Audio Mastering System.

"In classical editing, time is of the essence because budget is always such a critical factor," says Marc. "Classical music is often heavily edited, a painstaking process that eats up time and money. JVC enables us to combine manual cueing and memory edit with a speed we couldn't believe."

"Yet, with a sonic accuracy and quality that meets professional standards," adds Joanna. "Level adjustment is simultaneous and automatic, and the unit is remarkably simple to learn and operate."

"The sophistication of JVC Digital Editing is far superior to analog editing, and the JVC Digital Audio Mastering System has it all over the competition."

And remember: digital editing is non-destructive. The original tape is neither destroyed nor altered as in analog editing. Find out for yourself. Call toll-free


1-800-JVC-5825

Ask specifically, for the JVC Digital Audio Mastering System. JVC COMPANY OF AMERICA, Professional Video Division, 41 Slater Drive, Elmwood Park, N.J. 07407



# **PRODUCTION VIEWPOINT**

Drawing on a rare combination of keen intuition, refined musical sensibility and patient perfectionism Bob Clearmountain has quickly advanced to one of this industry's leading mixing engineers. In 1984 alone his mixing and co-production credits read like a Who's-Who of rock royalty: Hall & Oates, Bryan Adams, Bruce Springsteen, Huey Lewis and the News, Mick Jagger, Ian Hunter, and Little Steven (Steve Van Zandt). In between his album mixing projects, he has somehow found time to handle a premix of music for film (The Rolling Stones' Let's Spend the Night Together); HBO Video Specials; and live King Biscuit Flower Hour concert radio broadcasts for DIR. By sheer weight of albums sold (not to mention widespread critical acclaim), Clearmountain is shaping the sound of rock'n'roll in the Eighties. Not a bad showing considering that, in the early Seventies, he was a struggling bass player for several now-defunct Connecticut bar bands.



R-e/p (Mel Lambert): Did you have any technical training before you entered the recording industry?

Bob Clearmountain: No, except I had been playing with tape recorders ever since I can remember. My mother was an English teacher, and would record her students. I can remember back when I was about five years old, she would bring the recorder home. "Hey, lemme see that! What is this thing here?" I've been intrigued by recording all my life, so it seemed the obvious thing to explore the studio scene. I had dabbled in electronics, and I was definitely into music.

We were in the process of doing some demos at Media Sound when the band I was in finally broke up, so I started hanging out there. Michael Delugg, the engineer there, was real nice to me, and he gave me a good plug to the owners. I just kept coming in and annoying them until they hired me!

I worked as a go fer for an hour and a half; I did two deliveries. After I came back they said: "Where have you been? You're not a go fer, you're an assistant engineer. You're supposed to be down in studio A." I'm 19 years old, I walk in, and it's a Duke Ellington session! This engineer I don't know is telling me to go out there and move microphones around.

#### R-e/p (Sam Borgerson): Had you done any engineering or mixing before that time?

Bob Clearmountain: No, except with my own bands, and with friends. I had a little Radio Shack four-channel mixer; one of those little boxes with four knobs on it. But I got pretty sophisticated with it. I actually rigged up a little talkback into the other room. But it was pretty basic; we didn't even know how to edit.

So I was amazed when my band was being recorded at a real studio and, when we made a mistake, the engineer said, "Okay, just take it from the bridge." I had no idea what he was going to do. Then I saw him cut the tape and splice it together. I thought it was a miracle, of course. I immediately went home and started recording everything off the radio and chopping it up, making the announcers say stupid things! I got into it *instantly*.

# R-e/p(SB): How long did you work as an assistant at Media Sound, New York?

BC: It's hard to say. I assisted for about three years, but there were a lot of sessions where I served as first engineer. They were pretty generous to me. Actually, about two months after I started at Media I was assisting on a session for Kool and the Gang and, for some reason, the engineer wasn't particularly into it. He was a jingle guy, and just got booked on it. So he let me go for it. I mixed one song, and did a whole bunch of the overdubs. This was after two months, so I was really nervous.

... continued overleaf -

# Soundcraft Quality at a price that's Matchless

he Soundcraft 2400 is now the greatest value for money available in the world of mixing consoles. It comes automation ready, with 24 inputs, 24 track monitoring, and direct, independent assign to all 24 tape tracks. You get 40 channels in mixdown, and Penny and Giles faders on everything.

You also get 344 points of patchfield—which is about the number of 2400 consoles installed worldwide. This makes the Soundcraft 2400 one of the most desired consoles in the world. Only Soundcraft appropriate technology can bring you all this at a price level established by less ambitious designs. Under \$25,000. The Soundcraft 2400, 24/16/24.

- Transformerless design
- Precision detented potentiometers
- 4 band semi-parametric EQ
- SIP and SFE modes
- A & B muting busses
- Six auxiliary sends



Soundcraft Electronic: 1517 20th Street, Santa Monica, CA 90404 (213) 453-4591 Telex: 664-923 In New York Metropolitan Area: Soundcraft Electronics, New York 1841 Broadway (511, New York, Nr 10023 (212) 315-0877

thoughout

We give you the kind of information about professional audio products you won't find in the brochures.



Hands-on experience. Firsthand information. Our sales staff does more than quote brochures. Every one of us has extensive hands-on experience with the equipment we sell. And even with equipment we do not sell. We can answer your questions about the differences and provide you with comparison information you can get nowhere else.

# **More Professional Brands**

We sell more brands of professional consoles and tape machines than any other dealer in the western United States. Call us for a list of the more than 200 brands of professional audio equipment we sell.

Equipment Sales Factory-Trained Service Technicians Studio Design



16055 Ventura Blvd., Suite 1001 Encino, California 91436 Phone (818) 995-4175 or (213) 276-1414

# <mark>Bob</mark> Clearmountain

R-e/p (ML): Did somebody at Media Sound run you through the board's features, to get you started?

BC: Oh yeah. It's one of those situations where, if you don't ask questions, nobody's going to tell you anything. They tell you what they want you to do, but not what it all means. So I used to ask a *lot* of questions. Also, because Media was primarily a jingle house, the engineers weren't all that concerned about experimenting with new sounds. They got good sounds, but were more concerned with speed and efficiency. So, as an assistant, I would always be setting up different mikes to see how they would sound.

Eventually I would start suggesting things to the first engineers like, "Why don't you try a little 12k on the strings?" and some of the engineers who were nice guys would say, "Oh all right, I'll try it."

Of course now that I'm doing the records, I suppose I'd be upset if somebody switched mikes on me. But I do take suggestions; I like an assistant to ask me to try something. The assistant might have worked with somebody and picked up a good tip. I find it good to stay open to ideas.

When I go into a studio that I'm not familiar with, I'll usually ask the assistant what works in the room . . . where do you put the drums? I'll go with what the assistant is used to first, and if that doesn't sound the way I want it, try something else. I learned a lot by engineers letting me do things like that.

At Media Sound, about six months after my first session with them, I was working with Kool and the Gang again. The engineer, a different one this time, got sick and didn't show up. I'd set up the session before I knew he wasn't going to show, and - like it has happened many times before - I ended up doing the session. Two hit songs came out of it: "Hollywood Swinging" and "Funky Stuff." That was back around '73. Well, "Hollywood Swinging" got up to number six, and that was the first session I had actually recorded all on my own, so I was pretty pleased about that. Of course I didn't do anything that big for about two years afterwards.

# R-e/p (SB): Did you do the mixing on the Kool tracks?

BC: No, I didn't. An excellent mixer named Jeffrey Lesser mixed it. It was actually good that I didn't because I didn't know anything about mixing at the time. R-e/p (SB): When did you start becoming involved with mixing?

BC: Soon after that. I started to get pretty good at it the last couple years I was at Media Sound, which was '76 and '77. I left Media when Tony Bongiovi started Power Station - I was actually the first person he told he was going to do it, even before his partner, Bob Walters. Tony was one of the engineers at Media, and I had learned a lot from him. He also turned some R&B and disco clients on to me. Having had a couple of hits with Gloria Gaynor, and he produced that Star Wars record with Meco, Tony had some money with which to build a studio. He gave me a good opportunity to help design the place; it was mostly his design, but he let me put some ideas into it. One of the things I wanted was to have real live rooms.

R-e/p (ML): Back in the mid- to late-Seventies, this must have been several years before other studio owners woke up to flexibility and potential of live rooms.

BC:We were actually used to a live



sound, because Studio A at Media Sound was quite live. I was always into that room — they had a live room and a dead room; I *hated* the dead room. The Power Station room is live, but it is also quite versatile — it has sliding glass doors so you can divide it into three large, different-sounding areas. As a result, you can have live-sounding drums, piano and loud guitar with pretty good isolation.

R-e/p(ML): Let's talk about how, during the recording process, you work toward the final mix. I realize there are some obvious aspects to be taken into account during tracking, like setting good levels, trying to leave yourself space for bouncing, and keeping the good takes. But, beyond that, are you listening for certain sounds as you work toward the mix?

BC: Yes, I'm always working toward the mix. However, the thing that is in my head more than anything when I'm recording is the *performance*. I first concern myself with the basic sound, and get that out of the way. But lately I really go for the performance, because now the only sessions I record are those that I also co-produce. I know that if I get a good performance and the sounds are decent, there's going to be no problem. Obviously the arrangement has to be right but, hopefully, there's been enough pre-production so we don't have to worry much about that.

#### R-e/p (ML): If you're going to be overdubbing certain instruments, during the tracking dates do you have an idea where the "holes" will be later?

BC: Yes. When I'm recording I'm always trying to do a mix, which is why there are some studios I prefer to work in – and some I don't. For example, on a [split console] I don't know what to do because the monitor fader is somewhere down in the next county! If I don't have my hands on the mix faders I'm thrown off, and it's hard for me to get a feel of what is going on. It's also partly why I engineer the things I produce, although I'm thinking of getting out of engineering because [combining engineering and producing duties] is getting to be too difficult. But I do like having my hands on the faders, and having some echo effects going.

#### R-e/p(ML): Your various sound textures are coming together as you are recording the basics and overdubs?

**BC**: Yes, although it's not really a complete picture of the final mix, because usually it will end up different than you first visualize it.

#### R-e/p (ML): Do you try to leave a decent interval between finishing the tracks and mixing?

BC: I try to. If I can, I like to leave a week or two between finishing the album and mixing. Also, it's very difficult for me, if I have to record something in the day and then mix it that same night — or mix anything that same night.

#### R-e/p (ML): Is that because you are listening for different nuances during the mixdown stage?

BC: Yes. With mixing you want to get an overall picture; you don't want to tune in too much on one thing. When you're overdubbing, you're focused in on specific performances — with the mix ... continued overleaf —

"I just try to get the drums to sound as punchy as possible. The only basic rule is that there's a certain balance between the bass drum and the snare drum I always go for, and also a certain balance between the bass guitar and the bass drum. The blend of those sounds is very important."

# BOB CLEARMOUNTAIN

you want to step back and listen to the *whole* record.

R-e/p (SB): You've been very successful working strictly as a mixing engineer, and handling the final mix on projects engineered by others. Do you approach those mixes differently than projects you might have engineered yourself?

BC: First of all it's a lot easier for me to mix tracks I didn't engineer, provided they are recorded well. Again, it's hard to get a good perspective on something you may have worked on for months. You've heard it so many different ways, and you know every little thing that has been played on every track. It's difficult to be objective about what is *important* to the song.

When somebody brings in a tape I've never heard before, the first thing I do is push up the faders and get a rough mix, then listen to the song a couple times. I'll solo things once in a while, just to get an idea of what the instruments are doing. But I'll listen to the vocal mostly, to get an overall attitude. Then I'll break it down and start building the mix. Sometimes I will listen to a rough mix they've done, but I find it's better not to do that — I prefer to get the multitrack and just start pushing up faders.

ASTER

#### R-e/p (ML): You don't find that listening to a rough mix is helpful while setting up to mix a track?

BC: No, because that will have a certain set attitude. Sometimes an artist will want some sort of feel that they have in their rough mixes, but usually they'll want me to just go for it.

#### R-e/p(ML): Do you ever receive tapes for mixing, and push up the faders only to discover the tracks don't sound too good? Would you ever advise them to go back and try again?

BC: It does happen sometimes. But it's difficult to advise them to do more work because of the time and the money. Sometimes I'll just sit there and say to myself, "Boy, I wish this could have been better." But then it's my job to fix it; to make it sound as good as I can.

# R-e/p (SB): Do you ever confer with the tracking engineer before a project if you know you'll be mixing it? For example, the Huey Lewis projects?

BC: No. Basically, his engineer [Jim Gaines] is very good, although he has a completely different style from me. He goes for more of a fat, dead, "Memphis R&B-kind" of sound. But for Huey that works, though it can't be too fat and too dead, because he's an exciting artist. It needs some liveliness in it, so I try to add that. But the tracks always sound great; he's an excellent engineer. I've talked to

Bob Clearmountain's track sheet and notes for slave and master multitracks

him a couple times, but I never say anything about how the tracks were recorded. I enjoy getting tracks recorded differently than I would have done them. It keeps me more open-minded about my own recording technique.

# *R-e/p (ML): And it must also expose you to a wide range of material, with different approaches?*

BC: Right. That's one of the things I like about the position I'm in now. I don't like doing several long projects one right after the other. I like to break it up by just doing mixing. Especially for the next couple of months, because I did two very long projects: Hall and Oates [*Big Bam Boom*] and Bryan Adams[the new album *Reckless*]. I had a great time on both projects, but I'd like to balance that out. I'll be mixing a Bryan Ferry album in another month, and I'm sure Huey will have another one coming in pretty soon.

#### R-e/p (ML): You've worked with Bryan Ferry and Roxy Music before, haven't you?

BC: Yes, I've done two Roxy Music albums, Avalon and Flesh and Blood. When it comes to just pure mixing, his material is my favorite — they give me so much space to work with. The music sort of swallows me; I'll be mixing for a couple hours and hardly realize where I am, because I'm just swept away by lis-

	Som	e thi	ngs a	re bet	ter let	ft uns	and	PROJ	ECT H	1a11 \$	Oute	\$	CLIEN	τv	vhole.	loats	Prov		LEV	(FI +	5 /18		N/R: N PEED 3	0.0-
RACK	1	2	3	4	5	. 6	7	8	9	10	11	12	13	14			17		19	20		2 22		24
RUGRAN	LV	Lead		V4	V5	SYNTH	151	BV	• •	V's	GT AR	R	rey 8		laps		1	RUMS		1.2.	e DA	RYL	DR	smpt
	Possible Good Bre AD LIBS	Verses (HORUS OUN C TAG	TAG	TAG 2	Verses V2 Tug 1 22 two	DX7 JP8	Lo DM Cuse	H] V 9810)	×4 C0 1 f 1 f 1	*4 mp		AG	Comp Tratin 2-5 NCE	-		Mor	itor	M.x.				->	CLICK	
C		1					1						FFT-U47	IU PAD					1	1		1		-
Q.	See	CN 13	for n EQ,ET										NEVE EQ -18 15k +28 5302 HP 2 41	n						1	1		1	
TTBUARD						Pt m 42 345 m 5 FB · 3							Pultec • 1 8 84 Bw = 10 LA. 3 4 4 5/18 9						t					
GAESTION									DHAS ON F	ING ANGING			252 ms 252 ms DLY (1 Note)											
/R																					<u> </u>			
TUDIO	A	A	A			15	B	3					A					-						
	8/27	8/27	8/21			8 16	7/	~	-				- /										<u> </u>	
ALE	0/21	8/21	8127	1	1	3 16	1/30	1 30			1		8/22					1						
	0/21	8/21	8-27		n	3 16	7/30	7 30					8/22	-					DATE	12	9/94			
	0/21	8/21	8-27			3 16	1/30	17 BU					8/22							6/2			1	
U.S. MEER					1.06.4			1 - 9				(1)5		de la		P			TAP	Escuta	h 250		1 /R: NO	
ILINEER		e thing	arek			insaid	°PR0J	ECT	_	Da⁼e 10			NT U		Oats		45	48	TAP	EScoto	h 250 1185	SPE	ED. 50	
ITLE FACK	"50m		are b	4 Promoti	5	insaid G		1 - 9	9 Ki	<b>10</b> T	<b>11</b> <i>R</i> .	CLIE 12 M	NT U 13 5' K	14 Fairl sh	15 S.mmon Fa.rl. ut	<b>16</b>	<b>17</b>	<b>18</b> Guite Fils	TAP LEVE 19 12 51 Heavy	E Scoto L +SI 20 ring nords	h 250 1185	SPE 22		24
ITLE PACK ROGRAM	"Som. 7 BASS DX1	END BASS	are b BD BD	4 Example LINN	S.main(sr)	CLAPS LINN	°PROJ 7	ECT.	9 Ki	<b>10</b> Т <sub>R</sub>	<b>11</b> <i>R</i> .	<b>12</b>	NT U 13 5' M	14 Fairl 34t tridge	15 S. un moon Farl ut - ICA B Wards Crmb C Intro Farbyt	16 Chor(") EBRSN Simmerss Simmer	Dan h Intru Verses Bridge	Guite Fils Bone Telecustr Roland AMP	TAP LEVE 19 12 St Heavy Fuerton	20 Ping Pords RYL	185 1250 mg 1250 mg 1250 mg 1250 mg 1250 mg 1250 mg 150 mg	SPE 22	ED. 50 23 CLICK DR CLICK TCMPD IQ	24
ITLE PACK ROGRAM	"Som. 7 BASS DX1	END BAST	are b BD BD	4 Example LINN	S BKWDS (VMI3)	CLAPS LINN	PROJ 7 BD BXWM	ECT.	9 Ki	<b>10</b> Т <sub>R</sub>	11 R.	<b>12</b>	NT U 13 5' M	14 Fairl 34t tridge	15 S. un moon Farl ut - ICA B Wards Crmb C Intro Farbyt	16 Charles EBRSN Summers Facilister	Dan h Intru Verses Bridge	Guita Fills Bone Telecustr Roland Lamp	TAP LEVE 19 12 St Heavy Fuerton	20 Ping Pords RYL	185 185 1254-1	SPE 22	ED. 30 23 CLICK DR CLICK TEMPO	24
ITLE PACK ROGRAM MMENTS	"Som. 7 BASS DX1	END BAST	are b BD BD	4 Example LINN	S BKWDS (VMI3)	CLAPS LINN	PROJ 7 BD BXWM	ECT.	9 Ki	<b>10</b> Т <sub>R</sub>	11 R.	<b>12</b>	NT U 13 5' M	14 Fairl 34t tridge	15 S. un moon Farl ut - ICA B Wards Crmb C Intro Farbyt	16 Chor(") EBRSN Simmerss Simmer	Dan h Intru Verses Bridge	Gonta Fills Bone telecuste Roland I amp in the So So Doard	TAP LEVE 19 12 St Heavy Fuerton	20 Ping Pords RYL	h 250 /185 254 (185 254) 254 (1974) 254 254 254 254 254 254 254 254 254 254	SPE	ED. 50 23 CLICK DR CLICK TCMPD IQ	24
ATE NUMER ITLE RACK ROGRAM MMENTS C D TBOARD	"Som. 7 BASS DX1	END BAST	are b BD BD	4 Example LINN	S BKWDS (VMI3)	CLAPS LINN	PROJ 7 BD BXWM	ECT.	9 Ki	<b>10</b> Т <sub>R</sub>	11 R.	<b>12</b>	NT U 13 5' M	14 Fairl 34t tridge	15 S. un moon Farl ut - ICA B Wards Crmb C Intro Farbyt	16 Chor(") EBRSN Simmerss Simmer	Davit Intro Verset Bridge	is us for F IIs Bone telecist Bone Bone Solant Sola	TAP LEVE 19 12 St Heavy FuerLost	EScute L +5, 20 ring nords RYL	185 12 String (2 String) (2		ED. 50 23 CLICK DR CLICK TCMPD IQ	24
ITLE FLACK ROGRAM MMENTS C	"Som. 7 BASS DX1	END BAST	are b BD BD	4 Example LINN	S BKWDS (VMI3)	CLAPS LINN	PROJ 7 BD BXWM	ECT.	9 Ki	<b>10</b> Т <sub>R</sub>	11 R.	<b>12</b>	NT U 13 5' M	14 Fairl 34t tridge	15 S. un moon Farl ut - ICA B Wards Crmb C Intro Farbyt	16 Chor(") EBRSN Simmerss Simmer	Davit Intro Verset Bridge	i usta Fils Bone relecustre Roland Sone Sone Sone Sone Sone Sone Sone Sone	TAP LEVE 19 12 St Heavy FuerLost	EScuta L +51 Page Mage RyL	185 185 25000 1000 125000 125000 12500		ED. 50 23 CLICK DR CLICK TCMPD IQ	24
ITLE PLACK IOGRAM MMENTS C TBOARD	"Som. 7 BASS DX1	END BAST	are b BD BD	4 Example LINN	S BKWDS (VMI3)	CLAPS LINN	PROJ 7 BD BXWM	ECT.	9 Ki	<b>10</b> Т <sub>R</sub>	11 R.	<b>12</b>	NT U 13 5' M	14 Fairl 34t tridge	15 S. un moon Farl ut - ICA B Wards Crmb C Intro Farbyt	16 Chor(") EBRSN Simmerss Simmer	Davit Intro Verset Bridge	is unitar Fills Some relacions Fame Some Some Some Some Some Some Some So	TAP LEVE 19 12 St Heavy FuerLost	EScuta L +51 Page Mage RyL	1 250 1 85 2 500 m B (001 + 0.2 Ebr 2 D 1 1 5 1 400 + 50 + 2 66 - 2 Marc 11 2 150 - 12 Marc 12 2 150 - 12 Marc 12 1 15 1 15		ED. 50 23 CLICK DR CLICK TCMPD IQ	24
ITLE PACK ROGRAM MMENTS C D TBOARD X SGISTION R	"Som. 7 BASS DX1	END BAST	are b BD BD	4 Example LINN	S BKWDS (VMI3)	CLAPS LINN	PROJ 7 BD BXWM	ECT.	9 Ki	<b>10</b> Т <sub>R</sub>	11 R.	<b>12</b>	NT U 13 5' M	14 Fairl 34t tridge	15 S. un moon Farl ut - ICA B Wards Crmb C Intro Farbyt	16 Chor(") EBRSN Simmerss Simmer	Davit Intro Verset Bridge	is unitar Fills Some relacions Fame Some Some Some Some Some Some Some So	TAP LEVE 19 12 St Heavy FuerLost	EScuta L +51 Page Mage RyL	185 185 25000 1000 125000 125000 12500 12000		ED. 50 23 CLICK DR CLICK TCMPD IQ	24
ITLE PACK ROGRAM MMENTS C D TBOARD X SGISTION R UDIO	"Som 1 BASS DX1	END TEIND THEIN H	BD BD LINN CTAC	4 Example LINN	S P3k w05 (ym 13b particular particula	CLAPS LINN	PROJ 7 BD BXWM	ECT.	9 Ki	<b>10</b> Т <sub>R</sub>	11 R.	<b>12</b>	NT U 13 5' M	14 Fairl 34t tridge	15 S. m. moon Far (. at ) - tcA : B. Wards Crabe (arbe) farbo farbo farbo	16 C (00r (1) \$ BR3h 3.00000013 5.00000013 5.00000013 5.00000013 5.00000013 5.00000013 5.00000013 5.00000013 5.00000013 5.00000013 5.00000013 5.00000013 5.00000013 5.00000013 5.00000013 5.00000013 5.00000013 5.00000013 5.0000000 5.0000000 5.0000000 5.0000000 5.0000000 5.0000000 5.0000000 5.000000 5.000000 5.000000 5.000000 5.000000 5.000000 5.000000 5.000000 5.000000 5.000000 5.000000 5.000000 5.000000 5.0000000 5.0000000 5.00000000 5.00000000 5.000000000 5.0000000000	Davit Intro Verset Bridge	is unitian Fills Bone Releasing Roland Solan	TAP LEVE 19 12 St Heavy FuerLost	EScuta L +51 Page Mage RyL	h 2500 /185 250000 125000 250000 12500 250000 250000 250000 250000 250000 250000 250000 250000 250000 250000 250000 250000 250000 2500000 2500000 2500000000		ED. 50 23 CLICK DR CLICK TCMPD IQ	24
ITLE FLACK ROGRAM MMENTS	"Som. 7 BASS DX1	END TASS	are b BD BD	4 Example LINN	S BKWDS (VMI3)	CLAPS LINN	PROJ 7 BD BXWM	ECT.	9 Ki	<b>10</b> Т <sub>R</sub>	11 R.	<b>12</b>	NT U 13 5' M	14 Fairl 34t tridge	15 S. un moon Farl ut - ICA B Wards Crmb C Intro Farbyt	16 Chor(") EBRSN Simmerss Simmer	Davit Intro Verset Bridge	is unitar Fills Some relacions Fame Some Some Some Some Some Some Some So	TAP LEVE 19 12 St Heavy FuerLost	EScuta L +51 Page Mage RyL	185 185 25000 1000 125000 125000 12500 12000	57E	ED. 50 23 CLICK DR CLICK TCMPD IQ	24

# Konny Royona Studio Lion Shane Studio Lion Shane New Mea the new Maratone s

# QUALITY SOUND MONITORS

# You Will Love Them, too!

This "love" didn't come "at first sight" to us at Auratone® Our legendary little Auratone® Super-Sound-Cubes™ are a tough act to follow. After nearly a quarter century of experience in the loudspeaker industry, it took us more than three years of painstaking design effort, many consultations with renowned audio engineers, tough standards of testing, and thousands of hours of laboratory evaluation and listening tests before we were satisfied that the New Auratone® Quality Sound Monitors measure up to the expectations of the millions of Auratone® users worldwide who rely on the Auratone® reputation for consistent quality.

There is no "hype" or exaggeration in Auratone® Quality Sound Monitors' reproduction; just faithfully accurate sound that gives pure, unadulterated super star playback performance.

Join the super stars and seasoned audio professionals in the culmination of their search for the perfect sound with Auratone® Quality Sound Monitors.

Choose from five new models!



For more information, including George Augspurger's comments, see your dealer, phone (619) 297-2820, or write Dept. QSM

AURATONE CORPORATION • P.O. BOX 698 • CORONADO • CALIFORNIA 92118 • U.S.A. For additional information circle #28

# <mark>Вов</mark> Clearmountain

tening. And then somebody will tap me on the shoulder and I'll say, "Wow, who put in all of those patch cords?" It's brilliant music, and they're great to work with. Bryan's an extremely sensitive, understated person; a real gentleman.

R-e/p (SB): It might be interesting to contrast Bryan Ferry with another artist you've mixed recently, Steve Van Zandt. Ferry suggests an open and spacious sound, where Van Zandt is intense — a wall of sound. How do you come to terms with these different personalities, and decide on the right kind of sound?

BC: With Bryan Ferry it always seems obvious, and works out naturally. With Steve Van Zandt, it's a lot harder for me to tune into what he's doing, because it really is *very* dense, and there's not much room to work in. With him it's more a matter of squeezing it all into the record. I use all the little tricks of compression and limiting and EQ, but more

# PARTIAL DISCOGRAPHY

### **Album Productions**

Hall and Oates/Big Bam Boom/1984 Bryan Adams/You Want It, You Got It /1981 Bryan Adams/Cuts Like A Knife/1983 Bryan Adams/Reckless/1984 Tuff Darts/Tuff Darts/1978 Narada Michael Walden/Dance of Life/1979 Garland Jeffreys/Guts For Love/1983

# **Album Mixing Credits**

Roxy Music/Flesh and Blood/1980 The Rolling Stones/Tattoo You/1981 The Rolling Stones/Still Life/1982 Ian Hunter/You're Never Alone With a Schizophrenic/1979 Huey Lewis and the News/ Picture This/1982

Huey Lewis and the News/Sports/1983 David Bowie/Let's Dance/1983 Bruce Springsteen/Born in the U.S.A./1984 Little Steven/Voice of America/1984 The Divynls/Desperate/1983

### **Singles Mixing Credits**

The Rolling Stone/"Miss You"/1979 Roxy Music/"Dance Away"/1979 Roxy Music/"Angel Eyes"/1979 Bruce Springsteen/"Hungry.Heart"/1981 The Clash/"Rock the Casbah"/1982 King Crimson/"Sleepless"/1984 Ian Hunter/"I'm A Teacher"/1984

# **Other Mixing Credits**

The Rolling Stones — Soundtrack premix of the film Let's Spend the Night Together David Bowie and Hall and Oates

Home Box Office Specials "King Biscuit Flower Hour" DIR radio shows for Bryan Adams, David Bowie, and Duran Duran



than anything it's also a matter of arranging. You have to figure out what the important things are, and then underplay what isn't important. If you want to maintain a workable mix, it is much better to underplay the things that aren't important, rather than try to shove up the important things. It's like a photograph: Something has to be in the background to give the depth and perspective. But it's hard for me to analyze how I go about establishing this in the mix, because I do it instinctively.

# R-e/p (ML): Do you set up a mix visually, placing some sounds down in front, some in back, and then space them across the stereo spectrum?

BC: Yes, I do, although not to the point where I can draw you a picture. Sometimes I will set up the mix as a stage sound. Bryan Adams would be a good example: I'll have the drums in the middle; put the bass in the middle to get it on the disk; then the keyboards to one side; and maybe background vocals to one side as if the bass player was over there singing. Instead of putting the lead guitar in the center, I'll put it off to one side, because usually in the band he is off to the side.

Sometimes I will try some dynamic panning, if it doesn't come off sounding too gimmicky. I did one thing on the new Hall and Oates album where the lyric goes, "The dealer changes directions." There's a guitar lick after it that goes from one speaker to the other, the guitarist being the dealer. I occasionally pick up on a lyric cue, but you have to draw the line and not make it *too* obvious.

R-e/p (SB): While on the subject of dynamic mixing, what kind of controlroom monitors do you normally use? BC: I have these Yamaha NS-10Ms, which I guess are getting pretty popular. I've been using them for about four years now. An engineer at Power Station heard them at Motown in L.A. and liked them, so they got a pair out here. I put them up and thought, "These will never work, they sound too good." But, just for the hell of it, I did some rough mixes, took them home, and they sounded right, except they weren't quite bright enough. So I put some tissue paper over the [NS-10M's] tweeters to tone down the brightness a bit.

# R-e/p (SB): Do you use NS-10s exclusively, or do you also refer to the room monitors?

BC: I never rely on the room monitors; I've never heard any two pairs of studio monitors sound alike. So what do you get used to? You could drive yourself nuts. It's hard enough to get used to the way Yamahas sound in different rooms!

# R-e/p(SB): You find that room acoustics make a difference even with close-field monitors?

BC: Yes, and what really makes a difference is the console. They sound much different sitting over an SSL than over a Neve, for example. I'm not sure why maybe it's the angle, or the mass. With the SSL, I usually set them back on a pedestal.

#### *R*·*e*/*p* (SB): Which rooms are your current favorites for mixing?

**BC**: I do most of my work in the SSL rooms at the Power Station, although I did the new Hall and Oates album in the new room at Electric Lady [New York].

When I first started at Power Station, they had a Neve 8068, non-automated with no grouping faders — no VCAs at all. I mixed a lot of records on that console, including *Flesh and Blood*, and a bunch of Chic records. I had used automation before that, at Media Sound, which had an API with Allison automation. I liked the concept of automation immediately, even though some of those early systems had problems. I talked the Power Station into getting one right away.

R-e/p (ML): Does the so-called "VCA Sound" bother you at all? Do you prefer



Inverse reverb Lexicon's latest hook – it's indescribable Gated reverb provides a unique time-dependent gating action Infinite reverb simulates reverberation that never decays

ж

Improved splits the two independent 1-in/2-out reverbs now offer a greater variety of sounds and enhanced imaging Controllable room size the size of the environment is now continuously variable

B

Additional rich programs more programs are now available with greater density and smoother decay



Ε

Now with Version 8.20 software

In the world of reverb/ effects processors, the Lexicon 224XL is the standard.

Its virtually unlimited sonic variations allow the creative freedom you deserve. The LARC (Lexicon Alphanumeric Remote Console) puts the control of all essential reverb and effects parameters at your fingertips, providing unparalleled ease of operation.

# The Lexicon 224XL Reverberation/Effects Processor

And with our continuing program of free software upgrades, your 224XL will never be out of date. Our latest software package, version 8.20, gives you the newest and best sounds on the market today. The Lexicon 224XL Digital Reverberation/Effects Processor.

In a word - FLEXIBLE.



Lexicon Inc. 60 Turner Street, Waltham, MA 02154 USA (617) 891-6790 Telex 923468 Export: Gotham Export Corporation New York, NY 10014 December 1984 🗆 R-e/p 53

# **BOB** CLEARMOUNTAIN

to mix with a moving-fader servo system?

BC: No, I don't like the moving-fader approach. I see only one advantage to that technique, and that's when you bring an artist or producer into the studio who doesn't know about VCAs, and it lets him know immediately what is going on. There's an advantage to a VCA-based system that makes it much hipper than the moving fader. With the VCA design you can do a pass on the automation where, for example, you are riding the dynamics of a vocal because there are a few things you want to accent. Having done all of those little rides, on the next pass you can put your finger back on the fader and do an overall relative ride to, say, bring the first verse up a little bit, but all your previous dynamic rides are kept. You're just adding to what you did before. But with [NECAM], if I understand it correctly, unless you're grouping, as soon as you touch the fader, you override your previous rides. You can move it up and let go of it, but if there had been a previous ride at that point you don't get it in your mix.

*R-e/p* (SB): Concerning the sound of an automated console, do you not hear any of the VCA characteristics that engineers claim degrades the sonic clarity? BC: I don't know, maybe I've just gotten used to it! I went from a console without VCAs to an SSL, and I prefer the sound of the SSL; I've never had a problem with it.

# R-e/p (ML): Do you use the VCA input faders during tracking, or fader swap to the monitor faders?

BC: Generally, I'll run the mikes through the little faders to the multitrack. I suppose I do that just because people tell me the VCAs are doing something to the sound. But sometimes I have trouble understanding what people say about the sounds of the different boards. I've heard people say they don't like the sound of an SSL, that it has a cold, sterile sound. Well, I've been mixing on the SSL for years, and I don't have any problem with it. I think I know what people are missing, and that's all the transformers.

R-e/p (ML): Do you use the individual compressor/limiter and gating functions fitted to the SSL's input strip? BC: Yes, quite a bit. Having one gate per channel is great, and they work very well. The company should make them as outboards for studios without SSL consoles.

R-e/p (SB): Do you use a lot of compression, limiting and gating to keep your mixes strong and punchy? Is that part of the "high-impact" Clearmountain sound?

BC: Well, yes and no. I try to approach each project differently, but there are some basic things that I do — certain kinds of echoes I like to use. For example, if I get a Huey Lewis tape, I might use the SSL compressors on the percussive instruments, to change the attack around quite a bit. But if they don't sound good, I'll turn them off; there's no one thing you can do in every case.

R-e/p (ML): What about other types of outboard gear: reverb, pitch shifters, and that sort of thing? Any favorites? Any general approaches for using them on a mix?

BC: One basic item for me is a stereo pitch shifter. I usually use the Publison



[DHM89B2] because it's stereo in and out, but I also use the AMS [DMX15-80] or two Eventide [Harmonizers]; it doesn't make much difference as long as they're clean. I'll send them off the stereo aux send, and set one side slightly above the pitch and one slightly below, both well within 1%. Then I'll just dump things in to see how they sound - on a guitar you'll get this slow flange kind of sound. Sometimes, if you have something on the left, and you want to expand it across the stereo sound field, you can add in some right-side Harmonizer. It's never enough to change the pitch; it's very subtle.

I'll also keep a stereo slap going, usually a tape slap. I'll get[the delay] so it's exactly in time, and is doing a quarternote or eighth-note delay, or eighth-note triplet. I'll set it up by ear, usually with the click track. And, since it's stereo, if I use it on anything in mono that I select to the left and right, it will just be a mono delay. But if I take something from the left and put it into the right side, it will go right.

R-e/p (SB): I notice from listening to your mixes that, with percussion, you do a lot of spreading left and right.

BC: Yes, sometimes I'll do that with separate chambers. Maybe I'll have an instrument by itself with its own chamber, all the way to one side. Sometimes I like to give one instrument its own wacky echo off to one side, so it sounds as if it is off in another room, and you're listening through a doorway. A good example would be some effects on the Roxy Music album.

R-e/p (SB): Your drum sounds have always been particularly impressive. How do you develop these sounds from the recording session through the mix? BC: First of all, I use my own snare drum. It's nothing special, just a Ludwig Black Beauty,  $6\frac{1}{2}$  inches deep which, unfortunately, they don't make anymore.

# R-e/p (SB): So you just hand that to the drummer and say, "Play this one?"

BC: Yes, and I tune all the drums myself. Usually I'll ask the drummer not to touch the tuning at all, unless something gets loose. I try to keep lug locks on them so the drummer doesn't have to worry about that at all. If I have to, sometimes I'll even go out between takes to do a quick tune-up.

I'll try not to put anything on the drum heads, because I like drums to ring a little bit. If you tune a drum right, and the guy hits it right, you don't have to put any tape on it.

#### R-e/p (ML): What mikes do you normally use on the drums?

**BC**:[laughter] Do you really want to know that? I'm not sure it *really* makes all that much difference.

#### R-e/p(SB): Perhaps, but at least it gives R-e/p readers a reference point to work from.

BC: Well, I really think everybody should experiment and develop their own thing with mike technique. But basically, I use a lot of [Sennheiser] 421s: a 421 on the bass drum, and on the tom-toms, top and bottom. I usually use a Shure 57 and 81 on the snare, both on the top. Sometimes I'll use just one, sometimes both. I use AKG 452s on the cymbals, although I've just discovered the new AKG 460, which seems to be an improved version. It seems to have a

"When somebody brings in a tape I've never heard before, the first thing I do is push up the faders and get a rough mix ... I'll solo things once in a while, but I'll listen to the vocal mostly, to get an overall attitude. Then I'll break it down and start building the mix."

# SOUND CHOICE.

**i**\*

Professionals around the world have chosen AKG microphones for their unique combination of performance, application oriented design and technical excellence.

Suitable for the most sophisticated recording techniques, whether inestudio or live performance, XY/MS single-point stereo or multi-track pick-up, AKG's large diaphragm and small

diaphragm condenser microphone systems are proven representatives of excellence. For every musical event, from classical to rock, mcal and instrumental, the sound choice is AKG



77 Selleck Street Stamford, CT 06902 203/348-2121

# SYNCON series B

Shopping for a Desk these days can be a chancy business. Limited budgets all too often mean limited equipment, limited performance – and limited potential for future expansion. It's a story that many smaller studios know to their cost.

Enter the SYNCON Series B – a mixer of unrivalled flexibility, designed by AHB to grow with your studio but with a minimum upfront capital outlay.

The in-line modular concept of the SYNCON B means that you can start with a basic 8 or 16 track configuration and, without factory modification, expand to a 44 input, fully automated console with patchbay. And even the patchbay is totally modular – totally expandable. For more than 10 years AHB has earned the confidence of the World's audio fraternity. With the SYNCON Series B we have proved that it is possible to build a low-cost desk with a performance equal to one twice its price. With a sound-handling capability unmatched in the price range.

So we can confidently claim that the Series B represents one of the best deals going in today's market.



Allen & Heath Brenell (USA) Ltd. Five Connair Road Orange Connecticut 06477 USA Tel: (203) 795-3594

# BOB Clearmountain

little more body to it, more depth. I'll usually stick up a couple[Neumann]87s for room mikes, and aim them at the walls or the ceiling.

# *R*-*e*/*p*(*ML*): How far away do you place the room mikes?

**BC**: It depends on the size of the room; maybe 10 feet away from the walls, facing the walls.

# *R-e/p* (SB): How many tracks do you devote to drums, and how do you group them?

BC: Usually one for bass, one for snare, stereo drums including cymbals and tom-toms, and usually a hi-hat, unless I'm worried about running out of tracks. And then I'll have a pair of room tracks, usually compressed.

R-e/p(SB): Are you still working mostly 24-track, or have you moved up to 46track sessions with work/slave tapes? BC: I'll record on 24 and, if I'm running low, I'll make a slave and then mix on 46. I'm doing that more these days. I didn't do it at all with the Bryan Adams project I just finished, but with the Hall and Oates we did 46 with everything, because it was full of tracks and tracks of synthesizers and drum machines. [See attached track sheet for "Some Things are Better Left Unsaid" - Editor.] There was one song — which didn't end up on the album — that had a full set of drums, a full set of Simmons ... and Linn Drums forever! We had a 24-track tape filled with just drums!

### R-e/p (SB): I'm curious about one snare drum sound in particular: the title track of Springsteen's Born in the USA. It has the impact of a .38-caliber revolver

going off. How did you capture that? BC: What I did for a few songs on that album - and I think that was one of them - was to use the great sound I'd got from the stereo overhead mikes. The snare sound was amazing, for one thing because Max [Weinberg] tunes his drums really well. The snare drum mike itself wasn't happening, maybe because it was too close, but the overhead mikes were picking up this "Glyn Johns" kind of snare sound. So I just sampled that into an AMS, and it became the predominant snare drum sound, although it is mixed in with the original snare drum track. It was easy to do because there are no other drums playing during the intro part.

#### R-e/p (ML): So you're triggering that sound out of the AMS DMX15-80 for each snare beat?

BC: Yes, any signal you feed in will key it. You can also put little vocal snippets into the AMS, and key it off something like a bass drum. On the intro of the Hall and Oates album, there are some vocal bits, singing some Spanish words. By keying one off the bass drum and one off the snare, we have these little vocals answering each other exactly in time with the Linn Drum.

# R-e/p (SB): Do you have any general rules for setting up a drum mix?

BC: Not really; I just try to get them to sound as punchy as possible. The only basic rule is that there's a certain balance between the bass drum and the snare drum I always go for, and also a certain balance between the bass guitar and the bass drum. The blend of those sounds is very important.

R-e/p(SB): Are you conscious of arranging the instruments across the stereo soundstage, particularly with regard to the mood of a song? On the Springsteen album, for example, the drums are centered and fairly dominant in most songs, but on "I'm on Fire" they are panned to one side and almost sound like they're in another room.

BC: Yes, although that song was an exception. Most of the album is set up so it's like watching Bruce while he's playing on stage. If your stereo is wired correctly, the organ is on the left, and the piano is on the right, lead guitar is off to the right a bit, because that's how they set up. But on moody songs like "I'm on Fire," I'll put the drums outside, and have the spotlight on Bruce as if he was standing alone with his guitar.

#### R-e/p (SB): Do you set up your mixes while working alone, without the artist or producer in the room?

**BC**: Yes, usually. Sometimes I will do complete mixes by myself. I've done some [mixes for] Australian bands where they send the tapes and stay down there. But usually I will set up the mix alone... Bruce would give me two or three hours to set up before he would come in.

R-e/p (ML): What kind of input do you like from an artist or producer? When he

or she comes in after you've set up your basic mix, what do you need to hear from them to help you finish up to everybody's satisfaction?

BC: [laughing] I'd like him to tell me it sounds perfect just the way it is!

# *R-e/p (ML): Let's assume they don't.* BC: I'd like them to say things like "The vocal should be more present or more up-front," or "The drums are too understated" — those kind of things. The obvious thing would be to say, "The vocal needs more echo, so why don't you put a $7\frac{1}{2}$ slap on it?" I'd rather they didn't do that; I'd rather they give me a description of the mood they want, because that leaves me some room to visualize it in my head and then go for it; possibly something more unusual.

# R-e/p (ML): Do you prefer to keep the producer away from the console?

BC: Usually, but once in a while somebody will have a specific move they want to do. I was working with Pat Metheny the other day and he heard something that I wasn't quite getting. I asked him to give it a shot and he got it right away. That's the great thing about computer automation.

But getting back to taking input from the artist on the mood, I was working with the Divynls on their record and after about three days they sat me down and said: "You're missing what we are all about. You're making the mixes too big, too broad, too high fidelity." I had just finished mixing Roxy Music, and I was into Bryan Ferry's big, wide, roomy sound with lots of delays; they told me they weren't into that. They warted their records to sound *small*, like a little spiky ball with sharp edges sticking out of it. I immediately understood what they meant.

I went back, listened again, and realized they were absolutely right! I was working so hard to make records sound big that I didn't think of going in the other direction. From then on I tuned



December 1984 🗆 R-e/p 57

# BOB CLEARMOUNTAIN

right into it: they wanted it to sound jagged, rough, and closed-in. I learned a lot from doing that. Sometimes records shouldn't sound big.

R-e/p (SB): Let's take a small detour here and talk about digital technology. I notice that the only album you've remixed digitally was the Bryan Adams' Cuts Like a Knife. Why did you mix to digital on that album?

BC: Very simple. Bryan was recovering from some surgery after we finished the tracks, so instead of mixing at Power Station we went to Le Studio in Canada, because he didn't want to be in New York. They didn't have a half-inch twotrack up there; instead they have a JVC [BP900] digital processor. Right after I did that, I mixed the Bowie Let's Dance album, and there were some things about the top-end on that which I preferred to Bryan's record.

# *R-e/p(SB)*: The Bowie album was mixed to half-inch analog?

BC: Yes, although there were other differences. The Bowie project was done entirely on the SSL, where Bryan's was recorded on a Neve and mixed on the SSL. The first thing I thought of [to explain the difference in sound quality] was the digital. But then the Compact Disc of Bryan's album sounds incredible; it sounded better than I ever thought the record had sounded, even when we were making it!

#### R-e/p (ML): Have you recorded any projects to digital multitrack?

BC: No, none at all, so I don't really have any opinion about it. My favorite medium is the one that is most reliable. Digital scares me a little bit, because I've heard stories about things just not coming back. So I'm just waiting for it to be perfected; waiting for a standard to be agreed upon.

#### R-e/p (ML): If the reliability factor for digital was the same as analog, would having 32 available tracks be an advantage?

BC: Probably, if I could be sure that it would work, and if I could edit on it, either electronically or by cutting the tape. I'd actually prefer electronic editing, but I can't see spending all that money for two machines when I can cut analog tape.

### R-e/p (ML): Do you do a lot of tape cutting on analog multitrack?

BC: It depends on the project. On Bryan Adams we did a lot; on Hall and Oates not quite as much, although we did have to cut some parts out just to shorten the songs.

# R-e/p (ML): And I assume you edit on two-track after the mix?


BC: Sometimes. For the Rolling Stones

Tattoo You album, because what we had was way too long, we ended up doing a lot of editing after the mix. The record was 26 or 27 minutes each side when we finished it; there were 11 songs on it. Mick said, "We've got to make it shorter," and I said, "Well, let's take off a song or two." He didn't want to do that, so we went in for about a week and a half, just cutting little pieces out. Mick would say, "Make this one shorter." So I'd go in and take some bits out, and say, "Do you want to listen to the edit?" "How much did you take out?" "About thirty seconds." "That's not enough. Go back and take out a minute."

# R-e/p (ML): Did you dub the mix first, and edit on the copy?

BC: No, this was the original master tape, but I kept all the pieces, all carefully logged.

*R-e/p (ML): Did you have to put some of the pieces back in?* BC: Yes, a few!



R-e/p (SB): I understand that you've been working with Mick Jagger recently. Can you say anything about that project?

BC: Yes, he's doing a solo album, with a couple different people producing. The ones I'm involved with have Nile Rodgers producing. I've only heard the one song I mixed, and it was fantastic. It was interesting to hear Mick singing with musicians other than with the Stones, although the particular track I mixed does have a "Stones-type" feel.

# *R-e/p* (SB): Who are the musicians playing on the project?

BC: A drummer named Anton Fig; Bernard Edwards from Chic on bass; G.E. Smith; Rob Sabino, who also was with Chic, on keyboards — a lot of Nile's guys.

R-e/p(SB): I notice that you are working more and more into the role of coproducer. How do you function when you're wearing another hat...with Hall and Oates, for example?

BC: Well, with Hall and Oates I'm more of a glorified engineer, because they really produce themselves. They take suggestions from a lot of people, like Arthur Baker and myself. Actually T-Bone Wolk, the bass player, deserves production credit as much as anybody because he did most of the arranging. My producing role is more a function of what I do with the sounds; the way I work them into the record.

A good example might be a song called "Some Things Are Better Left Unsaid," which is based on Daryl's guitar part, and he wanted to have some kind of interesting sound for it. I set up a hi-hat pattern with eighth notes on the Linn, then put his guitar through a gate and keyed it off the hi-hat. It pretty much turned the feel around, and he got right into it. It was probably the feel he had in mind, but he needed some help in getting it. It's things like that, where I'm not actually telling people to do this or do that.

But sometimes I'll do something with the sound that will give them an idea to do something else. I took all the ideas and made them work together, but all good engineers and good mixers do that.

R-e/p (ML): Maybe, but it can be a difficult role sometimes. Engineers can get frozen in the spotlight, so to speak, and don't want to take the responsibility. A good engineer has to step out sometimes to make things happen?

BC: Right. And I think Hall and Oates enjoyed working with me because, no matter what the situation was, I would never say, "No, that can't be done." I would always go after it. Sometimes it couldn't be done *exactly* the way they wanted it, but maybe I could get something close; there's always some way to get the idea on tape.

R-e/p (SB): Right now you're mixing for at least a half dozen artists, including Bruce Springsteen and Mick Jagger. How did you end up in this enviable position?

BC: I think they must pick up on work I'd done before. With the Stones, I'd done a mix for them on "Miss You," which originally was supposed to be just a dance mix. At that time I was doing a lot of dance mixes, and back then it was unusual for a rock band to want one. Because I had worked with Chic and Narada Michael Walden and other Atlantic projects - and Rolling Stones Records had distribution through Atlantic - the head of Rolling Stones Records, Earl McGrath, suggested they give it to me for the mix. They liked the dance mix so much they had me do the single.

#### R-e/p (SB): And Springsteen?

BC: That story goes back aways. I did an Ian Hunter album when the Power Station first opened; he was one of their first clients. Ian was friends with some people in a band I'd produced called Tuff Darts. He came in and played on some Tuff Darts tracks. He liked the studio, even though it had just opened and it was unfinished — there was no door, the floor was bare concrete, the walls were sheet rock because the wood hadn't been put up! He liked the feel of the studio, and I guess he liked what I did, because he came in to do his album, You're Never Alone with a Schizophrenic. Ian used the E Street Band on that project, and they loved the studio as well. The band went back to Bruce and said, "You should come over to this studio and check it out." He came over one night, did a couple tracks, and he loved it — Bruce recorded The River at Power Station. I worked with him for a couple weeks, but a conflict with a production project I was doing meant that another engineer, Neil Dorfsman, had to take it over to finish the album.

# *R-e/p (ML): Did you do any of the mix-ing on The River?*

BC: I did about 10 or 12 mixes for Bruce in the middle of the time they were recording — they recorded for about a year — and he kept one of them, "Hungry Heart." So we've known each other since then, and I guess he liked what I did. Actually, he heard Steve Van Zandt's album, which I had just finished right before he was ready to mix Born in the USA, and I guess he liked that, too. So he called me up, I mixed three sides, he listened to them and asked me to finish the album. That was a very well recorded record; Toby Scott did an excellent job.

R-e/p(ML): From your list of production credits, I see that you have experience with mixing for four somewhat different mediums: records, radio, video, and film. I'd like to talk about the technical side of the Stones movie, Let's Spend the Night Together, which obviously meant you were dealing with something very different from an album mix.

BC: The Stones movie was actually a lot of fun once the basic editing was done to conform the multitrack [tapes recorded live on location] to picture; that was done brilliantly by Bill Marino at Regent. [The interested reader is referred to Steve Barnett's excellent two-part article describing the application of multitrack audio production during the re-recording of the Stones movie, published in the December 1982 and February 1983 issues of R-e/p - Editor.]

Some of the edits were very tricky, because they did some crazy things. There are a couple places where the picture edit would turn the beat around. And there was one place where I had to repeat a section because half the band went to a bridge and the other half didn't, and then a bar later they all came together. I did a little offset with the [Audio Kinetics] Q. Lock, repeated the instrumental tracks, and took out the vocal.

R-e/p(ML): If I remember correctly, you prepared a multitrack "premix" that was used during re-recording of the film's soundtrack at Todd-AO in Hollywood. BC: Basically I gave them two options. I was mixing from one 24-track to another 24-track, so I was able to have some flexibility. I gave [the re-recording engi-

neers] five "behind-the-screen" tracks, because I couldn't get any perspective on the surround channel. Then I filled the other channels on the multitrack with individual instruments and vocals, all post-fader and post-EQ. So if they wanted to, they could turn down the five-channel mix, put all the other faders in a straight line, and they would have an adjustable, "automated" mix. The echoes were separate, and they could change speaker assignment if they wanted to. They told me they basically kept my five-channel mix and occasionally would add something, a little more vocal usually. [The six-track mix of Let's Spend the Night Together was rerecorded in the original "discrete" sixtrack Todd-AO format, which employs five full-range channels behind the screen. Currently, most six-track film mixes are mixed in the Dolby "baby boom" format, which only has left/center/right full-range channels; left-and right-center channels contain only bass information below 200 Hz - Editor.]


# *R-e/p (ML): You didn't go to the final re-recording session at Todd-AO?*

BC: I couldn't, because I was producing a second Garland Jeffreys album at the same time. Actually, to start with I didn't even know I was going to be working on the movie. I was mixing the live album [Still Life<sub>3</sub> when Mick Jagger casually mentioned, "Well, when you do the mix for the movie . . ." and I go, "What?" because I already had all these projects lined up for the rest of the year. But the fact that I'd done the live LP helped the movie mix go quicker, because I was familiar with all the songs. Of course mixing with five speakers behind the console is different than mixing with two. It sounds so cool, sitting behind these five Yamaha [NS-10] speakers, and there are so many different things you can do.

R-e/p (ML): Let's move on to another audio-visual medium, the HBO TV specials you've mixed for David Bowie and Hall and Oates. Did you mix those in stereo?

BC: Yes, because usually there would be an FM simulcast with the first showing. I mix those pretty much like a live album, although I'd watch the picture to accent certain things that appear on the screen — hopefully you have a final video edit to work from. Sometimes it's difficult if they're going to re-edit, as they did with the Bowie show. But with those projects the most important mix is the mono, so I brought in an old, cheap TV that was sitting around the Power Station, and ran the audio through that, after squashing it through an LA-2A [limiter] to simulate what [the TV stations] will do to it. I work to keep the stereo as compatible with the mono as possible, by not panning anything extremely and watching phase very carefully. ... continued overlea/ --

# Now, Controlling Room Acoustics Is As Easy as 1,2,3.



#### Introducing Soundex<sup>\*\*</sup> Acoustic Control Panels from Monster Cable<sup>®</sup>

# Engineered for controlling sound.

Soundex Acoustic Control Panels are a simple, attractive way to control unwanted room resonances and reverberation. Made from a special high density fiberglass mixture, Soundex is designed to attenuate sounds *linearly*... without creating peaks and dips in the frequency response or changes in phase that can "color" the sound. And Soundex is effective,

EX

SOUND

providing over 20 db of broadband sound attenuation. Each panel frame is sturdily constructed from a rigid plastic extrusion that is lightweight, sturdy, and will not warp. Covered in durable, fire retardant, designer fabrics. Soundex is easy on the eyes as well as the ears. Available in 3 easy to use

Available in 3 easy to us configurations:
Soundex 1 Wall Panels

- Soundex 1 Wall Fallels
   Soundex 2 Free Standing
- Isolation Panels

• Soundex 3 Hanging Panels Use one or all in combination for maximum flexibility in placement and effective-

Write or call us for prices and technical specifications.

ness. Concert hall, recording studio, or hotel lobby, Soundex works hard to control sound while being attractive and reasonably priced. Specify Soundex for your next job, its performance and good looks will surprise you and your client.



"When you're overdubbing, you're focused in on a specific performance — with the mix you want to step back and listen to the *whole* record."

But when it comes on TV it's gone through who knows how many compressors, and is usually noisier than hell because it's coming off a piece of videotape that was not made to record audio in the first place.

The Hall and Oates special wasn't bad but on Bowie's show they added applause and a lot of echo; I don't know why they did that, because there was plenty of echo to begin with. The Hall and Oates project was actually a remix, and I think one of the reasons Daryl didn't like the original mix was because of all the sleazy applause tracks added in later.

I enjoy doing them, but it scares me because I don't think I've done one yet where it came out the way I thought it should.

R-e/p(SB): I assume that you have more control with record projects because you work very closely with mastering engineer Bob Ludwig at Masterdisk. Will you lose that kind of control with Compact Disc mastering?

BC: No, because the final Sony 1610 masters used for the CD are done by Bob at Masterdisk. So anything we've done for the record is done for the CD, unless we decide differently. Bob is *very* conscientious about that. In fact, he was telling me that when he makes the digital master, he will sit there and watch the meters through the whole album once to see what kind of headroom he has, so that the loudest point in the record just touches the limit. That way he gets as much dynamic range on the CD as he can.

R-e/p(SB): Of course, you could get into trouble while mixing for "super-fi" home systems with that kind of dynamic range, because most people who listen to your mixes don't have them. Do you check your mixes on more conventional playback systems - Walkman-type portables, boom boxes, car stereos? BC: Yes, I try to. On this last Bryan Adams project, we had a couple of those little Aiwa speakers you use with a Walkman. We would run the mix onto a cassette, stick it in the Walkman, listen to it, and listen on headphones. The only thing I usually don't check it on is the big studio monitors, although every so often we'll turn them on just for a laugh!

R-e/p (ML): As Music Videos gain in popularity, some video directors are going back to the multitrack to add effects and dialog, and then remix for that medium. Is that an area that interests you?

BC: Sure. I'd love to be involved in it,

R-e/p 60 □ December 1984

though the film-sound mixers and effects guys have the experience, and already know all the tricks of the trade.

R-e/p(SB): But the video sound tracks of the songs you have mixed are basically

just straight dubs of your record mix? BC: Yes, up to now. But tomorrow night I'll be doing a mix of Hall and Oates' "Method of Modern Love" just for the video, because the director decided he wanted to accent something that happens in the track — it's just one small vocal move; the rest of the mix will be the same. Since it's all on the SSL with Total Recall, we'll just put on the floppy disk and it should all come out the same. We hope. There are problems with that — not with the SSL, but with outboard equipment.

### R-e/p (SB): What kind of problems?


BC: Because I'm doing all my mixing with SSL automation, I'm coming back to "fine tune" a lot of mixes. On the Bryan Adams album, for example, we remixed everything on the album at least once, and one song we remixed six times in three different SSL rooms, using Total Recall. The Total Recall system works amazingly well, especially if you're using the same specific board; if you're using a different board in another studio, there can be slight differences but it usually works fine.

The big differences come from the outboard equipment, and that's what can really get into trouble trying to reset levels to match a previous mix. So many of these companies don't have true unity gain settings. One digital delay has an input level on the front, and the output level is on the back. What are the manufacturers thinking? "Aha, this will get them! Let's put this on the back where they can't get to it." Down at Electric Lady I spent half the time crouched behind the rack, trying to make the input and output levels right. But who knows where they should be in relation to each other? They should have a unity gain switch, or an input and output control inversely proportional, so you can get the right level on your headroom meter, but still have the same level coming out.

# *R-e/p (ML)*: Why would you need input and output controls at all?

BC: You might if you want to optimize the signal-to-noise of that unit, or to add gain at the input.

R-e/p (ML): But don't most consoles have master send controls to let you trim the level to the outboard unit? BC: Right. All you really need is a +4 in



and +4 out. So why do they put these ambiguous level controls on? One DDL I use regularly is a \$10,000 device, with remarkable sound quality, and everything about it is fantastic - except for the inputs and outputs. It's a stereo device, and both outputs are ganged to one pot — two separate input levels but only one output level. It's crazy! They have numbers 1 to 8; what does that mean? I find that +4 is somewhere around 7. But then where do you set the output level? What's optimum? Why do they do this to us? How do you come back to a mix? You have to mark down that the knob was at "7-plus-a-little-bit." If they're going to have these controls, at least give us a switch to give us +4 in and +4 out!

With the complexity of the mixes I'm doing now, it can be very annoying dealing with these things time after time. With the outboard level problem, we have to put tone through every piece of outboard gear and line it up before we start, which takes an extra half hour.

#### *R-e/p(SB):* With all these new complexities, do you sometimes long for the simpler days, back when you first started in this industry?

**RP**: It sure was different! When I was working at Media Sound, I used to do projects with people like Al Martino and Englebert Humperdink. I'd line up all the faders, put the vocal about 20 dB louder, and add tons of echo — each song would be the same. When you got to the next song, you wouldn't even break down the board because the tracks were all in the same places. Times certainly have changed since those days.

# *R*·e/p(SB): Any plans for the immediate future?

BC: Yes, a vacation — even if only a short one. A day off every year or so would certainly be nice!

# Discover the recording consoles that keep the patchwork out of your creative work.

# Presenting the Ramsa<sup>®</sup>8-Group Consoles.

The WR-T820 and WR-T812. Both have an eight-group output section that'll give you the control you want over each track, through each phase of the production. With minimal repatching.

You can record and overdub through the eight-group output section. Or go directly out from the input modules. And with the WR-T820 the eight-group output sections have two outs. So the unit will effectively function as a 16-out console for 16-track recording.

Both consoles have separate inputs for mike, line and tape to let you mix whatever vocal, instrument or tape track you want.

And if you want to isolate any part of the mix, just hit

the stereo-in-place solo switch. And the tracks you want will come up in stereo.

The tape monitoring section allows you to mix both tape and live tracks simultaneously. Effectively increasing the number of inputs for overdubbing.

You'll also find both have a powerful three-band EQ with sweepable frequency to give you greater precision.

And to help you keep an eye on everything, you've got the option of either an 8- or 16-section LED meter pridge.

So if you'd rather spend more time making music and less time making patches, discover the recording consoles that'll make the most of your time. And your money. The Ramsa WR-T820 and WR-T812.



Please send me more information about the Ramsa™ WR-T820. and WR-T812

PLEASE PRINT

Zin

Name.


Address.

City\_

Phone (

Return Coupon To: Panasonic Industrial Company, Professional Audio Systems, One Panasonic Way, Secaucus, N.J. 07094.

State



# SOUND-SYSTEM INSTALLATION FOR THE SUMMER OLYMPIC GAMES **Panasonic RAMSA Sound-Reinforcement** Systems Installed and Operated by dB Sound

ound-reinforcement systems come in all shapes and sizes. When an Event Coordinator casts a roving eye on the wide variety of audio hardware available on today's sound reinforcement scene, it can look like a jungle out there. What gear should be specified? How does it get to the site? Who will operate it?

The 1984 Summer Olympic Games. held at various venues within the greater Los Angeles area during July and August of last year, presented a formidable challenge to the sound reinforcement community: International broadcast feeds, a plethora of portable spectator and pressinterview sound systems, and a new, permanently-installed sound system for the 90,000-seat Los Angeles Memorial Coliseum were all part of the equation.

In an effort to obtain a single-source supplier for all its sound reinforcement needs, the Los Angeles Olympic Organizing Committee put forth a

# by David Scheirman

request for bids to various soundsystem manufacturers. The Los Angeles-based consulting firm of Smith, Fause & Associates was hired to survey the various sound system requirements, and assemble bid specifications. Nearly a year before the Olympic Games actually took place, Panasonic Industrial Company's Professional Audio Systems Division had been chosen to supply its RAMSA product line.

"Perhaps the single greatest concern of the LAOOC," explains Tom Bensen, marketing manager for Panasonic's RAMSA New Technology Product Group, was that a broadbased equipment supplier with a proven track record be named the single-source supplier for sound reinforcement needs. The RAMSA gear had proven itself in heavy-duty use for special events such as the 1982 World's Fair. And the company's ability to supply everything from microphones to loudspeakers, including the super-directional horns necessary for the Coliseum sound system, gave us an edge.

Even the largest manufacturing firms often do not maintain staff personnel to set up and operate their product lines in actual-use situations. dB Sound, Inc. of Des Plaines, Illinois, was chosen by Panasonic as the subcontractor best suited for system packaging, installation and operations. Perhaps best known as a supplier and operator of high-level sound reinforcement systems for touring use, dB Sound was able to draw upon such resources as an in-house case and cabinet manufacturing company, and access to a wide variety of support equipment lines through a separate division for retail sales, known as Music Dealer Service.

"We have had a tremendous amount of experience dealing with outdoor festivals and multiple-stage setups,'


# OUR NEW BABY

Announcing the arrival of the MTR-90's little brother; Otari's one inch, 16 channel MX-70. A multitrack mastering recorder that lets you do virtually anything you want to do in audio, affordably.

The MX-70, specifically designed for multitrack recording, derives its features from our experience with MTR-90 customers and their applications. For example, the "70's" microprocessor controlled constant tension transport is ideal for use with SMPTE time code-based video editing systems, machine controllers, and synchronizers. Its "3-way" design (1 inch 16 track; 1 inch 8 track, and ½ inch 8 track) allows conversion right in the studio, so if need be, each session could be done on a different format. And as your needs change, this machine will stayowith you all the way up to 16 tracks-you won't be left behind as your business grows.

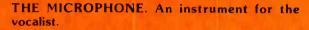
The new MX-70 for Recording Studio, Audio Post Production, and Broadcast Production. You can see why we're so proud of our new baby. We know you will be too. From Otari: The Technology You Can Trust. Otari Corporation/recording, 2 Davis Drive, Belmont, CA 94002, 415/592-8311, Telex: 910-376-4890.







"Singing is what I do. The Peavey HD-40 allows our audiences to hear the vocals just as we originate them on stage . . . Also very little outboard equalization is needed with the HD-40."



Any performer who is serious about delivering vocals to the audience must work his microphone just as a musician masters an instrument. The microphone should reproduce the vocals accurately and must have good "gain-before-feedback" for concert situations.

The Peavey Celebrity Series Microphones are designed to have everything...except competition. We invite comparison of our microphones with other cardioid microphones. You'll see why we feel that in terms of performance, features, and price, there is no competition. Just ask Gary Morris.

Gary will be playing the lead male role (opposite Linda Ronstadt) in the New York Shakespeare Festival production of "La Boheme". Catch him at this event or in concert in your area soon.

(For detailed information on Peavey Celebrity Series Microphones, send \$1.00 to Dept. Celebrity, Peavey Electronics Corporation, 711 A Street, Meridian, MS 39301.)



PEAVEY ELECTRONICS CORPORATION 711 A Street / Meridian, MS 39301 / U.S.A. Telephone: (601) 483-5365 Telex: 504115 e1984

# SOUND FOR THE OLYMPICS

confides dB sound owner/partner, Bruce Gordon. "We were very much aware of the potential problems associated with setting up and operating a group of sound systems in many different environments, with a tight schedule to work with. Our expertise in this area made us a good choice to deal with the actual setup and operations of the systems. As it turned out though, the advance packaging and system preparation took much more time and energy than actually servicing the events."

To keep in touch with the rapidly changing system specifications prior to the Games, dB Sound set up a 3,500 square-foot office and shop in centrally located Hawthorne, California. Jim Ash was appointed director of the new dB/West operation in the fall of 1983.

"In the beginning, things were very vague, just ideas with no form," Ash notes. "On the second Wednesday of every month, starting in July '83, there was a status meeting during which the LAOOC would take a look at how the 'final plan' was doing. The only problem was that the 'final plan' kept changing! We realized early on that if this whole project was run from the corporate level, it could be in trouble when the deadline came around. So we decided to take the ball and run with it."

dB Sound assumed responsibility for the assembly and operation of 39 temporary sound systems, for use in at least 24 different venues during the Summer Olympics. Spectator sound systems were required wherever public groups were assembled to watch the various competitions, plus athlete call-up systems for use in paging competing athletes from the practice areas. In addition, 26 press-interview systems were left set up in each press room at the different sites.

A total of 930 speakers, 250 microphones, 215 amplifiers and 57 mixing consoles were included on RAMSA's equipment supply list for these systems. In addition, ancillary gear such as cassette decks, turntables and equalizers were provided. The bulk of this latter equipment came from Panasonic's Technics Division.

The system-use period stretched from July 27 to August 12, when final closing ceremonies were held at Los Angeles Memorial Coliseum. Event sites stretched from Malibu Beach, northwest of Los Angeles, to Fairbanks Ranch in San Diego County.

"Once the two main installed systems [at the Los Angeles Memorial Coliseum and East L.A. College] were



Figure 1: dB Sound crew installing Panasonic WU-566/2 driver on WU-5948 long throw horn for L.A. Coliseum main speaker cluster.

in and operating, and the smaller portable system packages put together, the project became an exercise in logistics," notes dB's Jim Ash. "With everything pretty well set up ahead of time on paper, we were able to determine what our transportation, communications and personnel needs were. Each system and each site had its own special needs. It was up to us to assemble equipment racks with patchbays to suit each system."

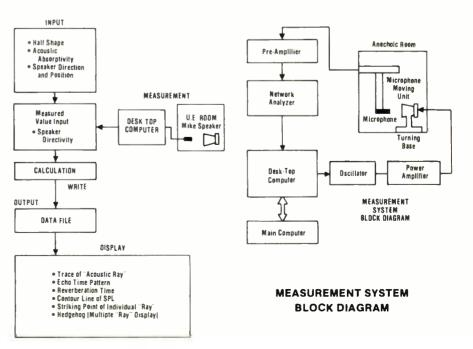
#### Sound System for Los Angeles Memorial Coliseum

By far the most complex soundreinforcement system used during the 1984 Summer Olympics was the dualsource, permanently-installed cluster system designed for the L.A. Memorial Coliseum. Designed with the help of a VAXII/780 main-frame computer manufactured by Digital Electric Corporation, the Coliseum system featured RAMSA's new WU-S948 super-directional long-throw horn (Figure 1).

The concept of hall computer simulation developed by Acoustic Research Laboratories of Matsushita Electric Industrial Co., Ltd., is based on an "acoustic ray" method, which reportedly offers the advance calculation of sound-source effects on acoustical spaces. Input data may be weighted according to the directivity factor of various loudspeakers, as shown in the block diagram, Figure 2.

Chief system engineer Kimio Takei, of Matsushita's Audio/Video Division, supervised the installation and setup of the Coliseum system, which featured 16 WU-S948P horns, 12 WU-S968P twin-Bessel horns (Figure 3), and 24 RAMSA WU-S907/8WP 15inch waterproofed bass loudspeakers. Twin loudspeaker housings, measur-

Figure 2: Block Diagram of Acoustic Ray Method to Calculate Overall Directivity and Coverage of Sound System Components Specified for Summer Olympics. (Taken from "Technical Report of Sound Pressure Distribution by Computer Simulation for the Los Angleles Coliseum," by Katsuaki Satoh, chief engineer, Acoustic Research Labs, Matsushita Electronics Industrial Co. Ltd.)



# SOUND FOR THE OLYMPICS

ing 15- by 15-foot contained the loudspeaker arrays, which were powered by 30 RAMSA WP-9210 dual 200W amplifiers (Figure 4). Model WZ-9320 equalizers and WZ-9420 electronic crossovers also were installed in the system.

dB Sound's Jim Matheson headed the installation team for the Coliseum. Overall system performance parameters were met, the engineer reports, including the requirement that a sound pressure level of at least 91 dB be measurable at the back rim of the Coliseum, approximately 1,200 feet from the sound source.

The system's front-end includes a RAMSA WR0-8616 mixing console. One of this product's unique features is a six-channel remote start/stop control section for program materials using turntables or tape cartridge machines.

(One important note: the LAOOC let the audio services contract for Opening and Closing Ceremonies at Los Angeles Memorial Coliseum to Estrin Associates, Inc. Subcontractors Best Audio and Stanal Sound provided equipment and technicians for just these two events.)

#### East Los Angeles College

A second, permanently-installed sound system that was left behind once the Olympic Games had concluded is at East L.A. College's outdoor stadium (Figure 5). Here, twin speaker towers flank the large scoreboard at Weingart Stadium.

"At first, we thought there would be a neighborhood noise level problem," Ash recalls. "The stadium is very close to the adjacent residential area. And the speaker system that we put in there is capable of producing truly 'rock-and-roll' sound pressure levels.




Figure 3: The Coliseum system comprised 16 Panasonic WU-S948P horns, 12 WU-S968P twin-Bessel horns, and 24 RAMSA WU-S907/8WP 15-inch waterproofed loudspeakers.

It serves only 25,000 persons, compared to the L.A. Coliseum's 90,000 seats, yet it has approximately twothirds the number of bass transducers.

"That system is going to serve the college well for years to come, no matter what type of program material they throw at it. As it turns out, many of the area residents actually enjoy being able to hear the college's athletic events, which are all held during the daytime hours. So that system's longthrow capabilities do not present a problem."

The East L.A. College system features a RAMSA WR-8112 mixing console that is housed in a control room overlooking the playing field (Figure 6).

#### Santa Anita Race Track

The only hanging system to be used at any Olympic Games site was suspended from a steel basket at the Santa Anita Race Track . . . and then not used!

"We flew the cluster at a central point in that facility," Ash continues. "Right from the start, it turned out to be a problem because the broadcast commentators were positioned directly underneath the speaker platform. This meant, of course, that there was a bleed-through of spectator-area announcements into the on-the-air microphones. That was not acceptable.

"At first we tried re-equalizing the system, and turning down most of the low-frequency components. Ultimately, a set of separate perimeter speaker units was required to solve the problem."

Equestrian events were held at this world-class thoroughbred horse racing facility. The temporary sound reinforcement system added for the Olympic events serviced spectator crowds numbering in excess of 50,000.

Figure 4 (left): Power for the L.A. Memorial Coliseum loudspeaker arrays was provided by 30 RAMSA WP-9210 dual 200W amplifiers.

Figure 5: (right): At the East Los Angeles College towers were located either side of the Weingart Stadium's large scoreboard.





R-e/p 66.□ December 1984

# WE FIRED OUR AD AGENCY BECAUSE THEY COULDN'T DESCRIBE TURBOSOUND WITHOUT THE USUAL HYPERBOLE.

Advertising's not our business, but we assumed that something as unique as Turbosound should practically describe itself. Our agency kept telling us to "stress the benefits, not the features," but the printed page has a way of reducing those benefits to the same glowing terms everyone uses in speaker advertisements. Those worn-out superlatives reduced Turbosound to just another version of the over-processed, two-dimensional "PA sound" concertgoers have been enduring for the last decade. That it most definitely is not, as you know if you've heard Turbosound. For those who haven't, we offer the following mildly technical exposition of our unique solutions to the problems inherent in typical speaker designs.

Conventional wisdom considers enclosure design to be the art of compromise, but trade-offs never produce artistic or technical excellence. Our refusal to accept the usual limitations is one reason Turbosound is different by design.

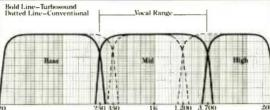
# The TurboMid™ Device

Typical PA systems compromise the

integrity of the midrange, dividing it between a cone speaker and a horn-loaded compression driver. The "seam" between two types of sound source causes coloration and phasing problems, too high a price for the increase in projection and efficiency. The patented Turbo-Mid device, a new method of horn-loading, allows our proprietary 10" speaker to reproduce the full midrange from 250 Hz to 3700 Hz. It projects vocals, piano, guitar, snare drums, etc., all the way to the back row, with clarity and presence. The high frequency driver also performs better thanks to TurboMid, because it no longer strains to cover the upper midrange.

#### The TurboBass<sup>™</sup> Device

Conventional 'bass bins' rely on enclosure volume (typically over 20 cubic feet), mouth area and path length to generate adequate low frequency energy. They require compromises between system size and weight, efficiency and bass response, cone diameter and transient



response. The muddy, undefined sound produced by those bulky, heavy stacks blunts the impact of kick drums, bass guitar, synths, etc.

Our solution is the patented Turbo-Bass device, a partial horn-loading technique which pressurizes both sides of the speaker cone. It enables our TMS-4 full range enclosure, for example, to develop a peak SPL of 132 dB at 45 Hz in a *total* enclosure volume of only 14<sup>3</sup>/<sub>4</sub> cubic feet. The uncompromised accuracy and physical punch of Turbosound's low end make a difference you can feel as well as hear.

#### TMS Series Full Range Enclosures TurboBass and TurboMid devices


work with high frequency assemblies as a unified system in our TMS Series enclosures, producing a phasecoherent, amplitude-aligned waveform without the limitations in dynamic range imposed by compensation electronics and "special" processors. Our uncompromising approach to materials and design has made Turbosound the choice of leading industry professionals

around the world; from Bowie to the BBC, from Culture Club on tour to a permanent installation in Carnegie Hall. Because, in the hands of a knowledgeable sound reinforcement professional. Turbosound transmits the energy and

excitement created on stage to every seat in the house.

#### **Back To Square One**

Conveying the realism and dimensionality of Turbosound with a vocabulary already debased by extravagant advertising claims really is an impossible job. We can only suggest that you audition Turbosound in concert, or call us for the name of your nearest dealer. We know you'll *feel* the difference you're hearing. And if you find the way to put it into words, please let us know.



# Turbosound

Turbosound, Inc. 611 Broadway #841. New York. New York 10012 (212) 460-9940 Telex 960127 Turbosound Sales Ltd. 202-208 New North Road. London N1 7BL (01) 226-3840 Telex 8812703

# SOUND FOR THE OLYMPICS

University of Southern California

A spectator area holding 11,000 persons for the new Olympic swimming pool and diving well, built on the USC Campus for the 1984 Games, was served with a temporary system (Figure 7).

"The synchronized swimming event required some real problem-solving.' Ash says. "Kenny Landis actually had to do a lot of jumping into the water himself when that system was being set up, since digital delay units were required to compensate for the distance between the spectator speaker system and the pool, for instance. And then you take into account the fact that sound travels faster underwater than it does in the open air ... it took a lot of pre-event adjusting to get that one right. We even brought in a synchronized swimming team to make sure that it would be right for the actual competition.'

Separate portable systems were provided for the swimming and diving areas, and comprised RAMSA WS-100 loudspeaker units perched on folding tripods (Figure 8).

#### Fairbanks Ranch

Perhaps the most difficult system to set up in a short amount of time served the equestrian endurance events, held at Fairbanks Ranch in San Diego County. Here, a delay in grounds preparation on the far-flung golf course cut a scheduled three-day setup time to less than 24 hours.

"An amazing amount of preplanning was done down there," Ash



Figure 6: Sound mixing duties at the East L.A. College were handled by a RAMSA WR-8112 console located in a control room that overlooked the playing field.

confides. "The horses never actually got onto the fairways, so there wasn't much sod camage. However, the various crowd locations required a large number of separate loudspeaker horns mounted on poles, all strung together on a 70-volt [distribution] line."

dB project manager Bruce Gordon recalls that the uneven terrain prevented the use of the planned pickup trucks for system installation. "When they finally let us in there, we had so little time left that we commandeered two front-loaders with balloon tires, and worked with two, three-man crews, racing to get all of the 80 paging horns up. We had to siphon fuel, hot-wire the things ... you name it. The system was put up and taken down in time, and we didn't go over budget. It took miles of cable, though!"

#### Lake Casitas

Rowing and canoeing events were held at Lake Casitas in Ventura County, 80 miles northwest of Los Angeles, where the approximate seating capacity in the spectator area totalled 10,000 persons (Figure 9).

"Here, we had some unique problems to solve," says Ash. "We had a separate system for the spectators, and one for the athletes' call-up area. The athletes wanted to hear the general commentary, in addition to being able to receive paging calls. You also had a system at the judging tower and the finish tower ... and a 2,000 kilometer distance between the two!"

A special transmitter designed specifically for the events by Motorola was carried aboard the ABC network boat, and the commentators' dialog

Figure 8: Olympics gold-medal winner Greg Louganis catches results at the USC pool beside WS-100 tripod-mounted loudspeaker.




Figure 7: Temporary sound mixing for the swimming competitions held at the new USC pool and diving well comprised a pair of RAMSA consoles and outboard equipment.



R-e/p 68 
December 1984

# STUDIO JUALITY BUILTIN

Pictures below is the Innuez MSP1900, GE1502, and the GE3101

ATTA

A Special Thanks to KAJEM STUDIOS of Gladwyne, PA

For a full color catalog send \$2.00 to: Tama, dept. REP • P.O. Box 886, Bensalem, PA 19020 • 17421 "B" East Gale Ave., City of Industry, CA 91748 P.O. Box 2009, Idaho Falls, ID 83403 • In Canada: 6969 Trans Canada Highway, Suite 105, St.-Laurent, Quebec, Canada H4T1V8

# SOUND FOR THE OLYMPICS

offered as an input signal to the athletes' sound system via a receiver. "Provision was also made for the boat to be able to flip a switch," Ash recalls, "and be in communication with the judging tower over their walkietalkies, then flip back to broadcast mode. The sound reinforcement systems only heard the actual commentary."

#### El Dorado Park

Archery events were held in El Dorado East Regional Park in Long Beach, an 800-acre recreational area that includes an archery range built in 1972, and the only one of its kind in Southern California.

"This was one example of our crews having to take the blueprinted plans of a site and making on-site decisions of changes," Ash notes. "The drawings that we had depicted speaker locations at three different ranges... 30-meter lines, and so on. When we actually got there, it turned out that what they needed *were* three separate system operations, but *not* different systems on the different ranges. They needed to address the competing archers at the firing line, address the spectators, and also do an athlete call to the ready area. And the competition area was divided into men's and women's groups.

"One console was able to address various speaker zones: panpot to the left, you were talking to the men's area; panpot to the right, you addressed the women; and the monitor outputs bus accessed the 8,000-seat spectator area.

"This was just one of many instances where we were able to cut down on the number of actual system components required by doing a little signal routing. But it usually evened out, because other sites sometimes required more gear than was bargained for originally."

#### Long Beach Arena

Some event sites, including the Long Beach Arena, were already wellequipped with permanent sound systems and operating personnel. "For these sites, not much was necessary but to drop off the press feed system, which included microphones, WS-11U speakers on tripods, a WP-9210 amplifier, and a WR-130 mixer, and then check occasionally to make sure that everything was functioning correctly. Credit should really go to Joel Marx of the LAOOC's Audio-visual division, who kept track of a tremendous amount of the smaller gear at many

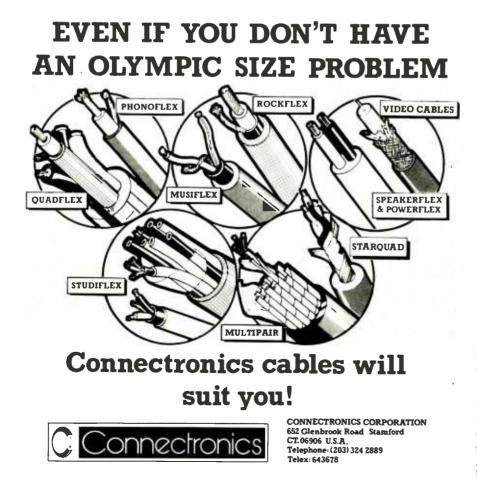




Figure 9: Panasonic long-throw horns were used at Lake Casitas to cover the 10,000-capacity spectator area for canoeing and events.

venues," Ash confides.

#### Pepperdine University

Water Polo events held at Pepperdine University's Raleigh Runnels Memorial Pool were viewed by 5,000 persons in an outdoor setting, where a roof-mounted loudspeaker system addressed the site (Figure 10).

"At this site, we were asked to allow the commentators himself to run the sound reinforcement system also," explains Ash. "The television people did not want to see another technician on-camera because of limited space at the console area. This did happen occasionally... but, as a general rule, commentators are well-versed in audio operating techniques. And we had a man only 10 feet away from the controls at all times that the system was in use."

### And Afterwards . . . Cable Mountain

What do you do with the miles of Connectronics and Belden microphone and speaker cable left over from a series of events such as the Olympic Games?

"All told, we probably used 25,000 feet of Belden mike cable, and 20,000 feet of 12-gauge zip cord," Ash recalls. "Just in the various types of speaker cabling, we ended up with over nine miles' worth.

"As each system was taken down for the last time, it was all brought back to the shop. System components were boxed up and loaded into a semitrailer for shipment back to RAMSA. All of the cable, though, went into a huge pile to await cleaning and sort-

# How portant is le

The ability of a microphone to reproduce transients without smearing is directly proportional to the uniformity of its phase response. Yet, few manufacturers measure the phase performance of their microphones, and fewer still publish these data.

Bruel & Kjaer designed its 4000 series to exhibit uniform phase response across the entire audio spectrum not only on-axis but off-axis. These phase response characteristics are matched within 10° (5° on some models) to assure a stable, undistorted image when you work in stereo. And we publish them in our brochure so you know what you're getting before you purchase.

If you like to read response curves, request our literature. If you like to hear clean transients, call us for a demonstration of B&K 4000 series microphones in your space.



 1843
 185 Forest Street, Marlborough, Massachusetts 01752 ● (617) 481-7000 ● TWX 710-347-1187

 Regional offices:
 MA 617-481-7000 ext 139, NJ-201-526-2284, MD-301-948-0494
 GA-404-951-0115, MI-313-522-8600
 IL 312-358-7582, TX-713-645-0167, CA-714-978-8066, CA-415-574-8100



# A triumph of engineering forethough: and attention to detail.

The WESTAR is a 24 mixing bus, in-line, dual path, multi-function recording/post-production console teaturing:

- A modular frame assembled to 20, 28, 36, 44, 52 or more inputs, and easily expandable.
- Plug-in interchangeable preamplifiers differential or transformer, with single or dual inputs.
- A choice of plug in interchangeable equalizers — 4-band, switched frequencies; 4-band, fully parametric; or 10-band graphic EQ.
- A plug-in VCA card, with choice of VCA.
- An interchanceable fader system audio fader, VCA fader, or an automated fader using the Q.E.W. Intelligent Digitat Fader module.

WESTAR — world class, yet affordable; the rechnology of tomorrow can be yours today.



# INTERNATIONAL HEADQUARTERS

225 Parksido Drivo, San Fernando, CA 91340 U.S.A. Telephone: 818-898-2341 — Telex: 662446

# QUAD EIGHT/WESTREX, LTD.

1 Fairway Drive, Greenford, MIDDX UB6 8FW U.K. Selephone: (01) 578-0957 Felex: 923003



ing out after the events. The shop crew started calling it 'Cable Mountain' once the pile became about shoulder-high."

Some system components were sold to regional customers after the Games, Ash says. "Several of the school audiovisual departments were sufficiently impressed with the RAMSA mixers that we have seen additional retail sales as a result of using the temporary sound systems at those sites. However, probably the most positive aspect of our involvement with the Games has been the permanent establishment of a West Coast office. dB also now has a new division to handle the design and installation of commercial sound systems. And we have proven that the company has an ability to service world-class special events. There has already been discussion concerning the provision of consulting services for the 1988 Olympic Games to be held in Korea."

#### Logical Overview

dB Sound maintained 22 salaried technicians for the Olympic Games sound reinforcement project, a figure that included seven "key" people who acted as crew chiefs and supervisors. An informal local labor pool was relied on to some extent, but a majority of the work force were prior dB employees.

"We had a standby system operator on line for every single event," notes Ash. "Paul Brin took charge of 'Control Central'... he made telephone calls to check on prompt arrival of the crews at the sites. There were so many variables to keep track of, such as freeway traffic and schedule changes, that we made sure to have a backup crew ready at every venue."

Crew accommodations were varied: motel rooms were rented in San Diego County for the Fairbanks Ranch installation; crew members for the system at Lake Casitas relied on a rented motorhome parked in a campground space; while the majority of the events were serviceable from the Los Angeles area.

Due to the staggered scheduling of events at various sites, system installations did not all occur simultaneously. "We were able to take down one system, sort everything out, and then use the same crew and gear to meet another deadline in many instances," Ash recalls. "We relied on two trucks, three station wagons, and a van to cart the gear around. Only once did we have to schedule a rented Ryder truck."

Communications became the most important part of the operation. "We




Figure 10: Roof-mounted RAMSA loudspeaker clusters at Pepperdine University's Raleigh Runnels Memorial Pool, where 5,000 spectators attended Olympics water polo events. The sound system was operated by the event commentators.

used Motorola pagers with alphanumeric displays," the engineer advises. "Messages were passed back and forth between our key people in that fashion. Every person involved in the project called into the central office every day, and the people who had to get up at 5:00 a.m. sometimes were given wake-up calls from the office."

#### Lessons for the Future

"One thing that really helps a complex project like this is an accurate set of drawings showing the running of various system lines," Ash advises. "At one event site, you would have telephone people. There would be AC



#### SOUND FOR THE OLYMPICS

power distribution runs... there were network television people, temporary lighting systems, and everything else you can think of. Where trenching was involved for the laying of speaker cable, there were always these other groups of people and their needs to consider. A master line plan, perhaps with transparency overlays for the various systems, is very helpful on a project of this magnitude." Ash also counsels that negotiating and mediating skills are important ones to have for such a project. "The politics of dealing with so many different production entities could be the topic of a whole book in itself," he laughs! "Having your company's needs met, and still respecting the requirements of others, is all part of the whole project's success. As it was, we were fortunate to have gear to work with that did not break down, and people to offer as operating crews who are used to working in stressful situations. It turned out very well."

dB Sound's Bruce Gordon concurs: "If we had to do it all over again, more advance planning details would have helped. But when those details don't even exist until we actually sit down and figure them out, it just comes down to relying on your instincts and past experiences.

"Security, of course, was a prime consideration. Even though we were taking expensive hardware in and out of 23 separate sporting event sites, three athletes' housing villages, and a number of training sites, our only equipment loss turned out to be four microphones and four casette decks. We feel that the sound reinforcement aspects of the Olympic Games was a complete success."



BROADCAST AUDIO DISTRIBUTION FOR THE SUMMER OLYMPICS ABC's Domestic and International Feeds with Digital Multiplex Distribution Techniques and Automated Digital Delay Lines to Ensure Correct Audio/Video Synchronization by Douglas Howland, consulting editor



© 1960 L A Olympic

n late 1979, ABC signed an agreement with the Los Angeles Olympic Organization Committee and the International Olympics Committee for the exclusive television rights to the Summer '84 Los Angeles Games. In addition to obtaining the domestic TV rights to broadcast Games coverage in the U.S., ABC accepted the responsibility to become the Host Coordinating Broadcaster for the event, and to supply any broadcaster with International television coverage of the Summer Olympics. The basic feed included comprehensive coverage of events at all the performance venues, live or in summary form, totalling more than 1,300 hours of programming. ABC contracted to supply all circuits, facilities, equipment and personnel needed to produce this basic feed from each venue, and relay it to the various World Broadcasters.

A plan was developed in 1980 which, in its basic lines, included the decision to provide an International Broadcast Center (IBC) in Hollywood for World Broadcaster operation, and separate from ABC's domestic unilateral operation based at ABC's Television Center. At each venue, ABC produced at least one World Feed for non-biased International TV coverage, as shown in the accompanying block diagram. Audio and video from the World Feed was transmitted to the IBC, where each individual world broadcaster could create a complete program either live, edited, or pre-recorded, for distribution to R-e/p 74 D December 1984

its home country.

Broadcast circuits also carried the World Feed from the IBC to the Unilateral Broadcast Center (UBC) for use by ABC. In addition to and separate from the World Feed mobile production truck(s), at most venues ABC provided one or more additional truck for domestic broadcast production. The domestic feed could sample elements of programming from the World Feed truck(s), along with the origination of additional audio and video material. This feed, which comprised two channels of audio - channel #1 as mixed audio and channel #2 as "natural sound" - was routed directly to the UBC, where producers could choose between the two feeds from all sources and create a program for the American audience.

At smaller venues, ABC relied on a local announcer to comment on the event as seen by World Feed cameras. Announcer audio routed directly to the UBC, while the World Feed video looped through the IBC on its way to the UBC. A second video line taken direct from the venue to the UBC allowed an ABC commentator at the venue to go on-tube for the American audience. If the event became more active, however, ABC could have dispatched an additional crew and equipment to feed increased domestic coverage down this second video circuit.

ABC designed, supplied, installed and maintained the IBC technical facilities requested by the world broadcasters. Each one of these facilities was tailored to satisfy individual broadcaster's requirements, although outside broadcasters could also provide part or all of the equipment and services to themselves.

The major technical segments of the IBC complex were divided into four areas: Telco Program operations; Distribution-Synchronization; Transmission Control; and the individual broadcasters' facilities. All program circuits entering or leaving the IBC passed through the telephone company terminating and interfacing equipment, a system that made extensive use of digital fiber-optic, microwave, and satellite circuits, the type of circuit for each event being determined by the venue location and its distance to the Broadcast Center. Next, the incoming audio and video circuits entered the Distribution Center where signals were terminated, routed, synchronized to a master signal reference. monitored and amplified for distribution to each broadcast studio and edit suite. Transmission Control provided the necessary interface between the IBC broadcasters' facilities and the outside world.


To provide foreign-language coverage to the varied audience around the world, commentator positions were provided at each venue to all those requesting such service: over 400 positions were located throughout the many venues. A commentator control unit was custom designed and installed at each position to allow two announcers to function either independently or simultaneously, two dual headsets with noise-cancelling microphones being provided.

Commentators could blend with their audio feeds the natural sound of the event as background. Program feeds were taken directly to the IBC for subsequent routing and distribution. A separate feed of natural sound was also made available to producers at the IBC, where it could be added to the voice reports for added crowd excitement, for example, or subtracted (via phase reversal and cancellation) for increased voice clarity. In addition, talkback to the studio was provided for each commentator, along with a status indicator for "standby" and "ready" condition.

The commentator control unit enabled the various announcers to selectively mix the following monitor sources into the right earphone: Guide 1 or 2; Public address; International Sound (natural event sound); Studio talkback; and Local cue. In the left earphone, the commentator will monitor foldback, local cue, and technical talkback.

#### Stereo Digital Audio Distribution System

In 1979, when ABC began construction of a new technical facility at its television center in Hollywood, the network was also involved in negotiations for Olympic broadcast rights. As a result the decision was made to build a plant capable of fulfilling the complex needs of such a project. The



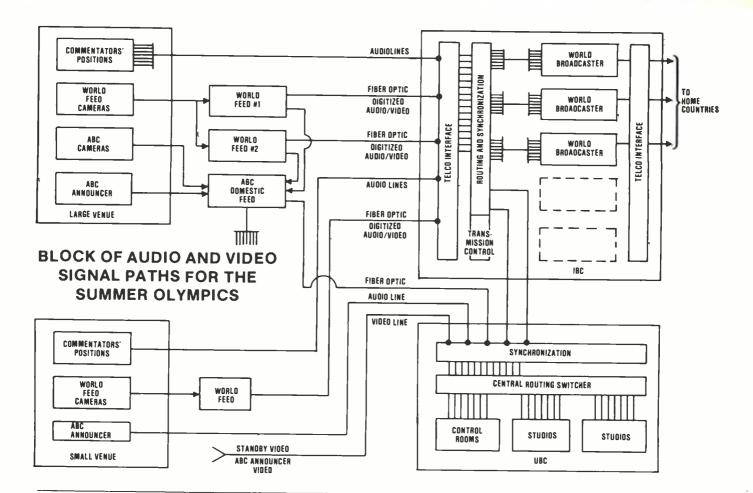
Main Control Room utilized by ABC Television for live and pre-recorded coverage of 1984 Summer Olympic Games.

first concern for audio was that the entire operation be stereo-capable for whatever method of distribution was to be selected. Also, a system was needed to route other audio material with the stereo audio feeds, such as second language programming, timecode signals or program cues.

Grass Valley Group developed a new

custom-designed unit for ABC, the Model 3280 Digital Multiplexer, which enables four audio channels to be routed down a single coaxial cable; each audio source, VTR, production studio, etc., is equipped with an encoding multiplexer, while each destination is fitted with a demultiplexer. The Model 3280 uses 12-bit digitization,







#### BROADCAST AUDIO DISTRIBUTION FOR SUMMER OLYMPICS

with an additional four bits available for compansion. The result is a device that functions and performs like a 19- or 20-bit system, providing a reported dynamic range in excess of 120 dB. Signals passing around ABC's broadcast center are routed through the second bus of a 192-by-128 video routing switcher that can operate as either audio-follow-video, or in the "breakaway" mode to allow independent control. Currently, the four audio channels are assigned by ABC to carry two program channels for stereo, a timecode feed, and the fourth as a "spare," or undefined purpose.

According to ABC's Dave Elliot, general manager of UBC operations/engineering, the benefits of such a digital system are many. First, a single coaxial cable does the job of four individual shielded pairs, with a resultant saving in cable and labor costs throughout a system this large. Second, crosstalk and noise are virtually eliminated. Also, the system is much more adaptive to change: A circuit that once carried four channels of audio could easily be assigned in the future to handle a video signal.

Since a great number of commentator units and program circuits were in use at numerous venues, a means of quickly identifying program circuits and announce positions was considered necessary. An



inexpensive cassette player and endlessloop cassette enabled each individual program line to be identified by its own "personal" voice. At the end of an event, a switch was toggled from the "operate" position to "ID."

A major concern for Olympics' coverage was to ensure that the video and audio signals were synchronized in time. "While people will accept psychologically seeing the puff of smoke from the starting pistol, and then hearing the shot a little bit later, the mind gets really upset when they hear the shot before they see the puff," confides Chris Cookson, director of ABC's Olympic Centers.

Video delays can be caused by insertion of frame synchronizers and time base correctors into the signal path between a remote site and the broadcast center. (Such devices are necessary to ensure that all the frames of a remote video signal start at the same time as the house reference, to prevent picture shifts and rolls when switching between various in- and out-ofhouse signals. Also, differences in audio and video path length can cause timing offsets between the two signals.

Obviously, an audio delay device is needed to maintain synchronism between sound and video. While manually adjustable, fixed-delay devices are available, ABC felt the need for greater sophistication and control over the synchronization problems. As a result, Tektronix developed a custom designed Automatic Variable Digital Delay unit for the network to work in conjunction with ABC's frame synchronizers, a total of 57 such units being used during the Summer Olympics. An RS-422 interface connects the video (frame sync) and audio delay units together to ensure proper tracking.


The control signal consists of timing information obtained from the frame synchronizer, and represents the difference between a clock timed to the incoming video and that at the output compare to house sync. According to Chris Cookson, the frame sync unit controlling the Tektronix AVDD "reads in a clock timed to incoming picture, waits, and then reads it out in time with house sync. The difference

between their two synchronizing sources tells [the AVDD] what delay to put it."

The delay unit is said to be inaudible in operation during normal programming, even when the change is from minumum to maximum delay and back again; on a steady-state tone, however, it is possible to hear a slight warble. The unit works by altering only very small segments of the audio - typically between five and 10 microsecond pieces - and waiting for a small time interval before manipulating the next piece. For audio that needs to be delayed by, for example, four video fields (66 milliseconds) the delay would build up over a period of five seconds. ABC points out that it would be very rare to encounter this large of a timing error; normally, the unit is expected to pass only through a few lines of video, and at times a field's worth.

Undelayed audio was also made available to producers for the primary purpose of an "in-time" return feed to the live-event announcer headset, and was carried between studios on the fourth channel (spare) of the multiplexer.

All Olympics audio signals were routed to a premix/selection studio for distribution to Control A and Control B, two control rooms that served as the final audio feed point to the network lines — Control A was used during prime-time hours while Control B served all other times. These two, virtually identical studios also served as backup to each other in the event of equipment failure.



## A Promise of Performance

"I guarantee that, whatever the job, we will provide the audio power to meet your need. From 50 to 1000 Watts, AB Systems will deliver uncompromising performance, value and reliability, providing you the cost effectiveness to make the job worth doing.

Our success is evidence that this is a promise we keep!"

Barry Thornton AB Systems



AB System Design, Inc. 11480 Sunrise Gold Circle Rancho Cordova, CA 95670 (916) 635-0890

### RECENT ADVANCES IN SERVO-CONTROLLED CONSOLE AUTOMATION SYSTEMS

#### GML MOVING FADER AUTOMATION SYSTEM by Denis Degher

ith computers finding their way more and more into our daily lives, it is no wonder that they are becoming "must have" systems in the repertoire of contemporary recording technology. With the ever increasing amount of tracks available on today's sessions, it is becoming physically impossible to mix modern music with the two appendages known as hands. In film and video post-production houses, the ability of computerized audio consoles and automated video switchers to speak a common language may prove to have even more beneficial results in the future. Synchronizing ADR (automatic dialog replacement), sound effects, and audio in Music Videos should become more than just a trial and error event.

Automated consoles are also helpful in ensuring intentional placement of a part in the mix without resorting to the use of dynamics-robbing devices such as limiters. From an engineer's standpoint, automation can be very beneficial in trying to catch that particular guitar part that you enjoyed during the tracking, but now find somewhat buried in synthesizer overdubs. Virtually any type of nuance and texture can be created with repeatability, providing us the opportunity to mix in a static situation.

Although automated consoles have been around for nearly a decade now, in my experience, many engineers are still skeptical of their applicability, and some even consider automation to be unnatural and unmusical. Others state that their reason for disaffection with console automation stems from its association with the VCA (voltage-controlled amplifier) as the gain-change element, and its subsequent signal degradation. A valid complaint with most VCA/tape-based automation is the accumulating time lag of all fader moves and channel mutes with each pingponging stage between pairs of data tracks. Many engineers feel they can accomplish the same end result as tapebased automation by mixing sections and putting their mixes together via razor-blade edits.

Automation systems of the past have had various drawbacks, predominately reliability, and were, for the most part, tolerated. But engineers that have been successful with automation will agree that its ability to control the dynamics of the mix are undeniable, creating a much more relaxed atmosphere during mixing, and that programmable muting enhances musical arrangements as well as vocal switches. Major fader moves, as well as textures and nuances, can all be achieved with repeatability, freeing

#### NEVE NECAM 96 SERVO-FADER AUTOMATION SYSTEM by Morgan Martin regional manager, Rupert Neve, Inc.

n 1976 Neve introduced the Neve Ergonomic Computer Assisted Mixing system, or NECAM, which was intended to represent the ultimate in a "user-friendly" console automation system. Thus the main control box employed dedicated keys with common names like PLAY,

GO, MIX, FROM, etc. In addition, NECAM was designed without VCA's to avoid their attendant problems of noise, drift, distortion, and grouping inaccuracy. As by now is well known, instead of a VCA, the NECAM fader uses a standard conductive-plastic track, controlled by a servodriven motor. The reason for this approach was simple. In a VCA-based system there are really two faders in each channel: the "real" fader that the operator uses during a mix session; and an "imaginary" fader that the computer uses to play it back. The problem comes when the operator wants to make an update, since with most VCA-based systems he or she must make the position of the real fader match that of the imaginary one, by using dedicated LEDs or meters, bars on a video display unit, auto-null techniques, or whatever.

On the other hand, NECAM's touch sensitive moving fader makes an update trivial; since NECAM moves the real fader that the operator uses, they are *always* nulled before an update, and there is no imaginary fader to be nulled, nor read, write, or update switches to worry with.


NECAM also provided control of the tape or film transport with manual control or automated locate with up to 999 memorized locate points. The control of the transport was via the main control box using keys labelled PLAY, GO, FROM, TO, etc. It was also the first system to store mix data on floppy disk, instead of the multitrack. Storing data on tape severely limits the total number of mixes that may be kept (usually two, sometimes eight) and, because of record/play offsets during each update, will suffer from drifting mutes after four or five passes.

In about 1981, Neve introduced NECAM II, which added a number of features required for post-production work, but retained all of the features of the original system; the latest generation system, NECAM 96, is intended to provide the operator with even more facilities.

#### System Capabilities and Operator Interface

The new system will control up to 96 moving faders, twice as many as NECAM II. Also introduced with NECAM 96 is

... continued overleaf -



Our painstaking vacuum and coil-vinding technology increases efficiency and eliminates acoustical "buzz"

## OUR SCIENTISTS HAD TO OPERATE IN A VACUUM TO GIVE YOU A NEW QUALITY OF SOUND.

The quality of any sound system begins at its source. Precision in the power supply is vital to capturing and maintaining the fullness and subtlety of amplified sound. The need for that exactness is why we insist on operating in a vacuum rather than depending on outside sources.

A vacuum tank, to be precise. An environment in which our transformer is created with an air expulsion process. Where air pockets are purged from multi-layers of the transformer's high grade core laminations, and the core made airtight with a special impregnating sealant.

This process gives us impeccable control of transformer function and quality. Which gives you the assurance of the most efficient transfer of power possible, and an end to the acoustical "buzz" that so often fights sound purity.

To a lot of manufacturers the lowly transformer is far down on the list of priorities. For us, every element in the sound system relies on the exacting performance of every other element, and must be painstakingly attended to.

From ultimate accuracy in laying down your initial tracks, to capturing the full power and subtlety of your final mix, you'll find our technology giving outstanding clarity to your work in products from our 6000 Series amplifiers to our limiter/compressors and a broad line of other signal processing equipment. To find out which system meets your needs, contact your authorized JBL/UREI professional products dealer today.



QUAL PEAK LIMITER

117

JBL Incorporated. 8500 Balboa Boulevard P.O. Box 2200, Northridge, CA 91329 U.S.A



JBL harman international @JBL INCORPORATED 1984

"How can I use Acoustic drums or pre-recorded tape tracks to dynamically trigger *ANY* Electronic drum, computer drum, or keyboard synthesizer *NOW* and in the future?"

# MX1°/MXE<sup>®</sup> MXMIDI.

Quality by ...



130 N. Second, Villa Park, Illinois 60181 312•941•7090

R-e/p 80 □ December 1984

For additional information circle #46

#### NEVE NECAM 96 SERVO-FADER AUTOMATION

a new flat-belt fader that offers a feel rivalling that of a manual fader, and which moves from top to bottom of its travel in just over 0.5 seconds — about three times faster than faders of just a few years ago.

NECAM 96 is now equipped with a new control box and a new display. All the keys from previous NECAMs are included, along with several more, each with a key legend that tells the operator exactly what it does. (For instance, NEW LABEL, not unsurprisingly, creates a New Label.) A separate color video monitor is used to display menus and operator instructions. For example, the Main Display provides the data disk name (perhaps a song title or the project name); mix information; tape machine status, etc. The LABEL area shows the number and timecode location of the last label passed and the next one coming up. A standard QWERTY keyboard enables mixes, labels, stores and function switches to be named, and extensive notes made about the session. In fact, if the LABEL key on the control box is pressed, the display shows the entire label list, highlighting the one just past, while pressing MUTE displays all of the mutes that have been set up. Each entry shows the channel number, whether the channel was muted or turned on, and the timecode location at which it happened. In addition, a mute can be trimmed without having to do it again on the fly; from the MUTE list display the time key can be used to trim an entry to within a quarter-frame (25 fps) or a thirdframe (30 fps). (Note that whereas other systems sample mute activity on a subframe basis, NECAM 96 actually allows these mutes to be trimmed on a subframe basis). A press of the MIX key displays a list of all the mixes stored on the data disk, along with FROM and TO labels and information about each mix.

The system also provides up to 128 event switches, each of which controls a relay that can be used to operate external equipment, such as cart machine starts, roll in machines, ABC transfer keys, bypass keys, etc. The EVENT lists show all of these switch operations in timecode order. and, as with mutes, allows subframe trimming and off-line entry. This capability is useful in post-production sessions, where a list is usually prepared in advance of the sweetening date indicating the timecode at which various effects are to roll in. The times can be entered via the keyboard, and then trimmed as needed during the session. (They can be done on the fly, of course.)

In addition to using SMPTE/EBU timecode for system reference, NECAM 96 accepts machine tach pulses for use during locates, so it is not necessary to have tape in contact with the heads during wind mode. The system also accepts foot/frame counts instead of timecode, all times then being displayed in feet and frames for film re-recording sessions, etc.

#### **Snapshot Mixes**

A STORE is a snapshot of the positions of all faders, mutes and event switches, and can be called back to the desk at the press of a button. In contrast to NECAM II, which offered one store, NECAM 96 offers hundreds of stores, any of which may be set to the desk by one of three ways. Press SET (as in NECAM II) and the STORE specified will be set to the desk instantly. Pressing AUTO XFADE will cause the faders to crossfade over a period of time - designated by the operator - from their present positions to the STORE positions. (This can be useful in merging two mixes where faders most likely

are not matched at the Merge Point.) Alternatively, the MANUAL XFADE enables a crossfade to be made to a STORE at any selected rate; for example going half-way over three bars, and the rest of the way over two beats, via the Manual Crossfader.

A STORE list shows all the STORES that have been created, and allows them to be named. The names can act as cues during a mix. For instance, in post-production if a STORE is to be manually crossfaded to when the spiders start to crawl up a damsel's arm, this STORE might be named "SPIDERS" (or "UCK!") as a cue for the operator Similar cues could, of course, be used for the names of labels.

#### **Grouping and Data Storage**

NECAM 96 offers the same freegrouping system as NECAM II, where any fader can be designated the group master rather than having to use control submasters located at the other end of the desk. (But for instances where they are handy, a central submaster fader option will be available shortly.) To set up a group in NECAM 96 it is not necessary to take all the faders out of manual; the operator

NECAM 96 fitted to a Neve Model 8128 console, showing new control unit with additional features, and full-color video display.



December 1984 🗆 R-e/ p 81

DELUXE MIXES	HIX LIST DELUXE MIXES
13 LABEL TEXT 1	01:12:59:12
41 IDOL 01:08:47:29 78 BUILDING CRASH 01:12:25:16	3 CONTINUE 2 FROM 01:10:32:07 TO 01:10:39:24 4 SCENE 1 FROM 01:06:19:23
143 CROSS LEFT 01:12:50:02 144 SCENE END 01:12:51:28	TO         01:06:41:02           5         YOCAL         FROM         01:07:06:27           6         UPDATE         OF         FROM         01:07:06:27
7 CHUCKLE MOM 01:12:51:18 11 PUNCH IN OUT ON 01:12:51:24	TO         01:08:04:29           7         BASS         GOOD         FROM         01:07:19:27           8         SEE         TO         01:07:17:14
17 FALLING BODY 18 DR.JONES 19 River Run	7 THURS LAST FROM 01:07:20:08 TO 01:07:18:24
01:12:51:23	10         FRIDAY 1         FROM 01:12:14:00           TO 01:12:46:28         TO 01:12:46:28           11         UPDATE OF 10         FROM 01:12:14:00
STORE LIST DELUXE MIXES	(注:) 潮遊長注:
NUMBER	01:12:59:12
I JUMP PIT 2 CATCH 3 SENIOR SPIDER	label 112 01:12:58:15 83 ON 01:12:58:28
4 CHINESE GONG 5 DART	84 ON 01:12:58:28 85 ON 01:12:58:28 89 ON 01:12:58:28
6 GUN SHOT 7 BAG OF SAND	86 ON 01:12:58:28
8 LIFT IDOL 9 DARTS	87 ON 01:12:58:28 88 ON 01:12:58:29 22 MUTE 01:12:59:09
10 BUILDING FALLS 11 THROW IDOL	21 ON 01:12:59:24
12 WHIP 13 ROCK DOOR 3 14 SPIKE IN HEAD	22         ON         01:12:59:24           label 148         01:12:59:27
14 SPIKE IN HEAD 15 OUCH 16 GIANT BALL	18 MUTE 01:13:00:02 19 MUTE 01:13:00:03
17 FALLING BODY	18 ON 01:13:00:08 19 ON 01:13:00:08

Typical NECAM 96 Display Screens (clockwise from top left): The Main Display, showing name and numbers of mix called from disk, with label and event locations, plus current timecode; The Mix List of mixes kept on disk; The Store List that shows name and number "snapshot" stores; and The Mute List for current mix, showing which channels turn on at what timecode location, to the nearest one-third frame.

simply presses GROUP, and touches the required faders.

The moves of a fader set to group are individually written, so that if the group is disbanded the moves of each fader are still in memory. In other systems, group moves are kept as one fader, causing problems if a fader is to be used to put down the basic moves as a group, and then the operator goes back to work on individual faders of the group.

With NECAM II, a Mix had to be kept on a client's 8-inch floppy disk data, in order to play it back to update it. Thus the sequence would be: make a pass, keep it, play it back for updates, keep that (Mix #2), play back Mix #2 for updates, keep that, and so on. Each of these "keeps" involved using up space on the data disk. In addition, the second and third updates were probably not much different from the original, but each had to be kept so they could be updated.

NECAM 96, on the other hand. handles data storage a little bit differently. The first mix pass is written onto the scratch disk; to update it, the mix is played back from the scratch disk, run through the console for updating, and then sent back to the scratch to be recorded in another area.

At this point on scratch will be recorded the update and the previous mix upon which it was based. Normally, the update is better, and the operator will wish to perform an update of it. Simply pressing LOCATE PLAY will cause the tape to locate to the top of the mix, and play back the update for more updates. At the same time, the "previous" mix will be dropped off. At the end of the pass the first update and the second update will be held on disk. Normally, the first update will be dropped off and the second update will form the basis of the next one.

As can be seen, the data recorded to the scratch disk will always comprise the mix that was just made (update mix), and the one upon it was based (previous mix). Any number of progressive updates can be made, dropping off the previous mix in turn each time, all without the necessity of pressing KEEP. Of course, after several updates the operator might want to KEEP your latest update as a milestone. Simply pressing KEEP causes the data to be transferred to the data disk. Since it is not necessary to have to keep each pass, and since the NECAM 96 data disk holds twice as much mix information as with

cate to described above: Just touch the fader and it is instantly in update mode; esame release the fader and it will play back the mix. Manual mode causes pre-

systems.

the mix. Manual mode causes previous moves to be ignored, and new moves written. Relative mode causes the fader to play back the moves with an overall change in level, up or down, as set by the fader. Alternatively, Suspend mode enables the Previous mix or its Update to be played back; in this case the faders may be moved experimentally, as it were, without updating.

NECAM II, it is expected that disk

changes will be required far less fre-

quently than with previous NECAM

faders. The "Normal" mode has been

Several modes may be used for the

ROLLBACK is used whenever the operator needs to go back in the mix to catch a move that was missed, for example, or to go over a section several times to make complex build-ups. Pressing the ROLLBACK key causes the tape or film to wind back any preset amount of time(say, 10 seconds) plus whatever pre-roll may have been specified. NECAM 96 quickly sets the mutes and faders from memory to where they were at that point in time.

# SPACESAVERS



Designed for mass production operations employing automated assembly and wave-soldering techniques, Switchcraft's new right angle connectors mount directly into the PC board with two selftapping screws, totally eliminating costly hand-wiring. Flexible and versatile, these right angle connectors minimize height above the PC surface permitting greater PC board density. Escutcheons trim panel holes allowing the PC board mounted connector to be removed without unfastening it from the panel.



5555 N. Elston Ave., Chicago, Illinois 60630 (312) 792-2700 Available in 2 and 3 pin configurations, with detent latching, the new RAPC Series reduces production and labor costs. Optional snap-in housing protects connections and reduces PC board stress. All plastic housing also eliminates the possibility of ground loops.

Save time, money and space. Switchcraft's got the angle you've been looking for.

For further information, fill in the coupon below or call Randy Opela at (312) 792-2700.

Please send me Series Connecto	samples of or literations.	ure about RAPC
Name		
Address		
City	State	Zip
l Phone		

December 1984 🗆 R-e/p 83


#### NEVE NECAM 96 SERVO-FADER AUTOMATION

PLAY is automatically resumed and the recent updates that had been made are played back. Just by touching and moving any fader, the operator can add any moves and change any that have been made in the other pass.

Consider a situation during a TV sweetening date for example, while recording to three- or four-stripe, or a composite track. If the producer subsequently needs a laugh track to be a bit louder, the operator simply hits ROLLBACK. The tape rewinds 10 seconds plus pre-roll; the machines go into play mode and synchronize; and the fader levels and mutes reset for where they were at that time. Since the faders are precisely set and begin to replay the previous Mix, the operator can go back into record immediately without any A/B tape-in/out comparisons.

#### **User-Defined Key Sequences**

Another feature of NECAM 96 is the SMART KEY, which causes several combinations of keys to be pressed simultaneously. For example, pressing SMART KEY #10 is identical to pressing the following keys in turn: LOCATE; "-"; "1"; "0", "0"; "0"; PLAY. (In fact, this SMART KEYS #10 is labelled ROLLBACK on the key cap.) The nine other SMART KEYS can be set up virtually any way the operator wants. For example, you might want a key that actually rolls forward to skip over standard commercial breaks in a program. Suppose that the commercial breaks are three minutes long; SMART KEY #9 could be set up to be: LOCATE; "+"; "3"; "0";





Close up detail of NECAM 96 control panel and keyboard.

"0": "0": "0": PLAY, which would cause the tape to locate forward by three minutes and resume PLAY and mixing. Or maybe the operator wants to set up a SMART KEY that says "Forget about the updates I just did -Playback the previous mix to be updated again." This SMART KEY would be the same as: PREVIOUS LOCATE: FROM: PLAY, which represents a savings of three keystrokes. Of course, if necessary, a SMART KEY cap can be engraved to match whatever it has been set up to do; the last example might have a key cap labelled "DUMP UPDATE.

#### **Merging Mixes**

Another feature of NECAM 96 is its ability to wind or rewind manually to any point of the tape, and resume mixing, merely by pressing PLAY. The system will set the faders and mutes for that timecode location, and play back any mix information for updating. Whereas the designers believe that the combination of this facility and the ROLLBACK key will result in the less frequent need for MERGE, NECAM 96 also offers considerable changes in this area. First off. NECAM 96 is given all the relevant instructions before it actually does the MERGE. At the designated points, the Merge Function will enter the mix with faders set to the corresponding positions for that point in the mix. Thus, if Mix A is being joined to Mix B at Label #1, the system will determine where the faders are at Label #1 of Mix B and use those settings at the Merge point, Label #1. Should any faders be at different levels on either side of the merge point, the system will crossfade as needed over any preset length of time you like. Or, by instructing "crossfade time equals 0," the faders can be made to jump to their new positions at the Merge point. .... continued overleaf -

R-e/p 84 🗆 December 1984

# Asmall 325 Universe

## **Create space** The DN780-Reverberator/Processor

Klark-Teknik's ongoing investment in research leaps into the age of variable space with the new DN780 reverberation simulator. Its Very Large Scale Integration technology and a superfast Digital Signal Processor (DSP) allow the world's first practical application of specifically developed algorithms, creating "added density" TM reverberation: reflections with much smaller intervals between them. The result is simply - greater realism.

From natural concert hall reverberation through remarkable small room and plate sounds to an impressive "infinite space" effects programme, the DN780 will uncannily place you in the musical environment of your choice.



British designed, British made Trusted throughout the World

Manufactured by Klark-Teknik Research Limited Coppice Trading Estate, Kidderminster DY11 7HJ, England.º Telephone: (0562) 741515 Telex: 339821

Klark-Teknik Electronics Inc. 262a Eastern Parkway, Farmingdale. NY 11735, USA. Telephone: (516) 249-3660 For additional information circle #49

Omnimedia Corporation Limited 9653 Côte de Liesse/Dorval, Quebec H9P 1A3, Canada. Telephone: (514) 636 9971

Regarding machine control, should some other device (for example, a CMX video editor) be required to control the transport, NECAM 96 is simply set to run in SLAVE. The system will respond to incoming timecode and mix as normal; it just won't try to control the transport. Or, in the other direction, Neve will optionally provide an interface to popular synchronizers so that NECAM 96 will "talk" to them as if they were a transport, providing data on the desired locate point and letting the synchronizer perform location of the various machines. Thus chase operation would not be required.

For those interested in hardware, the computer Automation LSI computer with core memory - as used in NECAM I and II systems - is replaced by a CompuPro microprocessor with CompuPro RAM memory cards; these items are available over the counter to any buyer. The drives used may be those of existing systems or, for new systems, dual 8-inch Shugarts in a.Neve-built frame. In general, the existing peripherals can be used with little or no modification; existing faders may be used, if desired. In addition, a conversion copier is supplied to convert the single-density NECAM I and II disks to the doubledensity NECAM 96 disks. 

#### **GML MOVING FADER AUTOMATION SYSTEM**

- continued from page 78 ...

one's hands for echo, panning, and other effects moves.

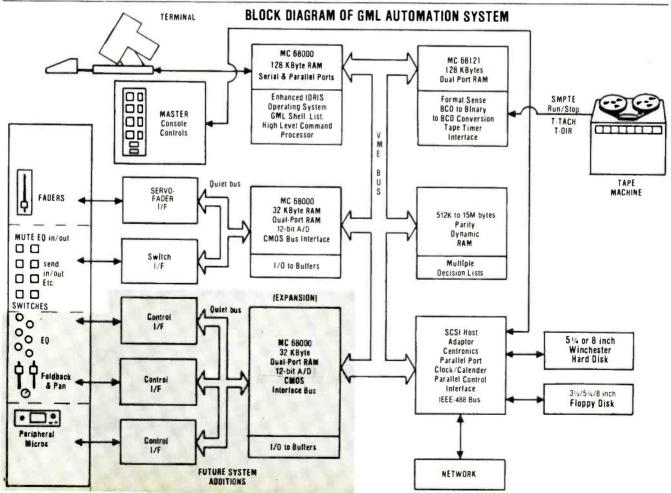
While both servo-fader systems and VCA-based automation systems have their drawbacks, they also offer significant advantages as well. A major advantage of the Neve NECAM system is its use of motorized faders that offer visual confirmation of level changes controlled by the automation computer, and the elimination of VCAs. An advantage of VCA-based automation systems is that the grouping and group muting can function directly without accessing tape- or floppy-disk-based information tracks.

Recently, a second-generation movingfader automation (MFA) was introduced by George Massenburg Labs, and installed, among other places, at Conway Recorders, Hollywood. Although the system had been in operation for several years at The Complex in West Los Angeles, the Conway installation marked GML's first foray into marketing a production model of the system.

Engineer/Computer Interface According to its designers, the new

GML system attempts to address the automation issue from the engineer's perspective, and extends the operational advantages of both MFA and VCA automation using fast, reliable. relatively inexpensive computer technology. The system utilizes multiple off-the shelf MC68000 processors, and is commonly configured with 512K of random access memory (RAM) for storage of large real-time decision lists. Operating systems, usercommand interfaces and utilities are configured to run in an additional 160K of RAM. Automation data is written in 68000 machine code for speed, with user-interface software written in C language for ease of custom revisions and updates.

While the automation storage system may vary with applications, in essence the mix data, programs, operating system, and utilities are stored on a Winchester hard disk. Several storage formats are available from GML, ranging from a 10-megabyte, 5¼-inch format, to 80 megabytes on an 8-inch format. The Conway automation system, for instance, uses a 20-megabyte hard disk; according to



R-e/p 86 D December 1984

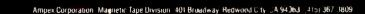
# AMPEX GRAND MASTER 456

Anipe+ Corporation - One of The Signal Companies

Confidence is what ycu buy in Ampex Grand Master® 456. Confidence that lets you forget about the tape and concentrate on the job.

That's because we test every reel of 2" Grand Master 456 Professional Stucio Mastering Tape end-to-end and edge-to-edge, to make certain you get virtually no tapeinduced level variations from one reel to the next. The strip chart in every box of 2" 456 proves it. No other studio mastering tape is more consistent. No other mastering tape is more available, either. With Ampex Grand Master 456 you have the confidence of knowing we stock our tape inventory in the field. Close to you. So we're there when you need us.

Confidence means having the right product at the right time. That's why more studios choose Ampex tape over any other studio mastering tape



# and so do thousands of others

Rodney Kobayakawa uses SONEX a little differently...

Just Listen - 1. You might even say that Rodney Kobayakawa's 5. "Good!...in radio station's master control and production room." use is off-the-wall. He lines the ceiling of KGMB-TV's remote video truck with SONEX. "Controls the high ambient noise...Close speaker mounting caused problems with sound orientation ... and the look so nice! White audiotiles match the chrome look of our equipment." He's the Audio Engineer at KGMB, Honolulu.

CUS PONER SA FISFACTIC

Komb

2. "Musicians are always impressed by your SONEX products" Dennis Scott of Chelsea Entertainment Organization, who won a Grammy in 1981 for Sesame Country, an album featuring Crystal Gavle, Loretta Lynn, Glen Campbell and the Muppets.

3. "Takes the 'ping' out of hard walls." Don Bachmeier, KFYR-TV, Bismarck, N.D. uses SONEX on wheeled, portable panels to kill voices on adjoining news sets.

4. "Delighted with SONEX's effectiveness...pleasing aesthetics... audio professionals notice reduced standing waves...increased soundproofing." Sherrie Thomas, Producer, recording studio for the General Conference of Seventh-Day Adventists, Washington, D.C. R-e/p 88 D December 1984

Craig Falkenstine, WJCF, Morgantown, W.V.

Pictures do speak louder than words.

When we asked our customers to show us how they used SONEX. we weren't surprised to hear that SONEX did the job. We knew that SONEX's special acoustical foam - with its sculptured anechoic design - absorbs sound successfully. What really amazed us was the number of different SONEX applications they showed us.\* See (and hear) for yourself: Wherever sound is the problem, SONEX is the solution.

SONEX is manufactured by Illbruck/usa and distributed exclusively

to the pro sound and A/V industries by Alpha Audio. Get all the facts by calling or writing:



Acoustic Products for the Audio Industry

\*SUBMITTED BY FIRST GROUP OF SONEX PHOTO CONTEST WINNERS




The first production GML Automation System installed to a 48-input Neve 8108 console at Conway Recorders, Hollywood. Shown right is a close up detail of the master select panel and a section of the input fader bank.

studio owner Buddy Brundo, "We have only utilized 40% of the hard disk in four months, so we haven't had to rebuild [purge unwanted files from] the system from hard disk to floppy yet."

A floppy-disk system is available in either a 5¼- or an 8-inch, double-sided, double-density version, and is used to archive mixes. The 8-inch floppy hardware may also be used to read data recorded on NECAM or Solid State Logic automation systems. One of the most popular features of VCA-controlled consoles had been the ability of the automation to enable subgrouping, group-muting, and soloing. Most can operate without external intervention and without operation of the multitrack. In this respect, the GML system facilitates grouping and group muting without rolling tape, by manipulation of the data stored in on-board RAM.

Like other SMPTE-based automation that use a disk medium for storage — for example, the SSL and NECAM systems — one track on the multitrack or VTR must be utilized for SMPTE timecode. Unlike other diskbased systems, however, the automation is configured to operate as a slave system that follows the SMPTE code (or, in the case of film transports, the tach timer) from the master machine. In this way, control of the entire automation system is enabled via master tape-machine controls, facili-....continued overleaf —



# Safe and sound.

Keep those "fiddling little fingers" off the controls after you've spent an hour getting them just right.

Every Orban Security Cover comes with three sets of screws of increasing security — thumbscrews, Phillips head and hex socket head. You can order the cover in clear, blue transparent, or light gray translucent. It fits all Orban products (such as the 674A Stereo Graphic Parametric Equalizer shown), plus most others having EIA standard panels and no protrusion over 11/4 ".

It comes in four sizes for panels 13/4" to 7" high. Order it through an Authorized Orban Dealer or Recognized Sound Contractor.



Orban Associates Inc. 645 Bryant St., San Francisco, CA 94107 (415) 957-1067 Telex: 17-1480



A typical display screen menu (left), plus Conway's keyboard control surface and video display unit. The keyboard (shown in greater detail below) enables labels and annotations to be added to the mix data, and provides enhanced system control.

#### GML MOVING FADER AUTOMATION SYSTEM

tating quick and random updates anywhere on the tape. By comparison, other systems must command the tape machine; an update can begin and end at any new created "label" section, but the song must be assembled section by section for *each* modification, a procedure that can be laborious and time consuming.

The GML system holds the entire

contents of the current decision list, which contains the fader dynamics and switch status data, in on-board RAM, and requires no section labels. Updates in the play mode are achieved by winding directly to the update area, at which point a software phaselocked loop is started and the console reset to its proper position at that timecode location on tape. Alternately, fader and switch data (mute, EQ in/out, send in/out, etc., up to total of eight on/off functions) may be written statically as "presets," and precise mix changes instituted at a spe-





cific SMPTE address, from a cue point in a song, or a CMX decision list, etc. Few computer keyboard entries are required, the designers state, until a mix is to be stored on the hard disk.

The GML DC servo-controlled faders feature touch-sensitive, chromeplated fader control knobs. A fader touched with a fingernail or pencil eraser, for example, will not activate the fader-touch electronics; instead, the move can then be completed by touching the fader with a finger, allowing tight cueing. The GML faders have been designed to be extremely light to the touch — creating a total mechanical resistance of less than 80 grams — to provide the feel of a standard, non-motorized fader.

What prompted George Massenburg to design and build his own servo-controlled automation system, we asked? "I needed an integrated system for ARC studios [later, The Complex] that was at least as good as the custom audio electronics we were building at the time," he recalls. "Our system is friendly, 'screen-cuddly,' very fast and powerful, and *not* running anywhere near close to its projected performance limits."

The system is configured to run four times faster than SMPTE timecode, and is able to turn mute and seven other assigned switch functions per channel on and off every quarter frame.

"We planned on the Motorola

## Samson's "Phase-Reflex" technology solves wireless' biggest problem.

NIST.

The total freedam of movement promised by wireless mic and instrument systems is a very attractive optian for most modern musicians and singers. Unfortunately, the stratospheric prices of the more "professional" systems exceed their ability to eliminate problems like *drift, interference* and *dropouts*—so many of the most adventurous performers have gone back to messy cabling.

Samson's Broadcast Series "Phase-Reflex" Wireless System finally solves the big problem of dropouts, and other types of interference, by incorporating the most sophisticated wireless technology available into a versatile and surprisingly costeffective package.

We've combined the most refined "true diversity" receiving system operating at a Hi-Band VHF/FM frequency range to insure full-fidelity wireless performance with no unexpected interruptions or surprises.

The system consists of a full-frequency response microphone (with a choice of the Shure SM58 Dynamic or SM85 Condenser capsule) or "beltpack" instrument/lavalier transmitter and Samson's PR-50 30 Channel FM Digital Receiver. These elements working together result in a frequency response of 20 Hz to 18 kHz, extremely low harmonic distartion and excellent signal-

ta-naise specs for the strongest, most uncolored and "natural" sound possible. The system's range is a full 300 ft. under the most adverse conditions and 1500 ft. line of sight.

TUNING

PR-50 BROADCAST SERIES

E BEVEL /

To offer greater performance, the Samson PR-50 receiver features an exclusive three-parameter "Auto-Mute" (patent pending) function to mute off-station noise when the mic is off; a streamlined and compact 19" rack-mountable housing and balanced line outs and a line level out for recording and mixing. Samson's HT-20 microphone transmitter uses a standard 9V battery and has no protruding antenna to get in your way.

And when it comes to the bottom line, Samson's Broadcast Series System is priced at \$1,295 U.S. (w/Shure SM58 mic cartridge), \$2,000 less than our closest performing competitor. In fact, competitive units at twice the price don't offer all of these features. We've created the system that solves your biggest problems with wireless. The Samson Broadcast Series "Phase-Reflex" Wireless System is the first real step towards experiencing the ultimate freedom of wireless.

### SAMSON"

#### WE TOOK THE WORRY OUT OF WIRELESS.

Samson Music Praducts, 124 Fultan Avenue, Hempstead, New Yark 11550 516-489-2203 TLX 510 222 1630 In Canada: Omnimedia Corparation, Ltd., 9653 Côte de Liesse, Dorval, Québec H9P 1A3 514-636-9971

an ander

MC68000 family [of microprocessors and support chips] in 1979," Massenburg continues, "long before cheap systems became available. We liked the things that Motorola were saying about software upgradability, some of which turned out to be true. Our system is updatable, allowing relatively graceful expansion to more and more functions like EQ, foldback, and panning through ports that are pretty much already in place [see attached block diagram].

"Our design and manufacturing philosophy was to not merely build an adequate or competitive system, but to build performance and quality. Originally, we had wished only to design the system and write software, but we were obliged to manufacture a good deal of hardware as well because it simply was not, and was not going to be, available."

#### **Automation Case Example**

The first production GML automation system is now resident at Conway Recorders, retrofitted to the studio's 48-input Neve Model 8108 console. According to owner Buddy Brundo, "The GML system was designed with the needs of today's engineers in mind — after all George is himself a recording engineer as well as a design engineer, and he built his system so that it is utterly simple to

#### TECHNICAL OVERVIEW OF GML MOVING FADER AUTOMATION SYSTEM

The system includes:

• CPU — dual Omnibyte MC68000 processors, system control processor (MC68121) and hardware SMPTE reader, SCSI I/F, 512 Kbyte external dynamic RAM, peripheral interface, 20 Mbyte 8-inch Quantum hard disk and 8-inch floppy.

- Servo-motor driven fader #8400D (with P&G Model 1500 D21216 fader).
- Fader Interface and Servo Amplifier #8320.
- Switch Interface #8324.
- Master Control Panel.
- Freedom 200 (or other generic) Video Terminal. Specifications:

1. Dynamic Accuracy — Full fader travel in 80ms to 1% of desired target, with less than 1% overshoot (critically damped); settling to 0.1% of desired target in 250 milliseconds.

2. Theoretical minimum granularity — (software) 0.09375 dB; (hardware)  $\pm$  0.1% total full scale.

3. Total relative accuracy (single fader repeatability) —  $\pm 0.125$  dB from 0 to -20 dB;  $\pm 0.250$  dB from -20 dB to -40 dB (depends solely on fader element). 4. Total absolute accuracy (fader to fader) —  $\pm 1.0$  dB from 0 to -20 dB;  $\pm 2.0$  dB from -20 dB to -40 dB (depends solely on fader element).

5. System timing performance — Faders are scanned every frame (33.33 milliseconds at 30 fps) and refreshed every quarter-frame tick, (8.33 milliseconds at 30 fps); switches (mutes) are scanned and refreshed every tic (8.33 milliseconds at 30 fps  $\pm 2$  milliseconds).

6. System architecture and input/output topology allow for gradual expansion to 128 channels of 16 words (X16 bits) of data per channel, real time (i.e., per tic), and an additional 128 channels of 16 words per channel static, or set up data — a total of 128 channels of 32 words per channel. Fader data are stored on the decision list in vector form as follows: target dB value, 0.09375 dB steps from 0 to -88.5 dB or 10 bits; vector interval, 1 to 63 frames or six bits — a total of 16 bits. Switch data are stored as eight bits of switch status, and eight bits of command, to allow merging of individual switches. Other data such as EQ and foldback are to be stored as lower priority, with data packed into 16-bit words.

7. System timing reference — SMPTE input is phase-locked to an internally generated system clock running at four times SMPTE rate (120 Hz for 30-frame non-drop, 96 Hz for 24-frame code).

8. System refers to tape timer and tape direction signals to keep track of tape position when not playing.

9. The fader electronics generate a signal upon touch activation. The touch electronics are stable, calibration-free, and react under any or all of the following conditions — 500pf nominal body capacitance; a nominal body-field of 50-60 Hz AC; 5 kohms DC resistance to ground.



Main GML computer and disk drives

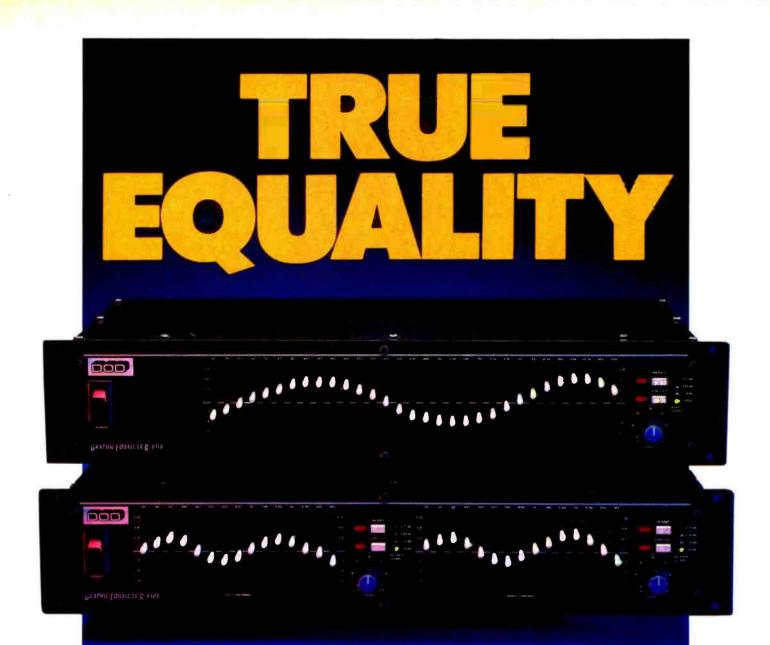
operate.

"It totally frees you from the mechanics of the mix: you can infinitely adjust levels, merge mixes, and create a complete new mix at any SMPTE address. Ergonomically speaking, everything has been taken into consideration; the system has been running flawlessly for [several] months.

"The phone has been ringing off the wall since the system has been installed," Brundo continues, "We have mixed the dance version of Billy Idol's *Flesh For Fantasy* with Keith Forsey producing; mixed the new Motel's album with Richie Zito producing; and mixed former Average White Band member Alan Gories' solo project with Jay Gruska producing — Mick Guzauski engineered all the projects. Engineer Frank Byron Clark has also returned with producer Reggie Andrews to mix the new Dazz Band album."

Since the Conway installation, Ocean Way Recorders, Hollywood, has added a GML automation package to its 48-input API console, and ordered a second system for a 48-input custom Delcon/API board. At the time of writing, orders for Mama Jo's Studio, North Hollywood, Lion's Gate Films, West LA, Record Plant, NYC, and Bill Schnee's Studio are pending.

Having developed its own movingfader automation system, GML is currently at work with several major console manufacturers, including Soundcraft and AMEK, to integrate automated panning, equalization, routing, and auxiliary sends into affordable recording consoles. Since the GML system has a general system architecture and protocol, it can already communicate with future microprocessor-controlled outboard devices; it is only a matter of time before many other redundant tasks become automated, its designers say.



#### In the past, low price has often been equated with low quality. No longer!

DOD's R-830B and R-831B EQ's feature computer aided design, low noise, high slew rate, low distortion, and extremely accurate controls. Add to this DOD's low prices, and the result is two of the most popular EQ's on the market today.

- Modular PC board construction
- Center detented, linear potentiometers
- All metal chasis
- Four-level LED output indicators
- Low cut filter

- Bypass switch
- 12 dB boost or cut
- Signal to noise greater than 95 dB
- IM distortion less than 0.01%
- One year warranty

If you haven't yet discovered the true equality, you owe yourself a visit to your nearest DOD dealer for a demonstration.



5639 South Riley Lane Salt Lake City, Utah 84107 Telephone (801) 268-8400

#### **MICROPHONE EVALUATIONS**

The first in this series of experimental recording sessions, conducted at The University of Iowa School of Music and described in the April 1984 issue of  $R \cdot e/p$ , provided a comparison of 12 types of microphones recorded simultaneously as stereo pairs. Additional information about the test conditions, as well as a dialog concerning the subjective element in undertakings such as this, can be found in an interchange between John St. John and the author in the "Letters" section of the August 1984 issue of  $R \cdot e/p$ . Readers are urged to consult those two issues for details relating to the musical performances, the concert hall, and the equipment and procedures of the earlier evaluation.

#### **PERFORMANCE ASSESSMENTS OF STUDIO MICROPHONES** Additional Stereo Evaluations of 15 Models at The University of Iowa School of Music

by Lowell Cross, Professor of Music and Director of Recording Studios



The initial article closed with an invitation to manufacturers and importers to make their products available for further comparisons. I am very gratified by the generously cooperative (and at times even good-naturedly insistent) responses that I received from the various individuals and firms whose products are included in this second round of evaluations; without their cooperation the present report would not have been possible.

#### **Recording Sessions**

To date, two additional multichannel evaluative recordings have been made involving a total of 27 different microphones (all in stereo) for the three tests. Every effort was made to duplicate in the second and third sessions the conditions of the first. Soprano Carol Meyer again sang "Come, My Love" by Mozart, and "Summertime" by Gershwin, the songs auditioned most often in our first evaluation. She and the Steinway nine-foot concert grand piano were positioned in exactly the same locations as before on the Clapp Recital Hall stage; the microphones were as similarly positioned as possible (depending upon stereo technique); the same control room equipment was used; the same brand and type of magnetic tape, etc. However, we did utilize the services of a different accompanist, Patricia Calahan, since the first pianist was unavailable.

As a control measure, the microphones receiving the highest composite "ratings" in the first evaluation (Neumann SM69fet and TLM170) were included in the second evaluation. In the third evaluation, the TLM170 pair was retained and a Sixties-vintage SM69 (tube) stereo microphone was substituted for the FET version. These particular Neumann microphones belong to the University's Recording Studios; all other units were on loan, as noted above.

Tables 1 and 2 list the microphones now under consideration, with pertinent information about the conditions of the recording sessions. As before, no low-frequency roll off or output attenuation switches were activated; no microphones were modified or tampered with in any way; and no units were used in a manner that did not conform to the intentions of the manufacturer. The dates of manufacture were within the last one or two years (1982-84) with the exceptions of the SM69 tube model (1968) and the SM69fet (1971).

Microphones Under Study All of the units covered in this arti-

## And now a message on Yamaha's M1500 series mixing consoles.

Magan recession reces

For additional information circle #56



## M1516A

#### GENERAL SPECIFICATIONS

FREQUENCY RESPONSE +0, -3dB, 20Hz to 20kHz; +0, -0.5dB, 30Hz to 15kHz.

TOTAL HARMONIC DISTORTION (THD)\*

Less than 0.5% @ + 10dB, 20Hz to 20kHz. Less than 0.1% @ + 20dB, 50Hz to 20kHz.

HUM AND NOISE\* (20Hz to 20kHz, 150Q source, Input Selector set at "-60")

- 128dBm Equivalent Input Noise (EIN);
- 95dB residual output noise with all Faders down. -.73dB PROGRAM OUT (77dB S/N); Master Fader at nominal level & all Input Faders down.
- -64dB PROGRAM OUT (68dB S/N); Master Fader and one Input Fader at nominal level.

-73dB MATRIX OUT; Matrix Mix and Master controls at maximum, one PGM Master Fader at nominal level, and all Input Faders down.

- -64dB MATRIX OUT (68dB S/N); Matrix Mix and Master controls at maximum, one PGM Master Fader and one Input Fader at nominal level.
- 70dB FB or ECHO OUT; Master level control at nominal level and all FB or ECHO mix controls at minimum level. (Pre/Post Sw. @ PRE.)
- -64dB FB or ECHO OUT (68dB S/N); Master level control and one FB or ECHO mix control at nominal level. (Pre/Post Sw. @ PRE.)
- MAXIMUM VOLTAGE GAIN (Input Selectors set at "-60" where applicable) PROGRAM & MATRIX 84dB; Channel In to the corresponding output. EFFECTS 20dB; Effects In to PGM Out. FB & ECHO 94dB; Channel In to FB/ECHO Out. SUB IN 10dB; Sub In to PGM Out.
- EQUALIZATION ( $\pm 15$ dB maximum)

LOW: 50, 100, 200, 350, 500Hz, shelving. HIGH MID: 1.2, 2, 3.5, 5.7kHz, peaking. LOW MID: 250, 350, 500, 700, 1000Hz, peaking. HIGH: 10kHz, shelving.

HIGH PASS FILTER 18dB/octave rolloff below 80Hz.

PHANTOM POWER For remote powering of condenser microphones, +40V DC can be switched on via a rear panel Master phantom power switch. When an individual Input Phantom switch is also On, voltage is applied to pins 2 and 3 of that input's balanced XLR connector.

DIMENSIONS/WEIGHT M1516A 34" W x 36 1/2" D x 14 1/2" H 147 lbs. M1524 55 3/4" W x 36 3/4" D x 14 1/2" H 213 lbs. M1532 55<sup>3</sup>/<sub>4</sub>" W x 36<sup>3</sup>/<sub>4</sub>" D x 14<sup>1</sup>/<sub>2</sub>" H 231 lbs.

\*Measured with a 6dB/octave filter @12.47kHz; equivalent to a 20kHz filter with infinite dB/octave attenuation.

The specs shown are for the 16-channel M1516A console. When you need the same outstanding performance but more channels, there's the 24-channel M1524 and the 32-channel M1532. All three mixers have remote rack-mounted power supplies and are ideal for just about any fixed or portable sound reinforcement or broadcast application.

Of course, all three M1500 consoles have legendary Yamaha quality, reliability and craftsmanship. Which explains why you see Yamaha mixers wherever you look. Studios. Concert halls. Clubs. Theatres. Churches. We could go on, but you get the message.

For more information, write: Yamaha International Corporation, Combo Products Division, P.O. Box 6600, Buena Park, CA 90622. In Canada, Yamaha Canada Music Ltd., 135 Milner Ave., Scarborough, Ont. MIS 3R1.



#### MICROPHONE ASSESSMENTS

cle are condenser microphones. The B&K 4007 and Crown PZM-31S are electrets; all others require DC polarizing voltages across the condenser elements.

#### SESSION #2:

• The AKG C34 is a stereo microphone employing two 18mm (0.7 inch) twin capsules based on the wellknown CK1 design. One of the capsule housings may be rotated through a 180-degree arc to permit use of the MS or XY coincident stereo techniques. The C34 operates over a wide range of phantom-power voltages (9 to 52 volts, based on DIN 45 596)<sup>1</sup> and offers nine remotely selectable patterns per capsule. This microphone is physically smaller than the companion AKG C422 large-diaphragm stereo version, yet both provide essentially the same operating features.

• The AKG C414EB is a largediaphragm (one-inch diameter) studio microphone with four selectable patterns: omnidirectional, cardioid, hypercardioid, and figure-of-eight. It is a descendant of the famous C12 tube model, which has recently been reengineered and introduced again as "The Tube." Like the other FET designs from AKG, the C414EB operates on phantom powering. Standard features include0, -10, and -20 dB preattenuation and "flat," 75 Hz, and 150 Hz low-frequency attenuators. The C414 Series, one of the most widely used of all condenser studio microphones, is still evolving: the C414EB/ P48, recently introduced but unavailable for this evaluation, is claimed by

#### TABLE 1: SPECIFICATIONS OF TWELVE MICROPHONES USED DURING SECOND STEREO EVALUATION SESSION

Recording session of May 9, 1984 (class project for Music 25:214, Recording Techniques, Spring semester 1984). Concert hall temperature: 68° F (20° C); ±3° F.

Relative humidity: between 45 and 55%.

Barometric pressure: 29.68 inches of mercury (753.9 mm Hg, 100.5 kPa).

Nominal microphone input impedance of Neve 5315/24 console: 1.2 kohms (transformer; balanced and floating). Nominal line input impedance of console: 10 kohms (transformer; balanced and floating).

Brand and Model Numbers	Serial Numbers	Source Impedance	Recommended Load Impedance	Console Gain (approx.)
1. AKG C34	208	200 ohms, nominal; ±20%	500 ohms or greater	50 dB
2. AKG C414EB	10306, 10323	150 ohms or less	500 ohms or greater	45 dB
3. AKG C460B	CK1 Capsules: 71038, 71052 Amplifiers: 04149, 03256	120 ohms or less	500 ohms or greater	45 dB
4. Bruel & Kjaer 4007	104009, 1040039	Less than 30 ohms [actual]	Unspecified	55 dB
5. Cairec CM2050C	Capsules: 3445, 3448 Amplifiers: 5464, 5505	200 ohms rated	500 ohms [or greater]	50 dB
6. Calrec MkIV Soundfield	625	100 ohms approx.; unbalanced, line level ("0 dBu"), transformerless	600 ohms, minimum	0 dB [total gain pre-amp- lifier & control unit: 50 dB]
7. Neumann KMF4	Capsules: 030, 046 Amplifiers: 082, 081	150 ohms, nominal	750 ohms, minimum 1,000 ohms, nominal	40 dB
8. Neumann KU81	02/038	150 ohms, nominal	750 ohms or greater, nominal	40 dB
9. Neumann SM69fet	2094, mfr. date: 1971	200 ohms, nominal	1,000 ohms, minimum	40 dB*
10. Neumann TLM170	3/100, 4/100	150 ohms, nominal, transformerless	1,000 ohms, minimum	40 dB
11. Schoeps CMC54U	Capsules: 29327, 29339 Amplifiers: 10174, 10173	Approx. 35 ohms [actual], trans- formerless	600 ohms or greater	35 dB
12. Schoeps MSTC54 "ORTF"	Capsules: 29101, 29108 Amplifier body: 246	Approx. 40 ohms [actual], trans- formerless	600 ohms or greater	35 dB

\*Note: the value of 35 dB given in the April 1984 R-e/p article is incorrect; the true value is 40 dB for the SM69fet.

#### MICROPHONE ASSESSMENTS

AKG to have "the highest dynamic range of any microphone we know."2 • The AKG C460B "combo" Series is an updated, lower-noise version of the C451/C452EB Series (still available) reported upon previously. The C460B units evaluated here were supplied with CK1 fixed-cardioid 18mm capsules. The amplifier sections have 0 and -10 dB preattenuation, plus "flat," 70 Hz, and 150 Hz bass roll off characteristics. The AKG "combo" modular system is exceptionally versatile, offering a comprehensive choice of capsule types and operating features. All of the microphones loaned by AKG for these tests were well documented, with individual on-axis and off-axis (180-degree) frequency response test results for the specific patterns appropriate for each capsule. Bruel & Kjaer microphones have enjoyed a long and well-deserved reputation as the standard measurement devices for acoustical testing and research applications. Currently, the 4000 Series of microphones is being marketed for use in concert and studio recording. Since extensive calibration data is supplied with each microphone (on-axis free-field response,

sensitivity in mV/Pa, dynamic range and noise information, etc.), the purchaser has available a test and measurement microphone as well as a high-quality unit suitable for studio use. The Model 4007 used in this experiment is the small-diameter (12mm - half-inch - capsule), 48volt phantom-power version; companion units offer 16mm capsules and high-voltage power supply options. B&K is committed exclusively to the manufacturing of pressure transducer (omnidirectional) microphones for audio recording.<sup>3</sup>

• The Calrec CM2050C is one member of a family of general-purpose microphones designed for recording, broadcast, sound reinforcement, and film applications, similar to the modular series from AKG, Neumann, Schoeps, and other manufacturers. The 20mm (0.8-inch) cardioid capsule of the CM2050C is detachable, and may be replaced with omnidirectional or bass roll off cardioid capsules, the latter available with or without windscreens.

• The Calrec MkIV Soundfield concept is truly exceptional: no other system offers the engineer as much in terms of overall versatility, true threedimensional recording capability, and post-production manipulation. Although it is both complex and expen-

sive (almost \$5,000), the Soundfield system is an innovative accomplishment in microphone design. The single microphone contains four capsules mounted as surfaces of a regular tetrahedron, oriented symmetrically and "looking" into three-dimensional space. The physical and electrical properties of the capsule array approximate those of a model spherical transducer as it responds to variations in sound pressure levels. The resulting applications of the design include use of any of the known coincident two-channel stereo techniques. as well as Ambisonic single-point multichannel capabilities. Furthermore, since horizontal and vertical information is included in the Soundfield technique, true three-dimensional or "periphonic" surround-sound reproduction is now possible from a single microphone.

The post-production opportunities provided by the Soundfield system are especially attractive. Even if only three channels of direct microphone outputs are recorded (pre-matrix or "B-Format"), the engineer can "steer" and "zoom" the final stereo image over a wide range of possibilities, while at all times preserving a monocompatible signal. These opportunities are available from the MkIV Control Unit, which has not only compreh-

## TABLE 2: SPECIFICATIONS OF SIX MICROPHONES USEDDURING THIRD EVALUATION SESSION

Recording session of June 13, 1984<sup>\*</sup>. Concert hall temperature:  $68^{\circ}$  F ( $20^{\circ}$ );  $\pm 3^{\circ}$  F. Relative humidity: between 50 and 60%. Barometric pressure: 30.05 inches of mercury (763.3 mm Hg 101.7 kPa). Nominal console input impedances: see Table 1.

Brand and Model Numbers	Serial Numbers	Source Impedance	Recommended Load Impedance	Console Gain (approx.)
1. Crown PZM-31S	PZM units: 003608, 003615 Interface units: 015649, 015710	150 ohms [actual]	1,000 ohms or greater	50 dB
2. Milab DC-96B	4931, 5020	200 ohms, nominal	1,000 ohms, nominal	45 dB
3. Milab LC-25	7672, 7902	300 ohms, each signal lead to ground, transformerless; 200 ohms, nominal equivalent	1,000 ohms, nominal (balanced and floating input)	45 dB
4. Milab XY-82	6334	200 ohms, nominal	1,000 ohms, nominal	40 dB
5. Neumann SM69 (tube)	1601, mfr. date: 1968	200 ohms, nominal	1,000 ohms, minimum	40 dB
6. Neumann TLM170**	3/100, 4/100	150 ohms, nominal, transformerless	1.000 ohms, minimum	40 dB

\*Private recording session: only performers, photographers, and engineering staff present. \*\*Note: These are the same units as no. 10 in Table 1 above, and no. 6 in first evaluation.

# Digital recording gets its own microphone. At Camera Mart.

The VIP-50 by Milab, the prestigious Swedish manufacturer of professional microphones, is the first microphone fully able to cope with the stringent demands of digital recording.

It is transformerless for 48 volt systems and features freedom from phase, harmonic and overload distortion, a noise level approaching the theoretical limit of modern circuit design, and a sonic purity previously unavailable at any price.

The VIP-50 sets new standards of excellence that will be hard to match for years to come.

It's new, and, as you'd expect, it's available right now from Camera Mart.

The more you know about video, the more you can rely on Camera Mart.

MILAB VIP-50 Professional Digital Microphone

The **Camera Mart**, Inc. 456 West 55th Street, New York 10019 • (212) 757-6977/Telex: 1-2078 304 First St., Liverpool, NY 13088 • (315) 457-3703 Sales • Service • Rental



## Simply The Best

Gatex proves that sophisticated signal processors don't have to be expensive or hard to operate. This four channel noise gate/expander affords the user intuitive application with the support of unsurpassed circuit design. And, it sells for about the same price as many single channel noise gate/expander units.

Gatex's low sales price is not achieved through use of antiquated circuitry or by elimination of control functions. To the contrary, Gatex offers state-of-the-art features accompanied by the latest advances in audio electronics to dependably deliver the desired end result time after time.

To obtain fast release times with freedom from dynamic distortion, there's **Program Controlled Sustain**, which automatically lengthens release times as dictated by program content. **Program Dependent Attack** is employed in the Gatex to shorten attack time automatically when required by program content.

Gatex's gating and expansion slopes are optimized to allow the unit to perform noise gating on the entire range of percussion instruments or to deliver a dramatic increase in dynamic range and attenuation of unwanted noise. The inclusion of Valley People's TA-104 VCA in Gatex ensures that no noise or distortion is ever added to the signal being processed.

Gatex...Simply the best!

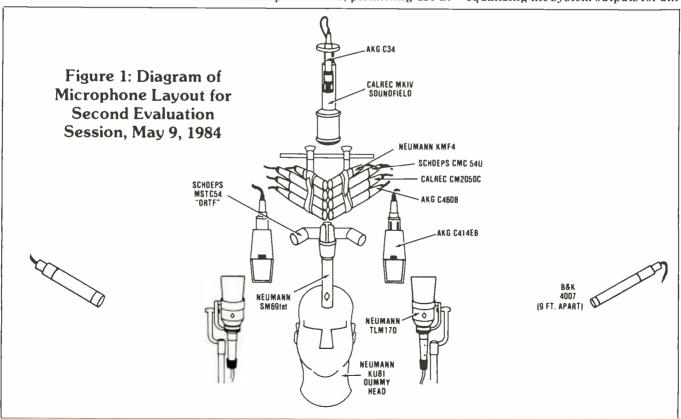


USAudio Inc./P.O. Box 40878/NASHVILLE, TN 37204/(615) 297-1098

ensive control, metering, and test-tone features, but also line-level inputs for manipulation of pre-recorded "B-Format" information. (The four "B-Format" signals X, W, Y, and Z are front/back-facing figure-of-eight, omnidirectional, left/right, and up/down, respectively; for horizontal sound fields, the Z signal is set to zero.) No other microphone in this series of evaluations elicted as much interest from our musicians, engineering staff, and students.<sup>4,5</sup> [For more details the interested reader is referred to the article "Ambisonic Surround-Sound Technology for Recording and Broadcast," published in the December 1983 issue of R-e/p — Editor.]

• The Neumann KMF4 is the latest and smallest in the KM Series of miniature multipurpose microphones. It employs a cardioid capsule in a housing measuring only 17mm in diameter by 38mm (1.5 inches) long, which may be located up to 5m (16 feet) from the KM amplifier. The manufacturer's intention was to provide an easily concealed, cardioid studio microphone for stage and television productions, permitting use at greater distances than those usually associated with miniature pressuretransducer (omnidirectional) units.

• The Neumann KU81 is the redesigned successor to the KU80 dummy head. The dummy head technique (referred to more artfully in German as Kunstkopf) is binaural, or intended for two-channel headphone reproduction. However, the design criteria for the KU81 have taken into account its applications for eventual stereophonic loudspeaker reproduction (as well as binaural headphone monitoring) by equalizing the system outputs for uni-





Actual microphone layout on Clapp Recital Hall Stage during second evaluation session, May 9, 1984

form frequency response in a diffuse, or reverberant, sound field. <sup>6,7,8</sup> One obvious reason for developing twochannel stereo techniques that are headphone/loudspeaker compatible is today's widespread use of "Walkperson"-type listening devices.

• The Neumann SM69fet and TLM170 are respectively the firm's coincident stereo (MS, XY) and transformerless studio microphones. (See full descriptions on page 123 of the April 1984 issue of  $R \cdot e/p$ .)


• The Schoeps CMC54U is the "flat" response, cardioid member of the Colette family of modular microphones. Like the AKG C450/460 "combo" and Neumann KM Series, the Schoeps line offers a comprehensive set of choices. Distinctive features of the Colette microphones are transformerless, high-level outputs, and the exclusive use of small diameter (approximately 20mm) single capsules - even for hypercardioid and bidirectional patterns. Selection of polar characteristics in multipattern Schoeps microphones is accomplished by changing acoustic-mechanical elements, and not by varying polarization voltages, as in the case of dualelement capsules. A recent addition to this series is the BLM3 boundary layer microphone, identical in concept to the Crown PZM-31S units borrowed for this evaluation.

• The Schoeps MSTC54 is a stereo microphone designed according to the ORTF principle of recording. This technique, developed by the French national broadcasting authority, Office de la Radiodiffusion-Television Francaise, utilizes two cardioid pickups spaced 170mm (6.7 inches) apart and placed at a 110-degree angle. Since its MK 4 capsules are identical to those in the CMC54U microphones, the availability of this system offered the opportunity to compare the ORTF and XY techniques. The MSTC54 is the only stereo microphone system known to this author to be constructed according to ORTF principles. Most persons devoted to this technique simply set up two separate cardioid microphones at the proper spacing and angle. Schoeps has available the UMS20 universal stereo bracket, which easily accomplishes this purpose, in addition to providing mounting configurations for XY, MS, and near-coincident methods for recording in two-channel stereo.

#### SESSION #3:

• The Crown PZM-31S is an example of Pressure Zone<sup>™</sup>, boundarylayer, or acoustical-boundary microphone design. This principle "seeks to integrate the transducer into one of the natural planes found in the acoustical environment to be reproduced. Embedding the microphone in an acoustically reflective surface where only pressure phenomena exist . . . eliminates the comb-filter and interference effects usually considered unavoidable in more conventional setups, where complex cross-patterns of standing waves cause frequencydependent cancellations and reinforcements throughout the spectrum."9

These advantages must be balanced against known problems of the boundary-layer concept. Low-frequency response is directly dependent upon the area of the acoustical boundary: The transducer is usually mounted on floor, wall, or other very large surfaces, which should approximate one-half of the wavelength of the lowest frequencies to be recorded. Further-



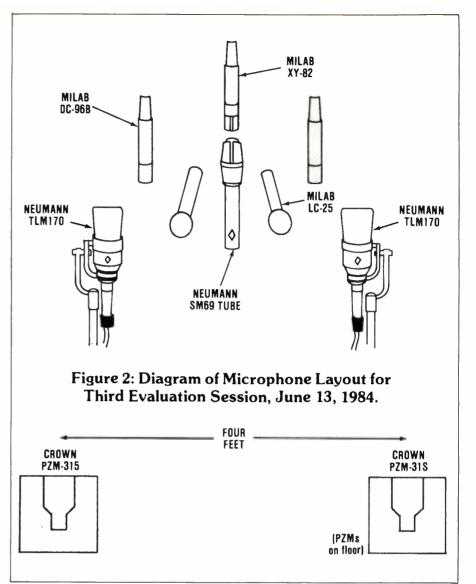
#### MICROPHONE ASSESSMENTS

more, the hemispherical polar pattern of PZM<sup>™</sup> microphones behaves very much like an omnidirectional pattern, greatly limiting the effective use of such devices in stereo recording. "PZMs used as a spaced pair for stereo recording have all the flaws that spaced omnis do, such as poor image focusing. PZMs provide sharper imaging if mounted back-to-back on boundaries as a coincident or nearcoincident pair."10 Unfortunately, such boundaries are likely to become ungainly and cumbersome if they are expected to provide adequate lowfrequency response and mounting positions conducive to proper coincident stereo techniques.<sup>11</sup>

• The Milab DC-96B is unusual for at least two reasons. First, it utilizes a fixed-cardioid, dual-membrane capsule (open on both sides) that obtains its pattern from polarizing voltages. This can be considered the opposite approach from that employed by Schoeps, where single capsules for all patterns are the rule. The second unusual feature of the DC-96B capsule is the rectangular shape of the aluminized membranes. The apparent design premise of the rectangular capsule relates to the manufacturer's preference for two minor resonances (at the wavelengths of the two dimensions of the rectangle) in comparison to a single, more pronounced resonance determined by the diameter of a circular capsule. However, there are circular-capsule Milab designs, as

seen in the following two examples. • While the Milab LC-25 may look like a vocalist's microphone for handheld use, this was not the manufacturer's design intention; instead it is a fixed-cardioid, large-diaphragm studio microphone for use three to six feet or more from the sound source. Applications of this transformerless unit range from use with solo instruments or voices to the recording of large groups in reverberant environments. It can be supplied as a balanced, transformerless, line-level output device, in which case it is referred to as the LC-25LL.

• The Milab XY-82 is a smalldiaphragm, fixed-cardioid stereo microphone intended for use in the XY coincident technique (the MS technique being impossible with this design because no bidirectional pattern is provided). One of the capsule housings may be rotated through a 180-degree arc, permitting coincident pickups at varying angles, or use where both capsules are in the same plane (i.e., parallel), as in certain "backup" or multiple-feed situations.



The XY-82 can be considered a direct competitor to the AKG C33 stereo microphone, which is identical in appearance to the more versatile C34 stereo unit of this evaluation, but which is limited to two fixed-cardioid patterns for XY use. All Milab units loaned for this experiment were documented with individual frequency response curves for each capsule.

• The Neumann SM69 (tube) stereo microphone is the immediate predecessor of the current FET version, utilizing two miniature AC701 vacuum tubes as impedance-matching devices (one each for the dualmembrane 28mm [1.1-inch] capsules) plus a special high-voltage power supply and remote pattern selector (nine patterns per capsule). In all other respects regarding operating features and physical appearance of the microphone itself, it is identical to the contemporary FET version. (Incidentally, The Neumann emblem is black on vacuum-tube models, and purple on field-effect transistor models.)

• Neumann TLM170: the control

microphones; see page 123 of the April 1984 issue of  $R \cdot e/p$  for full description.

#### **Stereo Microphone Techniques**

A brief overview of the "classical" microphone techniques for recording in two-channel stereo was provided in the previous survey, and is a topic that has received an enormous amount of attention throughout the literature; it continues to be a source of interest — even fascination — among audio researchers and practitioners. A lengthy bibliography could be compiled on the subject: items 12 through 18 in the notes and references listed at the end of this article list some selected sources, spanning a 26-year period.

This second round of microphone evaluations was conceived not only to provide a means for comparing perceptions of qualitative differences of many brands and models of microphones, but also to document and compare a variety of stereo microphone techniques. There is no doubt that subjective judgements, on my own part and on the part of the many





Announcing the Soundtracs CM4400 mixer.

From today conventional mixers with analogue switching are redundant!

With pre-programmed muting, trip facility and external synchronisation to time codes the applications in recording, broadcast, theatre, video production and television are endless. (The CM4400 is also very very quiet with no discernible digital noise!)





"In terms of most performance parameters the complete unit is excellent and there is little adverse comment-". Hugh Ford Studio Sound Review, November 1984



Dealer list and brochure for professional products from: Soundtracs Inc. 125 Simpson Street, N.W., Atlanta, GA 30313 (404) 223-6093 Dealer list and brochure for music industry from: MCI Music Inc. 745 One Hundred and Ninth Street, Arlington, Texas, 76011. Tel: (817) 469 1600 In Canada: Omni Media Corporation Ltd 9653 Cote de Liesse, Dorval, Québec H9P 1A3 (514) 636 9971

#### MICROPHONE ASSESSMENTS

other participants in the listening tests, could not and cannot be avoided in evaluations such as this. Subjective elements, it must be granted, often make it difficult to separate *microphone* qualities from *stereo* qualities. But I maintain that there is no substitute for direct experience, under actual, practical recording conditions, in learning firsthand about the inherent differences, advantages, and disadvantages of various stereo recording techniques, or about the microphones themselves that are required for the realization of such techniques.

Table 3 lists the stereo techniques

employed in the second and third evaluations with the appropriate microphones as utilized. Note that each pair of microphones, and each stereo microphone, was set up in Clapp Recital Hall so that all received as identical an acoustical signal as possible. Within the confines of the respective stereo techniques, no microphones were intentionally positioned to have an advantage over the others. Again, I readily grant that it is physically impossible to set up this number of microphones in such a way that each pair, or each stereo unit, receives exactly the same acoustical information.


Stereo Monitoring From the outset of our listening

### TABLE 3: STEREO MICROPHONE TECHNIQUESUTILIZED DURING CURRENT EVALUATIONS

Stereo Technique*	Microphones	Evaluation Number (2) = May 9, 1984 (3) = June 13, 1984
Coincident MS, Matrixed to Left and Right Channels	AKG C34 Calrec MkIV Soundfield* Neumann SM69fet Neumann SM69 (tube)	(2) (2) (2) (3)
Coincident Cardioid XY	AKG 460B Calrec CM2050C Calrec MkIV Soundfield* Neumann KMF4 Schoeps CMC54U Milab XY-82	(2) (2) (2) (2) (2) (2) (3)
Coincident Figure-of-Eight (Bidirectional) or Blumlein XY	Calrec MkIV Soundfield**	(2)
Slightly Spaced (1 ft., 30cm or less) Cardioid Pairs, approx. 45 <sup>0</sup> toed-out angle	AKG C414EB Neumann TLM170 Milab DC-96B Milab LC-25	(2) (2) and (3) (3) (3)
ORTF	Schoeps MSTC54	(2)
Widely-spaced (9 feet/2.8m) Omnidirectional Pair	Bruel & Kjaer 4007	(2)
Widely-Spaced (4 feet/1.2m) PZM pair, on floor	Crown PZM-31S	(3)
Binaural Dummy Head	Neumann KU81	(2)
Single-point Ambisonic Surround-sound	Calrec MkIV Soundfield**	(2)

\*Note: All microphones were located approximately 7 to 8 feet (2 to 2.5m) above the floor of the stage on a line about 4 feet (1.2m) downstage from the singer, *except* the B&K 4007s and the PZM units. The 4007s were on 6 feet (1.8m) stands, on the same line as the cluster of microphones, spaced 9 feet or 2.8m [!] apart. The PZMs were on the floor, on a line approximately 3 feet (90cm) from the singer, spaced 4 feet or 1.2m apart. See photographs of the recording sessions, and Figures 1 and 2.

\*\*Note: In addition to recording the *stereo* output from the Soundfield system onto the Studer/telcom 15 ips 24-track tape during the May 9 evaluation, its B-Format outputs were simultaneously recorded by a four-channel Ampex ATR-100, operating with Dolby A-Type noise reduction systems (15 ips, Ampex 456 Grand Master half-inch tape). The Ampex/Dolby B-Format recording provides the recovery of all four techniques (\*\*) shown above (Matrixed MS, Cardioid XY, Blumlein XY, and Single-point Ambisonic), as well as others beyond the scope of this project. I am indebted to Steven Sergeant, our audio engineer, for his assistance with the Soundfield B-Format recording.



Detail of microphone layout during third evaluation session, June13, 1984.

tests, it became evident that we could not expect our 20 participating auditioners in the second and third round of evaluations to concentrate simultaneously upon their perceptions of *stereo* quality and *microphone* quality. Hence, the composite "ratings" listed later in the Microphone Evaluations section were based upon a conscious emphasis on the qualities of the individual transducers themselves; judgements relating to variations in stereo-technique preferences, however, could not be completely avoided.

The rankings of stereo technique that follow are therefore entirely my own, and have been formulated after extensive listening over our Control Studio A monitor loudspeakers (two each JBL Model 4320 for stereo and four each Model 4310 for surround sound) and a selected pair of AKG K-141 stereo headphones.<sup>19</sup> In all listening tests, the loudspeakers and headphones were driven by the appropriate outputs of McIntosh MC2505 twochannel power amplifiers.

The frequency response of the AKG K-141 headphones has been measured at the University's Speech and Hearing Center utilizing a Bruel & Kjaer "KEMAR" head containing a B&K half-inch, Model 4134 calibrated pressure transducer within the artificial ear. The K-141 headphones were driven by the headphone output of a Crown D75 power amplifier, which was in turn fed from a General Radio 1304-B oscillator calibrated to remain within ±0.5 from 10 Hz to 25 kHz. The output of the B&K 4134 pressure microphone was connected to a B&K Model 2033 spectrum analyzer, the paper-tape linear response curve from which was then redrawn on semi-log paper by Steven Sergeant, who supervised the test.

Figure 3 shows the response in the left K-141 earphone. This curve, which resembles but is not identical to that of the right earphone, is characteristic of "artificial ear" measurements of earphone response. Our measurement confirmed that this specific K-141 conforms to the design expectations of the manufacturer.<sup>20</sup>

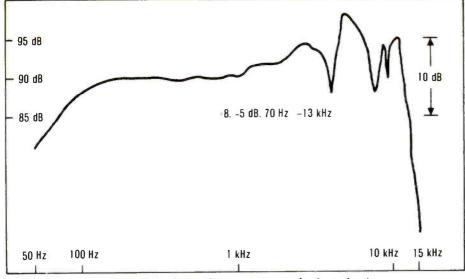


Figure 3: Left earphone response of selected pair of AKG K-141 stereo headphones.

#### Notes and References

1. All microphones involved in the second and third experiments are powered according to DIN 45 596, except the MkIV Soundfield and the two versions of the SM69 — these use special power supply/control units offering remotely selectable patterns. The AKG C34's pattern controller works in conjunction with standard DIN 45 596 power sources.

2. This claim has not gone unchallenged; see "Editorial note." *Journal of the Audio Engineering Society*, Vol. 32, No. 9 (Sept. 1984), page 678.

3. See Philip White, "Evaluation of studio microphone performance using time delay spectrometry techniques." Paper, Audio Engineering Society Convention, Oct. 23-27, 1982. Naerum, Denmark, Bruel & Kjaer, [1983].

4. Michael A. Gerzon, "With-height sound reproduction." *Journal of the Audio Engineering Society*, Vol. 21, No. 1 (Jan.-Feb. 1973), pages 2-10.

5. J. Howard Smith, "The Sound Field microphone." *db*, Vol. 12, No. 7 (July 1978), pages 34-36.

6. Georg Neumann GmbH, specification sheet no. 12212 80201 for KU81 dummy head. Berlin, August 1982.

7. Klaus Genuit, "A contribution to the optimizing of some 'dummy head' recording systems." Report of the 12th Tonmeister Conference, Munich, 1981, pages 218-243 (in German).

8. Stephen Peus, "Development of a new studio artificial head" (transl. S.F. Temmer). *db*, Vol. 18, No. 5 (June 1984), pages 34-36.

9. Schalltechnik Dr.-Ing. Schoeps GmbH, specification sheet no. 830502 for BLM3 boundary layer microphone. Karlsruhe, 1983.

10. Bruce Bartlett, letter to the author, May 22, 1984.

11. See Michael E. Lamm and John C. Lehmann, "Realistic stereo miking for classical recording." *Recording Engineer/ Producer*, Vol. 14, No. 4 (Aug. 1983), pages 98-109.

12. Journal of the Audio Engineering Society, Vol. 6, No. 2 (Apr. 1958). Issue devoted to stereophonic sound; includes a reprint of Alan Dower Blumlein's British Patent Specification 394,325, pages 91-98, 130.

13. Carl Ceoen, "Comparative stereophonic listening tests." Journal of the Audio Engineering Society, Vol. 20, No. 1 (Jan. - Feb. 1972), pages 19-27.

14. Bruce Bartlett, "Stereo microphone technique." *db*, Vol. 13, No. 12 (Dec. 1979), pages 34ff.

15. John Eargle. *The Microphone Handbook*. Plainview, NY, Elar Publishing, 1981.

16. Wesley L. Dooley and Ronald D

Streicher, "M-S stereo: a powerful technique for working in stereo." *Journal of the Audio Engineering Society*, Vol. 30, No. 10 (Oct. 1982), pages 707-718.

17. Lamm and Lehmann. op. cit.

18. Michael Dickreiter, Mikrofon-Aufnahmetechnik (Microphone recording technique). Stuttgart, S. Hirzel Verlag, 1984 (in German).

19. See the previous article (*R-e/p*, April 1984, page 126) for an anechoic frequency response test of the JBL 4320s. Information regarding anechoic test results for the JBL 4310s may be obtained by writing to Lowell Cross, School of Music, The Univ. of Iowa, Iowa City, 1A 52242.


20. Internal memorandum, Akustische and Kino-Gerate GmbH. Dr. C. Poldy, "The philosophy of modern headphone design." AKG Information [in-house paper], Vienna, undated. The latter describes the problems of measuring headphone response with an artificial ear.

In the conclusion of this two-part article, to be published in the February 1985 issue, Lowell Cross will present a subjective appraisal of the various stereo microphone techniques outlined above, and will tabulate the results of listening tests made during the two evalluation sessions — Editor.

### wireworks enhancement products just did the impossible ! they made the multicable components group better than ever.

Just when you thought Wireworks had already designed every product you could possibly need to create the cabling system of your choice... we introduce the Enhancement Products. That's because it's our job not only to meet your cabling needs, but to anticipate them. Designed to increase and complement the capabilities of Wireworks Multicable Components Group, Enhancement Products offer you unprecedented cabling possibilities.

For information, call or write your Wireworks Sales Office.



#### Northeast:

DMILLBROOK SOUND STUDIOS (Millbrook, New York) is a new 24-track facility run by engineer George Cowan and studio manager Rick Kennell. Featured is a new custom-built 36-input Neotek Series 3C console with 36 inputs and eight stereo sub-groups. According to Cowan, "The console was chosen primarily for its unsurpassed audio quality. Neotek's design philosophy coincides with our own outlook. The audio circuitry, beginning with the transformerless mike pre-amps, has the dynamic range necessary for digital recording. The channel equalizers are wonderfully musical; it is rare to have to use any outboard EQ for anything now. Though the board is logical and very user-friendly, the emphasis is on good sound. We wanted automation but not at the price of mediocre sound quality. The Neotek design, with its sub-grouping and group muting capabilities, allowed us to wait for a really good automation system. We are looking toward a versatile automation system, like moving fader GML, with its ability to read automation data generated by different systems." The studio boasts a large 25- by 40-foot relatively quiet room, a large very "live" room, and two isolation booths. Other control-room equipment includes an Ampex MM-1200 24-track, and autolocator, Otari MTR-10 and MTR-12 half-inch, two Orban Dynamic Siblance Controllers, two Aphex Aural Exciters, Valley People Kepex IIs and Gain Brain IIs, a UREI 1178 dual peak limiter, two dbx Model 160X limiters/compressors, four Orban stereo parametric EQs, four White third-octave EQ, an Eventide H910 Harmonizer, an Ursa Major 8X32 digital reverb, a pair of UREI 8118s, JBL 4411s, Yamaha NS-10Ms, and Auraton Sound Cubes, and a wide range of microphones from AKG, Sennheiser, E-V, Crown, Countryman and Neumann. P.O. Box 317 — Route 44, Millbrook, NY 12545. (914) 667-3733.

317:E

CBS RECORDS (New York City) has taken delivery of two Sony PCM-3324 digital multitracks. The first phase of a long range plan to equip CBS Records facilities with all-digital capabilities began with the acquisition of PCM-1610 digital processors. According to Cal Roberts, senior VP of operations/marketing, "CBS probably has the largest arsenal of PCM-1610 processors in the country. When we investigated digital multitrack recorders, we looked at a number of different products. No one seemed to have a practical, functioning system like Sony's PCM-3324, which drew a consensus of favorable opinions from all of us here at CBS Records." The 3324's editing capabilities offers tremendous flexibility, believes director of recording operations Roy Friedman. "Along with ease of operation, these recorders provide us with the quality we need to meet our rigorous recording standards," he said. "Sony digital recorders are the most reliable. We've had fewer problems with the digital two-track and multitracks than with any other recording technology we've used." Initially the units will be used for mixdowns and remixes of existing classical music releases. Not only will these be made available to consumers on Compact Discs, but CBS Records will take its analog recordings from its archives and transfer them to digital masters to preserve them in their original musical format. Once the archives are remastered, the company plans to begin digitally recording future releases. New York, NY.

□PRODUCTION ONE (Philadelphia) a new, full-service audio production house recently celebrated its grand opening. "We offer everything a client could need for audio production," says studio manager Cathy St. John. "Besides our all new equipment, such as the BI-MIX 1280 mixing console, Tascam 58-0B eight-track and 52 two-track recorders, and Tascam 122 cassette deck, we have a variety of instruments, including a Yamaha PF-15 piano, Roland 106 programmable synthesizer, and a Linndrum computer. We have two studios, an isolation booth, pre-production lounge, plus a complete sound effects and music library." Mike St. John is the facility's new owner/producer. "This facility has been my dream for a long time," he enthuses. "Now that it's here, my partner Jeffrey Singer and I are looking forward to serving the production needs of the area, and will specialize in jingle production and custom TV and radio commercials." 1610 South Second St., Philadelphia, PA 19147. (215) 925-1124.

DSQUIRES PRODUCTIONS (White Plains, NY) has taken delivery of the first Mitsubishi XE-1 Electronic Editing System in North America for digital recording of classical music, according to company president Gregory K. Squires. The XE-1 editor is designed to work with the two X-80 digital two-tracks recorders the facility also has purchased. "For classical music recording, electronic editing is greatly preferred," Squires explains. "The ability to rehearse your edits before actually performing them allows a degree of perfection unavailable with analog systems. Variable electronic crossfades and the ability to reset levels digitally allow for flawless edits between different takes." Squires has worked on most of the available digital recorders, and his selection of the Mitsubishi XE-1 system was based on an educated, hands-on opinion. "Each machine has its own particular advantages," he says. "But one of the things I respect most about the Mitsubishi X-80 is its ability to monitor during recording, which is a big plus because it give you the confidence that you are actually recording reliably." 196 Maple Avenue, White Plains, NY 10601. (914) 997-1603.

DAUDIO TECH RECORDING (New York City), owned by Joe Bankowski, is a 24-track audio-for-video production facility. Equipment includes an APSI 36/32 console, a Soundcraft SCM-762 multitrack, an Otari MTR-12 half-inch, and Ampex ATR-104 half-inch/four-track, and an Otari MX-5050B two-track. Outboard gear comprises an Eventide H949 Harmonizer, Lexicon Super Prime Time with memory, Deltalab Acousticomputer DL2, four Lexicon PCM-42s, 10 Drawmer 201 dual gates, four Valley People Dynamites, two UREI LA4s, four dbx Model 165As, Aphex Aural Exciters, and Aphex Compellor. A complete MIDI network includes a Roland MSQ-700, SBX-80 SMPTE controller, Yamaha DX-7 synthesizer, Oberheim OB-8, DSX, and DMS, Yamaha CXF-5 computer for the DX-7, and the DX-9. Control room dimensions are 15 by 24 by 13 feet, and the studio measures 40 by 26 by 19 feet. 548 Eighth Avenue, Suite 602, New York, NY. (212) 719-9540.

SHEFFIELD AUDIO/VIDEO (Phoenix, Maryland) has installed a new Solid State Logic SL4000E automated console with Primary Studio Computer and Total Recall in Studio A. According to audio manager Richard Van Horn, "We are using the new console for both recording audio sessions, as well as for Audio-with-Video. We just got a contract for DIR Broadcasting for the *King Biscuit Flower Hour.*" Regarding the equipment selection, Van Horn says, "we picked up an SSL board because I got nothing but rave reviews from everybody that has one. That sold me all by itself. Plus, because we like the board." The new SL400E is linked to a Studer A800 24-track via a BTX Softouch synchronizer. 1318 Sunny Brook Road, Phoenix, MD 21131. (301) 628-7260.

#### Southeast:

□ QL MOBILE RECORDING (Coral Gables, Florida) is operating "Criteria's Wheels," according to an agreement reached between the QL and Criteria. The mobile recording trruck will be equipped in the near future with a 32-track Mitsubishi X-800, as well as standard 24- and 46-track analog configurations. According to QL president and chief engineer **Rob Burr**, who plans to offer digital multitrack rates competitive with current analog remote rates, the 26-foot GMC Trans Mode Van currently is equipped with a digital-ready, customized MCI JH-600 Series 36 in/out console, twin MCI JH-24 multitracks and/or Criteria's digital multitrack. Other onboard gear includes a large collection of microphones, delays and effects. Two 27-input mike splitters and 500 feet of snake will enable the truck to interface easily in any production situation, Burr adds. Now that Century One Productions, a full-service

# martin rents AMS martin rents Aphex martin rents Calrec martin rents hhx martin rents Dolby martin rents Eventide martin rents Lexico martin rents Ne martin rents Utari martin rents Quan martin rents the best

Whether you need mic stands or a multi-track tape machine, a vintage tube mic or the latest, greatest digital reverb, Martin Audio now rents a full selection of the most-wanted pro audio equipment.

And Martin Rentals has much more to offer than just the best equipment. Martin's applications experts can help you choose and make use of the right equipment for the job. Our renowned technical services staff makes sure that you get the right cables and that every item works every time you rent it. But perhaps above all, Martin's commitment to you is to make each and every rental the best it can be.

So, next time you need to rent, don't just rent equipment...



423 West 55th Street/New York NY 10019/(212) 541-5900/Telex 971846

For additional information circle #63

video production firm, has joined forces with Criteria Studios, the facilities available at the new Criteria complex are described as being among the finest anywhere in the world. Burr, who has been using digital technology for the last three years, sees the remote recording market eagerly embracing multitrack digital next year. "Audio-for-Video is suddenly being taken very seriously due to several factors. Stereo Television is a big reason for the rapid upgrading of the audio chain in television broadcasting. Only digital multitrack can deliver that uncompromised fidelity that will soon be the norm. The new Hi-Fi VHS and Beta systems are going to drastically contradict the old adage that the consumer cannot recognize quality audio. Due to their superior signal-to-noise ratio, duplication masters for these mediums must consist of high quality video married to digital audio. This means keeping the sound in the digital medium from the beginning to end." 314 Romano Avenue, Coral Gables, FL 33134. (305) 446-2477.

DUKE UNIVERSITY RECORDING STUDIO (Durham, North Carolina) has taken delivery of an Otari MTR-12C 1/2-inch mastering machine, said to be the first in the region. According to Frank Konhaus, studio manager, the 12-inch reel capacity upgrade was in response to classical recording clients' desire for 30 ips, no-NR recording. The studio is equipped with a Neotek Series II 20/16 desk, MCI multitrack, dbx, Orban, and DeltaLab outboard gear, and Dahlquist monitors. In addition, the facility has added video capability with the construction of a 34-inch video production room, equipped with a Sharp XC-800 camera,



Chyron VP-1 character/graphics generator, JVC VCRs and video monitors, and EECO timecode editing controller. 036 Biddle Music Building, Duke University, Durham, NC 27708. (919) 684-3460.

FLORIDA SOUND (Clearwater, Florida) is a new 24-track facility for Tampa Bay area musicians, bands, commercial composers and broadcast advertising producers. Equipment highlights include a Neve 8068 MkII 32-in/24-out console, Studer A80VU 24-track and A80RC two-track, Lexicon digital reverb, and UREI 813B Time Aligns monitors. According to chief engineer, Gary Rivera, "Florida Sound is by far the most well-equipped sound recording center on Florida's west coast." 3350 Ulmerton Road, Clearwater, FL 33520. (813) 577.7113.

FLDRIDA SOUND - new 24-track studio

Columbia, Maryland) has purchased a brand new Toyo grand piano, which will be the centerpiece of the new wood floor in Studio A. Other additions include two Symetrix 522 multipurpose processors, and additional Sennheiser 421 and 441 microphones. 6655H Dobbin Road,

Columbia, MD 21045. (301) 596-0600. MORRISOUND RECORDING (Tampa, Florida) has installed an automated 32 channel Sound Workshop Series 34 board

with high-resolution meters, and a new pair of UREI 813B monitors. Album projects and jingle productions form the mainstay of the facility's business. 5120 North Florida Avenue, Tampa, FL 33603. (813) 238-0226.

SOUTHERN TRACKS RECORDING STUDIO (Atlanta, Georgia) is a new facility dedicated to the memory of former Lowery Music Group vice president, Mary Tallent, who was killed in an automobile accident in December, 1983. Construction of the new studio, located behind the offices of The Lowery Music Group in Atlanta, was necessitated when the former Southern Tracks Studio was torn down to make way for a Metro Atlanta Rapid Transit rail station. Studio design was by George Augspurger of Perception, Inc. According to Augspurger, the fact that Southern Tracks was built from the ground up enabled him and architect John Edwards to include a number of acoustic-enhancing designs and construction techniques in the studio and control room. "In addition to being one of the quietest studios in the country - which is very important in these days of digital recording - Southern Tracks offers five distinct recording areas, each with variable acoustics," he says. The large main room includes three isolation booths, each with variable acoustic panels. The control room houses a Harrison automated console with both Studer and Ampex tape machines. Studio manager is Mike Clark. 3051 Clairmont Road, Atlanta, GA 30329. (404) 329-0147.

#### South Central:

DALLAS SOUND LAB (Irving, Texas) has purchased a Sony PCM-3324 digital multitrack, and a Kurzweil 250 digital synthesizer. According to the studio's Johnny Marshall, the new 88-note polyphonic synthesizer has the ability to use artificial intelligence to reproduce sampled acoustic sounds. "It is the first digital sampling system with touch-sensitive keyboard to make a more realistic, emulative natural acoustic sound," he states. "A 12-track digital sequencer inside the 250 makes it possible to score demos without ever rolling tape in the studio." The studio also has installed a computer to interface with the Kurzweil 250, which will allow the system to sample any acoustic sound in the studio, spread over the 88-note keyboard, to be used at any time. "Artists who previously could not afford to have large full-scale orchestration because of budget parameters," Marshall adds, "can now afford and can realistically create the sounds of strings and horn instruments." The PCM-3324 was supplied by Audio Intervisual Design, Los Angeles. 6305 North O'Conner Blud., Irving, TX 73039. (214) 869-1122.

SOUNDS UNREEL STUDIOS (Memphis) is a new 24-track facility owned by Jon

Hornyak and Don Smith. Design work for what will eventually be a two-studio complex was handled by Phase Audio, Inc., a Memphis-based sound contracting firm. The control room is equipped with a Sound Workshop Series 30 28/24 console, Otari MTR-90 II 24-track with Autolocator, Otari MTR-10 two-track, Ursa Major 8X32 digital reverb, and other outboard gear by dbx, Lexicon, Roland, Korg and Symetrix. The control room monitors are a custom JBL/TAD system, designed and installed by Steve Durr of Nashville. 1902 Nelson Avenue, Memphis, TN 38114. (901) 278-8346.

THE NASHVILLE NETWORK (Nashville) has taken delivery of a second Harrison TV-3 console for stereo teleproduction and post-production at the country-music cable television network. "The Nashville Network was delighted to find a top-of-the-line, professional audio console that provides the facilities to easily and effectively handle Stereo TV



NASHVILLE NETWORK — Harrison TV-3

sound," comments Hugh Hickerson, director of engineering for Opryland, USA Broadcast Properties, of which TNN is a part. "We wanted to buy quality. And, the Harrison TV-3 provided us the greatest ease of attaining our needs for TV of any non-custom consoles." 2806 Opry Lane Drive, Nashville, TN 37214. (615) 889-6840.

DOVE & NOTE RECORDING COMPANY (Houston, Texas) recently completed a recording session with the Boston

Symphony Orchestra, using Crown PZM extensively. D&N supervised the overall project, did the recording engineering and performed the live stereo mix. Digital Entertainment Corporation supplied a Mitsubishi 32-track X-800, while Digital Services, Houston, provided the remote studio facilities. Houston, Texas.



IBIBEIE

OMEGA AUDIO (Dallas, Texas) has acquired the former Wally Heider Mobile Unit #2 from The Record Plant, Los Angeles, Omega has subsequently refurbished the facility, based on a 1978 GMC Loadstar, to now include an Automated Processes, 38-in/24-out console with 550 EQ and program busses equipped with eight stereo VCA groups; a 600-foot snake with 54 transformer isolated splits; 95 various microphones with models from Neumann, AKG, EV, Shure, Crown, Sony, and Sennheiser; JBL 4430 monitors, with UREI 539 EQ. and Auratone monitors; two Otari MTR-90 24-tracks; two Otari MTR-10-4 two/fourtracks; two Technics cassette decks; a dbx Model 165 limiter, two model 162 stereo limiters, and two model 160 limiters; two UREI 1176LN limiters; a Teletronics LA2A limiter; an Orban stereo parametric EQ; an RTS two-channel IFB and intercom system; Lexicon 224X digital reverb; two MXR .01a digital reverbs; and two DeltaLab Super Time

Line digital delay lines. In addition, the studio has a Mitsubishi X-80 digital two-track, and will take delivery of an X-800 early next year. 8036 Aviation Place, Dallas, TX 75235. (214) 350-9066.

#### Midwest:

□ TONE ZONE STUDIOS (Chicago, Illinois) is a new recording complex owned and operated by Jesus People USA-FGM. The main studio, a 700-square foot room with a 20-foot ceiling, was designed and built as a "rock n'roll room," and has a large marble floor, three isolation booths, and UREI 813 playback monitors. The 320 square-foot control room is a LEDE room (currently in the process of registration), designed by Glenn Meeks from Comcast Communications, Indianapolis. Equipment includes and Otari MTR-90 Series II 24-track, MTR-12 half- and ¼-inch two-track and a Harrison MR-4 36-input console. Outboard gear includes dbx, UREI, Symetrix, Drawmer and OmniCraft compressers/limiters/gates; Orban and Ashley equalizers; Lexicon, Eventide and DeltaLab delays. A Studio Technologies Ecoplat1 1 and Quantec Room Simulator are used for reverb. Monitoring is handled by a pair of UREI 6500 power amps and UREI 813-B Time-aligned speakers; Yamaha NS-10s and Auratones are also available for auxiliary monitoring. Studio playback and cue mixes are powered by Hafler amps. A full compliment of Neumann, AKG, Sennheiser, Crown, EV and Shure microphones are available, as well as some vintage tube microphones. Available instruments include a Yamaha C-7 Grand piano, Yamaha DX-7 and Roland synthesizers. Simmons and Linndrum machines with trigger interface. The engineering and maintenance staff is currently comprised of Roger Heiss and Roy Montroy. 4707 N. Malden, Chicago, IL 60640. (312) 664-5353.

## MX1688 Recording Mixer

### 16 x 8 x 2 with control room mixing

The Carvin MX1688 recording console offers the pro-fessional quality features and signal performance you've grown to expect from Carvin! Use of the finest components and professional audio design enable the MX1688 to interface with any pro-fessional tape deck. For additional info on this console and Carvin's complete product line send \$1 to Carvin. Pent. product line send \$1 to Carvin, Dept. RP62, 1155 Industrial Ave., Escon-dido, CA 92025. A similar 16 x 4 x 2 MX1644 mixer is available for \$1995.

- Recording Features Eight Track Studio Control Center Input/Output Channel Organization Independent & Into 2 Monitor Mixer

- Three Band Parametric EQ w/ Dekat Switch Three Band Parametric EQ w/ Dekat Switch Mute and Solo on all Input and Output Channels Two Effects Returns w/ Pan and Solo Talkback w/ Built-in Mic and Monstor Dimming Peak Warning Indicators w/Peak Stretching Patch Points on all Channels

- Patch Points on all Channels Microphone Phaniom Power Cue and Effects Sends from Output Channels
- Alternate Metering of Cue and Two-Track Quick Tape Playback Through Monitors Independent Mic and Line Preamps

- Studio Feed w/ Source Selection Totally Modular Internal Construction Input Noise of -127 dBv. THD less than .05% 20 dB headroom at All Stages
- P.A. Features

- Fight Sub-Groups w/ Solo and Mute Channels Assignable to L & R Stereo Output Four Independent Monitor Mixes Available Headphone Monitoring of Main or Monitor 11 Step Gain Controls for Easy Set-up Talkback to Monitore
- Talkback to Monitors

+49 Frt. duct Information Free 800-854-2 Calif 800-542-6

MX1688

For additional information circle #64

Carvin

20 1962

State cm

Carn 11000 □ UNIVERSAL RECORDING (Chicago) has taken delivery of a Mitsubishi X-80 digital two-track. According to Universal president, Murray Allen, the machine was chosen for its simplicity of operation and advanced editing capabilities — which he sees as being superior to those currently found on other digital machines. "The engineers here really enjoy working with it because it's similar in many ways to an analog recorder," he says. "They can splice and edit the tape without any problems." The facility has already used the X-80 for various mixdown projects, including several TV commercials for McDonald's and an upcoming album by Peter Brown. Bill Bradley, who engineered the digital recording of Brown's LP, was impressed with the way the X-80 handled the mixdown from the two 24-track analog recorders used in the project. He particularly liked the X-80's direct off-tape monitoring ability. "I did most of my mixing through the machine," he says, "and, when I listened to it back off the console, the differences were noticeably slight. From a tape handling standpoint, it's much quicker and easier to use than other digital machines I've worked with. I can also edit material on the X-80 almost as quickly as I can edit analog — and the end results are always sterling." Allen notes that requests from commercial clients for digital audio masters are steadily increasing, and says that he expects digital audio to have its biggest impact on the emerging Audio-for-Video industry. "We do a lot of work for MTV and other stereo cable networks," he explains. "And, wherever it's conceivably possible, we use digital masters. I think you're going to see digital technology playing a major role in the future of television and motion picture audio." *46 E. Walton, Chicago, IL 50611. (312) 642-6465.* 

□ STUDIO A (Dearborn Heights, Michigan) recently acquired the following equipment: Sony TC-K555 cassette decks, Lexicon 200 delay processor, Lexicon PCM-42 delay line, and the sampling system with terminal support for New England Digital Synclavier II. In addition, construction has begun on a new 24-track facility designed by John Storyk Associates. 5629 N. Beech Daly, Dearborn Heights, MI 48127. (313) 561-7489.

□ 3001 RECORDING STUDIO (Columbus, Ohio) has been purchased by Jeff Gastineau, owner of Apple Recording Studio, Dayton. Apple will move to the 3001 location, and a second studio will be opened with 46-track capability, along with video lock-up. 3001 will offer what is described as one of the most versatile synthesizer systems in the Midwest, consisting of more than a dozen MIDI synthesizers, and computerized sequencing with over 30,000 notes of storage capacity. Gastineau, synthesist with the group Money, says, "3001 will continue to function as a studio where a musician can create music without complications." 3001 Indianola Avenue, Columbus, OH 43202. (614) 262-3001.

□ ARS RECORDING STUDIO (Alsip, Illinois) has completed construction on its LEDE-type control room, a project that ended with the installation of Quadratic Residue Diffusors along the rear wall. The new room was designed by Doug Jones of Electro-Acoustic Systems, in conjunction with Gary Cobb of ARS Enterprises. New additions also include a Bluthner grand piano. 11628 So. Pulaski, Alsip, IL 60658. (312) 371-8424.

□ CREATIVE AUDIO (Urbana, Illinois) has acquired the first complete PPG System — Wave 2.3, Waveterm, PRK and EVU —in the Midwest. Additional studio purchases include two AKG C-12s, a Neuman U-67, Yamaha DX-7, and Garfield Electronics Dr. Click. Independent engineer Jonathan Pines reports purchasing 10 API equalizers (560s, 550As, and 554s), two Pultec EQH-2s, Helios stereo EQ, two Neve 1064 preamp/equalizer, a Marshall Time Modulator, Compressor/Limiters by Trident, RCA (tube) UREI (tube), and a mixed assortment of AKG and Neuman tube microphones. 705 Western Avenue, Urbana, IL 61801. (217) 367-3530.

#### Mountain:

□ BONNEVILLE MEDIA COMMUNICATIONS has equipped a second audio control room for video sweetening. The newly remodeled Studio A is fitted with an Audio Kinetics Q.Lock 3.10-3 synchronizer, and Ampex MM-1100 16-track, and an MCI JH-110 C-Format audio layback machine. Studio manager Dave Michelsen says the concept of low-cost audio sweetening made possible by the use of the audio layback machine, which eliminates the need for an expensive video editing bay, has caught on among local video producers. "In fact," he adds, "demand for film looping, spot sweetening and teleconference translation has been keeping our Studio B so busy for the past year, we set up Studio A to handle the overflow." Also, an additional shift, more efficient use of equipment, and several technical improvements have combined to push the capacity of the facility's tape duplication

department to 40,000 cassettes a day. Duplication slave units are now equipped with Dolby HX Pro circuitry; a Studer A-80 master recorder, also fitted with HX, has been added to the mastering room. 130 Social Hall Avenue, Salt Lake City, UT 84111-1580. (801) 237-2600. □ ROSEWOOD RECORDING COMPANY (Provo, Utah) has placed a new emphasis on digital keyboards with the addition of an E-mu Systems Emulator II sampling synthesizer and Yamaha DX-7 with Apple Computer Interface, according to owners Guy and Kristen Randle. The Emulator II's memory permits the user to sample a real instrument at multiple points along the keyboard so that the sounds may be reproduced faithfully in terms of timber and modulation. The keyboard may be programmed for touch sensitivity in both amplitude and attack. The DX-7 Apple interface makes for easy preset selection and programming on the computer screen, and the initial software provides over 900 sounds, catalogued by instrument type and performance group. With MIDI interface, the player has a



ROSEWOOD - new digital synthesizers

multitude of real and realistic sounds literally at his fingertips. Also recently acquired were an E-mu Systems Drumulator, Yamaha NS-10 monitors, Eventide 910 Harmonizer and Lexicon 200 digital reverberator. 2288 West 300 North, Provo, UT 84601. (801) 375-5764.

#### Southern California:

□ GLEN GLENN SOUND (Hollywood) has become the first independent post-production house to acquire a digital multitrack recorder. "The purchase of the Sony PCM-3324 multitrack is a natural extension of our relationship with Sony," explained Rick Larson, Glenn's senior VP. "We feel that Sony has established itself as the leader in digital technology, and they have shown the necessary interest in translating the technology to the film business." The sale was handled by Audio Intervisual Design. According to Tom Kobayashi, president of Glen Glenn, "The PCM-3324 is used as any other recorder would be for dubbing, editing and mixing; we didn't have to change our normal operation. Now we have the advantage of no generation loss when re-recording, and also a tremendous leap forward in the clarity and impact of the finished soundtrack. It's clear to us that the future

of sound for film and TV will be digital; we just happen to be leading the way." 900 North Seward, Hollywood, CA 90038. (213) 467-7221

LION SHARE RECORDING STUDIOS (Los Angeles) has added an AMX DMX-1580S pitchshifter and RMX-16 digital reverb to its list of outboards. 8255 Beverly Blud., Los Angeles, CA 90048. (213) 658-5990.

EFX SYSTEMS (Burbank) has appointed Jere Mendelsohn to the position of studio manager. A graduate of Northwestern University of Chicago, where he received a B.A. in Radio, Television and Film, Mendelsohn then moved to California and graduated from the Guitar Institute of Technology in Hollywood. He will be responsible for the studio's day to day operation. 919 N. Victory Blud., Burbank, CA 91502. (818) 843-4762.

LARRABEE SOUND (Los Angeles) has added an AMS DMX-1580S pitch shifter with 4.8 seconds of delay, keyboard interface and chorus controller, and an RMX-16 digital outboard. In the last six months, other equipment additions have included a Mitsubishi X80 digital two-track, two Studer A800 multitracks to complement the facility's Solid State Logic computerized console, and Audio Kinetics Q.Lock synchronizer. 8811 Santa Monica Blud., Los Angeles, CA 90069. (213) 657-6750.

CALIFORNIA RECORDING STUDIOS (Hollywood) recently upgraded Audio/Video sweetening facility with the installation of a BTX Softouch SMPTE synchronizer. The studio recently handled post production for the underscoring and source music for CBS Television's Dreams, engineered by Tim Garrity. 5203 Sunset Blud., Hollywood, CA 90027. (213) 666-1244.

#### Northern California:

MARS RECORDING STUDIO (Aptos), now operating in its 10th year of business, has updated its selection of outboard gear with a Lexicon 200, Studio Technologies Ecoplate II, Eventide Harmonizer and a Lexicon Prime Time. The studio has also



complemented its 16-track facility with new UREI Time Align speakers and Neumann U87 and U67 microphones. The desk now boasts new Super Audio Amps and eight echo

returns, 5944 Freedom Blud., Aptos, CA 95003. (408) 688-8435. MUSIC ANNEX (Menlo Park) reportedly has become one of Northern California's largest tape duplicators with the recent acquisition of a new Otari DP-80 high-speed 64:1 system. A total of 4,000 audio cassettes per day can be prcduced with the current system, which includes one Master Reproducer accepting 7.5 ips masters running at 480 ips, and two slave recorders. The facility has also recently ordered two more additional slaves, which will bring their daily capacity up to nearly 8,000. "Quality is very high," states cwner David Porter, "because the DP-80's 7.5 ips master speed can maintain a high-frequency response while yielding a 64:1 production ratio. We expect to made over 750,000 high-speed and real-time cassettes in 1984." MUSIC ANNEX - new Otari tape duplicator 970 O'Brien Drive, Menlo Park, CA 94025. (415) 328-8338.

a world of more than 1.300 Professionals in North d Australia - 1, in 24. Hour Access to Communications and information + international Electronic Val + Recording Studios + Official Airline Guide -Torio · Promoters · Staging · Stockholm · Record Companies · Equipment Rental + Intri Te er · moters • Film Producers • Attorneys · Production Managers · Svanel • Merchandisers • Manufacturers + Associated Press · Trave Agencies · Maligrams + Translations + Video · Rome · Trucking · Parts Ordering • Air Charter • Paris · Artist Vanagement · ublishing • Bulletin Board • Bus ness Managers · Charts · Amsterdam + Lighting +

#### London



# Let Telex Bankroll You to a Tape Duplicating System

For only \$268.50<sup>\*</sup> a month you can own a basic Telex 6120 system, without interest or finance charges.



Basic monaural cassette-to-cassette system \$385.00 down and 12 monthly payments of \$268.50.

As you may know, the Telex 6120 is considered to be the most advanced and reliable in-cassette tape duplicating system on the market. To make this system affordable, we have a special, time limited offer to nonprofit and commercial organizations. So even if your budget is small, or your funding is limited or you rely on donations, you probably qualify to buy a state-of-the-art Telex tape duplicating equipment now. Here is how it works. You select the 6120 system of your choice. Make a 10% downpayment and pay the balance in up to 12 months, without interest or finance charges. For example, the downpayment for a basic monaural cassette-to-cassette duplicating system is \$358.00 with a monthly payment of \$268.50. If you duplicate tapes as a commercial service, you'll pay for the system with just a few hours of operation. If you're non-profit

and send out for your duplicating, you can do it yourself and save more than enough to buy the equipment. Either way, within a year you'll own the system outright.

Of course, you can select system configurations for reel-to-cassette or reel-to-reel duplicating. Mono or stereo systems are available. And because the Telex 6120 is based on the building block principle, you can expand a basic system when needed. This special offer is based on two conditions: 1. Your purchase is subject to credit approval by a participating dealer.

al by a participating dealer. 2. This offer expires December 31, 1984. Please contact us now. We'll send you complete

technical information about the system. You'll get the names of participating dealers. We'll include our price list. We'll even provide you with a chart that lets you determine how quickly a basic system can pay for itself. Remember, • Minimal Investment up front • Pay as you go for up to 12 months • No interest or finance charge • This offer expires December 31, 1984 You must act now. Write to Audio Visual Department, Telex Communications, Inc. 9600 Aldrich Werter of the second s

Inc., 9600 Aldrich Avenue So., Minneapolis, MN 55420 U.S.A. or call us toll free during business hours at 800-828-6107. In Minnesota call 612-887-5531.

Payments are based on the suggested list price of \$3580.00 for a basic monaural cassette-to-cassette high speed series 6120 tape duplicating system with a 10% downpayment of \$358.00, and 12 monithly payments of \$268.50. Offer available only through participating dealers and does not include state or local taxes. Offer expires December 31, 1984.

One of many system configurations available for cassette-to-cassette, reel-to-cassette, reel-to-reel



TELEX COMMUNICATIONS, INC.

#### Northeast:

AAA RECORDING STUDIO 130 W. 42nd St., Rm. 552 New York, NY 10036 (212) 221-6626 DM, PL, PR, PK

ANGEL SOUND 1576 Broadway New York. NY 10036 (212) 765-7460 TD

APON RECORD CO., INC. P.O. Box 3082 Steinway Station Long Island City, NY 11103 (718) 721-5599 DM, TD, PL, PR, PK

ASR RECORDING SERVICES 21 Harristown Rd. Gten Rock. NJ 07452 (201) 652-5600 TD, PK

BESTWAY PRODUCTS, INC 1105 Globe Ave. Mountainside, NJ 07092 (201) 232-8383 PR, PK

BURLINGTON AUDIO TAPES, INC. 106 Mott St. Oceanside. NY 11572 (516) 678-4414 TD

DICK CHARLES RECORDING 130 W. 42nd St. #1106 New York, NY 10036 (212) 819-0920 DM, TD

COOK LABORATORIES. INC. 375 Ely Ave. Norwalk. CT 06854 (203) 853-3641 DM. TD. PL. PR. PK

CREST RECORDS. INC. 220 Broadway Huntington Station. NY 11747 (800) 645-5318 DM, TD, PL, PR, PK

CRYSTAL CITY TAPE DUPLICATORS. INC 48 Stewart Ave. Huntington, NY 11743 (516) 421-0222 TD


THE CUTTING EDGE P.O. Box 217 Ferndale. NY 12734 (914) 292-5965 DM. TD. PL. PR. PK

DIGITAL BY DICKINSON Box 547, 9 Westinghouse Plaza Bloomfield, NJ 07003 (201) 429-8996 CD

> RECORD PRESSING CASSETTE DUPLICATION SEND FOR OUR PRICE LIST CALL TOLL FREE 1-800-468-9353 925 N. 3rd St., Phila., PA 19123

DYNAMIC RECORDING 2846 Dewey St. Rochester, NY 14616 (716) 621-6270 TD, PR

EASTERN STANDARD PRODUCTIONS, INC. 26 Baxter St. Butfalo, NY 14207 (716) 876-1454 TD, PK



EXECUTIVE RECORDING. LTD. 300 W. 55th St. New York. NY 10019 (212) 247-7434 DM

## THE FINAL STACE The R-e/p Buyer's Guide of Cutting and

MASTERING 
 PRESSING 
 TAPE DUPLICATION 
 PACKAGING

Mechanical Services

*R-e/p's* Unique Directory Listing of Disk Cutting and Tape Duplicating Services — the kind of services all recording and production facilities require as the "Final Stage" in the preparation of marketable audio product.

Key to Services:

DM = Disk Mastering

TD = Tape Duplication

- PL = Plating
- PR = Pressing
- PK = Packaging
- CD = CD Preparation

To be included in the next edition of "The Final Stage" send details to Rhonda Kohler, **RECORDING Engineer/ Producer**, P.O. Box 2449, Hollywood, CA 90D78, (213) 467-1111. FORGE RECORDING STUDIOS. INC P.O. Box 861 Valley Forge, PA 19481 (215) 644-3266. 935-1422 TD



### GEORGE HEID PRODUCTIONS (412) 561-3399

Otari Mastering and Bin Loop AGFA 611, 612, Magnetite and 627 BASF True Chrome Pro II We're dedicated to the finest stereo duplication at truly competitve prices

HUB-SERVALL RECORD MFG. Cranbury Rd. Cranbury. NJ 08512 (609) 655-2166 PL. PR

IAN COMMUNICATIONS GROUP. INC. 10 Upton Drive Wilmington, MA 01887 (617) 658-3700 TD

MASTER CUTTING ROOM 321 W 44th St. New York. NY 10036 (212) 581-6505 DM

MASTERDISK CORPORATION 16 West 61st St. New York, NY 10023 (212) 541-5022 DM

PRC RECORDING COMPANY 422 Madison Ave. New York, NY 10017 (212) 308-2300 DM, PL, PR, PK

## "The sonic quality of Saki heads, makes them the #1 choice on all our multitracks"



Chief Engineer Cary Fischer United Western recieves no compensation for this endorsement SAKI MCI 24 Track

After 16 years of technological leadership in one of the most demanding and ever-changing fields, you can depend on Saki's commitment to service your future needs long after the competition is gone.

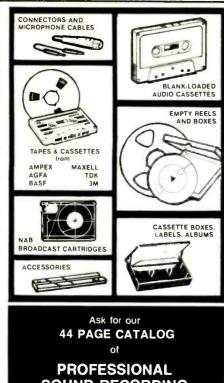
SAKI heads are made in the USA

## SAKI MAGNETICS, INC.

-1

8650 Hayden Place, Culver City, CA 90230 213 / 559-6704 (TWX-910-328-6100)

December 1984 🗆 R-e/p 113



## PROFESSIONAL SOUND RECORDING & DUPLICATING SUPPLIES

Recording Supply Div. of Polyline Corp 1233 Rand Road, Des Plaines IL 60016 (312) 298 - 5300



145 Komorn St. Newark, NJ 07105 (201) 344-4214 DM, PR, PL

0UIK CASSETTE CORP. 250 W. 57th St., Rm. 1400 New York, NY 10019 (212) 977-4411 TD

RESOLUTION, INC. 1 Mill St. — The Chace Mill Burlington, VT 05401 (802) 862-8881 TD. PK


SOUND TECHNIQUE INC. 130 W. 42nd St. New York, NY 10036 (212) 869-1323 DM

> SPECTRUM MAGNETICS, INC. 1770 Lincoln Highway, East P.O. Box 218 Lancaster, PA 17603 (717) 296-9275 TD, PK Toll-Free 800-441-8854 BASF CHROME a specialty Your audio cassette company!

SUNSHINE SOUND INC. 1650 Broadway New York. NY 10019 (212) 582-6227 DM. PL

TRACY-VAL CORPORATION 201 Linden Ave. Somerdale, NJ 08083 (609) 627-3000 PL





Electronic Design by Deane Jensen Packaging & Production Design by John Hardy

- Fast: 18V/μS @ 150 Ohms, 16V/μS @ 75 Ohms
- Quiet: -133.7 dBv E.I.N. (20—20kHz, shorted input, unweighted)
- Powerful: +24 dBv @ 75 Ohms (Ref: 0dBv = .775 V)

## **AND IT SOUNDS GREAT !**

## THESE USERS AGREE:

Sunset Sound, JVC Cutting center, Mobile Fidelity, K-Disc Mastering, Sony (Digital Audio Div.), Capitol Records, Inc., WFMT Chicago, Jensen Transformers, Bonneville Productions, DeMedio Engineering, ABC-TV, 20th Century Fox, Armin Steiner, and many more !

THE HARDY CO. Box AA631, Evanston, IL 60204 (312) 864-8060

R-e/p 114 🗆 December 1984

### TRUTONE RECORDS 163 Terrace St. Haworth, NJ 07641 (201) 385-0940

State of the art Neumann or Westrex disk mastering labs, featuring creative engineering, outstanding service, competitive pricing. Top quality record production packages also available.

VARIETY RECORDING STUDIO 130 W. 42nd St., Rm, 551 New York, NY 10036 (212) 221-6625 DM, PL, PR, PK

VIRTUE RECORDING STUDIOS 1618 N. Broad St. Philadelphia. PA 19121 (215) 763-2825 DM. TD. PL, PR

East/Southeast:

ALPHA RECORDS 1400 N.W. 65th Ave., Plantation Fort Lauderdale, FL 305-587-6011 PL, PR, PK

AMERICAN MULTIMEDIA Route 8. Box 215-A Burlington. NC 27215 (919) 229-5559 TD

PAT APPLESON STUDIOS INC. 1000 N.W. 159th Drive. Miami, FL 33169 (305) 625-4435 DM. TD. PL. PR. PK

COMMERCIAL AUDIO 77 S. Witchduck Rd. Virginia Beach, VA 23462 (804) 497-6506 TD

EVA-TONE SOUNDSHEETS, INC. P.O. Box 7020 Clearwater, FL 33518 In Florida: (813) 577-7000 (800) EVA-TONE DM, TD, PL, PR, PK

GEORGIA RECORD PRESSING 262 Rio Circle Decatur, GA 30030 (404) 373-2673 PR. PK

MIAMI TAPE, INC. 8180 N.W. 103 St. Hialeah Gardens, FL 33016 (305) 558-9211 TD, DM, PR, PL, PK

PROGRESSIVE MUSIC STUDIOS 2116 Southview Ave. Tampa. FL 33606 (813) 251-8093 TD. PK

#### South Central:

A&R RECORD & TAPE MANUFACTURING 902 N. Industrial Blvd. Dallas. TX 75207 (214) 741-2027 DM. TD. PL, PR. PK

ARDENT MASTERING. INC 2000 Madison Ave. Memphis, TN 38104 (901) 725-0855 DM

CASSETTE CONNECTION 41 Music Square East Nashville, TN 37203 (615) 248-3131 TD

CREATIVE SOUND PRODUCTIONS 9000 Southwest Freeway, Suite 320 Houston, TX 77074 (713) 777-9975 TD

DISC MASTERING, INC. 30 Music Sguare West Nashville, TN 37203 (615) 254-8825 DM

DUPLI-TAPES, INC. 4545 Bissonnet, Suite 104 Bellaire, TX 77401 (713) 432-0435 TD

#68

MASTERCRAFT RECORDING CORP. 437 N. Cleveland Memphis. TN 38104 (901) 274-2100 DM

MASTERFONICS 28 Music Square East Nashville, TN 37203 (615) 327-4533 DM, CD

NASHVILLE RECORD PRODUCTIONS 469 Chestnut St. Nashville. TN 37203 TD. DM. PK. PL. PR (615) 259-4200

TRUSTY TUNESHOP RECORDING STUDIO Rt. 1. Box 100 Nebo. KY 42441 (502) 249-3194 TD

#### Midwest:

**A&F MUSIC SERVICES** 2834 Otego Pontiac, MI 48054 (313) 682-9025 TD

AARD-VARK RECORDING, INC 335 S. Jefferson Springfield. M0 65806 (417) 866-4104 TD. TD. PK

ARC ELECTRONIC SERVICES 2557 Knapp N.E. Grand Rapids. MI 49505 (616) 364-0022 TD

AUDIO ACCESSORIES CO 38W515 Deerpath Rd. Batavia, IL 60510 (312) 879-5998 TD, PK

AUDIO GRAPHICS 13801 E. 35th St Independence, MO 64055 (816) 254-0400 TD. PK

BODDIE RECORD MEG & RECORDING 12202 Union Ave. Cleveland, OH 44105 (216) 752-3440 DI DM, TD, PL, PR

ELEPHANT RECORDING STUDIOS 21206 Gratiot Ave. East Detroit. MI 48021 (313) 773-9386

HANF RECORDING STUDIOS, INC. 1825 Sylvania Ave Toledo, OH 43613 (419) 474-5793 TD

INDUSTRIAL AUDIO. INC 6228 Oakton Morton Grove, IL 60053 (312) 965-8400

JRC ALBUM PRODUCTIONS 1594 Kinney Ave Cincinnati, OH 45231 (513) 522-9336 DI DM. PR. PK

**KIDERIAN RECORDS PROD** 4926 W. Gunnison Chicago, IL 60630 (312) 399-5535 DM. TD. PL. PR, PK

MEDIA INTERNATIONAL. INC 247 E. Ontario Chicago, IL 60611 (312) 467-5430 TD. PK

MIDWEST CUSTOM RECORD PRESSING CO P.O. Box 92 Arnold, MO 63010 (314) 464-3013 TD. PL. PR. PK

MUSICOL. INC. 780 Oakland Park Ave. Columbus. OH 43224 (614) 267-3133 DM. TD. PR. PK

**Q.C.A. CUSTOM PRESSING** 2832 Spring Grove Ave. Cincinnati. OH 45225 (513) 681-8400 DM. TD. PL. PR. PK RITE RECORD PRODUCTIONS, INC 9745 Mangham Drive Cincinnati. OH 45215 (513) 733-5533 DM, TD, PL, PR, PK

RON ROSE PRODUCTIONS 29277 Southfield Rd. Southfield, MI 48076 (313) 424-8400 TD

SUMA RECORDING STUDIO 5706 Vrooman Rd. Cleveland, OH 44077 (216) 951-3955 DM. TD. PL, PR. PK

TRIAD PRODUCTIONS 1910 Ingersoll Ave. Des Moines, IA 50309 (515) 243-2125

#### Mountain:

BONNEVILLE MEDIA COMMUNICATIONS 130 Social Hall Ave Salt Lake City. UT 84111 (801) 237-2677 TD

MIRROR IMAGE 10288 E. Jewell Ave., #45 Denver. CO 80231 (303) 751-2268 TD

MOONVALLEY CASSETTE 10802 N. 23rd Ave. Phoenix. AZ 85029 (602) 864-1980 TD PK

RAINBOW CASSETTE STUDIO P.O. Box 472 Taos. NM 87571 (505) 776-2268 TD

RAINBOW VENTURES STUDIO 2219 W. 32nd Ave. Denver, CO 80211 (303) 433-7231 DM. TD. PL. PR. PK



#### VERTIGO BURNISHER AND VERTIGO INJECTOR RESTORE ORIGINAL PERFORMANCE TO YOUR PATCH BAYS VERTIGO 1/4"TRS AND TT BURNISHERS:

Each eliminates noise in main contacts under normal patching situations.

#### VERTIGO 1/4" TRS AND TT INJECTORS:

Each injects cleaning solvent to etiminate intermittents in breaking contacts (normals) when patch cord has been removed

ONLY \$29.95 EA. Please write for additional information and order form today

VERTIGO RECORDING SERVICES 12115 Magnolia Blvd. #116 North Hollywood, CA 91607

## Nothing more is necessary, nothing less will do.

There are amplifier companies who take the "Brut Force" approach, but past a certain point extra bulk does little else than serve as an expensive security blanket.

At the other extreme is the "bare bones" approach, blind pursuit of the "no-frills" philosophy to such an extent that reliability is compromised. The optimum balance is achieved in the Hafler P-500 Professional Power Amplifier. The highest powered model in a line of electronics, each designed to perform its appointed task - precisely. To Hafler that's the meaning of professional.



December 1984 🗆 R-e/p 115



# THE FINAL STACE

ROCKY MOUNTAIN RECORDING 8305 Christensen Rd. Cheyenne. WY 82009 (307) 638-8733 DM, PL, PR

SOUNDMARK. LTD. 4950-C Nome St. Denver, CO 80239 (303) 371-3076 TD

### TALKING MACHINE 6733 N. Black Canyon Highway Phoenix, AZ 85015 (602) 246-4238 DM, PK

Ortofon Cutting System

- Zuma Computer-Controlled Lathe
- Consumer Digital Formats Transferred Direct to Disk VHS, Beta, U-Matic Video

UNIVERSAL AUDIO SALES CORP. 6540 East Lafayette Blvd. Scottsdale, AZ 85251 (602) 994-5528 TD, PM, PK

### Southern California:

ALSHIRE INTERNATIONAL, INC. 1015 Isabel St., P.O. Box 7107 Burbank, CA 91510 (213) 849-4671 DM, TD, PL, PR, PK

ARTISAN SOUND RECORDERS 1600 N. Wilcox Ave. Hollywood, CA 90028 (213) 461-2751 DM

AUDIO CASSETTE DUPLICATORS 5816 Lankershim Blvd., #7 North Hollywood, CA 91601 (818) 762-2232 TD

# Get Aligned Stay Aligned with STL precision magnetic

## test tapes These dependable tapes are used by broadcasters,

These dependable tapes are used by broadcasters, recording studios, equipment manufacturers, governments and educators throughout the world.

STL offers the most accurate reference in the widest variety... Alignment, Sweep, Pink Noise, Level Set, Azimuth and Flutter/Speed. Available on reels, in broadcast carts, in home carts and in cassettes...2" to 150 mil tapę widths. Also available is the Standard Tape Manual and the Magnetic Tape Reproducer Calibrator.

Write or phone for fast delivery or free catalog.



AUDIO VIDEO CRAFT. INC. 7000 Santa Monica Blvd. Los Angeles. CA 90038 (213) 466-6475 TD

AWARD RECORD MFG., INC. 5200 W. 83rd St. Los Angeles, CA 90045 (213) 645-2281 DM, TD, PL, PR, PK

BAMCO RECORDS 1400 S. Citrus Ave. Fullerton. CA 92633 (714) 738-4257 PR

BUZZY'S RECORDING SERVICES 6900 Meirose Ave. Los Angeles, CA 90038 (213) 931-1867 TD

CMS DIGITAL RENTALS, INC. 453-E Wapello St. Altadena, CA 91001 (818) 797-3046 CD

CAPITOL RECORDS STUDIOS 1750 N. Vine St. Hollywood, CA 90028 (213) 462-6252 DM, TD

DYNASTY STUDIO 1614 Cabrillo Ave. Torrance, CA 90501 (213) 328-6836 TD

BERNIE GRUNDMAN MASTERING 6054 Sunset Blvd. Hollywood. CA 90028 (213) 465-6264 CD. DM

HITSVILLE STUDIOS 7317 Romaine St. Los Angeles, CA 90046 (213) 850-1510 DM, CD

JVC CUTTING CENTER 6363 Sunset Blvd., #500 Hollywood, CA 90028 (213) 467-1166 DM, CD

K-DISC 26000 Spring Brook Ave. Saugus, CA 91350 (805) 259-2360 DM, PL, PR, PK

K-DISC MASTERING 6550 Sunset Blvd. Hollywood, CA 90028 (213) 466-1323 DM

K.M. RECORDS 2980 N. Ontario St. Burbank, CA 91504 (818) 841-3400 DM, PL, PR, PK

LIGHTNING CORP. 7854 Ronson Rd. San Diego, CA 92111 (619) 565-6494 TD, PK

MCA WHITNEY RECORDING STUDIO 1516 W. Glenoaks Blvd. Glendale. CA 91201 (213) 245-6801 or (818) 507-1041 DM, TD

ML TAPE DUPLICATING 6935 Valican Van Nuys. CA 91406 (818) 988-2737 TD

MASTER DIGITAL, INC. 1749 14th St. Santa Monica, CA 90404 (213) 452-1511 TD



R-e/p 116 
December 1984

#73

additional Information circle

For

#72



Highest Quality

 Fast Delivery · People Who Care

Real Time

High Speed

· Personal Service 6605 W. Sunset Blvd. Los Angeles. CA 90028 (213) 466-1630

MONARCH RECORD PRESSING 9545 San Fernando Rd. Sun Valley, CA 91352 (818) 767-8833 TD. F TD. PR. PL. PK

PRESENT TIME RECORDERS 5154 Vineland Ave. North Hollywood, CA 91601 (818) 762-5474 TD

RAINBO RECORD MFG. CORP 1738 Berkeley St. Santa Monica. CA 90404 (213) 829-0355 DM, TD, PL. PR. PK

RECORD TECHNOLOGY, INC 486 Dawson Drive Camarillo. CA 93010 (805) 484-2747 TI TD. PL. PR

SOUND MASTER ASSIST 10747 Magnolia Blvd. North Hollywood, CA 91601 1910 650-8000 DM SOUND MASTER AUDIO/VIDEO

STUDIO MASTERS 8312 Beverly Blvd. Los Angeles. CA 90048 (213) 653-1988 DM

TAKEDA RECORD SERVICE 11542 Burbank Blvd. #2 North Hollywood, CA 91601 (818) 760-6644 TD, DM, PR. PL, PK

TAPELOG 10511 Keokuk Ave Chatsworth. CA 91311 (818) 882-4433

### TRAC MARKETING P.O. BOX 30071 **BAKERSFIELD, CA 93385** (805) 366-7162

We duplicate the spoken WORD in sermon and in song Gospel Tape Duplicating Only Blank Tapes and Supplies **Direct Mailing** Available

VIRCO RECORDING INC. 700 S. Date Ave. Alhambra, CA 91803 (213) 283-1888 DM. TD. PL. PR

Northern California:

ARCAL 2732 Bay Road Redwood City. CA 94063 (415) 369-7348 TD

AUDIODYNE P.O. Box 825 San Jose, CA 95106 (408) 287-3520 TD

**KENNETH BACON ASSOC., INC.** 24 Commercial Blvd., Suite E Novato, CA 94947 (415) 883-5041 TD PK

DAVKORE COMPANY 1300-D Space Park Way Mountain View, CA 94043 TD, PK (415) 969-3030

FANTASY STUDIOS 10th and Parker Berkeley, CA 94710 (415) 549-2500 [ DM THE FINAL STACE

BILL RASE PRODUCTIONS. INC. 955 Venture Court Sacramento, CA 95825 TD. PR (916) 929-9181

SHUR-SOUND & SIGHT. INC 3350 Scott Blvd. #5 Santa Clara, CA 95054 (408) 727-7620 TD

SONIC ARTS/MASTERING ROOM 665 Harrison St. San Francisco, CA 94107 (415) 781-6306 TD, CD, DM, PR, PL, PK

Northwest:

AUDIO PRODUCTION STUDIO 7404 Sand Lake Road Anchorage. AK 99502 (907) 243-4115 TD. PR. PK

CASSETTE TECHNOLOGIES 5722 Swan Creek Drive. E. Tacoma. WA 98404 (206)472-2740 TD. PK


NORTHWESTERN. INC. 1224 S.W. Broadway Portland, Or 97205 TD (503) 226-0170

Canada:

MCCLEAR PLACE MASTERING STUDIOS 225 Mutual St. Toronto, Ontario M5B 2B4 (416) 977-9740 DM

WORLD RECORDS Bow anville. Ontario L1C 323 (416) 576-0250 DM. TD. PL. PR. PK

## **Insure Your Studio's Reputation** for Great Sound Quality-Use Sound Tech's 1510A!



## WHY?

Because the 1510A is:  $\Box$  an in-house maintenance department □ a fast and accurate problem-solver, complete with hardcopy documentation  $\Box$  a complete test and measurement system for your entire audio chain: ATRs, VTRs, film recorders, signal processing, and room response

Leaders in Test and Measurement for over a Decade



1400 Dell Avenue Campbell, CA 95008 (408) 378-6540 Telex: 357445 ©Sound Technology, 1984

**GIVES YOU THE COMPLETE PICTURE** 

The 1510A is the only two-channel audio test system available today. As a result, it's the orly instrument able to perform phasing, channel separation, and many more two-channel comparison tests.

The 1510A's infelligent I/O operation also allows for ana ysis of test data *regardless* of source (its own internal generator, test records, test tapes, external oscillators). PLUS—all tests are displayed in "real time" on the integral CRT!

THE ULTIMATE INSURANCE POLICY

Got just five minutes in between clients? With the 1510A, you can take that time to increase your confidence factor in solving these on-going problems: veri ying tape drop-outs, rebiasing for different tape types, last-minute monitor changes, and unexpected electronic failures.

**DESIGNED WITH THE AUDIO PRO IN MIND** 

Microprocessor control, 14 different on-boarc tests, differential inputs, electronically-balanced outputs with a clean, low-distortion signal source (typically .D05%) from +30 to -70 dBm/600 ohms ... all contribute to the 1510A's ability to precisely fulfill ALL your audio requirements.

#### **PROTECT YOUR INVESTMENT**

Why pay expensive maintenance fees for routine check-ups—why wait for a session-ending electronic failure before you call for *help*—when the 1510A can protect your investment *and* your reputation? Call Sound Tech nology today to find out more about the 1510A!

## **REGIONAL SPOTLIGHT**



## NASHVILLE IN THE EIGHTIES: BACKWATER OR BELLWEATHER? A Look at the Changing Recording and Production Scene in Music City USA

ithout a doubt, many engineers and producers working within the recording industry consider Nashville to be the future recording center for a wide range of music. Talented people are coming from all over the world — London, New York, and in particular, Los Angeles — to become part of the action. If you are looking for digital 32-track and a fully-automated console hooked up to a room full of digital synthesizers, then the hills of Middle Tennessee are the place to be. And, yes, digital *is* running rampant across the country music charts.

However, some less charitable types will tell you that, as a recording center, Nashville is hopelessly mired in the old ways. Compared to New York or Los Angeles, for example, Nashville is often considered to be something of a backwater where studios are ill-equipped and poorly maintained. "Good Enough for Country" is the everyday excuse and one, they might argue, that justifies mass production of a homogenized "Nashville Sound" though the use of well-worn and unimaginative recording techniques.

So who is right? What is really going on here? What is the "Nashville Sound" of the Eighties, and how are the engineers and producers of Music City USA making it?

Before approaching these questions, it might be helpful to take a whirlwind tour through the history of recording

## by Sam Borgerson

in Nashville during the past 20 years. Nashville, after all, is a place where tradition is just as important as technology — and sometimes where tradition is at odds with the prevailing technology.

#### A Measure of History

Throughout the decade of the Sixties, the Nashville recording scene was dominated by the label-owned studios, principally RCA and Columbia/CBS. Under the guidance of producers like Chet Atkins and Billy Sherrill, these two studios were responsible for turning out an astounding number of country hits. Pop recording also kept the reels turning in these rooms: the lion's share of hits by Elvis Presley, Roy Orbison. and the Everly Brothers were cut at RCA, while in the late Sixties Bob Dylan and the Byrds checked in at Columbia.

Technologically, Nashville's label studios were not significantly different from their sister studios on the East and West coasts: they used the same custom consoles, often made inhouse; they used the same three-, then four-, then eight-track tape machines; and, of course, their engineers belonged to the same union.

By the end of the Sixties, the babyboomers had the whole music business booming like crazy. Good-sized budgets for pop and country sessions were spilling over the booked-up label studios; independent studios like Quadrafonic, Woodland, and Jack Clements jumped into the major-label recording game.

About this time Nashville accepted its First Wave of Immigrants, most of whom migrated from neighboring cities in the South. Pickers-turned-producers Norbert Putnam and David Briggs came up from Muscle Shoals, Alabama, while pop/soul hitmaker Chips Moman came over from Memphis to erect a second American Studio on Music Row. Their experience in pop and R&B production helped sustain a flow of pop artists (and their larger budgets) through the Nashville studios in the late Sixties and early Seventies.

In the mid-Seventies, thanks to multitrack product from MCI's Jeep Harned and David Harrison of Harrison Systems, everybody got into the act. What the heck, if David Briggs and Norbert Putnam can make hit records, such as Neil Young's Harvest and Dan Fogelburg's entire first album in an old house renamed Quadrafonic, and if an MCI 16-track can be had on a beer budget, anybody can do it! The local studio suppliers did landoffice business, putting package studios into every nook and cranny up and down Music Row. Sometimes the studio entrepreneurs demanded a well-designed, technically first-rate facility. Alas, sometimes they didn't.

But studios across the total quality spectrum stayed busy under the motto, "Hey, it's good enough for country!"



# 700 Series

Why do the premier Mobile T∋leproduction Vehi-cles in North America use the Audi⊤ronics 700 Se-ries console for their multichannel audic? Because it has passed their reliability test mile after mile, and offers the sound quality, flexibility, and sim-plicity cf operation required in day to day opera-tion. Call us now to specify one for you.



auditronics. inc.

stritional information circle 175

## NASHVILLE IN THE EIGHTIES

For four or five years, everybody was happy, except for the accountants at RCA — so many of the label's artists were going elsewhere that its own studio had become uneconomical. In 1977 RCA bowed out, selling the studio to Owen Bradley, who turned it into the Music City Music Hall.

Then, as Nashville rolled over into the Eighties, the studio community was hit by two major setbacks. First, taken as a whole, Nashville studios had fallen far behind New York and L.A. in adopting new technologies and recording techniques. The huge recording budgets of the mid-Seventies had largely bypassed Nashville; there was no incentive to build million-dollar-plus facilities, because nobody could afford to pay the hourly session rates. So none were built. And, second, the prevailing economy and the advent of video games had sent the whole record business into a tailspin. In 1982, CBS decided to turn the legendary Columbia Studio into offices - the label studio era was over.

But behold, a Second Wave of Immigrants had come from Los Angeles to lead Nashville into the promised land of big budgets and new technology. First and foremost was label executive (Elektra/Asylum, then Warner Brothers, now MCA) and producer Jimmy Bowen, followed by fellow producers Rodney Crowell and Jim Ed Norman. Trailing close behind them was a phalanx of L.A. engineers, including Joe Bogan, Donivan Cowert, Eric Prestidge, and Dave Hassinger. Under Bowen's crusading leadership, the L.A. refugees have helped push Nashville back into a close technological race with the best

studios on the two coasts.

So, was this influx of new blood responsible for Nashville's rebirth? No, that came in with the Third Wave of Immigrants... from Belgium.

However, before we head out to the hills to visit the Belgians in their digital castle, let's consider the current state of recording techniques and studio technology in Nashville.

#### The City Comes of Age

Laying down basic tracks in Nashville studios involves numerous variations on two basic approaches: the quick, low-budget "country" approach; and the more painstaking 'pop" approach. The quick approach dictates the use of a drum booth and considerable isolation of instruments. Microphone set-up in the booth is modified only slightly from session to session, and achieving the right drum sound often takes less than an hour. The "pop" approach, on the other hand, involves placing the drums in a large, live room, and tailoring the mike placement to the sound of the room and the style of the drummer. As budgets permit, the latter approach is becoming increasingly popular.

Veteran engineer Ernie Winfree has watched the changes over 15 years of Nashville sessions. "When I started here the most important thing was isolation," he recalls, "but the overall trend in Nashville seems to be going away from that isolated sound. Leakage in itself is not bad, if it's controlled. In some cases it enhances the overall sound."

A relative newcomer on the Nashville scene, engineer **Rick McCollister** is known for favoring a very open and natural drum sound, particularly on his work with Gail Davies. Given the chance, McCollister prefers to use numerous mikes to spotlight each part of the drum kit, but he has also developed a minimal mike alternative for sessions when time is a factor. "You can do a lot with a maximum mike technique," he considers, "if you do it right. But it sounds horrible if you don't have the time to make it work. So sometimes I'll use just five or six mikes pulled back away from the drums to get a natural spread. This way I can get a good, basic sound much more quickly."

Another basic change in Nashville recording technique has been the increased use of overdubbing. Lou Bradley witnessed the change during his 13-year tenure at the CBS studio: "Studio B, the old Quonset hut. was a very good room for cutting live country sessions. But now everybody does more overdubbing [of] things they used to do live on the date harmonica, steel, fiddle, and other fill instruments. That's the growing influence of the California style on Nashville. I personally think there's a spirit, a feeling among the players that is lost by doing it that way. It can be done with overdubs, but I think it's harder to get.'

Mixing techniques on Music Row have split the recording community into factions: a growing minority who use automation; and — depending on your point of view — a stubborn or "golden-eared" majority who eschew the computer. "I don't think the automation has been used more than six times since we got it," reports **Paul Goldberg** of the Music Mill. "Sometimes it's because of the track usage, and sometimes because we don't have the time to set it up."

"I personally prefer to use the automation," admits Ernie Winfree, who does most of his work on the MCI JH-500 boards at Soundshop, which are equipped with JH-50 automation and Valley People VCAs. "But I use the [non-VCA] straight-wound inputs

Rick McCollister (left) in his Nashville-based digital/analog basement workshop and personal-use studio. Ernie Winfree (right) at Sound Recording Studio's automated MCI JH-528 console.



R-e/p 120 December 1984

# Every sound engineer's tool kit should have one.

The Ursa Major Space Station is one of those basic sound processing tools every sound engineer needs. It's a reverberation system. A delay line. An echo generator. A voice enhancer. A stereo simulator. An incredibly versatile special effects device.

In fact, the Space Station will let you create an almost infinite variety of acoustic spaces and time-delay effects. And this versatility doesn't come at the expense of sound quality or ease of use—both are exceptional. The price? A very reasonable \$2,195 (U.S. only). We invite you to write us soon for detailed Space Station specifications, and for the name of an Ursa Major dealer near you who will arrange a hands-on demonstration.

Because without the Space Station, your tool kit just isn't complete.

he SPACE STATION



URSA MAJOR, Inc.

Box 18, Belmont, MA 02178 • Telephone (617) 489-0303 Telex: 921405 URSAMAJOR BELM





## LEDE DESIGN FOR ACORN SOUND RECORDERS Incorporating Reflection Phase Grating Diffusors on the Rear Wall to Enhance Spatial Imaging and Stereo Ambiance

by Bob Todrank, president, Valley Audio, Nashville

**Editors Note:** The author was asked to briefly outline his use of the RPG diffusors at Acorn Sound Recorders, and the subjective listening results from their use. This piece is not intended, however, to represent a definitive article on  $LEDE^{TM}$  or  $RPG^{TM}$  diffusors.

I would caution the casual reader against believing that all rooms with a "dead" front end and a "live" back end meet the LEDE design criteria. Many years of work by dedicated acousticians, theoreticians, mathematicians, designers and interested educators have gone into the refinement of the LEDE design concepts. Strict criteria have been established governing the certification of a control room as LEDE; we must all avoid insulting the years of dedicated work by a group of fine professionals by labeling a control room as LEDE when, in fact, it is not.

### **Application of Reflection Phase Grating Diffusors**

The use of the RPG diffusor system at Acorn Sound Recorders resulted from a chance meeting between Peter D'Antonio and myself at the New York AES Convention in the Fall of 1983. Having been introduced at a small gathering of people interested in LEDE control room design, we found ourselves later that evening discussing acoustics over dinner. In talking with Peter about my upcoming project for The Oak Ridge Boys, he suggested that I consider his diffusion ideas for the rear wall. We had previously considered some customized form of polycylindrical diffusion for that area. Peter had, up to that time, only built a rough model of his new diffusor system for his own personal studio, and was interested in trying the idea in a larger LEDE environment. Needless to say, I was more than happy to oblige. Thus, Acorn Sound Recorders has the honor of being the first commercial recording studio in the world to install RPG diffusors.

Rear-wall RPG diffusers installed at Acorn Sound Recorders are built from half-inch plywood and 0.040-inch aluminum; the face of each section is covered with plexiglass mirror for a "high-tech" appearance. The lower (horizontal) section is built from four, two-by four-foot units to form a complete surface that is four by eight feet by 18 inches deep. The top (vertical) section also is made up of four units for a total area measuring four by eight feet. The side mounted plexiglass panels — designed by Valley Audio, and referred to as "Hass Kickers" — are intended to present sharp, specular reflections into the mixing position, and are set up for a specific delay time. Their operation compliments the later arrival of the diffuse reflection patt erns derived from the RPG panels.



## NASHVILLE IN THE EIGHTIES

to go to the recorder when cutting tracks, and the faders just for monitoring. That way I eliminate one generation of the VCA sound."

Over at Emerald Sound, chief engineer and L.A. expatriate Joe Bogan refuses to compromise. "I never found a VCA console I really liked," he insists. "I think it colors the sound. Also, automation takes some of the personality out of the mixing."

Bogan's view seems to be shared by a clear majority of Nashville mixers, and their opinions have prompted many studios to invest in nonautomated Neve and Trident consoles — new and used — rather than automated consoles in the same price range.

Nashville has gone through monitoring trends at a disturbing pace. Certain brands have been in then out of favor; Meyer Sound cabinets, in particular, now appear to be the vogue. But, most of all, perhaps in utter despair, mixing engineers seem to be turning to small, "close-field" bookshelf speakers mounted on the console's meter bridge, as exemplified by the ubiquitous Auratone Sound Cubes.

"There is a trend here away from the horn-oriented systems," reports McCollister, "and more toward phase linearity in the systems. My personal favorite is the system at Master Mix, which is a quad-amped, four-way system designed by Claude Fortier and installed by Neal Muncie. It's an allcone system, and will play very loud. For my own basement workshop/studio though, I have John Meyer 833 cabinets, which are very phase accurate. Also, I think there's a trend in the newer rooms to eliminate room equalization as much as possible."

If there is a monitoring standard in Nashville right now, it would have to be the Yamaha NS-10. These bookshelf speakers are inexpensive enough that everybody can have a pair, and most engineers offer that it is hard to get way off base with them, just so long as you remember that the topend response becomes brighter if they are pushed hard.

Some people, however, like to hedge their bets. On the liner notes of the latest release from Ronnie Milsap — Nashville's acknowledged sound and equipment connoisseur — you see Ronnie and his engineers hunched behind stacks of console-top speakers, including Auratones, Yamahas and Electro-Voice Sentry 100s. "We were going through our paranoid period I guess," chuckles **Ben Harris**, chief engineer at Milsap's Groundstar Laboratory. "We used the E-Vs most of the

1

# Now you control how much better you'll sound!

Wait until you hear how good you sound with a new Audio-Technica ATE31a pitking up your guitar, mandolin, violin, or other accustic instrument. And, if you think all ultra-ministure mikes are about alike, read on.

The AT831a is a cardioid (directional pickup) microphone. Which means it picks up more of you and less of the stage noise around you. It also means better feedback control, even when you're playing opp. It's a more intimate sound, well balanced and smooth, with just enough presence to clarify without harshness. And the sound stays constant no matter how or where you move.

There's a major bonus only with the AT831a. Want a "fatter," fuller sound? Just slide it closer to the strings on its adjustable mount. Want a 'leaner'' sound? Simply slide the AT831a further away. The felt-covered slip-on mount holds with centle pressure, so there's nothing to mar the finish of your instrument.

Or you can use the traditional "tie clasp" mount to put the AT831a almost anywhere you can imagine (even on a *tie*, if you're into that)! And with eight feet of super-f.exible cable between microphone and battery module. your freedom to move is assured.

Better sound and more convenience.. just what you've come to expect from Audio-Technica. Find cut more at your nearest dealer, cr write for our latest catalog. Your audience will love you for it!

New AT831a Directional ultra-miniature electret microphone with adjustable slip-on mount.



AUDIC-TECHNICA U.S., INC., 1221 Commerce Dr., Stow, OH 44224 216/686-2600

New WIRELESS AT831a. Proved on tour in Nady wireless microphone application. For details write Nady Systems, Incorporated. 1145 65th St., Oakland, CA 94608 • (415) 652-2411.

## LEDE DESIGN FOR ACORN SOUND RECORDERS - continued ...

For those unfamiliar with the terms, LEDE (Live-End/Dead-End) is an acoustical design concept with specific applications to audio recording control rooms. The LEDE approach primarily consists of a Reflection Free Zone in the front of the control room to minimize acoustic phase and time "distortions," while providing a "live" and very diffuse sound field in the rear of the room. RPG Diffusors provide a significant improvement in wide-angle acoustical dispersion over a broad band of frequencies. Since detailed technical descriptions covering these subjects are readily available, we will limit this short discussion to the subjective results of using the RPG diffusors on the rear wall at Acorn.

Webster defines the verb diffuse, "To pour or send out so as to spread in all directions"; and diffusion as to "A scattering, dissemination, or dispersion". According to Peter D'Antonio, "The live end [of the control room] is achieved by positioning RPG diffusors on the rear wall in such a manner as to reintroduce the energy passing the mix position, after an initial time delay, temporally and spatially diffused." In other words, part of our objective in the LEDE concept is to return a significant amount of acoustic energy (sound) from the rear wall back into the mix position. This energy must be widely scattered over a broad frequency spectrum, so as to not introduce frequency response anomalies. If the energy can be returned into the mix position within the proper time window, and is sufficiently diffuse, we can greatly enhance the room "ambiance" and spatial imaging.

#### **Practical Improvements in Sound Quality**

As to the practical side of all this, I was extremely fortunate to have evaluated our work at Acorn before the RPG diffusors were installed in the rear of the room. Our first listening tests were as expected: Good left/right balance; smooth frequency response; minimal phase anomalies; and a solid center image. After the proper installation of the RPG diffusors on the rear wall we were astonished by the audible improvements. First of all we improved the overall room "ambiance." We could clearly hear more "liveness without coloration," which led to a more pleasant musical experience. We greatly improved the listening environment over the entire back half of the control room. No longer was the mix position the only worthwhile listening spot. Listeners could comfortably move about the entire back half of the room, and maintain a reasonable representation of tonal balance and stereo image.

Another advantage was the dramatically improved stereo image across the entire console face. While sitting in the producer's chair at the extreme left of the console, I could hear a complete stereo panorama, including a solid right speaker and everything in between. We've all sat behind a left-handed producer's desk, and had the right speaker virtually disappear. At the mix position one could hear a significant improvement in the perception of stereo panning. We could perceive console panpot placement to a much finer degree than normal, which translates into a more reliable "stereo" image. Many listening environments provide us with a good left and right image and maintain a solid center, but few provide us with a strong sense of space and image in between. The image was also perceived to be much wider in space. In other words, the stereo spectrum extended beyond the left and right monitors to give the impression of a wider panorama. This perception seemed to be somewhat dependent on choice of program material.

Frequency response, and therefore tonal balance, was also maintained over a wider range of sound pressure levels in the room. Even at very low levels, the tonal balance remained. Most listeners also remarked that ear fatigue was reduced and that they could monitor at lower SPL levels while maintaining their impression of the program sounding louder.

There was an even more significant observation concerning the area of spatial imagery (the feeling of depth front/back and up/down). The sound truly became three-dimensional, giving the listener a perception of space behind, in front of, on top of, and underneath the stereo panorama. We feel that this increased spatial imagery greatly enhances the overall listening/monitoring experience.

Of course we must realize that much of this perception exists through the proper implementation of the LEDE design concepts, and not all from the RPG diffusors. We felt, however, after many hours of listening tests that the RPG diffusors offered a major contribution to this overall perception. They directly caused some of the aural phenomena outlined above and greatly contributed to the enhancement of others.

So what does all this mean to the music which, of course, is the reason we all participate in these exercises? Fresh ideas, improved listening techniques, and ever increasing musical awareness must become a part of our continuing educational process. With the coming age of better digital recordings, electronic instruments,



Interior of Ronnie Milsap's Groundstar Studios, equipped with a Neve Model 8128 with NECAM 96 console automation, and two Studer A800 multitracks.

time, but we had the others up there for those times when Ronnie would say, 'Oh yeah, well let's see what happens when we feed it through *these*'."

#### **Moving Beyond Country**

"Most country records sound very good, compared to when I first came here," says Gene Eichelberger, who worked on pop/rock sessions(primarily with producer Norbert Putnam) for most of his years in Nashville. "For a long time you heard mainly the vocal on country records — a very up-front vocal sound. Little attention was paid to the drum or instrumental sounds. Back then, since we were working with pop budgets, we had the time to get those sounds that you can't get with a quick overdub. But that way is catching on; now people here know how to strive for excellence."

There are several speeds and processes for putting nanoWebers on tape, and Nashville's preferences in that regard also have changed recently. For most of his years at CBS, Lou Bradley cut everything at 15 ips with Dolby, a combination he liked. Using 30 ips with the older machines caused low-end problems, he claims, whereas Dolby alignment was not a problem as long as the tapes stayed at CBS which they usually did.

Today, running 30 ips without noise reduction is the *de facto* standard. Bradley says the newer tape machines have a good LF response at 30 ips, and noise reduction still can pose a problem if tapes move from studio to studio.

Rick McCollister, who just hates noise, is about to abandon analog multitrack altogether, but for the time being runs at 30 ips with Dolby. "I have to get the noise floor way down because I use what most people would consider an abnormally low program level," he explains. "By not loading the tape I can keep my upper dynamics more realistic." McCollister, as we shall see, is ripe for digital technology. And that's an indication of the way they do things in Nashville these days. The studios wherein they do it are also undergoing some changes, with one eye looking back at room acoustics of yesterday, while the other flirts with the hardware of tomorrow.


### Current Design and Equipment Trends

To understand the studio design trends occurring in Nashville today. you have to go back to the Seventies and the Quadrafonic revolution. In the years before Quadrafonic opened its doors, recording in Nashville was done mostly in big, live rooms - RCA, CBS, Woodland, Jack Clements, etc. Then Norbert Putnam and David Briggs took an old house on Grand Avenue, deadened the rooms for maximum isolation, put in a Quad-Eight board and an Ampex 16-track, and proceeded to make Gold and Platinum pop albums with disconcerting regularity.

"Quad wasn't a great studio design," admits Gene Eichelberger, who worked there for nearly a decade. "But we made it work. It was a good mixing room because it *always* sounded good in there; you could hear what you were doing. It was an early attempt at a Live-End/Dead-End<sup>™</sup> room, come to think of it. It was also very small, so the monitors were practically near-field; you would mix about five feet away from these gigantic monitors.

"Another thing that made Quad great was the way Norbert and David

Engineer Gene Eichelberger has a wide experience of Nashville sessions, including formative years at Norbert Putnam and David Briggs' legendary Quadrafonic Studio built in the Seventies.



Editorial Note: Live-End/Dead-End<sup>™</sup> is a trademark of Synergetic Audio Concepts, the organization responsible for offering full certification to control rooms that have been designed according to strict LEDE principles.

would go for the new equipment as soon as it came out. They'd buy it, raise the rates a little bit, and have it paid for by the time other people found out about it."

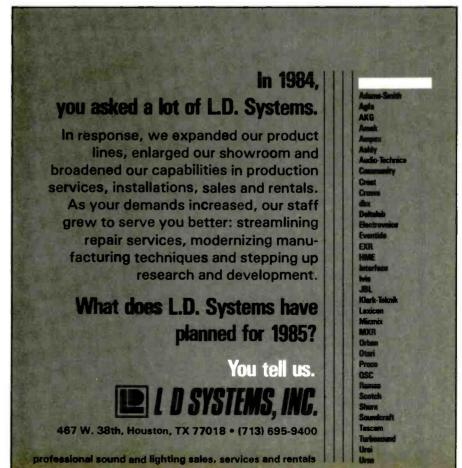
By the end of the decade, the isolation concept had fallen out of favor. Putnam left Quad in favor of the larger and more live-sounding Bennett House. Large studios that had deadened their rooms went back to liven them up. And two of Nashville's newest rooms, Treasure Isle and Emerald, were designed as live "rock 'n' roll" rooms from the outset — with Emerald patterned more or less on current L.A. trends, while Treasure Isle leaned more toward the English concepts. [See  $R \cdot e/p$  October 1983 issue for a full rundown of the design and construction of Treasure Isle -Editor.]

Control rooms have been shifting toward the Live-End/Dead-End design philosophy, with larger control rooms also coming into favor. Treasure Isle, Master Mix, and the Oak Ridge Boys' Acorn Studio are three new LEDE-type control rooms in town. [Of the three environments, so far only Acorn has been fully certified as an LEDE design by Synergetic

## LEDE DESIGN FOR ACORN SOUND RECORDERS - continued ...

superior home playback systems, and new forms of music; we must be better prepared to "hear" what we are recording, especially in relation to "time" information. This is an area of music we are just now beginning to measure. Just like the performance of a symphony orchestra in a great hall, "time" cues in recorded material give us the perception of musical size, space, and depth. The preservation of these cues is vital to the overall enjoyment of any musical performance. Thus the control room of the future must provide its occupants with this increased spatial awareness. I trust all of them will.

RPG<sup>™</sup> is a registered trademark of RPG Diffusor Systems, Inc. LEDE<sup>™</sup> is a registered trademark of Synergetic Audio Concepts. A bibliography of reading materials covering LEDE design concepts may be obtained from Bob Todrank, Valley Audio. P.O. Box 40743, Nashville, TN 37204. Additional technical information on RPG diffusors may be obtained from RPG Diffusor Systems, Inc. 12003 Wimbleton Street, Largo, MD 20772.



## NASHVILLE IN THE EIGHTIES

Audio Concepts — Editor.] Acorn Studio is the first control room in the country to employ a new rear-wall diffusor system designed by Peter D'Antonio. According to Valley Audio's Bob Todrank, who designed the room, the diffusor creates optimum sound dispersion around the console area. [See accompanying sidebar for further details concerning Acorn Studios' diffusor system design — Editor]

In Nashville's first-line master recording studios (as opposed to demo studios), the equipment trends have been decidedly European. Studer moved its U.S. headquarters to Nashville in 1974, and the initial reaction to the expensive Swiss machines was just what you'd expect: "You don't need that for country." Slowly but surely, however, Studer has moved to virtual dominance of the market, with roughly 80% of the major Nashville studios now all-Studer equipped.

The console trend, again among first-line studios, has been away from domestic manufacturers and toward English brands — Neve, Trident and, very recently, Solid State Logic.

Woodland Sound Studios established the Neve tradition in Nashville, with Emerald and Sound Stage following later. Shortly after opening his Groundstar Laboratory, Milsap upgraded to a Neve 8078, which now has left for a new home at A&R in New York to make room for a new 8128. The new board, one of the first to be equipped with NECAM 96 automation, reportedly was ordered because it has sufficient inputs to accommo-



Treasure Isle's control room features a 32-input Trident Series 80 (with additional A-Range input modules), Studer A80 multitracks and half-inch mastering machines, plus a large collection of outboard delay lines, and reverb.

date 48-track work, rather than for sonic improvements.

Trident has also done well of late; the big-money studios are going for the TSM Series, while operations working on a limited budget have opted for the Series 80. The Bennett House boasts one of the legendary Trident A-Range boards, while Treasure Isle has unearthed some A-Range input modules to supplement its new Series 80.

Solid State Logic also is beginning to penetrate the Nashville market. The first SSL board, a 4000E equipped with Total Recall, was not installed until Bullet Recording took the plunge 1981, and the city's second SSL, also a 4000E with Total Recall, went to The Castle earlier this year.

Nashville's struggle to catch up

with New York and L.A. in the studio equipment race is, and always has been, tied to budgets for country records. Although a recent survey puts the average recording budget at over \$35,000 per album project, the city attracts very few of the \$100,000plus projects that are needed to support the "super studios."

Jimmy Bowen is out to change all that, however. "When I first came here our budgets were \$18,000 to \$25,000 to make an album," the producer recalls. "On my first Mel Tillis album I spent \$36,000 and he stuttered for an hour. 'But, B-B-Bowen, th-that's t-t-twice as much!' His previous album had sold 40,000, and the one I did sold 140,000.

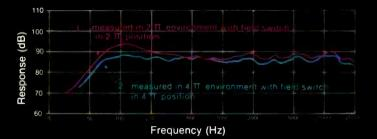
"Well, some people around here still think I'm a damn fool. They say I

The MRL Calibration Graph is your proof of the quality control that goes into every MRL Reproducer Calibration Tape. We guarantee each one to exceed the performance requirements of IEC, NAB, AES, and EIA Standards MRL Calibration Tapes are designed and supported by experts in magnetic recording and audio standardization . . , we helped write the standards. Each tape comes with detailed instructions and application notes The MRL catalog includes tapes for all studio applications. In addition to the usual spot frequency tapes, we make single-tone tapes rapid-swept frequency tapes, wideband or 1/3rd octave-band pink random noise tapes and difference-method azimuth-setup tapes Most are available from stock For a catalog and a list of over 60 cleaters in the USA and Canada, contact be Fluxivity Level re Value in Table (overleat)/JdB J. G. (Jay) McKnight at Magnetic Reference Laboratory, Inc. 229 Polaris Ave., Suite 4 Mountain View, CA 94043 (415) 965-8187 Exclusive Export Agent: Gotham Export Corp. 0 New York, NY

FOSTEX FOUR-PAGE INSERT FOLLOWS ON PAGES 127 to 130 For additional information circle #86







Monitor response will always vary from a 2 pi steradian environment (wall or soffit mounting) to a 4 pi steradian environment (free field or console mounting). The Fostex RM-Series Point Source Monitors provide a front panel Field Switch to provide the same response in both environments.

The newest application of the Fostex RP Technology is the tweeter design of the RM-Series Point Source Monitors. Unlike conventional dome or cone tweeters, the flat planer design of the RP tweeter, combined with its unique, lowmass suspension system, permits the entire surface of the diaphragm to be driven with absolute uniformity.

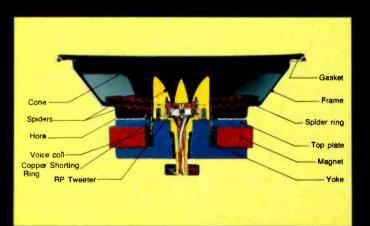
The immediate practical benefit of this design is uniform frequency response across an extremely wide dynamic range. These monitors don't change their sound at different listening levels.

They don't break up, either. It's a pleasure to be able to hear what the addition of high frequency EQ is doing to the music, not the tweeter.

Another practical benefit of the RP design is the unusually flat impedence curve which results. These tweeters are far less susceptable to RF burn caused by clipped amplifiers and fast winding tape.

These high performance tweeters are first mounted in a coax at relationship with complementary push-pull double spider woofers. Then they are time compensation adjusted in a true concentric design. So all the music arrives at your ears simultaneously, just as in nature.

Both drivers are now phase coherent and time coherent. They now produce a point source reference so clean and well-defined that they out-perform all other near field reference monitors.



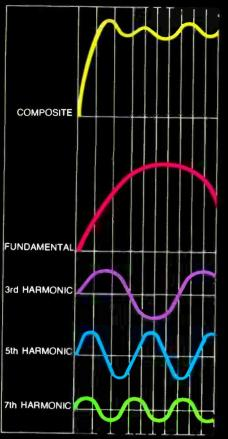


As stereo TV becomes a reality, point source monitoring will greatly enhance imaging in post-production — not only in terms of traditional left-to-right positioning, but also in terms of front-to-back location.



Fostex near field monitors are much more than a playback reference. EQ adjustments, especially at higher frequencies, are truer and more predictable because there is less distortion and there are far fewer phase irregularities than with typical console monitors.

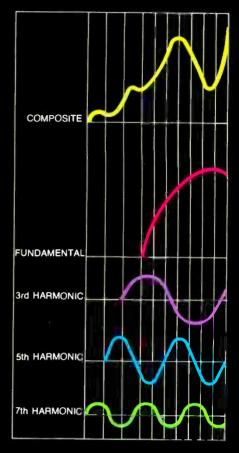




The completed figure to the left is a composite illustration of how a transient pulse looks when the fundamental, 3rd, 5th, and 7th harmonics are all in phase.

The completed figure to the right is a composite illustration of how that same transient pulse looks when the 3rd, 5th, and 7th harmonics are slightly out of phase with the fundamental.

In a typical monitor, the transient sound is smeared because the harmonics arrive ahead of the fundamental. The coaxial design of the RM-Series monitors delivers all the music with complete phase integrity.





RP (Regulated Phase) Technology is a breakthrough transducer technology which has produced a sparkling array of microphones, monitors and headphones.

We hope you listen to them. Our whole intent in this brochure is to prompt you to do so. Because only then can you arrive at the final truth about these, or any other transducers.

No amount of scientific data, technical information or performance claims will ever replace the final need to hear. That's the moment of critical judgment.


That's when each individual proclaims a personal truth: "This one sounds better than that one."

Please give us the opportunity to demonstrate these RP products in a personal audition.

All we ask is that you really listen. We're confident that you'll know the truth when you hear it.







came here and taught them how to make a \$30,000 album for \$130,000, but when Hank Williams Jr. and I got together he wasn't selling records, and now he's selling millions. So maybe I'm not crazy after all!

"Studios in Nashville just have not been getting the benefit of the new recording technology because of these small budgets," he continues. "It was all the studios could do just to pay their people and keep the gear running; they couldn't go out and buy a new \$5,000 or \$20,000 'toy.' So I think that, in order to survive, they started saying, 'Oh, you don't need that for Country.' The one statement I hated most was: 'You don't need that for Country.

"When I came here there were still a lot of people on 16-track when I wanted 24-track. 'Oh, you don't need that for Country.' I wanted digital reverb, and they said 'You don't need that for Country.

"I soon became belligerent on the other side. I knew you couldn't hurt country by making it sound better, by using the innovations that come along. I started using JVC digital on all my mixes 31/2 years ago, and I heard the same thing! 'That damn Bowen, he's just wasting money!'

"Remember, they had been used to spending three days and \$25,000 here to get a record. But you have to do what it takes to get a great sound. When you put out an album it has to be 30 minutes of magic; it has to be worth \$8.98.'

The crusade by Bowen and his L.A. cohorts has born fruit. Budgets for top Nashville artists are way up, and album projects take weeks instead of days. On the liner notes for the The

48-input Solid State Logic SL4000E console, linked to 3M M81 digital 32-track and four-track tape machines, plus a Studer A80 MkII analog multitrack. Synchror.ization is handled by a Studer TL32000 system. A separate pre-post-production and synthesizer facility offers a Fair ight CMI, Yamaha DX-1 and DX-7, Roland Jupiter 8, Oberheim DMX, and Simmons electronic drums. Pictured left at the SSL console are (L to R): engineer Bob Bullock, studio manager Joseph Nuyens, and producer Eddie Kilroy.

Closer You Get album, Alabama, for some obscure reason, listed their total studio time: 317 hours. (It helps, of course, when your co-producer. Harold Shedd, owns the studio, and you can be assured of multiplatinum sales!)

Digital Recording Technology So what about digital? Is Nashville still hiding its collective head in the sand, or is it poised to jump on the bandwagon?

"On the Billboard country singles



## NASHVILLE IN THE EIGHTIES

chart of September 22 we had 42 singles," notes Glenn Meadows of Masterfonics disk mastering, and Master Technologies digital rentals. "Of those, 36 were [mastered] from JVC digital two-track. In cutting room #1, where I work, it's 80% digital now. Our overall digital business is up 30% from a year ago."

Over at Woodland, mastering engineer Denny Purcell reports that about 30% of his business is digital, either on his own Sony PCM-F1, or Woodland's Mitsubishi X-80 digital two-track system. All the other major mastering houses in town - Disc Mastering Incorporated, Custom Mastering, and Master Mix - either have in-house digital systems, or rent them regularly. Digital two-track mastering is running rampant across the country charts.

To demonstrate the growing impact that digital technology has had on country sessions, no less than six singles, mastered and/or recorded using Mitsubishi's X-80 digital two-track, were to be found on Billboard's Hot Country Singles chart during mid-September. The singles included Charley Pride's "The Power of Love";



Photo by: Beth Gwinn

Producer Jimmy Bowen (left) with George Strait at Sound Stage Studio A, whose control-room equipment includes a Neve 32-in/16-out Model 8068 with NECAM automation and Studer A800 and A80 multitracks. The monitor system is a custom George Augspurger design powered by AB Systems, BGW and Crown amplifiers.

Exile's "Give Me One More Chance"; "Your Heart's Not in It," by Janie Fricke; "Prisoner of the Highway" and "Still Losing You," by Ronnie Milsap; and "Where's the Dress" by Moe Bandy and Joe Stampley.

"All the early horror stories about digital have been put to rest by handson experience," claims Meadows. "I think it caught on suddenly here because Nashville, being a little bit

Actual Size

slow to jump on the digital bandwagon, missed out on some of the fine tuning by the manufacturers. People in New York and Los Angeles burned out early with the problems they were having, and the way the early systems sounded. Also, we've been able to prove to people that it sounds better than analog, especially if you play it back four hours after the mix.'

Master Technologies now has two JVC PCM processors out on rental constantly, with a third in-house for mastering. Mitsubishi has X-80 twotrack rentals available through Digital Associates, and PCM-1610 systems are available through the regional Sony Professional Products office. And Sony F-1 systems are everywhere.

"There is a tremendous interest in two-track now, particularly in the F-1," says Graeme Goodall, southeast regional manager for Sony. "If nothing else, they are dabbling in digital, by using it for archival storage and for rough mixing. Some people are mixing to it and cutting from it, although we don't think that's a particularly good idea. Despite the fact that we don't think it has the error correction or the headroom, F-1s are being used."

One person who has been using the F-1 for more than a year is Rick McCollister, who has helped develop a method for cutting vinyl disks from the F-1 without using a digital delay unit to provide a preview signal for the cutting lathe. The technique involves the use of two F-1 units and two VCR transports: one for program audio. and one for preview. A blip is put on one tape three seconds before program, and a second blip 1.1 seconds (for a Neumann lathe) after that. The two VCRs are servo locked that distance apart, with one feeding the cut-

## In A/B tests, this tiny condenser microphone equals any world-class professional microphone. Any size, any price.

Compare the Isomax II to any other microphone. Even though it measures only 5/15" x 5/8" and costs just \$189.95,\* it equals any world-class microphone in signal purity.

And Isomax goes where other microphones cannot: Under guitar strings near the bridge, inside drums, inside pianos, clipped to horns and woodwinds, taped to amplifiers (up to 150 dB sound level!). Isomax opens up a whole new world of miking techniques - far too many to mention here. We've prepared information sheets on this subject which we will be happy to send to you free upon request. We'll also send an Isomax brochure with complete specifications. Call or write today.

> Pro net price for Omnidirectional, Cardioid. Hypercardioid, and Bidirectional models.

**COUNTRYMAN ASSOCIATES INC** 417 Stanford Ave., Redwood City, CA 94063 • (415) 364-9988





ter head advance and the other the cutting amplifier. (This method has also been employed at both Woodland and Master Mix.)

Although both Purcell.and McCollister are solid digital converts, they both consider that the technology suffers from imperfections, particularly regarding phase shift. McCollister has been using the Sony PCM-3324 digital multitrack extensively, and he's been doing some experimenting. "The 3324, with John Meyer phase correction, is indistinguishable from input except for a subtle difference in noise character. However, without phase correction, there is the characteristic change where the upper midrange and top is more pronounced and grainv."

McCollister has been working with the Sony 24-track in his basement workshop/studio, which was built in partnership with Bud Logan, producer for country artist John Conlee, and is considering a purchase. In the meantime he has been working on an interface between the 3324 and the F-1, to provide off-line storage. "I'm exploring the possibilities of off-line digital processing of signals. It's the same basic concept as the [NED] Synclavier and Fairlight in music generation, but in this case the music is already recorded. The idea is to take it off-line, put it into a computer, and manipulate the signal in a whole new way.'

Glenn Meadows, president of Masterfonics disk mastering facility, and Master Technologies, a digital rental company that specializes in JVC digital products.



Photo by: Sam Borgerson

Although Sony and Digital Entertainment Corporation, the sales and marketing outlet for Mitsubishi hardware, report much more interest in digital multitrack this year — particularly in the rental field — system sales have not yet materialized. Nashville studios are willing to rent but not to buy for two related reasons: recording format standardization, and subsequent developments from Studer.

"There are too many incompatible formats," says **Glenn Snoddy** of Woodland. "Apparently they'll just fight it out in the marketplace." Although Woodland has purchased a Mitsubishi X-80 two-track and DDL-1 delay line, the studio is watching the multitrack fight from the sidelines.

"Response to the coming of Studer digital has been extremely positive," claims Joe Bean, southeastern region representative for Studer Revox America. "We have people who want to place orders; who are willing to put down money for product sight unseen. But it will still be only the high-end studios, the top 20%, who will invest in their own digital machines right off the bat."

Harold Shedd's Music Mill is among them. "We've been waiting for Studer to come out with their [DASH] digital machine," says Music Mill engineer Paul Goldberg. "That's been Harold's main concern. He's almost sure he would buy a Studer digital if it were available now. In the meantime we're renting the Mitsubishi and JVC systems."

Two studios in Nashville have decided not to wait for either Studer or

# At Last, a 200 Watt Coax!

Everyone knows the benefit of a well designed coaxial loudspeaker...a singlepoint sound source. Until now, the most popular coaxials presented severe power limitations...had to have "trick" crossovers...and needed time compensation. Gauss technology has changed all that.

The new Gauss 3588 is the first computer designed coaxial. But, we know computers can't hear, so we used a panel of "golden ears" at the fall AES to help determine the final sound of the loudspeaker. This combination of computer design and great ears gives you a coax with the sound and the power you want!

With a conservative power rating of 200 watts RMS, this new Gauss coaxial has been tested to 750 watts delivering clean sound... and can "coast" along at control room levels still delivering great sound. Metric sensitivity is 95dB for the low frequency and 109dB HF.

Because of our proprietary design parameters, both drivers are virtually in the same acoustic plane, eliminating the need for costly time compensation networks. For bi-amp operation, you can use any standard professional quality crossover.

The unique *cosh* horn was designed using Gauss's exclusive Computer Aided Time Spectrometry (CATS™) program. This design provides an extremely stable image...reduced second harmonic distortion...and virtually no midrange shadowing.

For additional information on the new Gauss coaxial loudspeaker, call or write Cetec Gauss, 9130 Glenoaks Blvd., Sun Valley, CA 91352, (818) 875-1900. Or better yet, hear it at a selected sound specialist soon






## NASHVILLE IN THE EIGHTIES

a multitrack standard. Treasure Isle has owned a 3M M81 digital 32-track for nearly a year, and owner/engineer Dave Shipley reports that Emmylou Harris (another recent immigrant from L.A.) has been using the system, and gospel producer Greg Nelson is slated for three digital multitrack projects in the coming months.

"I mix differently when I use digital," says Shipley. "I notice I'm using a lot less EQ because I'm not wearing out the tape. It's quicker too, because you don't have to spend so much time trying to make it sound better; it sounds like it did when you cutit. Also we've been mixing to two tracks of the 32-track, punching in and out without having to do the whole mix over again." A nice added feature, since Treasure Isle's Trident console is not automated.

From this brief survey of the Nashville scene, we can assume at least some of the studios, producers, and engineers have pulled away from the backwaters of recording. And at least one studio, nestled in the rolling hills 15 miles from Music Row, has decided to catch the wave of the future.



Then and Now: the control-room interior of CBS Studio B — the "Quonset Hut" — dating from 1980, and a room that saw a lot of live country sessions.

#### Belgian Influence: The Castle

Throughout the Seventies, Belgian businessman Jozef Nuyens devoted considerable time to a second career as a musician, playing a blend of jazz and progressive bluegrass. His bluegrass connections led him to Nashville, where he found the musical atmosphere very congenial. Having moved his family across the Atlantic, he started looking for a good place to house a recording studio. A solid, live room seemed like a good idea, so he bought a castle. The imposing stone structure, despite its medieval facade. was actually built by a Chicago bookie/gambler (with supposed underworld connections) during the prohibition era.

In its first incarnation, the Castle housed a Harrison console and a single Studer A80 24-track. A few years later, Nuyens upgraded by adding a second A80 with a TLS2000 SMPTE Synchronization system for 48-track work. In 1983, digital arrived with the purchase of 3M M81 32-track and four-track units.

"We did several tests," says studio manager Joseph Nuyens Jnr., "and we thought the 3M sounded the best when compared to the other two [available digital] multitracks. The others had some features we liked, but the best sound is what we go by here. Compared to analog, the difference in sound is remarkable; whether people want to face it or not, the digital just



The Incomparable Direct Box

Bruce Swedien – 1984 Grammy Award winning engineer of Michael Jackson's "Thriller" album; and engineer for Quincy Jones, James Ingram, Sergio Mendez, Missing Persons...on the DI-100 Direct Box:

"The DI-100 has a very warm sound ... very rich. It sounds just great to me!"

"I like to use it with synthesizers. What I do is take an output from the synthesizer, and because the DI-100 is capable of <u>Line Level</u>, I run it right into the tape machine...straight through...<u>by-pass the console totally!</u> It works great! Oh...and you know what else I really like about it?...that little <u>gain control</u>...that's handy!" The DI-100...'it stays right with me, I won't give it up!!!"

BRUCE SWEDIEN DAN WALLIN GLEN GLEN SOUND, PARAMOUNT PICTURES-LOS ANGELES DISNEY STUDIOS-LOS ANGELES	EFX STUDIOS–LOS ANGELES WONDERLAND STUDIOS–LOS ANGELES RECORD PLANT–LOS ANGELES ABC-TV CLAIRE BROS.–MANHEIM, PA	SWEDISH RADIO & TELEVISION CENTRE CULTURAL-MANITOBA, CANADA ANN-MARGRET SHOW SHIRLEY MaCLAINÉ SHOW	WAYNE NEWTON SHOW ENGELBERT HUMPERDINK SHOW CAESAR'S PALACE-LAS VEGAS HARRAH'S-ATLANTIC CITY, NJ
		CALL US AND ASK ABOUT OUR NEW RACKMOUNT DIRECT BOXES	
ALASKA Anchorage Alaska Stage Cratt ARIZONA Phoenix Ear Audio CALIFORNIA Burbank Studlobuilders San Francisco Sound Genesis Whitter Music CONNECTICUT New Haven Goldie Libro Music Stamford La Salle Music FLORIDA La Salle Music FLORIDA New Hope Sound Miami Harris Audio Tampa Paragon Music GEORGIA Smyrna The Music Mart INDIANA Dallas Music Pro Shop Indianapolis Indy Pro-Audio	MASSACHUSETTS Boston E.U. Wurlitzer, Inc. Brockton Ecorpio Sound Datton Berkshire Pro-Audio Watertown La Salle Music MICHIGAN Saginaw Watermelon Sugar MINNESOTA Savage LaVonne Wagener Music NEVADA Las Vegas Celestial Sound/Light NEW HAMPSHIRE Hempstead NEAT NEW YORK Audiotechniques New York Martin AudioVideo New York Audiotechniques NoRTH CAROLINA Granat Falls Fantasy Music OHIO Cleveland Central Music Exchange Dayton Hauer Music	OREGON Portland Portland Music Portland RMS Sound PENNSYLVANIA Philadelphia Tekcom Corp. SOUTH CAROLINA Charleston Fox Music TENNESSEE Nashville Valley Audio TEXAS Austin Xeno Sound, Inc. Datlas GemIni Sound WASHINGTON Bellevue Guitars Etc Seattle RMS Sound WEST VIRGINIA Charleston Appalachian Sound WISCONSIN Waukesha Flanners Pro-Audio	



Glenn Snoddy of Woodland Studios, a Neve/Studer-equipped facility that recently purchased a Mitsubishi X-80 digital twotrack and companion DDL-1 delay line for use in its two disk-mastering rooms.

#### sounds better."

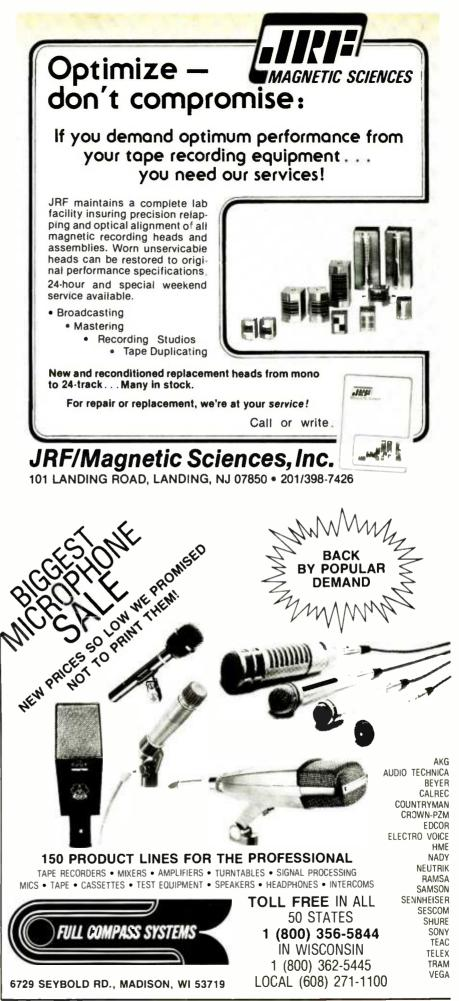
After a few months of digital projects, Nuyens faced a problem anticipated — with dread — by other Nashville studio owners contemplating the switchover: previously unnoticed noise from an aging console and predigital studio wiring. So the old board left, the wiring was redone top to bottom, and a new 48-input Solid State Logic 4000E console brought in.

"When you have one [element of the] audio system that is pure," says Nuyens, "you have to change everything else to get it just as pure — everything has to change to get the best possible sound." Apparently the phrase "Good Enough for Country" is not comprehensible to natives of Belgium.

Several of Nashville's most progressive country/pop acts have visited the Castle, including Emmylou Harris for mixing, and Deborah Allen for Nashville's first 100% digital album. But the Nuyens are looking beyond country and Nashville, soliciting clients in New York and London by offering a setup for synthesized music production that is laid out much like some newer rooms in London. The Castle has six synthesizers, including a Yamaha DX-1 and DX-7, plus the new Fairlight CMI-2X.

Even though it must be acknowledged that the Castle can hardly be thought of as a typical Nashville studio, it does mark the leading edge of an overall trend. If nothing else The Castle serves to remind Nashville conservatives — those who still insist "You don't need that for Country" — that the future is literally just down the road a piece.

The author would like to thank David Ross, of Music Row Directory, and Bob Millard for their help in preparing this article. All text was composed in Nashville on an eight-bit digital system.



December 1984 🗆 R-e/p 135

circle

information

additional

P



by Adrian Zarin

In today's expanding audio post-production industry, flexibility and diversity are cardinal virtues for any facility. The inevitable transition between the current requirements of television audio sweetening and the advent of Stereo TV will require that facilities be able to handle both types of work for some time to come. Post-production mixers, moreover, continue to shoulder responsibility for integrating program sources on film and videotape — a responsibility that is growing as feature-film production and Music Video continue to exert a growing and mutual influence on one another.

Two recently-constructed post-production facilities located on the West Coast illustrate the importance of flexibility and versatility. For PPS-1, NBC's new postproduction studio located at its Burbank complex, a Live-End/DeadEnd<sup>™</sup> control room and an adaptable CMX video editing system will afford the capability of meeting the changing demands of television post-production. For Mix Magic, an independent film/video tape post-production house, an acoustically "unbiased" monitoring environment and versatile equipment are the cornerstones of a growing reputation as specialists in the area of integrating film and video.

## The NETWORK APPROACH: NBC's NEW FACILITY

Pulling together the diverse elements involved in the construction of a videotape post-production facility can be a monumental task, particularly when that facility is part of a vast television network complex like NBC's Burbank studios. The requirements of the many individuals and departments that will be using the studio need to be coordinated with non-technical, administrative considerations.


Design and construction of PPS-1 is no exception to the above generalizations. The task of assembling the facility fell largely to two men. NBC studio engineer, and regular *R-e/p* contributor, Peter Butt helped to integrate the equipment selected for PPS-1, while independent audio consultant Chips Davis was responsible for implementing an LEDE-style\* control room design.

Construction of PPS-1 began in March 1983. By April 1984, the room was completed and began undertaking post-production projects. In June 1984, Roger Vonier signed on as PPS-1's senior mixer. He brings to his position some two decades of post-production audio experience, including tenures at Metrotape West, Pacific Video, and Greenlawn Video. Under Vonier, PPS-1 currently handles audio sweetening and mixing for a number of NBC shows, including *Punky Brewster*, *Days of Our Lives*, *One to Grow On*, plus assorted specials and sports programs.

According to Vonier, PPS-1 is not intended for only NBC in-house projects; he is, in fact, actively involved in making the industry at large aware of the facility. "My understanding is that PPS-1 was built primarily because NBC wanted to go after outside clients," he explains. "The facility is quite capable of doing many types of projects. Getting someone to use a new sweetening room can be a tough job, though. A producer or director gets very comfortable at the facility he's been using. It will take some time for word of mouth on PPS-1 to reach the industry, but outof-house work is starting to come in already."

... continued overleaf -

\*Live-End/Dead-End<sup>\*\*</sup> is a trademark of Synergetic Audio Concepts, the organization responsible for offering full certification to control rooms that have been designed according to strict LEDE principles. It is this magazine's editorial policy to refer to rooms that feature LEDE design principles as being "LEDE-type" environments, until they have been certified by Syn-Aud-Con *—Editor*.



In the early evening of Sept. 17, 1973, Jay Barth was at the wheel of a 22 ft. utility truck that was loaded with sound equipment. Just south of Benton Harbor, MI an oncoming car crossed the center-line; fortunately Jay steered clear of the impending head-on collision. Unfortunately, a soft shoulder caused the truck to roll two and one half times. Exit several Crown DC-300A's through the metal roof of the truck's cargo area.

The airborne 300A's finally came to rest — scattered about in a muddy field, where they remained partially submerged for four and a half hours. Jay miraculously escaped injury; the amplifiers apparently had not.

Unbelievably, after a short time under a blow-dryer all the amps worked perfectly and are still going strong.

The rest - and the truck, is history.



## FACILITY SPOTLIGHT: NBC PPS-1

#### **Equipment Selection**

Some of the equipment selections for PPS-1 were made on the basis of NBC's experiences at Vonier's former home base, Pacific Video. "NBC picked Pacific to do all of their network promos while they were building a sweetening room of their own," the engineer reports. "At Pacific, we had a CMX 340XP [video editing] system and Ampex MM-1200 24-track tape machines. When NBC came up with their room, they went for the CMX/Ampex combination as well —they were looking for a system that worked well, so NBC followed through on it."

PPS-1's complement of audio tape machines includes an Ampex ATR-124 24-track, an MM-1200 16-track (which is used as a backup multitrack) and ATR-Series two and four-track machines with changeable head stacks. A Technics Model RS-1620 transport handles any additional quarter-inch work that might be involved in a project. All of the Ampex ATRs are CMXcontrolled.

"The Ampex machines are easy to work with from the standpoint of system design," indicates Peter Butt, "because they respond well to interface with the CMX editing system. The CMX has a 71-pin Winchester interface port for head control. It's generally all TTL control levels with a 9,600 Hz frequency-controlled capstan."

From an operational standpoint. Vonier also feels that the CMX was the best choice for PPS-1. "I've worked with the Adams-Smith and EECO synchronizers," he comments, "and I've found that the CMX is a lot more complicated; but along with that it's more versatile. It's more than just a synchronizer - it can do audio editing as well, and comes in handy for conforming tracks. We can feed in an edit decision list and do an auto-assemble to conform [the master audio tracks to follow video edits], which works out very nicely. I've had to hand-conform a few projects, and it's like a jigsaw puzzle; it takes forever."

The consoles installed in the new studio are, in fact, boards that the network already had in storage at the complex. The main console is a 40input/24-buss Quad-Eight/Westrex Cornado, on which Butt has made some modifications. "I've added half a Farad of capacitance to the ±28V and ±15 rails," he explains. "There is an eighth of a Farad on each of those four rails, so it comes out to half a Farad of capacitance, which is enormously useful. I also removed a lot of the ceramic capacitors from the program chain. I modified the monitoring system with an external switcher, and added a lamp for indication of record function on the meter bridge of the console and at various locations in the room. There's an indicator above the sound effects console, and in [PPS-1's Foley] studio. This way, the sound-effects man knows when he's on, and the talent knows when he's on. If we're doing a tight insert, he knows exactly whether he's made it or not.

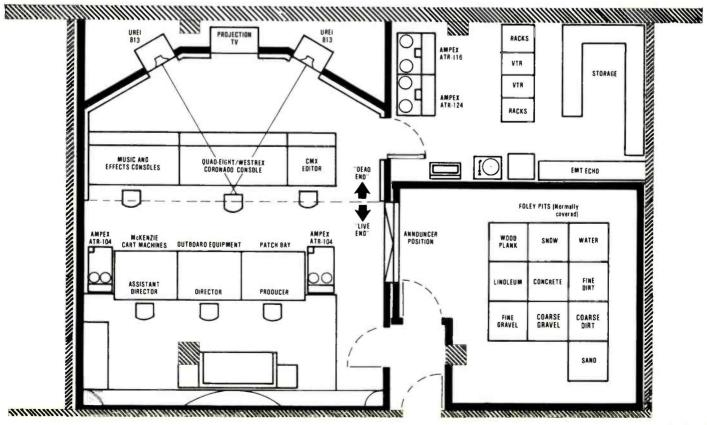
"Along with these modifications, I also added a relay switcher to the console for mono and stereo compatibility checks, and for comparisons between large and small speakers."

The Coronado is augmented by two, 16-channel Yamaha M-916 consoles that are used by PPS-1's chief effects mixer, John Burris, and the mixers who work under him.

"Using the Yamaha boards," Vonier explains, "John takes care of the sound-effects and music cues, and feeds them into my console. The Yamahas are, in effect, submixers."

#### **Control Room Design**

While Butt was working to integrate the equipment designated for the room, as described above, designer Chips Davis worked with the physical space and layout requirements that NBC had established for the new facility. Davis was engaged to implement a Live-End/ Dead-End design, the basic premise of which, as many R-e/p readers will know. is to create an anechoic monitoring environment that does not color the sound. This is achieved by controlling early reflections from the front wall of the control room (which can cause broadband anomalies in frequency response due to phase cancellation/ addition), and by using diffusion to eliminate the influence of the control room's rear wall. Achieving such an environment involves the creation of a



# If you don't hear the subtle differences implicit in the M 600's performance, don't buy it.

When an audio product achieves the highest levels of technological sophistication, the subtle differences that set it apart from high-priced competitors are only apparent to a very few. Many can't readily appreciate those differences while others are hampered by inferior sound reinforcement and recording equipment that can't capitalize on the superior performance of a mic like the Beyer M 600. Still, there are individuals who demand something special from their equipment and are willing to investigate the finite criteria that distinguish it from the rest.

A comparative analysis of hightechnology mics often involves minute differences in sound based on transient characteristics, a tailored frequency response or specific features intended to satisfy particular applications.

The M 600's unique Hostaphan<sup>\*</sup> diaphragm produces the kind of fast transient response that faithfully captures all of the energy, impact and nuances of a live performance. The M 600's frequency response has been shaped to enhance vocals with extra crispness, detail and presence. Its classic hypercardioid pattern effectively eliminates feedback and its rejection characteristic dramatically reduces off-axis coloration of the sound.

Combined with sound reinforcement or recording equipment of equal competence and integrity, the M 600's distinguishing characteristics become apparent both to the vocalist and the audience. At Beyer, we feel those differences are the reasons why the M 600 is unquestionably our topline vocal dynamic microphone.

The Beyer M 600's level of excellence is also exemplified by its unusually low handling noise and its proven ruggedness and reliability. We've included a threeposition equalizer switch for the flexibility to tailor the mic's low frequency contour to changing acoustical environments. For those applications requiring an on/off switch, we provide one (optional\*) that is truly both silent and lockable.


When a vocal microphone represents a substantial investment, you have the right to expect the highest levels of performance. The Beyer M 600 was created for those performers who demand total excellence from themselves and their equipment. If you are one of those people, the logical alternative is to investigate the potential of the Beyer M 600.

## The Dynamic Decision

## beyerdynamic

"Model M 600S

Beyer Dynamic, Inc. 5-05 Burns Avenue, Hicksville, New York 11801 (516) 935-8000.



A CMX Editing System in PPS-1 (*left*) provides synchronization and machine control of various multitracks, stereo and NAB cartridge players used during post-production sweetening. It is seen here beside the full-function remote control unit for the facility's Ampex ATR-124 multitrack. The main outboard equipment rack houses dbx Model 165 compressor limiters and 900 Series modules, Eventide H949 Harmonizer and SP2016 digital processor, EXR Projector and two Exciters, four MICMIX Dynafex noise reduction units, and several cartridge machines.

## FACILITY SPOTLIGHT: NBC PPS-1

symmetrical inner shell, with the length, width and height of the control room carefully chosen in a precise proportional relationship established by computer application of LEDE principles to the selected space.

Realizing an LEDE design in PPS-1 was particularly challenging, its designers concede. The space allocated by NBC for the new facility had more than its share of peculiarities, including a ceiling that lost roughly a foot in height toward the rear of the room, and a large ceiling support post, also located to the rear.

"The room was a bear," Davis confesses. "Apart form its physical dimensions, I was given a set of prerequisites regarding what equipment went in the room, and how NBC wanted it positioned. Ceiling heights and other dimensions were 'givens,' so it was a matter of varying the lengths and widths of the room to make things come out as optimally as possible within the space.

"Another thing that gave me some problems was that they wanted two rows of control points [a mixing area and a 'producer's area' behind it] instead of one. Fortunately, I had some latitude on where the front mixing desk could go. That's what I kept adjusting in order to get things to work out within the parameters I had. I determined by computer modeling what was happening with the modal fields in the room, and where the mixer should go."

But even with the basic proportions and positions established, Davis found that that equipment layout posed further problems. "I was worried about the rack of (outboard) equipment behind the mixer," he explains. "A direct reflection coming from there within less than 10 milliseconds would cause a big problem. It would end up in the total sound field instead of the *direct* sound field, which is where it should be. I managed to position things so that the main mixer doesn't hear the reflection, however.

"Unfortunately, the sound-effects mixers end up getting it, which was unavoidable. One effects mixer is right against the side wall and the other is about three feet from the wall. But as for the main mixer, who is going to have to make the most critical judgements anyway, I was able to make everything come out excellently."

With its emphasis on achieving optimum acoustic response through natural means, Davis' design philosophy is one that is strongly opposed to the use of room equalization. PPS-1 is no

The machine room houses several <sup>3</sup>/<sub>4</sub>inch U-Matics, video switches, and and RCA one-inch C-Format VTR.



exception. Although its generous complement of effects hardware includes a UREI Model 537 graphic and Model 546 parametric equalizer, there are *no* room equalizers of any sort.

"You should only use equalization to paint your sonic picture," Davis comments. "You shouldn't depend on it to make the room respond correctly."

"I'm very much against room equalization as well," adds Butt. "People get into frames of mind where they're slavishly devoted to the flat curve. With a third-octave EQ, you can get a flat curve, but a lot of times it sounds *awful*. The reason is that you have these incredible deviations from the mean of your equalization curve. To kill a pitch, while bringing up a notch that's immediately adjacent to it, [means] you have to go to some extremes."

Monitor and power amp selection also fell to Davis, in his capacity as the room's acoustic designer. He chose UREI 813-B Time Aligns™, dampened and mounted according to LEDE practices, UREI and Crown Delta Omega™ amplification is utilized. The primary UREI/Crown monitoring system is backed up by Auratone Sound Cubes, driven by BGW Model 250 amps.

"When you get into a controlled environment," says Davis, "you *must* use 'phase-coherent' monitors. Otherwise, you're back to the same problems with phasing and group delay that you designed the room to avoid. Why should a speaker system [with its own components out of phase] add something that isn't really there?"

PPS-1's audio chain is complemented by an array of video equipment that includes a Sony BVH-1100A one-inch VTR and a ¾-inch Sony BVU-800 U-Matic, both of which are under CMX control along with the audio recorders.

Audio Sweetening "When we get a show in," Vonier

# **SERIES 65**

# THE MIXER THAT DOESN'T LIVE UP TO **EXPECTATIONS**



If you're looking for a compact, economically priced mixer that will grow with your needs for 4, 8 or 16 track operation, you've probably been disappointed with the lack of 'Big Studio' facilities they have to offer. Series 65 is a 'Big Studio' mixer in a compact frame at a very economical price. Fully modular, these are just some of the stunning features: Four band E.Q. (incorporating 2 swept mid ranges), eight auxiliary sends (balanced), separate mic and line inputs (balanced), stereo solo, auto-mute, monitor equalisation (three band incorporating a swept mid range and routable to group or monitor), four echo returns and unique 'Group assignment' which allows 8 or 16 track recording without the need for cross patching or paralleling outputs. Technically the console offers the same sonic quality that has made TRIDENT a legend among world class recording studios around the world. Check out the SERIES 65 today. In a world where you'd expect alternatives, there is only one : TRIDENT.

Everything Audio Southern California (818) 995-4175

Northern California (415) 652-1553

eo's Professional Audio

Ear Pro Audio Arizona (602) 267-0600 Cramer Audio Massachusetts (617) 449-2100

Audio Techniques New York City (212) 586-5989

**RMS Sound** Northwest (503) 239-0352 AFP Sound Systems

Michigan (313) 476-2293

Comcast Indiana (317) 849-7050

Southwest Pro Audio Texas (512) 443-4567

Trackside Engineering Southwest (404)436-3024



For additional information circle #89





## FACILITY SPOTLIGHT: NBC PPS-1

explains, "we generally get a one-inch master. We put it up on our one-inch machine and do a layover, at which time we copy the audio with timecode onto our 24-track machine and make a ¾-inch video copy with timecode from the master burned into the picture. Then, during the sweetening and the prelay, we run the ¾-inch and the 24track together, along with any fourtrack material we have, or audio sources on other tape machines. By handling things this way, we avoid shuttling the one-inch master back and forth and chewing it to bits."

PPS-1 has access to NBC's soundeffects library, which Vonier and his mixers will frequently draw upon in sweetening a show. "Before we do a project," he explains, "John Burris usually talks to the producer and director. He finds out what is needed and secures it from the sound-effects department." Many of the effects are stored on audio cartridge, and PPS-1 is equipped with an ample supply of conventional NAB and early-style playback McKenzie cart machines. The mono McKenzie machines, which incidentally, utilize quarter-inch tape that can be loaded by the operator, are fired by a Melkuist (now Audio Kinetics) events controller, while the NAB machines are under CMX control, along with the various reel-to-reel audio and videotape machines. With all of these disparate sound sources, even in-house projects at PPS-1 often involve the same sort of compatability problems faced by independent post-production houses.

"Although there shouldn't be a problem with standardization," Vonier comments, "there often is. Every area and department within NBC has its own techniques. We are accessing program material from ¾-inch cassette or oneinch iso reels that might have bad timecode on it. If the production sound man has been kind enough to think further down the road, he's given us some onlocation sound we can use. Other than that, it's just a matter of searching and seizing all the elements we can from 34-inch, audio cartridges, the McKenzies, or whatever. We put them together as best we can. This is where the CMX comes in very handy as well, since it enables us to fire up to eight different machines."

Sweetening a show at PPS-1 might even involve some on-the-spot Foley work. As a result, the facility has its own eight-surface Foley area adjoining the control room.

"If we're cruising along and come to a spot where there's too much noise," says Vonier, "we might find ourselves doing away with all sense of physical movement in the course of doing away with the noise — the scene becomes dead. So whoever is available - usually it's John Burris - will just go into the Foley room, pop a lid on one of the surfaces, turn on a [video] monitor, and we can put the sense of movement back into the scene. Although we don't have a wide-screen [video] monitor anywhere in PPS-1, we can handle ADR much in the same way by grouping people around the monitor in the Foley area."

Once sweetening of additional effects and Foley is completed on the multitrack, Vonier does a three-track relay (music, dialog and effects) to open tracks of the 24-track. The one-inch edited master is the locked to the 24track machines for layback of the finished audio. Vonier prefers doing his prelays right to the 24-track, rather than using an intermediary four-track, because it enables him to make final adjustments to the mix during the layback.

"Mixing is a fluid situation," he explains, "A lot of times, you wind up with a fantastic mix — except for one or two little things. You can make a note and adjust those tracks during the layback rather than do a whole new mix. Doing everything on 24-track gives me a lot more flexibility. There's no sense in ruining a great-sounding mix just for that one little subtle thing."

Vonier reports that, although the facility has full stereo capabilities, most shows at this time are leaving PPS-1 in mono. Along with the finished oneinch master, however, Vonier generally finds himself making several other copies of the audio simultaneously during the layback.

"With the Quad-Eight," he says, "we can split off a lot of different mixes all at the same time. People usually want a two-track, quarter-inch copy, an audio casette, a VHS copy, etc. We can usually accommodate that quite easily."

Pictured left, from top to bottom: Senior engineer Roger Vonier at PPS-1's Quad-Eight/Westrex Coronado console; sound effects mixer John Burris in Foley re-recording area of the PPS-1 facility; acoustic consultant Chips Davis, who provided the LEDE-style design for the room, and selected the UREI 813-B Time Align monitor loudspeakers, plus UREI and Crown Delta Omega amplification; and Peter Butt, who is in charge of audio maintenance for all post-production rooms at NBC's Burbank complex.



## FILM/VIDEO HYBRID: MIX MAGIC

Although it has only been in its present home since February 1984, Mix Magic is actually two years old. The audio for video/film service was founded in 1982 by Jim Corbett, a former film mixer for Todd-AO. Wanting to strike off on his own, but initially unable to purchase a state-of-the-art studio, Corbett came to an agreement with Motown-Hitsville in Los Angeles. With the record industry slump at its most critical stage, Motown had a studio that wasn't being used to its fullest capacity so this room became Mix Magic's first headquarters.

The setting proved ideal given Corbett's plan for Mix Magic, which was to apply the latest audio technology from the record industry to the special problems and requirements of audio postproduction on film and videotape. "I wanted to experiment with a hybrid approach, integrating the music, video and film industries," he recalls. "Not many people were doing it at the time. So what happened was that we became problems solvers —audio consultants for a lot of the special problems that come up in mixed media projects."

The idea turned out to be a timely one, since the Music Video boom was then gathering momentum and generating more that its share of media integration problems. One of the clips that was brought to Mix Magic's Motown headquarters for a last-minute save was Michael Jackson's "Beat It."

"It had a major problem," Corbett recalls. "The two-track stereo audio on [mag] film did not match the mono tape copy of the song that the picture editor had cut to. We ended up varispeeding their original two-track master of the song to a half-inch, two-track running at 30 ips with timecode. It took about four trys, as I recall, to get a real close

lip sync. The next morning, we had to bring in the CBS Records people to find out whether or not they would accept the VSO quality; the quality is slightly altered along with the pitch when you VSO a tape. Basically, they were in love with us for getting the picture and the audio in sync. So that afternoon, Red Car Editorial brought the soundtracks back. With Michael and Quincy Jones, we sifted through all the sound effects, and put together the complete audio track for the clip."

Music Video played a role in establishing Mix Magic's reputation and continues to account for a large share of the company's activities, and as everyone knows, videos were also a catalyst in revitalizing the record industry. As a result, the Motown facility became extremely busy once again, and the time was right for Mix Magic to set up its own permanent base of operations. Corbett was especially interested in securing a studio with a central Hollywood location, convenient to people from the record, video and film industries. A building in central Hollywood fit the bill perfecty, and became the present Mix Magic.

Meanwhile, Gary Fradkin had signed on as the facility's chief engineer; initially he became involved with the company in his capacity as a staff engineer at Motown, and eventually found himself a full-time part of the Mix Magic operation. Together with Corbett, Fradkin chose Brian Cornfield of Everything Audio to design the new Mix Magic mixing suite.

#### **Facility Design Brief**

The duo wanted a room based on the Motown control room that had served



## Bryston's 2B-LP

Bryston has been known and respected for years as the manufacturer of a line of amplifiers which combine the transparency and near-perfect musical accuracy of the finest audiophile equipment, with the ruggedness, reliability and useful features of the best professional gear. Thus, Bryston amplifiers (and preamplifiers) can be considered a statement of purpose to represent the best of both worlds – musical accuracy and professional reliability to the absolute best of our more than 20 years' experience in the manufacture of high-quality electronics.

The 2B-LP is the newest model in Bryston's line, and delivers 50 watts of continuous power per channel from a package designed to save space in such applications as broadcast monitor, mobile sound trucks, headphone feed, cue, and any installation where quality must not be limited by size constraints. As with all Bryston amplifiers, heatsinking is substantial, eliminating the requirement for forced-air cooling in the great majority of installations. This is backed up by very high peak current capability (24 amperes per channel) and low distortion without limiting, regardless of type and phase angle of load. In short, the 2B-LP is more than the functional equivalent of our original 2B in spite of the fact that it occupies only half the volume, and will fit into a single 1.75° rack-space.

The usefulness of the 2B-LP is extended by a long list of standard features, including: Balanced inputs; female XLR input jacks, dual level-controls; isolated headphone jack; and individual two-colour pilot-light/clipping indicator LEDs for each channel. In addition, the channels may be withdrawn from the front of the amplifier while it is in the rack, vastly facilitating any requirement for field-service, including fuse-replacement.

Of course, in keeping with Bryston's tradition of providing for special requirements, the 2B-LP can be modified or adapted to your wishes on reasonably short notice, and at nominal cost.

Best of all, however, the 2B-LP is a Bryston. Thus the sonic quality is unsurpassed. The difference is immediately obvious, even to the uninitiated.

Other amplifiers in Brystonis line include the model 3B at 100 watts per channel, and the model 4B at 200 watts per channel. All ratings continuous power at 8 ohms at less than 01% IM or THD

IN THE UNITED STATES

RFD=4, Berlin, Montpelier, Vermont 05602

#### IN CANADA

57 Westmore Dr. Rexidale Ontario Canada M9V 3Yo

## DESIGNER'S NOTEBOOK: Differences in Facility Designs for Television Audio Post Production and Record Production by Brian Cornfield, president Everything Audio

The following article represents a brief overview of the main differences in the design of a TV post-production room, as opposed to a record production studio. In our last two design projects for Mix Magic, Hollywood, and Master Control, Burbank, California, Everything Audio used #703 fiberglas within and on the outside of all acoustic walls to create a pleasant sounding, as well as acoustically accurate, audio

room with a minumum of cost, time and space.

Both types of room have to meet certain audio performance standards, namely: 1. A stereo signal monitored in mono must not phase cancel, or otherwise distort the audio signal;

2. The left and right monitor loudspeakers must track each other, and not vary in overall frequency response by more than 1 dB;

3. The high-frequency response of the monitoring system must be within  $\pm 1.5$  dB along the entire console listening area;

.4. The frequency response of the loudspeakers must be linear over the entire listening spectrum;

5. The loudspeaker system will not require any additional equalization; and

6. That the rear listening area falls within  $\pm 1.5$  dB frequency response tracking of the main monitoring environment.

Special wide-band traps, as well as custom low-band absorbers, were incorporated into the design of both rooms. Ceiling traps that contain lighting to improve the visual appeal of the rooms were also used.

Many acoustical systems are used in both types of rooms because of the need for high quality audio; these systems include:

A. Hanging ceiling traps to absorb high frequencies;

B. Loudspeaker wall traps to absorb mid and high frequencies;

C. Side and rear traps to absorb high and mid frequencies;

D. Low-frequency diaphragm systems built into front, side and rear walls themselves;

E. Noise barrier designs built into the front, side, and rear walls; and

F. Mechanically isolated subsystems used to decouple the floor system from the wall system, and the wall system from the ceiling system.

The most significant differences when dealing with TV post-production sound, as compared with record production, is the absence of a window in the control room, and the need for a highly accurate secondary listening area behind the mixing console for producers, editors, and other non-audio personnel. Other areas of difference involve the audio monitoring system. The size and quality of the speakers in both types of rooms have become more and more similar, due principally to the advent of Music Video promotion. Both of our latest rooms use high quality monitor systems: Mix Magic is equipped with UREI Time-Aligns, while Master Control uses JBL Model 4435 monitors.

Talent performance areas are also quite different. While a recording studio usually contains enough space for 20 to 30 musicians and their equipment, the usual requirement at post-production studios is for a voice-over booth in order to handle dialog recording.

Another area of difference is the location of the recording and playback machinery; construction and design allowances have to be made for these changes. In TV post rooms, the machinery usually moves from the floor of the control booth to a separate room. The type of machinery also changes, and the conventional audio tape machine is supported by magnetic film recorders and dubbers, plus videocassette as well as reel-to-reel videotape machines. All post rooms also include NAB cartridge machines and record players for sound-effects playback, while some facilities also are involved in the newest technology for storing sound effects in computer memory.

## **Design Considerations and Solutions**

In both types of room, the main areas of concern are sound containment; sound conditioning; maximum space utilization; visual beauty; and cost. For these reasons we produced a layout for Mix Magic that has, as its first consideration, the ease with which an operator can use the room and all of its equipment. Secondly, we concerned ourselves with traffic patterns, in an effort to minimize time spent moving to and from areas within the room, as well as other areas in the facility. Side walls were designed

## FACILITY SPOTLIGHT: MIX MAGIC

as Mix Magic's original headquarters. They wanted to preserve the octagonal shape of that control room, and continue to work with UREI Time Align monitors, along with the usual Auratones and three-inch television reference speaker. However, the new facility, which only allowed for a relatively small mixing room, imposed a few limitations of its own.

"We needed to get a lot of things into that small space," Corbett recalls. "We needed an area in the back for the producers, a mixing area in front of that and a near-field monitoring situation using the UREI Time Aligns. We only had about 19 feet in which to achieve that. We had a ceiling problem in that, given the way the rooms were built, the control room ceiling is only 14 inches below the roof of the building. We had a cement floor underneath, and we didn't want to change that. The control room was located near the bathroom, so we needed good isolation. And we also had to allow space for a voice-over booth.'

"Acoustically, we needed a combination of a lot of different things," Fradkin adds. "We wanted to be able to listen in a record environment: flat out, with full frequency response. Also, for film dubbing work in a small room, we needed to be able to create an N-curve [the standard SMPTE room EQ curve for small rooms with volume below 5297 cubic feet, and similar to the wellknown full-range X-Curve], and also an Academy [monitoring] curve.

"The basic room design is based on Live End/Dead End principles: the only solid wall is in the front, and everything else is soft surface. It enables us to get as close as possible to a flat response without initially using any EQ. We can then add [White Instruments room] EQ over it to get the N-curve and Academy curves we need. That was a major consideration, especially with the nearfield monitoring in a small room like this. Now, this one room is basically set up to operate as three different rooms."

#### **Equipment Complement**

A Trident TSM console for the new facility was purchased from Tom Jung, who formerly had used it at Studio 80 in Minneapolis, before he relocated to A&M Recording in New York. The TSM has 40 inputs, 24 group outputs, and 32 monitor channels.

"It's an early Trident TSM, Fradkin says. "The circuit boards are all Issue #1, in fact. They needed a little work when I first got hold of them — I had to modify the group busses and bring those up to date a little bit. I also modified the way the console meters the outputs and changed a few switching functions, altering the way input signals play back through the board.

"The good thing about the Trident [TSM] is that it has off-line [or split] monitoring, as opposed to in-line monitoring, which made it a lot easier to adapt for post-production work."

"Basically we've been able to take what I think is a clean, state-of-the-art music console and adapt it for postproduction work," Corbett adds. "The four-band quasiparametric EQ on the Trident is fabulous for this kind of work; it enables you to tune right in on frequencies you want to emphasize."

Corbett and Fradkin opted for a virtually all-Otari complement of tape machines for the new studio, including an MTR-90 24-track and MTR-10 with four-and two-track headblocks, and resolver unit. The only non-Otari tape machine is a Technics quarter-inch, two-track, which is used for playing in various music sources, including the audio tracks for music videos. Such tracks generally are transferred simultaneously to the Otari four-track (with timecode) and to mag film stock. The decision to use Otari machines was also based on Mix Magic's original Motown headquarters, which also was Otari-equipped.

"We liked the Otari machines at Motown and decided to stick with them,"

#### **DESIGNER'S NOTEBOOK** — continued ...

using #703 fiberglas, sheetrock, resilient clips, and other materials, in order to contain and absorb unwanted and reflected audio energy.

Windows and doors in both types of rooms are areas of concern. In many cases, improperly designed and installed doors can be the point where most of the sound leakage occurs, which can be disturbing after going through such great lengths to contain sound energy. In these two installations at Mix Magic and Master Control we used three types of door: solid and hollow wooden types, and sliding glass. To work properly, wood doors must have a stop faced in rubber on all four sides. Glass sliding doors can be a very attractive addition, as well as providing an open feeling to a smaller room, but must be chosen very carefully to ensure that the manufacturer has provided good seals on all sliding surfaces; should this not be the case, extra seels must be installed.

Windows are not difficult to install properly, as long as three main points are remembered: 1) Provide a separate wall for each pane of glass to set in; 2) Use different thicknesses of glass; and 3) Use two different sizes to ensure that the panes vibrate as unsympathetically as possible.

Color and material selection of these two facilities was left to the owners; in many cases today's pastel colors and smooth fabrics are popular. Keeping in mind that colors can effect the mood and the feeling of a room, a pastel green and peach was used at Mix Magic, and a pleasant grey with burgandy accent selected at Master Control.

#### **General Conclusions**

The areas audio production for TV sound and records are moving closer and closer together, and the quality of both can only improve. Although there are some differences, as noted above, the same interest in high-quality audio production exists in both TV post production and the record-production industries. In working with both of these types of facility, it must be recognized that all the technical as well as creative information available has been used to create two excellent studios. We are glad to be involved in the technological and audio growth of TV post production and record recording in Los Angeles.



#### FACILITY SPOTLIGHT: MIX MAGIC

Fradkin comments. "We are now working with Otari on building a one-inch [video] layback machine for Mix Magic."

The Otari's were also chosen for their compatibility with Mix Magic's Audio Kinetics Q.Lock 310C synchronizer, another acquisition that results from the company's tenure at Motown, Fradkin relates. "The fact that Q.Lock came up with the first film interface with foot/frame conversion definitely influenced our decision to use it here. I also like the fact that we can download a CMX edit decision list to the Q Lock. Audio Kinetics, moreover, worked with us very closely over at Motown to get the film interface working really well with Magna-Tech film dubbers, which seem to be pretty much the standard machine right now as far as the film industry goes."

#### Working on Mag Film

Mix Magic is equipped with four Magna-Tech 35mm mag recorders: two with four-track capability (expandable to six-track), and two mono. The facility also owns eight Magna-Tech dubbers: one with six-track playback capabilities, three with either three- or four-track playback capabilities, and the remainder single-track.

One of the things that Fradkin and



Mix Magic chief engineer Gary Fradkin (*left*) and owner Jim Corbett at the facility's 40/24 Trident-TSM console, linked to Otari MTR-90 and MTR-10 tape transports via an Audio-Kinetics Q.Lock 3.10C synchronizer.

Corbett are hoping to achieve through Mix Magic is to educate their clients as to the audio quality of mag stock. "We're planning to show the motionpicture industry that you can get very high fidelity out of mag," Fradkin comments. "The frequency response of mag recorders is about 30 Hz to 18,500 Hz using [3M Scctch] 350 stock. The additional headroom that mag has, and its response, are of great help. Hopefully, we can show people what mag can do."

"One of the things that this means is that we can do rock videos with the highest fidelity," adds Corbett. "We're talking about satisfying record producers who say 'I've got to hear that little bell,' which is out there at 12 or 14

Mix Magic's rack-mounted outboard equipment includes (*left*) a Valley People Dyna-Mite stereo compressor, a UREI Model 565 Filter Set, Dolby 360 unit with plug-in Cat. 43, Lexicon Model 200 digital reverb, Neve stereo compressor, and UREI 1176 limiter; and (*right*) Technics RS-1520 stereo reel-to-reel.



R-e/p146 🗆 December 1984

kHz with overtones going well out into the 20 kHz range. We can roll their halfinch audio masters right onto sprockets, and not lose any generations. With high-fidelity mag, there are no longer any excuses for dull audio tracks."

Mix Magic's film equipment is interfaced with three JVC 8250 and two 6625 ¾-inch videotape machines. In the interface system designed by Fradkin, the film chain is slaved to the video machines. "If you're locking your video to film, it's a problem," says Fradkin, "if you cannot reference your film machines to house sync or composite video sync. You can't get a good picture lock on video because you'll get roll. So it becomes necessary to lock film to video, and I see nothing wrong with that approach."

"Initially I wanted the sprocket machines to be the master and the video machines to be subservient," adds Corbett. "But because the video machines respond much faster than the film chain, it was impossible to do it that way, even though our film equipment runs at six times play speed, which is the maximum speed for film."

"In fact," Fradkin resumes, "one of the major factors for deciding on the JVC machines was that they run at a little slower speed than other videotape machines while they're shuttling. If you're shuttling back and forth on a 31/2-minute spot, and you want to be able to catch small glimpses of certain things, other machines just run too fast to give you that ability. The JVC runs slow enough to let us do that, but fast enough so that it's not a problem. In fact, there's a little trimming you can do on it so that it doesn't run any faster than the film machines, where you're still limited to six-times splice speed."

Along with trailers for feature films like Jaws III, The Amityville Horror and Psycho II, plus post-production for television, Music Video still makes up a healthy percentage of Mix Magic's business. The facility has handled postproduction for such prominent clips as ZZ Top's "Give Me All Your Lovin'," Lionel Ritchie's "Running With the Night," and the Bette Midler/Mick Jagger rendition of "Beast of Burden."

#### Timecode and Frame Rate Anomolies

Fradkin and Corbett find that things haven't changed that much since the days of "Beat It," in terms of problems with Music Videos in post-production. Timecode, frame rate and resolve frequency anomalies still create problems on a regular basis. "There are a lot of people who are semi-knowledgable about timecode and transfers," says Corbett, "especially in the rock-video industry. I really wish that I could convey to some of these producers that they should touch base with a sound company before they shoot their video. What often happens is that they will take their two-track master, dump it to a little cassette machine, take the cassette out on location and lip sync to it. They then come in and expect their two-track to sync up with whatever they've got on film."

"There's also a problem of when to use [a resolve frequency of] 59.94 Hz and when to use 60 Hz," Fradkin adds. "For a lot of clips, people are shooting on film and then transferring to video. which can cause some confusion. Basically, if you're shooting on film, you should go with a 60 Hz resolve frequency. It's usually not much of a problem, but on a Jermaine Jackson video we did ["Dynamite"] they laid 60 Hz and then resolved to 59.94 Hz because they did the transfer at a video house. That made for some confusion later on when some of the mags were in sync and some weren't.

"Basically though, if you can find out what it is you have on tape [59.94 Hz or 60 Hz], you can always get around the problem. You can always resolve everything and then lay on your own timecode."

Apart from Music Video, as mentioned earlier, audio post-production of television shows and commercials makes up a very large share of Mix Magic's activities. Recent projects include a Christmas Special with Dolly Parton and Kenny Rogers for HBO Cable; The Making of "Moscow on the Hudson" documentary; network promos for ABC Television and KABC; plus numerous ad and jingle sessions for Honda (including the Devo spots), Coors, Dodge (one of which featured a stereo soundtrack), Miller and Budweiser.

In this area of their work, Corbett and Fradkin find themselves devoting a lot of energy to helping their clients understand stereo audio for television. "We're involved in an education process," Fradkin says, "where we are helping people prepare for the onslaught of Stereo Television, which is probably going to hit very fast and very hard next year; suddenly, these people are very

interested in high fidelity audio. There are lots of questions and phone calls when a client is bringing in a stereo project — they are often very freaked out about what they need."

"There are a lot of problems with nomenclature at this point," Corbett points out. "People will say 'stereo' when they really mean multitrack separation of music dialog and effects. And then other people will say 'mono' and really mean 'stereo.' We often have to pull information out of people and find out what they really want. Once we've done that, though, it's generally easy to provide what they're looking for."

. . .

In designing post-production facilities during this period of transition in the audio production for broadcast, audio-for-video and film re-recording industries, the challenge lies in satisfying today's requirements, while still anticipating the industry's future needs.

For the designers of NBC's PPS-1 and Mix Magic, this has meant placing an emphasis on providing an acoustically neutral monitoring environment that can be adapted as needed. At the same time, the creators of both facilities have expended considerable efforts in combining audio for video/film equipment in a manner that allows the utmost flexibility in handling a diversity of projects.



We could write poges of claims on how the innovative three-color realtime analyzers built into the RE 27 and RE 14 will encode such a dramatic sonic improvement you'll think you have a whole new sound system. We could expound upon how quick and simple it is to adjust



each sl der until all the green LED's are on, yielding  $\pm$  1dB system accuracy that's practically impossible to achieve by ear. We could tell you how much better Rone's State Variable equalizers eliminate feedback without ruining the rest of the sound, and how these Constant-C filters are more precise and independent, reducing the need to re-adjust adjacent sliders.


Eut don't take our word...believe your own ears. Testdrive an RE 27 or RE 14 at your nearest Rane dealer. Hear far yourself the kind of eye-opening effect they have on any speaker system. No sticker-shock, though:

only \$349 for the FE 27 and \$749 for the RE 14, suggested list price.

Plain equalizers are becoming obsolete. Ask anyone who's used a Realtime Equalizer: they work wonders.



6510 216th SW, Mountlake Terrace, WA 98043 (206) 774-7309



# THE GROWING IMPORTANCE OF HIGH-QUALITY STEREO AUDIO FOR VIDEO

## Audio Production Techniques for Commercials, Jingles, and Video Sweetening

by Jim Dolan Jr., general manager, Streeterville Studios

Innovations in the communications industry are starting to bring many welcome changes in the quality of audio for video. Until recently, the treatment of television audio has been that of a second-class citizen. Unlike the radio, record and film industries, television has been content to broadcast in mono rather than stereo, and viewers have been forced to listen to their favorite programs through a miniature three-inch speaker that could just as easily been attached to their clock radio.

In the past, the justification for treating television audio like a secondclass citizen has stemmed from two key factors. First, since television was considered to be primarily a *visual* medium, it was only natural that the emphasis would be placed on images and pictures. Second, when the technology became available for stereo TV sound, broadcasters and manufacturers were unable to make use of it because the Federal Communications Commission had yet to decide on a standardized broadcast format. Time was needed by the FCC to test all the formats submitted by various manufacturers, a process similar to the one performed when the Commission had to decide on a broadcast format for color television. After a great deal of testing — and a great deal of behind-the-scenes politics — the FCC chose the Zenith-dbx process for stereo television audio.

Before long, many if not all television commercials and programs will be recorded and broadcast in stereo, receiver manufacturers will be putting the new technology into their sets, and television viewers will discover a whole new dimension to the medium.

The most obvious benefactor of enhanced television sound is Music Videos. Viewers soon will be able to watch their favorite musical group or performer on the TV screen, and have the sound quality they have become accustomed to when listening to their FM radio or stereo hifi.

But the benefits of Stereo Television go a good deal further than Music Video. Programs such as PBS' Great Performances series of classical concerts, which currently must be simulcast over FM radio, will no longer need to be broadcast that way. Programs in which music does not play a dominant role also will be affected; viewers will notice a higher anticipation when Magnum PI or Remington-Steele arrive to save the day due to the added dimension that stereo sound will be able to create. Better sound effects will enhance the excitement when Knight Rider jumps over a cliff or the Fall Guy is thrown out a window. Advertisers will be pleased to find their commercials having a stronger impact due to the enhancement that Stereo Television will bring to their pitches.

Even programs that use little or no music will benefit. With stereo sound, viewers will be able to hear Johnny Carson coming out of one speaker, and Ed McMahon from the other. And imagine a televised baseball game that will become even more exciting as the roar of the crowd and rally of the organ bring the television viewer even closer to the stands.

To the recording engineer, the long overdue advent of Stereo Television should be welcomed with open arms. No longer will we have to toil for hours trying to capture details that never made it to the final process. Now when we give our work that extra push it will be noticed on television; indeed, it will be expected. Stereo Television brings new excitement, new challenges, and new responsibilities to audio engineers. It is up to us to maintain the high sound quality that we put into records, films and radio when handling audiofor-video. It is also up to us to devise improved techniques for recording, mixing and layback of audio-for-video.

Television programs and, especially, commercials are generally made on tight schedules. While Stereo Television will enhance the demand for highquality sound, it won't increase the time in which these programs and commercials are made. Therefore, it is up to us to develop fast and efficient production techniques. It is also imperative that we strengthen our relationships with our esteemed colleagues in video production. Although sound people have always had close ties with visual people, the new demand for high quality audio-for-video will greaten the interdependence we now share, and demand that we work even more closely to develop a premium product. Despite the fact that Stereo Televi-

# MANNY'S Professional Audio Division


NEW YORK CITY'S LARGEST MUSIC DEALER HAS EXPANDED TO INCLUDE A FULLY OPERATIONAL PRO AUDIO DIVISION. COMPLETE WITH DEMONSTRATION FACILITIES AND OUR SPECIALIZED SALES STAFF, WE CAN ASSIST YOU IN SELECTING ANYTHING FROM MICROPHONES TO A COMPLETE MULTI-TRACK RECORDING STUDIO. WE SHIP WORLDWIDE. WE'RE JUST A PHONE CALL AWAY.

# MANNY'S MUSIC 156 WEST 48<sup>th</sup> STREET NYC, NY 10036 212 819-0576

#### HIGH-QUALITY AUDIO FOR VIDEO

The control room of Streeterville's Music 1 studio (right) is centered around a 48-input Neve Model 8128 console with NECAM II, while the machine room (below) houses a pair of MCI JH-24 multitracks, two Studer B67 stereo machines, and an Otari MTR-12 four-track/halfinch deck.





producer time, quality and money. At Streeterville, we have been handling audio for visuals since we opened for business in 1967, and have developed rooms, people and equipment especially for the needs of this specialist operation. Within a year, all our rooms will have audio-for-video capabilities, rather than just video playback.

#### **Building on Multitrack**

An example of our current operation is reflected in Streeterville's audio finishing process, which starts with a commercial producer bringing in a 24track music master for mixdown. However, instead of optimizing the mix and transferring it to half-inch/four-track, or quarter-inch mono, with accompanying SMPTE timecode, the music mixed to another 24-track that maintains the mix's dynamics yet separates it across several discrete channels for later rebalancing, if necessary. This tape becomes the audio-for-video master and, once striped with SMPTE code, can be synched with a Sony ¾-inch BVU-800 videocassette, both controlled by an Audio Kinetics Q.Lock Synchronizer with Option 64 software. Now, any audio elements, including sound effects, announcer, etc., can be added to the master while viewing the picture in svnc with the music mix.

Elements can be laid in from 35mm mag or quarter-inch reel-to-reel by utilizing the Q.Lock's auto start and record-enable functions. Announcers' voices, as well as musicians' performances, or synthesized effects, can be recorded to picture in sync, and laid straight to the audio-for-video 24track. During the assembly process it is possible to replay the audio through a TV set, and more accurately assess the sound on a realistic replay system.

Having a television monitor is also useful during a mix for audio monitoring; our all-time favorite is a Sony Trinitron located in front of the mixing console, to enable the final adjustments of EQ, level, and ambience.

Once an effective blend of music, voice, SFX, etc., has been achieved for

the producer, the client, and, hopefully, the engineer, the resultant stereo mix can be transferred to any, or all of the following formats: one-inch, Type-C videotape, ¾-inch U-Matic, half-inch/ four-track, quarter-inch/ two-track or mono, 35mm and 16mm mag or even cassette.

This 24-track format and sweetening process is vastly superior to the typical finishing process for a television commercial, which usually involves threestripe 35mm mag containing three different sound elements. With access to 24 track you can spread out the recording over many more channels, the goal being, of course, to eliminate compromise and second guessing. For example, by utilizing this process I find that if a high horn section is getting in the way of a spoken line, I can deal with just that horn section.


A practical example of how effective the process can be is demonstrated by a recent project Streeterville recorded for a major advertising agency. All the sound had been layed out, and the commercial was in its final mixing stage. All of a sudden, the agency producer discovered that there was a hole between where the announcer's voice ended and the music picked up. Because of the availability of open tracks on the multitrack, we were able to add a synthesizer element and thus fill the hole. As a result, the client was able to save time and money in additional recording and mixing sessions.

As noted earlier, the A-K Q.Lock synchronizer with Option 64 software facilitates the laying in of elements via its Auto-Start and Auto-Record functions. These functions allow a quick and precise build up of the track, and can take advantage of laying in original audio from location recording, or by taping a pre-edited or pre-mixed effect

# We listened to you now we'd like you to listen to us

The dbx 160 was one of the world's best-selling compressors, but there were still a few areas you wanted improved: stereo linking, easy rack-mounting, clearer metering, selectable compression.

We listened. The result is the 160X. Visit your authorized dbx professional products dealer and listen for yourself.

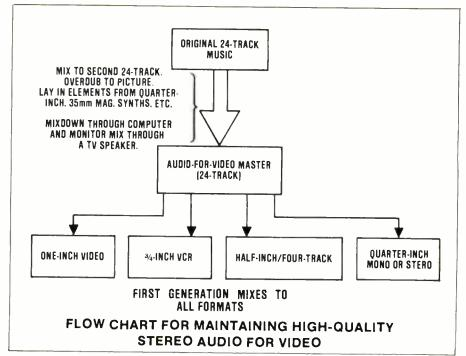


dbx Inc. Professional Products Division 71 Chapel Street, Newton, Mass. 02195 U.S.A. Telephone (617) 964-3210 Telex: 92-2522

#### HIGH-QUALITY AUDIO FOR VIDEO

or voice track that the editor has created on 35mm mag. What matters here is not only which is best for the project from a quality standpoint, but also its cost-effectiveness in terms of time and money. It is very worthwhile to be able to shape the sonic qualities of your effects or your announcer to the rest of the music program while building a track. You end up with elements that work more effectively with the music, or vice-versa, which results in a more effective program.

During the final mixing of an audiofor-video project, a console automation system can be extremely useful, especially if you have just completed a 12-hour session only to find that a word from the soundtrack has to be removed (possibly for legal purposes) and the whole mix redone. A recent case in point: During production of a project for a major beer company, the agency needed approvals from several people, and it seemed that each of them had one thing or another they wanted changed. Normally, this can take a toll on an engineer but, because of our



automation process, we were able to preserve the continuity of the mixes and complete the project in half the time. Also, first-generation mixes from the audio-for-video multitrack master can be passed across to any format needed for the job, the result being a

higher quality product since fewer audio generations are required.

#### Audio Layback to One-Inch

The final part of Streeterville's audiofor-video process is mixing down the completed tracks. There are two ways of handling this, either of which can optimize the process depending on the project's status, and the time available. One way is to mix down direct a oneinch videotape with color burst recorded already, which puts second- or thirdgeneration audio back onto the oneinch mastertape via a second transfer stage. (In essence, at a video facility the master video is inserted right on the piece of pre-audio striped one-inch videotape.)

The second technique of recording remixed audio with video would be to lay back the audio right onto the final edited and color-corrected one-inch video master. Either one of these processes allow for top-quality audio to be put on videotape.

At Streeterville, we strongly feel that it is better to let us handle the audio layback, rather than take our finished soundtrack to a video facility. Video facilities, of course, are capable of doing the final audio transfer, but there are several reasons why it is advisable to let an audio studio do it, since most of the equipment available at videohouses is not designed for high-quality audio.

As may be appreciated, throughout the entire audio sweetening process, only three generations are used. Also, in cases where only one 24-track tape is needed (maybe the music is recorded over only a dozen tracks, for example,) we can go from start to finish using only two generations, which is a considerable improvement over the tradi-

## FACILITY SPOTLIGHT: STREETERVILLE STUDIOS

S treeterville Studios, located in the heart of downtown Chicago, is comprised of 22 staff personnel and five studios. Services range from traditional multitrack music

recording and narration/SFX production, to newer technologies such as satellite recording, computerized audio-for-video, as well as digital recording.

The company set up shop at its present location in 1969, in association with a television and radio production company, Shield Productions. The original facility consisted of Music I, the first studio designed for 16 or more tracks in Chicago, and



Streeterville general manager, Jim Dolan, Jr.

Studios B and C, eight- and four-track production studios, respectively. Streeterville spent the next 10 years not only servicing its parent company, but also establishing itself as an independent studio in the growing record, advertising, and industrial markets of the midwest.

In 1979, based on that growth, Streeterville needed to expand its music recording capabilities, and chose George Augspurger and Jake Edwards of Perception, Inc. to design a pair of 24/48-track studios to be called Music II and The Suite. Along with the rebuilding of Music I in 1980, Streeterville was readied for the acoustical, technical, and aesthetic challenges of recording in the Eighties.

The complex also boasts a variety of support rooms, including a pre-production music and SFX room that houses various music libraries as well as up to date talent demo tapes; an extensive post-production room for 16mm or 35mm mag transfer, audio cassette as well as  $\frac{4}{3}$ -inch videocassettes dubbing; and a comprehensive quarter-inch mass tape duplication service that includes packing and shipping to radio stations.

Music I is described as a state-of-the-art, full-service 24/48-track music studio that

# Family Portrait

If you've got a growing family, sooner or later you need a picture with everybody in it. It's a statement of family pride, and we humbly admit that we are pretty proud of this group.

There was a time when most people didn't recognize a Crown PZM<sup>®</sup> as a microphone - even when they looked at one. Times have changed. Billboard Magazine reports in their most recent brand usage survey that 37.5% of U.S. recording studios use Crown PZMs.

This sort of demand, multiplied by many other applications, has made the family grow, with new microphones tailored for new users. In fact, the number of new members in the planning process is larger than the number in the picture. Since a lot of our friends have only used one or two models so far, we thought we'd better introduce the family. The next time we may not be able to get them all in one picture.

Keep an eye on this family. Right now it's one of the newest and best. It just might get to be the biggest.

PZMs from Crown. Call or write for your family tree.



1718 W. Mishawaka Rd. Elkhart, IN 46517 (219) 294-5571 December 1984 
 R-e/p 153

#### HIGH-QUALITY AUDIO FOR VIDEO

tional 35mm mag format, in which nine or 10 generations of tape might be used.

From an engineer's point of view, the exciting aspect of this audio-for-video process is the fact that it allows the same mixer to follow a project form the downbeat of the music, straight through to the final audio layback, which ensures compatibility of the technical process from stage to stage. This way we have the opportunity to see our projects through, and thus develop a greater sense of pride and responsibility in our work. The process also streamlines the producer's job, because he relates his concerns to only one person as opposed to the standard four or five.

#### **Towards the Future**

With all the changes coming into the recording industry — Audio-for-Video, Stereo Television, digital technology — our responsibilities as studio people will be keener and more demanding in reference to decisions on equipment and processes. Our colleagues working in video and television facilities, who will be expected to facilitate stereo monitoring and precise audio playback performance, should be able to depend



Music II's recording equipment (above) includes a Harrison 4032C console, MCI JH-24 multitrack, Studer B67 stereo decks, and a full collection of outboard signal processors. The Harrison board (right) features 40 input channels and 32 routing busses.

on our experience in those areas, just as we will have to look to them for video guidance.

Neither audio nor video studios are

# FACILITY SPOTLIGHT - continued ...

holds up to 40 musicians, and offers a variety of areas and surfaces from live to softer ambiences, plus an isolation booth. The studio package includes a Yamaha grand piano and Sonar drum set. Control room hardware includes a 48-input Neve 8128 console equipped with NECAM II; twin MCI JH-24 multitracks with Autolocate III; two Studer B-67 tape machines; Otari MTR-12 four-track; Studer B-710 cassette; Lexicon 224X digital reverberation with the LARC; UREI Time-Align 813B speakers powered by UREI 6500, Hafler 500, BGW 100B and Crown D150 amplifiers; Sony VO-5800 video deck; BTX 4500 synchronizer and 4600 controller; EMT 140 and 240 Gold Foil reverbs; MXR digital delays; Eventide Harmonizer; various Valley People Allison Gain Brains and Kepex gates; UREI 1176-LN limiters; Orban 516C dynamic siblance controller and 622B parametric equalizer; and Pultec EQP-IS equalizer.

Music II is a 24-track music studio that facilitates 25 musicians. The recording area is treated with hard and soft surfaces for desired ambience, plus a six- to eight-player isolation booth. Harrison 4032C transformerless console is linked to an MCI JH-24 multitrack with Autolocate III, and Studer B-67 stereo/mono tape machines. Effects include a Lexicon 224X digital reverberation with LARC, EMT 140 and EMT 240 Gold Foil reverbs, Eventide 1745 digital delay, Lexicon Model 92 digital delay, four Valley People Gain Brains and four Kepex gates, a dbx Over-Easy compressor/limiter, UREI 1176 LN and LA-4 limiter.

The Suite is a state-of-the-art finishing studio for record remix as well as computerized audio-for-video sweetening. The studio features an isolation booth that can accommodate up to 10 musicians. A Harrison 4032B mixing with Auto Set I computer automation links to a pair of MCI JH-24 multitracks, and Studer B-67 mono/stereo decks. Outboards and monitoring are similar to Music I and II.

Recent Projects at Streeterville include record sessions with Johnny Winter, James Cotton, Big Twist and the Mellow Fellows, K.K. Taylor, Crystal Wings, and Buckinghams; commercials for United Airlines, Bud Light, McDonalds, Tasters Choice, Sears, Coors, Taco Bell, True Value, and RCA; plus *My Roommate*, PBS' American *Playhouse*, and Johnny Winter's first music-video.



equipped to handle the new technologies alone. Of course, both audio and video studios should relish the new challenges that technologies such as Stereo Television bring, but we should always remember that neither of us have the capabilities to go it alone. We could try, but the resulting drain on finances and manpower would make it unwise. It takes good audio and good video to make a television production effective, and audio studios should be able to work in harmony with video facilities in the same way that sound and sight work together to bring the viewer his or her favorite TV program.

As for myself and fellow engineers, it is now up to us to rise to the challenge that Stereo Television will bring. Of course, recording in stereo is nothing new, but we will now have to produce high quality sound in, at best, the same time span. I refer, of course, to that old adage, "It's only a commercial. Nobody will hear it anyway." Those times are rapidly disappearing, if they haven't gone already.

As mixers we are all sensitive to the striving that must be done and the constraints that must be overcome for state-of-the-art in jingle sessions. Stereo Television will increase the need of commercials to be par soundwise with records and movies, and thus intensify the situation. In other words, while studios are turning out better commercials today than they were 10 years ago, they are still given a limited





The Suite (shown top left) features a Harrison 4032B console with AutoSet I VCA-based automation, a pair of MCI JH-24 multitracks, and Studer B67 mastering machines. In the rear of the room (top right) are located an MCI JH-110 one-inch C-Format layback machine, and an Otari MTR-10 four-track/half-

amount of time in which to do so. So all the more reason for studios to use recording methods that cut down on technical problems, allow the engineers to be more creative, and still finish the projects on schedule.



The fact that we can offer total audio service control and continuity from conception through the mix of a project, no matter what format or medium you are working in, makes the Eighties a very exciting time and place for a inch, and various outboard signal processors. The area to the right of the console (shown left) houses an Audio Kinetics Q.Lock 3.10 synchronizer with Option 64 software, the AutoSet controller, MTR-10 remote, stacked JH-24 remotes, and remote for the lower, rack-mounted Sony BVU-800 <sup>3</sup>/<sub>4</sub>-inch U-Matic VCR.

recording studio. It should be remembered that audio is just one piece of the television-production pie; as the demand for better sound grows, however, it is rapidly becoming a very important piece.

# SOUND MANAGEMENT

Dyna-Mite provides the sound reinforcement professional with a complete arsenal of problem-solving signal processing modes. When used as a limiter with Linear Integration Detection, the Dyna-Mite delivers a dramatic, yet natural, increase in apparent loudness for vocals, horns, pianos, and even drums without the squashed, strained sound caused by conventional limiters. And, with the flick of a switch, Dyna-Mite becomes a fast peak limiter for absolute overload protection.

Further evidence of Dyna-Mite's versatility is found in its expansion and noise gating modes. By "stretching" dynamic range as it eliminates noise, Dyna-Mite's expander provides a greater range of expression for velocity-sensitive keyboards. Inserting the Dyna-Mite into the pre-fader patch point of a sound board allows its peak expand and gate modes to eliminate amplifier buzz or to quiet open microphones, providing instant and automatic access to the system by on-stage performers.

As are all good managers, Dyna-Mite is tough! Its custom aluminum and steel enclosure provides excellent RFI rejection and lets Dyna-Mite withstand the punishment of onroad use.

Dyna-Mite . . . an indispensable member of the Sound Management team.



VALLEY PEOPLE, INC. P.O. Box 40306 2817 Erica Place Nashville, Tenn. 37204 615-383-4737 TELEX 558610 VAL PEOPLE NAS Exput: GOTHAM ENPORT CORPORATION. NY. NY/TELEX 129269

# **IN-USE OPERATIONAL ASSESSMENT**



# **QUANTEC ROOM SIMULATOR**

Reviewed by Bob Hodas

he Quantec Room Simulator is a sophisticated computer-based reverberation system that generates its effects by simulating rooms of variable size and acoustic parameters. The heart of the QRS system and one that potentially separates it from the competition — is a 26-bit digital processor operating at a clock speed in excess of 20 MHz, coupled to two megabits of RAM. In other words, the device is extremely fast with massive memory! These factors, along with the unit's unique filter arrangements, eliminate many of the problems of transient glitches, "stutters," distortion and "roaring" that plagues other digital reverbs in this price class.

The QRS is a stereo-in/four-out unit, and produces over 10,000 reflections per second, giving the device a distinctly linear and realistic response. The four outputs represent four simulated "microphone" positions in a room, and may be used to create mono, stereo or quadraphonic effects. Since the first two outputs contain the first reflection parameter, three-dimensional effects are possible with just output #1 and #2.

Marshall Electronic, exclusive U.S. distributor of Quantec products, has further enhanced the unit for its domestic customers, by hand selecting several analog and digital components for the highest quality specs, matching, and sonic purity; units assembled in the U.S. and shipped by Marshall during the past several months now contain these and other upgrades.

As might already have been guessed,

this reviewer found the QRS to be quite impressive, so let's take a look at the control functions and variable parameters to provide a solid picture of what the device is capable of achieving.

Since the QRS unit is labelled a Room Simulator, room size comprises the basic parameter: There are seven "rooms" available to the user, ranging in size from one cubic meter (with each successive room being one exponent larger) to 10<sup>6</sup> cubic meters which relates in more familiar terms to spaces about the size of a garbage can, to one with a volume of 35 million cubic feet!

Changing the room size affects four simulation factors:

1. Delay time until start of reverberation;

2. Reverberation rise time of the room;

3. Reflection density of the echo;

4. Density and distribution of the natural resonances of the room.

While each of these factors is changed automatically when selecting different room sizes, there are seven additional, user adjustable parameters:

**Reverb Time**, whose limits are dependent on room size, but with plenty of discrete settings whose upper and lower RT60 limits are as follows:

<i>Room Size</i> 1 cubic	Minimum RT <sub>60</sub> at 1kHz 0.1 second	Maximum RT <sub>60</sub> at 1kHz 1 second	of Settings
meter 10	0.1	2	27
10 <sup>2</sup>	0.1	5	35

0 <sup>3</sup>	0.1	10	41	
04	0.2	20	41	
05 06	0.5 1.0	20 50 100	41 41 41	

Low-End Reverb Time, for which there are 11 settings between 0.1 and 10, the fundamental reverb time being reached at around 40 Hz. This setting is limited to a maximum scaling factor of 10 and a minimum of 0.1 times the reverb time selected for any given room, and is based on known properties of reverb to create a very realistic sound. Included in this parameter is a linear setting (specified "LIN" on the LED readout) for the most natural, even reverb, the other settings acting to prolong or curtail low-end reverb around the central setting.

High-End Reverb Time contains eight multiplier coefficients ranging from 0.1 to 2.5 times the RT<sub>60</sub> selected for the room, with a linear setting also included as its central setting. Highend adjustments are centered around 8 kHz.

**First Reflection Delay** appears on the opposite side of the stereo image input, and can be used within the reverb program or independently as a discrete stereo echo. The parameter can be varied in 1 millisecond steps between 1 and 200 milliseconds.

**First Reflection Level** mixes the desired reverb level with the original (delayed) signal, and is variable in 1 dB steps from 30 dB to 0 dB of attenuation. (There is also a mute or "off" setting.)

**Reverb Delay** — while the roomsize program already takes this factor

# THAT BRITISH SOUND



**BOTH CONSOLES FEATURE:** Fully modular • + 4dbm IN/OUT • Audio Fad long-throw conductive plastic faders • 5 Aux sends • 5 band switchable EQ • Input LED PPM'S • Stand • + 48v phantom power • LED display (optional) • Two year parts warranty • Other frame sizes available • Many options available



99 East Magnolia • Sulte 215 • Burbank. CA 91502 • (818) 843-6320

#### QUANTEC ROOM SIMULATOR REVIEW

into account, an additional 200 milliseconds of delay may be added before the onset of reverb; the parameter is adjustable in millisecond steps.

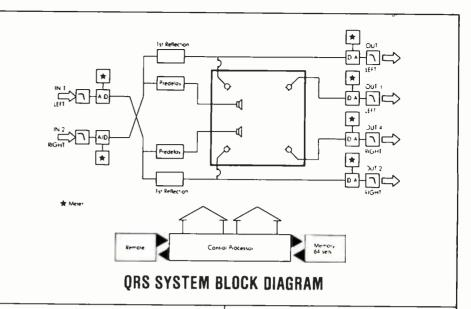
**Reverb Level** is also variable in 1 dB steps from -30 dB to 0 dB. The control setting can be useful in defining with great accuracy the amount of reverb mixed in to the original signal, and is much more controllable than channel faders when switching quickly between programs.

In addition to the control parameters are two nice special effects, "Freeze" and "Enhance." Set to Freeze mode, we have a room with a reverb pattern of infinite decay time: the unit selects an imaginary room in which all frequencies are 100% reflective, and there is never any absorption the room loads up and becomes pure reverberation. One can continue to add new sounds into the Freeze mode. building up chorus-type effects or creating whole new sounds with various noises or instruments. (If you saw Buckaroo Bonzai, the rocket engines were created with this mode.)

[According to Steven St. Croix of Marshall, the Quantec Room Simulator was used extensively by engineer Tom Jung during music recording for the film *Cotton Club*, to create room ambience that accurately matched the sound of archive recordings made at the actual Cotton Club and other speakeasies featured in the movie -Editor.]

The room program will determine the character of reverb in the Freeze mode. Another nice function is that when Freeze is turned off, the decay is that of the original program. One should follow entry instructions very closely (which is very easy), or some nasty sounds can occur. (For example, you must not chop off part of your input sample by pushing the enter button too soon, or the sharp edge of the "chop" will remain and reverberate in the room.)

Enhance mode is interesting in that it simulates a room without reverb, only pure reflection. As each reflection passes by the imaginary "microphone," it is cancelled from the program so that you only hear each original reflection; I would have to relate the feeling to that of tightly gated reverb. Room size affects this program, and the manufacturer recommends Enhance for the following applications: spatial spreading of a mono signal; synthetic binaural effects in headphones; and compression and intensification of sounds — I'm sure the user can come up with a number of



#### other creative uses.

All QRS parameters are adjustable by means of pushbuttons mounted on the well laid out front panel. Buttons market "+" or "-" move the parameters one setting at a time; alternatively, once activated by hitting one of these buttons a central rotary knob moves rapidly through the settings. When a button is pushed, the LED display flashes to show that the corresponding parameter is being adjusted.

All front-panel controls can also be accessed via an infra-red remote unit that is about a third larger than a cigarette pack — it's very handy not being tied to a cord. The unit itself can be stored back in a cool place with the IR sensor mounted anywhere in the room. Multiple remote controls can also be ganged together, and a frontpanel display remoted to the console for easy view of operating parameters.

QRS is capable of storing 64 programs in non-volatile internal memory: There are eight files with eight locations in each file. Programs may be transferred to any location within a file, or even to other files for sensible organization. A safety circuit locks out and protects all but the first location of each file, which is where all parameters are adjusted in scratchpad format. To store a setting, simply transfer a basic program to Location #1, Update, and Relocate to a protected location.

The Room Simulator is supplied with 14 factory preset programs from Quantec, and another 21 from Mar-

#### SUMMARY OF QUANTEC ROOM SIMULATOR SPECIFICATIONS

Reverberation program:

- Room sizes: 1 to 10<sup>6</sup> cubic meters with 7 steps. Decay time: 0.1 sec to 100 sec (up to 400 sec at 40 Hz).
- Decay time at low frequencies: Coefficient of 0.1 to 10, with 11 steps in relation to selected decay time.
- Decay time at high frequencies: Coefficient of 0.1 to 2.5 with 8 steps related to selected decay time.
- Reverberation density: More than 10,000 per sec, depending on room size.
- Density of resonance: Average of three per Hz of band width depending on room size.
- Reverb: Pre-reverb delay 1 to 200 ms in steps of 1 ms, level -30 dB to 0 dB in steps of 1 dB; "OFF" Function

First Reflection: 1 to 200 ms in steps of 1 ms, level -30 dB to 0dB; "OFF" Function.

- Enhance program: Simulation of rooms without perceptible reverberation.
- Freeze program: Special loop program with infinite decay time to add any number of acoustical entries.

A/D converter code: 16 bit; Sampling rate: 20 kHz; Distortion: typical 0.05%.

Processor: 26 bit; Clock frequency 20.48 MHz. Memory: approx. 2 Megabit of RAM.

Inputs: two, balanced, isolated by digital optocouplers; input impedance 13.2 kohms balanced, 6.8 kohms unbalanced; level adjustable -20 dBu to +6 dBu; headroom 12 dB above nominal level; RF-filter 18 dB/octave beyond 100 kHz.

Outputs: four, balanced; outputs 1 and 2 reverb plus first reflection; outputs 3 and 4 for quadrophonic use; output impedance 100 ohms balanced, 50 ohms unbalanced; minimum load 1 kohm; nominal level adjustable -6 dBu to +6 dBu.

Dynamics: better than 88 dB unweighted, typical 94 dB CCIR (valid for all decay times). Frequency response: 20 Hz - 8 kHz, +1/-3 dB.

Connectors: XLR-3.

Dimensions: Standard 19-inch width; 2U height; 260 mm depth.

Weight: 5.5 kg.

Price: QRS \$9,995; IR Remote \$750; QC-3 Software \$399.

US Distributor: Marshall Electronic, 1205 York Road, Suite 14, Lutherville, MD 21093. (301) 484-2220.

1

shall, including an "EMT plate" that sounds better than a lot of plates I've used. (Each preset can be fully adjusted from its factory value.) Having done a multitude of concert gigs across the country, it was fun listening to the accuracy of the unit's full concert hall, compared to its empty concert hall. QRS has several different rooms, plus some different settings — such as a 1,000-litre "Oil Drum" — and my favorite for kick drum, the "Submarine." These programs provide the user with a good starting point from which to create their own environments.

QRS has truly realistic and smooth sounding reverb, part of which is due to the complexity and sheer numberhandling capability of the processor. I was able to input much higher levels with more transients into QRS than any other digital reverb I've used, yet with none of the digital overload normally experienced. Also, the input signal is processed separately for the left and right channels, and the signals mixed in the reverberation field,



#### QRS Infra-Red Remote Control provides full functions in a hand-held unit

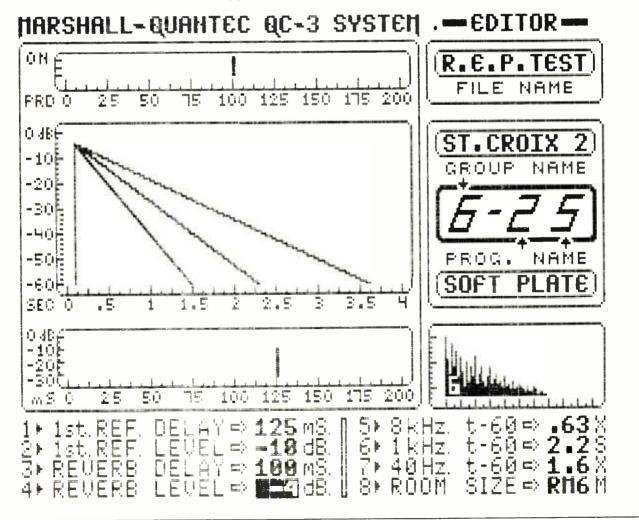
thereby providing a more realistic stereo and binaural effect.

Beyond normal use in the recording and production studio, applications of

the QRS is film dubbing and ADR are enormous. Highly realistic environments for voice and sound effects can be achieved, and set up quickly with a little knowledge of the properties of reverb. (Of course, the same applies to music recording for the creation of really powerful reverb effects.)

Just released by Marshall Electronic is the QC-3 Software Control Program that operates on Apple IIc, IIe and II+ computers. The computer connects to the QRS through the remote-control interface, and can store up to 1,000 control settings. The Apple's VDU graphically and numerically displays RT60, pre-delay, initial reflection, dispersion density, room size, program name in alpha-numerics, and all front-panel parameters, as shown on the accompanying illustration. In addition to all of this, the software generates a code which, once recorded on tape, will automatically change the QRS programs at specified cues, a feature that has numerous applications in music, film mixing, and theatrical performance.

Typical Screen Display from the QC-3 Software Control Program developed by Marshall Electronics to enable an Apple IIc/IIe/II+ to control the QRS via an RS-232C conjection.





#### PROGRAMMABLE DIGITAL METRONOME/SYNCHRONIZER FROM AXE

The KT-1000 is a microprocessor-based, Programmable Digital Metronome Synchronizer that will store 50 different user-programmable tempos. Various tempos can be programmed to run for a specific number of beats; automatically start each tempo from SMPTE coded videotape, film, or audio tape; and not only put out a metronome pulse for live recording, but automatically control MIDI-equipped devices, including acclerations and retards, to ensure that everything runs in perfect synchronization.

Tempos can be entered in either beats per minute or frames per beat. There are four frame formats: 24 (film), 25 (EBU), 29.97 (NTSC Drop Frame), and 30 NTSC. The duration of the tempo can be entered in either the total number of beats or a specific length of time, accurate to 10 milliseconds (e.g.: 16 beats or 17.34 seconds). The KT-1000 can be programmed to go from one tempo to another automatically, accelerating and retarding as needed within a specific number of beats. Tempos can be started automatically from SMPTE timecode off either video tape, audio tape, or SMPTEcoded film.

Besides putting out its headphone click, the unit, via a MIDI interface, outputs the required number of pulses to automatically control synthesizers, sequencers, and drum machines.



The KT-1000 will also save and load the user's program to tape, or to a non-volatile Memory Card. (In the first quarter of 1985 an add-on RS-232C interface buss will be available so that the user's program can be derived from a computer, or sent to either a VDU or printer.)

#### ARTISTS X-PONENT ENGINEERING

For additional Information circle #98

#### SOUNDTRACS MICROPROCESSOR-CONTROLLED CM4400 CONSOLE

A single-button routing system permits all input and output modules to be identical in "hardware" construction. The result is that there are only two kinds of modules — input and output — that are the same regardless of the number of busses; only the software changes.

An RS232 port has been added to allow the CM 4400 to communicate with any PC which has an anynchronous input. By writing software that allows the track sheet to be preprogrammed, each memory position can be shown on the terminal as functions, not numbers. Software updates are now being explored, the company says, to enable the mixer RAM to be externally steered by a SMPTE clock or track.



The CM 4400 is transformerless, and all inputs are electronically balanced. (Output transformers, as well as P&G faders, are optional.) The board uses 5532, 5534, and TLO series chips, and discrete mike pre-amp with IC buffer. The line output features a screwdriver-adjustable gain control allowing for any type of tape machine input +4 dB or -10 dB level. The slew rate is a quoted 10V per microsecond, eliminating group delays and adding to improved sonic quality.

#### SOUNDTRACS, INC. USA

For additional information circle #99

#### SHURE LOW-PROFILE SM91 BOUNDARY MIKE

The SM91 condenser microphone is a lowprofile model designed for surface-mounted applications where a unidirectional pickup pattern is desirable, and takes advantage of the well-known principle of boundary effect. Because of this principle, placing an SM91 sufficiently close to a barrier or boundary will cause it to perform with as much as 6 dB higher sensitivity and approximately 3 dB greater rejection of random background noise.

"We're presenting the unidirectional SM91 as a viable alternative to the omnidirectional 'pressure zone' microphones currently in use," says John F. Phelan, Shure's marketing manager, professional products. "Since this is the first unidirectional microphone that utilizes boundary effect, it has many advantages over other 'pressure zone' models on the market."



According to Phelan, these advantages include minimized low-frequency noise and rumble, less tendency toward feedback, and avoidance of phase cancellation. In addition, the half-cardiod pickup pattern of a surfacemounted SM91 permits the microphone to operate with much less reverberation and "muddiness" than omnidirectional surfacemounted models. The unidirectional pattern also allows for effective isolation without the need for physical isolation barriers often used with "pressure zone" models. At the heart of the mike is a new cartridge that is said to provide high output plus a wide, flat frequency response for accurate sound reproduction and excellent off-axis performance. A separate pre-amplifier may be powered either by two standard 9-volt batteries or by an 11 to 52 VDC phantom supply, and includes a 12 dB per octave LF cutoff switch. The SM91's microphone base is constructed of rugged, matte black enameled metal.

#### User net price for the SM91 is \$300. SHURE BROTHERS, INC.

#### For additional information circle #100

#### FENDER 2800 SERIES LOUDSPEAKER SYSTEMS

The five new models include three systems for general use, plus two models configured as on-stage floor monitors. All systems use high-power cone drivers with special constantdirectivity HF horns and 18 dB per octave crossover networks to achieve "smooth, wide-range response and high output capability."



Model 2821 is a three-way design including 18-inch woofer and eight-inch midrange drivers. With a 200-watt continuous music power rating (and 100 dB per watt per meter sensitivity), the 2821 is recommended for highlevel indoor and outdoor applications. Like the smaller 2841 two-way system (with 15inch woofer), the 2821 is said to offer an extremely rigid trapezoidal "wedge" enclosure that stacks efficiently into splayed arrays with any desired horizontal coverage angle.

For smaller indoor installations, the 150watt Model 2851 features a 12-inch woofer and constant-directivity 90- by 40-degree horn. Both it and the 2841 are also available in stage monitor versions (numbered 2842 and 2822), housed in asymmetrical enclosures that provide a choice of two different tiltback angles.

FENDER MUSICAL INSTRUMENTS For additional information circle #101

#### NEW DYNAFEX NOISE-REDUCTION SYSTEMS FROM MICMIX

The new Model DX-2 stereo Dynafex and DP-1 mono Dynafex system both incorporate a brilliance control.

The DX-2 can be operated as a stereo device, or to provide two independent channels. Each channel includes a Threshold control that is adjustable from 0 to -30 dB; this control determines the level at which downward expansion begins to occur. Also included on each channel is a continuously adjustable Brilliance control that allows the



#### NEW SOFTWARE RELEASE AUGUST 1984

SMPTE-CODE generator/reader switchable for 24F, 25F(EBU), 30 non-drop and 30 drop-frame-code 32 CUE-POINTS, autocorrection to the metronome, improved CUE SETTING, CLEAR CUE, CLEAR ALL 8 free programmable sequences for TEMPO CHANGES, 32 steps each, presets DATA TO TAPE via the SMPTE chanal saves START, CUES, TEMPOS

#### NEW INPUT MODULE

reads any\* clock or FSK from metronome up to 1536 clicks, multiplies and divides reads natural DRUM TRACKS, manual trigger, sound/trigger conversion LOOP to pass dropouts, missing drumbeats or even breaks PUNCH-IN funktion even when working without SMPTE

#### MIDI SYSTEM CLOCK

\* AMDEK, DRUMULATOR, FAIRLIGHT, KORG, LINN, MICROCOMPOSER, MOOG, MXR, OBERHEIM, PPG WAVE, ROLAND, SEQUENTIAL CIRCUITS, SIMMONS. SYNCLAVIER II --- AND ALL OTHERS



FRIEND ÇHIP

BERGMANNSTR. 4 1000 BERLIN 61 GERMANY 030/792 84 02

AUSTRALIA Klarion POB 379 South Melbourne Victoria 3205/03-61 3541 DANMARK Kinovox/02-18 7617 FRANCE Music-Land Paris/355 2668 ITALY MIM/31-845 0186 HOLLAND Synton/03462-3499 UK Sycio Systems 20 Conduit Place London W2/01-724 2451 USA Europa "echnology 1638 W. Washington Bird Venice CA 90291/213-392 4985

For additional information circle #102



user to replace some of the HF compenents that may be aurally perceived as lost during the noise-reduction process. The manufacturer claims that by utilizing this control, the user can end up with a signal that is free of unwanted noise, while maintaining the original brightness or crispness in the HF signal content. The DX-2 also includes a reference level switch on each channel that allows the unit to be operated at -10, 0, +4, or +8 dB levels.



The single-channel DP-1 also incorporates similar controls. In addition, this device includes a switch that allows the user to extend the Threshold control range by 20 dB; the user may also select between a fast, medium, or slow release time for the downward expander circuitry. The DP-1 includes a gain control that provvides up to 40 dB of gain, allowing easy interface with signal levels below typical reference levels. A Bandwidth control, adjustable from 3 kHz to over 20 kHz, is also provided that allows the user to determine the overall bandwidth that the filter operates.

MICMIX AUDIO PRODUCTS, INC. For additional information circle #103

#### SOLID STATE LOGIC UNVEILS SL5000M SERIES PRODUCTION CONSOLE

The new console system incorporates many features specifically designed to handle production requirements of the new Multichannel Television Sound transmission standard. In addition to the main stereo and mono program outputs, the SL5000 can be specified with up to four independent stereo outputs, and eight stereo audio subgroups, which may be configured to handle any combination of international sound split feeds, mix minuses, and stereo plus SAP mixes.



Mainframes for the new system will accept from eight to 56 mono or stereo inputs. Special panning and width enhancement circuitry is provided to simplify the matching of stereo perspective with video. Up to six stereo or 12 mono auxiliary sends may be provided, along with as many as eight stereo IFB/Cue select matrices. (These features are said to speed and simplify the creation of the multiple cue and communication feeds required for stereo teleproduction.)

Combining the latest developments in thinand thick-film technology, SSL has developed a new series of hybrid chips that replace the earlier "op-amp plus components" type of subassembly, and which substantially reduce the size, weight, complexity and power consumption of the system's basic building blocks. For example, a single SSL Hybrid Chip, providing a totally balanced and ground-free output capable of driving a 600ohm load at +28 dBm, takes up an area of about 40 × 15 × 5mm.

The mainframes can be visualized as having a number of "positions," which are the vertical channels running from the fader through to the penthouse. Each position is 40mm wide and divided into a number of "rows," which are the horizontal slots running across the mainframe. Each row is 150mm high, with the exception of the penthouse row, which is slightly higher. Thirty-six standard mainframes are available. There are three basic mainframe models, providing either four, five or six rows of horizontal busses; each model is available in two styles, providing either eight or 16 Master Positions. All models and styles are available in frame sizes accepting up between 16 and 56 mono or stereo channels.

An initial family of 28 Eurocard audio and control "cassettes" have been developed. The miniaturization afforded by SSL Hybrid Technology has made it possible to include complete control and data circuitry, along with specialized audio electronics, in each of the 40 × 150mm cassettes. All switching within the console is totally electronic, and the vertical and horizontal bus arrangement provides address lines to all cassettes, regardless of their individual positions. This capability enables extensive master control facilities to be incorporated within an essentially custom environment. (For example, Master Controls on the Auxiliary Output cassette allow the engineer to switch all local sends to each auxiliary bus on or off (and pre or post] at the touch of a single button.)

The SL5000M will be available with two levels of computer assistance. The first level, SSL Instant Reset, will store all switch settings, allowing broadcasters to instantly reset the console between any number of master and local configurations. All channel cassettes are also addressable by the SSL Total Recall system, allowing the exact values of all variable controls to be stored and recalled with a quoted control accuracy of 0.25 dB. The SSL Studio Computer also interfaces with the new console series, providing complete dynamic mixing automation with integral synchronizer and machine control.

SOLID STATE LOGIC, INC.

#### For additional information circle #104

#### OTARI INTRODUCES NEW MTR-20 SERIES TRANSPORTS

The MTR-20s will be available in  $\frac{1}{4}$ -inch two-track (with and without center-track timecode), half-inch two- and four-track formats, and feature microprocessor-based automatic alignments of record level, Hi EQ, Mid-high EQ, bias, and phase compensation. Four speeds are available  $-3\frac{3}{4}$ ,  $7\frac{1}{2}$ , 15 and 30 ips — and the machine will accommodate reel sizes up to 14-inch diameter.

The transport has been designed specifically for easy control by SMPTE/EBU timecode-based editors, machine controllers or synchronizers. In addition to the parallel remote connector, optional serial communications ports are available. According to Otari, the EPROM-based protocol of these ports will allow simple, rapid updating to follow evolving standards for intelligent machine control.



Other features include: extensive user programmable functions for both transport and electronics; an integral four-point searchto-cue, RTZ and Search-start, ±45% varispeed; direct-coupled active balanced I/0; cue speaker and headphone amp; tape time/speed display; a cue shuttle level, and a controlled wind "library pack" mode.

Pricing is as follows: MTR-20-C (¼-inch, two-channel) \$11,000; MTR-20-CT (as above with timecode channel) \$12,500; MTR-20-H (half-inch, two-track \$12,000; and MTR-20-Q (half-inch, four-track) \$13,000.

**OTARI CORPORATION** 

For additional information circle #105

#### AUDIO INTERVISUAL DESIGN INTRODUCES TWO NEW TIMECODE PRODUCTS

"The Stripper" is a battery powered unit that reshapes SMPTE timecode and field rate sync (59.94 or 60 Hz sinewave). The unit has one timecode input, and separate outputs for re-shaped timecode and sync waveform.



Typical applications include reshaping timecode for dubbing or for use with marginal readers; conditioning waveforms or pulses for synthesizers and drum machines, etc.; stripping field rate sync for film synchronizing; deriving 60 Hz pulse rate from 24-frame timecode; locking a 30-frame generator to 24-frame timecode; and using a time-coded tape as an emergency code source.

SMPTE Timecode input range is -20 to +20

dBm, differential, bridging, while the timecode output is slew limited, level adjustable balanced +4 dBm, and the field rate sync (48 to 70 Hz) is balanced +4 dBm.

"The Driver" is a resolver that accepts SMPTE timecode input and delivers Quadrature Pulses at selectable rates to drive all popular 16mm and 35mm film projectors and dubbers, allowing a film chain to be resolved to timecode without expensive, mechanical interlock systems.

Timecode input range is -20 to +20 dBM, differential, bridging, while the outputs comprise Quadrature Pulses at selectable rates (for example, 2.4 kHz with Ramp up and Ramp down times adjustable from 0.5 to 5 seconds; forward direction only), and a 60 Hz sync pulse.

Pro-user price of The Stripper is \$249, and The Driver \$349. (FOB Los Angeles).

AUDIO INTERVISUAL DESIGN

For additional information circle #106

#### GATEX FOUR-CHANNEL NOISE GATE/EXPANDER FROM U.S. AUDIO

At the heart of Gatex is the new Valley People TA-104 voltage controlled amplifier. accurate gain control without instability caused by control "lag" commonly found in less expensive processors, while DC control of all functions eliminates "noisy pot" problems because no audio signals pass through the front panel controls.

The unit's variable threshold encompasses the range of levels from -40 to +20 dB, providing the versatility to process all types of program material. A complementary range control enables the user to adjust the amount of maximum attenuation from subtle noise reduction 80 dB cut-off. A Program Controlled Sustain automatically lengthens the release time as dictated by program content. As a result, desirably short release times may be employed without creation of unwanted distortion.

The Gatex mode select switch permits the unit to perform "hard" noise gating, 1:2 expansion, or unobtrusive noise reduction. In all modes, "turn on" noise is eliminated by means of Program Controlled Attack, which alters attack time according to the demands of the material being processed.

"Keying" also is made possible via the Gatex source switch.



By virtue of its distortion-free operation and wide dynamic range, the TA-104 VCA is said to allow the unit to process audio signals without coloration.

Feed-forward control circuitry provides

Recommended user price of the Gatex is \$399.

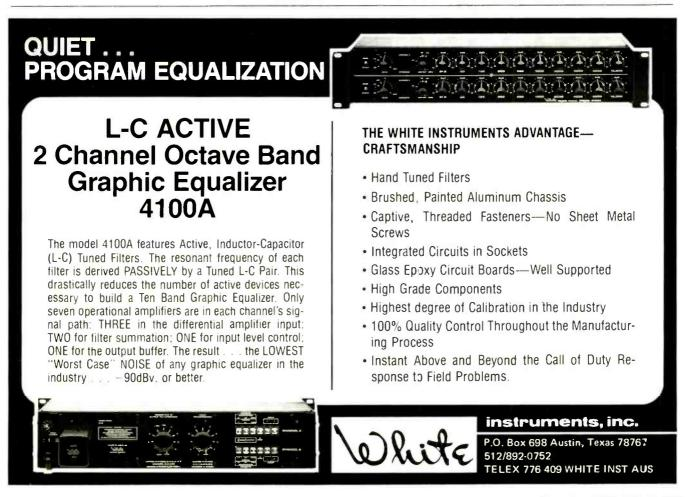
U.S. AUDIO, INC. For additional information circle #107 SOUNDCRAFT SA SERIES OF POWER AMPLIFIERS

The new amplifier series is said to eliminate the concept of TIM distortion from circuitry; to combine MOSFET and bipolar designs to allow the amplifiers to respond dynamically to program as through they were much larger in average power; to offer very high current and voltage slew rates, and extremely low phase shift. All the amplifiers are fully protected and compact for smaller than usual rack requirements.



The full line consists of three models: the SA2000 rated at 435 watts RMS per channel into 8 ohms (3,000 watts RMS per channel for 5 mS); the SA600 rated at 150 watts RMS per channel into 8 ohms (700 watts RMS per channel for 5 mS); and the SA150 rated at 85 watts RMS per channel into 8 ohms (450 watts RMS for 5 mS). Prices are \$749, \$949, and \$1,975, respectively.

#### SOUNDCRAFT ELECTRONICS, INC. For additional information circle #108





#### CONNECTRONICS ANNOUNCES NEW RANGE OF SECK MIXERS

The SECK 62 and the SECK 122 offer sixor 12-input channels with two outputs in a low-profile, portable package: the total unit, which is fully metal encased, is only two inches deep. The rugged design is enchanced by the use of a double-sided, fiberglass PCB and by the elimination of any wired connections; all input and output connectors are mounted directly onto the circuit board, resulting in higher reliability than many conventional mixers, the company claims.



The microphone/line input switch on each input channel selects either a low or high impedance input. Both are electronically balanced, and together cover the range -55 to +10 dBm, with 25 dBm overload margin. Three-band EQ offers  $\pm 15$  dB of midrange sweep control from 330 Hz to 6.5 kHz.

Each channel has two pre-fade auxiliary sends for monitoring, foldback, or special effects, and two post-fade sends to feed effects or for specialized house PA or recording. In addition, each channel has a pre-EQ insert point to cater for extra limiting, delay, etc., on any individual input. Solo switches are provided on all inputs, four master auxilliary sends and auxilliary returns.

CONNECTRONICS CORPORATION For additional information circle #112

#### CROWN INTRODUCES PCC-160 PHASE COHERENT CARDIOID MICROPHONE

The new PCC-160 is a surface-mounted supercardioid microphone intended for professional applications on stage floors, lecterns, conference tables, and news desks. When used as a "footlight" microphone for drama, musicals or opera, the PCC is said to provide louder, clearer sound pickup than previous microphones.

Similar to the PZM, the PCC is designed to be used on a relatively large boundary surface. Unlike the PZM, however, the Phase Coherent Cardioid uses a sub-miniature supercardioid mike capsule whose unidirectional polar pattern increases gain-before-feedback, reduces unwanted room noise and offaxis pickup.

Since the microphone capsule is placed on

a boundary, direct and reflected sounds arrive at the diaphragm coherently, or inphase. The benefits are described as a wide, smooth frequency response free of phase interference, excellent clarity and reach, and a "half-supercardioid" pattern (based on the hemisphere created by the large boundary plane).



Capable of withstanding up to 120 dB SPL without distorting, the electret condenser capsule provides a quoted frequency response from 50 Hz to 18 kHz; sensitivity is -52 dB re: 1 volt per microbar and self-noise less than 22 dBA. Output impedance is 150 ohms, balanced.

Suggested list price of the PCC-160 is \$249. CROWN INTERNATIONAL

For additional information circle #113

#### BARCUS-BERRY ELECTRONICS UNVEILS BBE 202 DIFFERENTIAL LOAD REACTANCE COMPENSATOR

The new BBE 202 is a multiband, programcontrolled signal processor that can be employed to improve the overall sonic clarity of virtually any reproduced sound, by utilizing high-speed dynamic gain-control circuitry to audibly improve the reproduction of program transients. Such processing is said to add "brightness" and "presence" without introducing the undesirable stridency so often characteristic of "equalized" sound, especially at peak levels. The unit also increases voice intelligibility by eliminating frequencyband masking when important sibilant and consonant elements are represented in the program signal.



The dual-channel unit is packaged in a 19inch, rack-mountable chassis that occupies two standard EIA spaces and is 7 inches deep. Normal set-up requires only simple adjustment of a single control for each operating channel. This is preferably done while listening to typical program material, but can be accomplished without monitoring, if necessary, by sending program and utilizing a front-panel LED display which indicates the sensitivity threshold of the processing circuitry. Once installed, all processing functions are fully automatic.

Phase adjustments are primarily directed toward preventing high-frequency time lag (transient distortion) and the automatic gain changes are based on interband program amplitude ratios. Swept frequency response of the system is said to be essentially flat from 20 Hz to 20 kHz in both the operating and electronically-buffered bypass modes. Amplitude changes are developed only in direct response to application of a spectrally-diverse program signal.

#### BARCUS-BERRY ELECTRONICS, INC.

For additional information circle #114

#### NEW MS-16 ONE-INCH 16-TRACK FROM TASCAM

Features and capabilities of the new MS-16 include a rear panel SMPTE connector with TTL logic lines for interfacing with most popular controllers, a transport said to be strong enough to handle SMPTE interlock or other unusually tough assignments, and a full threemotor servo system for positive tape tension control throughout quick lock-ups and stops. A console is available that allows positioning the meter panel in front or overhead the transport.

Hyperbolic head geometry with micro-radii means "head bumps" can be reduced to less than 1 dB, the company claims. There is no need for switching to repro head (except during alignment) since the record/sync head and the repro head feature identical performance.



Amplifiers are all direct-coupled for lowest distortion and optimum LF response. Improved transient response and phase characteristics are obtained with the MS-16's first-stage sync and replay head amplifiers, which use differential paired, ultra-low-noise FETs. The multitrack also has separate lowfrequency compensation alignment for record/sync and repro heads, plus both +4 dBm balanced XLR and -10 dBV unbalanced RCA outpus.

Optional accessories include a 10-point autolocator, and basic function remote control, CS65 console, and a dbx noise-reduction unit.

#### TASCAM PROFESSIONAL PRODUCTS

#### For additional information circle #115

#### MIDITRACK II DIGITAL MIDI RECORDER SOFT-WARE FROM HYBRID ARTS

The new software provides a 16-track digital MIDI recorder, synchronizer, and MIDI remote control that uses the company's Midi-Mate to interface with an Atari 800XL personal computer, at an affordable cost.

Features include 16-track overdubbing, punch-in/punch-out, autolocate, full MIDI channel assigning, velocity encoding, pitch and mod-wheel recording, program change recording, transpose and quantizing, step editing, and a variety of sync in/out interfaces.

MidiTrack II is designed to take advantage of the full MIDI specifications and therefore works with all the different MIDI keyboards and drum machines, regardless of manufacturer.

It allows the user, in real time, to selectively turn tracks on, off or solo, change tempo, or re-assign MIDI channels. Auto locate and punch in/punch out are available at the touch of a button. All operations are non-destructive. With operations such as quantizing or transposing, the original track is preserved while the result is saved on another data track. Full MIDI mode commands are supported, such as local on/off or poly/mono modes.



The program screen shows all statuses, as well as note on/off display. Sequences can be 6,500 events long — enough for a five- or six-minute song with all parts. Three entire recordings can be saved per disk. Two forms of metronome are offered — visual and audio — in addition to a complete range of synchronization features; MidiTrack II can operate in slave or master sync mode. The internal clock has a range 2 to 750 beats per minute, while the external sync input can come from a drum machine or a tape deck. The unit will output TTL and MIDI clock.

MidiTrack II is priced at \$349, and includes a software disk, MidiMate interface, two MIDI cables and a User's Guide.

#### HYBRID ARTS For additional information circle #116

## FM ACOUSTICS MODEL FM 236

# ELECTRONIC CROSSOVER

Their FM 236 features fully discrete class-A circuitry throughout, proprietary linear-phase filters that are said to achieve 36 dB per octave attenuation without any overshoot, and perfect step response.

The unit's guaranteed specifications include a minimum of 75 dB CMRR, crossover frequency accuracy within 2% of rated frequency, rise time of 500 nanoseconds, and channel separation better than 70 dB at 10 kHz.

#### FM ACOUSTICS, USA

For additional information circle #117

ROCKTRON INTRODUCES MODEL 300 COMPRESSOR

With built-in HUSH II noise reduction, the Model 300 is described as the only compressor/limiter to feature dynamic filtering and low-level expansion, solving the problems encountered in many compressor/limiter applications. In applications where maximum gain reduction is required, other compressors fall short, the company claims, suffering from an increase and modulation of the noise floor.

The unit simultaneously performs the functions of compression, peak limiting, low level expansion, and dynamic filtering.

The Model 300 provides program-dependent logarithmic compression, offering the "smoothest transition into compression." The compression adjustment simultaneously controls the threshold of compression and input level, to maintain a constant output It also offers frequency-dependent limiting/ compression: by inserting an outboard equalizer into the side-chain input, the Model 300 becomes a de-esser, and can also be used as a pre-emphasis compensated limiter.

level independent of the amount of gain

reduction used. When the input signal level

exceeds the threshold, gain reduction begins

and logarithmically increases in relation to

the input signal level.


Suggested retail of the Model 300 is \$390. ROCKTRON CORPORATION

For additional information circle #118

# Now an Aural Exciter<sup>™</sup> for Every Audio Channel!

Now you can add the psychoacoustic excitement of an Aural Exciter to every audio channel without filling your entire rack with stereo Aural Exciters. The new Modular Aphex Aural Exciter is designed to fit in the popular Aphex R-1 Rack System. Ten across! Or nine across in the dbx F900 Rack System.

This new modular version restores natural brightness and presence... improves intelligibility... increases perceived loudness...and generally improves acoustic perfcrmance. All without the



unnatural distortion which can be caused with other signal processing. See the Modular

See the Modular Aural Exciter at your sound professional's soon. And, while you're there, check out the modular Aphex EQF-2 Equalizer/Filter and the CX-1 Compressor/ Expander. For the name of your dealer, call 1-800-76-APHEX (in California, <u>1-818-765-2212).</u>



Aphex Systems \_imited 13340 Saticoy St. North Hollywood, CA 91605 (818) 765-2212 TWX: 910-321-5762



# New Products

#### RAMSA UNVEILS TWO NEW CONSOLES RANGES

The WR-T812 and WR-T820 recording consoles feature 12 and 20 inputs, respectively; the -T812 is specifically tailored for eight-track work while the -T820 offers eightand 16-track capability. Both boards feature the ability to simultaneously mix incoming signals with tape playback signals during overdubbing, without the need to repatch.



Each input offers pushbutton selection of tape signals and electronically balanced mike and line. Phantom 48-volt power is individually switchable for each channel, and a phasereversal switch is included for line and mike inputs. Each input channel has its own direct output and insertion point for external signal processors. A sweepable three-band EQ section with an on/off switch and an 80 Hz highpass filter is also included.

Two different metering configurations are


available: the "basic" metering configuration consists of 10 LED bar graphs that monitor all group signal, master L/R, auxiliary sends and stereo solo metering; the second configuration comprises a meter bridge. The WR-TR812 meter bridge houses eight bar graphs for input channels one through eight (for eight-track mixdown) and 10 VU meters for output group signals, master L/R, auxiliary sends and stereo solo; the WR-T820 bridge features 16 LED graphs and 10 VU meters.

Suggested retail price for the WR-T820 is \$4,995 and, for the WR-T812, \$3,995.

• The WR-S Series of stereo mixers consist of the eight-input WR-S208, 12-input WR-S212, and 16-input WR-S216. All three models can be used with a variety of input sources, including tape decks, CD players, turntables, VCRs, and direct line inputs. Two channels have stereo input for both line and phono inputs. All mono inputs are electronically balanced for mike and line inputs.



Three send circuits are provided: a prefader foldback circuit; a post-fader effect send; and a switchable pre-/post-fader send for either foldback monitoring or effects. The switchable pre-/post-fader send can accommodate two different monitor or effects sends,



or a combination of the two independently.

Three main outputs are provided: A, B and main mono output; the level of output A or B can be adjusted independently of the summed output. (Sub-outputs A and B might be used for stereo recording, while the main output —A and B summed — provides monitoring to feed a PA system.)

The Model WR-S208 has a suggested retail price of \$1,295, the WR-S212 \$1,695, and the WR-S216 \$1,995.

#### PANASONIC RAMSA

For additional information circle #120

#### YAMAHA MODEL D1500 DIGITAL DELAY

The D1500 features 16 programmable preset memories, and a zero to 1.023-second delay range selectable in one millisecond increments. Quoted frequency response is 20 Hz to 18 kHz.

The 16 memory banks (0-9, A-F) can be programmed with different delay settings, with programs A thru F preloaded at the factory. A program can be recalled in one of three ways: using front-panel controls; a foot switch; or remotely from a MIDI keyboard. The MIDI programming capability allows each synthesizer voice (up to 128 synthesizer presets) to automatically select one of the D1500 programs, or bypass.



Ten pushbuttons assign the settings for each program: time; feedback lowpass filter; feedback level (for regeneration); invert (inverts the phase of the delayed signal); mix; rate, wave, and depth (for the LF oscillator); and two switches to control the MIDI channel recall. Each of these parameters is programmed using the two data entry switches. An LED display shows the memory bank selected and the delay time or the parameter of the program being programmed.

#### Suggested retail price of the D1500 is \$895. YAMAHA INTERNATIONAL CORPORATION

For additional information circle #121

#### NEW JRF CONVERSION RETROFIT HEAD ASSEMBLY FOR AMPEX ATR SERIES

The newly introduced half-inch/two-track ATR assembly is said to offer easily accessible adjustments for azimuth and head wrap that are extremely "smooth" to ensure optimum performance. The assembly also includes premium quality, long wearing SAKI magnetic heads for added performance and reliability.




The company has also developed conversion packages for MCI JH-110A and -110B, Ampex AG-440 and 3M analog machines. JRF MAGNETIC SCIENCES

For additional information circle #122

#### "THE SYSTEM" SMPTE CONTROLLER/SYNCHRONIZER FROM BTX

The System is a dual-transport SMPTE controller/synchronizer that requires only an 18- by 18-inch space, stands five-inches tall and weighs just 20 pounds. The unit's built-in keyboard features 40 dedicated function keys and a 10-digit LED time code display that facilitates autolocation and editing.



Features include pre-programmed loops with optional preview; pre-programmed or "hot" Master or Slave record in and -out; offsets up to 24-hours; selectable interlock speed and type; synchronization accuracy within 333 microseconds; a system memory; plus standard transport control and autolocation capabilities.

According to Michael Padovano, Director of Marketing at BTX, "End-users were excited at the prospect of having so many capabilities in a low-cost unit the size of a small personal computer." He added that BTX believes The System to be the most compact full-function controller/synchronizer on the market today.

#### THE BTX CORPORATION

For additional information circle #124

#### AUDIX ANNOUNCES UD-260 DYNAMIC MICROPHONE

The high-output, low-impedance mike incorporates a new air-suspension design and an integrated capsule system for easy field replacement. Designed as a rugged, high-end vocal microphone for stage and live applications where an on-off switch (lockable) is desired, the UD-260 is said to provide a smooth response from 50 Hz to 18 kHz without harsh midrange peaks, and a tight cardiod pick-up pattern for higher gain before feedback. It is available in black, non-reflective matte gray and six colors with matching cables.



Suggest list price of the UD-260 is \$179 AUDIX CORP. OF AMERICA For additional information circle #125

#### EVENTIDE INTRODUCES NEW H969 PROPITCH HARMONIZER

The new model employs a newly designed digital intelligent splicing algorithm system dubbed ProPitch — to deliver cleaner pitchchange performance without glitching over a wider frequency range than ever before. The company has also used 16-bit PCM linear coding for the first time in the H969 Harmonizer unit.

New features include a dozen pitch-change presets, enabling the user instantly to set a precise minor third, major third, fifth, seventh, or octave of pitch change; each can be selected as a sharp or flat. In addition, separate coarse and fine adjust controls enable the user to easily set precise pitch ratios.



Full bandwidth delay has been increased to 1.5 seconds, with a further increase to three seconds at half bandwidth. The user can choose and save any delay times for instant recall. The full delay range is also available in repeat and reverse modes. Doppler effects have been added to the H969, and flanging is also available.

#### EVENTIDE, INC.

For additional information circle #126

#### LINN 900 COMBINED MIDI KEYBOARD RECORDER AND DIGITAL DRUM UNIT

Described as the first product to integrate a MIDI-compatible keyboard recorder and digital drum machine in one unit, with programming parameters identical for both, the new Linn 9000 Keyboard Recorder (also known as a "sequencer") memorizes every aspect of performance — dynamics, pitch bends, modulation and synth patches simultaneously for as many as 16 MIDIequipped polyphonic synthesizers (with a maximum of 32 tracks.)



The unit is said to embody all current technology for such devices (including the Linn-Drum), while introducing many exclusive features, including velocity-sensitive front-panel keypads (or rear-panel inputs for electronic drum pads); programmable hi-hat decay that permits highly accurate simulation of drummers' variable foot pressures; built-in mixer with separate faders assigned to each sound for selective memorization of volume, pan and tuning; "Repeat" function to provide quick programming of rolls, constant 16th notes, etc.; versatile tempo programming via count-off "tap" or numeric entry (including



the Trend Paul Anka Show Glenn Campbell Ent. Fleetwood Mac Jean-Luc Ponty Jeff Porcaro Smoketree Ranch Universal Studios



Follow the Leaders to Success with SIMON SYSTEMS 14201 Foothill #29 Sylmar, CA 91342 [818] 362-4000

#### - dealers -

Eastern U.S.: Martin Audio Video, New York City; Professional Recording & Sound. Boston; 21st Century Sound, Pinellas Park, FL.

Central U.S.: Hy James, Farmington Hills, MI; Valley Audio, Nashville; Milam Audio, Pekin, IL; L.D. Systems, Houston, TX.

Western U.S.: AIC Systems. Pleasant Hills, CA; Everything Audio, Encino, CA; Professional Audio Services, Burbank, CA; Audio Engineering Assoc., Pasadena, CA; Shepard Pro Audio, Burbank, CA; New World Audio, San Diego, CA.



tenths of a beat); plus 18 digitized drum and percussion sounds (two crash and two ride cymbals, four toms, two congas, bass, snare, hi-hat, sidestick, cowbell, tambourine, cabasa and handclaps.)

Recording and editing functions have been designed to simulate the familiar operation of a multitrack, with record, play, fast foward, and rewind buttons.

Retrofittable options include a plug-in audio sample board; a 3<sup>1</sup>/<sub>2</sub>-inch disk drive to augment present cassette capability for loading or storing drum and synth programs, as well as drum sound samples; and an additional circuit board to implement SMPTE interlock.

The Linn 9000 carries a suggested retail price of \$4,990.

LINN ELECTRONICS, INC. For additional information circle #128

#### SOUNDCRAFT ANNOUNCES SAC 2000 STEREO ON-AIR CONSOLE

Since the new SAC 2000 features a built-in cartridge machine sequencer, cart machines do not require external strapping or sequencing devices. The console also features remote activation of input modules or cart sequences from separate studios, or from remote broadcast sites via a special sub-audible tone unit to allow spot or music pre-sets at the console to be activated from the field.



Other features include three stereo plus mono outputs; full metering; multiple input selection with logic-follow; four-channel telephone mix-minus; multiband equalization; delay control; and universal machine-control logic.

#### SOUNDCRAFT BROADCAST DIVISION

#### For additional information circle #129

#### NEW MX-70 ONE-INCH MULTITRACK FROM OTARI

Like the MTR-90 multitrack, the new MX-70 series of eight- and 16-track on one-inch transports features a microprocessorgoverned constant-tension, servo-controlled transport: high-quality audio electronics with timed bias ramping for gapless insert recording at any speed; logic-interlocked controls; a remote controller and interface connectors for any SMPTE/EBU timecode-based video editing system, machine controller or synchronizer. An optional conversion kit allows operation with half-inch eight-track tapes. Additionally, an RS-232C or RS-422 serial communications port may be ordered.

A full-function Remote Session Controller comes standard with the machines, and an optional autolocator with multiple memory storage, search and repeat shuttle capabilities are available.

Selected features include field-convertible speed pairs ( $7\frac{1}{2}/15$  ips or 15/30 ips); adjustable phase compensation; switch selectable IEC/NAB equalization; switching logic for interface to any noise reduction system; transformerless, active, balanced in/out (+4 or -10 dB) and an LED multi-function tape/time display.



Pricing is as follows: MX-70 8-track \$12,500; MX-70 8/16 convertible \$13,500; and MX-70 16-track \$14,950.

#### **OTARI CORPORATION**

For additional information circle #130

#### KLARK-TEKNIK DN780 REVERBERATOR/PROCESSOR

The new unit is said to incorporate entirely new processor algorithms based on a mathematical theory never before applied to this type of equipment. These new algorithms reflect the need to process a high number of reflections to realistically simulate a particular environment, and the internal architecture of the DN780, using 16-bit linear A/D and D/A converters, and a 32-bit arithmetic processor, provides the necessary computing power to handle these reflections. This results in what the company refers to as Added Density " reverberation.



The DN780 features LED displays of reverb parameters, and "nudge" controls for varying any of the operational settings. There are 20 factory preset Reverb Programs for Room, Hall, Chamber and Plate, and variations of these can be stored in any of 50 non-volatile user memories. The DN780 currently includes ADT, Multi-Tap Echo, Sound on Sound, Straight Delay and Infinite Room; additional programs on EPROMS will be made available as they are developed.

#### KLARK-TEKNIK ELECTRONICS For additional information circle #131

TOA INTRODUCES MULTI-

# PURPOSE STUDIO MONITORS

The top-of-the-line Model 312-ME is a three-way system of symmetrically-arranged components — dome tweeter with diffuser, mid-range cone speaker, and 11-inch woofer — and handles continuous program at 135 WRMS. The front panel provides level controls for high frequency and one for MF adjustment. Designed for primary reference monitoring, the unit is said to provide superb transient characteristics, and a smooth, extended frequency response (50 Hz to 20 kHz).

The 280-ME three-way monitor offers a 60 Hz to 20 kHz frequency response, low distortion, smooth crossover, and wide dispersion. HF response is provided by two tweeters: one soft dome and one polyester dome "super tweeter," both with diffuser (the woofer is a 7.9-inch polypropylene cone). An HF level control is located on the monitor's front panel, and the unit's continuous power handling is 90 WRMS.



The two-way 265-ME is said to be ideal for either primary or secondary reference applications, and handles continuous program at 75 WRMS. Response is a quoted 60 Hz to 20 kHz. Components comprise a 6.3-inch woofer, and a 1.2-inch soft dome tweeter with diffuser.

#### TOA ELECTRONICS, INC. For additional information circle #132

#### HARDY MPC-600 MIKE PRE-AMP

The transformer-input pre-amp card directly replaces the stock transformerless mike preamp card of MCI JH-600 Series consoles, and is said to provide greatly improved sound over the stock card.

The 990 discrete op-amp is described as being faster, quieter, more powerful and much better sounding than the stock 5534, while the Jensen JE 16-B input transformer provides better matching and proper loading for microphones. Use of the JE 16-B also makes it possible to eliminate input capacitors that are required in transformerless designs to block the phantom-power supply voltage, resulting in much improved sound.



DC servo control of DC offset is also features, and input bias current compensation circuitry eliminates all coupling and gain-pot capacitors for further significant improvement in sound quality.

Pro-user price of the MPC-600 is \$184. THE JOHN HARDY CO.

For additional information circle #133

#### CROWN MICRO-TECH 1000 STEREO POWER AMPLIFIER

Intended for professional sound reinforcement and studio monitoring, the Micro-Tech has a quoted spec of 1,000 watts continuous average power in mono mode at less than 1% THD, into one or four ohms. A "parallel mono" switch combines the outputs of both channels to make a mono amp capable of 1,000 watts into one ohm. By adding an internal jumper for the "bridge mono" configuration, the user can obtain 1,000 watts into four ohms. In stereo mode, the Micro-Tech provides 250 watts per channel into eight ohms, or 350 watts per channel into four ohms.

Patented Crown circuitry allows extreme voltage swings without putting output transistors in series; this technique is said to provide lower distortion and greater reliability. (Reliability is further enhanced by a redundant power supply.)

The unit uses an "Output Device Emulator Protection" (ODEP) circuit which simulates the output transistors. With this circuit, the amplifier can detect and compensate for overheating and overload. The amp is also protected against output shorts, open circuits, mismatched loads, overall overheating, and high-frequency overloads. Heat sinking and self-contained forced-air cooling system prevent overheating and prolong component life; the direction of airflow can be reversed, if necessary, to work with the rack cooling system.



Hum and noise are a quoted 105 dB below rated output (A-weighted), harmonic distortion less than 0.05% from 20 Hz to 1 kHz, and increasing linearly to 0.1% at 20 kHz, delivering 250 watts into 8 ohms, per channel; IM distortion is less than 0.05%, and slewing rate greater than 13 volts per microsecond.

#### CROWN INTERNATIONAL For additional information circle #134

#### NEW LINE OF SENNHEISER WIRELESS MIKES

The SKM 4031 handheld mike transmitter, SK 2012 body pac receiver, and EM 1036 multichannel rack-mount receiver are available in a variety of bandwidths, including UHF high and low.



All battery-operated equipment incorporates a DC-DC voltage converter that maintains the operating voltage of the unit as the supply voltage drops, thereby avoiding audio distortion and carrier frequency drift. Powered by three AAA batteries, the units are equipped with special compander circuitry, crystal-controlled oscillators, and select features which vary from model to model. SENNHEISER ELECTRONIC

# CORPORATION

For additional information circle #135

#### MAGNEFAX MODEL 7574 HIGH-SPEED DUPLICATOR

Featuring the common mandrel design which has been in use on all Magnefax duplicators since 1959, the new Model 7574 also incorporates what are described as some of the most needed features for high-quality tape duplication: Digital peak meters with memory hold to provide pertinent level information throughout the entire bandwidth even during the shortest musical passages. The total low-level audio path from the playback heads has been shortened to the minimum, while the use of selected components and plug-in amplifiers is said to ensure total immunity from noise and high-end dropouts.



A digital counter on the control module provides the user with the number of tapes recorded per slave, and the machine will stop automatically when the preset number of passes has been reached.

The loop bin will accommodate up to 1,800 feet of ¼-inch master recorded at 7.5 ips. The conductive nature of the material used for the unit reduces static electricity; the open

design also eliminates problems associated with air compression, which often result in poor tape handling.

The three-point plates used for the record heads are said to provide perfect support and stability, and minimize the interactions between the adjustments; heads are longlife/high-output Permalloy for best headroom and low noise. Dual synchronized bias oscillators are used for optimum crosstalk rejection and frequency stability.

The 7574 will produce in excess of 6900 C-45s per 24-hour day using a 16:1 duplicating ratio for optimum quality and low maintenance. Frequency response is a quoted 30 Hz to 15 kHz.  $\pm 2$  dB, crosstalk from A to B more than 55 dB, and signal to noise ratio within 2 dB of bulk erased tape.

#### MAGNEFAX INTERNATIONAL, INC.

For additional Information circle #136

#### NEW MC SERIES MONITOR CONSOLES FROM YAMAHA

The new MC1608M and MC2408M monitor mixing consoles feature 16 and 24 inputs, respectively, with all primary inputs and outputs on balanced lines via XLR connectors. Both consoles incorporate the same basic features, with eight master outputs, two auxiliary sends, two fully assignable auxiliary returns, and VU metering of bussess 1 thru 8, plus the two auxiliaries.

The consoles are modular in construction, with blocks of four input channels for easy service when necessary. Each input channel features a pad switch and gain control with peak LED, phase reversal switch; three-band





EQ with sweep midrange; two post-EQ and pre-fader auxiliary sends; eight rotary master send controls; channel on/off and cue switches with input channel cue priority. All knobs are color-coded between input and output sections to aid identification in lowlight situations.



One of the MC Series' unique features is said to be its Input Channel Cue Priority. When an input channel cue switch is pressed, the previous master cue is cancelled. During normal operation, the engineer normally will monitor one of the eight master outputs. If, for example, a feedback problem arises, one or more input channel cue switches can be selected, and the console automatically replaces what was previously being monitored with the new channel's program.

Suggested retail price of the MC1608M is \$2,895, and \$3,995 for the MC2408M.

YAMAHA INTERNATIONAL CORP. For additional information circle #138

#### ELECTRO-VOICE DL SERIES WOOFER WITH EXTENDED LF RESPONSE

The new DL15W and DL18W very-lowfrequency drivers are said to provide lowfrequency response extension and greater peak output in the bass region. In the same size enclosure, the DLW model provides more extended bass response than its DLX counterpart; in a larger enclosure, the DLW will provide even more extended bass response, EV claims.



The DL15W is a 15-inch LF driver for compact, extended-bass woofer and subwoofer applications, particularly for frequencies above 40 Hz. Specifications include a onewatt/one-meter sensitivity of 97 dB (100 to 800 Hz) and a long-term average power capacity of 400 watts per EIA standard RS-426A. The 18-inch DL18W driver is also for subwoofer application, especially for frequencies below 40 Hz. Sensitivity is 95 dB and long-term average power capacity 400 watts.

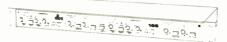
"A host of exclusive features contribute to the DL's outstanding performance," explains Jim Long, director of marketing. "EV's unique Thermo Inductive Ring and PROTEF work together to maximize power capacity. The TIR is an aluminum ring that sits on top of the pole piece and provides a major heattransfer path from the top of the voice coil. PROTEF is a Teflon-based coating applied to the inside diameter of the top plate next to the voice coil; when high power expands the coil, PROTEF lubricates the contact and inserts electrical insulation between the coil and the top plate."

#### ELECTRO-VOICE, INC.

For additional information circle #139

#### dbx MODEL 166 COMBINED DYNAMICS PROCESSING UNIT

The new Model 166 is three dynamics processors — noise gate, compressor/limiter and peak clipper — incorporated in a single package; all three functions can be used simultaneously. The noise gate threshold is variable over a wide range, while its attack time is brief to allow the complete transient at the beginning of the signal to come through. Release time is controlled by two proprietary dbx RMS detectors (one fast, one slow) selected on a front-panel switch.



The unit's variable compressor function incorporates dbx's "Over Easy" compression, which is described as being gentler and smoother than the typical "hard-knee" operation of most compressors. Compression ratio varies from 1:1 (off) to infinity.

Peak stop, the company's "Intelligent Clipper" designed originally for the Model 165 A compressor, sets an absolute limit on peak-output level, so that the signal cannot cause overmodulation, or damage a PA system. The amount of gain reduction and compression is displayed on front-panel LEDs.

Rear-panel connections are supplied for connecting an equalizer or other signal processor into the unit's side chain to provide, for example, frequency-dependent compression.

Retail price of the Model 166 Dynamics Processor will be under \$600, with March availability.

#### dbx, INC.

For additional information circle #140

#### TANDBERG INTRODUCES FIRST PROFESSIONAL REEL-TO-REEL DECKS

The new TD50 Series of ¼-inch transports feature a transport design in which all mechanical components are mounted directly on a 10mm-thick place of Alcoa Alca Plus aluminium alloy. This alloy is molded to extreme tolerance through a proprietary process, maintaining a perfect flatness in its "memory," and thus has the ability to return to its original shape if ever it is deformed by stress or temperature, Tandberg says.

A major benefit of such a transport design is that it also eliminates the need for a chassis, which can inhibit machine repair or adjustment; all transport mechanics and power electronics are mounted directly on the rear of the Alca slab. Releasing two screws allows the transport to swing back for immediate access or removal of any part without having to disturb other assemblies.

A built-in microprocessor controls the fivedigit, real-time (elapsed) counter and functions such as cue/rewind, variable wind speed, tape dumping, return-to-zero, return-to-start, set cue/search cue, fader start, etc., and also enables optional SMPTE timecode and frame sync capabilities.

ł

Other features include: built-in tape cutter for editing; fast, easy access to the head block module with the removal of a single screw; patented tape guide system utilizing sold ruby cylinder tape guides for minimumwear performance; a three-motor transport, including a direct-drive capstan motor; three tape speeds (15, 7<sup>1</sup>/<sub>2</sub> and 3<sup>3</sup>/<sub>4</sub> ips); and built-in monitoring speaker and amp.

TANDBERG OF AMERICA, INC.

#### For additional information circle #141

#### TIMELINE ANNOUNCES LYNX TIMECODE MODULE

The new LYNX timecode module incorporates the three elements of a complete timecode system in a single half-rack enclosure. Each module contains an independent timecode generator, a wide-band timecode reader (to 60x speed), and a transport synchronizer with built in parallel interface. To function as a high performance chase synchronizing system, one module is connected to each controlled transport. Up to 32 modules/transports can be on line simultaneously.

The system is said to provide the unusual ability to freely select any machine as the current timecode "master," and to take machines on- and off-line without regard to hierarchy. Also featured is an RS422 serial port for external computer control, and for interconnect to the forthcoming LYNX timecode controller.

Pro Net price of the LYNX unit is \$2,450. TIMELINE, INC.

#### For additional information circle #142

#### ENHANCED SYNCLAVIER KEYBOARD FROM NEW ENGLAND DIGITAL

Standard with every Synclavier Digital Music System, the Synclavier now offers a 76-note, velocity and independent aftertouch, user-programmable keyboard. The system also features a 32-track digital memory recorder, pitch and modulation wheels, optional breath controller, and provisions for SMPTE and MIDI.



Along with the above features, the Synclavier's keyboard is said to feature a greatly expanded real-time effects section, which permits the user to create 192 different types of patches.

NEW ENGLAND DIGITAL

For additional information circle #143

UHER 160 PORTABLE STEREO CASSETTE Model 160 can be powered by

The Model 160 can be powered by six dry cells, nickel-cadmium rechargeable batteries, 12-volt car batteries, and 110/220/240, 50/60

Hz current. The recorder also features both Dolby B and C noise reduction; three built-in speakers for on-site monitoring; separate right and left level controls and switchable AGL with two time constants; and twin peakreading meters.

Transport features include a front-loading cassette compartment; three-way tape selector; line and mike inputs, as well as line, and monitor outputs, and long-life Sendust heads.

Optional accessories include facilities for film dubbing, sync sound (Uher 160AV) and remote control.

Suggested retail price of the Uher 160 is \$905.

#### UHER OF AMERICA

#### For additional information circle #153

#### UPDATES FOR SOUND WORKSHOP SERIES 34 CONSOLES

The following features are now supplied as an integral part of the Series 34:

• Monitor solo — a locking pushbutton with indicator LED added to the stereo mix section sections allows soloing of the post monitor pot signal.

• Fader-flip — A locking pushbutton with indicator LED in the fader area permits the exchanging (reversing) of the monitor signal with the channel signal, to allow VCA bypass, and monitoring of the multitrack on the main faders. (Reversal is done on a channel-by-channel basis to provide maximum console flexibility.)

Performance enhancements — further optimization of critical circuits is said to have increased the dynamic range and signal-to-noise ratio, and decreased crosstalk by up to 5 dB; stereo panning networks have been revised to yield sharper cut-off characteristics.
 Mechanical meter option — may now be specified in place of, or in addition to, the current hi-resolution LED metering.

• Serial console interface option — the new SCI allows the console to be controlled by a video editor or other control computer.

• Auxiliary monitor mixer — available in 8-, 16-, and 24-channel configurations for mounting in the meter bridge, each channel features level, panning, solo, and mute functions.

#### SOUND WORKSHOP PROFESSIONAL AUDIO PRODUCTS

For additional information circle #154

#### APHEX ANNOUNCES MODULAR AURAL EXCITER

The new Model 900B is designed to fit Aphex rack systems, or dbx F900 rack systems.

"By providing modules which will fit in existing rack systems, we are giving recording, post production, broadcast and sound engineers the opportunity to add the psychoacoustic enhancement of the Aural Exciter to every audio channel," exlained Aphex president, Marvin Caesar. "Until now, engineers had to compromise by using an Aural Exciter on the final mix or they had to use banks of two-channel Aural Exciters."

Suggested professional user price of the Model 900B is \$295.

#### APHEX SYSTEMS, INC. For additional information circle #155

#### **MIDI UPDATE** - continued from page 44 ...

store and load sounds to and from the Apple's floppy-disk. A total of close to 850 sounds can be stored on one disk and the envelope parameters can be printed both graphically and numerically, as well as all the DX-7's parameters. (For many producer's using our studio, paying \$8.00 for a diskette makes much more sense than a hundred bucks for a DX-7 RAM cartridge.)

The new Roland Super Jupiter, an eight-voice, analog velocity synth, is among the few first rack-mounted MIDI synthesizers, and has no keyboard of its own. (This rack-mounted style of synthesizer provides the player/owner with a choice of preferred keyboard type.) The Super Jupiter's light weight and size standard 19-inch by two rack spaces make it ideal for the studio. But that's not reason enough to buy one -its unique sounds, with great factory presets, and capability with all MIDI keyboards are definitely the deciding factors. The device stores 64 sounds internally and, with the external cartridge inserted, you can choose from two more banks of 64 (192 sounds total). Sounds are edited a la DX-7 style - one slider that can access all the parameters and the back-lit LCD display shows where each parameter was numerically before, compared to where you have

changed it, in reference to the factory preset. As an option, you can purchase a separate programmer with all the knobs found on most analog synthesizers.

Roland also plans a software update for the MPU-401, a computer interface box that allows a host computer to function as an eight-track MIDI sequencer. The MPU-401 normally comes complete with software for either the Apple II, II+, IIe or the IBM PC, XT (and possible the new AT, for it has not yet been tested). The new MPS software, which is only available for the IBM PC family, is a music printing/scoring program with "on screen" editing of any bar of music. When editing, you call up any one bar from any of the eight tracks at a time. The entire screen shows that one bar (Piano clef) and you can then type lyrics or, by moving the cursor to a particular note, change its value or pitch notation on the staff. MPS scores can be printed via a Epson FX-80 or compatible printer.

The main screen/menu shows all eight tracks at once; each track is then displayed as little empty boxes from left to right, each empty box equalling one bar. As data are written onto a track the boxes become filled, which shows where there is music written, and where there are rests in the composition. You can also cut and paste any bar(s) to any other track or to the same track, repeat it for any length, or delete it. The MIDI channel assignment for each track can be assigned later. ... continued overleaf —




Whether it's a solo instrument or a complex mix, the AN-1 Stereo Simulator will do amazing things to your sound!

- Restores natural timbre of acoustic instruments – adds warmth and reality to synthesized ones.
- Simulates the sound of a spaced pair of microphones without loss of mono compatibility.
- Adds "air" and "definition" to mix, reducing the need for equalization.
- Completely mono-compatible no fade outs or phase problems.
- Simulates space without reverberation by using random, non-recursive filter techniques.
- Variable width control allows "spread" and "size" of image to match sound

Hear why we say the AN-1 is the best sound modifier in the business.

Get a free demo tape by contacting your dealer or Studio Technologies, Inc. 7250 North Cicero Avenue Lincolnwood, IL 60646 312/676-9177





**Roland Super Jupiter synthesizer controller** 

#### **Roland SAX-80 Sync Box**

# MIDI UPDATE

In the sampling department, E-Mu Systems Emulator II provides up to 17.6 seconds of sampling time at 16.5 kHz bandwidth. The keyboard can be divided as many times as you please, and you can even sample on every note. The Emulator II is totally MIDIcompatible, and its five-octave keyboard is velocity sensitive. The amount of control one has over a sampled waveform is quite staggering, especially since the unit has four sliders that can be assigned to a parameter found on any analog synthesizer — i.e., VCA ADSR, filter, filter ADSR, and so on — which speeds

ITS TOO BAD YOU CANT ALWAYS KEEP IT CLEAN

BUT NOW ITS ONLY TEMPORARY INTERFERENCE WITH A MODEL PS-1

> protect your sound reinforcement equipment from: HIGH VOLTAGE TRANSIENTS UNEXPECTED POWER UP TRANSIENTS IMPROPER LINE POLARITY

In addition to reducing RFI the PS I can also



up the editing of sampled sounds. There is even automatic looping software to make glitchless loops, without the need of a monitor. The E-II has eight individual outputs, and each of the multisamples can be routed to any of the eight outputs. Up to 99 presets of filter, VCA, LFO, transpositions, and different outputs are available, and the keyboard comes with a complete on-board sequencer/ arpeggiator. The sequencer will record velocity, pitch-bend, modulation and sustain pedal status, and is totally compatible to record and play back all other MIDI keyboards.

The real deal again is that the Emulator II sounds so real that it has to be heard and played to be believed.

Ensonigs has introduced the Mirage, a low-priced alternative to the Emulator II (at about a third the price), and is somewhere in between the original Emulator and the Emulator II. It has a five-octave velocity-sensitive keyboard that can be split with up to three sounds per keyboard half. Sampling bandwidth is as follows: 15 kHz for two seconds, 8 kHz for four seconds, and 4 kHz for eight seconds (which is the maximum sample length). The keyboard contains an on-board sequencer that records pitch bend, modulation, velocity, and the sustain pedal. It also has multi-overdub ability, and can record other MIDI equipment. The Mirage uses a Sony 3<sup>1</sup>/<sub>2</sub>-inch disk drive for storage; software will be made available in the future to interface the unit to the Apple Macintosh for on-screen editing purposes. Europa Technology has updated

the MIDI capability on the PPG and ev

**PPG/Waveterm** synthesizer systems to allow the PPG to interface with all other MIDI equipment. Europa has also introduced the EVU, a rack-mounted PPG that features all the same functions plus MIDI In/Outputs. Also introduced was the **PRK** keyboard that can be used as a master MIDI keyboard, or can be filled with cards given the same capabilities as the PPG. All three units — the PPG with or without Waveterm, the EVU, and the PRK — can be used together to provide a total of 24 tracks on the digital sequencer, and more voices with different sound patches.

Fairlight has added a MIDI In/Out card to replace the analog interface card on the CMI. With the new MIDI card installed you can trigger a CMI and/or program Page R from any MIDI equipment; in return Page R can also play back other keyboards.

Linn Electronics has just released the Linndrum 9000, which has 18 velocity-sensitive drum pads, and is described as the first drum machine to record velocity information. In addition, the 9000 can be triggered by external pads - for example, Simmons - to record a live drummer's performance. It also contains a digital MIDI sequencer that includes 99 sequences, with 32 tracks per sequence. The 9000 is reportedly designed around an IBM PC computer, and there will be many extra options offered, including a Sony 31/2-inch disk drive, an additional six trigger inputs, and a sampling option. the Linndrum 9000 can best be described as being like no other drum machine sequencer you've ever encountered before. 

#### E-Mu Systems Emulator II features full MIDI control



#### — THE COVER — — continued from page 5 ....

and mono Ampex recorders, and a custombuilt console made for us by Jeep Harned of Music Center, Inc. in Fort Lauderdale, Florida. This was Jeep's first complete console construction job; in 1964, all consoles were custom made to order. We had the cleanest, best-sounding studio in town. We followed The Tams production with another bestseller by Billy Jo Royal: 'Down in The Boondocks.' We were off and running!

"By 1968 we expanded to eight-track recording - we were the first studio in Atlanta with eight tracks. In 1971, we moved to a new location with a larger studio designed by Tom Hidley and George Augspurger, and installed the first 16-track recorder in Atlanta. We also equipped this new room with another custom board constructed by Jeep Harned (by then MCI was well on its way) and really jumped ahead of the other studios by adding an equalized speaker system in the control room, using the Boner System and tuned by Tom Hidley. This studio today is unchanged, except for the addition of a drum booth in 1974, and it's still one of the best-sounding rooms around. We plan to update the control room acoustics, but the studio will remain untouched.

"During this period we recorded hits by Lobo, Jim Stafford, Goose Creek Symphony and the soundtrack for the movie *Deliverance*, and the single hit 'Dueling Banjos.' In 1975, we installed 24-track, again the first in Atlanta, and in 1976, we added a new MCI 500 console with automation: a first again no one in New York or Nashville had automation. We had automation serial #002 from MCI; the first went to CBS in London. From 1976 to the present we've made many equipment upgrades: new monitor plus adding an additional 24-track machine and SMPTE generators and synchronizers.

"Today the majority of our work is dual-24 at 30 ips with no noise reduction. We started experimenting with dual-24 nine years ago, when Isaac Hayes needed more tracks; it was crude then, but it worked. Because of this experience, we were ahead of the trend in locking video and audio machines.

"With this history of Master Sound, I've tried to point out that we have always been at the forefront of technology, and have been first with new products and concepts when they've proven to be better.

"Every major upgrade was a gamble at the time we did it. There have been some nervous times when we have been ahead of the trends, and have had to pioneer a new concept before it was standardized, but the Atlanta market has been good to us and we have grown with it.

"Atlanta is a large regional, diverse and expanding market. It's considered marginal when compared to New York and L.A. in recording for the Record Industry. Since we've recorded some 30 Gold records, it's obvious we've had some opportunities in this arena, and we've been successful when the ingredients were right. We were prepared with the right equipment and expertise when we has opportunity. Atlanta is an ad agency center, with every major national

agency center, with every major national agency represented by a branch office, and

some very large independent agencies with national accounts; this has given us a base of commercial music recording, spot production" and high-speed duplicating. It is demanding, professional work that is very competitive. We found early in business that commercial recording was steady, and balanced the fluctuations in record production. Comm"rcial music clients also appreciate and demand state-of-the-art equipment. This also affects our decision making in equipment purchases.

"So, about about a year and a half ago, we took stock of our current equipment inventory and tried to project where we were going and to forecast trends that would affect our future business. We decided that level-set automation alone was not enough for the future business. Total automation was promised in an all-digital console, but the technology and the components to make this possible or affordable in the near future were not available. In April, we decided on SSL. We would have level-set automation, plus Total Recall and computer aid in performing all the tasks required in multimachine lockup.

"A purchase of this size is not for the timid.

It's not easily affordable for a studio like ours, which is strictly a rental-service facility. We have no in-house production that generates royalties to help pay for equipment. We projected a rate increase would be necessary and, with increased capabilities, felt we could justify it. It would be another five-year plan, just like previous upgrades. Those improvements in the past worked for us, and we had enough faith in ourselves and the market to make the purchase. That's our thinking on the acquisition.

"Financing? We handled the financing through our bank. Remember, we started thinking about this over a year ago. At that time we discussed buying a new console with the bank. We didn't know then what we were going to buy or exactly when, but we've always discussed our plans with the bank right from the start. We keep them appraised of what we're doing . . . who we are doing business with and what our goals are for the future. It's time well spent. Then when we decide to ask for a loan to make a major purchase, it's no surprise to them.

"The SSL is in ... we think it's great ... and our clients think it's great."

Jews

#### APPLIED RESEARCH AND TECHNOLOGY PURCHASES MXR BRAND NAME

The new corporation is comprised of engineers and managers that originally were all employed by MXR Innovations, Inc. The principals of ART are Richard Neatrour and Tony Gambacurta, both of whom are said to have extensive backgrounds in both digital and analog signal processing; John Langlois, a specialist in manufacturing operations and logistics; Phil Betette, President of ART; Pete Beverage, national sales manager; and Terry Sherwood, controller.

The members of ART are described as being strongly committed to the support and futherance of the Audio and Digital Sound industries through quality products using the latest available technology, and welcomes dialog with all interested end-users, studios, and sound companies.

ART purchased the rights to the MXR brand name and will carry the MXR identity through 1984.

#### UHER RE-OPENS U.S. SALES AND MARKETING OFFICE

The new sales, service and marketing office, located in Los Angeles, will be headed by John A. Belgiorno, president, and George A. Rose, VP marketing.

"Uher has re-dedicated itself to the American market," says Rose. "By centralizing sales, marketing, parts and service under one roof, we hope to provide a vastly improved and centralized source for Uher's entire domestic effort." Uher of America will handle both professional and consumer product lines.

The company's address is: Uher of America, 7067 Vineland Ave., North

# SONY PROVIDES GRANT

Hollywood, CA 91605. (818) 764-1120.

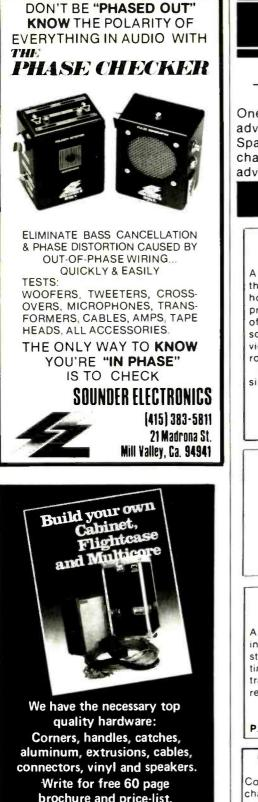
TO SPARS FOR EDUCATIONAL TESTING PROGRAM

The \$55,000 grant to the Society for Professional Audio Recording Studios will be used to establish an educational testing program for aspiring audio technicians. The program, being developed by the Educational Testing Service of Princeton, New Jersey, is intended to help better define job performance standards for audio technicians, and to assist in developing educational curricula.

#### AEG-TELEFUNKEN APPOINTS QUAD EIGHT/WESTREX EXCLUSIVE U.S. DISTRIBUTOR FOR TAPE MACHINE LINE

According to Rudiger Barth, director of sales and marketing for AEG-Telefunken, the appointment of Quad Eight/Westrex represents a change in marketing strategy for the company. "We looked for an organization that was truly dedicated to the professional audio industry," says Barth. "In Quad Eight/Westrex, with its tremendous investment in both analog and digital research and development, as evidenced by their recent product introductions, I feel that we made an excellent decision."

Quad Eight/Westrex now has manufacturing facilities in both Los Angeles and London. "We recently opened a sales office in Nashville, where Dave Purple serves as director of sales, Eastern United States," reports Cam Davis, president. "I feel that our new association with AEG-Telefunken will be of *continued on page 177 –* 



brochure and price-list. Please send 2 \$ for postage.





#### RATES — \$82.00 Per Column Inch — (2¼" × 1")

One-inch minimum, payable in advance. Four inches maximum. Space over four inches will be charged for at regular display advertising rates.

### BOOKS

#### MICROPHONES Second Edition by Martin Clifford

A unique combination of operational theory and specific applications .... how microphones work, how to interpret response, and the characteristics of different types of mikes and accessories ... guidelines and tests are provided for determining what type of microphone is required for various tasks ... technical terms are translated into simple English.

#### \$11.45, Postpald R-e/p Books P.O. Box 2449 Hollywood, CA 90078

HOW TO BUILD A SMALL BUDGET RECORDING STUDIO FROM SCRATCH ... with 12 Tested Designs by F. Alton Everest Soft Cover — 326 Pages \$9.95 Postpaid R-e/p Books P.O. Box 2449 • Hollywood, CA 90078

#### PRACTICAL TECHNIQUES FOR THE RECORDING ENGINEER by Sherman Keene

A comprehensive treatise on working in today's high-technology recording studio ... provides information on setting up for sessions ... microphone and tracking techniques ... keeping the recording hardware in top condition. — \$31.25, Postpaid — R-e/p Books P.O. Box 2449 • Hollywood, CA 90078

#### BUILDING A RECORDING STUDIO by Jeff Cooper

Covers all aspects of studio construction; chapters detailing the principles of acoustics, how acoustics affect recording, how to soundproof a room, the studio environment, and control-room design, construction, and fine tuning ... contains numerous sectional drawings of wall, floor, and acoustic treatments.

— \$31.50, Postpaid — R-e/p Books P.O. Box 2449 • Hollywood, Ca 90078

Please note that overseas book orders should include an additional \$5.00 per book to cover postal costs.

#### FILM SOUND TODAY by Larry Blake

An anthology of articles on film sound orginally published in *R-e/p*. Includes "Mixing Dolby Stereo Film Sound," "The Evolution and Utilization of 70mm Six-Track Sound," plus in-depth looks at production and post-production work on *One From The Heart, Return of the Jedi*, and the digital re-scoring of *Fantasia*. In addition, an update on Dolby Stereo, a bibliography, and an index are included.

— \$10.00, postpald — R-e/p books P.O. Box 2449 • Hollywood, CA 90078

#### MODERN RECORDING TECHNIQUES

by Robert E. Runstein A book that introduces the reader to the equipment, controls, and techniques used in a modern recording studio. Both presently employed and aspiring producers and recording engineers will find coverage of all aspects of their job, including the hardware and operational philosophy of running a complex multitrack session.

#### THE MASTER HANDBOOK OF ACOUSTICS

by F. Alton Everest 353 Pages — Numerous Illustrations A thorough guide to all aspects of acoustic design for recording studios... sound propagation ... air conditioning .... design examples ... provides the essentials to understanding how rooms affect the sound we hear.

- Paperback: \$15.00 -- Hardback: \$21.00 -Including Postage R-e/p Books P.O. Box 2449 • Hollywood, CA
  - 90078

#### ACOUSTIC TECHNIQUES FOR THE HOME AND STUDIO Second Edition by F. Alton Everest

Guidance on creating the best possible sound recording and listening environments. Covers all aspects from the basics of sound transmission to specific design applications for studios ... impact of room proportions ... acoustics in non-rectangular rooms ... controlling noise ... absorption properties of acoustic materials ... and much, much more.

or additional information circle #146

#### THE MICROPHONE HANDBOOK by John Eargle

Detailed chapters covering microphone patterns and sensitivity; condenser microphones technology; proximity and distance effects causes and cures of interference problems; and stereo microphone usage.

256 pages, more than 500 illustrations. \$30.00, Postpaid R-e/p Books P.O. Box 2449 • Hollywood, CA 90078

#### THE RECORDING **STUDIO HANDBOOK** by John M. Woram

An indispensable quide to recording technology and production techniques. It deals with every important aspect of the current state of the recording art

\$41.00, Postpaid R-e/p Books P.O. Box 2449 • Hollywood, CA 90078

#### HANDBOOK OF **MULTICHANNEL RECORDING** by F. Alton Everest

320 pages - 201 illustrations The book that covers it all . . . a comprehensive guide to all facets of multitrack recording ... acoustics . . . construction . . . studio design . . . equipment . . . techniques . . . and much. much more! — Paperback: \$9.95 — R-e/p Books P.O. Box 2449 Hollywood, CA 90078

#### SOUND RECORDING by John Eargle

**JME** Associates "The best book on the technical side of recording . thoroughly recommended." — Studio Sound 355 Pages, illustrated with 232 tables, curves, schematic diagrams, photographs, and cutaway views of equipment. \$21.95 each, Hardbound R-e/p Books P.O. Box 2449 Hollywood, CA 90078

## EMPLOYMENT

#### DISK MASTERING ENGINEER

Metro New York area disk mastering studio seeks top mastering engineer with following. The right individual can expect a substantial increase in salary. All members of our staff know about this ad. Reply in confidence to: R-e/p Dept. D P.O. Box 2449 Hollywood, CA 90078

**\*RELOCATE TO FLORIDA\*** AUDIO DUPLICATION ENGINEER Repair-Modification-Supervision STUDIO: Studer, Ampex, Scully lathe **HIGH-SPEED DUPLICATION:** Electrosound, Gauss, Infonics PRINTING: Apex, Miehle, Heildelberg PACKAGING & LABELING: Weldotron, N.J. Machine, B&Howell MATRIX ROOM:

Audio Matrix

QUALITY ASSURANCE: All areas in the mastering and production of cassettes and records.

**IMMEDIATE POSITION** for an extremely capable individual with at least three years experience. Send detailed resume in confidence to Magnetix Corporation, 770 W. Bay St., Winter Garden, FL 32787. Salary commensurate with your proven abilities and experience. Move to SUNNY Central Florida before the snow flies. Average WINTER temperature is 72.5 degrees!! An Equal Opportunity Employer.

## EQUIPMENT for SALE

#### **CONSOLES FOR SALE**

Neve Custom 8088 MK-II, Necam, in mint, 40/32/40, limiters, options, Neve custom 28/4/28, full patch 4 sends, 4 limit, discrete class-A. See display ad this issue and call for other consoles, tape machines, etc.

TOM SEMMES (615) 292-8130

#### EQUIPMENT FOR SALE

API 3288 console, Harrison 4032C console, EMT140S tube stereo echo plate w/remote, Studer A-80 VU 4-trk, Studer A-80 VU 2-trk, Audicon 26X8 board in 10' walnut console-transformerless, AKG C-24 stereo tube mic. Stein 9' concert grand piano, BTX 4500 Synchronizer, BTX 4600 synchronizer, Dolby M-16, UREI 815 timealign monitors, UREI 813 time-align monitors, Mastering Lab monitors w/604 E's, 3M M79 2-trk, 3M M79 24trk w/ select take II, 3M M79 16-trk head assembly xInt, Studer A-80 VU electronics, Magna-Tech 3-stripe 35mm film recorders, JVC 6600U 3/4" VCR, BTX code generator, 3M sync generator, JVC 1/2" VCR HR7650, TEAC C1 cassette, BE triple cart player 5301B, Neumann M49 tube mic, Neumann U67 tube mic, White 4001 1/3 octave, 3M 79 resolver, Magna-Tech counter 9D. Over 100 more items. Best Offer. BRIAN (213) 461-3717.

FOR SALE 24-track Ampex 1100. New heads. Remote search-to-cue. \$15,000. Call Tom (615) 327-0519



#### Before You Buy Digitai LISTEN

TC-2-DELAY PROCESSOR-STUDIO OR STAGE-Clean: natural sound: Ever 2 full seconds delay: Full 16Kh2 blandwidth

- Simultaneous positive and negative flanging
   Proch controlled flanging and choosing
   Triple tracking through use of second delay output
   Independent control of initial echc and repeat delay
- Real-ime display of delay times is all modes TE-3-PRE-REVERB DIG TAL PROCESSOR-

Studio enhancement of mechanical reverb or stand alore studio quality digital delay • Selectacie delay times in ore millisecond incrementa.

- 20KF2 band width
   20KF2 band width
   30DE dynamic range
   Built in mixing and regeneration wontrols
  - TC-4-BROADCAST DELAY PROCESSOR-
  - State-of-the-art advancement in profamity delays
- 6.8 seconds delay time 15KhZ bandwidth
- 85DC dynamic range Optichal-delay build out card allows last memory dump as well as delay time build-out to allow starting in near real time

- TC-5—INDUSTRIAL PROCESSOR— First delay intended for permanent installation that leatures— 20Ktr2 bandwidth 9 Up to one second delay time

- Expandability for more outputs 900t dynamic range

CALL-800-423-1082 Cost/Quality/Pe formance

COLUMN STREET

#### WITH TIME COUNTER YOUR APPLE II IS A...


• Time Code Reader.

Reads 1/2 to 2X play speed

• Time Code Locked Frequency Generator. Output through Apple II cassette out.

• 10 Point Event Controller.

Output thru Game I O cr frequency change. TIME COUNTER is a software product which will run on Apple II + and Apple IIe. No extrc hardware required.



additional information circle #148

5

θL	ITS	TA	NO	ING	VA	LUES
~ ~					• •	

OUTSTANDING VALUES	
- Consoles -	
1-Neve 8038 38/16/24 relurb. 860 pt. patch _	75K
1-Neve 8108 56/32/56 relurb. nu wood/trim _	I 45K
1-Neve Film Oubbing, filters, graphics (6).	28K
1-Neve 8058 28/16/38 1-Trident A range 40/24/24 mint (rare)	/3K
1 Teldent A range 40/24/24 mint (rare)	95K
1-Trident TSM 40/24/24 refurb.	00K
1-Harrison 4832 Allison 1-Harrison MR-2 48/40/32/32 Allison	000
2-Harrison 3232B. Allison	20K /CA
1 MCI 622 VII 1950 12 para	_ JON/EA
1 MCI 632 VU. JH50, 12 para. 1 MCI 528B. LM full patch, factory rack. B rel.	33K
1-MCI 542C. LM JH50. 8 ret.	50K
1-MCI 556C. LM	758
1-MCL 4284 28/16/28	22K
1-MCI 632, VU, 20 Inputs 1-Quad-Eight Coronado 36/24/24, auto, VU	25%
1-Duad-Eight Coronado 36/24/24, auto VII	35K
1-Soundcraft 38 32/24/24	228
1-Soundcraft 38 32/24/24 1-Soundcraft 1600 24/8/16 full patch (new)	15K
- Tane Machines -	
1-Telefunken M15A, 24T, wired 32 1-MCI JH24/24 LOC III	184
1-MCL IH24/24 LOC III	238
1-MCI JH114, 24T, LOC II	186
1-MCI JH 100, 24 LOC II	16K
I-MCI JH 100, 24 LOC II I-Ampex ATR 102 (new) SPSC, 4 spd. cue spk _	8.5K
1-Amney ATR 104 mint	0.5%
1-Ampex MM1200, 24T, 16T, SPSC VSD refurb. 2-3M M79, 24T, SEL II	25K
2-3M M79, 24T, SEL II	17K/EA
- Processing Equipment -	
Z-11 0CV 3 111 + 12010712C01	8.5K/FA
1-Dolby M24	104
1-Dolby M24H	13K
2-Dolby 361	85K/FA
2-EMT 140 St (Tube)	5.5K/EA
1-Lexicon 224 V2.1	3.5K
1-EMT 240	
- Microphones -	
2-AKG C-12 mint	2 2K /FA
4-Neumann U67 exc.	1.2K /FA
4-Neumann M49	1.5K /FA
4-Neumann M49 2-Neumann SM69 stereo	1.6K/EA
2-Neumann M250 (rare)	2K/EA
OCEAN AUDIO INC. (213) 45 Call for details, or to list equipment for s	4-6043
Call for details, or to list equipment for s	ale
	-





- Frequency response: 20 Hz to 20 kHz ± .5 dB
- .5mv to 6 volt RMS capacity without clipping or distortion

#### •.05% THD

Whirlwind TRSP-1 transformer for signal isolation and splitting with uniform response (single secondary) Whirtwind TRSP-2 transformer for signal

isolation and splitting with uniform response (dual secondary).

Whirlwind TRHL-M transformer for Hi to Lo signal conversions and signal isolation.

The best specs in the business ... for half the price. From The Interface Specialists



#### THE INTERFACE SPECIALISTS

Whirlwind Music, Inc., P.O. Box 1075 Rochester, New York 14603 (716) 663-8820

FOR SALE
SWITCHCRAFT miniature TT patch-
bay all normaled tip-ring-sleeve jacks;
Assembled 19" rack mt. New \$185.
TT PATCHCORDS TT124 2' \$9.50 ea.,
TT 127 4' \$10.50 ea., TT 164 Dual 2',
\$14.50 quantities limited
USED MCI 428 CONSOLE w/produ-
cer's desk. Expanded patchbay, 16 IO
mods + many extras
\$10,750 good condition
AMEK CONSOLES-TAC-Scorpion
16-8-2 less \$5,950 also TAC match-
less, Angela 2500 series.
FOR ALL YOUR PRO AUDIO NEEDS
CSE AUDIO Rochester, New York
(716) 227-7763

#### EQUIPMENT FOR SALE

NEOTEK SERIES III: 28X24 with 16 busses, 6 echo returns, custom "prereturn" submaster fader, extra patch bay, producer's desk, leg set, patch cords, spare parts, exc. cond.; \$25K. White 32-band EQs \$550 ea. E-V Sentry IIIs \$600. (312) 864-4460.



#### For additional information circle #157

United States Postal Service Statement of Ownership, Management and Circulation (Required by 39 U.S.C. 3685)

1. (a) Title of publication RECORDING Engineer/Producer
 (b) Publication No. 33985
 2. Date of filing. December 1983
 3 Frequency of issue Bi-monthly
 (a) No of issues published annually Six
 (b) Annual subscription price \$18.00
 4. Address of known office of publication
 1850 No. Whittey Ave. Hollywood. CA 90028
 5. Address of the headquarters of general business offices of
 the publisher inot priner).

Address of the headquarters of general business offices of the publisher inot printer)
 1850 No. Whitley Ave. Hollywood CA 90028.
 Names and addresses of of Publisher and Editor Publisher. Martin Gallay, 1850 No. Whitley Ave. Hollywood, CA 90028: Editor. Neivin Lambert, 1850 No. Whitley Ave. Hollywood, CA 90028.
 Owner Gallay Communications. Inc. Martin Gallay
 Known bondholders, mortgagees, and other security holders woring or holding, 1 percent or more of total amount of bonds mortgages or other securities: None
 For completion by nonprofit organizations authorized to mail at special rates Section 423.12 DDM only) Not applicable.

ma	il at special rates (Secti Extent and nature of	on 423.12 DDM only	Not applicable
10.	extent and nature t	Average	Actual
		number	number
		CODIES	copies of
		each	single
		issue	issue
		during	nearest
		preced	10
		ing 12	filing
		months	date
Α.	Total No. Copies (net press run)	25.406	29.745
В	Paid Circulation		
	1. Sales through	1.825	1.825
	dealers & carriers.		
	street vendors		
	and counter sales		
	2 Mailsubscriptions	4.401	4.401
С.	Total Paid Circ-	6.226	6.226
	ulation (Sum of		
0	1081 & 1082)		00 330
U.	Free distribution	17.991	22.779
	mail carrier, or other means.		
	samples, compli-		
	mentary and other		
	free conies		
F	free copies Total Distribution	24.217	29.005
	(sum of C and D)		20.000
F.	Copies not	1.189	740
	distributed		
	1. Office use. left-		
	over, unaccounted,		
	spoiled		
	2. Return from	0	0
~	news agents	95 405	34.5 00
6.	TOTAL (Sum of E.	25.406	29.745
	F1 and 2 should equal		
	net press-run		
	shown in A)		

I Certify that the statements made by me above are correct and complete. Martin Gallay. President/Publisher

#### **BAYSHORE RECORDING** Lost our Lease! **EVERYTHING MUST GO!!**

MCI JH-536 console w/everything. The following MCI tape machines: JH-24 w/ AutoLocator III + remote, JH-114 w/ Autolocator II + remote, JH-45 AutoLock, JH-110-4 w/2 track heads. JH-110A-2 + remote. ALSO, 4 Westlake studio monitors, many BGW 500 & 250 power amps. Microphones, Outboard Gear & Test Equipment. 9 ft. Kawai Concert Grand Piano. This equipment has been handled with kid gloves. For a more complete listing and prices call (305) 361-3367.

#### FOR SALE

API console 24/8, EMT 140, Neumann U 47, Dolby 16 rack. Send offers to: TopSonic, Hoylaamontie 5 00380 Helsinki, Finland Or Telex 121069 jpcon sf

#### SELLING ALL AUDIO EQUIPMENT from our two 24-track studios. Includes

Studer A-800-24; Sphere 40X24 Eclipse C; Auditronics 501 (26 in); Stephens 16-24-32 tr. recorder; Microphones; Outboard Gear; dbx; Power amps; 2track recorders; etc. Call for complete Listing with prices. BEE JAY RECORDING STUDIOS (305) 293-1781

#### AMEK CONSOLES

MATCHLESS-SCORPION-ANGELA Also: Revox PR99's, Fostex Pro, AKG, ADA Efx., Symetrix, Klark-Teknik, Micmix, NEI, AB Systems. Used: Tangent Series 16, Scully 280B Servo, AKG 414's & more! ERS Inc. (412) 221-2737 or 221-7025.

#### MISCELLANEOUS


#### INSTRUCTORS — Audio Technology Video Technology, Electronics

Full-time and part-time faculty openings to teach basic and advanced technology at leading proprietary technical institute. Industry experience and/or teaching experience required. Professional, satisfying atmosphere. Dynamic Greenwich Village location. Send resume and salary history to Philip Stein, Director, INSTITUTE OF AUDIO RESEARCH, 64 University Place, New York, NY 10003.

#### REAL TIME

High-quality cassette duplication. Fullservice mastering/sweetening/printing. Dedicated to excellence. Eastern Standard Productions

26 Baxter St. Buffalo, NY 14207 (716) 876-1454



AURATONE'S NEW MODEL T... SHIRTS AURATONE aficionados will take delight in the new Auratone T-shirts. A tasteful black. 4" long Auratone logo is screened on the front left chest panel and on the back, a spectacular four-color process multi-colored airbrush design covering about 12"x12" as in the black/white rendition

pictured. "Recording Monitors For the Real World" is in red letters on a silvery ring With the 5C Super-Sound-Cube" zooming out of the full color illustration of the globe. through the solid silver and black of



the Auratone logo. The high quality  $100^\circ{}_\circ$  cotton shirts come in S, M, L, and XL.

Priced at \$10.00 each. postage-paid. (less in quantities) the shirts are available at participating Auratone Professional Audio Dealers, or directly from: AURATONE. P.O. Box 698, Coronado, CA 92118

## STUDIO for SALE

#### STUDIO FOR SALE:

Excellent opportunity in Dallas! Established 24-track studio, fully equipped, (MCI-JH 24, Neumann U-87s, 5'8" Knape Grand, etc.). Currently in operation. Building low rent. (214)239-8128.

HOUSE W/RECORDING STUDIO FOR SALE: L.A. Malibu area architectdesigned redwood, 3 bedroom, decks, hot tub, canyon views. 500 sq. ft. studio and control room with view windows and air cond. \$298,000. Bernie at (213) 455-3635 or Marty at (213) 652-4830.



- continued from page 173 . .

mutual benefit to both companies." The company also has relocated its intetional headquarters to: 225 Parkside Drive, San Fernando, CA 91340. (818) 898-2341; the Telex number will remain 662446.

#### TELEX PURCHASES ALTEC CORPORATION

Telex Communications, Inc., a wholly owned subsidiary of The Telex Corporation, has reached an agreement in principle with Altec Corporation, whereby it will acquire substantially all of the assets and business of Altec for a purchase price exceeding \$12 million. The purchase price is to be paid principally with cash and the assumption of certain specificed liabilities.

Consummation of the transaction is subject to the execution of a definitive agreement between the parties, the approval of their respective boards of directors, and the confirmation of a plan of reorganization by the U.S. District Court supervising the reorganization of Altec under chapter 11 of the bankruptcy act.

Ansel Kleiman, chairman and CEO of Telex Communications, stated: "This acquisition will complement and broaden our involvement in the field of audio communications to which we are dedicated. We look forward to pursuing this market aggressively in the future."

#### AES CONVENTION/EXHIBITION SCHEDULE; NOW ONE U.S. SHOW PER YEAR

The Governors of the AES have formulated the following Convention/Exhibition policy for the U.S.:

• There will be only one Convention/Exhibition per year;

• The event will be held in the Fall of each year;

• The event will alternate between the East and West Coasts; and

• The event will alternate in location with the SMPTE Convention.

From 1986 the schedule will be: 1986 Fall — West Coast; 1987 Fall — East Coast; 1988 Fall — West Coast; 1989 Fall — East Coast; 1990 Fall — West Coast.

The AES will cancel exhibition space booking for the Spring of these years, and no other exhibition opportunities will be offered in North America by the AES. All exhibitors will be polled annually covering their views on future exhibition policy.

Regarding 1985, the governors report that, taking account of space availability, they considered alternatives of having no West Coast Convention/Exhibition for three years or no East Coast Convention/Exhibition for three years. Neither alternative was considered to be in the long-term interest of either exhibitors or members. It has been decided, therefore, that for 1985 only there would be two Convention/Exhibitions: Spring, Anaheim; and Fall, New York.

• The dates of the AES 78th Convention, to be held at the Disneyland Hotel, Anaheim, California, are Friday, May 3, thru Monday May 6. Milton "Bill" Putnam will serve as chairman emeritus, Dean Austin as convention chairman, Bart Locanthi as papers chairman, and R-e/p's Laurel Cash as workshops programs chairperson.

#### A/T SCHARFF RENTALS INTRODUCES E-MAIL ORDERING SYSTEM

Premiered at the recent AES Convention in New York, A/T Scharff's new service uses the IMC Systems Network to allow clients to order the company's equipment from virtually anywhere around the world via a personal computer.

The system, developed by company president Peter B. Scharff and IMC's Chris Coffin, is the first such system on the IMC Network. Both Scharff and Coffin expect it to be the first of many similar uses of the network.

With the new electronic ordering system, a record producer in London can book equipment for an upcoming session in New York, for example, or a touring band can quickly replace a piece of equipment while out on the road. Not only is the system described as easy and efficient, but IMC's international computer network is said to be less expensive than long-distance or overseas phone calls.


Boasting more than 1,300 users across the U.S., Europe, Australia and Japan, IMC's clientele includes most major rock and roll bands, record companies, producers, film and video companies, production and tour managers, sound and lighting companies, as well as the SPARS membership.

• *R*-*e*/*p* can now be contacted via IMC by EMail to REP-US, IMC 822 — *Editor*.

#### MICROPHONES STOLEN FROM L.A. CITY COLLEGE

The following five microphones recently were stolen from the Los Angeles City College.

• Neumann U-87, s/n 37654 (also,



December 1984 🗆 R-e/p 177

# THIS ISSUE OF R-E/P

	TE
FOLLOWING LIST OF ADVE	
A&R Record Manufacturing Co AB Systems Design, Inc.	77
Advanced Music Systems	27-30 55 56
AKG Acoustics Allen & Heath Brenell Alpha Audio	
Ampex Corporation Aphex Systems, Ltd. Audio Digital Audio Engineering Associates	
Audio Engineering Associates	175
Augio Minetics	
Audio Services	
Audiotec Audio-Technica US Auditronics	
Auratone	
AXE Banner	
Banner Beyer Dynamic Bruel & Kjaer	139
Bryston Camera Mart/Milab	143
Camera Mart/Milab	
Capitol Magnetics Carvin Manufacturing Co.	
Cetec Gauss CMS Digital Rentals	
Connectronics Countryman Associates Crown International	
Crown International	3,137,153
DeltaLab Research	31.33.35
Digital Entertainment Corp.	
Guips Davis Design DeltaLab Research Digital Dispatch Digital Entertainment Corp. DOD Electronics Europa Technologies Everything Audio EM Accountion	
Everything Audio	
FM Acoustics Fostex Friend-Chip Full Compass Systems GML Inc	127-130
Friend-Chip Full Compass Systems	161
GML, Inc. Goldline	13
Hatler	115
Hardy Company Harrison Systems	114
Ibano7	
IMC Systems JBL, Inc.	
Jensen Transformers	24-25
JRF Co. JVC Company of America	45
Klark-Teknik La Salle Music	
LD Systems	
Lexicon, Inc. Linear & Digital Magnetic Reference Labs	172
Magnetic Reference Labs	126
MAKC	
Martin Audio Rents Milab/Camera Mart	
Monster Cable	42-43
Rupert Neve, Inc. Ocean Audio	
Omni Craft, Inc.	177
Orban Associates Otari Corporation	
Peavey Electronics	
Professional Audio Services	157
Quad Light/Westrex	
Rane Corporation	147
Saki Magnetics	iii
Samson Tom Semmes Associates	
Shure Brothers, Inc.	182
Solid State Logic	38-39
Sound Technology	
Soundcraft	
Sounder Electronics	103
Sprague Magnetics, Inc.	
Studer Revox/America	20-21,18
Summit Audio	90
Switchcraft	
TASCAM Division/TEAC Corp	
TOA Electronics	
Trident U.S.A.	141
URSA MAJOR	
Otari Corporation Peavey Electronics Polyline Corp. Professional Audio Services Quad Eight/Westrex RAMSA/Panasonic Rane Corporation ROS Productions Saki Magnetics Samson Tom Semmes Associates Shure Brothers, Inc. Simon Systems Solid State Logic Sound Technology Sound Craft Sounder Electronics Sound Technology Sound Craft Sounder Electronics Sound Tape Labs Studer Revox/America Studio Technologies Studer Revox/America Studio Technologies Studer Revox/America Studio Technologies Summit Audio Switchcraft TAD/Pioneer TASCAM Division/TEAC Corp. Telex Communications TOA Electronics Trident U.S.A. Turbosound, Inc. URSA MAJOR U.S. Audio Valley People Vertigo Recording Services Westlake Audio White Instruments Wireworks	100
Vertigo Recording Services	115
Whirlwind	
White Instruments	
Yamaha	

# News

School Asset #176537).

 Neumann U-87, s/n 37625 (School Asset #176538).

• Sennheiser MD441-U, s/n 019823 (School Asset #176848).

• Electro-Voice RE-20, no s/n (School Asset #83261).

• Electro-Voice RE-20, no s/n (School Asset #83263).

All microphones are engraved "L.A.C.C. Radio-TV-Film Dept."

If any  $R \cdot e/p$  reader comes across these stolen models, please contact Norman E. Cobb, chief engineer, Radio-**TV-Film Department**. Los Angeles City College, 855 North Vermont Ave., Los Angeles, CA 90029. (213) 669-4000.

#### - News Notes -

According to West Coast accounts manager Joni Lyman, U.S. Concord, a company specializing in the leasing of professional audio and video equipment, has moved to a larger facility located at: 303 N. Glenoaks Blvd., Suite #670, Burbank, CA 91502. (818) 841-5050 ... Further emphasizing its committment to sales and service of high technology musical instruments, recording and broadcast systems, and computer interfaces, Leo's Professional Audio, Leo's Music and Leo's Drums have merged to form a single integrated company. The new company will be called Leo's Audio and Music Technologies.

#### - People on the Move -

• A. Franz Witte III has joined the Ampex Magnetic Tape Division as manager of market research and planning, where he will create and implement a series of Division market analysis programs in all areas and, based on the results of these programs, will develop strategic models for future Division growth. Also, Wm. Bruce Pharr has been appointed manager of marketing communications for the Division, with responsibility for developing and implementing a comprehensive marketing communications program for the division's professional audio, video and instrumentation tape lines.

 Lance Korthals has been appointed director of marketing and sales for Lexicon, Inc. Prior to joining the company, Korthals had been director of marketing and sales for dbx, Inc., and has held positions with Altair Corporation, Interactive Systems, Inc., and Head Sound, Inc. • Dan Abelson has been appointed VP of sales and marketing at Turbosound, Inc. Since 1982, Abelson served with the Audio Marketing Group, Limited and was responsible for representing Turbosound products during their introduction into the U.S. pro market. He will be responsible for coordinating U.S. sales activity, in addition to broadening the company's expanding market.

 Bill Raventos has been named microphone product director for Crown International, where he will be responsible for microphone product definition, design input, field evaluations, and working with reps and end users to determine microphone-related needs. He is also planning a series of seminars for dealers and end users on the company's microphone line. For three years Raventos was director of technical

services for Ringling Brothers Barnum & Bailey Circus at their Circus World theme park in central Florida. For 10 years, he was known for his work at Electro-Voice in marketing and new product development of professional microphones and monitor speakers. Later he was responsible for development and marketing of acoustic test equipment at Ivie Electronics for four years.

· Paul Yurt has joined Soundcraft Electronics' New York office. He was formerly with Neve International, London, England, and most recently was employed by Digital Effects Corp., a New York-based computer animation facility. Yurts' responsibilities will include overseeing the technical sales of the company's new TS-24 console. Also joining the New York operation is Phil Wagner, formally an engineer at Soundworks studio. His responsibilities will include local technical sales support on the dealer and consumer levels. In addition, Patty LaMagna, formally of Frontier Booking International of New York, has joined the NYC staff. In addition, Steve Smulian has been named senior technical engineer. Formerly of AVE Systems, Smulian will focus specifically on the Series 4, Series 2400 and TS project.

· Ray Kirchhoefer has joined the Electro-Voice engineering team as engineering project manager/microphones, where he will be responsible for defining and developing new microphone products and product line concepts. Prior to the appointment, Kirchhoefer was a project engineer at Shure Brothers, Inc.

#### **OTARI MTR-12 REVIEW** Late Reply from Peter Butt

I appreciate Mr. Carlstrom's comments. ["Letters," page 6.] The details of the MTR-12/10 bearing dimensions and their corresponding flutter frequencies are valuable service information that can be profitably applied to obtaining peak performance of the MTRs and all other tape transports.

Mr. Carlstrom's speculation disregards the fact that I mentioned that the offending Otari MTR-12 flutter component at 30 ips is observable only in the replay of the flutter test signal; it is not observable during reproduction of the flutter test signal during recording. Flutter observed during direct replay of a flutter signal is commonly used by myself and others to serve as an indication of relative flutter performance while the deck of interest is subjected to minor fine adjustments. During the testing of the MTR-12, I attempted to improve the machine's flutter performance by changing the pinch-roller tension, and other adjustments, with no notable change.

I believe that I was correct in inferring that the wavelength of the 27 Hz flutter component corresponds to an integer multiple of the record/play gap separation, because it could not be observed in record/play conditions. I am indebted to Dale Manquen for this observation.

The instruction manual supplied with the MTR-12 gives no counsel regarding the fine tuning of the deck for optimal performance. As mentioned in the equipment assessment, it would profit the user if such guidance were supplied with greater candor. 

Take One! Or take several. Studer's new A810-TC has established a new standard for stereo audio-for-video production. By placing time code on a center track between standard stereo audio tracks on ¼" tape, the A810 lets you synchronize high quality stereo soundtracks with your VTRs. So you don't need a 4-track recorder using costly ½" tape. Two separate code heads and a microprocessor delay line add up to the best center track SMPTE system on the market.

In all respects, the A810 is the most advanced analog recorder available. With microprocessor control of transport, audio functions, and audio parameter settings. Digital memory storage of audio parameters for two tape formulations. Four speeds. Advanced phase compensation circuits for superior square wave response. Plus a serial interface option for external computer control. The list goes on.

Details on the A810 could fill a 20 page booklet. So we wrote one. Call or write today for your free copy.

STUDER REVOX

Studer Revox America, Inc./1425 Elm Hill Pike/Nashville, TN 37210/(615) 254-5651

A810-TC shown with Studer TLS4000 modular synchronizing system.

10 IC

OR 2 TRACK)

2dB

PECISE



# The world's least conservative profession has maintained one rigid tradition. The SM58.

In an industry that discards electronic products like ice cream wrappers, the SM58 and its close cousin, the SM57, have remained the overwhelming choice of rock, pop, R & B, gospel and jazz vocalists for the last 16 years.

Why?

Simply because there is no sound quite like the SM58 sound. Its punch in live vocal situations, coupled with a distinctive upper midrange presence peak and fixed low-frequency rolloff, give it the trademark quality no other manufacturer can imitate, although others have tried.

And to protect that sonic perfection, the SM58 is extraordinarily tough. Even six-foot drops on hardwood floors won't faze it. Ask any roadie who has used-and abused-one.

Performers the world over favor the weight and balance of the SM58, especially in handheld situations. Even the finish is totally professional—a non-glare grey that looks as great on stage as it does on camera.

The crispness of the closely related SM57 enhances musical instruments the way the SM58 handles vocals. Beautifully.

Musicians are tough to please, but with the world-standard SM58 and SM57, they'll tell you, "when you've got a good thing going, why give it up?"

For more information on the complete line of professional performance microphones, call or write Shure Brothers Inc., 222 Hartrey Ave., Evanston, IL 60204, (312) 866-2553.

THE SOUND OF THE PROFESSIONALS<sup>®</sup>... WORLDWIDE For additional information circle #111