
Sony ASSESS MENT APR-5002 NENTS Page 132

August 1985 Volume 16 - Number 4

PRODUCING AUDIO FOR ■ TAPE ■ RECORDS ■ FILM ■ LIVE PERFORMANCE ■ VIDEO ② BROADCAST







ECLECTIC ENGINEERING — page 30



For years, sloppy tape transportation and handling have made the audio engineer's day much harder than it had to be.

This tormenting state has come to an end with the introduction of Sony's APR-5000 2-track analog recorder, available in a center-track time code version.

The APR-5000's precise handling and numerous advanced features make the audio engineer's day run much smoother. For example, the APR-5000's 16-bit microprocessor manages audio alignment with a precision that's humanly impossible. And the additional 8-bit microprocessor opens the way for extremely sophisticated serial communications. In tandem, they reach a truly unique level of intelligence.

Not only does the APR-5000 do its job well; it does

it consistently. The die-cast deck plate and Sony's longstanding commitment to quality control maintain that the APR-5000 will hardly need time off.

All of which results in a consistent sonic performance that'll stand even the most critical audio professionals on their ears.

corder that transports analog audio to a new fidelity high, contact your nearest Sony office: Eastern Region (201) 368-5000; Southern Region (615) 366-0333; Central Region (312) 773-6000; Western Region (213) 537-4300; Headquarters (201) 930-6145.

> SONY Professional Audio



For additional information circle #1

CLARIFIED SOUND



THE SPIL PROJECTOR FROM DOD



Two very pleasant things happen when you plug the DGT SPII projector into your audio system;

- 1. You hear unsurpassed clarity ... both in indivioual vocals/instruments and in frequency range.
- 2. Hearing fatigue from distortion caused by high volume and excessive high-end EU is practically eliminated

The technical term for the DOD SPII projector is 'psychoacous tic audio processor.' Yes, the SPII is a very sophist cated piece of electronic handliwork. It is not a firster, equalizer or compressor. The SPN's unique circumty is designed to 'chape' sound specifically for the human ear without distortion, without critating sibilence.


Atthough the SPII is the perfect compliment for just about may mixing or recording application it is also ideal for live performance. Used on solo instruments or vocals it will engant a say's starity even the subtlest passage or whispered lyris. It will 'project' the upper reaches of the human hearing spectrum without the necessity of increasing volume. It is a 'purest' audio anymment. It is state of the art. 'It comes only from DOD Electromas



DOD Electronics Corporation, 5639 South Riley Lane - Salt Lake City, Utal 84107 - (801-26-6)

For add tional information circle :

AMEK at Paramount Pictures, Hollywood





Call or write for more information about AMEK's complete line of consoles.

In the US: AMEK CONSOLES, INC. 10815 Burbank Boulevard, North Hollywood, California 91601 Phone (818) 508-9788 • Telex 662526

In Canada: AUDIO CONCEPT

3400 Losch Blvd., Unit 14, St-Hubert, Québec, Canada 33Y 5T6 Phone (514) 445-2662 • Telex 05-268728

In the UK: AMEK SYSTEMS & CONTROLS, LTD.

Islington Mill, James Street, Salford M3 5HW, England

Phone (061) 834-6747 • Telex 668127

- 24 to 48 Outputs
- 4 Band Variable Q Parametric EQ
- Variable Hi Pass/Low Pass Filtering
- & EFX Sends
- VU or 40 segment PPM/VU LED Metering
- Patching to over 1000 points 10 VCA Subgroups
- Solo in place
- Two Line Inputs per channel Differential or Transformer Balancing
- **Full Master Status Switching**
- Automation compatible with MasterMix, Massenburg, Arms, and Optimix

- August 1985 Contents -

Volume 16 - Number 4

— Production Viewpoint —

Making the transition from musician to second engineer, to receiving the big break . . . Daniel Lazerus . . . sliding into the "hot seat" for The Nightfly project with producer Gary Katz, and subsequent sessions with John Denver, Diana Ross, Eddie Murphy, and the original cast album of The Gospel at Colonus.

Interviewed by Ralph Jones

page 30

- Live-Performance Sound -

TOTO WORLD TOUR: SOUND SYSTEM DESIGN BY SCHUBERT SYSTEMS GROUP

A Virtual "Recording Studio on the Road," with two on-stage keyboard mixers and myriad signal processing

by David Scheirman

page 46

- Visual Music Scene -

The Growing Influence of Music Video Production on Today's Recording Studio Industry

by Adrian Zarin

page 62

- Digital Production -

SYNCHRONIZING DIGITAL MASTERING AND MULTITRACK SYSTEMS WITH ANALOG TAPE, FILM AND VIDEO TRANSPORTS

- Digital Transports: Why are they so Different from Analog Machines? an introduction by Rodney Pearson
- Synchronization and Editing Functions of the Studer D820X-2 Digital
- Recorder by David Walstra page 73
- Synchronizing 3M Digital Multitracks with Film and Video Transports by Frank R. Dickinson page 76
- Synchronizing Sony PCM-1610, PCM-3120/3202 and PCM-3324 Digital Systems

by Curtis Chan

• Synchronization of Mitsubishi X-800/850 and X-80 Digital Transports page 83 by Cary Fischer

- The EIAJ-Format Digital Processor Comes of Age: A Review of Available Hardware, Transfer and Editing Systems by David Smith
- Digital Re-Recording and Remix of Vintage Jimi Hendrix Tapes Using 3M DMS and JVC DAS-900

by Joe Gastwirt

page 87

page 78

— Musical Creativity —

SYNTHESIZERS IN THE STUDIO:

New Technology and a New Production Philosophy

by Quint B. Randle

page 92

MIDI Update Report from Summer NAMM Exhibition

by Bobby Nathan

page 101

- The Directory -

Time-Domain Processors and Special Effects Units, including Reverb Systems, Delay Lines, Phasers, Flangers and Pitch Shifters page 116

- Equipment Assessment -

SONY APR-5002 ANALOG TWO-TRACK RECORDER

Reviewed by Peter Butt

page 132

- Departments -

- □ Letters to the Editor page 6
- □ Exposing Audio Mythology, by John H. Roberts page 15
- □ News and Industry Developments page 23
- □ Studio Update page 104 □ Final Stage page 110 □ New Products page 144 □ Classified page 154
- □ Advertiser's Index page 158

- the magazine to exclusively serve the **RECORDING STUDIO and CONCERT SOUND** industries . . . those whose work involves the engineering and production of commercially marketable product for:
 - Records and Tape
 - Film
 - Live Performance
 - Video and Broadcast

 the magazine produced to relate recording ART . . . to recording SCIENCE . . . to recording







Publisher MARTIN GALLAY Editor MEL LAMBERT

Consulting Editors —

ROMAN OLEARCZUK ... Technical Operations **DOUGLAS HOWLAND** . . . Broadcast LARRY BLAKE. Film **DAVID SCHEIRMAN...Live Performance**

Art Director HOLLY FERGUSON Production Editor ROB TUFFLY Advertising Manager LAUREL CASH Advertising/Sales RHONDA KOHLER Business Manager V.L. GAFFNEY

Circulation/Subscription Manager BONI WISH







"RECORDING-Engineer/Producer (ISSN 0034-1673) is published bimonthly for yearly subscription rates detailed below by Gallay Communications, Inc., 1850 Whitley Suite 220, Hollywood, CA 90028. Second-class postage paid at Los Angeles, CA and additional mailing offices POSTMASTER: Send address changes to RECORDING-Engineer/Producer P.O. Box 2449, Hollywood, CA 90078."

United States (Surface Mail) \$24.00 United States (First Class) \$30.00 \$45.00 (Foreign subscriptions payable in U.S. funds

only by bank check or money order.)







RECORDING Engineer/Producer is not responsible for any claim by any person based on the publication by RECORDING Engineer/ Producer of material submitted for publication. Material appearing in RECORDING Engineer/ Producer may not be reproduced without the

written consent of the publisher.







To contact RECORDING-Engineer/Producer Write: P.O Box 2449, Hollywood, CA 90078, Telephone: (213) 467-1111, FAX: (213) 469-0513 IMC EMail: REP-US

News Letters Views

DOLBY STEREO ENCODING TECHNOLOGY

from: Gary Reber, VP Tate Audio Los Angeles, CA

This letter is to call attention to an omission referenced to the June 1985 article by Larry Blake, entitled "Mixing Techniques for Dolby Stereo Film and Video Releases." The Dolby Stereo matrix decoding circuitry utilized in the Dolby Cat. 150 card that converts the two 35mm optical film tracks into four speaker channels, thus completing the encode decode 4-2-4 process, is the Tate System, Tate Audio, the technology company who developed the full-logic directional enhancement matrix decoding circuitry, licensed its proprietary surround stereo technology to Dolby Laboratories in 1977 for exclusive professional motion picture soundtrack production and theatre exhibition.

The Tate System, as configured in the Dolby Cat.150 card is presently in use in the vast majority of the current 6,200 theatres worldwide equipped with Dolby Cinema Processors. It is the Tate System tchnology which has provided the excellent separation and other perfor-

mance attributes of matrix decoding in the Dolby Stereo cinema system.

As of last year. Tate Audio modified its position with respect to Dolby Laboratories and, as such, Dolby Laboratories no longer has an exclusive license with Tate Audio.

Larry Blake replies:

I take issue with Mr. Reber's implication that Tate Audio "developed the fulllogic directional enhancement matrix decoding circuitry" used in Dolby SVA surround sound techniques used since 1977

As stated in my February 1981 R-e/p article titled Mixing Dolby Stereo Film Sound, the first 35mm Dolby Stereo film with surround decoding was A Star Is Born, released in late 1976. All of the Dolby Stereo films released in 1977 and 1978 — including Star Wars. Close Encounters of the Third Kind, Saturday Night Fever, Grease and Superman — were exhibited with the original Cat. 116A. B cinema decoder card employing Sansui QS matrix decoding.

The Cat.150 cinema decoder card using Tate ICs was not in theaters until Spring 1979; again, this was already stated in my 1981 article. As is my

understanding, no theater decoder prior to that time contained Tate ICs.

Therefore. I do not understand how Mr. Reber could possibly state that the "Dolby Stereo matrix decoding circuitry...[is]... the Tate System." since Dolby had licensed stereo motion pictures for over two years prior to their involvement with Tate Audio.

My 1981 article had already outlined the history of the Dolby Stereo, and I thought it more important in June 1985 to concentrate on the practical aspects of mixing for Dolby Stereo release. The only news that I possibly omitted from the new article is that, as stated in Mr. Reber's last sentence. Tate Audio and Dolby Laboratories did indeed recently undergo a change in their business relationship — Dolby is no longer using Tate components in their theater equipment.


CARE AND REPAIR OF THE STUDIO PATCH BAY


from: Ian Eales, chief engineer, Garden Rake Music, and Phil Mendelson, mx Audio Services

One of the most potentially troublesome items in the studio is the patch bay, but it really needn't be if a little maintenance and common sense is applied. Before we blame the patch bay totally, we should point out that most of the problems we see can be attributed instead to the patch cords themselves.

The air of our cities is not the best, to say the least; a multitude of pollutants are present in the air from automobiles and industrial sources. These react with the metal on the patch cords and jacks to form a tough oxide, which degrades the quality of the signal passing through them. What is required is a method to remove the oxide that has built up on the metal. Any cleaner which does this without leaving behind any waxy residue can be used to clean patch cords. A metal polish such as Mother's Mag Polish does a great job. Take a clean, lint-free cloth, put some cleaner on it, and rub the connector tip. With another clean, lint-free cloth, rub the cleaner off and, presto, you have a shiny, betterthan-new connector.

Another quick way to clean patch cords is possible more expensive, but takes much less time and may be more economical if you have a great many to clean. Find a machine shop with a buffing wheel, and ask if you can use it or rent time on it for about a hour. Either use a cleaner like Mother's, or a commercial buffing compound that they probably have at the machine shop. Apply a small amount of compound to the buffing wheel, and then buff the tip of the patch cord. A little practice will





An age old question that can now be answered in literal terms; the people are Showco, the answer is Crown.

Consider the major tour. Each move a major task. Truckload after truckload of sound and lighting equipment must be put up and torn down, more often than not, overnight. In most cases the awesome responsibility for a successful technical performance rests squarely on the shoulders of Showco.

A tour company with a client list that reads like Billboard's Top 100, Showco has been at the forefront of this highly specialized field for years. Their reputation stems from a finely tuned marriage of technology and sweat. We are proud of the many years we have been involved in Showco's efforts and our new Micro-

Tech™ 1000 power amplifier dramatically illustrates the value of this relationship.

Innovative Crown technology shaped by advice from Showco has produced a more powerful, lighter and smaller amplifier ideal for the touring professional. Higher power, less weight and less rack space translate into critically needed efficiency on the road

Currently on tour with the largest system ever designed for indoor arenas, Showco once again relies on the power and dependability of the Crown product. 134 Crown PSA-2s and 28 new Micro-Tech 1000s supply the power -- in excess of 200,000 watts to drive over 16 tons of loudspeakers.

The performance of the new MT-1000 further strengthens the dependability of Crown amplifiers. The only reason Showco has had to touch their new amps is to move them. And move they have, 78 shows in 52 cities without a failure of any kind. Not surprising for a Crown product but unheard of in any product fresh from the assembly line. Months of Showco's heavy duty field testing has established the MT-1000's reliability even before it hit the market.

At your next concert take a look beyond the performers; chances are you will find Showco and the driving force of Crown.

Crown International, Inc., 1718 West Mishawaka Road., Elkhart, Indiana 46517. (219) 294-8000



See the first console specifically built for 64 track digital recording at the New York AES

Designed for the world's largest and most sophisticated recording studios, the SUPERSTAR is a 20-bit analog console with the performance, specifications, and functions necessary for digital recording. The SUPERSTAR is totally modular and totally expandable, and features 64 mixing busses for recording to two 32-track tape recorders.

DESIGNED FOR DIGITAL

Through critical analysis of design, and testing and re-testing of components, the signal path and sound quality of this console is optimized for digital recording. Quad Eight, as a part of the Mitsubishi Pro Audio Group, developed this console as the perfect companion to digital multitracks such as Mitsubishi's new X-850 32-channel recorder.

64 MIXING BUSSES

The SUPERSTAR has 64 mixing busses controlled from a central assign panel and readout. The 72 by 64 output matrix uses logic-controlled summing bus switching, providing 64 instantly selectable output busses. Using its own memory for five complete presets, it also allows automation control via a serial communication port.

COMPUMIX IV AUTOMATION

A 32-bit master processing computer records data on an 80 megabyte Winchester hard disk in real time for unprecedented accuracy in an automation system. This fourth-generation design stores four instantly accessible real time mixes plus eight compressed mixes on the hard disk simultaneously, and transfers compressed mixes to and from floppy disk. A distributed multiprocessing system, Compumix IV has

individual computers handling dedicated functions at different levels of the system architecture.

INTELLIGENT DIGITAL FADER

With its own microprocessor, the IDF can operate standing alone or coupled to the automation system. Using a monolithic direct digital 8-bit encoder/fader and a membrane touch panel inputing the 10-bit internal processor, exact dB values are calculated using 14-bit arithmetic, displayed, and converted to DC using a 12-bit D/A. All functions are at 10 times scanning rate for ½0 frame mute accuracy, and fader smoothing algorithm. There are 16 nested groups, and any module can be assigned master without changing its individual function.

The VCA circuitry is on a separate PC card that plugs onto the main module PC board. Different VCAs may be easily substituted.

PLUG-IN EQUALIZER

Finally, there's a choice! The SUPERSTAR equalizer plugs in on each input module. Normally delivered with a four-band parametric equalizer with variable frequency, bandwidth, and peak/dip level; others are available. Each module also has a variable concentric high pass, low pass filter with individual in/out buttons.

AUTOMATED EQUALIZER

Each channel module has been designed to accept an automated equalizer, making the SUPERSTAR the most advanced console available.

PLUG-IN PREAMPLIFIER

Each module's microphone preamplifier is also of top panel plug-in design. Transformers—or transformerless differential, the choice is yours. And new technology can be instantly added to your console.





MODULE FEATURES

Each module is a dual in-line design with separate channels for recording and monitor/mixdown. Main fader (or VCA), equalizer, filter, auxiliary sends. and line trim can be switched to either channel. Each input module has eight auxiliary sends configured as four monaural and two stereo sends, with panning. They are switchable as pairs to either recording channel or monitor. Monitor/mixdown channel is selectable to two stereo outputs for simultaneously making two different mixes. All output busses are differential balanced with optional transformers. For added overall control, each module has a switch (AGM) which allows it to become an audio sub-master for a group of input modules. A signal presence/ peak dual LED circuit on each module indicates peak overload at microphone preamplifier out, or equalizer out, or fader out. Unique circuitry allows all to

be connected to the indicator with only the peak signal shown, without addition from the other samples.

BAR GRAPH METER

Above each module is a 60-segment LED vertical bar level meter. The metering system is switchable to VU or peak ballistics with changeable electroluminescent scales for each, VCA level indication, or two sets of spectrum analyzers in ½ octave increments.

TOTALLY MODULAR FRAME

The SUPERSTAR console is constructed of individual housing sections of eight modules each. The console is not limited to just a few standard frame sizes, but may be ordered with any number of inputs. Interwiring of console sections and input/output connections is all with shielded plug-in ribbon cable. High quality bantam jacks are on PC boards, arranged module by module, and plug into the mother boards by

shielded ribbon cable. This feature, along with the modular frame, makes this the only truly field-expandable console.

OPTIONAL OVERBRIDGE

An overbridge is available for mounting above the primary meter bridge to house additional accessories.

LIMITER/COMPRESSOR/GATE

This is a plug-in option for the meter overbridge. It is wired directly in-line with each channel, or as a peripheral patchable processor. More than just an accessory to the module, it is a full-function studio-quality leveling amplifier.

AFFORDABLE DIGITAL

The SUPERSTAR costs *less* than other world-class consoles. And a digital package with a Mitsubishi multitrack can save you even more.



MITSUBISHI PRO AUDIO GROUP

DIGITAL ENTERTAINMENT CORPORATION

Headquarters: 225 Parkside Drive, San Fernando, CA 91340 • Phone (818) 898-2341 • Telex 311786

New York: Suite 1530, 555 W. 57th Street, New York, NY 10019 • Phone (212) 713-1600 • Telex 703547

Nashville: 2200 Hillsboro Road, Nashville, TN 37212 • Phone (615) 298-6613

Canada: 363 Adelaide Street E., Toronto, ONT. M5A 1N3 • Phone (416) 865-1899

United Kingdom: 1 Fairway Drive, Greenford, MIDDX UB6 8PW • Phone (01) 578-0957 • Telex 923003

NEVE. SSL. SUPERSTAR. See them all before you decide.

The greatest innovation in audio mixing has just gotten better: Necam 96.



The challenge: Take a technological triumph, Necam II, a computer-assisted audio mixing system, and make it better by making it faster, more informative, more intelligent and loaded with exciting features.

The result: Necam-96

- Incredible speed: Feather-tollh sensitive faders eliminate hundreds of intermediate steps for lightning-fast operation.
- Total Information Color Video Display: Our high-resolution display tells where you are at a glance, including time code. mix names, event times, scene changes and more: all labels, mutes, stores and events can be rapidly changed.

• Unique Intelligent Rollback: With or without updates. The faders move to where they need to be automatically—no PEC/Direct comparison needed. Sophisticated effects build up a snap.

• Smart Keys: Our human-engineered software is the fastest ever developed to eliminate repetitive keystrokes.

• Technological Sophistication: Necam 96 will interface with any synchronizer as master or slave; read SMPTE time code, foot/frame counts, or even tacho pulses.

Take the next step. For further information call Neve at (203) 744-6230 or write:

Demand Neve

RUPERT NEVE INCORPORATED: Earkshire Industrial Park. Bethel. CT 06801 (203) 744-6230 Telex 969638 * 7533 Sunset Blvd., Hollywood, CA 90046 (213) 874-8124 * RUPERT NEVE OF C. NADA. LTD. represented by: Sonotechnique, 2585 Bates, Suite 304, Montreal, P.Q. H3S 1A9 Canada (514) 739-3368 Telex 055-62171 * NEVE ELECTRONICS INTERNATIONAL. LTD. Cambridge House, Me.bourn, Royston, Hertfordshire, SG86AU England Phone (0763) 60776 * RUPELT NEVE EmbH: 6100 Darmstadt Bismarckstrasse II4, West Germany Phone (06151) 81764.

ognd

tell how much compound to apply. When it starts taking too long to clean a connector, apply more compound. With this method you can clean about 100 patch cords in an hour. When done, check to make sure there isn't any excess cleaner on any of the connectors that could recontaminate the patch bay.

Once these steps have been taken, it is likely that most of the patch bay problems will already have disappeared. If problems are still being encountered, then the patch jacks themselves need attention. The environment in a recording studio is very dry, due to heat produced by the equipment and air conditioning. This makes for an environment prone to generating high static particles which, in turn, attracts small airborne particles of dust into the studio. Invariably, some of this dust settles into the patch bay causing the familiar crackling when a patch is made.

Particles of dust in the patch bay can best be removed with high-pressure compressed air. The patch bay should be removed from its mounting and be freely blasted with the compressed air. If phantom powering is employed on the microphone bay, the voltage supply should be turned off to avoid any danger of shorting the supply to ground while removing the bay. After the dust has been removed, a very small amount of contact cleaner, such as Cramolin R2, may be applied and the bay then blasted again to remove any excess Cramolin. If the bay is particulary dirty, it may be necessary to insert patch cards to open the normals to remove the contaminants caught between the points. It must be stressed that only small amounts of Cramolin should be used, and infrequently. Because it is impractical to use Cramolin in bottled form on patch jacks, great care should be taken with the spray, as this often leads to over-use; the use of the R2 (diluted) formulation is acceptable.

One common misconception is that an abrasive is required to remove oxide and contact: the action of inserting the plug wipes contaminants when, in fact, the patch jack with its mating plug is designed as a self-cleaning contact: the action of inserting the plug wipes the contact area. Experience shows that burnishing with an abrasive might show an immediate improvement in performance, but only insofar as it has removed the contaminants. Burnishing can compromise the original compatibility of the mating surfaces. Furthermore, continued burnishing eventu-

COMMUNICATION WITH R-E/P

Readers and advertisers wishing to communicated with the R-e/p offices can now use FAX transmissions, as well as Telex via our IMC EMailbox.

The FAX Number is: (213) 469-0513; our machine will handshake with Group II and Group III equipment.

The ITT Telex Number is: 4900001117 (REP), the message being automatically routed to our IMC EMail ID, REP-US.

ally removes enough metal that proper contact loading is no longer possible; this is especially true with relay contacts with small contact areas. In the case of contacts that have been plated or flashed with a conductive surface, the consequences of burnishing are obvious. One further consequence of burnishing (or using any foreign metal in a jack), is the depositing of a dissimilar metal onto the original contact surface. This is a potentially serious hindrance to the

Editor's Note: R-e/p welcomes short "Hits and Tips" items such as this Technical note from Ian Eales and Phil Mendelson. Send them c/o The Editor to the address given on the Contents page.

passage of audio signals, due to the possible creation of a metal-oxide diode.

It should be noted that most patch bay problems are a result of foreign substances. If steps are taken to prevent these contaminants from entering the bay, problems will be kept to a minimum. For example, a simple plexiglass cover over a horizontal patch bay can make a big difference, especially if smokers put their ash trays nearby.

Again, it must be stated that the patch cord is responsible for the vast majority of problems. If the cleaning process is repeated every three months or so, you will have better sound for years, and the patch bay will last a very long time.



When you work hard to make the very best original tape possible you deserve the very best duplicate. The trouble with most duplicators is that the copies are never as good as the original. With the Sony CCP-13B Duplicating system you get copies virtually indistinguishable from the original — whether your masters are mono or stereo, open reel or cassette.

Only Sony Duplicators offer the unique ferrite and ferrite heads. These remarkable heads not only produce crisper, cleaner, more precise sound, but are guaranteed against wear for two years. Equally unique, only Sony Duplicators are expandable to 43 positions.

But then, with Sony's years of experience in the field of audio, these features are hardly surprising. Contact us for the name of your local authorized dealer.

SONY AV PRODUCTS NATIONAL DISTRIBUTOR Educational electronics corporation 213 NORTH CEDAR • INGLEWOOD, CALIFORNIA 90301 • (213) 671-2636





CHRISTINE McVIE ON FOSTEX

Christine is a singer, songwriter and, of course, a member of Fleetwood Mac.



"As a singer/songwriter,
I hadn't previously known
a lot about recording
techniques and studio
technology. So my
newfound relationship with
my Fostex B-16 will teach
me a most important
"If I record something I'm
really satisfied with, I then
have the option of
transferring tracks to a
24-track machine, and
continuing.

"Not that I'm becoming a studio engineer. Fostex is relatively simple to use; for me, having this equipment at home enables me to produce really superior demos. The sound quality is comparable to many 24-track studios.

dimension of a musician's career — engineering.

FOSTEX PERSONAL MULTITRACK

FOSTEX CORPORATION OF AMERICA 15431 Blackburn Ave., Norwalk, CA 90650 (213) 921-1112 experimenting with ideas quickly, and under my own roof."

"Fostex is wonderful for

Chutson. c





EXPOSING AUDIO MYTHOLOGY

Laying to Rest Some of the Pro-Audio Industry's More Obvious "Old Wives' Tales"

by John H. Roberts

This month we will look into the audible significance of power-supply parameters. In part two, I will move on to consider some more aspects of subjective listening tests.

Just Listen to That Power Supply Will You! . . . Can You?

The majority of respondents to our October 1983 "Golden Ears" questionnaire felt that power supplies could audibly affect the sound quality of signal processing gear. Some others have gone as far as to claim the ability to hear different decoupling capacitors in equipment power supplies.

The principle specification used to describe a given circuit's sensitivity to supply interaction (and this month's "vocabulary word") is PSRR, or Power Supply Rejection Ratio. As you might guess from the word "ratio," PSRR is usually specified in decibels; popular opamps typically specify PSRR in the range of 90 to 100 dB. Discrete circuits can be much better, or much worse, with the simple one-transistor (or one-tube) gain stage having zero dB, or no rejection at all of power-supply interference.

As with other specifications we've discussed in this series, there are subtleties to the correct interpretation of PSRR. To keep this discussion manageable, I would like to limit it to high-performance audio circuits using opening.

The first subtlety to proper interpretation of PSRR is understanding that the number commonly quoted only represents performance at a *spot* frequency of say 60 or 120 Hz. As is true of most opamp characteristics that are improved by negative feedback, the falling openloop gain required for stability will cause a commensurate performance degradation with increasing frequency. I measured a few popular op-amps at 20

PROFESSIONAL MUSIC ANALYSIS

Readers interested in taking advantage of the services of Professional Music Analysis, a company offering evaluation programs for engineers, producers and musicians intending to break into the music business (see: Jim Riordan's article on PMA published on page 32 of the February issue) can reach PMA at the following address:

Professional Music Analysis, 8761 Katella Avenue, Anaheim. CA 92804. (714) 527-4636. Toll free: (800) 328-8660. Contact: Jan Olson or Mike Wachner.

We did not include address details in the February article because, at the time of its preparation, PMA was planning to relocate to new offices in Anaheim — Editor.


kHz, and found PSRRs in the 30 to 60 dB range. It is also worth noting that opamps will often have a different PSRR at their pius and minus power-supply rails; one amplifier that I measured

exhibited a 20-dB difference.

Another subtlety to using PSRR is understanding that the specified rejection is referenced to the input. Therefore, the op-amp's closed-loop gain must be subtracted from the PSRR to reference it to the output signal. For example, an op-amp with 30 dB of PSRR operating at a closed-loop gain of 40 dB will actually boost any signal present on the power supply rail 10 dB!


The final piece of information that is important for putting a consideration of PSRR into perspective is: What kind of signal will be present on the power-supply rails under normal operation? I will further break down this power-supply signal down to two types: power-supply induced; and signal induced.





Sales:

Westlake's sales staff is ready to supply you with up-to-date



Ampex, 3M, MCI/Sony, Otari, Soundcraft, JBL, U.R.E.I., Westlake Audio, Aphex, AKG, Neumann, Sennheiser, Shure, White, Eventide, Lexicon, Crown, BGW, A.D.R., Yamaha, BTX, Valley People, DBX, Bryston, Studer/ReVox and many other professional lines.

Demonstration Facilities:

Unequaled in the industry are Westlake's demonstration facilities—from Audio/Video sweetening to demo production, broadcast to world class studio equipment.

Service:

Before and after the sale, Westlake's technical staff is at work to assure a professional interface of the equipment to your system. Our staff is familiar with all of the various technologies in use today.



Power-supply induced noise would be the ripple in a typical unregulated supply, or the hiss and much lower-level ripple present in a typical regulated supply. The signal-induced component of power-supply noise would be the product of power supply impedance, and changing load current being drawn.

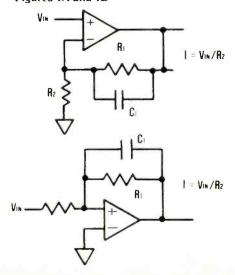
Today, very few high-performance audio circuits use unregulated power supplies, since three-terminal regulators are not very expensive (less than \$1). However, the fact the open-loop gain and thus PSRR is maximum near ripple frequency means that a low closed-loop gain circuit could possibly squeak by without one. It is disappointing to note that some consumer phono pre-amps with their RIAA-dictated 60 dB of closed-loop gain at 60 Hz still use unregulated supplies. No matter how well they are shielded, power-supply ripple will appear in the output.

Inexpensive three-terminal regulators attenuate the ripple an additional 70 dB, making it a non-issue for most op-amp circuits. Since such regulators are based on low-performance op-amp technology, their outputs contain notable wideband noise. This noise and reduced, but still present, ripple can be audible in simple discrete or hybrid circuits that exhibit poor PSRR.

Signal-induced power supply noises are a bit more complex to analyze; they are typically induced by the amplifier delivering current to a load. In some cases driving feedback networks can draw significant current. I have seen several analyses incorrectly blame capacitors used in equalizer or frequency-shaping feedback networks for drawing unlimited charging currents under transient conditions. In all cases the maximum current will be defined and limited by a resistance.

As can bee seen from Figure 1A, the current that must be supplied by the opamp output is a simple function of the input voltage divided by R2. In Figure 1B, the output current will be equal to the input current, which will also equal the input voltage divided by R2. In both cases the current will be completely independent of the value of C1. Where some designers have gotten into trouble

Figures 1A and 1B



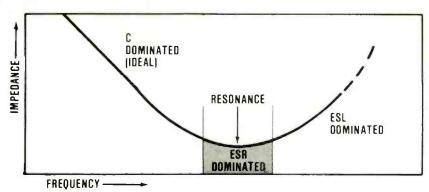


Figure 2: Output impedance of unregulated power supply.

is making R2 too small for the op-amp to drive to appropriate levels.

A case where capacitance can and has caused problems is when it is connected



between an op-amp's output and ground. No designer would (should?) ever do this on purpose, but connecting even several feet of trusty old shielded wire (at 30 pF per foot) has much the same effect. For this reason it is a good practice to use build-out resistors (50 to 500 ohms) in series with cables to decouple this capacitance from the op-amp.

For the sake of perspective, I should note that power-supply interaction is not the dominant consequence of not decoupling your cables. All op-amps have some internal series-output resistance, which will form an RC with the cable capacitance, delaying (phase shifting) the feedback signal. This phase shift eats up valuable stability phase margin (see my April 1984 column), often causing spurious oscillation. ("Gee Beaver, how come it doesn't oscillate on the bench?") In fact, it is not that uncommon to encounter marginal circuits that break into oscillation when the capacitance of a 'scope probe is connected to the output.

We have already determined that opamps have a PSRR that deteriorates with rising frequency. Since an op-amp called on to drive cable capacitance will be pulling more current with rising frequency, let's take a look at how the power supply will perform.

The simple unregulated power supply will have a predominantly capacitive output impedance, falling with increasing frequency until reaching resonance and then rising again. Resonance (this month's second "vocabulary word")

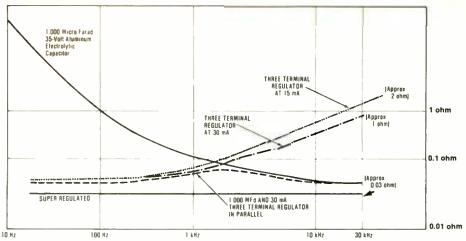


Figure 3: Power supply output impedance variations for single capacitor and threeterminal regulators, separately and in parallel combination.

occurs when the non-ideal resistance and inductance terms (see my February 1984 column) of a capacitor limit its minimum impedance. Beyond resonance, the inductance will dominate for an increasing impedance with rising frequency, as shown in Figure 2.

Many large electrolytic capacitors will reach resonance before 20 kHz, but still have acceptably low impedance over the audio band. (Note: newer capacitors designed for use in HF — 20 to 200 kHz — DC-DC switching regulators have higher resonance frequencies, and lower ESRs).

The output of a regulated supply will have much lower impedance than an

unregulated circuit at low frequencies. However, the popular three-terminal regulators rely upon negative feedback to keep their output impedance low. Use of low-performance op-amp technology within causes output impedance to rise at higher frequency, as shown in Figure 3.

It appears that we have a convergence of several unfavorable trends. A capacitive load such as shielded wire will draw increasing current just as the power supply is less willing to supply it. To make matters worse, op-amp PSRR is also falling. Which explains one of the more common causes of interchannel crosstalk, and explains why it is usually

AT8512 Passive Direct

Box It doesn't just lie there. The AT8512 can take your instrument output, or amp line out, or speaker power, match it for impedance, power and voltage, and send it as a balanced microphone-level signal directly to the mixing board. Paired instrument and speaker jacks permit using both the amp and the direct box at the same time.

The high-grade transformer passes 30 to 20,000 Hz ± 1 dB with less than 1% distortion even at 30 Hz. Clean, clear, with no change in tone quality. A ground lift switch is included to eliminate ground loop hums, and the transformer reduces shock hazard with up to 2500V isolation. All in a heavily-shielded, tough aluminum case barely larger than a pack of cigarettes.

AT8511 Active Direct Box Not all instruments react kindly to a direct feed to a mixing board. Enter the AT8511 Active Direct Box. It balances an unbalanced line, converts it to 600 Ohms and sends it on its way with no change in level or tonal quality. And it doesn't affect the instrument in the slightest. No loading down, no losses of any kind. The heavily-shielded transformer is specially designed to resist saturation, while delivering 20 to 20,000 Hz ± 0.2 dB even with ± 6 dBm input. Power comes from a single 9V transistor battery or external 24-48V phantom power. Parallel inputs permit you to use your amp while also feeding the mixing console direct. The die-cast aluminum case protects your investment. Either way, either one, an Audio-Technica direct box improves your sound on

Either way, either one, an Audio-Technica direct box improves your sound on stage and in the studio. Tuck one or both in your accessory kit today. At your Audio-Technica dealer now.

Anything in... Everything out!

AT8511

AT8512

Two new direct boxes from



(216) 686-2600

much worse at higher frequencies.

A secondary problem caused by rising power-supply impedance is its effect on signal purity (distortion). I had difficulty in reliably measuring distortion caused by inserting even 10-ohm resistors in series with the power leads of a few different op-amps. On the tests I tried, distortion was dominated by the op-amp output stages trying to drive the lower load resistances needed to generate significant voltages at the power rails.

An even more subtle mechanism that I didn't even try to measure (my trusty old test bench only measures distortion products down to -90 dB or so) is the premise that non-linear power-supply impedances or, for that matter, nonlinear loads into linear power-supply impedances will generate non-linear signals on the power-supply rails. This is worth considering, since simple Zener shunt-type power supplies or even threeterminal regulators at low current drain will not be particularily linear. While the whole concept of PSRR predicts that these non-linearities will find their way back into the signal, the relative difference between power-supply and load impedance ensures that they will be very small.

Conclusion: It is my opinion that power-supply design typically will *not* affect sound quality. However, as is often the case, poor design practices can always prove the exception. Also, simple topologies, such as tube designs, can be much more susceptible to power supply irregularities.

Recommendations:

• Use high-performance op-amps and, whenever possible, operate them at low (20 dB or less) closed-loop gains.

• Use adequate capacitance in parallel with three-terminal regulators. A 1,000 microFarad capacitor will usually be enough to ensure less than 0.1 ohm impedance across the audio band.

• If you can, band-limit the signal early on. It is easier to roll-off out-of-bandtransients, than brute force them out of your power supply once they get in there

It should be noted that three-terminal regulators exhibit a lower output impedance as they deliver more current — it is a good idea to pull at least 25 or 30 mA from them. For any reader interested in brute-force solutions, see Reference =1 for a power supply designed around high performance op-amps that delivers less than 0.04 ohms across the audio band with very low noise.

Do You Hear What I Hear?

In past columns I have offered various cautions and criticisms of subjective or uncontrolled listening tests. As a circuit designer I learned long ago that things can sound good or bad for all the wrong reasons. The unreliability of such listening tests was recently driven home to be by an experience I had while wearing my other hat as a designer of audio products.

Our brand-new phono pre-amp was reviewed by two different, lowcirculation (underground?) audio journals. To quote reviewer #1: "Exciting dynamics . . . suddenly returned. The soundstage widened and deepened, and a wealth of musical detail and energy emerged. Particularly remarkable was the clarity of the midrange and sweetness of the high end . . . "

However, the second reviewer had a slightly different opinion: "... The ambience sounds... were muddled and distorted on the test unit, suggesting indistinctness rather than depth... the flute sounded hooded rather than recessed... The dryness of the sound made string instruments sound somewhat wiry... The voices sounded shallow, without body or support. [It] also lacked the ability to handle complex sounds without mushing them together into a composite sound...[and] was unable to

follow a second or third voice or instrument with fidelity." And so on,

I personally bench tested the review unit that was the object of so much scorn, and found it working to spec. The subject of the favorable review hasn't found its way back to the factory yet (funny how that works.)

I do not have a good (printable) explanation for how two presumably skilled listeners can listen to two *identical* units, and draw such diametrically opposed conclusions. This would be funny if it wasn't for the fact that some people out there actually read and believe those reviews!

I have presented this example because it is dramatic. Most of us in this business are routinely called upon to make



Create a room





with a view.

We'd like to open your eyes to the incredible REV-1 digital reverb. Because it gives you unheard-of control over virtually all reverb parameters. And something that has never been

seen in any type of reverb: the capability to "look" at the sound as well as hear it.

The remote unit that controls the nineteen-inch rack-mountable unit has a lighted highresolution LCD display that graphically depicts the results of the adjustments you make.

So getting just the right reverb sound is no longer a question of trial

and error.

The logical grouping of the parameter controls on the remote also makes it easy to create any effect you like. Then store it in any of 60 memories for instant recall.

The remote also contains 9 additional RAMs so you can store programs and carry them with you to use any-

where there's an REV-1.

And there are 30 additional ROMs with factory preset sounds. Many of which can be completely edited (as can the user-programmed sounds) by using the LEDs to tell you the set value or indicate in which direction to move the control so you can easily and precisely match the value of the originally programmed sound.

And the sound itself is far superior to any other digital reverb. The REV-1 uses specially developed Yamaha LSIs to create up to 40 early reflections and up to 99.9 seconds of

> subsequent reverberation. So the effect can be as natural (or unnatural) as

you want it to be.

We could go on about the REV-1. Tell you about its 44.1 kHz sampling rate that provides a full 18 kHz bandwidth to prevent the natural frequency content of the input signal from being degraded.

How it has a dynamic range of more than 90 dB for the delay circuitry and more than 85 dB for

"REVERB TIME" display mode showing difference in reverb time in each of four frequency bands. "MEMORY TITLE" display showing the titles of

EARLY REFLECTION" display mode sharing roa size and relative level and time of discrete reflections.

"REVERB DENSITY" display mode showing level and relative time of subsequent reverberation.

the reverb circuitry.

But why not take a closer look at the REV-1 at your authorized Yamaha Professional Audio Products dealer. Or for a complete brochure, write: Yamaha International Corporation, Professional Products Division, P.O. Box 6600, Buena Park, CA 90622. In Canada, Yamaha Canada Music Ltd., 135 Milner Ave., Scarborough, Ont. M1S 3R1.







If you're reaching for Gold or Platinum, first reach for AGFA PEM 469

Because there's never been a mastering tape like it. Agfa PEM 469 captures your sound perfectly in its complete dynamic range. It's everything you've always wanted. Reach...and you'll succeed...with Agfa PEM 469. The only thing standard is the bias.



- continued from page 19 . . .

important decisions based upon what we hear. How confident are you in your chops? When was the last time you had your hearing checked?

Avoid the trap of getting to comfortable with one listening room, or one sound system. The brain has a funny way of compensating for a system's deficiencies and, before you know it, a flatter system than yours may sound wrong to you. Check out the competition. If their room sounds different than yours, check it out and find our which one is wrong — don't automatically assume that *theirs* is wrong.

I expect my reviewer friends have somwhat different sounding reference systems, and very likely different ideas of what a good sound is. If they were both record producers, one of them would be in trouble (maybe both).

Reading for Extra Credit

As usual, I have referenced a few of my earlier columns for more details on capacitor non-ideal performance, and op-amp/feedback circuit's non-ideal parameters.

Reference #1: The power-supply design is actually part of a phono pre-amp design article entitled "Pre-eminent Pre-amp," published in the #3-85 issue of The Audio Amateur magazine.

News

NEVE'S FUTURE LOOKING POSITIVE FOLLOWING RECENT TAKE-OVER OF PARENT COMPANY

In late-June Neve's parent company, Energy Services & Electronics PLC (ESE) was purchased by the Brammer Group, a diverse multinational company with numerous subsidiaries around the world, However, as predicted by various reports that have appeared in the finacial press during the last several months, Brammer subsequently announced that it plans to sell off Neve Electronic Holdings, Ltd., the group of companies that includes Neve Electronics International, Ltd., Rupert Neve, Inc., Rupert Neve, GmbH.

Earlier this year, ESE was the subject of an unsuccessful takeover bid by Peek Holdings, which failed to secure the necessary majority of approval from ESE stockholders, Peek also intended to sell control of the Neve Group following purchase of its parent company.

According to Barry Roche, president of Rupert Neve, Inc., "Now that Brammer has confirmed its intention to sell the Neve Group — and the number of companies interested in buying us is substantial, including many that are highly visible in the pro-audio industry — our intention following the sale of the Group will be to secure Neve's leading position within the recording and production studio market. The purchase will further assist Neve in continuing its extensive devlopment plans, and supporting the pro-audio industry with

state-of-the-art analog and digital con-

At the end of July, The National Sound Archive, London, was scheduled to take delivery of a Digital Signal Processor (DSP) console that will be used to process analog recordings prior to direct digital re-recording. Future plans call for the addition of a custom designed Sound Restoration System to the DSP, which will be used to remove surface noise from vintage vinyl and cylinder recordings.

Meanwhile, work is progressing on the construction of a full-size DSP console scheduled for installation early next year by West Deutsche Rundfunk, the West German state broadcasting organization, at the new Mozart Center in Cologne, Representatives from WDR paid a visit to the Cambridge, England, factory in mid-July to view the DSP at its 50% build-point, and were reported to be extremely impressed with the digital console's topography and operational flexibility. In addition, Neve recently played host to two separate technical delegations from a leading North American broadcast network, and The Turner Network, Visits to CTS Studios, London, were also arranged, to allow the delegations to gain hands-on experience with the facility's 48-input/32-group DSP console.

Besides success in the digital-console market, sales of Neve analog consoles

"Gauss. The Best Unknown Speakers in The World."

"Most people don't even know Ganss speakers exist." says Jim Martindale, Engineering Manager of Aphex Systems Ltd. "I live with sound at work and at home. At Aphex, we specialize in products that make sound better. So, I'm really critical of sound quality and demand dependability. That's why I like and use Gauss speakers."

"With Gauss, you always know you're getting a professional loudspeaker," Martindale continued, "with XXX (the three letter company), you never know whether the speaker was developed for hi-fi or pro use. The quality just varies all over the place. For my money, Gauss speakers are by far the best speakers I can use." These comments were unsolicited and made by Mr. Martindale who *purchased* the Gauss speakers he uses in an elaborate sound system which supports Cinemascope movies, VHS Hi-Fi video, compact discs, stereo TV and "normal" stereo.

There's a Gauss loudspeaker to fit every professional need from 10" to an 18" that handles 400 watts and a range of high power compression drivers with response to 20 kHz. For information on the entire Gauss line, see your authorized Gauss dealer or write Cetec Gauss, 9130 Glenoaks Boulevard, Sun Valley, CA 91352, (213) 875-1900, Telex: 194-989 CETEC.





For additional information circle #18

News

and automation systems are reported to be very healthy. In excess of \$1.4 million worth of NECAM 96 servo-controlled fader automation systems have been sold in the first six months of this year, Roche says.

"The future of the company's activities in North America is extremely buoyant," Roche added, "Merging with a company that has our type of products in its mainstream of business cannot but help to increase Neve's presence in the pro-audio marketplace. We expect to see continuing and substantial growth in the future."

At press time there was no final word on the purchaser of the Neve Group.

SOUNDCRAFT WINS SEVERAL CONTRACTS FROM BBC

Soundcraft Electronics Limited has secured three separate orders from the British—Broadcasting—Corporation, including a contract to supply the BBC with four consoles that will be used for television applications during the 1986 Commonwealth Games, to be held in Edinburgh. Scotland, next July. The four customized Series 500 consoles will be installed at the purpose-built Broadcast Centre in Edinburgh—currently under construction—for use by both the BBC, as host broadcaster, and ABC

Australia

In addition, the BBC's Bristol Network Production Centre has ordered a customized Series 500 that will be installed at St. George's Church, Bristol for both live broadcasts and recording work.

Finally, the company recently supplied eight, 16-channel Series 200 portable consoles — including flight cases — for use by BBC Radio outside broadcast units—in—London—and—throughout England.

SOLID STATE LOGIC OPENS FAR EAST OFFICE

According to SSL founder and managing director, Colin Sanders, "Our studio and broadcast systems have become very popular in this part of the world, and we forecast considerable additional growth throughout the region, SSL Far East will provide these clients with the kind of technical support and information exchange enjoyed by SSL owners and users in the world's major production centers."

The new Hong Kong office will serve SSL clients in China, Singapore, the Philippines, Malaysia, Indonesia and Thailand, Currently six staff members are based at the new location — all of whom are multi-lingual — operating under the direction of Solid State Logic Far East's managing director, Bingo

Tso, a former Hong Kong-based record


producer for Polydor, EMI and WEA, and who has served as an SSL consultant in the region for the last two years, explains that a primary reason for opening the office is the emerging Chinese recording industry. Three SSL SL4000 E-Series Master Studio Systems were installed at the China Record Company recording studios in Beijing, Guangzhou and Shanghai last year, and a fourth SL4000 console is currently on order by CRC.

Solid State Logic Far East is headquartered at Austin Tower, Suite 301, 22 Austin Avenue, Tsimshatsui, Kowloon, Hong Kong, Telephone: (852-3) 721-2162; FAX: (852-3) 723-5465; Telex: 47580 (SSLFE).

CIRCUIT RESEARCH LABS ACQUIRES ASSETS OF MICMIX

Circuit Research Labs, Inc. has purchased certain assets of MicMix Audio Products, Inc. These assets consist of inventory, patents, licenses, contract rights and business name.

According to Bernard M. Van Benthem, president of CRLI, "This acquisition marks our entry into the professional recording marketplace, an important new market for the Company. Furthermore, we are confident we will be able to develop and market additional new products based upon MicMix's patented audio devices, thus placing us in a much stronger competitive position overall."



is yours with price and performance unequaled

- \$21,500 including pedestal
- 24 buss/24 track monitor
- 26 I/O modules
- 8 dedicated sends and returns
- 2 programmable muting groups
- Selective VU or Peak metering
- 8 groups usable as mono/stereo sub groups
- Separate mike/line gain controls
- 4-band semi-parametric EQ
- Optional TT handwired 192 pt patch bay



619 S. Glenwood Place Burbank, CA 91506 818-843-6320
The company that grows with you

CATCH SIGHT OF A MATCHLESS FROM YOUR AMEK DEALER AT OUR NEW LOCATION

61 Circuit Research manufactures and markets electronic audio-processing and signal-generating equipment used to enhance the quality and range of broadcast signals transmitted by radio and television stations in the U.S. and abroad.

GOTHAM AUDIO CORPORATION PURCHASED BY GROUP HEADED BY RUSSELL O. HAMM

Stephen F. Temmer, company founder and president has announced the sale of Gotham's business and name to a group of investors headed by Russell O. Hamm, long-time VP. The transaction, which involved an undisclosed amount of money, was effective April 1, 1985.

Temmer will retain ownership of the Gotham Building in New York: Quantum Audio Labs. Inc.; a substantial interest in Gotham A.G., of Regensdorf, Switzerland; and Thorens-Franz AG of Wettingen. Switzerland, manufacturers of Thorens turntables.

Russell O. Hamm, president of the new company, which retains the Gotham name, has announced several immediate changes to bolster the company's relationship with customers and suppliers. While product lines from Neumann, EMT, NTP and Klein & Hummel will continue to be the foundation of Gotham's business. Hamm states that he will step up sales and promotional activities in an effort to reach a broader customer base. "We plan to maintain a higher profile in the future. not only making more people aware of the high quality products coming out of Europe but particularly to make them aware that these products are affordable.

Jerry Graham has returned to Gotham as eastern sales manager after an absence of several years, and has been working with Hamm on a new EMT dealer program. Juergen Wahl, Gotham's newly appointed west coast sales manager, has just returned from an intensive training seminar with Neumann engineers in Berlin, Juergen has also re-opened the Los Angeles office, which was closed when Hugh Allen, Jr. retired more than a year ago.

- NEWS NOTES -

• Nine pro-audio manufacturers have donated the use of nearly \$200,000 in equipment to the ASSOCIATION FOR MULTI-IMAGE INTERNATIONAL (AMI) to provide sound for its festival to be held in Dallas. Texas. August 12 thru 17, 1985. The contributing companies include OTARI CORPORATION, QSC AUDIO PRODUCTS, APHEX, COMMUNITY LIGHT & SOUND, PRO CO, SOUNDCRAFT ELEC-TRONICS, WHITE INSTRUMENTS, AUDIO-TECHNICA U.S. and TECHNICAL PROJECTS. This year's festival marks the fifth year of an on-going effort to raise the audio sights of multi-image producers and staging companies. In addition to the equip-

"With the 6120 I have control over my quality"

Dameon Higgins founded Deta Sounds and Video in 1976 after 10 years in broadcasting. This radio experience and his uncompromishing audio standards quickly established Delta as a very successful recording studio and entertainment sound service in the Orange County/LA area. Although the company specialized in supplying complete custom sound programs and systems for school dance DJs and Discos, it wasn't long before Dameon found himself turning down a lot of tape duplicating requests. The high quantities were not practical for "real time" duplicating, and the jobs that he "farmed out" to high speed duplicating companies often came back to hurt his image.


Eventually, because of missed profit opportunities and a frustrating lack of control over

quality, Dameon decided to install his own high speed duplicating equipment. He tooked carefully at every product on the market and finally selected the Telex 6120, seven slave, 1/2 track cassette-to-cassette model. He knows that he can add on to his system as his business grows, but for now his 6120 can copy up to 280 C-30s in one hour, and is easily operated by one non-technical employee because of its compact size, single button operation, lammed or short tape warning lights and automatic master rewind. Dameon hasn't regretted his decision for one moment because he now has a thriving additional business of duplicating voice and DJ audition tapes, seminars and syndicated radio programs. Now he reports a zero reject rate and his quality image is under his control where it belongs

For over twenty years now, Telex has been the choice of those who, like Dameon Higglins, are fussy about the quality of their duplicate tapes. To learn more about what the 6120 can do for you, write to Telex Communications, Inc., 9600 Aldrich Avenue South, Minneapolis, MN 55420. We'll send you complete specifications and production capabilities.

For quick information, call Toll Free 800-828-6107 or in Minnesota call (612) 887-5531.





ment donations, the SOCIETY OF PROFESSIONAL RECORDING STUDIOS (SPARS) will conduct two seminars concerning planning, budgeting and producing original music tracks for multi-image shows. According to Emory Straus of White Instruments. great improvements have been made in the production and reproduction quality of multi-image audio since the project began four years ago.

KBA ENTERPRISES and FLANNERS PRO AUDIO has announced the 1985 CHICAGO MUSIC EXPO, to be held at the Hotel Continental. Chicago. September 20 thru 22. Planned as the largest consumer music show in the Midwest. Expo '85 will feature exhibits, talent showcases, seminars and an industry awards banquet. The exhibits, sponsored by Flanners. will feature the latest in pro-audio equipment and musical instruments, all of which will be available to the pulic for sale at the show. Expo organizers say that currently there is no other show that allows manufacturers to "come into such direct, positive contact with their customers." The seminar program comprises panels of regional and national experts that will address such subjects as Producing Music Videos. Direct Marketing Techniques for Independent Records. Music for Jingles, and

Recording Studio Management, Further details of Expo '85 are available from KBA Enterprises, Inc. 110 Schiller Street, Elmhurst, IL 60126, (312)

 AUDIO INTERVISUAL DESIGN. the LA-based pro-audio equipment systems company, has been appointed Southern California dealer for the new Model 833 Studio Reference Monitor from MEYER SOUND LABORA-

STOP PRESS: ATC to Distribute Telefunken Products in North America

Ranier Zopfy, sales manager of AEG Telefunken Corporation, has announced that ATC will import and distribute the Telefunken line of tape machines and products throughout North America.

'AEG has made a long-term commitment to this market." Zopfy says. "We have developed audio recorders designed specifically to meet the needs of the market, and have maintained our own personal commitment to manufacturing only the finest equipment that German engineering can design. We have already committed to the large inventory and technicians necessary to support a market as large as the United States. We will be naming our East and West Coast representatives shortly. and establishing regional inventories and service. By importing and distributing our own equipment, we are now very competitively

The new company address is: AEG Telefunken Corporation, Route 22. Oor Drive, Sommerville, NJ 08876; (201) 722-9800.

TORIES. According to AID president. Rick Plushner, "The design of the 833] is perfect for professional studios, especially in close-field monitoring applications, which also makes it the ideal speaker in the smaller, privately-owned studio. The Meyer speaker produces maximum linearity at both high and low levels, and has a degree of accuracy and realism that is phenomenal." In addition to the 833, AID is marketing the Meyer Model 834 subwoofer and CP-10 Complementary Phase stereo 10band parametric system equalizer.

• To expand system production to meet increased demand. EASTERN ACOUSTIC WORKS has added 2,500 square feet of assembly space at its Framingham, MA, location, Along with the increase in space. EAW has remodelled all assembly facilities to create separate production areas for small systems - MS30 thru FR-153 - and larger systems - FR22 thru KF550. In August. the company's Customer Service will become a separate department with new personnel to improve turn-around time

• THE WESTWOOD ONE RADIO NETWORKS has acquired STAR-FLEET COMMUNICATIONS, one of the nation's leading producers of live radio concert programming. Following the acquisition. Sam Kooper, founder and president of Starfleet, and now serving as Westwood One's director of

continued on page 157 -

IS YOUR EDUCATION COMPLETE?

 $\mathbf{C} \sim \mathbf{duce}$ (e-di \bar{u} -s), v. To lead sound engineers astray from habitual use of microphones, stands and isolation booths. To include commitment to studio quality sound with maximum separation at a cost effective price. To persuade abandonment of setting-up problems and clutter in the studio or on stage, by attractive thing or quality.

C~duceable (c-diū-sāb't), a. Drums. Congas, Bongos, Timbales etc., Acoustic Guitar, Mandolin, Lute, Balalaika, Violin, 'Cello, Double Bass, Harp, Banjo, Piano, Harpsichord, Celeste. Dulcimer, Zither, Speaker Enclosures, Solid Electric Guitars et cetera.

C~ducees (c-diūsī·s), n. Many prominent musicians in all aspects of the music industry (i.e. jazz, folk, country, classical or rock). As in Chick Corea, The Gatlin Brothers, Chrystal Gayle, Mahavishnu Orchestra, Toto, Mobile Studio, Abbey Road Studio, Sidney Opera House, Resorts International, Texas Hall Of Fame, Oberlin College of Music, English, Dutch, German, Swiss and Danish Radio, B.B.C. T.V.,

C~ducer (e-diū-sə1). n. Studio quality contact microphones.



C-TAPE DEVELOPMENTS LIMITEDP.O. Box 1069. Palatine. IL 60078
(800) 562-5872 or (312) 359-9240 Telex: 280502



It's no secret that the "EMT sound" is a key ingredient of many hit records. It's been that way for over 25 years.

Our very first unit, the 140, is *still* used by major studios. And the sound of our big digital units, the 250 and 251, is legendary.

Now EMT introduces their new concept of digital reverb—the EMT 252. It offers *more* programs and features than the 250 and 251. Here's what we mean...

EMT-FRANZ
Postfach 1520. D-7630 Lahr
Telex 754319

- ☐ Functionally clear, easy to operate control panel.
- ☐ Non volatile storage for 128 groups of parameter settings.
- □ Noiseless recall and sequencing of settings during audio programs.
- ☐ 40nS digital processor speed coupled with 16 bit A/D converters yields 15kHz bandwidth and full dynamic range.
- ☐ The original EMT 250 reverb program for superb sound at short decay settings.
- ☐ The EMT 252 linear reverb program for perfectly natural sound at longer decays.
- Chorusing, delay, echo loops, doppler reverb, and non-linear reverb programs.

For additional information circle #69

The affordable 252: The superb EMT sound will not surprise you...the price will!

Call today for a complete information package. 1(800)437-8272.

GOTHAM

AUDIO CORPORATION


741 Washington Street New York, NY 10014 Telephone 212 741-7411 Telex 236779 West Coast Office 818 785-2211



To discover the heights you can reach with a DN780 Digital Reverberator/Processor contact your local dealer or Keith Worsley at Klark Teknik Electronics Inc., 262a Eastern Parkway, Farmingdale, N.Y. 11735, USA.

Telephone East Coast (516) 249 3660. West Coast (415) 482 1800.

Omnimedial Corporation Ltd., 9653 Côtedel lesse (Dorval, Québec H9P1A3. Canada Telephone (514) 6369971.



Few engineer producers are fortunate enough to experience the kind of meteoric rise that has marked the career of Daniel Lazerus. Originally a drummer and keyboard player for a number of small bands, the native Californian drifted to the other side of the glass in 1977. During five years as a second engineer — first at the Wally Heider Hollywood facility, then at The Village Recorder — Lazerus got his training on album projects for Stevie Wonder (Musiquarium, Part I), Tom Waits (Foreign Affair), the Rolling Stones (Emotional Rescue), and Fleetwood Mac (Fleetwood Mac Live), as well as two soundtrack albums (The Wiz and Grease). The big break came, however, when Lazerus was seconding for Roger Nichols on the Eye to Eye album project with producer Gary Katz: when Nichols' schedule forced him to leave in mid-project, Lazerus stepped in to take over as principal recordist, and complete the album. Subsequently hired to record Donald Fagen's The Nightfly. Lazerus promptly earned himself a 1983 Grammy nomination as Best Engineer for his work on the Fagen project.

As one might expect, the succeeding three years have been very busy for Daniel Lazerus. His engineering credits now include projects for John Denver (Seasons of the Heart and Dreamland Express), Diana Ross (Ross). Jean-Michel Jarre (Zoolook). Eddie Murphy's debut musical album (How Could It Be?), and "The Finer Things" from the King of Comedy soundtrack album. His production credits span work with Joe Cocker (Civilized Man), the original cast album of The Gospel At Colonus, and "5 Minutes/Bonzo Goes to Washington" (a rap-street dance single with Jerry Harrison of the Talking Heads).

When we caught up with the busy young engineer, he was tracking basics with producer Gary Katz at LA's The Village Recorder for an album project with Rosie Vela.

Daniel Lazerus Interviewed by Ralph Jones

R-e/p (Ralph Jones): In looking at your biography, I'm struck by the variety of artists you've worked with — from Joe Cocker to Diana Ross. John Denver to Donald Fagen. I assume that such a broad range of music would imply a similarly broad range of engineering and production styles. How do you accommodate such differences?

Daniel Lazerus: Basically, it just comes down to relating to the individual artist - genuinely understanding what they really desire. Take, for instance, an artist like John Denver: he could be recorded and produced with drum machines, MIDI-interfaced keyboards, and so on, but it wouldn't be what he's about. By the same token, you cannot record him in the way that he's been recorded before, because that's not what people are listening to these days. So, what's needed is a creative and sensitive balance, and it often comes from an engineering standpoint: how you can "stretch" the sounds. The album that I did with John [Dreamland Express], which really is marvellous, has a lot of interesting sounds: some strong and unusual drums, and interesting guitar parts.

It's about balance. You can only go so far - you can't be obvious, but you need to be new and strong. One thing that helps me to achieve that balance is that I'm extremely inquisitive and experimental. When I'm handling a basic tracking date, I'll try and use a different miking configuration than I've used before - if only to continue to test myself and be sure that I'm not just relying on something that has worked before. Both with other producers, and when I'm working in a production capacity myself, I've been able to experiment and yet maintain a sense of the artist's integrity - of course, that's the ultimate aspect of any production.

R-e/p(Ralph Jones): There must be a set of basic principles that guide your

THE PEAVEY CELEBRITY SERIES Designed to have everything ... except competition.

At Peacey Electronics we're dedicated to our commitment to design and manufacture high performance products at realistic prices. We've underlined that philosophy with our Celebrity Series line of microphones.

The Celebrity Series feature large

diameter diaphragm/voice coil structures for increased sensitivity with the ability to handle high sound pressure levels. These higher output levels allow for significantly less mixer gain and are a tremendous aid in maintaining good signal-to-noise ratios.

Perhaps the most important characteristic of any performing microphone is reliability. The design of our cartridge/shock mount system increases ruggedness as well as isolation capability to insure longterm performance under severe field conditions.

Our microphone screen utilizes extremely heavy gauge wire that has been "junction locked". Once the screen is formed, we do not stop there. The heavy wire streen is "fired" in an oven after forming, thus causing the plated wire to "fuse" at all


interconnecting points. The result is cn unbelievably durable "brazed" wire windscreen that will hold together under the most severe abuse. After the ball windscreen is formed, brazed and coated, a precision vrethane foam pop filter is fitted to minimize the undesirable proximity effects. This special acoustically transparent foam protects the entire sound system by breaking up explosive high SPL pressure waves created by close vocals or close miking percussion instruments. For those applications requiring even more acoustic screen from wind noise, etc., Peavey offers special external colored wind noise filters that slip over the screen and internal pop filter.

While outwardly, the appearance of the Celebrity Series is somewhat conventional, the aspect of "feel" has been given heavy emphasis since our experience has shown that performers prefer a unit that not only sounds right and looks right, but must also have a comfortable balance, weight, and overall tactile characteristics.

Special "humbucking" coils (models CD-30" & HD-40") have been assigned into the microphone element that effectively counterbalance cny hum that might be picked up from external sources. Performers who play clubs where hum from light dimmer switches or other sources are a problem can appreciate this unique feature.

We invite comparison of our Celebrity Series with other cardioid microphones. You'll see why we feel that in terms of performance, features, and price, there is no competition.

August 1985 □ R-c p 31



For additional information circle #23

We give you the kind of information about professional audio products you won't find in the brochures.



Hands-on experience. First-hand information. Our sales staff does more than quote brochures. Every one of us has extensive hands-on experience with the equipment we sell. And even with equipment we do not sell. We can answer your questions about the differences and provide you with comparison information you can get nowhere else.













More Professional Brands

We sell more brands of professional consoles and tape machines than any other dealer in the western United States.

Call us for a list of the more than 200 brands of professional audio equipment we sell.

Equipment Sales Factory-Trained Service Technicians Studio Design



16055 Ventura Blvd., Suite 1001 Encino, California 91436 Phone (818) 995-4175 or (213) 276-1414

Daniel Lazerus

experiments, besides your own desire to try out something new. After all, the technique has to be appropriate to the material that you're recording. Are you guided in any sense by the artist's past work?

Daniel Lazerus: For me, it's an extremely instinctive process: although I'm certainly aware of the artist's recording history, I don't actually think about it a lot, because what's important is not the past, but the moment in which we're working. Usually, I'll spend time listening to demos before we begin tracking basics, and really get a sense of the project. Then, I spend a lot of time diagramming the miking concepts that I'd like to try: basically, I have those things set up beforehand.

R-e p (Ralph Jones): Do you tend to be influenced by the sonics of the demo, or do you listen more for song values, and then try to create new sonics to enhance those values?

Daniel Lazerus: I definitely would like to create new sonics. But, these days, demos are so sophisticated that they often can serve as an incredibly accurate guideline to the way that a song is to be recorded. I'm even impressed by the quality of Portastudio song demos that I hear these days — really, I'm serious — recorded, for example, by someone who lives in a one-room apartment in Manhattan, plays all the parts, and also sings.

One musician like that is Joy Askew, a very different and talented keyboard player who works with Laurie Anderson. Joy gave me some amazing demos, made when she was living in a very small space. She had a mike mounted in a bookcase, and she would walk back into the kitchen to sing, so that she got this kind of "echo-y" kitchen sound. In general, there hasn't been a lot of rearranging involved when we work from demos, but certainly I work to make the sonics much more sophisticated. Even if it's a very live, raw sound that we're after, I try to stretch that to make it more live, more raw. After all, the artist put that demo together to represent what they heard. It's their song — it's what they want. If you can expand on that, then that's a good thing to try for.

R-e p: Given your emphasis on experimentation, I would bet that you sometimes are frustrated by budgetary limitations. After all, recording time in the



studios that you've been working in isn't all that cheap!

DL: Sometimes it's a bit of a fight: usually, you can only get so experimental in the time you're given. Even so, I try to experiment as much as I can, Jean Michel Jarre's new album, Zoolook, was a great opportunity to be experimental. just because of the nature of his artistry. I used things like [Crown] PZM mikes on glass baffles that were about eight feet high and four feet wide. Laurie Anderson performed on the album, and I recorded her inbetween three baffles with PZMs on each baffle — it really worked out great. I used the same technique to record Yogi Horton, who played drums, and was able to capture some very "microscopic" drumming sounds. The toms, particularly, worked out very well with these glass baffles around them holding PZMs.

R-e p: Your biography says that you "designed" the New York sessions for Jean-Michel Jarre's Zoolook album. That term intrigues me. What does it mean?

DL: It is a very juicy term, isn't it? "Designed" — it sounds like inventing tofutti or something! Well, Jean-Michel had never done a studio album with musicians: he's primarily an instrumentalist. He has had huge, wonderfulsounding albums with widespread success in Europe and elsewhere, but everything has been keyboardoriented. He was a fan of The Nightfly, which won the Grand Prix du Disque in France — the top album award — for that year. So he looked me up when I was in New York, and we met and talked about the project, which was going to utilize real musicians — not just his machines. It was quite a risk for him. "Designed" simply means that here was someone in France who had some ideas; I was in the U.S., and I helped him realize them. But I also had some ideas of my own: I thought of using Adrian Belew and Yogi Horton. I put the session together while he was in France, and it really fell together beautifully.

R-e/p: You've worked in a number of studios, both here in L.A. and in New York. Presumably, each studio has different characteristics — a different room, console, monitors, tape machines. How do you cope with the differences among facilities, and still maintain some kind of continuity in your work? **DL**: That's a difficulty that every independent engineer faces. It's a matter of knowing what you want, and being able to understand a room quickly. Most engineers grew up seconding, and getting to know certain rooms. It's a big step when you begin engineering on your own and start working in a lot of different studios, yet still want to have a central kind of sound - a "heartbeat."

I think that I've been able to keep a "center" about most of the records that I've done, even while working in very different studios. It isn't always easy, and sometimes I'm not so sure that there hasn't been something lost in trying to keep that center. Maybe I didn't know how to simply cut loose, because I was driving towards a sound that I wanted, and didn't always understand what the room was offering.

It's certainly much more comfortable to have a room that you know and love. But if you are in a situation where you've agreed to work on a particular project in a particular studio, there's really no excuse for complaining: it's a matter of seeing what the room is and dealing with it, even if it's just a shoebox. Obviously, the optimum situation for any engineer or engineer/producer would be a room that they know to be consistent; one that they can experiment with and stretch themselves a little further. It's difficult to go into radically different rooms, but it's also a real test of your capabilities, and I enjoy the challenge. And there's a way to have continuity, also.

R-e/p: What do you look for when you first go into a new studio?

DL: Initially, I think about how the drums will sound. Drums are your foundation: that's really the *basis* on which everything's going to be structured. If a room seems inappropriate for drums, I won't cut them there.

R-e/p: What do you look for to get a good drum sound?

DL: An ability to have a strong, close,

If it's a very live, raw sound that we're after, I try to stretch that to make it *more* live, *more* raw. After all, the artists put that demo together to represent what they heard. It's their song — it's what they want.

If you can expand on that, then that's a good thing to try for.

ANNOTATED DISCOGRAPHY

An Inside View to Track Production: A Conversation with Engineer Daniel Lazerus

By way of an introduction, Daniel Lazerus played for *R-e/p* a variety of recordings, drawn from past and recent projects, that he considered representative of his best mixing and engineering techniques. During the listening session, Lazerus offered comments on aspects of each selection:

John Denver — title track from Dreamland Express album.

"This may give you an idea of the change that we perpetrated, compared to John's previous recordings. We did this album in a very short period of time: we cut 16 tracks in three days, and mixed very quickly. Even so, we spent some time dealing with the kick drum and snare on this cut, because they were somewhat difficult to record. The drums were played with brushes, and the kick drum was played very lightly to draw out a semi-contemporary sound.

"I miked the kick with a Sennheiser MD-421 placed about midway inside the body of the drum, and added some damping on the head. Then I processed it through a couple of stages of API EQ, and I used a dbx limiter to keep it consistent — because it was just being tapped. Quite honestly, it was a real obstacle, because it was being hit so lightly: I had to work to get it to be linear, and balanced in the track.

"The compression helped to draw it into the line. Then, using a couple stages of good quality, older EQ, I lost quite a lot in the region around 350 Hz; that makes an interesting kind of 'black hole' in the kick sound, though it's still got the lower-end. I also like to add two to four dB at 50 or 60 Hz: I like to have that 'ultra-low-end' cranked a bit, since I know that they're going to roll off some in the mastering, anyway. Of course, EQ won't do much if you don't have the proper drum set or a good mike position. So, during the recording session, I was constantly running out and adjusting the mike an inch to the right or left from where it was, tweaking the positioning to get the best sound.

"The snare was played with a brush, and miked with a Shure SM57 going through a couple of different EQ stages — an API and a Pultec — which I used to draw out the qualities that seemed best for the track. What I'll say about the snare here is that it lacks as much of the hi-hat as possible, while still retaining a good snare sound. I really count on proper miking technique to isolate the snare: I detest gating tracks, because I hate to commit to gating in the tracking stage, and then have to deal with it in the final mix."

John Denver: "Gimme Your Love Forever" from Dreamland Express

"This album was an interesting challenge for me, because we were working on an old console, and had no computer assistance; all these mixes were entirely manual. This song, in particular, was challenging because it is a fairly complex arrangement: the band was supplemented with a full horn section, with Paulinho da Costa on percussion. Initially, Paulinho played only the conga track; then I thought that it might be great to have timbales and a whistle — because the song has a Brazilian feel to it — so he added those parts in the overdub stage."

We were particularly struck by a background vocal breakdown that occurs at the end of the tune. How did that come about, we queried?

"That was actually my idea. It seemed that, at that point in the song, there was an awkward feel to the timing and phrasing of the track. So I decided that, in order to improve

Daniel Lazerus at the SSL 4000 console, Amigo Studios, North Hollywood.



Daniel Lazerus

tight drum sound, and a live sound as well.

R-e/p: How do you tell whether a room is capable of delivering that kind of live sound?

DL: It usually seems to depend on the size of the room, although I've been surprised - I've been in situations where I've been able to get strong drum sounds from pretty small, boxey rooms. But I tend to like a larger room. In the Village Recorder [Los Angeles], for example, Studio D has a walk-in echo chamber. It's a great room that was developed during the recording of the Fleetwood Mac Tusk album. To be honest, I'm not certain why it works or what the design is, but it's an incredible live chamber that you can set drums in front of, and do some interesting kinds of miking. A very large room like that allows the opportunity to do a lot with basic drum tracks. It allows you to cut the basic drums strong - I mean, those have to be pure - but also to think of recording live-sounding tracks.


R-e/p: Another thing that must be a concern when moving from one studio to another is the whole question of different monitoring systems and "house curves": the interaction between the monitors and the control room. How do you maintain any degree of trust in the result, when these aspects can vary so widely?

DL: When I did The Nightfly with Donald Fagen, I became familiar with David Visonik 9000 speakers, Donald. Walter [Becker] and Gary Katz had been mixing on the 9000s, and I really fell in love with the speakers. For every single album, and every studio in which I've worked, I've taken those speakers with me. They're marvellous monitors: they're what Aja, Goucho, and The Nightfly were mixed on. The 9000s have a bump around 60 cycles but, once you understand that, they're "home"; you're taking "home" with you wherever you go, and I think that's really important. I think the Visoniks are a fabulous "heartbeat" - a great center monitoring system.

R-e/p: This "bump" at 60 — do you find yourself tending to compensate in some way for that, or do you just take them as being representative of an average "real-world" consumer speaker?

DL: That's a good question [pauses reflectively]. The bump at 60 is just something that I understand. I deal withit by knowing the speakers; they're just very familiar to me. It's not about compensating: it's just about good recording. What we're talking about is a "masking" kind of effect: you don't hear the bass in the area around 60 to 100

STEREO IMAGING FOR MONO COMPATIBILITY



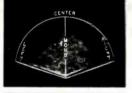
The B & B SYSTEMS'

IMAGESCOPE" graphically displays the complex stereo audio signal, showing you the dispersion of energy as it will sound in the typical listening environment. It gives you an instant indication of L+R phase errors which lead to "flat" and "mushy" meno playback and transmissions. IMAGESCOPE" is used to position, precisely, any track or tracks within the stereo image. Stereo phase errors are now easily avoided.

In one affordable, simple, self contained package, IMAGESCOPE gives you a true visual representation, in real time, of the balance, separation, and level of the stereo signal.

Creative tools for stereo audio.

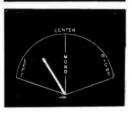
Stereo program material with good separation and balance. This material will ramsfer well to monaural.



Single rput, with tone, pauned mid-right at 75% modulation.



Single input, with tone, panned mid-left at 75% modulation.



D O D CYCODENIC IN

B & B SYSTEMS, INC.

28111 AVENUE STANFORD • VALENCIA, CA 91355 • (805) 257-4853

ANNOTATED DISCOGRAPHY — continued . . .

it, we might try to do an odd vocal breakdown with percussion.

"First, I set up a tape slap that was musically timed with the meter of the hi-hat. I panned the background vocals left and right with an echo that made them three-dimensional, put the tape slap down the center, and also sent the tape slap return to echo. At the breakdown, I dropped most of the tracks with a manual mute; the effect serves to smooth it out so that it's not so extreme. It seemed to jazz up the track and, in the vein that we're talking about, it's something appropriately new for John. A breakdown in a John Denver song is an unusual idea, and doing it with the background vocals seemed like an interesting way to go about it!"

Rosie Vela: "Zazu" from untitled debut album, projected for release in late 1985.

"Rosie is a model, probably one of the top ten on the Planet Earth. She has written a lot of marvellous songs that are sort of eccentric — a little like a Kate Bush or a Peter Gabriel. I really believe this is going to be a strong record; certainly I can suggest that she's written some very interesting songs. I think she'll have a real strong possibility as an arriving new artist.

"I'm particularly proud of the drum sound on this cut. The kick is very strong and deep, and it hits you, but it's not boomy. It's a matter of using enough of the actual kick sound —which was a strong, bottomy, straight-ahead kick drum — and mixing it into a live acoustic chamber [at the Village Recorder, Los Angeles]. To get the chamber sound, I was rolling mikes around the whole time, to everybody's chagrin!

"I used Neumann U87 mikes in the chamber, and they were highly compressed, so they're 'sucking' in that room — which also helps to 'snap up' the delay time that can occur. The return from the chamber was then gated. When I got the sound that I wanted, I put it into an AMS DMX 15-80, which then was triggered by a Linn drum machine. I treated the snare in a similar fashion.

"Setting the gate for a sound like this is a difficult thing. The point is committing to the close-down — really listening to the drum-machine sound, and making sure that the gate is closing musically. Once you put it on tape, you're committed: if the sound is great and huge but the gate is a little off, it can ruin the track. I prepare for that by sampling sounds and putting them away, in case I've missed it."

ROOM AND MICROPHONE LAYOUT TO ACHIEVE AMBIENT DRUM SOUNDS DURING BASIC TRACKING. Studio: The Village Recorder Studio D, Los Angeles

Engineer: Daniel Lazerus

Note the use of an echo chamber for miking of live room ambience.

LIVE (Door CHAMBER SEMI-ISBCATED MAIN ROOM open around ARFA two feet (10.6.10 feet) DRUM MIKING: kick: MD421 KEYROAROS snare: SM57 **U47** ● U47 cymhol: C414 Hi-Hat: C451 w/pad C414 . Toms: C414 and C451 w/pac GUITAR LEAD AME GUITAR ISO SM57 BOOTH C451 **SEMILISOLATED VOCALS** ARFA ISB **NEVE CONSOLE** ROOM CONTROL

Lazerus says that the room diagrammed above was used during the recording of basics for the forthcoming Rosie Vela album Zazu, produced by Gary Katz. Two Neumann U87s and a single AKG C414 were mounted inside the live chamber, with the door open about two feet. The 87s were positioned two and five feet from the floor of the chamber near the door, while the C414 was located eight feet inside the room and eight feet off the floor. He also points out that because of low-end build-up, a little compression of the chamber mikes may be necessary, or the outputs from a few distant mikes mounted in the tracking room blended in with the chamber sound.

For guitar-amp miking, Lazerus uses a SM57 two inches from the speaker at a slight angle to the cone; an AKG C451 mounted two feet away at the same height; a C414 mounted three feet away, and a foot or so higher; plus a U87 mounted five feet away.

Daniel Lazerus

cycles. So it can seem that you have a lot of bass, and then you realize that you may have more than you thought. But it's an instinctive thing, too. I engineer, really, from the heart — as silly as that sounds [laughter]. I'm always putting myself on the edge with each new project; I don't want to stop learning.

R-e p: Do you have a preference in mixing consoles?

DL: Very much. I love the older Neve consoles — pre-Eighties, early Seventies. They have incredibly musical EQ: in the earlier Neves, the engineers just seem to have chosen very musical positions — it's step, not sweep, EQ. When I work on other boards, and maybe have the opportunity to have access to an outboard rack with Neve EQ, I'll run drum sounds and things like that through it.

R-e p: I'm also interested in your thoughts on digital audio. Do you have a preference in digital multitrack and mastering machines?

DL: To be honest, I'm not all that familiar with the currently available digital recorders. I've spent a year working on the 3M [DMS] 32-track machine and, probably because it's the machine that I'm most familiar with, that's the one that I've worked on most. Soundworks [New York] has that machine, and I've done several albums there. I like how I can punch-in, roll back, record, overdub, and bounce tracks on the 3M.

I have done a lot of work in the digital domain, however — The Nightfly is entirely digital [3M multitrack; mix to Sony PCM-1610] — and I've found that there's something missing in recording purely digital. It's almost like you can have something too pure, too clean. You listen to Sergeant Pepper, or "My Generation" by The Who — those sessions were done on analog two-tracks, or four-tracks, or coupled four-tracks. And there's something wonderful about the "analog sound" of those records.

You see, there's a way that I like to record, if I can. What I like to do is use an older Neve console, record on an A-800 Studer, use [Scotch] 226 tape at +6 elevated level, hit the tape very hard, and cut my basic tracks that way. Any chance I can get, I try and steer toward that approach. There's a tape-compression effect that happens — particularly with drums — and, recorded properly, it's so clean and strong. Then, I immediately transfer those tracks to digital.

For me, the digital domain works better in the overdub and mix stage. I still prefer using analog to track the basics, but I like to do all the overdubs on digital — which is a great way to do all that bouncing, vocal combinations, and so



THE EVOLUTION OF SUCCESS

To stay number one, you've got to make the best even better. Which is why for ten years Ampex has continued advancing the performance of mastering tape. Through a decade of increased performance and reliability, Grand Master 456 remains the tape behind the sound of success. Which is why more top albums are recorded on Ampex tape than any other tape in the world. For Grand Master 456, the beat goes on.

Ampex Corporation. One of the Signal Companies

AND THE BEAT GOES ON

STATUS

The TS24 is the first in-line console from Soundcraft.

And it represents a major breakthrough in in-

line technology, because it now makes the console far easier to understand and operate.

Believe us, this is no hollow promise. Our argument is built around two rock solid foundations. Firstly, a new concept in console layout so logical, engineers used to split or in-line consoles can start work from day one. And secondly, a set of master conditions so advanced they'll amaze you.

STATUS.

One touch of the status button will configure the whole console for each particular stage of recording, mixing, broadcasting and video post production without sacrificing any flexibility whatsoever. In other words, one touch and you're off and running.

NEW DESIGN.

Conventional in-line consoles suffer from the limitations of one long travel fader and one equaliser being shared by two signal paths. With the engineer fader reversing and moving the equaliser back and forth throughout the recording, overdubbing and mixing process to optimise the situation.

The TS24 eliminates these short-comings, thanks to its logical design. The long travel fader is in the section called MIX, which is the signal path for both monitoring and mixing. The equaliser moves between the MIX and CHANNEL

signal paths automatically by use of the master status switches. 'Soft' switches may locally move EQ and AUX sends between the two signal paths but are also automatically reset.

When mixing, the Channel sections become available as additional inputs or effects sends without the limitations imposed by more conventional designs.

DROP-IN. BOUNCE.

Drop-ins are made easy by the use of the TAPE and GROUP button (T & G). Tape and Group enables you and the musician to monitor the original track and the overdub simultaneously.

The Bounce button facility enables you to take any combin ation of channels with their fader and pan settings directly to the routing matrix giving you instant bounce down.

SOUND AND VISION.

To create perfect sound, you also need perfect vision. With the TS24, that's exactly what you get. Separate scribble strips are provided instead of the usual confusing double one, and the Mix and Channel controls are in clearly defined areas for easier use.

AUTOMATION.

Soundcraft have developed a unique interface to the disc based MASTER MIX automation system, which enhances its operational flexibility by totally integrating the full extent of the console muting.

One feature of this system enables you to by-pass the Channel VCAs, thereby

optimising the original recording quality.


Surprisingly enough, all this practical technology, combined with sleek good looks doesn't carry a huge price tag. So our doors are open to practically everybody.

Which only leaves us with one thing to say: if you want to keep your finger on

the button in the most up-to-date mixing console design available, contact us.

Soundcraft TS24

Soundcraft Electronics Ltd., 5-8 Great Sutton St. London EC1V OBX. Tel: 01-253 6988. Telex 21198 SCRAFT G.
Soundcraft Electronics USA, 1517 20th. St. Santa Monica,
California 90404. Tel: (213) 453 4591. Telex: 664923.
Soundcraft Canada Inc. 1444 Hymus Blvd., Dorval, Quebec,
Canada H9P 1J6. Tel: (514) 685 1610. Telex: 05 822582.



Daniel Lazerus

on. You end up with basic tracks which, when you solo them, you hear a kick drum recorded hot and strong in an analog sense, and transferred — without generation loss — onto digital. The sound is *unbelievably* clean: you could never tell that it wasn't just recorded on the digital machine, but it has the quality of the things I love about analog. I mean, when I mix, I'll even rent up to six, two-track slap machines — rather than using digital delays or digital slap — because I just *love* that sound: there's just something great about genuine analog tape slap.

R-e/p: So you're using each technology — analog and digital — for the best of what it can do for you.

DL: Very much so. See, in working with . . . [Pauses, then smiles wryly] Okay, Donald [Fagen], here I go. The Nightfly

was one of the purest digital recordings that has ever been done. It was never in the analog world — the album was purely digital, and painstakingly so. And it sounds good: if you go to any HiFi store, that's what they usually demo with. It's almost a joke! Yet, with all that in mind, we've cut a few tracks for Donald's new album, and done it in the analog-tracking-to-digital mode. The reason Donald is recording that way — rather than purely digital — is because of things that I've done since The Nightfly; he heard the difference.

R-e/p: Donald Fagen's work is notoriously well-engineered and well-produced—very snappy, very clean. It seems to me that this level of quality has to be the result of an attitude that runs through the whole recording process: miking, pre-amps, the type of console used, choice of outboard equipment, and so on. How did you achieve that level of sonic purity on The Nightfly?

DL: With an artist like Donald, it really is a matter of — every single day — a meticulous concern for how things sound. If something wasn't sounding right, there could be several days spent on continually trying to achieve a particular sound. The Nightfly represents a very strong, perfect recording: if you were able to solo the tracks, you'd find that they're very clean, and very pure. And having an objective mixer just helped the whole process: The Nightfly was mixed by Elliot Scheiner, and the mixing process was unbelievably involved.

I recorded the bulk of the album and, throughout the entire recording process, it was all about subtleties, like removing an "s" from the end of a word. Or — literally, this is the truth — punching in on one syllable and getting out before the next one! Of course, the great thing about digital is that it allows that degree of precision in punches. So, for someone like Donald, who would want, "Uh, can you get in before the 'er' and out before the 'th'. . . " or whatever, digital is perfect.

Donald is just a purist beyond your and my imagining. Which works for him, certainly, but in some ways I'm sure it also works against him. It's really just Donald: that's how he hears it, and he cannot do it any other way. Certainly, I've worked on records that have cost much less and sounded very good. And I also like things that are raw and recorded very live. But this is the way he works, and he's paying the bill. And he's right: you cannot listen to his records and not hear great music, and brilliance, and groove.

I'm very proud of having worked on that album. I sang on it; I did a lot of experimental miking ideas; and I stretched quite a bit. It was difficult, but rewarding. I could probably talk about it more if it wasn't so good.

R-e/p: How did you come to be involved with sessions for The Nightfly? Was it through your work with producer Gary Katz?

DL: I was working at the Village Recorder, and had already worked at several other studios: I started at Wally Heider [Hollywood]. When I began at the Village I was a second and, within a year, I was put on a project with Gary Katz and Roger Nichols - it was the debut album of a group called Eye to Eye. Roger had a lot of prior commitments, and after about two weeks he said, "You should just use this guy. I can't do it." He pointed to me, and I took over the helm. I finished the album, and was asked to work on The Nightfly, which was kind of a coup: nobody else had penetrated that world before, and I wound up being the basic recordist. So, it came about from Roger Nichols' insight about me, his generosity, and his lack of insecurity about involving someone new. ... continued overleaf

ANNOTATED DISCOGRAPHY — concluded . . .

Various Artists: The Gospel at Colonus.

"This is a gospel show, composed by a guy named Bob Tilson. It's certainly experimental theatre; a sort of Oedipus set to gospel. Donald Fagen gave me tickets to a performance of the show at the Brooklyn Academy of Music, and I was so struck by it that I sought out the composer and talked to him afterwards. It turned out that nobody had made plans to record it. I approached Donald about the idea, and we took it to Warner Brothers.

"It's not necessarily the kind of music that's 'hit-bound,' but it is amazing. I mean, the crowd at BAM went nuts! There's this group, the Five Blind Boys From Alabama, and their lead singer, Clarence Fountain, who's blind, plays Oedipus in the show. Oedipus, as you know, blinded himself. Clarence can turn on the stage like nobody's business, and he sings his ass off!

"The music involves a soloist, a band, and a huge choir. Miking the choir was an intriguing situation. When we came to doing the choir overdubs, which involved about 45 people, we were working in a studio in New York [Soundworks] that was extremely dead: low ceilings, and kind of crowded. But this music was about the church! So, we had the full choir in a semi-circle in this space, and I miked them in three sections from in front and from behind with overhead mikes: Neumann U87s behind, and AKG 414s in front. I set up an EQ that seemed to work, blended the mikes, and recorded them in stereo. In the mix, I added a concert hall effect from an Eventide SP2016 digital echo system.

Lazerus and Harrison: "5 Minutes/Bonzo Goes To Washington,"

"This is a thing I did with Jerry Harrison of the Talking Heads, recorded in a basement in Milwaukee about a half a year ago. It's like a street kind of dance thing. I play drums and keyboards, Jerry plays keyboards, and Bootsie Collins plays bass. Ronald Reagan does the rest: it's based on his famous 'blooper' speech in which he announced that he was 'outlawing Russia forever', and that 'we begin bombing in five minutes.'

"Reagan's voice, taken directly from a recording that we got from the Mondale campaign, was sampled into an E-Mu Systems Emulator II. The keyboard was split so that different portions of the sample were in different registers of the keyboard, and Jerry played it. This recording was done extremely quickly, and put out before the election. It made it to number 38 on the dance charts here, and was very successful in Europe."

John Denver: "African Sunrise," from Dreamland Express.

"This is John Denver at his sincerest; as we all know him. I love this track: it's very much a 'John Denver' song. John has been involved with the World Hunger Project for about 12 years, and I can attest that it's a very real thing with him. He wrote this song in Africa—about a year before USA For Africa—when he was in Ethiopia and living with those people. I did cricket overdubs on this track, and Roger Nichols does bird calls.

"This whole album was done with one band: two guitarists, an acoustic piano player, a sax player, and a drummer in a small booth. I'd generally been working in large rooms, with areas to displace everything, and this was a small room. Nonetheless, I attempted to get a live drum sound by putting two Neumann U87s in the booth, facing the glass. This was the only track on the whole album in which I could use those 'ambient' mikes. In the beginning of the song, the toms, played with brushes, are from the stereo room mikes."



Quality in equals Quality out!

QUALITY SOUND MONITORS

T6 Sub-Compact Two-Way

Near field control room auxiliary monitor for mixdown reference, broadcast monitor, residential high fidelity system, and commercial sound distribution where space is limited. 61/2" (165 mm) polypropylene cone woofer with foam suspension; 1" (25 mm) soft dome tweeter with ferrofluid voice coil coolant; 8 ohms impedance: 80 watts program power handling; Anechoic frequency response: 60-20,000 Hz ± 3 dB; Sensitivity: 88 dB 1W/ 1M; HWD: 141/2" x 91/2" x 10" (36.8 x 24.1 x 25.4 cm); Approximate shipping weight: 36 lbs (16.3 kg) pair.

RC66 Road Cube Two-Way

Mobile and field recording and broadcast reference monitors, performer's or musician's monitors, small auditorium public address systems. Two 6½" (165 mm) polypropylene cone woofers with foam suspension, 1½" (34 mm) soft dome midrange-tweeter; 8 ohms impedance; 100 watts program power handling; Anechoic frequency response: 55-18,000 Hz + 2½ dB; Sensitivity: 90 dB, 1W/1M; HWD: 24½" x 14½" x 14½" (62.2 x 37.8 x 37.8 cm) closed; Approximate shipping weight: 70 lbs. (31.8 kg) set.

T5 Ultra-Compact Two-Way

Neutral response small system reference monitor, A & R demonstration speaker, high quality extension speaker system for home and

commercial applications. 51/4" (133 mm) polypropylene cone woofer with foam suspension; 1" (25 mm) soft dome tweeter with ferrofluid voice coil coolant: 8 ohms impedance; 40 watts program power handling; Anechoic frequency response: 90-20,000 Hz ± 3½ dB; Sensitivity: 87 dB 1W/1M; HWD: 101/2" x 7" x 73/8" (26.7 x 17.8 x 18.7 cm); Approximate shipping weight: 20 lbs (9.1 kg) pair.



QC66 Quality Control Three-Way

Control room and mobile recording reference monitor, studio playback, mastering monitor, residential and commercial sound systems. Two 6½" (165 mm) polypropylene cone woofers with rubber suspensions: 1½" (34 mm) soft dome midrange-tweeter; 3/4" (19 mm) polyamide fiber dome super-tweeter; 8 ohms impedance; 100 watts program power handling; Anechoic frequency response: 50-20,000 Hz ±2 dB; Sensitivity: 90 dB 1W/1M; HWD: 13½" x 16½" x 12½" (34.3 x 41.9 x 31.8 cm); Approximate shipping weight 35 lbs. (15.9 kg) each.



- MIDRANGE/TWEETERS. Impregnated fabric dome. Massive magnet structures. Wide dispersion. Exceptionally smooth frequency response. Powerful impulse response.
- TWEETERS. Viscous damped soft dome. Ferrofluid in voice coil gap. Minimized coloration and secondary resonances. High power handling.

For additional information circle #28



Near field control room reference and mixdown monitor, broadcast monitor, sound reinforcement and sound distribution system for small and midsize auditoriums, churches, classrooms, performer's or musician's monitor. Two 6½" (165 mm) polypropylene cone woofers with foam suspension, 1¼" (34 mm) soft dome midrange-tweeter; 8 ohms impedance; 100 watts program power handling; Anechoic frequency response: 55-18,000 Hz + 2½ dB; Sensitivity; 90 dB, 1W/1M; HWD: 12" x 18" x 12½" (30.5 x 45.7 x 31.8 cm); Approximate shipping weight: 33 lbs. (15 kg) each.

- SUPER-TWEETERS. Shielded 19 mm hard polyamide fiber dome. Extends three-way system power response beyond 25,000 Hz with especially low harmonic distortion.
- CROSSOVERS. Close tolerance polyester capacitors. Air core chokes. Fiberglass printed circuit boards. Controlled blending of drivers. Consistent quality.
- **ENCLOSURES**. Low resonance Super-Acousticwood.™ Walnut or black vinyl finish. Minimum diffraction baffles. Matched left/right pairs. Exceptional stereo imaging.

For more information, including George Augspurger's comments, see your dealer, phone (619) 297-282O, or write Dept. QSM

Daniel Lazerus

I was born and raised in Southern California — in the city of Orange, in Orange County — and all of a sudden I not only found myself doing a Steely Dan album as my first album, but also found myself in Manhattan. It was just a whole new world — a lonely proposition in a lot of ways, but it was rewarding, and I got a Grammy nomination for it.

R-e/p: Let's talk about tracking. Do you tend to go for a specific sound that you want to hear in the final mix, or do you try simply to record strong tracks that you may refine later with EQ, effects, and so on?

DL: When I'm cutting basic tracks, I try to make sure that what's on tape is rock solid, and has all the qualities that are necessary. And I drive myself crazy about that: I change instruments and amps around a lot, or rent other kinds of drums, because if the sound isn't there with the drums or the instrument amp, you can't fix it with radical EQ.

But I definitely go for a very specific sound. And it's difficult sometimes, because performance is so important as well. Nonetheless, I have a very strong, innate sense of what I'm going for, and I do have a style: there are some strong similarities that I drive towards from record to record, and from studio to studio. Yet, I want to understand the sense of performance.

So, in the tracking and overdub phases, I try to set myself up so that what I'm going to be mixing sounds great - so that it's right there at the end of the fader, and I'm not going to have to fool with it too much. The things that I worry about ... [shakes his head] Sometimes, when I hear albums that I've finished, it's excruciatingly painful - if something doesn't seem too loud, then there's a shaker that wasn't loud enough in a certain section! I have to fight that, too, because these days cutting basic tracks is practically getting to be like mixing: you almost want to be able to cut your basic tracks and hear them like a final mix. That is quite difficult to achieve.

R-e/p: Especially since, at the outset, you don't really know what the texture of the final mix is going to be, since the whole sonic reality is unfolding before your ears as you work.

DL: Right. It's just the sophistication of the business that has caused it to be that way. But in the projects that I've done, if you put up the basic tracks, what you'll hear will sound like final-mix sounds. At times, I've almost degenerated my basic track sounds by re-EQ'ing things. They had been so well thought out to start with, that they didn't really need that!



R-e/p: Do you cut many effects during tracking?

DL: No, hopefully none — except for live drum tracking, and maybe a bass effect. I want to have the control that comes from having a good-sounding kick with no snare drum coming through it, a snare track where you can barely hear the hi-hat — that's all a matter of good miking technique — and then two faders with live, huge, stereo panned drums.

R-e/p: What miking configuration do you use for the ambient tracks?

DL: In the case of the last project I worked on, it was nine different mikes: room mikes, some mikes that were in a live echo chamber, and some of the direct mikes as well. A live drum sound that you can put on two tracks needs to sound good: it can't be off balance, or too "spikey," or have too much snare or cymbals. That takes technique.

R-e/p: Do you normally mix the basics that you track?
DL: Yes.

R-e/p: If you were not to be involved in the mixing, would you still provide a stereo ambience track like that?

DL: If it would be an added bonus for the person who was mixing, I suppose so. It's rare that I know beforehand that someone else is going to mix a project that I've tracked. And even if I was sure that was to be the case, I wouldn't be able to pre-guess their style. How could you know what they might want, unless you had spent years seconding for them? I just need to go with my instincts and, really — I have to say this again —a lot of what I do is instinctive.

R-e/p: Yet someone else mixed The Nightfly. How did you deal with that situation?

DL: I just tried to do my own quality recording. There's a lot of my personality in that album, just in the basics—things that I'm sure Elliot [Scheiner] wouldn't necessarily do. Recording the Hammond organ in stereo, for example, so that you can actually feel the Leslie speakers going around.

R-e/p: Can you describe that technique for us?

DL: The way I like to do it is to use two mikes in the vents on top. I use two different mikes, instead of the same kind, because it gives a different coloration and sonic quality. I use a Shure SM56 or 57, and an AKG C451 or 452 with a 10-dB pad. On the bottom, I use a [Neumann] U47 or an [Electro-Voice] RE-20—or even a [Sennheiser] MD-421 would do. I pan the top mikes left and right, and blend the bottom mike into both channels. It's a great sound.

R-e/p: Let's turn to the mixdown process. Do you conceive of the final mix in visual terms?

DL: Very much so. I really see mixes like paintings framed between the two speakers. What I try to do is get the leftto-right panorama of that painting, but also create a three-dimensional feeling - as though you could almost walk into the mix, and grasp a specific sound. It's a matter of utilizing a lot of properlycontrolled echo and delay: those are the elements that allow a lot of dimensionality, like a guitar that's here, with its echo over here [begins pointing in various directions]. A vocal that has its echo here, plus a delay that's sitting over here, and another delay that may be spiralling even further away, barely heard. Or a saxophone that's got an echo and a delay that are going this way; a shaker that's off here, but has an echo that's sending it off here. Things like that make the mix "breathe."

R-e/p: At what point in the remix do you start to bring in these various echo and delay elements?

DL: Well, I build all of the foreground elements first. The kinds of things that have spins and spirals are built on after the foreground parts, and they shouldn't be washed out or lost — bass guitar, in particular, is something that can readily be lost as the mix builds.

R-e/p: When do you first begin conceiving of this "painting" of a mix? Is it when you first hear a demo, during tracking, or when you really become involved with the mix phase?

DL: I concentrate on the basic tracks when I'm doing those, and take time to think about mixing before mix time. As far as the recording process goes, I do try to think about mixing in the sense of bouncing tracks properly; opening up tracks; keeping certain things open for mixing — things like that.

I don't always have the opportunity to hear a demo. When I do, an idea might spring to mind. But the concept of a mix really comes to me after the tracking sessions, when I spend time before the actual mixing begins, thinking about what I want to achieve. I make pages and pages of drawings of experiments that I want to try in order to make a

... continued overleaf —

We the undersigned ask only one thing of a piano.

Leonard Blum Phin Leonard Bernstein André Previn Billy Joel

André Prev

That it be a Baldwin.



Daniel Lazerus

drum go this way, or make a voice go that way; or make it bigger or smaller.

R-e/p: You said that, when you build a mix, you start with the foreground elements. Can you describe the process in more detail?

DL: To be honest, I really start by preparing all of the effects that I'm going to use. I generally use a snare drum to check my effects, because it's a regular, strong beat. I like to use three EMT plates — left, right, and center — and I make sure that they are balanced, decaying in the same time, and sound similar.

I check all the centers of my effects sends, then forget about all that. I start going for my drums dry — EQ'ing them in solo mode; same with the bass, guitar and keyboards. Then I'll put up a mix with drums and bass, and start to add the echo. Drums and bass are the foundation; I build from there, adding keyboards, guitar, and so on.

Even the drums might have certain effects, but I add those before I continue. And as far as setting delays and echo decays, to me that all depends on the drum sound. I'll solo whatever is the smallest increment of time on the track - usually, it's the hi-hat rhythm — and use that in setting delays. I'll listen to the return of the delay of the lead vocal. and make sure that it's just disappearing perfectly with that hi-hat. I love using tape-slap machines with VSOs so that you can hear a beautiful delay, but it just melts and disappears into the track. On a lot of my mixes, there are as many as seven or eight very different delays.

R-e/p: Have you had occasion to use sampling and replacement techniques? DL: Oh, sure. While I was doing The Nightfly, I became familiar with Roger Nichols' computer, Wendell, which is the most sophisticated computerized sampling device that exists on the planet! Donald utilized Wendell to replace sounds on The Nightfly, and it was fascinating. Most of the time that we were working on that album, Roger was designing Wendell II, which was miles ahead as far as increased sampling rate, no loss of high-end, and so on. Then, Roger produced the John Denver album [Dreamland Express] that I just recorded and mixed, and we used Wendell a few times on that album, replacing the snare.

Now, on the album that I'm currently working on [June 1985] — which is an artist on A&M records named Rosie Vela — Gary Katz, who is producing, hired a guy named Jim Bralower. He's been doing Nile Rogers' drum machine programming, as well as for Hall and Oates and Cindy Lauper; he's just an



ace at programming drum machines. Jim studied all the demos, set up all his drum machine programs for each song, and we laid down the drum machine parts first. Then I worked with Jim Keltner—who played live drums on the album— on things like kick-drum sounds, using the live chamber at the Village Studio D. With Jimmy Bralower and an AMS[DMX-1580S], we were able to sample those live sounds and trigger them from the drum machine.

That sort of thing is almost becoming the norm. And I thought it was funny, because there was all this talk about, "Is Steve Gadd in Wendell? Is Jim Keltner's kick in Wendell?" Well, these days Jim Keltner will come to a date, and he's got all these weird drum sounds, noises, his Simmons toms, his Linn chips, the whole thing. He's beyond Wendell now! It's ironic.

R-e/p: You had a background as a musician before you began engineering, and on a lot of your projects you're credited as arranger, background singer, that sort of thing. How do you think your musical background comes into play during your engineering and producing? DL: If I hear something that sounds wrong, I'll point it out. Or I might suggest a harmony part. On the last Joe Cocker album | Civilized Man | I arranged the percussion parts, and on Diana Ross' album | Ross | I arranged the vocal parts — by which I mean that I worked them out with the musicians.

I don't know that there are any rules about those things, but I don't want there to be any misunderstanding about terms: I wasn't the "music arranger." Any musician is usually free to develop his own parts, unless you're doing a jingle or something like that; it's rarely quite that strict. Even with someone like Donald Fagen, who knows very specifically what he wants, there's still room.

That's important. I can't tell you all the great "mistakes" that have been on the records I've worked on. Just wonderful mistakes! Even on my part — by mispunching, or something like that.

Re/p: I've always felt that the engineer—be it in the studio or in concert—formed an integral part of the musical ensemble. From what you say about your work. I suspect that you may feel the same way. You appear to have an intuitive approach to the recording process; you think of what you're doing in musical terms.

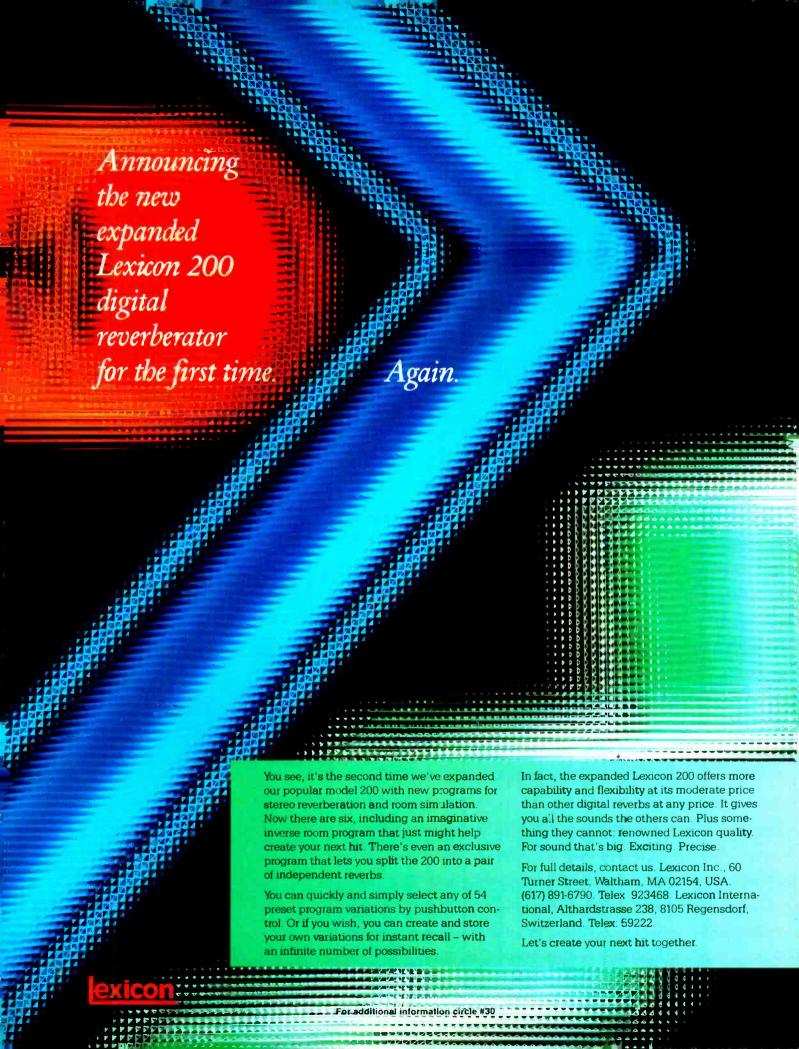
DL: Well, the musician's approach has been a useful tool for me in engineering, which I never really thought I would be doing. I was drawn into it. One example of how my musical background helps is that I can read charts. The artist or producer can say, "Go back to bar #34," and I can roll the machine back to that point. Certainly, some very technical people are good engineers, but I think it probably works better if they have a musical background.

R-e/p: But in crafting the sound of a track, you also are greatly influencing the emotional impact of the song.

DL: Well, I feel that about mixing, in particular. As a rule, when I mix, I'm left alone — and that's when I need to have the overview. And I feel that it is an incredibly important role: you really affect the musical result, unless you have a producer who says, "I want this, I want this, and I want this!" It's a difficult position, because you're coming up, and you also have working relationships with various producers to consider.

Yet a brilliant engineer can add so much to a track. I believe in the engineer/producer-to-artist relationship, and by that I mean in the sense of how Hugh Padgham or Bob Clearmountain are working. As a rule, an artist knows what they want, and sometimes production seems to be a matter of the extent to which you can get out of the way of their vision. I believe that a lot of artists desire a working relationship with someone who bridges the creative gap in the studio: a person that can capture the sound that the artist can only describe.

If I were to be producing exclusively, I would still want to handle the engineering side, because of the sense of control you have, plus the immediate communication with the artist and what they're working toward. I feel it's a valuable function, and I think that there are a lot of engineers who are very much involved in the records that we hear, yet they don't receive any credit or reciprocation. It's kind of like being a taxi driver: you're serving as the link between the passengers and their destination. I believe that the relationship between the artist and the engineer/producer, a co-production situation, is healthy for record-making. It's certainly what I desire for my career.



LIVE-PERFORMANCE SOUND



▲ Clockwise from above: David Bowers, Dirk Schubert, and Ed Simeone





TOTO World Tour

SOUND SYSTEM DESIGN BY SCHUBERT SYSTEMS GROUP

by David Scheirman

ake one of the music world's best-known, Grammy Awardwinning pop rock groups, a custom-tailored concert sound system, 136 stage inputs, computer-controlled stage instrumentation, a new concept in monitoring, six (6!!) veteran live soundmixers, and several months' worth of international touring... and the recipe exists for one of the most complex concert sound projects to be out on the road this year.

Starting in February of this year, The Toto Entourage kicked off its 1985 World Tour in Japan. A complete stage-monitoring system, and a house-mixing package equipped with a regulated power distribution system, were shipped to all international dates. For the Japanese portion of the tour, a house reinforcement system was contracted through Hibino Sound. All North American dates were handled by Schubert Systems Group, of Gar-

dena, CA.

On March 19, 1985, Toto's U.S. tour began at the Arizona State University Activity Center in Tempe, Arizona. This writer journeyed to the site for a first-hand look at the group's advanced audio system, which features multiple mixing consoles with six operators.

The Band

Toto is a notable group, comprised of some of America's busiest working studio session musicians. The group's albums have often featured innovative recording techniques and instrumentation. Collectively, members of Toto — David Paich, Steve Lukather, plus Jeff, Steve and Mike Porcaro — have probably participated in the playing, arranging and recording of more recent, American popular rock music than any other similar group of musician/technicians.

Several of the band members oper-



ate personal-use recording studios, which are stripped of gear when the group does one of its infrequent tours. Shep Lonsdale, a recording engineer and audio mixer who has collaborated with the goup on such recent ven-

tures as the film soundtrack for *Dune*, is involved in all aspects of Toto's sound.

"Having been involved with the actual recording to Toto's music in the studio gives me a much different perspective on doing the live shows than many concert mixers might have," explains Lonsdale (pictured left). "Traditionally, a gap has existed between live and recorded sound.

OUR NEW BABY

Announcing the arrival of the MTR-90's little brother: Otari's one inch. 16 channel MX-70. A multitrack mastering recorder that lets you do virtually anything you want to do in audio. affordably.

The MX-70, specifically designed for multitrack recording, derives its features from our experience with MTR-90 customers and their applications. For example, the i innimininini "70's" microprocessor controlled constant tension transport is ideal for use with SMPTE time code-based video editing systems, machine controllers, and synchronizers. Its "3-way" design (1 inch 16 track; 1 inch 8 track, and 1/2 inch 8 track) allows conversion right in the studio, so if need be, each session could be done on a different format. And as your needs change, this machine will stay with you all the way up to 16 tracks-you won't be left behind as your business grows.

The new MX-70 for Recording Studio. Audio Post Production. and Broadcast Production. You can see why we're so proud of our new baby. We know you will be too. From Otari: The Technology You Can Trust. Otari Corporation/recording. 2 Davis Drive, Belmont. CA 94002, 415/592-8311. Telex: 910-376-4890.



COmm 1984

TOTO WORLD TOUR

That gap is starting to narrow, as the technology becomes available to recreate the sound of an album in a liveperformance setting. Stage technology is improving, and concert-sound systems are now beginning to offer the fidelity that has been lacking in the past. The sound of the recorded music and the sound of the live show are important to the members of Toto.

The Live Concept Dirk Schubert, of Schubert Systems

Group, was actively involved in assembling Toto's custom studio monitoring system and performance hardware. When the band chose SSG to provide full sound reinforcement services as well for the group's live tour,



Schubert went along as a monitor mix engineer.

"One of the most important things to understand here is that these guys know what they want," states Schubert (pictured above right). "They craft their musical packages in the studio, and they are used to a certain way of hearing everything . . . stereo keyboard monitors, special vocal monitors, and instrument submixers. It was up to us to figure out how to take the whole thing on the road in an easily-transportable package.

"Our touring accounts get something that other sound companies are not often able to address: if the gear doesn't exist to give them the sound or the operational functions that they want, we build it for them.

To make Toto's live show happen, 136 stage inputs were funneled down to house and stage monitor mixing positions, each with two Gamble consoles (and two board operators) by using separate, manned stereo keyboard submix positions (Figure 1).

Hidden offstage, these two consoles gave both keyboardists David Paich and Steve Porcaro an individual audio mixer for submixing the multiple stage rigs (with banks of MIDIconnected keyboards), as well as a "private" stage monitor man for each musician's own musical program material. Personal computers assisted in the MIDI-switching of the two rigs.

Keyboards; Stage Left

The instrument submix for Steve Porcaro was handled by Ed Simeone, who gained a great deal of experience with complex keyboard setups during Figure 1: Stage Diagram of Toto 1985 World Tour. M -STERED KEYBOARD MONITORS

O -VOCAL MIKE

C -COMPUTER

-VOCAL MONITOR

-BAND MIX MONITOR

-AUDIO CONSOLE

-ELECTRONIC KEYBOARDS

-OVERHEAD SIDEFILL MONITOR CABINET (STAGE POWER) A.C. GUITAR ROCESSING PERCUSSION EQUIPMEN. 0 KEYBOARD MIXER BASS

(AUDIENCE)

(

(WIRELESS)

SUBWOOFERS

VOCAL/DRUM MONITOR MIX POSITION

his several years of touring with Electric Light Orchestra. Simeone mixed on a Gamble SC24-24-II board. Designed and built by Jim Gamble Associates, the transformerless console features 24 inputs and 24 outputs, and

seemed to be ideally suited for use as a stage instrument mixer (Figure 2).

CENTERFILL

'Basically, what we are doing here is giving the musician access to a wide variety of electronic instrument voicings, and using MIDI-switching technology to keep stage clutter at a minimum," Simeone explains (pictured left).

CENTERFILL

KEYBOARD MIXER (DFF8TAGE LEFT)


SUBWOOFERS

Several primary keyboards are located on stage at Steve Porcaro's position, including a Yamaha DX-7. Interface cabling connects the stage area with Simeone's setup, and those performance keyboards can access the additional instruments, including a pair of E-mu Systems Emulator IIs and an Oberheim X-Pander.

Some of the latest electronic keyboard gear now available is being

Figure 2: Stage-left keyboard mix position - Gamble SC-24-24-II console, manned by Ed Simeone.





VERSATILE.

V-43

In a survival situation, there's no time to worry about how your sound system will perform. That's why the best American and European performers rely on Cerwin-Vega sound systems!

The Cerwin-Vega V-43 is a direct offspring of C-V's renowned family of full-scale touring concert systems. Featuring our brand new high-efficiency driver design, the V-43 has been engineered and built for a variety of applications.

A high sensitivity M-150 compression driver in a new throat design replaces "power hungry" cone midranges from 300Hz to 3kHz. This makes the V-43 ideal for smaller clubs, halls and theaters where you need more output per watt. High efficiency means no costly or complex bi-amping. Its versatility means musicians can use the V-43 for vocal and keyboard performance.

Compare the Cerwin-Vega V-43 to other "high performance" systems on the market. You'll appreciate the difference between using an ordinary P.A. and owning the most uncompromising music reproduction system in the world.

For more information, please write or call;



12250 Montague St. Arleta, CA 91331 (818) 896-0777 Telex: 662250

August 1985 □ R-e/p 49



Figure 3 (left): A Compaq personal computer located at the stage left submix position. Each song in the show has a "menu" showing which instruments are in use, as well as MIDI patches. Figure 4 (right): The Compaq display screen, showing an informational display designed by keyboard expert Ralph Dyck.

TOTO WORLD TOUR

used with this show, and the factory support from companies such as Yamaha, Oberheim and Emulator has been tremendous," Simeone confides. "Things could get pretty complicated with this many keyboard units." Having the auxiliary keyboard racks off-stage gave the stage a much cleaner appearance, he offers.

To help the complex setup work smoothly, Simeone uses a Compaq personal computer placed next to his mixing desk (Figure 3). The screen editor displays a "menu" for each musical arrangement, showing what keyboard device is patched through which MIDI switch for each tune (Figure 4). In addition, the computer program (arranged by keyboard expert Ralph Dyck) sends a pulse to a JL Cooper MS-II MIDI match-box device, when authorized by the engineer. Yamaha MIDI rack panel modules are hooked up to the various keyboard devices. A customized voltage-controlled attenuator module was designed by Jonathon Little of Village Recorder, Los Angeles, to provide a direct interface for leverchanging of the keyboard instruments.

"This is a very high-quality way to control levels," noted Simeone. "It would be counterproductive to put a very clean signal from a \$50,000 console through a \$1.50 volume pot! Steve Porcaro uses the VCA to control his whole rig, while David Paich uses his to fade different synthesizers in and out of the piano mix."

Effects devices available to Simeone included a Yamaha REV-1 digital reverberator, a DL-1500 digital delay unit, a Roland Super Jupiter, and a Lexicon Prime Time II digital delay. In addition, a Dynacord CLS-222 was available for an electronically-created

Leslie rotor effect.

The entire keyboard mixing rig was streamlined, and seemingly well-designed as a synergistic package. All inputs and outputs to and from the VCAs are patched, and a 42-pair multicable connects the synth rack and console. For fail-safe operation, a 16-channel manual switching panel can take over in case of MIDI "hangup." Additionally, a MIDI "Panic Button" is supplied just in case a glitch in the complex control-signal path line causes the system to disregard a computer instruction to change over to the next song's settings.

"On this side of the stage, Steve likes to wait until I do the changes, and then he kicks it over himself with an on-stage switch," explains Simeone. "On stage right, I think they

did have a hangup once or twice during the shows in Japan, but a quick tap of the panic button sent out a burst of signal pulses in about 30 milliseconds, and that cleared it up. The button interrupts the signal bus, and gives the circuits a chance to clear."

Keyboards; Stage Right

David Bowers, who has worked with the Doobie Brothers and Kenny Loggins, among others, mixed David Paich's stage-right keyboard rig. Bowers also commanded a Gamble SC24-24-II desk that was located off-stage right (Figure 5). Here, a bank of MIDI-connected keyboards was directly controlled with an IBM personal computer (Figures 6 and 7).

An Oberheim DSX synthesizer with Digital Polyphonic Sequencer, Ober-

Figure 5: Stage-right keyboard mix position — Gamble SC-24-24-II console, stereo monitor loudspeakers, and an IBM personal computer. (This position manned by David Bowers.)



R-e/p 50 □ August 1985




We listened to you now we'd like you to listen to us

The dbx 160 was one of the world's best-selling compressors, but there were still a few areas you wanted improved: stereo linking, easy rack-mounting, clearer metering, selectable compression.

We listened. The result is the 160X.

Visit your authorized
dbx professional products dealer
and listen for yourself.



dbx Inc. Professional Products Division 71 Chapel Street, Newton, Mass. 02195 U.S.A. Telephone (617) 964-3210 Telex: 92-2522



Figure 6: Stage-right auxiliary keyboard rack, where MIDI-connected instruments for David Paich include an Oberheim DSX, Oberheim X-Pander, and an E-mu Systems Emulator II.

heim OB-8, Oberheim X-Pander and Emulator II were all controlled by either a Yamaha DX-7 or Paich's concert grand piano. A cut was made into the piano frame, and the DX-7 nested snugly on top (Figure 8).

"The computer, the keyboard audio

mixer, and MIDI technology make things a lot easier on stage than they used to be," states Bowers (pictured right). "Instead of mountains of keyboard instruments and miles of spaghetti-like cables, you just see a man up—there—with his



piano. But, you are hearing many of the exact voicings and synth parts that appeared on such classic tunes as 'Africa' and 'Hold The Line'. The grand piano keyboard can trigger sounds that have been stored in the Emulator, which were taken directly from the album masters."

Bowers used a Lexicon PCM60, Roland MKS-80 Super Jupiter, two Yamaha D1500 digital delays, two Roland SRE-555 Chorus Echos, and a Lexicon 224 digital reverb for special-effects processing. In addition, an Aphex Compellor compressor-limiter and an Eventide H949 Harmonizer were available in the equipment racks.

As on stage-left, a JL Cooper MIDI Match-Box and a custom VCA panel formed part of the setup, along with a Yamaha MIDI Rack.

Keyboard Monitors
"An important part of assembling



Figure 7: David Bowers' IBM computer handles MIDI switching for each tune during the show.

this stage-monitoring system was the concept that the performers wanted small, bright-sounding boxes placed up at ear level," explains designer Dirk Schubert. "Also, nobody in this band wants to hear much of anything below 150 Hz on the vocals coming from these boxes. It is like a 'closefield' mini-monitor approach. What we basically had to come up with was the Yamaha NS-10 or JBL 4401 speaker concept that could put out concert sound pressure levels, and be able to hold up on the road."

Sets of compact, custom-built stereo keyboard monitors and interface electronics were designed and assembled by Schubert Systems Group to present the complex mixes to the per-




Figure 8: A Yamaha DX-7 synthesizer has been neatly fit into the top of a Yamaha concert grand piano. The DX-7 and piano each access the off-stage keyboard rack.

formers. For console monitoring, both David Bowers (stage-right) and Ed Simeone (stage-left) used a pair of cabinets that were identical to those placed on stage.

The miniature loudspeaker columns each house two JBL Model 2118H eight-inch speakers with a passive contour network on each, and a 2404-H tweeter. The eight-inch speaker's frequency response is essentially flat from 150 Hz to 4 kHz, at which point the tweeter is brought in with a passive crossover network. The boxes are trapezoidal in shape, and fitted into the stage set with small metal support stands (Figure 10). Yamaha PC-2002

Figure 9: David Paich's stage monitors: the small enclosure next to the piano keyboard carries a vocal mix only. A stereo keyboard mix is also available from the mini-columns.





JBL's unique titanium diaphragm and "Diamond Surround" bring new purity and consistency to high frequency response.

IT TOOK JBL SCIENCE, A NITROGEN EXPLOSION, AND PURE TITANIUM TO GIVE YOU PERFECTED HIGH FREQUENCY SOUND.


High frequency sound has always fought with the technology that brings it to the ear. The driver diaphragm has been most vulnerable, pushed to the breaking point, unable to hold uniform frequency response.

JBL scientists decided to fight back. They exploded nitrogen into a remarkable metal, pure

titanium, encircling their unique diaphragm with a vibration-absorbing "Diamond Surround," so revolutionary it warranted its own patent.

The result? A diaphragm that delivers and sustains a power and purity to high frequency response never before approached in the industry.

Perfecting titanium technology is just one of innumerable ways in which JBL science is re-shaping the quality of sound. From ultimate accuracy in laying down your initial tracks, to capturing the full power and subtlety of your final mix, JBL audio systems are focused on the most exacting demands of the recording studio professional. To find out which system is designed to meet your specific requirements, contact your authorized JBL professional products dealer today.



JBL Incorporated. 8500 Balboa Boulevard P.O. Box 2200, Northridge, CA 91329



JBL/harman international ©JBL NCORPORATED, 1984



Figure 10: Small loudspeaker columns, each housing two JBL Model 2118-H eight-inch monitors for Steve Porcaro on stage-left.

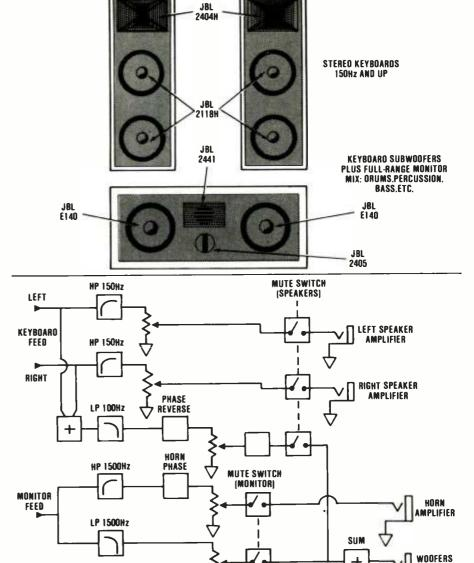
TOTO WORLD TOUR

amplifiers power the keyboard rigs, while Metron A-400 amps drive the vocal monitors.

The small keyboard columns proved so popular during rehearsals that other performance areas also were supplied with them, including the sax/background vocal riser. "The concept really makes sense," explained sideman Scott Page. "The little boxes give us bright reference information to sing with, right there in front of us. The kick and bass sound, the main rhythm section mix, comes from a little farther away in the bigger slant, instead of blasting me in the face like a lot of stage speaker systems do. It works great."

Critical keyboard, vocal and soloinstrument program information is fed through the compact speakers. Additional rhythm section material requiring better low-frequency presentation is fed to the various performers through separate larger floorslant monitors that house JBL K-140 15-inch speakers, 2441 drivers with 2445 diaphragms, and 2405 tweeters.

Where floor monitors are required for vocals, including Steve Lukather and Mike Porcaro, SSG's low-profile vocal slant monitors were used (Figure 11). These tiny boxes pack a pair of JBL 2118-J eight-inch speakers and a 2425 one-inch compression driver mounted on a modified JBL 2344 Bi-Radial horn. Actively crossed over at 1.5 kHz, the cabinets sit hardly 12 inches high, and offer an extremely smooth, yet bright, vocal reference mix; they also have a power contour network on the horn. A protective



Top: Schubert Systems Group Stereo keyboard Monitor Rig. Above: Block Diagram of Keyboard Monitor Signal Flow.

cover latches into place for travel, and wheels make moving the package very easy (Figure 12).

Monitor Mixers

The main monitor mixing area (down-stage right) was handled by Dirk Schubert and Alan Bonomo (Figure 13). A Gamble SC40-16 served as the primary board, while an SC32-16 was used as a drum and percussion submixer. (The latter also served the opening act). What started as 136 discrete stage inputs ended up as 58 combined channels at the house and stage monitor positions, plus various effects returns.

Yamaha Q-1027 third-octave graphic equalizers were available for some of the 16 monitor mixes, although the Gamble boards feature on-board parametric equalizers across each output mix. A Lexicon 224X reverb with LARC remote, Yamaha

REV-1 digital reverb, Lexicon Prime Time, Eventide H949 Harmonizer, and a Roland SDE-2000 digital delay unit were available for processing use on vocals, drums, keyboards and saxophone. dbx Model 160 and 160X compressor-limiters were channel-inserted for lead vocals, background vocal mix, piano and kick drum.

AMPLIFIER

Flying overhead stereo, tri-amped sidefill cabinets flanked both sides of the downstage area. Lead singer "Fergie" Fredricson, using a Nady 701 wireless microphone, does not rely on any floor slants. The cluttered look of a half dozen slants along the front of the stage is changed here to a completely wide-open performance area.

"We have been using one of our PA cabinets as a side-fill box on each side, hanging from the lighting truss," notes Schubert. "The stage-sound level on this tour is much lower than it



Spacious,
Sparkling,
Expansive,
Effervescent,
and yes,
Beautiful.

The new XT digital reverb from Alesis. With features usually found only in units bearing sky-high price tags. Like 14Khz frequency response. And extended delay options like Pre-Delay and Slap-Back. Wide range decay time control. Diffusion, Damping, and filters. With the XT you can fatten drums, fill in dry strings or simply set vocals back into the deepest, smoothest acoustic cushion imaginable. All in full stereo.

The XT mixes reverb into a signal directly from the front panel or connects to any board with echo sends.

Digital reverb technology finally comes down to Earth. See the Alesis model XT at better music stores and studio supply centers everywhere.

Made in USA, suggested retail price \$795.

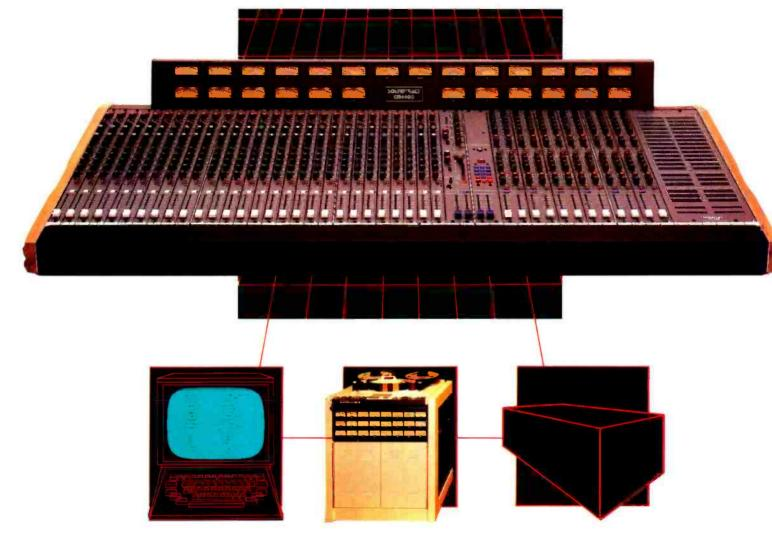
For additional information circle #35





70% OF?





70% of Studio applications, for automation, are for pre-programmed muting, the remaining 30% utilising the more powerful memory of fader level.

Now the CM4400 can be linked to a Commodore 64 PC with a suitable communications port via a SMPTE/EBU reader writer. With software loaded onto the '64, by floppy disc, I there is now available:

- 1. Automated muting of over 1000 mutes against SMPTE or EBU time code.
- 2. Automated trip of the 30 internal memories against SMPTE or EBU time code.
- 3. Video syncronisation using SMPTE or EBU to open or shut channels automatically — a later update will be an events controller linked to this.
- 4. Full operation of the CM4400 muting or routing from the REMOTE 64 PC keyboard.

70% of all automation applications available for only 70% of conventional costs!





Dealer list and brochure from: Soundtracs Inc. 745 One Hundred and Ninth Street, Arlington, Texas, 76011. Tel: (817) 469 1600

MCI Music Inc. 745 One Hundred and Ninth Street, Arlington, Texas, 76011. Tel: (817) 469 1600

In Canada: Omni Media Corporation Ltd 9653 Côte de Liesse, Dorval, Québec H9P 1A3 (514) 636 9971




Figure 11 (left): SSG's custom low-profile vocal monitors each house two JBL 2118-J eight-inch speakers, and a 2425 one-inch compression driver on a modified Bi-Radial horn. Figure 12 (right): A protective cover latches onto the mini-monitors for travel protection.

has ever been: it is about 6 to 10 dB down from when we used a traditional loud monitor system. With less sound up here on stage, we are finding that everyone hears more clearly."

Of Schubert's 16 monitor mixes, two went to the tiny floor slants; three mixes fed the miniature keyboard speakers; and five went to full-sized 15-inch slant monitors as rhythm mixes. Additionally, three mixes were

used as effects sends for the vocals



and drums, while a headphone mixwas sent to the piano area, and stereo sidefills completed the monitor board's output assignments.

"Toto has been using the Gamble boards in the recording studio," notes Alan Bonomo (pictured left). "Since this whole complex setup has been created around the keyboard submixers and the different types of monitor cabinets, we are duplicating that on the road so the performers have the same system that has worked well for recording."

"It is important to note that a monitor system designed around the needs
... continued overleaf —






Figure 13: The monitor mixing area, downstage right: Gamble SC40-16 and Gamble SC32-16, handled by Dirk Schubert and Alan Bonomo.

TOTO WORLD TOUR

of a recording studio seems to be working well in a live performance situation," Schubert explains. "The rolled-off low-end, the smaller cabinets, the lack of floor slants for the front singer...it has all helped to cut down the stage noise tremendously. Things sound *very* clean up here."

Vocal microphones comprised Shure SM78, Beyer M88 and a Nady 701 (fitted with an SM87 capsule). The drum kit featured a host of Sennheiser MD-421s, while Countryman Isomax II miniature condenser mikes picked up the congas, bongos and timbales. A hybrid Fender/Yamaha wireless body pack unit was installed on the saxophone to allow freedom of movement.

International Tour Package

The North American concert dates posed no particular logistical problems for Schubert Systems Group, since the firm regularly handles nationwide touring assignments for a variety of clients, including the Tubes, Willie Nelson, Michael McDonald and Jefferson Starship. However, much thought was given to the many concert dates to be performed in Europe and Asia.

"Toto wanted the entire stage instrument package and monitor system to be self-contained and consistent," recalls SSG's David Morgan. "Due to the great number of signal processors, crossovers and amplifiers, it was important that all of the




Figure 14: A regulated power distribution system offers each mix and stage equipment area two 20-amp legs of AC power.

racks be standardized, while travelling as compactly as possible."

The standard-sized electronics racks were fabricated by Flag Systems of thick birch plywood, and covered with a tough charcoal-gray exterior nylon carpet material. An inner, foam-surrounded birch frame protects the delicate electronic equipment. The racks measure 30 by 24 inches, and fit either three across in a 90-inch truck, or four across in the new 99-inch trucks.

Due to the microprocessor-based functions of many electronics devices, a clean, consistent source of AC power was considered essential. A compact regulated power supply was designed and fabricated by SSG (Figure 14).

"This distro serves the stage area, the monitor system and the house mix area," explains Schubert. "Each performer and console area has two 20-amp legs of clean, regulated electrical power. Every man is on his own breakers. If the AC starts to drop or surge, the regulators automatically compensate, and can be set to allow

Figure 15: House mix engineer Clive Franks at the Gamble HC40-24 console. A Yamaha M1516-A submixer handled drum and percussion inputs.



you don't think you can afford Meyer sound?

YOUR COMPETITION CAN.

TOURING REINFORCEMENT
STUDIO MONITORS
STAGE, DISCO, RELIGIOUS

Call Mike Harris or Barry Ober at

HARRIS AUDIO SYSTEMS, Inc.

1962 N.E. 149 St., N. Miami, Florida 33181

(305) 944-4448







Figure 16: A separate Soundcraft Series 400 desk was provided for use by opening acts.

up to a 12 percent 'window' for the optimum voltage lever."

A custom-designed stage input panel/splitter system was assembled for the group, with separate record/broadcast capabilities for taking 96 lines on-stage into two 48-pair snakes.

A variety of unexpected difficulties can arise when taking such a complex live show to other countries. "We got to Japan, and were not even able to use our new Nady 701 wireless system because it turned out to be right in the middle of a Japanese television station frequency," Schubert recalls "Over there, however, products are available for use which cannot be purchased here in the States."

House Mixing

Shep Lonsdale and Clive Franks share mixing duties for Toto. The primary mixing console was a Gamble HC40-24, and a Yamaha M1516-A submixer was set up to receive drum and percussion inputs (Figure 15). A separate Soundcraft Series 400 desk was provided for use by the opening act (Figure 16).

Effects processing devices included a Lexicon Prime Time II, AMS 15-80S and RMX-16 delay units, Yamaha REV-1, Lexicon 224X digital reverb, and an Eventide H949 Harmonizer. Ten Valley People Kepex II noise gates were channel-inserted for drum and percussion inputs. Channel-inserted compressor-limiting for vocal microphones was assigned to dbx model 160 and 165 devices. Four Yamaha C200 stereo cassete decks also were supplied for taping the show (Figure 17).

"This is my first time using this particular sound system," explains mixer Clive Franks, known for many years of touring with Elton John. "It's pretty exciting. One can get better live sound results from a custom-tailored and correctly-engineered system such as this one. It's good to have the designer out here with us, though... [Dirk Schubert] — that makes things go more smoothly, since some of the devices such as the crossovers are not off-the-shelf, familiar products."

Like Shep Lonsdale, Franks felt that sound systems for live-concert use have been improving over the years. "We seem to be getting more sound from a fewer number of cabinets than what you would have seen several years ago," he notes. "Improved array design and increased amplifier performance are all part of it."

Lonsdale concurs: "Years ago, we made the best out of whatever we had. If you were good at what you did, you learned how to get the best sound out of anything, because so many of the available systems were poor in quality. It's pretty easy to find good systems these days, as we all keep learn-

ing about what it takes to do the job right."

House System

Schubert Systems Group's loudspeaker arrays comprise multiples of a three-way rectangular "column" cabinet, each of which houses two JBL Model 2220 15-inch speakers, a Bi-Radial horn with a two-inch compression driver, and four JBL 2402 tweeters. The cabinets are easily assembled into hanging arrays (Figure 18).

Large subwoofer cabinets, each housing four JBL Model 2245 18-inch loudspeakers in a ported rectangular






Figure 17 (left): House equipment racks held a variety of signal processing devices, including a Lexicon Prime Time II, AMS 15-80s and RMX-16 delay units, and dbx compressor-limiters. Four Yamaha C200 stereo cassette decks were available for making reference recordings of each concert. Figure 18 (right): A total of 36 three-way loudspeaker enclosures, each housing two JBL 2220 loudspeakers, a Bi-Radial horn with 2441 driver, and four 2402 compression tweeters, were supplied to the tour.

TOTO WORLD TOUR

box, provide low-frequency reinforcement below 100 Hz. Stacked on the floor next to the stage, ramps also allowed these boxes to serve as an additional performance area for the acrobatic lead singer (Figure 19).

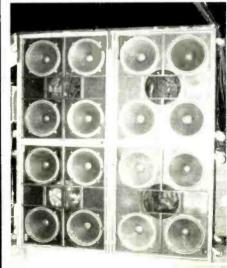
Amplifier racks house five stereo

units each. Three 1,200-watt, one 800watt and one 400-watt speciallymodified Cerwin-Vega amps are currently employed, a combination that vields 300-watts to each 18- and 15inch speaker, 150 watts to each 2441 driver, and 25 watts to each 2402 tweeter (Figure 20).

"Having enough amplifier headroom to adequately drive the loudspeaker system and the reserve to respond to transient peaks is very important to us." observes SSG technician Mike Ferrara.

A 200-amp, three-phase power distribution system drove the C/M Lodestar hoists used to "hang" the sound system, and supplied the main amplifier racks. A neat, modular I-beam system with heavy nylon straps suspended the speaker arrays; one rigging point with a one-ton motor suspended a single beam and four speaker cabinets. For venues averaging 10,000 seats, SSG supplied Toto with 36 three-way cabinets and eight subwoofers, giving a total of 32 18-inch

Figure 19: Large subwoofer cabinets, each containing four JBL 2245 18-inch speakers, provide low-frequency reinforcement below 100 Hz. Stacked next to the stage, the top surface of the cabinets offered an additional performance area for the acrobatic lead singer.



HUSH!



There is only one HUSH. But there are three models, and all three come from Rocktron. We call them the HUSH II Series. If you aren't using a HUSH II, you aren't getting peace and QUIET!

Ask the pros. They're already using HUSH IIs to quiet their guitars, and their guitar effects, and keyboards, and keyboard effects, and amplifier pre-amps, and p.a. systems, and monitors, and studio tracks, and tapes, and records, and single-coil pickups, and to eliminate unwanted feedback, and to quiet mixdowns, recording systems, compressors, digital delays and anywhere else they have a noise problem.

With an effective single-ended noise reduction of greater than 30dB, nothing can compare to a HUSH II, or a HUSH IIB, or a HUSH IIC.

See Your Rockfron Dealer.

All products patent pending



Auburn Heights, Michigan 48057 (313) 853-3055



Figure 20: SSG amplifier racks housed three 1,200-watt, one 800-watt one 400-watt specially-modified Cerwin-Vega power amps; 300 watts of power is available to each 18- and 15-inch speaker.

speakers, 72 15-inch speakers, 36 twoinch drivers and 144 compression tweeters.

Conclusions:
Performance Sound
With enough consoles and digital

signal processing gear in this one touring system to fill a couple of audio rental supply houses, one begins to wonder where the trend towards extensive hardware for live-performance use will stop. A concert sound setup such as this one is extremely costly,

and is far beyond the average system on the road today in terms of its complexity.

However, the extra care taken to assemble the audio tools required to achieve live duplication of recorded music deserves more than a few compliments. The concert that this writer attended at the Arizona State University Activity Center featured an extremely well-crafted mix, with subtle nuances and effects not often heard in live rock concert settings, particularly of the one-nighter variety.

The stage-area submixers were perhaps instrumental in achieving the excellent end result. The SSG system presented the detailed mix to a lively college-age crowd with power to spare. Full-frequency coverage was welldistributed throughout the listening area. Twenty years ago, a "rock and roll" show had one soundman, perhaps 12 stage microphone inputs, and whatever house-sound cluster was available that night. As I sat and listened to six experienced board operators mixing down 136 inputs on \$300,000 worth of consoles and effects into high-fidelity hanging speaker arrays, the distance that the concert sound industry has traveled in those two decades was remarkable to behold. Now, if we can only "fix" those sporting-arena acoustics!



NISUAL MUSIC SCENE

The Growing Impact of the New Medium on Today's Recording and Production Studio Industry

Adrian Zarin reviews recent Audio-for-Video Developments



to avoid the conclusion that in several areas this infant industry has grown tremendously. On the artistic front, we've witnessed Music Video's evolution as a narrative genre through the incorporation of dialog, sound effects, and an overall directorial approach that is much indebted to feature films. Aesthetically, it's clear that video clips still have a long way to go. In particular, directors need to solve the problems of integrating two distinct art forms: music and storytelling. But, by incorporating basic narrative structures into their clips, directors have brought Visual Music into a new era of sophistication. For confirmation of this new era's arrival, one need only consider the impact of such productions as David Bowie's 20-minute video Jazzin' for Blue Jean; as an especially effective blend of music and narrative, Blue Jean stands as a promise of good things to come.

In many respects, however, Music Video's dramatic growth on the business front has all but overshadowed the artistic strides made during the last year or so. In broadcast, the past year brought many new Music Video outlets to both cable and the networks. We even saw several contenders rise up and challenge MTV's autonomy as our only 24-hour source of Music Video. While the most formidable of the challengers - Turner Broadcasting's projected 24-hour cable Music Video network - never made it past the first round, it still seems that MTV's title as video's sole tastemaker has passed into history.



And while all this was taking place, Visual Music was becoming more and more of a big seller on the home videocassette market, via concert tapes, clips collections from leading artists, and rock-related feature-film releases.

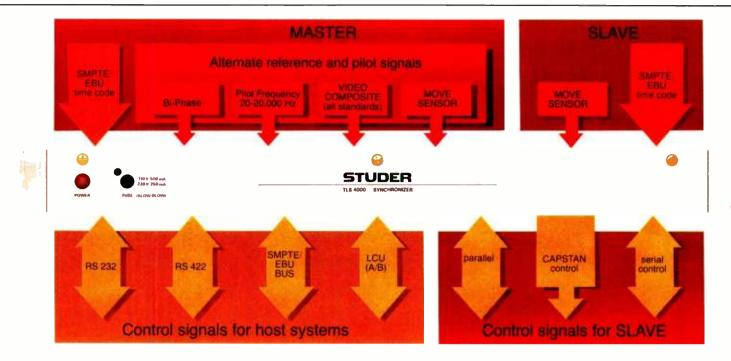
So while directors and their creative teams pushed Music Video forward as a valid entertainment form (with value outside the promotional realm), business forces in the industry were hard at work creating more and better ways to bring Music Video to the public. Interestingly, both of these developments posed new challenges for the audio side of Music Video production, that oft-neglected dimension that has been the special concern of *R-e/p*'s regular "Visual Music Scene" columns.

The narrative use of dialog and effects posed new problems for audio engineers in terms of synchronizing sound and picture, while incorporating these extra aural elements into the soundtrack without encroaching on the music. And in both the broadcast and home markets, audio quality became a hot issue. Complaints were heard from programmers and viewers alike regarding the poor audio quality of the video clips broadcast on network TV and, occasionally, those sold for home use. The advent of Stereo Television has made the need for high-quality broadcast audio all the more dramatic.

Meanwhile, one of the newer 24hour music channels, the Discovery Network, which planned to begin broadcasting June 1, will utilize audio as a leading selling point. Its organizers are eagerly publicizing plans to transmit the three-dimensional effect of Holophonic sound on UHF. (See the December 1984 "Visual Music Scene.") MTV, for its part, began distributing digital stereo audio to affiliates on January I, via Dolby's new Adaptive Delta Modulation system. And on the home front, LaserDisc players, Beta Hi-Fi, and the new VHS Hi-Fi format have created a demand for home cassettes with audio quality comparable to, if not better than, records and audio tapes.

As a result of all these developments, audio professionals working in the Music Video field have seen a gradual, but undeniable, increase in audio awareness and sophistication on the part of their colleagues. The audio concerns of the contemporary Visual Music scene have affected everyone from record company video executives to producers, directors and costume designers. At the same time,

Studer Audio: Production Versatility



Studer's flexible approach to synchronization in audio, video and film production.

The new Studer TLS 4000 synchronizer system offers extraordinary flexibility across a broad range of audio/audio, audio/video and audio/film synchronizing applications. And, thanks to its modular design, the TLS 4000 system can expand along with your growing facility.

Lock in a Box. The TLS 4000 "black box" unit functions as an extremely accurate chase lock synchronizer for one tape transport. It resolves two SMPTE time codes of any standard, and it will also accept pilot frequencies, video frame pulses, film bi-phase pulses, and move pulses. The RS232/422 serial port links the TLS 4000 synchronizer (in single or multiple units) to centralized controlling and editing systems.

Local Control Unit (LCU). A separate Local Control Unit for

the TLS 4000 is available in two different versions: the basic version (type B) for many common applications, and the extended version (type A) which offers enhanced display capabilities as well as WAIT LOCK, SLEW MODE, LOOP, and CUE + GO-TO operating features. The compact Local Control Units fit in standard 19" racks as well as in the extended console overbridge on Studer A810 recorders.

Suit Yourself. Modular design lets you tailor a TLS 4000 system to fit your particular needs – present and future. For more information on Studer synchronizing systems, please write or call: Studer Revox America, 1425 Elm Hill Pike, Nashville, TN 37210; (615) 254-5651.





Top to bottom: Type B LCU, Type A LCU, "black box."

careful and thorough audio preparations have become essential in every phase of producing Music Videos — from the delivery of the master audio tape to the production company, to the final phases of post-production. At every step along the way, however, it is still common for audio problems to arise. While awareness of the audio engineer's requirements has grown, it is clear the further education is still in order.

Audio Masters for Music Video

Among the discussions held at last Fall's Billboard Video Music Conference - perhaps the industry's largest year-end gathering of Music Video professionals - was one panel devoted to various activities of "The Behind-the-Scenes Team." The panel included representatives of virtually every technical craft involved in the production of music videos — including audio engineering. Representing the audio perspective was Gordon Skene, a veteran film and television sound engineer whose Music Video credits include Michael Jackson's Billie Jean, plus clips by Toto, Fleetwood Mac, Pat Benatar and countless others.

"Sound appears to be the thing that most people take for granted as just 'being there' in a Music Video," Skene commented in his opening remarks. "But the quality of the sound that ends up on a video clip pretty much depends on the record company and the master tape of the song that it provides."

Elaborating on his remarks after the conference, Skene explained that "the problem with a lot of record companies is that the people in the video departments, who make a lot of important decisions on a production, are not always aware of how crucial a first-generation sound source is. We've gotten master tapes that would drive you nuts — 7½ ips quarter-track, highly questionable stock, that sort of thing.

"The other problem I have is with different versions of the song. Say there's a four-minute version and a five-minute version. Maybe the New York office only has a master of the five-minute version, and we're shooting to the four-minute version. We sometimes get stuck with a situation where somebody makes quick dub of something, and that's what we use as our audio master. I did a Tyrone Bronson video for CBS where the New York office accidentally sent us the wrong tape. The artist's management was freaking out. The only available recording of the piece was on disc. So we ended up having to transfer from the record!

No matter where or how it origi-



nates, a low-quality master can compromise the effectiveness of a clip before the first day of shooting begins. The less-than-ideal scenario that Skene lays out is confirmed by another audio engineer in the music video field, George Johnsen, proprietor of EFX Systems in Burbank, Johnsen first appeared in "Visual Music Scene" in connection with his resourceful sound effects work on Michael Sembello's "Automatic Man" (see April 1984 issue of R-e/p). Over the past year. Johnsen has had the chance to witness his share of problems with audio masters that have come through EFX.

"We sometimes have a problem with the label sending out a third- or fourth-generation copy of the song," he relates. "In post production, we have to go down at least two more generations to get the music back to the video master, so the audio quality gets pretty poor. There are now a number of video production houses though, that are requesting either the original master of the song or a safety copy of the master from which to make their transfers.

"So, in many respects, things are getting better; in other respects they're getting a little worse. The labels are starting to be aware of the fact that a sync tone and timecode are needed on the master, but they're not always putting them on correctly. We sometimes get half-inch copies that, supposedly, have sync and timecode on them, but, unfortunately, the sync [timebase] is not always referenced to the timecode."

Which brings us to the topic of digital music masters for Music Video projects. As the practice of mixing to digital two-track grows, the record labels are beginning to furnish digital masters to video production companies. In addition to improving audio quality, PCM masters recorded on videotape help out with some common sync problems as well. This aspect was pointed out in a follow-up interview with Tom Davis, whose contribution to Philip Bailey's I Know (one of the first Music Videos to incorporate dialog and sound effects) and Van Halen's Jump, a video on which he tackled the problems of a final music mix that differed from the mix used in shooting the clip, were detailed in the April 1984 "Visual Music Scene.'

"You don't run into as many sync problems with digital masters," Davis explains, "because they have their own control track and sync track. Also, because of the very nature of digital audio, you can't play a digital tape off reference. It only takes one reference frequency — which is 59.94 Hz[the NTSC video field rate] — and that's that."

Davis, Skene, and Johnsen all report that they've worked on several projects in recent months for which the record company furnished a digital master, commenting that those projects went more smoothly and sounded better than projects based on analog masters. As the popularity of digital recording and mastering spreads, audio engineers specializing in Music Video will no doubt be working with more and more digital master material. For the time being, they are doing the best they can with what they are given. ... continued overleaf —

Location production of a video for "No Way Out," from Jefferson Starship's recent album, Nuclear Furniture, directed by Irv Goodnov. Pictured: David Freiberg and Paul Kantner.



R-e/p 64 □ August 1985

CREATIVE CONCEPTS PRODUCES CATS MUSIC VIDEO

reative Concepts, a new Music Video production company, earlier this year completed a five-minute video of "Rum Tum Tugger" from the Broadway production of Andrew Lloyd Weber's musical Cats. Principals in the production company are Lou and Richie Vetter, co-owners of New York's Blank Tapes Studios, who have joined forces with Jeff Lee, production stage manager, and T. Michael Reed, Cats' dance supervisor.

Featuring actor/singer Terrence V. Mann, who performed the song in the original Broadway cast, and just finished filming a lead roll in the film version of A Chorus Line, the \$250,000 Cats Music Video is described as the first to be produced for a Broadway musical. "Music Videos of feature film and recording artists have already proved their worth as promotional tools, but this is the first time a theatrical production has tapped the medium," says Richie Vetter. Cats recently launched a national touring company, and a third production played in Los Angeles earlier this year. The Shubert Organization expects our Music Video to become a powerful asset in spreading awareness for the show."

In addition to its distinction as the first Broadway musical Music Video, "Rum Tug Tugger" is also said to be one of the first videos recorded digitally. Blank Tapes Studios owns a Sony PCM-3324 multitrack, and Vetter considers that digital recording was crucial to maintain the integrity of the original music. "The original cast recording features a large orchestra of more than 20 pieces," he explains. "We felt that a cleaner, more open sound would work better for the video, and incorporated synthesizers and a drum machine when we re-recorded the song at our studio with Terry Mann. We then added guitar and horn tracks. With our digital recorder we were able to eliminate loss of quality due to multiple transfers, and we came out with a sound that was far superior to traditional analog technology."

"As Stereo TV becomes more widely entrenched in the marketplace, the recording techniques for Music Videos are going to have to become far more sophisticated," offers company principal Richie Vetter. "If Broadway musicals and touring shows find that our Cats video is having a positive effect on the box office, we expect to see a real flow of production work from that quarter. With our combination of recording expertise and Broadway musical background, we hope to carve a solid nitch for Creative Concepts in this newly emerging area."


The Cats video was filmed over a six-day shooting schedule, with three days on stage at New York's Longacre Theatre where a special set was constructed. "It was impossible to shoot at the Winter Garden Theatre where the show was based," Vetter recalls, "because our lighting, sound, and time requirements would have played havoc with the show's performance schedule."

Director of photography was Michael Negrin, cameraman for many Billy Joel videos. David Seeger of Today Video served as editor, cutting feature film-style to pre-recorded music tracks. Co-producer Lou Vetter credits Willie Austin of Glen Glenn Sound, L.A., David Smith of Editel, NY, and Sid Zimet of Audio Force, NY, with providing solid advice on digital recording aspects for the video. "The technology is still quite new," Vetter explains. "Sid Zimet was particularly helpful in synching the digital audio track to the rough cut picture for the final underscore and mix. There weren't many of these Sony digital recorders in the field at the time, and it was very helpful to have experts like these available to answer questions based on their hands-on experience.

"We came to terms with the evolution of the recording industry," he continues, "and decided that if we are going to continue to maintain an active part in the business we have to change with it. Our purchase of the Sony PCM-3324 digital recorder, our new Studio D, which was especially designed for audio-for-film and -video, and our entrance into Music Video production with Creative Concepts are all major steps designed to place us in the front ranks of the music and Music Video production scene."



Cast of Andrew Lloyd Weber's Cats during production of a five-minute video for "Rum Tum Tugger," which is probably the first Music Video to be recorded digitally using a Sony PCM-3324 multitrack. A special stage set was constructed for the shoot at New York's Longacre Theatre.



Remix of digital multitrack tapes of the Cats' "Rum Tum Tugger" at Blank Tapes Studios, New York. L-to-R: Jeff Lee, Lou and Richie Vetter, of Creative Concepts.



After some bad experiences, Skene reports, "the production companies I work with have adopted a more-orless standard policy for working with audio masters. Whatever we get hopefully it's the best possible master, but that's not always the case - goes over to Glen Glenn Sound [Hollywoodl, where it is transferred to a 15 ips half-inch tape. Channels one and two have stereo audio; channels three and four, respectively, have SMPTE timecode and 60 Hz sync tone. That tape then becomes the master tape for the project, from which they they strike a Nagra copy for playback in the field and all other copies that they need. This helps to keep things uniform, but by the time you lay your final audio back to your video master. you're ostensibly three generations down, no matter which way you look at it."

Audio on the Set

As a specialist in on-location audio, Gordon Skene has seen his responsibilities increase over the past year from simply playing back the music track on the set to recording dialog and effects and, on occasion, juggling the problems of recording audio during playback. Although it is a fairly straightforward operation, playback of a track on the set can entail a few difficulties. Because of budgetary considerations, or simple misunderstanding of what is required, Skene explains, the production company will often request a playback PA sys-

tem that is woefully inadequate for the task at hand. Although the playback sound does not turn up on the final videotape, it can, says Skene, be crucial to an effective performance on a music video.

"Musicians are often incredibly apprehensive about performing in a video, especially if it's their first; they like to hide behind their music a bit. They want a substantial volume level in their playback. American bands, in particular, like to work with performance-level playback and will play live at a level to match that - if they're doing a performance clip. The artist's attitude often is: 'I want to be able to really feel the track so I can give out the kind of intense emotion you want on this film.' If the producer isn't willing to give the band this, chances are he is going to get a lousy performance.

"What I generally use in a situation like that is a standard BGW 750 power amp. I'll also use a graphic equalizer on occasion. A lot of people think that is going too far for just a playback system, but it enables me to get different settings for the two output channels of the BGW. On one channel, for example, I can emphasize high-end for the drummer, and then equalize the second channel to suit the other members of the band. I will sometimes go through a small Yamaha



mixing board as well, just to have a little more control over the playback. What I use for monitors depends on the band and the situation — it can be anything from two small stage monitors to four large cabinets like the Klipsch La Scala."

Most dialog recording for Music Videos takes place on the set; looping is generally reserved for big-budget productions. Also, when the lines are to be spoken by the musical artist (i.e., not by professional actors who are familiar with looping procedures), many directors feel they can capture a better performance on the set. The fact that there are usually only a few lines involved makes this approach a practical one.

"The techniques used to record dialog for a Music Video are no different than what they would be for a film," Skene offers, "as far as microphones, mike placement and the aural perspectives involved. Engineers coming from a video or recording studio background might think about it differently, but I just draw on my film background. Generally, I will use a Sennheiser 815 or 816 on a boom, and hire a boom operator. I've also been

using some Schoeps microphones lately, and find they have a very natural sound that is good for this kind of work."

As in film-sound recording, radio mikes are planted on actors and musicians that have lines to speak, and are used in long shots where it would be difficult to keep a microphone boom out of the frame. Although this approach works well in most cases, as Skene relates, minor difficulties sometimes arise.

"This is an area where the wardrobe department gets involved. For
example, I recently did a video with
Apollonia [Prince's sultry musical
cohort] where we decided to use radio
mikes. We found, though, that it was
physically impossible to use a radio
mike on this girl because she wasn't
wearing enough clothes to conceal
one! We were shooting exteriors in a
park and had to do the best we could
with a shotgun mike. Luckily, it ended
up working out fine."

In the majority of cases, there is no need to have the music track playing back while dialog or effects are being recorded on the set. Once in a while though, it becomes necessary for some or all of the people on the set to hear the track while recording is taking place — in order to mime instrumental or vocal parts, for example, move in time to the music, show a reaction to the music, etc. In such cases, the people who need to hear the track are outfitted with earpieces containing miniature receivers. For performance videos, audience reaction scenes that require audio recording on the set are often handled with the aid of a "boom box."

"It's a low-frequency tone generator that functions as a metronome," Skene explains. "We figure out the tempo of the song, and the tone generator will put out regular pulses at about 30 or 35 Hz. It's barely audible. During the mix, we can just EQ it out."

Post-Production Audio

The problems of incorporating dialog and effects into Music Videos also extend to post production. Facilities like George Johnsen's EFX, which combine record experience with postproduction work for film and TV, have emerged as problem solvers for directors working in this new genre. Over the past year, EFX has provided transfer and sweetening services (including dialog and effects work) for video clips by Molly Hatchett, Earth, Wind and Fire, Los Lobos, Ratt, Chaka Khan, and Diana Ross, among others. According to Johnsen, the ability to integrate record-quality audio technology with film/TV techniques is what has made EFX a popu-



THE HIGH COST OF VHF WIRELESS IS NOW HISTORY

Samson VHF wireless systems have established a reputation for superior performance, innovative design and proven reliability in a wide variety of commercial sound applications. We offer a full line of VHF wireless systems from *\$475 to *\$1474 to fit the most cost-conscious budget. More proof that professional VHF wireless doesn't have to cost what it used to.

WE TOOK THE WORRY OUT OF WIRELESS

Samson Music Products, 124 Fulton Avenue, Hempstead, New York 11550 (516) 489-2203 TLX 510 222 1630 In Canada: Omnimedia Corporation, Ltd., 9653 Côte de Liesse, Dowal, Québec H9P 1A3 514-636-9971 *U.S. Suggested Retail



lar post-production house for music videos.

"What you need is a facility with TV/film experience, but which is geared to music," he comments. "Obviously, you can't have a Music Video with dialog that sounds like standard television fare; it wouldn't go over on a high-fidelity music clip. You have to match up your music, dialog and effects, making sure that the dialog is clean and that you don't have nasal-sounding dialog tracks encroaching on lead vocals. The tricky part of it was making sure that the dialog that was recorded [on location] matches the environment created in the visual part of the program."

But by far the most frequently cited audio/video integration problem encountered - and one that has cropped up a good many times in these pages is the problem of effectively synchronizing sound with picture. In most cases, the difficulties have their origin in the more-or-less standard practice of shooting music clips on film (be it 35mm or 16mm) and then transferring to videotape either for editing or audio layback. Problems arise from the fact that film equipment runs at a speed which is referenced to a resolve frequency of 60 Hz, while video equipment is referenced to 59.94.

Johnsen explains how problems of this nature can arise, and details EFX's procedure for making the necessary speed conversions:

"We start by making a half-inch, four-track transfer of the song, which is provided by the record company. The four-track has timecode and a 60 Hz reference tone printed on it to provide us with a constant sync reference—the original audio master goes back to the record company and is never used again.

"We then make Nagra field copies from our half-inch four-track. The Nagra has a feature called 'pilot tone,' which is the 60 Hz crystal-generated — or crystal injected — pilot frequency that allows you to have that machine resolve in playback. In other words, it plays back at *exactly* the same speed at which it was operating when it recorded [the guide music track]. The film cameras are also crystal controlled to a reference of 60 Hz, or a subdivision of 60 Hz, so that they are running at *exactly* 24 fps or 30 fps.

"When you go to post," he continues, "99 times out of 100 you're transferring [film to videotape] on a Rank Cintel [telecine], which is referenced to 59.94 Hz. Since your shooting reference was the equivalent of 60 Hz [which corresponds to a film rate of either 24 or 30 fps] there is a speed

shift from 60 Hz to 59.94 Hz. We therefore have to speed correct our half-inch, four-track audio master so that its 60 Hz reference conforms with the 59.94 Hz reference of the Rank Cintel.

"We start with the 60 Hz that was on our half-inch and reference that to 59.94 Hz, so that the audio is slowed down [by a corresonding amount]. Then we lock up our half-inch machine to a one-inch, C-format VTR and transfer the audio tracks over to videotape. This means that we now have a one-inch, C-format editing master that is speed corrected to match the Rank Cintel master."

The speed-conversion problem can be worked out in a number of ways.

Incomparable!



Cipher Digital's Model 735CD Time-Code Reader/Event Controller

The Model 735CD — a full function, full speed Time Code Reader with eight-channel event controller/coincidence detector — incorporates features you won't find anywhere — at any price. Easily programmed from the front panel or optional RS-232/422 serial port, the 735CD provides frame accurate, contact closure control of remotely activated devices.

TYPICAL APPLICATIONS

Video Production:

Character Generators Animation Stands Switchers Special Effect Generators

Machine Control:

Activating VTR's, Film Chains, etc. Multiple ATR Sequencing Time-of-Day Events Alarms

Invaluable. Incomparable. In stock at \$2,160.

For detailed information or demonstration of the innovative Model 735CD. contact our Sales Department:



Sales/Marketing Headquarters: 215 First Street • Cambridge, MA 02142 Tel: (617) 491-8300 • Telex: 928166

an SMI group company

according to Tom Davis, who also reports seeing film/tape problems plague a good many Music Video projects. "An audio tape can have either 60 Hz or 59.94 Hz [sync/resolve tone] on it. It can have just timecode, or timecode plus one of the two reference frequencies. The main thing is to be consistent in what you do throughout the project. That is why I strongly recommend that a qualified audio supervisor should be hired — either by the record company or the video production company — to oversee the project. I've seen too many producers and production companies try to handle it themselves. They will have a rental company supply the audio equipment, a different company do the transfers . . . too many unrelated people get involved. No one knows what the others did, so you end up with a tangle of different formats in post production.'

According to George Johnsen, film/tape speed conversion problems have also served in the past year to inhibit the practice of remixing the music to suit the visual perspectives of the finished picture.

"Only a couple of clips have been remixed that way this year," he reports. "Artistically, remixing for the video is definitely the way to go, but if you remix the song to match the



video, that means you have to speedcorrect the 24-track master. Usually, you don't find a 24-track master with enough open tracks to accommodate the necessary reference code and timecode."

Digital Technology

The practice of digitizing the final audio mix that is laid back to the video master is one that has gained popularity during post production on Music Videos.

"I'm seeing a lot more digital audio going on," Tom Davis observes. "I won't say it's being used on every clip, but it is happening on a regular basis. On a number of projects I've done that were specifically designed for home video distribution on LaserDisc or Beta Hi-Fi, we delivered audio on either a one-inch or \%-inch videotape master that had a soundtrack digitally encoded with a Sony PCM-1610. There are still high-quality audio projects where we don't use digital, of course. What we often do in those cases is lay back the audio to the oneinch videotape master with Dolby A noise reduction, and then they will decode it in the mastering process.

"A lot of times we'll deliver a fourtrack audio tape master with Dolbyencoded stereo tracks and the same timecode as the video master. A fourtrack audio tape machine will give you much better quality than a oneinch video machine. But delivering digital audio is better still. That's true even if all prior stages of the project were analog. If you digitize the final audio mixdown, the resulting audio tracks will be extremely quiet, and you won't suffer generation loss."

Davis feels that the popularity of digitizing the final audio for Music Videos will continue to grow. Many engineers, he explains, are still a little unsure of the correct procedures for digitizing audio tracks, but these doubts are likely to diminish with time.

"A lot of people are getting hip to the fact that there's no big trick to doing a digital master," says Davis, "as long as your engineering staff is used to it. The 1610 format [for example] will work on any helical videotape machine. Typically, we use the "4-inch Sony BVU-800 U-Matic Series at Pacific Video [the facility at which Davis is based], but you can even go to the one-inch format. You basically just lock up two machines and decode the audio from the playback machine, through the 1610, onto the record machine."

The process does demand careful attention to a few details, however. For one thing, Davis stresses, it is important to remember to reference the digital sampling rate of the 1610 to 59.94 Hz.

"Plus," the engineer adds, "you have to remember that the 1610 essentially becomes the timebase corrector for the [video] machine that is recording, which means that you have to disconnect the [VCR's] timebase corrector, if it has one. Typically, if you rent a 1610 from a rental house, they send you the 1610 with a 4-inch videotape machine. You plug them together and it all works. In an editing house you have to be careful though, since all the machines are usually set up for editing, and have their own timebase correctors, which are interfaced into the facility's computer system. So you basically have to strip down the timebase corrector on whatever machine you are using, and let the 1610 become the timebase corrector.'

Looking Ahead

Digital audio, as Tom Davis points out, no doubt will play a role in solving the two most glaring audio problems that still face Music Video — those of overall audio quality, and synchronization between the various visual and aural elements of a program. But the real key to solving both

Faster, Easier, Superior

SOUNDMASTER Audio Editing System



SOUNDMASTER offers **computer assisted** audio post production capabilities previously available only to videotape editors! **Highlights**

- Four machine control from one color coded keyboard.
- Real time status monitoring of all tape transports at a glance.
- 2500 event edit list memory which can be easily manipulated and stored to disk.
- · Unmatched speed, ease of operation and flexibility.

Let **SOUNDMASTER** save you the time, money and frustrations which outdated audio editing systems presently cost you.

SOUNDMASTER is marketed exclusively by:



Amtel Systems, Inc. 400 W. Cummings Park Suite 4750 Woburn, MA 01801 (617) 938-8551 problems lies with the people involved in Music Video as much as the technology. Improved lines of communication between those responsible for every phase of a Music Video project is the only real means of achieving the type of consistency that insures high-quality audio and freedom from sync problems.

At the present time, Music Video provduction is still very much a haphazard business. The popularity of the genre has exploded much too rapidly and unpredictably, it can be argued, for the industry to form a detailed and uniform approach to creating visual music. This facet, however, is the very thing that has made Music Video so fascinating to watch in the past few years - both on the screen and behind the scenes. It shares this quality with all the Big Moments in pop music: the birth of rock in the Fifties: the British Invasion of the Sixties: the Punk/New Wave onslaught of the Seventies they've all been enfants terribles, whose alarming rate of growth far outstripped parental control.

But, having made it out of infancy, Music Video must necessarily face the organizational strictures of adult life. Last year the first steps were made toward unionizing the Music Video industry. It's too early to say how unionization would affect the audio aspects of the genre — or, for that matter, its overall artistic content and quality. Meanwhile, audio engineers themselves have felt a need for better organization of their craft within the Music Video industry, and have come up with several suggestions of their own.

"Maybe there needs to be an RIAA-type of organization for Music Video," Gordon Skene offers. "An organization which insures that everyone is given a certain set of guidelines for tape formats, procedures, and things of that nature. Or maybe it could take the form of an AES pamphlet (or series of pamphlets) explaining the technology, such as Nagra sync and other film procedures, to AES members. Sound for films is definitely an area for which audio engineering schools should offer a few classes."

A central organizing body responsible for technical standards is an idea that holds a lot of appeal for many audio engineers working in the Music Video field. Visual music, though, may be still too much of a maverick industry to accept this type of organization.

"You have a lot of real individuals who are doing Music Video," comments George Johnsen, "and they're coming to it from all different kinds of backgrounds. In putting together any kind of central organization, the first

problem you would have is an attitude of 'This is my magic way of doing it, and I'm not going to change it for you.' Secondly, a lot of people involved in the industry are far too busy to participate in this kind of organization. Thirdly, Music Video is just not an organizable type of industry right now, because of the type of creative people who are involved in it."

On a more grass roots level, several facilities, including EFX, have begun holding informal, free seminars for Music Video professionals that want to learn more about the audio aspects of the craft.

"Our seminars are usually about 20 people strong," says Johnsen, "so

we're able to deal with specific examples and do the sort of things that would be impractical at a larger industry gathering. We're dealing with a new medium, and we think we can help people get a little hipper to what's involved."

Education is also what the "Visual Music Scene" has been all about. Throughout recent columns, I've attempted to focus on the most significant aspects of Audio-for-Music Video, and will continue to do so in the future. The coming year promises to be a pivotal, "stand-or-fall" period for visual music — aesthetically, commercially, and technologically. Stay tuned.

SIMPLY THE BEST!



Simon Systems is setting a new standard of excellence in professional audio signal processing equipment. It began with the DB-1A Active Direct Box. Boldly designed and independently powered*, the DB-1A delivers performance that blows every other DI away. The unique design of the DB-1A is based on totally active (transformerless) circuit with no insertion loss. And with features like line level output, rechargable battery capability, and automatic power system check circuitry, it's easy to understand why so many professionals refer to it as simply the best direct box money can buy!

Then came the CB-4 Headphone Cue Box. With four outputs independently controlled by conductive plastic stereo power controls, the CB-4 allows up to

four headphones to be driven from the same amplifier. A three position switch selects left mono, right mono, or stereo mix, and XLR input/output connectors are provided for paralleling additional cue boxes. It's no wonder why the CB-4 has become a standard in the industry.

And the tradition of excellence continues with the RDB-400 Integrated Direct Box. Based on the same design technique which made the DB-1A the premier direct box of the industry, the AC powered RDB-400 is four direct boxes in one. It can be rack or floor mounted and has countless uses. It features a totally transformerless audio circuit



design. line level output mode with infinitely variable trim, attenuation mode with stepped variable trim, input overload LED, speaker level input pad, balanced and unbalanced buffered outputs with front and rear XLR connectors, ground isolation switch, and a toroidal power transformer



The RDB-400 is a dream in the control room as well as on stage. Its versatility makes it useful as a pre-amp, buffer, line driver, level converter, distribution amp, and many other applications.

So the next time you think signal processing equipment, think like a pro: Simon Systems - Simply the Best!

Thanks for setting the trend:

PAUL ANKA SHOW•GLENN CAMPBELL•FLEETWOOD MAC•KENNY LOGGINS•JEAN-LUC PONTY

JEFF PORCARO•RED SPEEDWAGON•UNIVERSAL STUDIOS•TITO JACKSON



SIMON SYSTEMS

14201 Foothill #29, Sylmar, CA 91342. (818) 362-4000.



SYNCHRONIZING DIGITAL MASTERING AND MULTITRACK SYSTEMS WITH ANALOG TAPE, FILM AND VIDEO TRANSPORTS

An Overview of the Interface Capabilities of Sony, Mitsubishi, Studer, 3M, JVC and EIAJ-Format Systems

DIGITAL TRANSPORTS: Why are they so Different from Analog Machines?

an introductory article by Rodney Pearson, service coordinator, Solid State Logic, Inc.

ust when you thought it was safe to go into the studio, having learnt all there was to know about synchronizers, SMPTE timecode, and even the dreaded Drop Frame, along came digital tape machines with new buzz words such as Sampling Frequencies, Error Correction and Word Clocks. This article will present an overview of the methods of synchronizing digital audio recorders to analog recorders, video recorders and film transports, with particular reference to new techniques for film and video production.

Now that the major audible advantages of digital recording have been (more or less) accepted, some of the secondary advantages can be addressed. The manner in which digital audio is recorded requires the 16-bit

data stream be timed by a system clock to which all digital processors, such as analog-to-digital (A/D) converters, must by synchronized. This system clock offers several advantages: it allows, for example, absolute synchronization of audio tracks with other audio or video transports, while simultaneously eliminating speed variations and wow and flutter.

Digital audio is similar in many respects to video; in fact, several systems actually record the digital data on conventional video recorders. Even when synchronizing machines with SMPTE timecode, a timing signal at the Sampling Frequency — known as the Word Clock — must be transferred from the master machine, so that not only will the tapes run in sync, but all the processors will be synchronized to

one another

If digital data is to be transferred between machines it is essential, of course, that *all* tapes are recorded in the same data and track format, and at the same sampling frequency.

There are several important differences in synchronizing digital recorders, compared to analog machines. For example, the system clock runs at a frequency of 4 or 5 MHz, and supplies timing information not only to the digital processors, but also to the transport capstan and reel motors (or drum servo in the case of VTR-based machines). So, it is not sufficient to simply input a 9,600 Hz waveform to the capstan motor and thus control its speed until sync is achieved. Several synchronizers actually replace the system clock with a voltage-controlled oscillator (VCO), and thus vary both the processor and capstan speeds to maintain sync. Because of the precision of these timing circuits, analog recorders should always be "resolved" if they are to be used as a master transport for slaving to digital or video recorders. ("Resolving" simply means that a machine's timecode is itself locked to a stable time base before additional machines are slaved to it) ... continued overleaf -

R-e p 70 - August 1985

JVC Digital Audio. The artist's editing system.

Digital audio editing takes on new speed, simplicity, and flexibility with JVC's 90°C Mastering System. Anyone with a trained ear can learn to operate it in minutes and be assured of professional results of outstanding fidelity, accuracy, and clarity. And while sonic excellence is surely the 900's most persua-

sive feature, fexibility runs a close second; for not only will the 900 operate with 3/4" VDR's, but with VHS cassettes, too, with total safety and conficence, making it ideal for mastering digital audio discs and the increasingly popular ni-fi video discs. The DAS-600 consists of four principal components.

VP-900 Digital Audio Processor.

Two-channel pulse count mode processor. Several 16-bit micro-processors make it compatible with other professional production equipment such as cutting latines, synchronizers, and encoders. Dynamic range of more than 90 dB. Frequency response from 10 to 20,000 Hz I ± 0.5 dB), and low recording bit rate of 3.087 Mb ts/s at 44.1 kHz. Transformer-less analog FO circuits further improve sound quality and the analog-to-digital, digital-to-analog converter reduces distortion to less than 0.02 per cent, while an emphasis circuit improves signal-to-noise ratic. Logic circuit uses CMOS LSI chips for high reliability, compactness, light weight (48.6 lbs) and low power consumption.




Audio Editor Control Unit.
Electronic governor for routing coord nating, and executing all edit functions, both automatic and manual. All commands, from digital dubbing of original to master for continuous programs, to repetitive point-to-point manual dueing are regulated here.

TC-900 Y Time Code Unit. Actually two time code units in one, this unit reads and generates SMPTE standard time code and synchronizes the JvC exclusive BP (bi-parity) time code. Thus the DAS-900 will operate effectively

BP (b -parity) time code. Thus the DAS-900 will operate effectively with both time codes, a necessity when the System is to be synchronized with videc equipment.

AE-900V Digital Audio Editor. Simplicity itself to operate, this little number puts editing right in the hands of the artist, if need be. Precise to within microsecond accuracy, edit search can be carried out by manual cueing automatic scan, or direct address. It will confirm cut-in, cut-but points independently by recalling signals stored in memory. Digital fade control for adjusting relative levels

between criginal and master tape. Shift function forchanging edit points backward or forward in 2-ms steps for super-fine acjustment. And variable-gracient cross-fading function for smooth continuity at the edit point, variable in 0, 10, 20, and 40 microsecond steps. Auto tape locate function enables the user to locate the desired address on the briginal tape, automatically.



For a demonstration of the DAS-900 Digital Audio System, a Spec Sheet, or JVC's complete catalogue, call. toll-free

1-800-JVC-5825

JVC COMPANY OF AMERICA. Professional Video Communications Division, 41 Slater Drive, Elmwood Park, N.J. 07407.

JVC COMPANY OF AMERICA
Professional Videz Communications
Division

\$ 1985 VC Company of America

For addi-long Volumetion circle =47

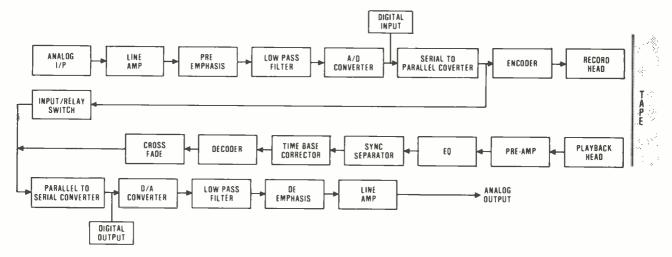


FIGURE 1: SIMPLIFIED BLOCK DIAGRAM OF A "TYPICAL" DIGITAL RECORDER

DIGITAL PRODUCTION

The nature of digital audio, with this precise timing and lack of generation loss, means that a great deal of manipulation of tracks is possible for example, there are systems in which it is possible to synchronize up to 15 digital multitracks through their respective remote control units. Since this adds up to a total of 360 digital audio tracks, any number of which may be transferred without degradation from one tape to another, the possibilities for those who are considering joining the Procrastinator's Association (I know several producers who are seriously thinking about becoming members!) are literally endless. (Assuming, of course, that you have a console with 360 inputs and the budget for almost \$2 million worth of tape machines!)

But seriously, this ability to "bounce" tracks without degradation is one of the major reasons for using digital audio instead of analog in film or video recording.

One of the reasons often cited by film-sound engineers for continuing to use large numbers of mag film machines, instead of analog multitracks, for dubbing is the simplicity with which individual tracks may be "slipped" — that is advanced or retarded to maintain sync with the visual action. Working with mag, tracks may be slipped by as little as one

sprocket hole (a quarter of a 24 fps frame, or about 10 milliseconds).

Using digital multitrack recorders, however, two methods of slipping tracks are available. Individual tracks may be retarded with millisecond resolution by simply inserting a digital delay line in the audio path. Another method, if time permits, is to copy the required track or tracks to another machine that is synchronized to the master via timecode. Then, by manipulating timecode offsets, tracks may be advanced or retarded. If tracks are transferred digitally, there will be no audible degradation or generation loss. The recent unveiling of digital effects processors and Winchester- or Hard Disk-based edit-

SYNCHRONIZATION AND EDITING FUNCTIONS OF THE STUDER D820X-2 DIGITAL RECORDER

by David Walstra, product specialist, PCM Systems, Studer International

he extensive synchronizing and editing capabilities of the D820X-2 Twin-DASH format digital two-track are made possible in large part by an advanced transport-control system. The transport's spooling and DC capstan motors are all under software control, allowing microprocessors to calculate and control tape movement in the fastest and most efficient manner. Spooling speeds as high as 15 meters per second (590 ips) permit very rapid access to cue points. Acceleration and deceleration is smooth and positive, even with 14-inch tape reels. (The 14-inch reel capacity allows the D820X-2 to record over two hours at 15 ips.)

The D820X-2 has extensive locate control facilities for fast access to the audio program. Locate keys are also under software control, thus allowing individual units to be programmed for specific customer requirements. The transport may be locked to external time references, such as word clock, sector clock, or composite video sync signals.

The varispeed control allows for a deviation of $\pm 12.5\%$. Of course, the digital output signals will vary accordingly, but a Studer SFC-16 sampling rate converter can be utilized to provide automatic correction during transfer to another digital recorder.

Remote Control and Synchronizing

Following the DASH format, the D820X-2 provides a separate timecode channel; all versions of the machine will have a timecode reader located in the deck with meter bridge display. The deck provides both serial and parallel remote control facilities. Parallel remotes allow for simple remote connections, and also provide required signals from the tape deck to the remote, while the serial (RS232, RS422) bus allows for easy interfacing to synchronizers, such as the Studer TLS4000. (Both the D820X-2 and TLS4000 will be compatible with the forthcoming SMPTE/EBU serial bus format.)

Editing Capabilities

The D820X-2 is designed to facilitate both tape-cut and electronic editing. Tape-cut editing is possible with complete confidence because of the DASH-Twin implementation, which offers data redundancy and "smart" data protection. Electronic digital audio editing will be accommodated with a system to be introduced by Studer following final market introduction of the recorder.

Even without an electronic system, the D820X-2 permits compilation of master tapes by digital-to-digital transfer. Levels can be




adjusted in the digital domain during copying, and the timecode channel ensures accurate starting and stopping times.

Cue channels are provided for monitoring in the spooling and cueing modes.




LOCK AROUS



LONDON NEW YORK

DTHECLOCK.



LOS ANGELES

TOKYO



he ability to synchronise video and audio recorders is an increasingly vital facility required in studios a lover the world. As much as three-quarters of today's audio recordings involve a visual aspect and recording is more international than ever before. Basic tracks in New York, string and brass overdubs in London, dubbing in Los Angeles ... modern international productions need an international standard for machine synchronisation, and there's really only

one: Q-Lock by Audio Kinetics.

It's the same all over the world. The simple, uncluttered controls. The custom interfaces that suit your machines. The remarkable software capability. The integrated system with built-in expansion possibilities. It all adds up to accuracy and ease of use, and that means speed and creative flexibility. It means Q-Lock. If you're looking for an international standard, you've found it.

Now, more than ever, you need to keep in sync with the times. Lock around the clock – with Q-Lock.

Audio Kinetics Inc., 4721 Laurel Canyon Boulevard, Suite 209, North Hollywood, California 91607, USA Tel: (818) 980 5717 Telex 230 194 781.



DIGITAL PRODUCTION

ing systems, such as the Compusonics DSP-2000 and AMS Audio File—both of which are expected to offer direct digital inputs and outputs compatible with current recording formats—will allow such devices to be used without any loss of signal quality.

Digital Multitrack Operation

At this point, a brief description of how a typical digital multitrack recorder works might help to dispel any fears you may have about this new technology. So, if you pay attention, we'll learn about sampling frequencies, bit rates and error correction, but I promise we won't get involved in Nyquist Theorems or Sampling Algorithms, or any such advanced theory.

As shown in Figure 1, the analog input signal is fed to the line amp and level control, after which optional preemphasis may be added to optimize the signal-to-noise ratio. The 20 kHz lowpass filter prevents Aliasing by eliminating frequencies greater than half the Sampling Frequency. The analog signal is converted to digital, and the resultant Serial Data stream converted to Parallel Data. It is then encoded (in which data is Interleaved and Parity Bits added) and recorded by the record head. (See the accompanying Glossary for a detailed definition of these concepts.)

On playback, the signal is amplified and equalized before passing to the sync separator, which performs data extraction, demodulation and Cyclic Redundancy Checking, marking any errors with "flags." The serial data is then converted to parallel data, and any jitter in the playback signal absorbed by the Time Base Corrector, before the Word Data and Error Correction flags pass from the TBC to the Decoder, which De-Interleaves word data and performs error correction. The Cross Fader is used during Punch-In and Punch-Out sequences, crossfading between input and playback signals. Following the Input/Playback switch, Parallel data is converted to Serial data which, in turn, is then converted from digital to analog, lowpass filtered, de-emphasized (if required) and passed to the output amplifier.

As can be seen from the above explanation, data is being moved and processed at extremely high speed; our present sampling frequencies of 44.1 or 48 kHz are only the starting point. Thus it is imperative that *all* processors are locked to a common clock.

To see a practical example of the amount of data required to accurately reproduce a piece of music, consider the following example: a Compact Disc has a capacity of 70 minutes of music, yet if the same disc is used to store computer data, its capacity is a

staggering 600 megabytes — more than 3,500 times that of a floppy disk used on a Commodore 64! A single CD ROM, as they will be called, would be capable of storing the entire *Encyclopedia Britannica* or over 1,000 books, each with 300 pages containing 300 words; and still have space available for graphics to be displayed on a TV screen.

Towards the Future

The long and often complicated process of transferring sound from location recording to theatrical release may involve at least five or six generations, including brinch analog and 35mm formats. The resulting loss of transient response and degradation of signal-to-noise ratio has been endured by anyone that has paid good money to enjoy superb visual images accompanied by dubious audio reproduction.

The transfer of audio to videodisc, Beta or VHS Hi-Fi for replay in a high-quality home video/audio system may involve two more generations of one-inch Type-C video before reproduction on a system with audio specifications superior to those of any single link in the transfer process. In every one of the transfer stages (other than copying to Beta or VHS Hi-Fi), the audio quality suffers much more than that of the picture.

Since it is now possible to record digital audio on location using porta-

SYNCHRONIZING 3M DIGITAL MULTITRACKS WITH FILM AND VIDEO TRANSPORTS

by Frank R. Dickinson, president, Digital by Dickinson

During the past few years, there has been considerable interest in the locking of digital audio transports with video and film chains. As this interest slowly grew, this writer began conversations with several of the controller and synchronizer manufacturers in the hope that we would be able to buy a complete system. Since we could not find such a system, we set out to develop one that could do the job.

We felt that for frame-accurate editing, there were two basic considerations: one, to find a controller that would allow the most flexibility, ease of operation, and a system configuration that would be friendly to operate; and, secondly, to devise a means of interfacing the 3M Digital Mastering System with each other, to allow the transfer of digital data under control of a SMPTE timecode editor. And it was only after considerable investigation that this design philosophy was developed. I felt that the controller should synchronize the two machines, lock them together and transfer the data digitally. The controller would be used to coordinate the master and slave machines and find the correct in/out record points, thereby creating the ability to generate a digitally transferred tape equivalent to the Edit Decision List (EDL) supplied by a video editor.

The controller selected to handle this task was the Audio Kinetics Q.Lock, since A-K was the first company to develop an interface for 3M DMS digital system. At this point, with sketch pad and trusty wire-wrap tool in hand, an interface was constructed that allowed the Q.Lock to bring the two machines into synchronization at the correct SMPTE timecode location, and then to transfer the data digitally from the slave machine to the master machine according to the EDL supplied. Since the 3M machine is presently configured to allow the transfer of just one or all of the 32 available tracks, this same control capability is passed on to the timecode editing system. Such a fine degree of



A pair of 3M DMS 32-track machines aboard the Record Plant Mobile during an audio/video shoot for the Stevie Wonder Comes Home Showtime special.



▲ To provide a more accurate indication of recording levels during the Stevie Wonder Comes Home shoot, the DMS remote control and level-display unit was mounted on top of the Record Plant's API console meter bridge, in view of the engineer.

When it comes down to it...

A recording studio's reputation rests on two qualities. The first is its ability to help each artist deliver the performance of a lifetime. The second is the ability to help each producer capture those performances in exact detail, and to shape them at will.

The truly great studios are distinguished by their uncanny knack for making this kind of magic happen time and again. They are staffed by people who have mastered their art and know how to bring out the best. Because of their creativity, each of these top studios is successful in its own unique way.

Which makes it all the more remarkable that out of all the possible choices, the world's leading studios have independently selected a common standard of excellence for their mixing consoles and computers—the Solid State Logic SL 4000 E Series.

If you're searching for a first class studio anywhere in the world, we'd like you to have the latest SSL Network Directory. It lists over 200 data-compatible SSL rooms in 72 cities and 24 countries, complete with booking information. And if you're a studio owner wondering why your phone doesn't ring as often as it used to, we'd like to send you complete details on the SL 4000 E. Just give us a call. We're here to help.

Solid State Logic

Oxford • New York • Los Angeles • Hong Kong

Stonesfield • Oxford, England OX7 2PQ • (099 389) 8282 200 West 57th Street • New York, New York 10019 • (212) 315-1111 6255 Sunset Boulevard • Los Angeles, California 90028 • (213) 463-4444 22 Austin Avenue, Suite 301 • Tsimshatsui, Kowloon, Hong Kong • (3) 721-2162



DIGITAL PRODUCTION

ble processors and video recorders, then to transfer and edit this audio in the digital domain without any generation loss, the inherent advantages of digital over traditional techniques are obvious.

For those wishing to take advan-

tage of digital recording without disrupting established post-production routines, digital audio may be recorded on location and transferred to analog 35mm mag film for conventional editing by film editors. If this film is encoded with SMPTE timecode, an Edit Decision List (EDL) can then be generated, allowing the original digital audio material to be "conformed" by an editing system to duplicate the 35mm edits.

As the techniques used in recording studios merge with those of video and film Post-Production, new capabilities will be developed. As each of these disciplines learns from the others, the full potential of digital audio synchronized to other media will be realized.

SYNCHRONIZING SONY PCM-1610, PCM-3102/3202 AND PMC-3324 DIGITAL SYSTEMS

by Curtis Chan, senior engineering manager, Sony Corporation of America

he increasing prevalence of digital equipment in recording and post production studios makes it critical for today's engineers to possess a thorough understanding of new interfacing and synchronization techniques available today. And there can be little doubt that digital technology is having a growing impact on production techniques. Recently, Neil Young completed a Music Video using two 24-track digital recorders. Glen Glenn Sound has produced a 30-minute, demonstration film that fea-

tures a six-channel, digitally mastered soundtrack. And *Metropolis*, Fritz Lang's 1926 classic film, has been enhanced by a new digital soundtrack produced by Giorgio Moroder. While digital technology formed the common bond for these diverse projects, the actual recording procedure was as different as their respective subject matter.

Synchronized Recording

The basic analog recording configuration includes a master recording unit linked to one, two or more slaves via a timecode synchronizer. When using a Sony PCM-3324 digital multitrack as the master recording unit, and a Sony PCM-3102/3202 digital two-track for the slave, the slave recorders are phased locked by using external word-clock connections. Also, the sampling rate of the slave recorder should be set to the same frequency as the master unit. The same synchronization technique applies on occasions for which PCM-3324 is set-up as the slave unit; refer to Figures 1A and 1B for additional details.

The PCM-3324 can also be expanded to synchronize with video recorders. An optional accessory board, the DABK-3000, enables the recorder to lock to an NTSC monochrome signal at 30 Hz, NTSC color at 29.97 Hz, and even PAL at 25 Hz. Additionally, 24-50-and 60-Hz reference signals can be selected. Use of the DABK-3000 Video Clock Board allows audio and video editing to be synchronized through the use of a common sync source (composite video). The versatility of using a videotape recorder as the master can also be realized, composite sync being fed to the synchronizer as well as to the VTR, PCM-3324 multitrack and PCM-3102/3202 digital two-tracks. (The configuration is shown in Figures 2A and 2B.)

The use of several multitracks in sync makes it mandatory to incorporate a master remote control unit. The Sony RM-3310 Remote Controller enables up to three PCM-3324s to be operated in perfect synchronization. The controller also features an instant and precise autolocator with offset capability, plus simple, single-cable connections to the recorders. In order to set up a 72-channel system, three RM-3310 controllers must be used with three PCM-3324 24-tracks.

When hooking up recorders in tandem, synchronization accuracy is always a prime concern. The use of one IF-3310 interface with the RM-3310 and two IF-3311 mixing console interfaces with their respective RM-3310, guarantees that the three machines will lock-up to within a one-bit synchronization accuracy. Up to 72 channels of console Rec/Ready control will also be possible, as shown in Figure 3. The SRIF-1 is a parallel

SYNCHRONIZING 3M SYSTEMS — continued . . .

control at times provides the ability to carry notes or small sections of material across edit points, allowing smoother edit transitions than are possible by conventional butt editing.

The first major use of this in-house system came during the postproduction editing of "Stevie Wonder Comes Home" special for Showtime. [See feature article in October 1984 issue of *R-e/p* for further details —*Editor*.] By the time the show was aired via satellite, the audio tracks had been assembled using the 3M digital editing system, mixed via analog transfer to another two-track digital system, sweetened using audience tracks from a second digital machine, and then transferred to a video-based PCM digital system for broadcast. (This same system is currently being used to assemble the audio for a soon to be released Ricky Scaggs' live show that was recorded in London.)

The 3M digital 32-track is also presently in use in Nashville with a JVC VP-900 two-track PCM processor to strip and replace the audio for a video promo. In this particular application, the only requirements are that the loss of audio quality be halted through the use of digital recording to remove and process the audio. Such an approach would prevent further loss of audio quality while the video is being edited into the format required by the video clip service. The introduction of digital processing has greatly increased the quality of the video's audio, and has become quite useful in the light of the fact that an increasing number of videos are actually being released in VHS and Betamax HiFi formats, both of which can take advantage of high quality audio masters.

During the time it has taken to develop our system, the increased need for automation has made it necessary to design interfaces for both Solid State Logic and Neve consoles. In the case of SSL, interface design was relatively simple, requiring some minor buffering of the data lines. In the case of Neve consoles equipped with NECAM fader automation, the problems became more interesting, however. The solution was to use an Adams Smith timecode reader and linear translator. This approach allowed the system to generate timecode synthetically from tach pulses derived from the 3M transport, thereby providing the NECAM system with continuous timecode positions that it requires for matching its data to that of the tape.

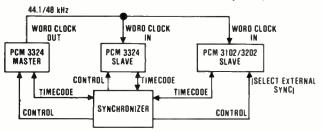
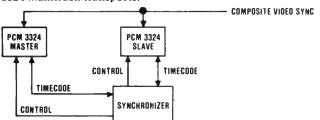


Figure 1B: As Figure 1A, but with VClock boards fitted to PCM-3324 multitrack transports.



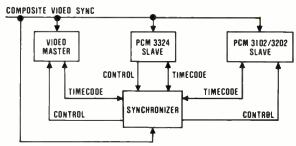
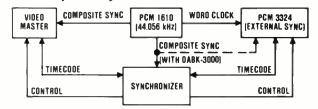


Figure 2A (above): Conventional Digital Audio/Video synchronization setup.

Figure 2B (below) Digital Audio/Video synchronization using PCM-1610 to provide sync reference for PCM-3324.



interface with standard command/tallies common to all synchronizers. The SRIF-4 applies to the Rec/Ready control on each channel of a multichannel recorder performed by a mixing console, and includes tallies for Rec/Ready/Safe status and Rec On/Rec Off Status.

Under certain circumstances fast lock-up time must be achieved and, as shown in Figure 4, the analog source is the master. The resolver is fed composite video sync and receives timecode reference from the PCM-3324. During play modes, the resolver locks to incoming sync and outputs a corresponding reference signal to the phase input of the multitrack. The advantage of utilizing a resolver in this set up is that lock-up time is minimized, so that sound output occurs almost instantly. In addition, an analog recorder can be used as a master, which is quite useful during sweetening sessions.

Digital Production for Film and Video

Today, many projects are being shot on film, edited on video, and then finally assembled on film, a method that offers the improved speed and ease of video editing. During post production of Kenny Loggins Alive, a cable television project and later videodisk release, a PCM-3324 and PCM-1610 were used for optimum sound recording, editing and mastering. So successful was the sound of the final videotape, the production has been used to demonstrate the powerful effect that could be obtained by using a digital dub made from an analog master. [See feature interview with engineer/producer Bruce Botnick, published in the February 1983 issue of R-e/p for further details -Editor.

Produced before the introduction of the digital PCM-3324 recorder, the Loggins project made use of an edited video master striped with timecode, which served as a visual post-production reference while the 24-track analog master was mixed down to two-track digital via a PCM-1610 processor. Crossfade audio editing was accomplished with the Sony

DAE-1100 Digital Audio Editor, a technique that allowed imperceptible audio transitions between sections, even when the production called for songs to be added from different performances.

First-generation audio for video and videodisc masters was accomplished by synchronizing the twochannel digital mix with the video

Digital Services

2 to 48 track Sony Digital Recording Complete Remote Services Post Production

John Moran Houston, Texas (713) 520-0201 David Hewitt New York City (914) 425-8569

DIGITAL PRODUCTION

master, and dubbing both audio and video simultaneously.

Kenny Loggins Alive was shown at a recent NAB Convention by using a 24-track digital dub made from the analog master. To provide a quality comparison between analog and digital sweetening, for the presentation the one-inch video master was locked to a PCM-3324, a Sony analog 24-track, a PCM-1610 and a Sony two-channel video playback recorder, via an Audio Kinetics Q.Lock synchronization system, as shown in Figure 4B.

The transfer of images from film to videotape can be done in either of two ways: using Telecine or a pre-striped dummy timecode reel that is sprocket locked to the film chain - see Figures 5 and 6 for further details. When using a converter, such as a Rank-Cintel flying-spot scanner Telecine and an external timecode generator, both the converter and the VTR are locked to the same composite videosync reference being fed to the timecode generator. For the second method, the timecode dummy reel must have its start mark matched to that of the optical print, and started simultaneously to achieve sprocket interlock. While video and audio are dubbed over by the converter, timecode is recorded on

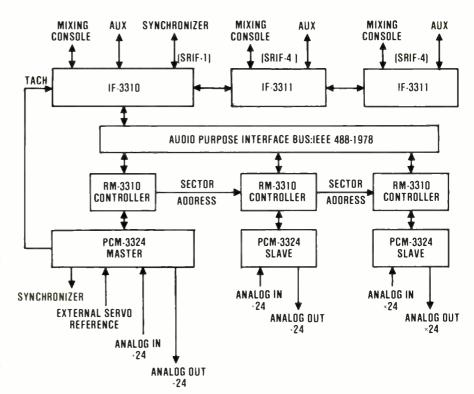


Figure 3: Synchronizing three PCM-3324 multitracks to provide 72-track capability.

either the digital multitrack's timecode or one of its analog tracks. When scenes are edited, the 24-track tape can be offset the required amount, and then the timecode resynchronized before re-dubbing.

Synchronizing a film projector to a separate digital multitrack recorder for playback in a theatre, or for final dubbing on the re-recording stage, can be readily accomplished, as depicted in Figures 7 and 8. Since the PCM-3324's DABK-3000 board can lock to 60 Hz reference, both the projector and the multitrack can receive the same reference frequency. The film projector is interlocked with the dummy timecode reel, and the PCM-3324 will have the same reference time as that of the dummy, A Magna-Tech 9F, a unit that converts film footage and frames into standard timecode information, can also be used. If the digital multitrack cannot be locked to an external sync source, then a PCM-1610 can be used, the

GLOSSARY OF DIGITAL AUDIO TERMS

•Sampling Frequency is the rate at which the Analog Voltage produced by audio is Sampled for conversion to Digital bits or numbers. Common frequencies are: 48 kHz for professional multitracks; 44.1 kHz for Compact Disc and video-based systems; and 44.056 for video referenced to a 59.95-Hz timebase.

This sampling frequency must be at least double the highest audio frequency to be recorded; otherwise *Aliasing* will occur. (In other words, any waveform must be sampled at least twice per cycle; otherwise it cannot be accurately re-constructed upon playback.)

- •Anti-Aliasing Filters are very steep lowpass filters operating above 20 kHz that eliminate any frequencies within the input signal that could cause *Aliasing* problems, as described above.
- •Serial Data is a method of transferring data in which digital bits "march in single file," as opposed to *Parallel Data* in which they "march" side by side eight or 16 bits at a time. (Note that parallel data requires a separate address line for each of the eight or 16 bits, hence we get 8- or 16-bit microprocessors at the heart of most computer systems.)
- •Word Clock is the timing reference for recording data. Digital bits are grouped to form digital words, which in turn are synchronized by the word clock running at the sampling frequency.
- •Interleaving is a method by which adjacent digital words are shuffled before recording so that, should any drop-outs occur or data be lost, the *Error Correction* circuiting will be able to reconstruct the missing data and *De-Interleave* it. (A modern-day example of not putting all your eggs in one basket!)
- •Parity Bits are added to the data so that the total number of bits in a particular group or Digital Word always add up to either an odd or even number determined by whether Odd or Even Parity is being used.
- •CRC or Cyclic Redundancy Checking is the most powerful form of Error Correction, and is performed by adding extra bits to the data following certain rules. If these same rules are observed and checked on playback, any errors caused by dropouts and other system nasties can be detected and corrected. (In a 16-bit system, for example, the detection probability using CRC is 99.9985%.)

Sony PCM-3324 digital 24-track

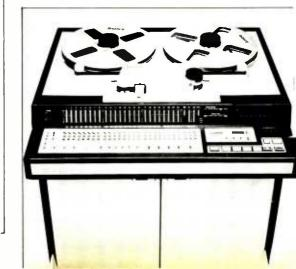
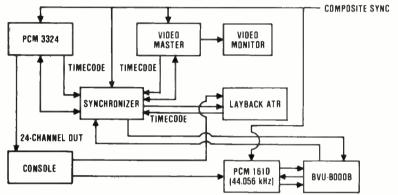


Figure 4A (above): Digital Audio/Video synchronization configuration utilizing a resolver to provide improved system lock-up times.

Figure 4B (below): Audio/Video layback and sweetening configuration, with video master slaving an analog video-layback transport, a PCM-1610 processor, and a PCM-3324 digital multitrack.



AFTER EDITED VIDED MASTER AND 24-TRACK ARE LOCKED VIA TIMECODE. THE MIX OR SWEETENED DUTPUT CAN BE LAID BACK TO THE SONY PCM 1610 TWO-TRACK SYSTEM.OR LAYBACK ATR. HIGH FIDELITY AUDIO IS THEN POSSIBLE FOR MUSIC VIDEOS.OR PLAYBACK FOR STERED TELEVISION BROADCAST.

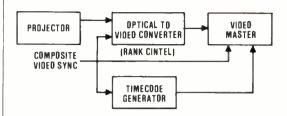
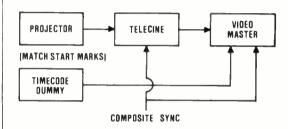


Figure 5 (above): System configuration for film-tovideo transfer, with timecode generation. Figure 6 (below): Alternate system configuration for


film-to-video transfer, using a sprocket-interlocked 35mm dummy loaded with pre-recorded timecode.




tracks being routed via a console for the final mixdown to a Dolby Stereo matrixed, Lt-Rt mix.

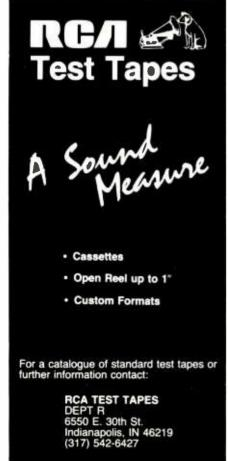
Last year, Glen Glenn Sound dramatically demonstrated the numerous benefits that digital recording holds for the film industry, Digital Dream proved that even a digitally-recorded master, when transferred to analog for distribution, provides superior sound quality. A digital six-channel soundtrack was prepared during rerecording of the 30-minute film, and then mixed to Lt-Rt for transfer to 35mm Dolby Stereo prints. During music scoring, two Sony PCM-3324 digital multitracks were synchronized with a BTX (now Cipher Digital) unit to provide 48-track capability at Glen Glenn/Record Plant Studio M.

Dialog and sound effects from the field were recorded on a Sony PCM-F1 system and laid back to digital multitrack in the studio. Sony PCM-3324s were then interlocked to picture via the Glen Glenn PAP (Post Audio Processing) system of computerized synchronization. In this way, pre-mixes of hundreds of separate tracks were recorded on the digital multitracks, preventing generation loss during the multiple transfer stages. Later, predubs were combined for the final sixtrack digital mix, and then dubbed directly to the 70mm print for distribution. ... continued overleaf-









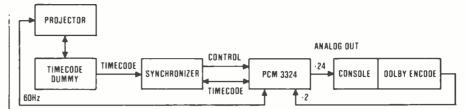


Figure 7 (above): Film interlock using DABK-3000 video clock board and 60 Hz reference during re-recording of Dolby Stereo Lt-Rt mix to PCM-3324.

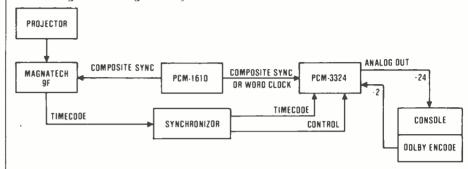


Figure 8: Film interlock system using the PCM-1610 processor to provide composite sync signal and word clock for PCM-3324.

The marriage of digital audio and visual programming has a great future, thanks to the dual-impact of Music Video productions and the introduction of Stereo Television. Dramatic improvements in sound reproduction were recently brought to life by several Music Videos. The final Dolby Stereo two-track master of The Talking Heads' Stop Making Sense was transferred directly to the optical negative from a final Lt-Rt mix recorded on a PCM-3324 digital multitrack. A pristine signal quality was maintained throughout the rerecording and mixing of the program by the use of digital equipment.

Stevie Wonder Comes Home was a recent Showtime television special that used two-track digital audio from a PCM-1610. The simulcast production was synchronized and uplinked via a Scientific Atlanta converter system, and transmitted to Showtime affiliates in digital form via the Satcom 1R satellite. [See the October 1984 issue of R-e/p for full details of audio post production of the Stop Making Sense and Stevie Wonder Comes Home presentations — Editor.]

Still another post-production method was used for Neil Young's Music Video, directed by Hal Ashby, with Elliot Mazer producing audio. The original multitrack masters were mixed using two PCM-3324s running in sync with the picture, and a PCM-1610 two-channel system used to receive the mix prior to final layback to the video master.

Movie audiences as well as television viewers are now enjoying digitally recorded sound. Giorgio Moroder's remake of Fritz Lang's 1926 classic film, *Metropolis*, was one of the first major motion picture released to rely on digital technology for the

soundtrack. Three PCM-3324s were cascaded, and the 24-track music masters mixed over to four tracks of alternate PCM-3324s. These mixes were then run in sync with a video workprint of the film until the music exactly fitted the film's newly edited version, A PCM-1610 provided word sync to the digital multitrack, plus video sync to the BVU-800 used for video playback. An Audio Kinetics Q.Lock synchronizer was locked to the video sync output of the PCM-1610, with timecode running at the video rate. For theatrical distribution, music was crossfaded from the dual multitracks and recorded directly to the four-track Dolby Stereo film master.

The re-premiere of *Metropolis* was shown to audiences at the Academy of Motion Picture Arts and Sciences, Los Angeles, with audio being replayed from twin PCM-3324s interlocked via SMPTE timecode to the film.

From this first project, audio professionals quickly recognized that digital is now quickly replacing the traditional methods of 35mm film recording; for example, it is very easy to synchronize two PCM-1610 processors to replace the familiar four-track mag-film recording methods. The music scores of E.T., Poltergeist, Indiana Jones and the Temple of Doom, plus Explorers, recorded by Bruce Botnick, were all digitally mastered using this method, with the soundtrack albums being mastered from a four-channel mix.

The use of digital is not limited to studio use either. Frank Zappa recently videotaped and digitally recorded a live concert in New York City with his personal-use PCM-3324 synchronized to VTRs via composite sync. Tracks were then mixed directly

onto the PCM-3324 by combining and bouncing the composites onto two free tracks for the stereo mix. Final mixes for Zappa's *Does Humor Belong in Music* were then transferred through the PCM-1610 (44.056 KHz sampling frequency) at Pacific Video, Hollywood

The young world of digital recording is quickly uniting with the video and film worlds to provide dramatic sensations never before possible. *Metropolis* more than typifies this progress; an innovative movie in 1926, the film is again a unique production almost 60 years later thanks to the use

of digital technology.

Unlimited possibilities exist because of the flexibility digital technology possesses. And recording professionals will continue to find innovative ways to increase the pleasure we receive from sound produced digitally.

SYNCHRONIZATION OF MITSUBISHI X-800/850 AND X-80 DIGITAL TRANSPORTS

by Cary B. Fischer, operations manager, Mitsubishi Pro-Audio Group

ynchronization of the Mitsubishi digital 32-Track and X-80 digital two-track machines is both standard and common, as compared with the interface of the analog tape machines presently in use in studios today. Both units are supplied with a parallel interface for external control of all transport and electronic functions. The "universal" RS-422 (RS-232C) differential serial port also is provided on the new X-850 cut-andsplice digital 32-track; this additional interface will accommodate the requirements of video editing suites, television studios, and any other operations that base their tapemachine control protocol through serial interface. Other features available on the new X-850 include the addition of improved external clock interface capabilities, which can be set to either 9.6 or 8 kHz. The user can lock to external reference, such as 50

Mitsubishi X-80 digital two-track, with optional VCO-80 synchronizer interface, and DDL-1 disk-mastering delay unit.




or 60 Hz, 59.94, or composite video—the X-850 will automatically sense the external reference, and then lock to it.

To design and build an interface synchronizer cable, computer interface for console automation, or film chain interface, you need to understand what the two prospective pieces of hardware will supply in the way of control outputs and inputs, tally commands, servo information, power, ground configuration, tach information, and direction. (Again, this is

standard interface information similar to that found on any professional tape machine.)

One large advantage that the end user gains from utilizing Mitsubishi digital machines is the supply of additional tracks for the purpose of data storage. Both the 32-track and twotrack are provided with an additional SMPTE timecode track, which alleviates the problem of using up a valuable tape track for code. In addition to the timecode track, the 32-track has an additional two tracks for analog recording, and two digital tracks for the encoding of automation information, or for any other data that you might need to store in real time. The two-track has an additional analog track, as well as the SMPTE code track, the former being used to cue the tape prior to razor-blade editing.

Setting the damping factor is one overlooked function that's usually an



or additional information circle #55

option provided for you by various synchronizer manufacturers. The term "damping," in this context, refers to the use of a synchronizer's capabilities to control the speed, direction, and acceleration of a tape transport. What this means is that you can match the internal control of the transport, via synchronizer control, by adjusting the rate at which the synchronizer changes states to ensure proper tape handling. If proper control of the tape transport is overlooked, you could damage the tape. The X-800 has a software program stored in ROM (read-only memory) that ensures proper tape handling, and which will prevent the tape from being thrashed around the transport by external control of the unit's servo.

The X-80 two-track also features a standard interface to the outside world for master control. If the X-80 needs to be slaved to a second machine, the DEC-VCO (voltage-controlled oscillator) interface will be required. The VCO is an interactive control unit that allows for various synchronizers to control the X-80 servo-control circuitry, and allows for three modes: a) Internal Calibration; b) synchronizer control; and c) Varispeed Operation. The unit's readout displays varispeed information (in percentage), and sampling frequency.

Shown in Figure 1 are the pin outs for the X-80's remote control interface.

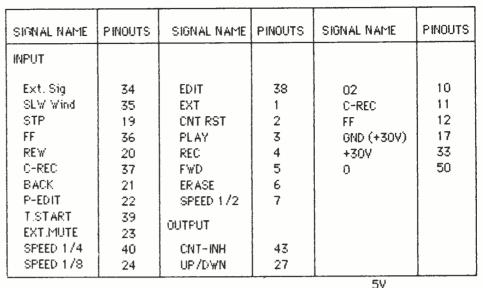
Interfacing the Mitsubishi line of digital recorders currently in use at various types of facilities around the world was accomplished with great ease. As Figure 1 shows, there are no special considerations to the interface or synchronizing the machines.

Outside of the familiar use of tape machines interlocked for video scoring, dual-machine operation, and automation machine control, there is an

The restyled Mitsubishi X-850 digital 32-track now provides cut-and-spice editing and improved external clock interface.



R-e/p 84 🗆 August 1985



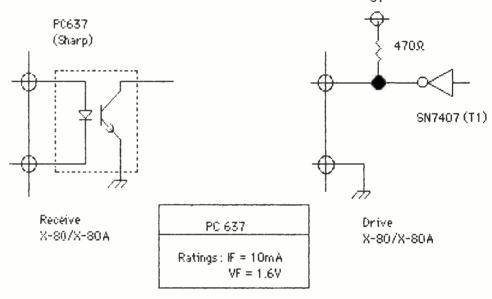
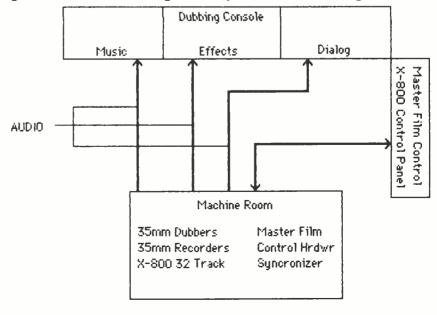


Figure 1: Pinouts for Mitsubishi X-80 digital two-track's remote control interface.

Key: CNT = Counter Reste; C-REC = Code Record Control; BACK = Set back-speed mode for reverese spooling; P-EDIT = Output dubbing data to line-out; O2 = Counter roller output for play mode.

Figure 2: Schematic of film-to-digital-audio synchronization for scoring sessions.



interesting application now in progress utilizing the 32-track recorder.

TIMECODE: THE KEY TO AUDIO/VIDEO AND FILM SYNCHRONIZATION

The key ingredients to successful interfacing and synchronization in video, film or record projects is timecode, which provides a common "language" that enables various recording equipment to communicate with one another, and gives audio professionals more freedom to create even the most complex recordings. The SMPTE/ EBU timecode format adopted in the late Sixties serves as the basis for today's sophisticated video and audio editing and synchronization systems. Two versions of the code currently exist; of the pair - Longitudinal Time Code (LTC) and Vertical Interval Time Code (VITC) - we are concerned with the former. With Longitudinal Time Code, the following relationships apply:

- •NTSC 2,400 bits per second: 30 frames per second = 80 bits per frame.
- •PAL and SECAM 2,000 bits per second: 25 frames per second = 80 bits per frame.

While each bit has a specific value, of special interest here are the 10th and 11th bits. The 10th bit is the drop-frame bit, and indicates a drop or non-drop frame timecode condition. The reason for this indicator bit being necessary is that NTSC color signals have an actual frequency of approximately 29.97 frames per second, which means that a generator counting at the 30frame rate would produce an increasing error of 3.6 seconds per hour. To compensate for this error, 108 frames are eliminated from the timecode each hour, or two frames each minute with the exception of the 10th minute. Bit 11 is the color-frame bit, and only applies to color recordings. In NTSC video, the color frame is divided into four fields, each being 1/15th of a second in duration. Fields 1 and 3 are defined as color frame A, while fields 2 and 4 are defined as color frame B. Color-frame identification indicates that even-frame numbers coincide with color frame A, while odd frame numbers coincide with color frame B, an identification that assists video-editing systems in maintaining the correct video signal color-burst phase relationship across the edit points.

18-BIT PCM TECHNOLOGY BEING DEVELOPED BY dbx

While the main emphasis of these articles is on synchronizing PCM (pulse-code modulation) transports, it should not be overlooked that dbx has available the Model 700 two-channel digital processor based on Companded Predictive Delta Modulation (CPDM) technolgy, for use with \(\frac{1}{2} \) and \(\frac{3}{4} \) inch VCRs. While the company has yet to release a purpose-built editor, existing timecode-based video editors can be used for frame-accurate digital edits.

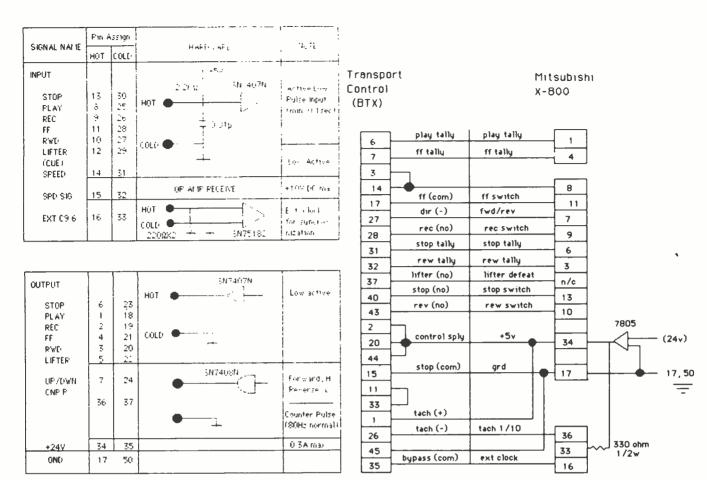
Also under development is a series of 18-bit PCM ICs that the company plans to offer on an OEM basis to manufacturers of tape transports and digital processors. According to Bob Adams, dbx director of research, the new chips make use of a hybrid frontend topography that samples at 6 MHz, followed by a switchable 16/18-bit stage clocked at 48 kHz. The ICs should be available next year.

The Burbank Studios, Los Angeles, has interfaced an X-800 in one of its dubbing rooms, where the unit is being used as a dubbing machine. The X-800 is synchronized using a BTX (now Cipher Digital) Shadow Softtouch to follow film pulse information supplied from a master film controller. The X-800 chase locks to the film transport operation, and acts as though it were a conventional 35mm film dubber - the only difference being the supply of 32 digital audio tracks! The TBS technical department has manufactured its own version of the autolocator, which is being integrated into the console for ease of machine control.

TBS is also using another X-800 in its scoring stage. Apart from scoring music tracks directly to this machine, TBS is also adding additional information to the tracks — in the form of pre-dubs — for use when the tape is brought across to the dubbing stage. This mode of operation using the X-800 is now starting to take hold. Fantasy Studios, San Francisco, also is using the X-800 for film scoring, and a project is underway that will give them the same type of flexibility achieved by TBS, and diagrammed in Figure 2.

It must be kept in mind, however, that slaving a digital recorder to analog, video and film transports, is

From initial tracking . . . to the finished CD ... or any step between. THE CHOICE IS YOURS, PICK SIX FROM CMS DIGITAL RENTALS Whether it's JVC, Sony, 3M, dbx, Audio+Design 701's, or Soundstream, CMS is the ONLY rental source to give you all these choices. And that's not all - CMS can also convert from any one format to another! 3M 32-track Sony 24-track JVC DAS VP 900 Sony 1610 Audio+Design 701ES with interface tray Format conversions Electronic Editing (word accurate) Digital Layback onto Video Masters Compact Disc • dbx 700 Preparation Soundstream • CD reference disc JVC VP 101 CD manufacturing · and much, much more! So, whatever your needs, CMS DIGITAL IS THE RIGHT CHOICE MMM (818) 797-3046



INTERCONNECTS BETWEEN MITSUBISHI X-800 AND CIPHER BTX SHADOW

not the easiest task to accomplish from the manufacturer's point of view. Because the PCM code is time based, it takes quite a lot of number crunching in order to reproduce a PCM signal while the transport is responding to external sync control. With the sync signal (located on each

track of the tape) comparing its timing to the machine's internal clock, and then being buffered to eliminate wow and flutter, you are really taking a perfect environment — digital data recorded at a crystal-controlled sampling frequency — and turning it into an imperfect environment, in which

the data has to be decoded at a variable sampling frequency that matches the external sync perturbations. Despite these admittedly minor limitations, there is little doubt that digital interlock is becoming an increasingly important technique in audio production.

000

THE EIAJ-FORMAT DIGITAL PROCESSOR COMES OF AGE

A Review of Available Hardware, Transfer and Editing Systems

by David Smith, Editel/New York

nearly 1983, the Sony EIAJ-Format PCM-F1 digital audio processor was introduced to the world via a series of black and white advertisements that centered around a photograph of a man recording a baby grand piano in his home with a pair of microphones plugged into a small grey box. With a domestic videocassette recorder, the ad explained, the promise of high-quality digital audio in the home could become a reality. And indeed it did, although the popularity of such digital processors quickly

developed well beyond recording your home baby grand piano.

During the last three years much water has flowed beneath the digital bridge regarding the eventual fate of EIAJ-Format processors — in addition to the introduction of a virtual plethora of accessories, a disussion of which will form the basis for this article. (However, I will refrain from commenting on the future availability of any of these units, since it would tend only to do a further disservice to an information-hungry recording in-

dustry. Except, that is, to comment that a recently divulged "legend" has it that the PCM-F1 was never seriously considered as a viable proaudio product: merely a demonstration of Sony's technological prowess. The unit's commercial success and the implications of that success so surprised its creators, the legend goes, that Sony's response has been mired by intercorporate strife and a long history of confusing disinformation. Not to mention the fact that the company also markets a fully-professional 16-bit audio processor, the PCM-1610, and DAE-1100 editing system.)

To date, several major manufacturers, including Sony, Nakamichi, Sansui, JVC, and Technics, have marketed EIAJ-Format digital audio processors. All these units are basically similar, in that a digital recording made on one will definitely play back on another; trivial differences

R-e/p 86 □ August 1985

between processors from different companies simply reflect the varied approaches that each manufacturer takes toward the marketplace requirements.

Sony, due in no small part to its reputation as a high-end audio component manufacturer, currently has three processors in its collection — the PCM-F1, PCM-501 and PCM-701 all of which are the only devices capable of 16-bit quantization, a factor that endows them, many users consider, with superior audio capability. (It should be remembered that the EIAJ-Format only defines a stereo processor design for 14-bit quantization at a sampling frequency of 44.1 kHz, and the data format used to record the signal on videotape; the Sony processors feature both 14-bit sampling, and a switchable 16-bit mode that "steals" two bits from the error-detection data stream.)

The PCM-F1 is a portable unit that can be operated either from AC power or batteries, and contains integral mike pre-amps; it was originally introduced with a companion portable VCR, the SL-2000. The PCM-701 is a non-portable version of the PCM-F1, without mike pre-amps, and is designed to blend in with a component hi-fi system. The unit is very similar to the F1 in most respects, with the minor exception of some subtle changes in the digital-to-analog conversion circuitry. Both the F1 and the 701 make use of two analog-to-digital converters, and a single digital-toanalog converter that is time-shared between the left and right channels.

Sony's most recent introduction, the PCM-501, incorporates new, dedicated integrated circuits that have substantially reduced the electronic complexity. The 501 uses one new high-speed A-to-D converter and a new high-speed D-to-A converter, both of which are time-shared between channels. The analog circuitry uses different reconstruction filters and higher quality audio components, while the video circuitry incorporates an "optimum video condition" control to optimize the unit for poor video recordings, as well as those made at slow tape speeds (Beta III or VHS SLP). The 501 is capable of playing back tapes that will cause an Fl or 701 to mute or glitch

Sony also manufactures the Nakamichi DMP-100 processor, which essentially is a carbon copy of the F1. The primary differences include polypropylene audio input and output coupling capacitors that cost several times those of the F1's mylar capacitors, and sound noticably sweeter.

The **Sansui** X-1 Tricode processor has been in existence almost as long

DIGITAL RE-RECORDING AND REMIX OF VINTAGE HENDRIX TAPES USING 3M DMS AND JVC DAS-900

by Joe Gastwirt, JVC Cutting Center, Hollywood

A ccording to Alan Douglas, founder of Are You Experienced Productions, and Hendrix' last producer, our goal in the reconstruction of *Jimi Hendrix Live At The Monterey Pop Festival* soundtrack was to produce a master tape to be used for a new film soundtrack, plus video, LP and Compact Disc release. Douglas, who has been working to keep Hendrix' music alive since his death, stated that his philosophy on this project was to recreate the live, raw, imperfect original sound of this concert. There were to be no overdubbed instruments or drum machines; we were simply to work with what we had.

We decided to mix down to a digital two-track tape machine, since it was agreed that if any advantages existed to analog they had already been embossed on the original multitrack tapes. We also did not want to compound any noise problems with additional analog tape hiss. Our overall goal was to use 1985 digital technology to restore and preserve the 1967 live sound. The two-track digital format we chose was a JVC DAS-900 processor, rented from CMS Digital, Altadena, CA.

Upon inspecting the original 1967 eight-track tapes, I knew we ran the risk of the tape falling apart after one or two good passes. Parts of the tape were already shredding, and the oxide was missing in a number of spots. In order to eliminate any further deterioration, I decided to transfer the original multitrack tape to one of Frank Dickinson's modified 3M DMS 32-track digital recorders. I chose this machine because of its superior sonic qualities, and Dickinson agreed to help with the different sync situations necessary to effect the audio transfers.

Mark Linett, who had already worked on the overall preparation of the Kiss The Sky album, and had mixed two of the songs, was asked to mix the Monterey Pop project at Sunset Sound's Studio, Hollywood. Sunset has a more than adequate monitoring system, as well as a custom control board equipped with Neve NECAM console automation, which quickly interfaced with the 3M digital multitrack. The studio was conveniently stocked with plenty of outboard gear, including GML parametric equalizers, several types of digital delay lines, and a live echo chamber. The relaxed feeling and the extremely helpful staff made for a good work atmosphere.

Analog-to-Digital Transfer

After spending about four hours hooking up resolvers, timecode generators, aligning the digital 32-track, and adjusting the eight-track head assembly to match the alignment of the

MIDCOM

known in the Southwest by the companies we keep

And by the companies who keep us.

Only by meeting a wide range of equipment needs has Midcom, Inc. grown as the pre-eminent supplier of prestige audio equipment in the Southwest. Exclusive dealer for prestige lines like the Otari MTR 90 24-track recorder and NEVE consoles. Studios and broadcasters all over the southwest depend on Midcom for expert consulting, engineering and installation. Midcom's inventory features Otari, Soundcraft, JBL, Lexicon, Neumann, Auditronics and Sound Workshop. The wide variety of high quality audio equipment is why, in the Southwest, demanding audio professionals depend on Midcom.



PRODUCTION AUDIO EQUIPMENT AND FACILITIES FOR THE SOUTHWEST

Midcom, Inc.

(214) 869-2144

Three Dallas Communications Complex Suite 108/LB 50/6311 N. O'Connor/Irving, TX 75039-3510

HENDRIX DIGITAL RE-RECORDING — contined ...

original multitrack tape, we were ready to start the transfer. Because many extra tracks were available on the DMS, we bounced each of the original eight analog tracks to two digital tracks. The breakdown was as follows: two tracks each of audience, guitar, Jimi's vocal, bassist Noel Redding's background vocal, bass, drum, overhead drum, and 60·Hz sync tone, for a total of 16 digital tracks, plus one for SMPTE timecode (to provide for future synchronization with video, as well as for interfacing the 3M digital multitrack to the NECAM automation).

The 60-Hz sync tone from the original recording was put through a resolver, and used to ensure accurate speed matching during subsequent playback. This same 60-Hz sync tone was also recorded on the five-camera live film shoot from the concert, and is necessary for synchronizing the audio tracks to film.

Since the 3M DMS only holds 30 minutes of tape, and we were working with 45 minutes of original taped music, we had to divide the transfer into two parts. Convenient edit point with plenty of overlap time had to be found, in order to reconstruct the transfer into one continuous performance with consistent timecode throughout.

During the transfer stage, I was not surprised to find that, in spite of distortion, the vocals fading in and out, a drum mike disappearing and then breaking up while the sounds of the audience faded up and down, the tapes represented a truly remarkable performance, and one that also was a piece of history!

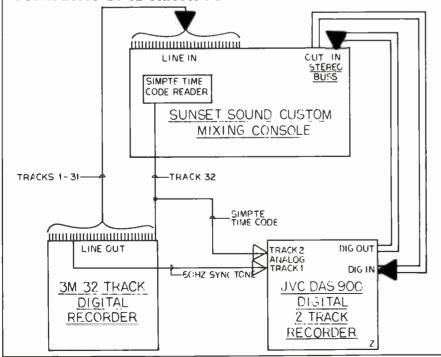
Remix Sessions

After taking several notes during this first listening, we were ready to set up the JVC DAS-900 two-track digital processor for mixing. The DAS-900 is a video-based system that works off either a preset internal sync, or a composite-video sync (sampling rate 44.056 kHz). Composite sync was taken from the 3M multitrack and plugged into the composite-sync input of the digital processor. At the same time, we routed the 60-Hz sync tone and SMPTE timecode to analog tracks one and two of the video recorder being used to record the digital information.

It was now time to begin the mix of the concert intro and the first song, "Killing Floor." We spent a lot of time on each track, trying different types of EQ, limiting, compression, digital delay and echo. After many painful hours, we finally came up with a mix that we all agreed upon. Linett and I took home cassette copies to listen to the mixes under familiar conditions. After listening again the next morning, we both decided that the first mix was a good try, but sounded a little "overdone." This opinion also made us aware that the first song was not a good place to start the mixing, since the sound was still changing on stage, and the flow of the concert had not yet been established.

We moved on to the second song, "Foxy Lady," to try a different technique. First we attempted to figure out the layout of the stage which, of course, was a very important consideration in terms of the placement of instruments relating to the film, and in keeping the audio as visual as possible. On this mix we used minimal EQ to keep the sound natural; the signal processing, digital delay and echo were used more to enhance the original sound

SCHEMATIC OF 32-TRACK TO TWO-TRACK DIGITAL REMIX



DIGITAL PRODUCTION

as the Sony units. A dedicated 14-bit processor, the X-1 is the first device to deal with the slowest VHS and Beta videotape speeds. The Tricode circuitry utilized in the X-1 effortlessly handles the poor video replay quality of slow-speed formats, and is the basis of the optimum video condition circuitry found in the PCM-501. To date, I have seen only two of these units, and am surprised that a more agressive marketing stance has not been taken by Sansui.

JVC has always shown a great deal of response to market input, and its VP-100 and VP-101 processors reflect the growing trends discussed later in this article, as well as potential applications beyond the original intended scope of the EIAJ-Format. A more rugged and "professional" model, the VP-101 is also a dedicated 14-bit processor, but has not been designed for used at slow VCR speeds nor is the unit designed to be used with less expensive VCRs. JVC also manufactures a professional digital mastering system, the DAS-900. With the addition of a JVC interface, it is possible to digitally transfer from the EIAJ-Format VP-101 to the VP-900 16-bit processor, a feature currently offered by no other Japanese manufacturer of professional digital mastering systems. The VP-101 has switchable pre-emphasis and a sync output jack to control the speed of the VCR during playback. However, this jack does not accept external sync for video shoots, and limits the selection of VCRs to higher quality units capable of accepting external sync.

For those of us wishing to enter the fray at minimum cost, the recently introduced Technics SV-100 EIAJ-Format processor presents us with a 14-bit unit similar to the Sony F1, but without the 16-bit resolution. The unit has microphone pre-amps and can be used with a battery pack. Although the SV-100 is small and lightweight, a recent product review faulted the device for its lack of robust construction. Even though I have yet to see one, the combination of features and price makes this a most attractive unit.

Editing EIAJ-Format Material

One of the great bones of contention with respect to the potential use of EIAJ-Format processors in film-sound, audio-for-video and Compact Disc production, is the fact that all of them require that recordings be edited and transferred to professional digital formats, such as the Sony PCM-1610 or JVC VP-900. At present, two commercially available products exist

to facilitate the video editing of EIAJ-Format digital audio without the need to convert it to a more expensive format for editing.

As many R - e/p readers may already be aware, the electrical and mechanical limitations of consumer VCRs necessitated the development of a more robust error-correction format to deal with increased random and burst errors. The encoded format speads blocks of data over more than one video field with the result that, when fields of video are edited, dissimilar data blocks are joined to each other, causing data discontinuities and resultant glitches.

Electric Valve Communications. New York, manufactures an Editing Co-Processor (ECOP) that senses the data discontinuity, and removes it by digitally crossfading the incoming and outgoing material for a smooth audio transition. The device is a single circuit board that can be added to any EIAJ-Format processor via dealer modification. By correcting data glitches in the digital domain, ECOP enables edited tapes to be copied using the processor's digital copy feature; duped tapes will be free of audible glitches and data discontinuities. The device is "transparent" to any video editor, which might range in complexity from a simple control-

HENDRIX DIGITAL RE-RECORDING - contined ...

of the tape, rather than to hide, mask or alter the sound.

Next we used the NECAM automation to mute any electrical clicks and pops, stage noises, intermittent buzzes and any other disturbing noises inherent in the live recording.


Our next task was to recreate the audience track between songs. Unfortunately, the original audience track had been faded up and down at the wrong times, and the applause cut off too quickly. We searched through other concert tapes to find applause that could be used to blend with the original applause track. We ended up with eight to 10 tracks of extra applause, mixed these together and melded them with the song. On each mix we allowed the applause to fade out and continue to the first few notes of the next tune, thereby providing plenty of overlap time to ensure smooth, easy transitions for the editing process. We completed "Like A Rolling Stone," "Rock Me Baby" and, my favorite, "Hey Joe," using the same method.

On the third morning we mixed "Can You See Me," "The Wind Cries Mary," and "Purple Haze"; in the afternoon we went on to "Wild Thing," and the burning-guitar segment. As many of you may remember, there was a massive amount of distortion on this last tune, which Linett and I were determined to eliminate. After some extensive detective work, we discovered that most of the distortion was caused by a tube drum mike that had crapped out in the middle of the show, but which nobody noticed. (Or, if they did, they did nothing to repair or change it!) After muting the bad track, we were left with only one usable drum track. The next few hours were spent trying such tricks as sending the sound back into a speaker in the studio, miking the speaker, and then mixing this with the existing drum to create additional ambiance.

After we felt secure that the drums sounded as good as possible, we fixed a few more noise problems and finished "Wild Thing." We then went back to the opening tune, "Killing Floor" and, following the same format and energy level as "Foxy Lady," ended up with a sparkling-hot mix. The session was complete.

Digital Editing

After a good night's sleep, I spent the rest of the day listening to the digital tape of each song, realizing I would not be able to rest until I heard the complete performance edited together as one, 45-minute show. Arriving at the CMS digital editing suite in Altadena at 11:00 that night, the first step was to hook up the DAS-900 digital editor so that it would retain the identical SMPTE timecode used in the original session. CMS matched the JVC



The unequalled equalizer.

Not all equalizers are created equal. You know that from experience. So do we. Our years of parametric design experience let us build so much performance and versatility into our 672A (mono) and 674A (stereo) graphic/parametric equalizers that Modern Recording & Music (October, 1981) described the 674A as "... the most powerful equalizing tool for pro audio work that I have yet to come across".

They clearly appreciated the versatility and functionality of eight bands of EQ with fully adjustable center frequency and bandwidth, plus the availability of 12dB/octave highpass and lowpass filters to limit signal bandwidth or to serve as a full electronic crossover.

No matter what your application—production, program shaping, room tuning, reinforcement work, or clean-up chores—you can count on Orban's heavyduty professional construction and equally professional documentation and service. Find out why the Orban 672A/674A's are truly the "un-equalled equalizers".

Orban Associates Inc. 645 Bryant Street **Dan** San Francisco, CA 94107 (415) 957-1067 TLX: 17-1480

HENDRIX DIGITAL RE-RECORDING - contined ...

timecode to the original timecode, by using the JVC TC-900 interlocking unit. Next, I had to be sure that the original 60-Hz sync tone was being transferred correctly to the new U-Matic master tape that would be the final production master. The actual editing process went very smoothly, because of the precautions and care taken during mixdown. The level of the introduction needed to be raised, in order to match the level of the first tune; the fader provided on the DAS-900 editing system made this a simple task to rehearse and execute. Most of the other edits used to join the show together were made during silence, crowd noise or Hendrix speaking.

Unlike most other music editing sessions, I had to concern myself with keeping the timecode consistent, rather than concentrating solely upon the music. For example, if the applause from "Killing Floor" ended at exactly 06:07;29, I had to find that exact timecode on the applause before "Foxy Lady" started, and match the two together perfectly. After spending some time level matching between applause tracks, making sure that each tune came in loud enough, and checking to see that all sync information was transferred correctly, I ended up with a tape that was ready to be mastered for LP, CD and to be synchronized with the film and video.

I do believe that there is an integral part of the human spirit that always strives for something good to be even better — not just for one's own satisfaction, but for everyone else as well. It was this desire that enabled Douglas, Linett and myself to find the energy and resources to keep the sounds of the great "Jimi Hendrix Experience" alive and audibly up to date

DIGITAL PRODUCTION

track model to a fully equipped CMX system, and has an editing accuracy of 16 or 33 milliseconds, depending on your choice of recording VCR.

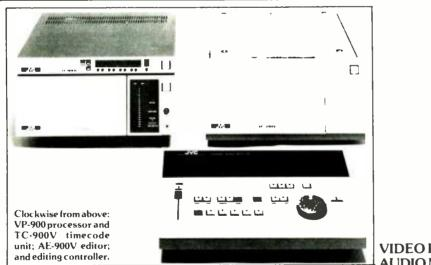
HHB Hire and Sales, the Londonbased pro-audio supply and rental company, has developed a Computerized Logging Unit and Editor. Currently, CLUE is the only dedicated EIAJ-Format editing system, and is based on the use of half-inch Betamax VCRs controlled by a microcomputer running custom software. A full keyboard and VDU comprise the operator interface, with a PCM-701 replaying audio in real time. Edit points to a resolution of 33 milliseconds can be captured on the "fly," entered from the keyboard, or determined manu-

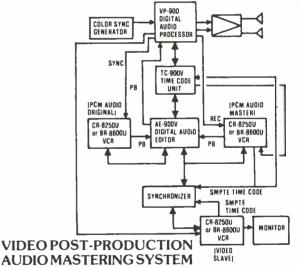
ally by bumping the tape forwards and backwards one frame at a time. Then the resultant edit point can be previewed before actually committing to it. While editing EIAJ-Format material, data glitches are removed in the analog domain through the insertion of a lowpass filter at the edit point to smooth over the anomaly. (For improved deglitching at the edit points, the Electric Valve ECOP is available as an option for CLUE.) Tape locations can be determined from the VCR's control track, or via an optional timecode reader board, and the edit decision lists stored to 514-inch floppy disk.

CLUE is particularly useful for arranging EIAJ-Format material that the user plans to transfer and then edit in 1610-format, for example. By working out the relevant edit points before the audio is transferred, you can greatly reduce the amount of (expensive) time spent editing in the latter format.

EIAJ-to-1610 Format Conversions

In the event that greater edit resolution is necessary, or for Compact Disc mastering, a conversion from EIAJ-to-1610 format must be executed in the digital domain. Utilizing the Sony DAE-1100 digital editing system,





The JVC Digital Audio Mastering System (DAMS) comprises two main components: the VP-900 16-bit, two-channel pulse-code modulation (PCM) digital audio processor, and the AE-900V digital audio editor. Because the processor incorporates a unique bi-parity (BP) recording format, and new error detection circuits, less expensive half-inch, VHS video recorders can be used to provide a two-hour recording capability, in addition to conventional ¾-inch U-Matic VCRs. Sampling frequency can be switched between 44.1 and 44.056 kHz. The AE-900V electronic audio editor has a quoted accuracy within 180 microseconds, and searching for an exact edit point can be achieved in one of three ways: manual cuing, automatic scanning, or direct address input. The unit confirms cut-in and -out points by recalling the signals stored in memory; a variable-gradient, crossfading function permits smooth continuity of program at the edit point.

Other components to the digital audio system include the RM-900 remote control, which operates both the audio processor and the companion VCRs; and the TC-900V timecode unit, which reads and generates SMPTE timecode and synchronizes it to JVC's own bi-parity timecode recorded digitally — a process essential for proper synchronization between the audio system and video equipment. The Digital Audio Mastering System is fully compatible with earlier JVC audio systems.

1610-format material can be edited down to the data-block level (1/7th of a video field, or 4.5 milliseconds), and is the accepted format for Compact Disc master tapes received by the majority of CD manufacturing plants.

Currently, three manufacturers are supplying devices for EIAJ-to-1610 conversion, a market that was created originally by RTW, whose products are distributed in the U.S. by Auditronics, of Memphis, Tennessee. RTW began format conversions in 1983 with the introduction of its original Studio Processor Set. As well as providing format transfer from F1 to 1610, the unit also features line-level analog interfacing, calibrated input attenuators, control of pre-emphasis and copy prohibition, and an expanded display showing the operation of the error-correction and concealment circuitry.

Recently, the PCM Set 2 and Set 3 have appeared, replacing the original standard bearer with new improved models offering expanded capability. PCM Set 2 allows format conversion from F1 to 1610, including all the aforementioned options featured on the original Studio Processor Set, plus switchable NTSC/PAL video standard, and RTW peak program meters. PCM Set 3 adds the capability for bidirectional format conversions: F1-to-1610 and 1610-to-F1.

Audio+Design/Calrec, of Bremerton, Washington, offers a very clever modification package for PCM-701 processors that can be purchased as add-ons, or contained within a modified processor. Starting with the basic 701, an internal electronics package is added, along with new metalwork for the front and back panels that contain precision input attenuators, analog line-level interfacing, a choice of PAL or NTSC video standards, pre-emphasis and copyprohibition control, full bidirectional format conversion, expanded errorcorrection indication, and (something lacking in the RTW units) Coincident Time Correction (CTC). When transferring material from F1- to 1610format, the fact that a single D-to-A converter is time-shared (switched back and forth) between both left and right channels requires that an 11.34. microsecond delay be built into the F1. This delay should be corrected during digital-to-digital transfers to preserve monaural compatibility. (Since it utilizes separate converters for each channel, the PCM-1610 has no built-in time delay.)

Future developments by A+D/C include ADD-MIX, a digital fader and mixing system that allows the user to digitally mix two F1 sources, and also vary their levels during mastering, with a remote-controlled fader unit

installed at the mastering console.

The most recent, and impressive, accessory for converting EIAJ-Format material to 1610- and the AES/EBU-format is the BW-102 Professional Digital Audio Interface from Harmonia Mundi, of West Germany, and currently distributed in the U.S. by Audiotechniques, New York, and Audio Intervisual Design, Los Angeles. Developed by Daniel Weiss, the gentleman that designed the hardware contained within the Studer SFC Sampling Frequency Converter, the BW-102 interface covers every possible combination of format transfers conceivable, in addition to a host of corrective measures. Based on a Eurocard mainframe construction. the unit allows the user to select input and output formats by installing appropriate modules in the cardframe. Modules are available for EIAJ-, 1610-, and AES/EBU-format input and output signals, as well as corrective modules that connect between the input and output modules to provide the capability of changing levels with a fader, interchannel phase reverse, right/left reverse, digital removal of pre-emphasis, or 11.34-microsecond interchannel delay. Also, and possibly the most useful feature of all, a digital highpass filter module is available for eliminating the distortion and poor edits that result from the presence of excessive DC levels in A-to-D converters during recording, or generally improper recording techniques. Future modules include a digital equalizer, a digital limiter/compressor, and a limited sampling frequency converter (44.1 kHz to 48 kHz, and back).

My personal interest in and experience with EIAJ-Format digital audio is based on two factors, neither of which have been addressed by the Japanese manufacturers: cost and portability. While EIAJ-Format processors are not built to professional standards, a factor that accounts for their low cost, with a little extra care and precaution they have turned out to be as reliable — if not more so than professional processors, especially in their ability to play back tapes that are out of format specification. No portable professional processor exists and, at the present rate of development, we are unlikely to see one for several years; several EIAJ-Format units are fully portable, however, and the only way to record digitally in the field.

All of which argues strongly for the continued existence of the EIAJ Format, at least until some form of small, reasonably priced professional processor becomes available.



A Record Plant Attitiate

AUDIO INTERVISUAL DESIGN

LYNX BY TIMELINE

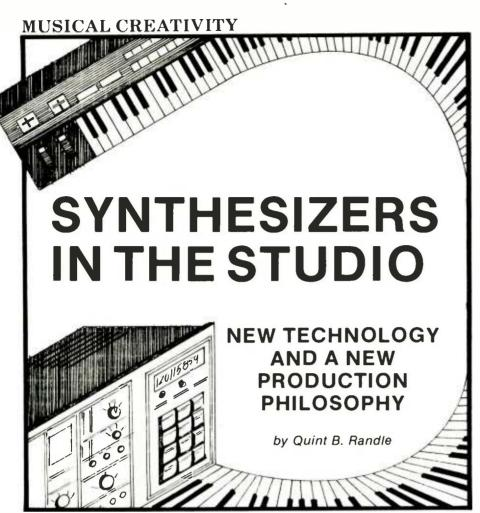


A THIRD GENERATION SYNCHRONIZER

- Up to 32 machine capability
- No internal adjustments necessary
- Built-in software for most transports
- Chase Lock to play in seconds
- Built-in time code generator, reader, resolver
- Reads code from 1/20 to 60x speed
- And much more.... contact

JEFF EVANS (213) 653-0240

8456 WEST THIRD STREET • LOS ANGELES, CA 90048



n the last year or two, a number of advancements have drastically changed the way in which engineers, producers, and players perceive synthesizers and keyboard instruments in general. It was just a short time ago that session players and studios alike were waiting for backordered Yamaha DX7s; and we now sometimes wonder how we ever got along without them. Another example of just how quickly this new synthesizer technology has been creeping upon the studio world is Chicago's 17 album. Most might consider that this 1985 Grammy-award-winner utilized MIDI to the extreme. But, while discussing the project with session engineer Humberto Gatica, we discovered that producer David Foster recorded several keyboard-bass parts in two or more passes. "At the time we started [May 1983] we could not MIDI the DX7 and Minimoog; we didn't have the software to do it," the engineer confides.

Realizing that the dawning of a new era in keyboard technology has been somewhat overwhelming to the recording industry, it may be useful to step back, take a deep breath, and approach the subject anew — erase the blackboard, in a sense, and pull out a new piece of chalk. In this two-part series, with the help of engineers, technicians and session players, I will

approach the subject of keyboards-synthesizers, and hopefully clear up some of the new, as well as old, problems and myths that have developed. Part one will re-define some of the old terminology, and define and examine some of the new variables that affect the engineer/producer/player in a multikeyboard situation. The second installment will delve into some of the deeper, more complex hands-on problems one faces when as many as eight keyboards are connected via MIDI, or synchronized to tape — hopefully providing some solutions.

Types of Keyboard Synthesizers

Ask any session player or synthesizer programmer what it takes, equipment-wise, to survive in today's mar-

Player/programmer
 Marcus Ryle —



ket, and he or she will probably say that you need at least one keyboard from the following three categories: analog-based (or subtractive synthesis); digital FM-based (or additive synthesis); and sample-based (digital PCM sampling).

The Analog synthesizer has been around the longest, but is well worth re-defining for our purposes. Marcus Ryle, a session player/programmer and former technician at Oberheim, describes basic analog synthesis as "circuitry that oscillates at a particular pitch. A voltage-controlled oscillator [VCO] is usually employed to allow varying voltages to change the pitch of the produced sound. Before reaching our ears, the signal passes through a [voltage-controlled] analog filter, and an analog amplifier."

Generally, this mode of operation is referred to as subtractive synthesis: a sawtooth wave passes through an analog filter, and whatever the programmer doesn't want included in the finished audio is subtracted from the initial waveform to produce the required timbre.


The rest of the circuitry in an analog keyboard, Ryle continues, depends at what point in the history of analog synthesis the unit was developed. "Basically, all analog synthesizers on the market nowadays are controlled digitally. For example, in the case of the Oberheim Xpander or Matrix 12, the audio section is all that's analog; everything else is digital—all the factors which modify the original analog-produced wave are controlled via a microprocessor."

The fact that these variable commands are encoded digitally means they can be memorized and stored by the synthesizer's microprocessor.

Also, depending on how sophisticated the digital controls are on an analog synthesizer, it could mean that all of the circuitry can be automatically calibrated by the builtin microprocessor; you don't have to worry about the keyboard going out of tune in the middle of a take, for example, or waiting for it to tune up. In addition to this, and again depending upon sophistication. Ryle continues. "Digital technology allows a great deal of flexibility in terms of modulation that might not have been possible previously. Modulation can be created through software control, rather than hardware itself.

"On the Xpander and the Matrix 12, there are five envelope generators and five LFOs [low-frequency oscillators] per voice that don't really exist in the hardware; they've been created in the software by the computor."

Ryle also points out that there are a number of synthesizers employing digital oscillators, which create the





The inventors of the digital drum machine now offer you the most sophisticated compositional tool ever created. The Linn 9000.



Linn Electronics, Inc. 18270 Oxnard Street, Tarzana, CA 91356 (818) 708-8131 TELEX #298949 LINN UR



NED SYNCLAVIER II▲

▲ E-MU SYSTEMS EMULATOR II

SYNTHESIZERS IN THE STUDIO

initial audio signal, but the signal is then sent through analog filters and analog amplifiers. For instance, although the Roland JX-3P and the JX-8P utilize such digital oscillators, the finished audio is created by passing the initial wave through subtractive analog filters. The main difference is that the device creating the initial waveform digital as opposed to analog; subtractive synthesis is still the modus operandi.

"Whether a subtractive synthesizer uses analog or digital sound-producing capabilities is really just going to give you different types of sounds," the consultant concludes.

Digital FM: Stated simply, a purely digital synthesizer generates a "sound" with numbers, so to speak, by adding different sinewave values together to obtain desired sonic characteristics. Towards the end of the creation process, these numbers are fed into a digital-to-analog converter (DAC) so that, when amplified, our audio sensors can make some sense out of it.

Yamaha's series of digital FM synthesizers, including the DX1, DX7 and DX9, probably represents the most widespread implementation additive synthesis in use today. Kevin Bierl, a Yamaha technician, explains how the DX7 works:

"The digital sound source, or operator, is itself a sinewave," he says, "but there are six of them on the DX7 (four on the DX9). At this point, depending on what kind of sound the programmer is trying to attain, the six operators are digitally programmed to affect one another via the unit's 32 algorithms [software-controlled processing steps]—in essence, how they will be added together.

"Depending on the algorithm,"

Bierl continues, "that tells the computer which of these six operators are 'Modulators,' and which are 'Carriers'; a Carrier is what you hear, a Modulator is what you don't hear—you can only hear the Carrier, and the imprint the Modulator(s) add to the Carrier."

Using such algorithms, the programmer sets the parameters, and thereby develops waveform characteristics: different ratios between Modulators and Carriers; frequency of modulation; how powerful an operator will be; envelope variables; in what order the operators will be used; etc.

"For example, we use a ratio of two to one — the Carrier is twice the frequency of the Modulator — to come up with what is a basic square waveform, which is good for a reed-like sound."

But all the while, Bierl explains, "it's still numbers to the computer. Finally, at the very end of the process, the numbers are fed into a DAC and the new analog sound is amplified."

Digital Sampling: The basic technical distinction between synthesis and sampling is that the former technique creates a sound from scratch, as it were, using the previously described methods. Sampling, on the other hand, uses a computer to digitize and store a sound introduced to it from an external source; and then, in its simplest form, plays the recording back at various pitches.

"As far as the development of sampling is concerned," says Marco Alpert of E-mu Systems, "it really began to become known about five or six years ago, with the first Fairlight CMI, more than anything else. And then we [E-mu Systems] like to think that the original Emulator I was the first instrument designed to provide [cost-effective] user sampling."

On the market today are a range of sampling synthesizers, including the



▲MIRAGE ENSONIQ

Fairlight CMI, Emulator II, New England Digital Synclavier, Kurzweil 250, PPG Wave, and Ensoniq Mirage. Although each of the manufacturers varies somewhat in its method, Alpert provides a flow-chart explanation of user sampling:

"The sound enters the device in analog form from a microphone or line-lever source, or directly from another instrument. It is then fed through an analog-to-digital converter (ADC), which measures the incoming voltage a prescribed number of times a second; for example, the Emulator II samples 27,500 times a second.

"Each time the ADC measures the voltage, it checks to see at what level the voltage is, gives that level a number value, and stores it away in memory. It then repeats the process, stores the level numerically, and so on. It does that for as long as the sound lasts, or until the available memory is depleted."

At this point, the keyboard/computer has a string of 12-, 14- or 16-bit numbers representing levels of the initial incoming voltage taken at 36-microseconds intervals (in the case of the Emulator II), that can also be stored on cassette tape or floppy disk.

To play back the original sample, the synthesizer's microprocessor transfers a 12-, 14-, 16-bit number into a DAC which, after filtering, returns

If it's worth doing, it's worth doing right.



We did it right.

It's no surprise that when the key engineers of our PZM® microphone technology set their sights on combining the benefits of the boundary effect with unidirectionality. The fruits of their efforts would be nothing less than superior.

After all, Crown has been leading the way in boundary technology longer than anyone in the industry. And, like the PZM project, our commitment to developing the "premiere" unidirectional, surfacemounted microphone rings true.

mounted microphone rings true.
Introducing the PCC[™]-160 Phase Coherent Cardioid[™] from Crown.

Designed for easy mounting on a boundary surface, the PCC-160 utilizes a subminiature supercardioid mic capsule to create a directional pattern which improves gain-before-feedback, reduces unwanted room noise and rejects sounds from the rear.

For stage reinforcement, podiums, news desks, or for hiding in sets. the PCC-160 offers superior performance.

And because the microphone is mounted on a boundary, direct and reflected sounds arrive at the diaphragm in-phase. The result...wide, smooth frequency response free of tonal coloration or unnatural sound which can occur with conventional microphones.

Self-contained electronics eliminate the need for a sometimes awkward in-line preamp box. The PCC-160 can be powered directly from the console or other remote power source. Or if battery power is convenient, a battery supply unit can be inserted anywhere in the mike line...right up to the console or mixer.

For maximum flexibility, the

PCC-160 features an exclusive three-way "bass tilt" switch which allows you to tailor, up or down, the low-end response for special applications or unusual boundary sizes.

Due to its low profile and "go away gray" finish, the PCC-160 microphone becomes nearly invisible in use, making it ideal for the stage, newsroom or lectern top.

But beneath its cloak of dark gray, the PCC-160 is protected by a heavy-gauge, all-steel body, tough enough to stand up to even the most severe abuse.

The PCC-160. A microphone meeting the needs of today's sound professional with today's most advanced technology.

We did it right.

Call or write for more information and complete specifications.



Crown International, 1718 W. Mishawaka Rd., Elkhart, IN 46517 (219) 294-8000







FAIRLIGHT CMI SERIES III

▲ KURZWEIL 250

SYNTHESIZERS IN THE STUDIO

it to an original voltage wave.

When it comes to reproducing a sound at a pitch other than the original, there are several methods available. The most common according to Alpert, is that of speeding up or slowing down the clock rate. "If you want the pitch to be higher, instead of reading the stored numbers 27.500 times a second during playback, the computer reads at a rate of, perhaps, 30,000 per second. Or, if an octave higher is desired, the reading rate is then doubled to 55,000 times a second. The faster the numbers are spit out of memory, the higher the pitch; a slower rate of reading the memory produces a lower pitch.'

Technicalities aside, Alpert says that an important consideration with any sampling keyboard is its sampling rate — how many times a second the device measures incoming voltage.

"Sampling rate defines the frequency response of the system; the highest frequency that can be reproduced accurately is one half the sampling-rate frequency. In other words, if a system has a 30 kHz sampling rate, then the highest frequency you can reproduce is 15 kHz."

While some sampling keyboards allow the user to increase the sampling time (length) by reducing the sampling rate, this causes a reduction in frequency response, he concludes.

MIDI Takes Control

While a continual perfection of these three synthesizer types during the past decade has had a tremendous effect on the new keyboard philosophy, nothing has changed the way we view synthesizers more than Musical Instrument Digital Interface. With MIDI, a synthesizer programmer

now has an almost unlimited number of variables available while creating a particular sound. Instead of dealing with only one synthesizer at a time, the player can now mix and match different keyboards, using the strengths of each to invent his or her own unique sound. And, as stated in its proper name, MIDI is not just intended for keyboards only, but for virtually all electronic musical instruments. Non-keyboard devices, such as sequencers, drum machines and, most recently, reverb units, can now be interfaced with a keyboard(s) in real time to create a multidimensional, multifunctional musical incarnation.

The unique audio combination of several synthesizers is, of course, the most common end result to all this, but MIDI is the all-important means to that end. Part two of this article, to be published in a subsequent issue of R-e/p, will examine a few of MIDI's operational imperfections, but for now a brief description of this communications standard and its capabilities as related to synthesizers (or those purported to be offered by manufacturers) is in order.

Bob Moore, president of Hybrid Arts, a company that produces, among other musical software, a MIDI sequencer for use on personal computers, draws this analogy when definning MIDI: "In computers there

Hybrid Arts' Bob Moore –



are interface standards that allow systems to communicate [with themselves and external devices] virtually anywhere in the world, the most common of these standards being RS232. MIDI is basically the same thing, but for musical instruments; it allows electronic music synthesizers to communicate with one another.

"It's essentially just four wires: two in each direction — a bi-directional, serial communication of MIDI In and MIDI Out information. In other words, a keyboard can receive information and, at the same time, it can put out [eight-bit digital] information [at a transfer rate of 31.25 kbits per second]."

MIDÍ can transmit all kinds of data between synthesizers and other MIDI-equipped devices, including commands for selecting a new voice, pitch change, modulation change, breath control, sustain control, after-touch, clocking information, various sequencer commands, plus a variety of system-exclusive commands that are up to the manufacturer to define.

By far the most common command sent from a master keyboard to slaved units is Note On and Note Off. "Because of the MIDI standard," Moore offers, "even though the oscillators are different, and the way another keyboard might generate its sound, Note On and Note Off are standard communication commands. For the most part, Note On and Off are three bytes of information each: a Note-Onand-Note-Off event — that is, a single stroke of the keyboard — is a six-byte event. "Note On is three bytes long; the first byte communicates the [MIDI] channel code; the second byte is the key value of the note; and the third byte is its velocity." [For a complete description of the various hexadecimal codes for MIDI commands, refer to page 125 of the December 1983 issue of R-e/p-Editor.]

CLICH to the BEAT

The original Doctor Click has been used to create countless innovative hit records, TV and film scores, and special effects, and has spawned a whole new generation of imitators the sincerest form of flattery, you

Now, you can get more of the good Doctor's medicine for a lot less.


price of the original. Twice the machine at half the price!

MASTER BEAT — The Ultimate Studio Interface.

At the request of many studios and top musicians, Garfield Electronics

DIN sync formats, and MIDL Click and trigger outputs also.

- A "Doctor Click facility" enabling sync to click tracks, live tracks, MIDL and all tape sync codes for total compatability.
- High resolution programmable "timing map" allowing any beat interval sequence to be stored,



DOCTOR CLICK 2 — More of the Doctor, for half the price.

DOCTOR CLICK 2—This new Studio Quality synchronization system from Garfield Electronics has the features and performance that made the original Doctor Click the standard of the industry, and more. DOCTOR CLICK 2 synchronizes to click tracks, live tracks, the 5 syncto-tape codes, both DIN Sync formats, and MIDI clocks for unsurpassed adaptability. From any of these sources, DOCTOR CLICK 2 generates, simultaneously, 6 timebase clocks, the 5 sync-to-tape codes, the DIN Syncs, MIDI clocks, click and trigger outputs. Additionally, a variable clock channel provides 22 triggering rates including syncopated rhythms for step sequencers and arpeggiators.

Best of all, DOCTOR CLICK 2 incorporates new technology that enbles us to give you the DOCTOR CLICK 2 for half the

has developed the only true openended code interface system, MASTER BEAT, a studio system so versatile that the only limit is your imagination. This features list gives a glimpse of the performance control horizons possible with MASTER

The Only SMPTE Synchronizer With All These Features:

- · Sync generation in beats per minute, 24, 25, or 30 FPS film/video calibrated tempos from ALL SMPTE/ EBU formats: 24 and 25 frame, 30DF and NDF. Produces all 4 codes as well.
- Simultaneous production of all sync formats: 6 fixed clocks, 1 variable arpeggiator/step sequencer clock, the 5 sync-to-tape codes, 2

edited, and offset under SMPTE control for complete adjustment of rhythmic "feel."

- Six multi-programmable SMPTE controlled event gates, each with 5-volt and contact closure outputs for synchronized sound effects and control triggering!
- Live tracking mode creates sync from pulse information in real time for live performance!
- Advanced production features include: RS-232 computer interface, code regenerate and conversion, jam sync, SMPTE from neopilot, remote control inputs, non-volatile memory, and save-to-tape! Now third generation sync technology is yours. Total compatability . . . total versatility ... total creativity ...

MASTER BEAT.

For a demonstration of the amazing capabilities of DOCTOR CLICK 2 and MASTER BEAT, call or write for the location of your nearest dealer.

Garfield Electronics

-The Home of DOCTOR CLICK

P.O. Box 1941, Burbank, CA 91507

(818) 840-8939



SYNTHESIZERS IN THE STUDIO

The MIDI standard provides 16 independent channels over which to accomplish the transmission of data. Each MIDI synthesizer only recognizes which MIDI channel (1 thru 16) it has been assigned to recognize, or to receive on.

"For instance," Moore explains, "when a sequencing computer puts out 16 channels of MIDI information, a keyboard will only pay attention to whatever information is communicated over the particular channel it is assigned to; it won't do anything until it sees something within the byte stream it is 'told' to recognize."

When sequencing from an external computer, the master keyboard on a certain channel is patched to the computer's MIDI In and MIDI Out. Then the computer, in effect, disperses that information to other keyboards on varying channels.

Some sequencing systems can be connected via MIDI Clock to, in a sense, sequence one another, thereby increasing the number of available tracks by multiples of 16 or 32. And Hybrid Arts, for example, now has a



▲YAMAHA DX7 FM/DIGITAL SYNTHESIZER

system on-line that allows the transmission of musical parts as MIDI information via telephone modem. "We're also trying to help Motown put together a network of computers so that their publishing group can communicate throughout the city with all of their musicians and composers," Moore explains.

Sync Codes

Another important advancement, and one that has more recently had a

direct effect on keyboards, is the ability to synchronize different devices in real-time, or to a timecode track on tape. Some synthesizers provide onboard sequencers, while others allow sequencing and triggering externally via MIDI or CV trigger inputs. The use of sync codes is generally referred to as "clocking": a master clock on one device is used to drive the clock(s) on another device(s) to communicate tempo, start points, etc. In approaching the more complicated MIDI and







RHODES CHROMA

sync problems to be described in part two of this article, it is important to understand the various sync codes in use today, and why some are more reliable than others.

'This whole business of syncing started with the film industry," says Jim Mothersbaugh, technical administrator at Roland, "While recording a film soundtrack, a conductor needed some way to keep track of, and remain in time with, the film. At first, a simple metronomic beat was used; and, after some time, a visual cue for the conductor was developed called a streamer.

"Today, after three decades of electronic improvements, the music industry has adopted, in one way or another, most of the timing/sync codes that were developed along the way by the film and TV industries."

Pulses-Per-Quarter-Note. The most common forms of clocks found on keyboard sequencers and related devices are 24, 48, and 96 PPQN. Mothersbaugh explains that on-again/ off-again voltage-spike pulses are sent every quarter-note or beat from the master clock to the slave. This, in turn, allows the devices to be synchronized together, the slave following the master.

Logically, a 48 PPQN clock is sending or receiving 48 pulses, rather than 24, each quarter note, and so on. While the higher pulse rates provide a slightly tighter resolution, Mothersbaugh claims that there is little difference in overall reliability; the reason various manufacturers (mainly Roland, Oberheim, and Linn) used

different clock rates was to create system exclusivity.

Frequency Shift Key. After the development of PPQN clocking, a technology called Frequency Shifted Key (FSK) was devised specifically for tape synchronization.

"FSK is very similar to PPQN clock pulses," offers Mothersbaugh," in that there's a rapid succession of pulses. But, in this case, rather than using on-again/off-again voltage spikes, two frequencies are being modulated against one another at 1.2 and 2.1 kHz. The result is a smoother, less fluctuating signal that can be recorded at a lower volume on audio tape, reducing the chance of crosstalk to adjacent tracks on the machine."

Although not as widespread on electronic instruments as PPQN clocks, FSK is still used on some devices today.

MIDI Clocking. This form of clocking is similar to the PPQN method — on/off pulses — but operates using MIDI specifications and MIDIcontrolled hardware. The main drawback with MIDI clocking, according to Mothersbaugh, is that "MIDI operates at a frequency of 31.5 kHz, which is obviously too high for a tape machine to handle." As a result, MIDI clock commands need to be effected in real time.



▲ PASSPORT SOUNDCHASER

The problem with [PPQN, FSK, and MIDI] clocks at this level, is that they are a "dumb" tempo indicator; they can do nothing more that specify tempo. For example, they can't tell devices when or where to start up and stop again; they can't tell what beat and what measure they are at. etc. The key is the ability to go one step further, and be able to sync and punch in the middle of a song. With the dumb-clock methods, you have no reliable way - other than starting at the beginning of a song and have the

RECORDING STUDIOS AUDIO & VIDEO **LOWEST PRICES ON AMPEX AUDIO & VIDEO TAPE SPECIAL**

Ampex 456 Grand Master Studio Mastering Tape Metal Reel 97G111 2" \$108.65 Metal Reel 573111 1" 50.17 Metal Reel 273111 ½" 28.98 Metal Reel 17311J 1/4"

> All AMPEX prices F.O.B., Waco, TX. All AMPEX Tape Products C.O.D. or Company Check.

 AMPEX Videocassettes CTY. SUGG. QTY. LIST (1 Carton) Catalog Number 197 BCA-10 10 197 BCA-20 10 \$26.25 \$11.20 30.86 12.60 197 BCA-60 10 187 KCA-60 10

187 KCA-30 10 196-1630 CA 5

Lowest Prices on ALL AMPEX Audio & Video Tape!

- Video Cassette Duplication
- Stereo Cassette Duplication

- AMPEX 466 Digital Audio Tape, 1/4"-1"
 Custom Loading of VHS 1/2" Video Cassettes
 AMPEX 187 & 197 3/4" U-MATIC Videocassettes
 AMPEX Broadcast Video Tape 1" Helical
 "Custom" Loading of BASF Pure Chrome **Audio Cassettes**

(Price Example 5M C-30 @ .69¢)



1611 Herring Waco, Texas 76708 (817) 756-5303

Limited Time Offer. Special Expires 10/31/85.

SYNTHESIZERS IN THE STUDIO

slaved device count pulses from the downbeat] — to have everything link up.

SMPTE Code: The first "smart" code was devised by the Society of Motion Picture and Television Engineers in the Sixties as a standard of synchronization for the film and video industry; timecode is now a standard within the recording industry as well. In essence, SMPTE timecode is just a linear number sequence opposed to an on/off code. When laying SMPTE code to tape, the slaved device is counting out, in a very fast and fine revolution, minutes, seconds. frames, and bits (1/80 of a frame). With the advent of SMPTE timecode synchronization, start, stop, punchin, punch-out points, etc., can be referenced anywhere in a tune, not just relative to the beginning.

The problem is that most electronic musical devices (virtually all conventional synthesizers) do not provide onboard SMPTE timecode-reading capabilities. To alleviate this problem, a number of companies are manufacturing dumb clock/SMPTE interface units that translate SMPTE timecode into PPQN codes, etc.

"In a musical setting," says Mothersbaugh, "it takes an interface box like the Roland SBX-80, Friend Chip SRC and Garfield Electronics Master Beat, to do this advanced type of synchronization. These devices read timecode off tape, and mathematically convert that to clock/tempo information instruments can read." (For a detailed explanation of the timecode to MIDI and sync clock process, see Bob Kinkel's article on the Roland SBX-80 and Friend Chip SRC in the April issue of R-e/p.)

MIDI Song Pointer: Another MIDI specification on the horizon, deserves a mention. The Song Pointer function provides many of the luxuries previously available only through SMPTE timecode. "With Song Pointer, we can send not only clock and tempo information through MIDI, but it can say, 'Okay, you sequencers and drum machines, you're starting up at measure 32, beat two, at 120 beats-per-minute'," Mothersbaugh reveals.

The Audio Signals

The net result of these new technologies is generally the engineer dealing with multiple audio signals from a "Keyboard System," rather than from one synthesizer at a time.

"It almost changes your philosophy on what you consider a synthesizer to be," says player/programmer Paul Fox, whose credits include projects



Player/programmerPaul Fox —

with the Pointer Sisters, Commodores, Natalie Cole, Thelma Houston and Cock Robin. "Before, you were dealing with each individual axe as its own sound, and combining the sounds[on tape]. Nowadays, I seldom put my system together without first figuring out the best way to create total sound."

A few years back, Fox says, he would bring along two, maybe three, synthesizers at the most. "You used to come in and put your Prophet up on the producer's desk, and that was that; you basically fed the engineer your audio signal, and that's basically where you lost control — unless you developed a rapport with the engineer."

That's ancient history now. For 90% of the time on sessions these days, Fox uses more than one synthesizer to create a sound before going to tape. "It's like 'MIDI-mania.' You have to be open to saying to yourself, 'Okay, is this too much?' With just about everything, I use component synthesizers. Recently, I did a horn sound with seven or eight different synthesizers: I had two horn samples; I had six DX7 patches [from the new TX-816]—some of them were duplicates, but were detuned a bit."

From a sonic perspective, MIDImania has presented two obvious problems: How many tracks are there available on the tape? And should the balance betweeen the different components of the finished sound be committed to tape? Some studios are dealing with these questions by providing in the control room sub-mixer especially for keyboards. This additional mixer provides a stereo feed to the console exclusively for synthesizers, and gives the engineer and producer more control, as well as confidence, in committing a particular balance to

"A lot of guys, especially TV and film players," Fox adds, "are bringing along their own mixers to sessions. So what he or she is sending to the board is basically a left and a

See and Evaluate the Valley People Model 440 Limiter/Compressor/Dynamic Sibilance Processor at the following locations:

Allied Broadcast Equipment Richmond, 1N 317-962-8596

Alex Musical Instruments New York, NY 212-819-0070

Audio Engineering Associates Pasadena, CA 818-798-9127

Audio Industries Hollywood, CA 213-851-4111

Boynton Studios Morris, NY 607-263-5695

Coast Recording Supply Hollywood, CA 213-462-6058

DJ's Pro Audio Berwyn, 1L 312-795-4050 Eastcoast Sound Danbury, CT 203-748-2799

Everything Audio Encino, CA 818-995-4175

Harris Audio Systems Miami, FL 305-944-4448

IRC Audio Indianapolis, IN 317-849-6887

J-Mar Electronics Toronto, Ontario, Cananda 416-421-9080

Martin Audio New York, NY 212-541-5900

Professional Audio Services and Supply Burbank, CA 818-843-6320 Southwest Pro Audio Austin, TX 512-443-4567

Studio Supply Company Nashville, TN 615-366-1890

Tekcom Corporation Philadelphia, PA 215-627-6700

Valley Audio Nashville, TN 615-383-4732

Victors House of Music Ridgewood, NJ 201-652-5802

Washington Music Center Wheaton, MD 301-946-8808

Westlake Audio Los Angeles, CA 213-851-9800 right output. And, depending on how much gear the guy has, this may include his own effects rack. A setup like this enables the synthesist to really go for the sound he or she hears in his or her head; they can treat the entire setup as one synthesizer — a 'studio within a studio'."

Another simple problem that can occur in a multiple-synthesizer setup is the noise factor. Some models put out a ridiculous amount of ground noise when surrounded by other units. Over and above any serious in-

building ground problems, Fox says the best way to combat this is by using a ground lifter (three-prong-totwoprong adaptors). "I would suggest every synthesist always carry five or ten with them, because you're always losing them."

In a subsequent issue of R-e/p, I'll move on to examine the idiosyncrasies and set-up problem encountered by several studios and session players in creating and maintaining their own unique multiple-component synthesizer system.

triggering. Unlike analog and digital delays utilizing A/D converters, the bandwidth of the Midi Delay is the same as the MIDI device being triggered by the unit. The plus and minus amplitude programming makes for repetitions of the same amplitude, ascending amplitude, or the standard descending amplitude that we know so well from standard analog and digital delays.

Another innovative first was Korg's DW-8000 eight-voice velocity/pressure sensitive keyboard with built-in digital delay. The provision of a built-in delay unit might very well start a new standard in including outboard gear into synthesizers. The need to add delay, reverb and ambience to synthesized sounds is already a well-known practice in studio synthesis. The DW-8000 keyboard also features 64 presets, each having its own' individual programmable delay settings. Parameters include delay amount, feedback, delay level, and an independent LFO section with rate depth and waveform. There are also two digitallycontrolled oscillators (DCOs) that can produce 16 digital waveforms, including the standard sine, square and sawtooth waves. For live performance and/or studio sessions, the self-contained digital delay adds all the right dimensions to complement each of the contained presets. In the near future, Korg will also release the EX-8000, a rack-mounted version that encompasses all of the same features as the DW-8000, except

MIDI UPDATE

MIDI-Equipped Synthesizers, Sequencers and Software at the Summer NAMM Exhibition, New Orleans.

by Bobby Nathan

or me, one of the more striking MIDI innovations on show at the recent Summer NAMM Exhibition, held in early June at the New Orleans Convention Center, was the Music Data's Midi Delay — not the time delay inherent to most MIDI-equipped sequencers and synthesizers, but one that can be programmed! Midi Delay is a software package created by Lance Ono for the

Apple IIe. A total of 16 programmable presets are featured for delay parameters, including feedback (which is really the number of repetitions); amplitude (the actual level in amplitude of each repetition in relation to the previous one measured in a plus and minus range); pitch change (the interval of pitch between each repetition); and the MIDI Channel that the repetitions will be

Compression with the Model 440 is as easy as 1, 2, 3.



- 1. Turn the unit on.
- 2. Select Auto mode.
- 3. Adjust the compressor threshold control for the sound you want.

Valley People International C/O Gotham AG, Regensdorf Switzerland Telex 59222 gothm ch, Tele 0041-1-840-0144 That's all there is to it. If this process appears to be oversimplified, it's only because during the design of the Model 440 Limiter/Compressor/Dynamic Sibilance Processor great pains were taken to ensure that we delivered a highly sophisticated signal processor, capable of unsurpassed performance while remaining very straightforward and easy to use.

Prove to yourself how easy it is to operate a Valley People Model 440. You'll find them in stock at one of the locations listed on the adjacent page.

VALLEY PEOPLE, INC.

P.O. Box 40306 • 2817 Erica Place, Nashville, TN 37204 (615) 383-4737 • TELEX 3785899 • NASH AUDIO

NAMM MIDI UPDATE

for the keyboard.

Also in the keyboard corner, Yamaha added the DX-5 synthesizer to its FM Series of keyboards. The DX-5 is, in actuality, two DX-7s in one convenient package. The keyboard features the same action as found on the DX-7; two cartridge slots and the ability to program function controls has been added. Balanced line outputs for left, right and mix are available on both XLR and 11inch phone jacks. The DX-5 has basically all the features of Yamaha's super DX-1, but for a much more affordable price. The company also introduced the KX-88 Master MIDI Controller Keyboard, which features programmable splits with separate MIDI channels. There are also four programmable sliders that can be set to your favorite performance parameters of any of the DX and TX Series synthesizers. The KX-88 has a 88-note, wooden-key velocity keyboard, and could very well be perfect for the player who wants true piano touch and response. The synth is the perfect complement to playing and programming the TX-816 rack, which houses eight DX-7 modules in rackmount unit with programmable function controls.

A new entry into the MIDI scene was Roland's GR77B MIDI Bass Guitar Controller and Synthesizer. The GR77B resembles the already standardized

GR700 Guitar Synth in appearance, but has improved tracking. Unlike the GR700, the GR77B features a separate microprocessor for each string, making for the much improved tracking. Because of the lower frequency range of a bass guitar, the triggering should in reality be slower. The unit includes a synthesizer section based on a JX-8P with 64 presets, a cartridge slot and MIDI Out and In.

On the MIDI guitar scene, Octave Plateau unveiled its long awaited guitar controller, which features a fretboard wired for fast and accurate response. The guitar itself features a Voyetra-style keypad (telephone type) to call up program and parameter changes for whatever synthesizer is being controlled. The guitar comes with a phanthom-powered box that provides life for its active electronics and MIDI-Out jack. There are also three programmable levers that can be set to favorite performance parameters.

IVL Technology introduced its Pitchrider 7000, a MIDI guitar interface, which comprises a hex pickup that can be mounted on almost any guitar, and an electronic "brain" housing six individual Pitchriders. Each string has its own converter, making for quite accurate triggering.

In the electronic drum department, Simmons introduced the analog/digital SDS-9 drum set, a five-piece kit featuring digital samples for the snare,

analog kick, and three analog toms. The snare channel actually has three different digital samples — one for the center of the head, and two for the rimshot — thus making for a dynamic, real sounding snare. Different tunings, release times and noise balances can be preprogrammed into 20 memories. The SDS-9 also featured a first in electronic drums: MIDI-In and -Out jacks that enable the device to trigger and be triggered thru MIDI, various sequencers, synthesizers, and other MIDI drum machines.

Speaking of drum machines, E-Mu Systems introduced the SP-12 sampling percussion, a 12-bit sampling velocity MIDI drum machine. The SP-12 is 99-segment/99-song machine with 24 internal sounds stored on EPROM chips, and which can also store eight sampled sounds in non-volatile memory. Two different models are planned for market release: the basic unit with 1.2 seconds of sampling time divided among your eight samples; or the Turbo version, which has its memory beefed up to five seconds of sampling time, and the segment/song memory expanded from 16 to 64 Kbytes. In many ways the SP-12 has incorporated many of the Emulator II's features into its front-control panel; there are eight velocity tap pads with up to 32 levels of velocity that can be assigned to any of the internal or sampled sounds. Any sound can also be assigned to all eight pads, as in the case of a tom sample. MIDI In and Out capability will allow the SP-12 to control and be controlled by many various MIDIequipped devices. The unit stores sequences and sampled data via its cassette or optional Commodore disk-

Having trouble learning FM technology to program your Yamaha DX-7? Well. Jellinghous Music Systems just might have an answer for you. JMS has taken every parameter of the DX-7 and represented it by either a switch or knob on a cleverly laid out analog-style panel. Even if you've already learned to master DX-7 editing, the JMS DX-7 programmer can probably spawn new and interesting patches.

In the MIDI-equipped outboard gear corner, Yamaha introduced the REV-7 digital reverb, which has stereo inputs and outputs, a three-band, nonprogrammable, quasi-parametric EQ section, 30 presets (including halls, rooms, flanging, chorusing, reverse effects, and a number of presets designed for specific musical instrument applications), and 60 user-defined variations of the 30 original presets. Program changes can be controlled via MIDI; there is also a hand-held remote that includes some of the more important programming controls. The REV-7 has basically all the same features of the REV-1 - I played with both units in the Yamaha booth at NAMM, and found that I could basically duplicate reverb patches from the REV-1 on the REV-7.

Europa Technology introduced the



Freedom in the studio with cordless headphones: the Nady Infrared Studio Monitor System.

N ADY'S IR Studio Monitor System gives you total freedom in the studio. Work without the restriction of headphone cords. The extra mobility assures the natural expressive movement that enhances every performance.

Here's how it works

Audio is transmitted on FM modulated infrared light by a master or master and slave combination of Nady infrared transmitters, each covering 600 square feet. The master transmitter connects to a mixing board or amplifier headphone feed.

This signal is picked up by the Nady infrared headphone/ receiver. And crisp, clear audio is delivered to the wearer with volume adjustable as needed — even at the highest studio noise levels.

The Nady Monitor System is an invaluable tool for recording studios of all sizes. Call us today with your order — and get rid of those cords! We guarantee your satisfaction with the system — you can return it within 15 days for your money back. Standard System: Includes one IRT-200 M Master Transmitter and one IRH-210 M Headphone/ Receiver w/Standard AC/DC. Adapter to power Master and one Slave \$169

Headphone/Receiver Model IRS-210 M Any number of the Headphone/ Receivers can be used with the system. Powered by single 9W battery \$90

Slave Transmitter Model IRT-200 S Link up to ten in series w? Master Transmitter Powered by Master. If more than one ordered, high power AC/DC adapter must be ordered.

High Power AC/DC Adapter
Powers one Master and up to ten Stare transmitters \$19

Mail check or money orders. Add \$2.00 per order. Califorma residents add sales tax. Or, call us toll free to order for fastest service.

NATIONWIDE:



Innovation Specialties 1900 Powell St., Suite 1135, Emeryville, CA 94608 800-222-8228 EXT IN CALIFORNIA:

1N CALIFORNIA: 800-624-1784 557

VISA

isure

Window Recorder, a 16-bit sampler with MIDI triggering capabilities, available in three-, six-, 12- and 24-second sampling time versions. After a sample has been recorded into the Window Recorder, it can then be truncated — that is the front and rear of the sample removed to correct for slow attack and/or unwanted parts of the sample. The WR also has the ability to play a sample backwards. Another innovative feature is the unit's overdub mode that enables infinite overdub on top of the original sample. (The only catch is that if you're not happy with the final balance you're stuck.) The overdub feature can be most useful in stacking up snare drums to produce a really fat snare sound. Samples can also be tuned from the pitch at which they were sampled; a loop function will play back the sample continuously — a feature useful with percussion riffs, etc.

J.L.Cooper introduced an interface for the Quantec Room Simulators that adds MIDI program-change capabilities, etc. The new interface is a most useful feature for live applications, and in the studio, with a MIDI sequencer, can add automated reverb capability to your mix.

In the software corner, the Apple Macintosh finally has received some of the software development it deserves. Of all the Mac programs at NAMM, Total Music by Southworth Music Systems, a 99-track, 16-MIDI channel per track MIDI recorder, was the most complete integrated package available. Total Music allows the individual editing of each MIDI channel, either with graphics (a graphic representation of a track's note durations, velocity, and etc.), or as notes on staves. Music can be recorded via a MIDI keyboard, or by placing notes on staves Macpaint-style. After notes have been written on the staves, they can be instantly played back on your MIDI keyboard. The recorder features many different quantization values, and can also be programmed to record in step mode. The software includes a score-printing driver routine that can accommodate Apple's Imagewriter or Epson printers with the Mac-Epson connection; many other printers can be interfaced as well. All the menus are self explanatory, making the need for a manual almost non existent. Southworth has also developed its own Macintosh MIDI interface, which includes two MIDI Ins. With the two MIDI Ins, a drum machine's MIDI clock can simultaneously control Total Music, while MIDI data is recorded from a MIDI-equipped keyboard.

Opcode introduced the Midi Mac series of software for the Macintosh. The company's sequencer software includes 26 sequences of 10 tracks each; features such as loop, transpose and track mute are included. Tracks can be edited similar to autolocating on a conventional multitrack, and songs are created by joining sequences together to form new sequences. A separate Patch Librarian

program can store any MIDI system's Exclusive data onto one disk. Synthesizers supported by the Midi Mac software include the Yamaha DX-7. Oberheim OB-8, Casio CZ-101, CZ 1000, CZ-5000, plus the Roland Juno 106 and JX-8P. Opcode has also introduced a custom-designed MIDI interface that can be used for both the Midi Mac Sequencer and Patch Librarian.

Digidesign's Sound Designer software for the E-mu Systems Emulator II digital keyboard provides gives the EMU II with capabilities beyond many of the higher priced computer systems. Complex looping and truncation start and end points can be displayed, greatly simplifying editing on the Emulator II.

KEY CLIQUE MID! Interface Card

Passport Designs/Yamaha

The Sound Designer menus resemble Macpaint, and all editing is controlled via a mouse. Cut and Paste features allow the attack of a trumpet to be pasted onto the envelope of a piano, for example. Via various menus, every function of the Emulator II's front panel is displayed graphically and numerically, for a quick status of where the filter, ADSR, and all the other parameters are set. When editing a waveform, you can make good use of the zoom magnification functions for precise editing. Waveforms, filter curves, and envelopes can also be hand drawn via a mouse — a feature that can virtually

eliminate glitches caused during looping.

Bo Tomlyn's KEY CLIQUE Announces The ANCED DX-7 LIBRAR Bo Tomlyn, well known for synthesizer programming in studio and in-store clinics, now offers his NEW ADVANCED DX-7 LIBRARY to you! The highest quality sounds at a price everyone can afford! Bo Tomlyn has programmed for: Toto, The Jacksons, Bruce Springsteen, Lionel Richie, and others. The KEY CLIQUE Floppy DOS™ (Disk of Sounds) contains 128 new sounds for your DX-7 every month. New banks of orchestral, analog, piano, strings, lead line, split keyboard foot-controlled programs, and more expand your DX-7 capabilities to levels never before experienced. Each month's DOS Directory features valuable playing and programming hints. KEY CLIQUE's Newsletter and Question Ear™ will allow you to share your ideas with members worldwide and participate in the development of future KEY CLIQUE products. (\$50.00 per month or \$240.00 for 6-month subscription.) SYS / EXT The first software which allows you to store synth and drum programs on one floppy disk. SYS/EX eliminates the need for separate software programs for each piece of equipment you own. SYS/EX is excellent for saving and loading your KEY CLIQUE library. (Note: SYS/EX only compatible with MIDI systems-exclusive equipped gear.) Priced at \$85.00 (Non-members \$125.00) What you need to "Get On Board" with KEY CLIQUE!: The Floppy DOS is a voice library for the DX-7. You'll need a DX-7!
 The Floppy DOS is available for Apple, Atari, Commodore, IBM, MacIntosh, Yamaha QX-1 and CX-5 (Cassette). You'll need one of those! If your computer isn't already MIDIED, you'll need the KEY CLIQUE MIDI Interface Card (or another manufacturer's card designed for your specific computer), · Finally, you'll need software to enter the KEY CLIQUE library into your synthesizer KEY CLIQUE is compatible with the following software: KEY CLIQUE's SYS/EX, DX-Pro, DX-Heaven, Mirmetics, Hybrid Arts MIDI Patch, Personal Composer and Music Works How To Subscribe: Please fill out the subscription coupon with check or money order and send to CITY/STATE PHONE NUMBER (3960 Laurel Canyon Blvd Suite 374 Studio City California 91604 Please Check the Following (818) 845-7866 Please Send Me KEY CLIQUE CX 5 (Cassette) dedicated to musicians SYS/EX (Non-members \$100) at a time when equipment is CA Residents Add 61/24s Sales Tai becoming harder to understand SYS/EX Mimetics TOTAL AMOUNT FINCURSED Hybrid Arts MIÖI Patch

KEY CLIQUE, INC.

3960 Laurel Canyon Blvd , Suite 374 Studio City California 91604

additional information circle #67

Northeast:

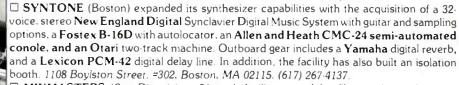
□ TROD NOSSEL RECORDING STUDIOS (Wallingford, CT) has installed an Aphex Compellor compressor/limiter, a Loft Model 410 compressor. API 554 parametric equalizers. a Pearl electronic drum set. plus Yamaha NS-10s monitor speakers and a DX-7 FM synthesizer. Available for rental is a Yamaha QX-1 with TX-816 system. P.O Box 57, Wallingford, CT 06492. (203) 269-4465.

□ BROCCOLI RABE RECORDING COMPLEX (Fairfield, NJ) has installed a new Time Line Lynx timecode synchronization system to its 48-track facility. In addition, two staff engineers have been added to the studio's staff — Bill Berends and Ed Dougerty. 15 Gloria Avenue. Fairfield, NJ 07006. (201) 575-7460.

□ DREAMLAND RECORDING (Kingston, NY) is a new 24-track complex built by Acoustic Spaces and Bija Productions. Constructed in a "historic" church, the 800-square-foot control room studio incorporates lead shielding in all walls, an "acoustically coherent" isolation booth, and video and telecommunication capabilities via computer control, plus a 40- by 45-foot ambient room with a 34-foot high ceiling. The control room features an automated 40-input API console with patchbay. Valley People 65k mixdown computer (containing 36 Fadex modules). Sony/MCI 24-track and Studer A800 multitracks linked to a Cipher Digital BTX Shadow synchronizing system. The following monitors are supplied within the facility's control room: UREI, Ed Long TA-3, Yamaha NS-10, Auratone, and JBL models. Outboard gear comprises Lexicon 224 and PCM-60 digital reverbs, dbx noise reduction. Tektronix and Pultec tube equipment, and Studio Technologies Echo Plate III reverb. Company spokesman Phil Miller says that the new complex offers audio video duplication services, rehearsal space, indoor outdoor lounges, and video production capabilities. Road =3, Box 288, Route 28A, Kingston, NY 12401, (914) 338-7151.

□COUNTERPOINT RECORDING STUDIOS (New York City) has completed a major upgrade with the acquisition of two Solid State Logic 6000E consoles, each with Total Recall automation, a pair of Otari MTR-90 Mk II 24-tracks, four Otari MTR-12 two-tracks, and an assortment of signal processing gear from AMS, Eventide, Lexicon, and Marshall Electronic. Aside from the SSL boards, all equipment was supplied by Martin Audio. In addition, Studio B has been enlarged, and a variety of

cosmetic and acoustical improvements have been built into both studios, says the facilty's owner Jerry Ragovoy. 723 7th Avenue, New York, NY 10019 (212) 398-9550.



□ MIXMASTERS (San Diego) is a 24-track facility geared for film scoring, video post production. and album sessions. According to owner Charles Defazio. studio equipment comprises: a Neotek Series IIIc 36-in 32-out console; various Otari tape machines, including an MTR-90 16 24-track. Mk IIIA half-inch eight-track, MTR-12 and MTR-10 two-track

mastering machines: and outboard gear that includes Lexicon Model 224 and Model 200 reverbs, plus Prime Time and Model 95 Prime Time II effects processors. Eventide Harmonizer. and Aphex Aural Exciter. In addition. Louie Stevens and Alan Harper have been appointed as general manager chief engineer and studio manager engineer, respectively. 4877 Mercury Street, San Diego. CA 92111. (619) 569-7367.

□ ESPN (Bristol. CT) has acquired a second 24-channel **Neve 5114** with 12 stereo and 12 mono busses. **Mike Negri**, director of engineering and maintenance, reports that the desk was purchased primarily for use on the network's *Sportscenter* program, which profiles highlights from professional and college sports. In addition, a **Sony 5000** video editor was added to the newly completed timecode editing suite. *ESPN Plaza*. 936 Middle Street, Bristol, CT 06010. (203) 584-8477.

Midwest:

□ JOR-DAN STUDIO (Wheaton, IL) has added a complete AMS RMX-16 reverberation system, and microphones from Neumann, AKG, and Beyer. Also completed is a 600-foot musician's lounge with monitoring facilities. The facility was originally designed by John Edward and George Augspurger. 100 Wheaton Oaks Court, Wheaton,

IL 60187-3043. (312) 653-1919.

□ CHARLES BROWN MUSIC (Cincinattí) has opened two new studios. The Palm Room is a SMPTE interlock facility that features an Allen and Heath Syncon B console. Otari MX-5050 eight-track, MTR-12 two-track (with SMPTE timecode center-track), and a specially modified MTR-12 four-track for audio-visual work. The second studio, a MIDI-controlled Synth Room, boasts a Yamaha DX7, QX1, and TX816 system with a Roland SBX-80 Sync Box for SMPTE timecode interlock. Other equipment includes two Oberheim Xpanders, LinnDrum, Chroma Polaris synthesizer, and J.L. Cooper MIDI patch bay. Recently added to the 24-track Crimson Room and to both new rooms was a video-switching network linking the entire complex to an in-house one-inch video editing suite. 1349 East McMillan Avenue. Cincinnati, OH 45206, (513) 281-5212.



JOR-DAN — AMS reverb acquisition

□ POGO RECORDING STUDIO, (Champaigne, IL) is a new 16-track recording facility featuring a Studiomaster 24-by-eight mixing console, a UREI tube console, a 3M 16-track, a Lexicon digital reverb, and Altec 604E monitors. The studio, designed by Combo Audio, measures 500 square feet, with a 270 square-foot control room. The facility is an independent recording studio, and was designed by Mark Rubel (pictured here) within 75-year-old brick building. 37 East Taylor Street, Champaigne, IL 61820, (217) 351-8155.

Southeast:

□ AIRSHOW, INC., (Arlington, VA) has added the following equipment to enhance its new production studio and on-location remote recording capabilities: an Ampex ATR-102 two-track; a Bryston 2B-LP amplifier; Yamaha NS-10 close-field speakers; two Lang PEQ equalizers: Trompeter WE-style coaxial patchbays for digital audio and video signal routing; and a Panasonic video monitor with pulse cross and underscan display. 5727 25th Road North, Arlington. VA 22207. (703) 237-8312.

EASTERN ACOUSTIC WORKS!



FIRST PRIZE WINNER OF THE JAPAN AUDIO CONSULTANT SOCIETY COMPETITION

IT REALLY

REALLY It works in the industrial WORKS! installation in Tokyo-where the testing took place that resulted in Nippon Onkyoka Kyokai naming the EAW-based Unicus System the best-performing high-level sound system in the world.

And it works in EAW's new FR Series, shown above: FR222, FR1O2, FR253, FR122, FR153.

The FR Series is our thirdgeneration professional full-range loudspeaker system. It shares in the same advanced technology that helped win the international prize. And it now brings that technology within everybody's reach.

There are important reasons for the extraordinary quality of the FR Series. There's the crossover, for example—the most sophisticated you can get in a compact system. It comes as close as you can get to absolutely flat power response.

It all began with Kenton Forsythe calculating the design parameters with mathematical precision—and then adjusting them flawlessly in extensive and painstaking listening evaluations.

Exact acoustic measurement followed-based on a third order (18dB per octave) filter that achieves precise phase and response coherence. Then, special response-compensation equalizes the drivers.

There's the testing: A random sample of every driver production run is tested for a full hundred hours. Further, each completed system is tested individually, as well. So, no chances are taken with anything going out that isn't up to EAW's full quality standards.

And along with everything else, there are the real wood enclosures of cabinet-maker quality. We use cross-grain, 18-plies-to-the-inch, laminated European birch plywood that doesn't flex-and stands up even under the most rigorous travel conditions.

But the real prize—the one that counts most to us—is knowing that we've built into our product the kind of science and craftsmanship and integrity that makes our sound as close to perfect as it can sound.

And at prices that don't come close to the quality they buy.

EASTERN ACOUSTIC WORKS

59 Fountain Street/Box 111 Framingham, Massachusetts 07101 (617) 620-1478

August 1985 □ R-e p 105

WE LEAVE OUT YOU DON'T NEED:

What makes our digital delay systems sound so clean?

ADM: Adaptive Delta Modulation.

When PCM-based delay systems hit their cut-off frequencies, they unfortunately hit an electronic "brick wall." Frequency response falls



The ADM 1020 gives you all the popular special effects at an affordable price. Over one second maximum delay time. Perfect for the first time user or for the multiple effects user who needs a second unit. Bolt this one into your rack and flex your creative muscles.



Go beyond the standard effects with the ADM 1024. Comb filtering, tuned resonance, vocorder effects and much more. With a little experimentation you can create effects we've never heard of. This is the unit that built the DeltaLab reputation for quality and reliability.



ADM 1030. The performance tool. User programmable version of the ADM 1024. Up to four effects addressable on command. Programs the complete effect—not an approximation like some other units. Use it with the optional ADM-STL footswitch. It's like a ton of stomp boxes in one little rack mount.

● 1985 ANALOG & DIGITAL SYSTEMS INC

THE ONE EFFECT "BRICK WALL"

flat on its back. Phase distortion goes wild. Naturally, the sound suffers.

DeltaLab delays are more sensitive to the dynamic characteristics of musical sound. Our patented ADM circuitry eliminates the "brick wall."

The result?

Clean, sharp effects: flanges that really rip; slapback that knocks you silly; doubling, chorusing and thickening that never slide into the mud.

Audition one today at your DeltaLab dealer. Listen and compare.

DeltaLab delays really cut.



DeltaLab

FACILITIES FACILITIES FOUIPMENT (1921) FILL BY

- continued from 104

□ SOUNDSCAPE STUDIOS (Atlanta) is a new 24-track facility comprising a custom Neotek Series IIIc 28-by-24 mixing desk, with stereo submasters and group muting; various Studer tape machines, including an A80 MkIII 24-track. A80 half-inch. A810 quarter-inch and A710 cassette deck: FM Acoustics 800A and 300A, and Hafler 500 monitors amps; plus Tannoy reference speakers. Outboard gear includes a Lexicon 224X digital reverb with LARC. Super Prime Time digital delay, and a PCM-41 DDL. Eventide H910 and H949 Harmonizers, dbx Model 165A limiters, Valley People Kepex II noise gates; and an Audio Arts 4100 equalizer. 677 Antone Street NW. Atlanta. GA 30318. (404) 351-1003.

Southern California:

□ KDISC (Hollywood) has purchased a Sony digital editing and disk-mastering audio system consisting of a PCM-1610 processor, DDU-120 digital delay, a pair of BVU-800 db recorders, and a DAE-1100 editing system. Pictured here are Ken Perry (lett) and John Golden with the new system. Currently, the facility claims to offer a full range of in-house analog and digital



KOISC — Sony digital editing system

disk-mastering services to analog disk, digital and, or analog tape, music editing and assembly for Compact Disc release. The Sony system augments Studio A's exisiting tandem Neumann VMS 80 analog disk-cutting lathes, and Zuma computer equipped Neumann VMS 70 lathe with Technics quartz drive motor located in Studio B. 6550 Sunset, Hollywood, CA 90028. (213) 466-1323.

□ TIM JORDAN RENTALS (Los Angeles) has purchased six Timeline Lynx timecode modules, and says it is the first company to be offering the synchronization units for rent on the West Coast. The Lynx modules consist of individual timecode generator reader resolver units easily connected to virtually all digital and analog video, audio, and film transports. In addition, the modules can be linked together for up to a 32-machine synchronization. According to facility owner Tim Jordan: "I no longer have to stock a variety of interface circuit boards and EPROM sets for the many different recorders, and there is no prior set up time necessary

at my shop [when renting the Lynx]." 8474 West Third Street, Los Angeles. CA 90048 (213) 653-0240.

□ OCEANWAY RECORDERS (Hollywood) has installed a second GML Moving Fader Automation System onto a custom 32-input Delcon console, which is linked to a portable 16-input API board, resulting in a total of 48 channels of automation for Studio B. The dual console system, which tailors mainly to album projects and film scores, was designed by Jay Kaufman of Oceanway. The facility's first GML system was installed a year ago onto an API desk. A 40-input GML system was also delivered to Mama Joe's. In North Hollywood, and installed onto a Trident Series 80 board. With these two systems, there now are reported to have been six GML systems installed this year. 6050 Sunset, Hollywood, CA 90028. (213) 467-9375.

Why do Jensen Transformers have Clearer Midrange and Top End?

The high frequency rolloff of a Jensen Transformer is optimized, by computer analysis, to fit the Bessel Low Pass Filter response. This means minimum overshoot and ringing and flat group delay for best time alignment of all spectral components of the musical waveform.

In other words, the harmonics arrive at the same time as the fundamental frequency.

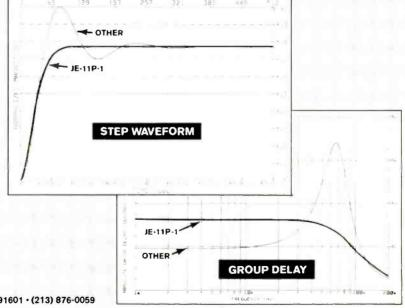
The result is a clear midrange and top end without the harsh, edgy sound which has been one of the most objectionable sonic complaints about transformers.

There's no "midrange smear."

Only Jensen has this benefit of hi-tech computer optimization.

Visitors by appointment only. Closed Fridays.

10735 BURBANK BOULEVARD • NORTH HOLLYWOOD, CA 91601 • (213) 876-0059



jensen transformers



THE TASCAM MS-16: FOR THOSE WHO'VE HEARD IT ALL BEFORE.

We designed our new 1" 16-track especially for the skeptics. Those who have heard all the other 16 tracks... and all the other claims. Hearing is believing, and the MS-16 delivers enough audio quality to convince the most critical ears. But that's just part of the story. The fact is, the closer you look into the MS-16, the better it gets.

The MS-16's superlative performance begins with our new micro-radii heads. They virtually eliminate"head bumps" and ensure flat frequency response. Put this together with direct-coupled amplifiers throughout, plus ultra-quiet FETs, and you get exceptional transient and low frequency response with extremely low distortion.

Unlike most tape machines, the record/ sync and playback heads on the MS-16 are identical in performance, so you can make critical EQ and processing decisions on overdubs or punch-ins without having to go back and listen a second time. You get what you want sooner and with fewer headaches.

Record/Function switches for each track allow effortless, one-button punch-ins. Input Enable allows instant talkback during rewinds. With the MS-16, you're free to concentrate on the project at hand... rather than on your tape machine.

The MS-16 takes the grief out of locking up with other audio and video machines as well. The 38-pin standard SMPTE/EBU interface affords speedy, single-cable connection with most popular synchronizers and editing systems. And the MS-16's new Omega Drive transport stands up to continual shuttling while handling tape with kid-glove kindness.

Take a closer look at the MS-16. See your TASCAM dealer for a demo, or write us for more information at 7733 Telegraph Road, Montebello, CA 90640.

THE TASCAM MS-16 SIXTEEN TRACK



TASCAM THE SCIENCE OF BRINGING ART TO LIFE.

THE FINIAL STAGE

Northeast:

AAA RECORDING STUDIO 130 W 42nd St., Rm. 552 New York, NY 10036 (212) 221-6626 DM, PL, PR, PK

ANGEL SOUNO 1576 Broadway New York, NY 10036 (212) 765-7460 TO

APON RECORD CO.. INC. P.O. Box 3082 Steinway Station Long Island City, NY 11103 (718) 721-5599 DM. TD. PL. PR. PK

ASR RECORDING SERVICES 21 Harristown Rd. Glen Rock. NJ 07452 (201) 652-5600 TD. PK

AUDIO DIGITAL INC. 12 Long Island Ave. Holtsville, NY 11742 (516) 289-3033 TO

AUDIO VISUAL COMMUNICATIONS 435 Crooked Lane King of Prussia. PA 19406 (215) 272-8500 TD

BEE-VEE SOUND. INC. 211 East 43rd St. #603 New York, NY 10017 (212) 949-9170 TD

BESTWAY PRODUCTS. INC 1105 Globe Ave. Mountainside. NJ 07092 (201) 232-8383 PR. PK

BURLINGTON AUDIO TAPES. INC 106 Mott St. Oceanside. NY 11572 (516) 678-4414 TD

DICK CHARLES RECORDING 130 W 42nd St. #1106 New York, NY 10036 (212) 819-0920 DM. TD

COOK LABORATORIES, INC. 375 Ely Ave. Norwalk, CT 06854 (203) 853-3641 DM, TD, PL, PR, PK

CREST RECORDS. INC. 220 Broadway Huntington Station. NY 11747 (800) 645-5318 DM. TD. PL, PR, PK

CRYSTAL CITY TAPE DUPLICATORS, INC. 48 Stewart Ave. Huntington, NY 11743 (516) 421-0222 TD

CUE RECORDINGS, INC. 1156 Ave. of Americas New York, NY 10036 (212) 921-9221 TD

THE CUTTING EDGE P.O. Box 217 Ferndale, NY 12734 (914) 292-5965 DM, TD, PL, PR, PK

DIGITAL BY DICKINSON Box 547. 9 Westinghouse Plaza Bloomfield. NJ 07003 (201) 429-8996 CD

DISKMAKERS 925 N. 3rd St. Philedelphia. PA 19123 (800) 468-9353 TD, PR

DYNAMIC RECORDING 2846 Dewey St. Rochester, NY 14616 (716) 621-6270 TD. PR

EXECUTIVE RECORDING. LTD 300 W. 55th St. New York, NY 10019 (212) 247-7434 DM

The R-e/p Buyer's Guide of Cutting and Mechanical Services

MASTERING • PRESSING • TAPE DUPLICATION • PACKAGING •

R-e/p's Unique Directory Listing of Disk Cutting and Tape Duplicating Services — the kind of services all recording and production facilities require as the "Final Stage" in the preparation of marketable audio product.

Key to Services:

DM = Disk Mastering

TD = Tape Duplication

PL = Plating

PR = Pressing

PK = Packaging

CD = CD Preparation

To be included in the next edition of "The Final Stage" send details to Rhonda Kohler, **RECORDING Engineer/Producer**, P.O. Box 2449. Hollywood, CA 90078. (213) 467-1111.



ABSOLUTELY the BEST QUALITY and SERVICE at ABSOLUTELY the BEST PRICES FREE BOXES with any order

Real Time Cassette Duplication Printing and Packaging 26 Baxter Street Buffalo, NY 14207 (716)876-1454

EUROPADISK,LTD.

Europadisk. Lid

75 Varick Stree

New York, NY 100

Audiophile pressing Exclusively on imported TELDEC vinyl Licensed for DMM Central Plating and Pressing



PHILADELPHIA NEW YORK

FRANKFORD/WAYNE

MASTERING LABS

Computerized Disc Mastering

(215)561-1794 (212)582-5473

FORGE RECORDING STUDIOS, INC P.O. Box 861 Valley Forge. PA 19481 (215) 644-3266. 935-1422 TD



GEORGE HEID PRODUCTIONS (412) 561-3399

Otari Mastering and Bin Loop duplication. AGFA 611, 612, Magnetite and 627 BASF True Chrome Pro II We're dedicated to the finest stereo duplication at truly competitive prices

HUB-SERVALL RECORD MFG. Cranbury Rd. Cranbury, NJ 08512 (609) 655-2166 PL. PR

IAN COMMUNICATIONS GROUP. INC. 10 Upton Drive Wilmington. MA 01887 (617) 658-3700 TD

MARK CUSTOM RECORDING SERVICE 10815 Bodine Rd. Clarence, NY 14031 (716) 659-2600 DM. TD. PR. PL. PK

MASTER CUTTING ROOM 321 W. 44th St. New York, NY 10036 (212) 581-6505 DM

MASTERDISK CORPORATION 16 West 61st St. New York. NY 10023 (212) 541-5022 DM

PRC RECORDING COMPANY 422 Madison Ave. New York, NY 10017 (212) 308-2300 DM, PL, PR, PK

PETER PAN INDUSTRIES 145 Kormorn St. Newark. NJ 07105 (201) 344-4214 DM. PR. PL

OUIK CASSETTE CORP. 250 W. 57th St., Rm. 1400 New York, NY 10019 (212) 977-4411 TD

RESOLUTION, INC. 1 Mill St. — The Chace Mill Burlington, VT 05401 (802) 862-8881 TD, PK


SOUND TECHNIQUE, INC. 130 W. 42nd St. New York, NY 10036 (212) 869-1323 DM

SOUNDTEK INC. 1780 Broadway New York, NY 10019 (212) 489-0806 DM, TD, PL, PR, PK, CD

SOUNDWAVE RECORDING STUDIOS. INC. 2 West 45th St. #903 New York. NY 10036 (212) 730-7360

> SPECTRUM MAGNETICS, INC. 1770 Lincoln Highway, East P.O. Box 218 Lancaster, PA 17603 (717) 296-9275 TD, PK

Toll-Free 800-441-8854 BASF CHROME a specialty Your audio cassette company!



At every concert Tasco does, why do 20,000 screaming fans experience the same sound and light spectacle? Steve Gilbard. He strips sound and light down to the basics, then puts it back together again in just the right measure. No matter whose sound. No matter what sight. No matter where. That's Gilbard's talent, and the innovative use of technology.

Nikko Audio has been making substantive contributions to technology for 50 years. We were first with MOS FETs, first with circuit breaker protection. And now, for the first time, Nikko's LABO Series of commercial audio components. Like all Nikko components, they're built to last.

As a primary manufacturer with demanding double QC aerospace tolerances, it's no wonder Nikko Audio offers a fully transferable, unconditional 3 year warranty.

Nikko Audio and Steve Gilbard. Stretching the power of technology to every seat in the house...and beyond.

NIKKO AUDIO The power of technology.

5830 South Triangle Drive, Commerce, CA 90040

Nikko Audio systems and components are available exclusively through Authorized Nikko Audio Dealers.



SIIL

PRECISION MAGNETIC TEST TAPES

Introducing two NEW SERIES of test tapes manufactured to IEC and NAB equalization standards with extended frequency range and using international test frequencies.

1/.17	SEC.	1" & 2"
30	40	60
10	12	20
15	20	30
20	25	40
10	12	20
10	12	20
10	12	20
10	12	20
10	12	20
10	12	20
10	12	20
10	12	20
10	12	20
10	12	20
10	12	20
10	12	20
10	12	20
12	15	25
12	15	25
12	15	25
12	15	25
	10 15 20 10 10 10 10 10 10 10 10 10 10 10 10 11 10 10	¼" ½" 30 40 10 12 15 20 20 25 10 12 10 <

Program used on new series of test tapes at 7½, 15 & 30 IPS.

Send for free catalog.

STANDARD TAPE LABORATORY, INC.

26120 Eden Landing Road #5,

Hayward, California 94545 U.S.A. (415) 786-3546 SUNSHINE SOUND, INC. 1650 Broadway New York, NY 10019 (212) 582-6227 DM, PL

TRACY-VAL CORPORATION 201 Linden Ave. Somerdale. NJ 08083 (609) 627-3000 PL

TRUTONE RECORDS 163 Terrace St. Haworth, NJ 07641 (201) 385-0940

State of the art Neumann or Westrex disk mastering labs, featuring creative engineering, outstanding service, competitive pricing. Top quality record production packages also available.

VARIETY RECORDING STUDIO 130 W. 42nd St., Rm. 551 New York, NY 10036 (212) 221-6625 DM, PL, PR, PK

VIRTUE RECORDING STUDIOS 1618 N. Broad St. Philadelphia, PA 9121 (215) 763-2825 DM, TD, PL, PR

East/Southeast:

ALPHA RECORDS 1400 N.W. 65th Ave., Plantation Fort Lauderdale, FL 305-587-6011 PL, PR, PK

AMERICAN MULTIMEDIA Route 8, Box 215-A Burlington, NC 27215 (919) 229-5559 TD

PAT APPLESON STUDIOS INC. 1000 N.W. 159th Drive. Miami, FL 33169 (305) 625-4435 DM. TD. PL, PR, PK

COMMERCIAL AUDIO 77 S. Witchduck Rd. Virginia Beach, VA 23462 (804) 497-6506 TD

CUSTOM RECORDING AND SOUND, INC 1225 Pendleton St. P.O. Box 7647 Greenville, SC 29610 (302) 269-5018 TD

Sound Great! Won't Break.

Flexible Soundsheets go where hard records can't. In magazines, in the mail. Great for promo samplers.

AUDIO CASSETTE DUPLICATION Send for our free "Cassette Talk" newsletter with details and prices.

TOLL FREE 1-800-EVA-TONE
EVA-TONE INCORPORATED
P.O. Box 7020/Clearwater, FL 33518

GEORGIA RECORD PRESSING 262 Rio Circle Decatur. GA 30030 (404) 373-2673 PR. PK

MAGNETIX CORPORATION 770 West Bay St. Winter Garden, FL 32787 (305) 656-4494 TD, PK MIAMI TAPE, INC. 8180 N.W. 103 St. Hialeah Gardens, FL 33016 (305) 558-9211 TD. DM, PR, PL, PK

MUSIC PEOPLE STUDIOS 932 Woodlawn Rd. Charlotte, NC 28209 (704) 527-7359 Td, PK

NATIONAL CASSETTE SERVICES 613 N. Commerce Ave./P.O. Box 99 Front Royal, VA 22630 (703) 635-4181 TD, PK

PROGRESSIVE MUSIC STUDIOS 2116 Southview Ave. Tampa, FL 33606 (813) 251-8093 TD, PK

SMITH & SMITH SOUND STUDIOS 214 Doverwood Rd. Fern Park, FL 32730 (305) 331-6380 Td, PK

South Central:

A&R RECORD & TAPE MANUFACTURING 902 N. Industrial Blvd. Dallas, TX 75207 (214) 741-2027 DM, TD, PL, PR, PK

ARDENT MASTERING, INC. 2000 Madison Ave. Memphis, TN 38104 (901) 725-0855 DM

CASSETTE CONNECTION 41 Music Square East Nashville, TN 37203 (615) 248-3131 TD

CREATIVE SOUND PRODUCTIONS 9000 Southwest Freeway. Suite 320 Houston, TX 77074 (713) 777-9975 TD

DISC MASTERING, INC. 30 Music Square West Nashville, TN 37203 (615) 254-8825 DM

DUPLI-TAPES, INC. 4545 Bissonnet, Suite 104 Bellaire, TX 77401 (713) 432-0435 TD

HIX RECORDING CO., INC. 1611 Herring Ave. Waco, TX 76708 (817) 756-5303

MASTERCRAFT RECORDING CORP. 437 N. Cleveland Memphis, TN 38104 (901) 274-2100 DM

MASTERFONICS 28 Music Square East Nashville, TN 37203 (615) 327-4533 DM, CD

MUSIC SQUARE MFG. CO. 50 Music Square West, Suite 205 Nashville, TN 37203 (615) 242-1427 CD, DM, TD, PR, PL, PK

NASHVILLE RECORD PRODUCTIONS 469 Chestnut St. Nashville, TN 37203 (615) 259-4200 TD, DM, PK, PL, PR

TRUSTY TUNESHOP RECORDING STUDIO Rt. 1. Box 100 Nebo, KY 42441 (502) 249-3194 TD

Midwest:

A&F MUSIC SERVICES 2834 Otego Pontiac. MI 48054 (313) 682-9025 TD ACME RECORDING STUDIOS 3821 N. Southport Chicago. IL 60613 (312) 477-7333 TD. PK

ARC ELECTRONIC SERVICES 2557 Knapp N.E. Grand Rapids. MI 49505 (616) 364-0022 TD

AUDIO ACCESSORIES CO. 38W515 Deerpath Rd. Batavia. IL 60510 (312) 879-5998 TD. P

AUDIO GRAPHICS 13801 E. 35th St. Independence, MO 64055 (816) 254-0400 TD. PK

BODDIE RECORD MFG. & RECORDING 12202 Union Ave. Cleveland. OH 44105 (216) 752-3440 OM, TD, PL, PR

DIGITAL AUDIO DISC 1800 N. Fruitridge Terre Haute, IN 47804 (812) 466-6821 CD

ELEPHANT RECORDING STUDIOS 21206 Gratiot Ave. East Detroit. MI 48021 (313) 773-9386 TD

HANF RECORDING STUDIOS, INC. 1825 Sylvania Ave. Toledo, 0H 43613 (419) 474-5793 TD

INDUSTRIAL AUDIO, INC. 6228 Oakton Morton Grove, IL 60053 (312) 965-8400 TD

JRC ALBUM PRODUCTIONS 1594 Kinney Ave Cincinnati. 0H 45231 (513) 522-9336 DM. PR. PK

KIDERIAN RECORDS PROD. 4926 W. Gunnison Chicago. IL 60630 (312) 399-5535 DM. TD. PL. PR. PK

MAGNETIC STUDIOS. INC. 4784 N. High St. Columbus. OH 43214 (614) 262-8607 TD

MEDIA INTERNATIONAL. INC 247 E. Ontario Chicago, IL 60611 (312) 467-5430 TD. PK

MIDWEST CUSTOM RECORD PRESSING CO. P.O. Box 92 Arnold, MO 63010 (314) 464-3013 TD. PL. PR. PK

MOSES SOUND ENTERPRISES 270 S. Highway Dr. Valley Park. MO 63088 (314) 225-5778 TD

MUSICOL. INC. 780 Oakland Park Ave. Columbus. OH 43224 (614) 267-3133 DM. TD. PR. PK

NORWEST COMMUNICATIONS 123 South Hough St. Barrington, IL 60010 (312) 381-3271 TD

PRECISION RECORD LABS, LTD. 932 West 38 Place Chicago, IL 60609 (312) 247-3033 DM, TD, PR, PL, PK

O.C.A. CUSTOM PRESSING 2832 Spring Grove Ave. Cincinnati. OH 45225 (513) 681-8400 DM, TD, PL, PR, PK RITE RECORD PRODUCTIONS, INC. 9745 Mangham Drive Cincinnati, OH 45215 (513) 733-5533 DM, TD, PL, PR, PK

RON ROSE PRODUCTIONS 29277 Southfield Rd. Southfield. MI 48076 (313) 424-8400 TD

SOLID SOUND, INC. P.O. Box 7611 Ann Arbor, MI 48107 (313) 662-0669 TD

SONIC SCULPTURES 636 Northland Blvd. Cincinatti. OH 45240 (513) 851-0055 PM

STANG RECORDS MANAGEMENT P.O. Box 256577 Chicago, IL 60625 (312) 399-5535 CD. TD, DM. PL. PR. PK

STORER PROMOTIONS P.O. Box 1511 Cincinnati, OH 45202 (513) 621-6389 DM, TD, PR, PL, PK

STUDIO PRESSING SERVICE 320 Mill St. Lockland. OH 45215 (513) 793-4944 TD, DM, PR. PL

SUMA RECORDING STUDIO 5706 Vrooman Rd. Cleveland. OH 44077 (216) 951-3955 DM, TD, PL, PR, PK

TRIAD PRODUCTIONS 1910 Ingersoll Ave. Des Moines. IA 50309 (515) 243-2125 TD

Mountain:

BONNEVILLE MEDIA COMMUNICATIONS 130 Social Hall Ave. Salı Lake City. UT 84111 (801) 237-2677 TD

CHRISTIAN AUDIO TAPES 3005 W. Glendale Ave. Phoenix. AZ 85021 (602) 246-4976 TD

> DIGITAL AND REAL-TIME CASSETTE DUPLICATION BY

> > GRD

FOR TRUE REALISM AND PURITY PHONE

602-252-0077 P.O. BOX 13054 PHOENIX, ARIZONA 85002

MIRROR IMAGE 10288 E. Jewell Ave.. #45 Denver. CO 80231 (303) 751-2268 TD

M00NVALLEY CASSETTE 10802 N. 23rd Ave. Phoenix, AZ 85029 (602) 864-1980 TD. PK

RAINBOW CASSETTE STUDIO P.O. Box 472 Taos, NM 87571 (505) 776-2268 TD

RAINBOW VENTURES STUDIO 2219 W. 32nd Ave. Denver, CO 80211 (303) 433-7231 DM, TD, PL, PR, PK ROCKY MOUNTAIN RECORDING 8305 Christensen Rd. Cheyenne, WY 82009 (307) 638-8733 DM, PL, PR

SOUNDMARK, LTD. 4950-C Nome St. Denver. CO 80239 (303) 371-3076 T

TALKING MACHINE 6733 N. Black Canyon Highway Phoenix, AZ 85015 (602) 246-4238 DM, PK

• Ortofon Cutting System

Zuma Computer-Controlled Lathe

 Consumer Digital Formats Transferred Direct to Disk VHS, Beta, U-Matic Video

UNIVERSAL AUDIO SALES CORP 6540 East Lafayette Blvd. Scottsdale. AZ 85251 (602) 994-5528 TD. PM. PK

Southern California:

ABBEY TAPE DUPLICATORS. INC. 9525 Vassar Ave. Chatsworth. CA 91311 (818) 882-5210 TD. PK

ALLIED RECORD CO., WEA MFG. 6110 Peachtree St. Los Angeles, CA 90040 (213) 725-6900

DON'T READ THIS!!!!

UNLESS YOU WANT THE BEST ALBUMS AND TAPES AT THE BEST STUDIO PRICES AVAILABLE. COMPLETE ALBUM AND TAPE PACKAGE.

—1 to 4 color U.V. Coated Jackets—
—Stock Jackets—

—7" Records and printed sleeves——Cassettes and 1 to 4 color inserts—

Call STORER PROMOTIONS Collect (513) 621-6389 for FREE information and quotations."If you want more than good you want the BEST!"

Storer Promotions

2149 W Clifton Ave. P.O. BOX 1511 Cinti., OH 45219 Cinti., OH 45201 (513) 621-6389 ditional information circle #7

WORLD RECORDS.



Fully illustrated. The essential pricing and planning guide for all YOUR custom record and tape needs. Albums, 45's, EP's, 12" Singles, CrO₂ Cassettes, Jackets. All completely described and package priced, fully guaranteed to give 100% satisfaction. Our 16th year of providing dependable, fast, competitively priced service.

> CALL NOW 1-800 263-7798 TOLL FREE

WORLD RECORDS Baseline Rd. W., Bowmanville, Ont. L1 C 323

00 00 REELS & BOXES FOR AUDIO AND VIDEO TAPE PROFESSIONAL QUALITY ALL SIZES (312) 297-0955 Shipped from Stock 1233 Rand Road Des Plaines, IL 60016

ALSHIRE INTERNATIONAL. INC. 1015 Isabel St., P.O. Box 7107 Burbank, CA 91510 (213) 849-4671 DM. TD. PL. PR. PK

ARTISAN SOUND RECORDERS 1600 N. Wilcox Ave. Hollywood, CA 90028 (213) 461-2751 DM

AUDIO CASSETTE DUPLICATORS 5816 Lankershim Blvd., #7 North Hollywood, CA 91601 (818) 762-2232 TD

AUDIO VIDEO CRAFT, INC 7000 Santa Monica Blvd. Los Angeles, CA 90038 (213) 466-6475

AWARD RECORD MFG., INC 5200 W 83rd St. Los Angeles, CA 90045 (213) 645-2281 DM, TD, PL, PR, PK

BAMCO RECORDS 1400 S. Citrus Ave. Fullerton. CA 92633 (714) 738-4257 P

BUZZY'S RECORDING SERVICES 6900 Melrose Ave. Los Angeles. CA 90038 (213) 931-1867 TO

CMS DIGITAL RENTALS, INC. 453-E Wapello St. Altadena. CA 91001 (818) 797-3046

CAPITOL RECORDS STUDIOS 1750 N. Vine St. Hollywood. CA 90028 (213) 462-6252 OM. TD

CASSETTE PRODUCTIONS UNLIMITED 46 S. DeLacey St. Suite 24 Pasadena. CA 91105 (818) 449-0893

CUSTOM DUPLICATING, INC. 3404 Century Blvd. Ingelwood CA 90303 (213) 670-5575 TI

DYNASTY STUDIO 1614 Cabrillo Ave. Torrance, CA 90501 (213) 328-6836

FILAM NATIONAL PLASTICS. INC 13984 S. Orange Ave. Paramount. CA 90723 (213) 630-2500



FUTURE DIS

COMPLETE ANALOGUE & DIGITAL MASTERING SERVICES FOR COMPACT DISC. RECORD & CASSETTE MANUFACTURING

3475 CAHUENGA BLVD WEST, HOLLYWOOD, CA 90068 (213) 876-8733

BERNIE GRUNDMAN MASTERING 6054 Sunset Blvd. Hollywood, CA 90028 (213) 465-6264 CD, DM

HITSVILLE STUDIOS 7317 Romaine St. Los Angeles. CA 90046 (213) 850-1510 DM. CD

JVC CUTTING CENTER 6363 Sunset Blvd., #500 Hollywood, CA 90028 (213) 467-1166 DM. (



6550 Sunset Boulevard Hollywood, California 90028 (213) 466-1323

K-DISC 26000 Spring Brook Ave. Saugus, CA 91350 (805) 259-2360 DM, PL, PR, PK

K M RECORDS 2980 N. Ontario St. Burbank, CA 91504 (818) 841-3400 DM. PL. PR. PK

LIGHTNING CORP. 7854 Ronson Rd. San Diego. CA 92111 (619) 565-6494 TD. PK

LOCATION RECORDING 2201 W. Burbank Blvd. Burband. CA 91506 (818) 849-1321 DM. PK. PR. PL

MCA WHITNEY RECORDING STUDIO 1516 W. Glenoaks Blvd. Glendale. CA 91201 (213) 245-6801 DM. TO

ML TAPE DUPLICATING 6935 Valican Van Nuvs. CA 91406 (818) 988-2737

MASTER DIGITAL, INC. 1749 14th St. Santa Monica. CA 90404 (213) 452-1511

THE MASTERING LAB



213-466-8589 LOS ANGELES

mirror-image

CASSETTE COPIES

- · Highest Quality
- · Fast Delivery
- Real Time · High Speed
- · People Who Care
- · Personal Service

6605 W. Sunset Blvd. Los Angeles, CA 90028 [213] 466-1630

MOBILE FIDELITY SOUND LAB P.O. Box 4285 Chatsworth. CA 91313-4285 (818) 709-8440 CD. TD. DM

MONARCH RECORD PRESSING 9545 San Fernando Rd. Sun Valley, CA 91352 TD. PR. PL. PK (818) 767-8833

OPHARION RECORDINGS P.O. Box 91209 Long Beach. CA 90809 (213) 438-4271 TD

R-e p 114 - August 1985

THE FINAL STAGE

CASSETTE DUPLICATION

STEREO • MONO COMPLETE PACKAGE PROFESSIONAL QUALITY PHYLCO AUDIO

4709 BROOKS, MONTCLAIR, CA 91763

(714) 621-9561

PRECISION LACQUER 1008 North Cole Ave. Hollywood, CA 90038 (213) 464-1008

PRESENT TIME RECORDERS 5154 Vineland Ave. North Hollywood. CA 91601 (818) 762-5474 TD

QUAD TECK STUDIOS AND F.D.S. LABS 4007 West 6th St. Los Angeles. CA 90020 (213) 383-2155 TD. TD. DM

RAINBO RECORD MFG. CORP. 1738 Berkeley St. Santa Monica. CA 90404 (213) 829-0355 DM, TD. PL. PR. PK

RECORD TECHNOLOGY. INC. 486 Dawson Drive Camarillo, CA 93010 (805) 484-2747 TD. PL. PR

SHEFFIELD LAB MATRIX 1830 Olympic Blvd. Santa Monica, CA 90404 (213) 829-7825 PL

SOUND MASTER AUDIO/VIDEO 10747 Magnolia Blvd. North Hollywood. CA 91601 (213) 650-8000 DM

STUDIO MASTERS 8312 Beverly Blvd. Los Angeles, CA 90048 (213) 653-1988 DM

TAKEDA RECORD SERVICE 11542 Burbank Blvd. #2 North Hollywood. CA 91601 (818) 760-6644 TD. DM. PR. PL. PK

TAPE SPECIALTY, INC 13411 Saticoy St. North Hollywood. CA 91605 (818) 786-6111 TD. PK

10511 Keokuk Ave Chatsworth, CA 91311 (818) 882-4433

TRAC MARKETING 2015 BRUNDAGE BAKERSFIELD, CA 93304 (805) 323-0713

We duplicate the spoken WORD in sermon and in song Christian Music Duplicating Blank Tapes and Supplies Real Time Duplicating

VIRCO RECORDING INC 700 S. Date Ave Alhambra, CA 91803 (213) 283-1888 DM, TD, PL, PR

Northern California:

2732 Bay Road Redwood City, CA 94063 (415) 369-7348 TD

AUDIODYNE P.O. Box 825 San Jose, CA 95106 (408) 287-3520 T

KENNETH BACON ASSOC.. INC. 24 Commercial Blvd.. Suite E Novato. CA 94947 (415) 883-5041 TD. PK

DAVKORE COMPANY 1300-D Space Park Way Mountain View, CA 94043 (415) 969-3030 TD, PK

10th and Parker Berkeley, CA 94710 (415) 549-2500 D

BILL RASE PRODUCTIONS, INC 955 Venture Court Sacramento, CA 95825 (916) 929-9181

SHUR-SOUND & SIGHT. INC. 3350 Scott Blvd. #5 Santa Clara. CA 95054 (408) 727-7620

SONIC ARTS/MASTERING ROOM 665 Harrison St. San Francisco, CA 94107 TD. CD. TM. DM. PR. PL. PK (415) 781-6306

Northwest:

AMERICAN TAPE DUPLICATING 7017 15th Ave. N.W Seattle, WA 98117 (206) 789-8273

AUDIO PRODUCTION STUDIO 7404 Sand Lake Road Anchorage, AK 99502 (907) 243-4115 TD

CAPITOL CITY STUDIOS 911 East 4th Ave. Olympia, WA 98506 (206) 352-9097 TD, DM, PR, PL, PK

CASSETTE TECHNOLOGIES 5722 Swan Creek Drive. E. Tacoma. WA 98404 (206)472-2740 TD. PK

NORTHWEST, INC. 1224 S.W. Broadway Portland, OR 97205 (503) 226-0170

Canada:

McCLEAR PLACE MASTERING STUDIOS 225 Mutual St. Toronto, Ontario M5B 2B4 (416) 977-9740 DM

P.O. Box 2000 Baseline Road West Bowmanville, Ontario L1C 3Z3 1(800) 263-7798 DM, TD, PL, PR, PK

Foreign:




BRITAIN'S LEADING DIGITAL AUDIO POST PRODUCT FACILITY

Neve DSP Consoles CD master preparation with PQ coding VMS 80 disc mastering Reel to Reel copying 1610, X-80, F1 - all analogue formats

Tape One Studios. 29130 Windmill St LONDON W1P 1HG, England Tel: -441 580 0444, TLX 298531.

The Affordable Way to Eliminate **Audio System** and Room Drift

The GOLDLINE Model 30 Digital, Real-Time, Spectrum Analyzer is the affordable and easyto-use instrument that takes the guesswork out of audio system calibration including frequency response measurement of consoles and tape machines, as well as monitor system calibration



copy of all test parameters used during RTA measurements. The Model 30 is the ultimate studio and audio system "tweaking machine"

 Full 30 Bands • Six Memories • Quartz Controlled • Switched Capacitive Filtering to Eliminate Drift • Ruggedized for Road Use • Microprocessor Controlled • Built-in Pink Noise Source • "Flat," "A," or "User Defined" Weighted Curves may be employed • ROM User Curves Available •

Learn how easy the Model 30 is to use. Return the coupon below, or circle the reader service number to receive the Goldline catalog of products.

COL			
GOI	P	1	

P.O. Box 115 • West Redding, CT 06896 (203) 938-2588

NAME COMPANY STREET STATE

additional information circle #78

The Directory

R-e/p's Product Listing of TIME DOMAIN PROCESSORS and SPECIAL EFFECTS UNITS

Coming in the next issue: Frequency and Dynamics Processors.

ACOUSTICLOG, INC. 19 Mercer Street New York, NY 10013 Phone: (212) 925-1365

Phase 5A

Inputs: One. Outputs: One.

Effects Type(s): Phase shifting.

Delay Ranges: N/A

Reverb/Echo Parameters: N/A

Operational Controls: Manual sweep: sweep speed; intensity; regeneration; and envelope follower level.

Selected Standard Features: Built-in regeneration and envelope follower: CV input and envelope follower output for connection to other devices

Frequency Response (input/output): N/A. Distortion: N/A

S/N Ratio (input/output): N/A. Pro-User Price Range: N/A
For additional information circle #170

ADVANCED MUSIC SYSTEMS U.S. Distributor: Harris Sound, Inc. 6640 Sunset Blvd. Suite =110 Hollywood, CA 90028 Phone: (213) 469-3500

AMS DMX 15-80S

Inputs: Two Outputs: Two

Effects Type(s): Delay, pitch-change, and

sampling.

Delay Ranges: 0 to 13 seconds (full bandwidth).

Reverb/Echo Parameters: N/A.

Operational Controls: Two-channel inputoutput; regeneration: VCO (speed and depth): nudge buttons; and keypad for adding delay. Selected Standard Features: Channel A has 3.2

seconds with pitch-change and sampling: channel B has 1.6 seconds and pitch-change. Frequency Response (input/output): 20 Hz to 18 kHz, -3/+0 dB

Distortion: THD less than 0.03% at 1 kHz full

S/N Ratio (input/output): 90 dB dynamic range. Pro-User Price Range: \$8.995

AMS RMX-16

Inputs: One. Outputs: Iwo.

Effects Type(s): Digital reverb with special

Delay Ranges: Delay program: 0 to 1.2 seconds Reverb/Echo Parameters: Pre-delay: decay time: decay filters (low and high).

Operational Controls: Nudge buttons and keypad for changing reverb parameters and programs; store control (save and recall); nine stores: and input/output pots.

Selected Standard Features: 12 factory programs; three programs erasable and repro-grammable via optional remote with barcode reader

Frequency Response (input/output): 20 Hz to 18 kHz. -3/+0 dB

Distortion: THD less than 0.03% at 1 kHz full

S/N Ratio (input/output): 90 dB dynamic range

Pro-User Price Range: \$7.450 For additional information circle #171

AKG ACOUSTICS, INC. 77 Selleck Street Stamford, CT 06902 Phone: (203) 348-2121

Model TDU7000

Outputs: Four (standard model).

Effects Type(s): Digital delay.

Delay Ranges: 0 to 299 ms. extendable in 800 ms per module

Reverb/Echo Parameters: N/A.

Operational Controls: Adjustable inputoutput levels; and delay thumbwheels.

Selected Standard Features: Input and output modules configurable and expandable; optional ettects module

Frequency Response (input/output): 20 Hz to 16

Distortion: Less than 0.2% for 20 Hz to 6 kHz. S/N Ratio (input/output): Better than -93 dB, A

Pro-User Price Range: For standard unit: \$15,000

Model BX25E

Inputs: Two. Outputs: Two (standard model).

Effects Type(s): Spring reverb.

Delay Ranges: N/A.
Reverb/Echo Parameters: 1.5 to 3.5 seconds.

Operational Controls: Remote control mix of echo and reverb, as well as reverb types Selected Standard Features: Input and output levels adjustable, with optional M250 echo unit at 60 ms selectable (two per channel).

Frequency Response (input/output): 50 Hz to 8

Distortion: N/A.

S/N Ratio (input/output): Better than -76 dB, A weighted

Pro-User Price Range: For standard unit: \$5,500 For additional information circle #172

> **ALESIS CORP** P.O. Box 3908 Los Angeles, CA 90078 Phone: (213) 467-8000

> > Model XT

Inputs: One. Outputs: Iwo

Effects Type(s): Digital reverberation.

Delay Ranges: Decay time range is 0.15 to 10 seconds



Reverb/Echo Parameters: Pre-delay: slap back; diffusion; size: decay time: and filters.

Operational Controls: Input/output level; mix; defeat: external defeat.
Selected Standard Features: 16-bit audio.

frequency Response (input/output): 20 kHz dry: 14 kHz reverb.

Distortion: Less than 0.1%

S/N Ratio (input/output): Dynamic range is less than or equal to -85 dB: typical is less than or equal to -92 dB.

Pro-User Price Range: \$795 and up For additional information circle #173

APPLIED RESEARCH AND TECHNOLOGIES, INC.

215 Tremont Street Rochester, NY 14608 Phone: (216) 436-2220

Model DR1-240

Inputs: Two

Outputs: Two

Effects Type(s): Digital reverb system.

Delay Ranges: N/A. Reverb/Echo Parameters: Seven.

Operational Controls: Room type: pre-delay; HF damping: blend: decay time: and diffusion. Selected Standard Features: Remote control: MIDI: stereo in: stereo out; and 100 presets. Frequency Response (input/output): 10 Hz to 14

Distortion: Less that 0.1%. 5/N Ratio (input/output): Better than -84 dB. Pro-User Price Range: \$1.695

Model 01A-191

Inputs: One Outputs: Iwo

Effects Type(s): Digital reverb system.

Delay Ranges: N/A. Reverb/Echo Parameters: Seven.

Operational Controls: Room type: pre-delay: HF damping; blend; decay time; and diffusion. Selected Standard Features: 49 presets: nine room types: balanced mono in: and stereo out. Frequency Response (input/output): 20 Hz to 10

Distortion: Less that 0.025%

S/N Ratio (input/output): Better than -72 dB. Pro-User Price Range; \$1,395

Model DR2-230

Inputs: One. Outputs: Three.

Effects Type(s): Digital reverb system.

Delay Ranges: N/A

Reverb/Echo Parameters: Six.

Operational Controls: Room type: pre-delay; HF damping; blend; decay time; and diffusion. Selected Standard Features: Nine room types: three presets; bypass: balanced mono in/stereo or mixed mono out; and Hi/Lo level Frequency Response (input/output): 20 Hz to 10

Distortion: Less that 0.025%.

S/N Ratio (input/output): Better than -72 dB. Pro-User Price Range: \$995

Model 1500

Inputs: One. Outputs: One

Effects Type(s): Digital delay.

Delay Ranges: 0.15 ms to 1.5 seconds in four

Reverb/Echo Parameters: N/A

Operational Controls: Manual: width; speed: mix: and regeneration

Selected Standard Features: Repeat hold; in/out; and Hi/Lo level. Frequency Response (input/output): 20 Hz to 20

Distortion: Less that 0.2%. S/N Ratio (input/output): Better than -90 dB. Pro-User Price Range: \$500

Models 129/130/131

Inputs: One. Outputs: One

Effects Type(s): Pitch transpose, display, and foot pedal in one unit.

Delay Ranges: N/A

Reverb/Echo Parameters: N/A

Operational Controls: Pitch shift: octave up. octave down; remote foot control; pitch display readout; and bypass


Selected Standard Features: Four presets: mix: regeneration; instrument/line inputs; and auxil-

Frequency Response (input/output): 15 Hz to 11

Distortion: 0.25%

S/N Ratio (input/output): Better than -80 dB. Pro-User Price Range: \$1,200

For additional information circle #174



HARRY, THERE HAS TO BE AN EASIER WAY.

MEMO:

Listen, Harry, I know you keep saying we need "creative sound processing" to stay competitive. I loved the way you hung the mikes inside a 24-gallon aquarium for the Fred's Fish Food jingle (too bad Fred's singing goldfish dropped dead, though). And your reverse hyperspatial time-delay effects for the "H.G. Wells Concerto" were incredibly brilliant. Real award-winning stuff.

But I gotta tell you: these complicated setups of yours are driving me crazy. First I spend *all day* rigging equipment. Then I go *all night* de-bugging the effects so they sound right.

Harry, there just *has* to be an easier way to produce interesting acoustic environments.

And I think I found it: Ursa Major's new StarGate 626. The 626 puts just about every effect we need—digital reverb, delays, and special effects—inside one box with one set

of controls. The reverb programs all sound absolutely professional (this is an Ursa Major unit, after all)—but the 626 goes way beyond straight reverb. There's mono and stereo delay lines, for example, an effect called "reverse reverb," a stereoized dual echo, and the brightest plate simulation I've ever heard. Plus a lot more—16 pre-tuned "rooms" in all, with 256 possible variations on each effect.

Anyway, Harry, I want you to cancel everything on your calendar tomorrow morning. I'm taking you to hear a *live demo* of the 626. Don't forget the checkbook, either. We need this thing—and the sooner the better.

Regards, Mil

THE STARGATE 626



URSA MAJOR, Inc.

Box 28, Boston, MA 02258 USA • Telephone (617) 924-7697 Telex: 921405 URSAMAJORBELM

The Directory

AUDIO+DESIGN CALREC, INC. P.O. Box 786 Bremerton, WA 98310 Phone: (206) 275-5009

Panscan

Inputs: Three. Outputs: Two.

Effects Type(s): Auto panning and beat counter.

Delay Ranges: N/A

Reverb/Echo Parameters: N/A

Operational Controls: Pan speed: pan depth: image offset: auto external trigger: image freeze: manual trigger: beat count; and beat count threshold.



Selected Standard Features: Beat counter from 1 to 10 beats: and rapid vibrato for soft shift Frequency Response (input/output): 20 Hz to 20

S/N Ratio (input/output): Better than -88 dB reference +8 dBm.

Pro-User Price Range: \$890

SCAMP \$23

Inputs: Two. Outputs: Two

Effects Type(s): Auto panning

Delay Ranges: N/A. Reverb/Echo Parameters: N/A

Operational Controls: Pan speed: pan pattern: rate of hold off (delay) between pans.

Selected Standard Features: External trigger (key) input; triggered or continuous pan: and normal/reverse indicators

Frequency Response (input/output): 20 Hz to 20 kHz. ±0.05 dB

Distortion: Less than 0.05%

S/N Ratio (input/output): Better than -103 d8.

reference +8 dBm.

Pro-User Price Range: \$450

SCAMP \$24

Inputs: Two. Outputs: Two

Effects Type(s): ADT/flange.

Delay Ranges: Two ranges: 1.2 to 11 ms: 11 to 45

Reverb/Echo Parameters: N/A

Operational Controls: Positive/negative flanging; envelope follower; oscillator frequency and modulation; and spin (feedback)

Selected Standard Features: Front-end limiting allows controlled "100%" feedback; stereo reverb by cross coupling two units; and additional delay with two or more units.

Frequency Response (input/output): 20 Hz to 17 kHz. ±0.05 dB.

Distortion: Less than 0.03%.

S/N Ratio (input/output): Better than -80 dB, reference +8 dBm.

Pro-User Price Range: \$650

For additional information circle #175

AUDIO/DIGITAL, INC. 1000 S. Bertelsen Road, Suite #4 Eugene, OR 97402 Phone: (503) 687-8412

ADX 2000

Inputs: Six

Outputs: 64. Effects Type(s): Cluster alignment: speaker alignment: theme parks; and touring sound. Delay Ranges: 10 microseconds to 1.048 seconds. Reverb/Echo Parameters: Delay: gain: and

on/off control Operational Controls: R\$232 port; user memory;

and front-panel keypad

Selected Standard Features: Microprocessor

controlled: easily programmed: saves several delay configurations in memory; and security lock-out.

Frequency Response (input/output): 20 Hz to 20

Distortion: 0.05% THD plus noise at 1 kHz S/N Ratio (input/output): Better than -105 dB. Pro-User Price Range: for one-in/four-out model: \$3,500

For additional information circle #176

ADA SIGNAL PROCESSORS 7303D Edgewater Drive Oakland, CA 94621-3095 Phone: (415) 632-1323

Digitizer 4

Inputs: One. Outputs: Two.

Effects Type(s): Programmable digital delay.

Delay Ranges: 1 to 1.024 seconds.



Reverb/Echo Parameters: N/A

Operational Controls: Full programming of all decay functions

Selected Standard Features: 16 user-programs; stereo outputs: 16 factory shadow programs: self-diagnostics; and LED readout.

Frequency Response (input/output): Decay: 20 Hz to 16 kHz

Distortion: 0.02% maximum at 0 dBv. wet S/N Ratio (input/output): Better than -90 dB.

Pro-User Price Range: \$699.95

2FX Digital Multi-Effects

Inputs: One. Outputs: Two.

Effects Type(s): Delay/effects.

Delay Ranges: N/A.

at its best.

vmetrix

109 Bell Street Seattle, Washington 98121, USA Telephone (206) 624-5012 Telex 703282



CL150 Fast RMS™ Compressor/Limiter

A highly cost-effective single channel automatic gain controller.

501 Peak-RMS Compressor/Limiter

Simultaneous peak and RMS detection. An indispensable tool for PA.

522 Compressor/Limiter/Expander/Gate/Ducker

Versatile multi-function processing for studio, stage, or production.

511 Noise Reduction System

Removes noise from any source, pre-recorded or live, mono or stereo.

Symetrix products are sold and supported world-wide. When you specify Symetrix you specify quality, performance, and reliability.

MANNY'S PROFESSIONAL AUDIO DIVISION

NEW YORK CITY'S LARGEST MUSIC DEALER HAS EXPANDED TO INCLUDE A FULLY OPERATIONAL PRO AUDIO DIVISION. COMPLETE WITH DEMONSTRATION FACILITIES AND OUR SPECIALIZED SALES STAFF, WE CAN ASSIST YOU IN SELECTING ANYTHING FROM MICROPHONES TO A COMPLETE MULTI-TRACK RECORDING STUDIO. WE SHIP WORLDWIDE. WE'RE JUST A PHONE CALL AWAY.

MANNY'S MUSIC

156 WEST 48th STREET NYC, NY 10036 212 819-0576

The Directory

Reverb/Echo Parameters: 10 to 1 modulation

Operational Controls: Separate controls for flange, chorus and echo.



Selected Standard Features: User can run two delays at once: patch reverse switch: delay rate LED; and optional foot controller Frequency Response (input/output): Wet: 20 Hz to 17 kHz

Distortion: 0.5% maximum at 0 dBv, wet. S/N Ratio (input/output): Better than -90 dB. Pro-User Price Range: \$599.95

64i/1.28i/2.56i Digital Delay

Inputs: One. Outputs: Iwo

Effects Type(s): Full-function digital delay.



Delay Ranges: 0.31 to 640 ms; 0.15 to 1.280 seconds; 0.31 to 2.560 seconds, respectively Reverb/Echo Parameters: 8-to-1 modulation

Operational Controls: Input and output levels: delay/dry mix; full modulation section: phase invert; and repeat hold.

Selected Standard Features: Variable hi-cut for regeneration: modulation waveform control; delay rate LED; modulation speed LEDs; and four-step LED headroom indicator. Frequency Response (input/output): Wet: 20 Hz

to 17 kHz Distortion: 0.5% maximum at 0 dBv, wet S/N Ratio (input/output): Better than -90 dB. Pro-User Price Range: 64i: \$499.95: 1.28i: \$699.95; 2.56i: \$799.95

Model STD-1

Inputs: One. Outputs: Two.

Effects Type(s): Multi-tap delay line. Delay Ranges: 1.3 to 55.5 ms.

Reverb/Echo Parameters: Six, non-harmonically related delay taps for stereo and psycho-acoustic

Operational Controls: N/A.

Selected Standard Features: True stereo outputs; six assignable delay taps; and full modulation section for multi-voice charus

Frequency Response (input/output): Dry: 10 Hz to 20 kHz; delay: 20 Hz to 13.5 kHz.

Distortion: 0.55% maximum at 0 dBv, wet.

S/N Ratio (input/output): Better than -93 dB

Pro-User Price Range: \$799.95

Model \$1000 Digital Delay

Inputs: One. Outputs: Two

Effects Type(s): Full-function digital delay. Delay Ranges: N/A. Reverb/Echo Parameters: N/A.

Operational Controls: Input/output levels; delay/dry mix; full modulation section; phase invert: and repeat hold.

Selected Standard Features: Four-step LED headroom indicator; and 8-to-1 modulation depth.

Frequency Response (input/output): Delay: 20 Hz to 10 kHz

Distortion: 0.5% maximum at 0 dBv, wet. S/N Ratio (input/output): Better than -90 dB. Pro-User Price Range: \$299.95

For additional information circle #177

BARCUS-BERRY ELECTRONICS 5381 Production Drive Huntington Beach, CA 92649 Phone: (714) 898-9211

Model BBF 202

Inputs: One. Outputs: One.

Effects Type(s): Phase and amplitude distortion

eliminator.

Delay Ranges: N/A.

Reverb/Echo Parameters: N/A. Operational Controls: Stereo/mono: process-bypass: amplitude/gain: 50 Hz adjustable: and

Selected Standard Features: XLR input and output.

Frequency Response (input/output): 5 Hz to 20 kHz, ±0.1 dB.

Distortion: Less than 0.1% at 1 kHz. S/N Ratio (input/output): N/A.

Pro-User Price Range: \$1,495

For additional information circle #178

BEL ELECTRONICS

UK Distribution: Studio **Equipment Distributors** 29 Guilford Street, 29th Floor

Luton, Bedfordshire LU1 2NQ, England Phone: (0582) 452495

Models BD80/240/320

Inputs: One. Outputs: Three

Effects Type(s): Digital delay processors.

Delay Ranges: 80: Four seconds maximum delay; 240: 12 seconds maximum delay; 320: 16 seconds maximum delay.

Reverb/Echo Parameters: N/A

Operational Controls: Feedback control with phase invert switch and filter switch: audio trigger: repeat hold; truncation; and two operating modes: manual (via up/down keypad switches) and oscillator (via speed/depth controls)

Selected Standard Features: LED headroom indicator; LED indicated infinite repeat switch; output mix control; stereo input and mono outputs on jacks; XLR connectors optional.

Frequency Response (input/output): (For manual mode) 80: 20 Hz to 15 kHz; 240: 20 Hz to 18 kHz: 320: 20 Hz to 15 kHz.

Distortion: 0.2% maximum at 1 kHz.

S/N Ratio (input/output): Dynamic range: 85 dB

Pro-User Price Range: N/A
For additional information circle #179

BIAMP SYSTEMS P.O Box 2160 Portland, OR 97208 Phone: (503) 641-6767

MR140/SR340

Inputs: One.

Outputs: One.

Effects Type(s): Spring reverb system. Delay Ranges: N/A. Reverb/Echo Parameters: N/A.

Operational Controls: Input and output levels, wet dry, and four bands of EQ.

Selected Standard Features: Footswitch jack; plus two pre-spring limiters.

Frequency Response (input/output): N/A. Distortion: THD less than 0.01%

S/N Ratio (input/output): Better than -80 dB. Pro-User Price Range: MR140: \$349; \$R340: \$495

For additional information circle #180

BOSS

U.S. Distributor: Roland Corp. 7200 Dominion Circle Los Angeles, CA 90040 Phone: (213) 685-5141

RDD-10 DDL

Inputs: Two. Outputs: Two.

Effects Type(s): Digital delay.

GET CARRIED AWAY~ WITH SECK PORTABILITY

3 band EO with sweep midrange - on each balanced mic/line input.

2 monitor and 2 effects sends

- 4 sends on each input.

• Full throw faders for complete control.

Insert points on all inputs for extra control of your music.

 Rugged wire-less design for road dependability.

 Solos on all inputs and auxiliary returns.

 Powerful headphone monitor amplifier.

 All metal construction - rugged and quiet.

Ask for it at your local dealer or call (203) 324-2889 for further information. Then, let the music carry you away!





652 Glenbrook Road Stamford CT.06906 U.S.A.

Telex: 643678

Telephone: (203) 324 2889

Delay Ranges: 0 to 400 ms. Reverb/Echo Parameters: N/A. Operational Controls: Delay range; fine rate/depth modulation (±0.5 to 1.5); feedback; and

Selected Standard Features: RCA inputs/outputs: stereo modulation capabilit es

Frequency Response (input/output): 40 Hz to 16

Distortion: N/A.

S/N Ratio (input/output): Better than -85 dB. Pro-User Price Range: \$275

CE-300 Super Chorus

Inputs: One. Outputs: Two.

Effects Type(s): Stereo chorus.

Delay Ranges: N/A

Reverb/Echo Parameters: N/A.

Operational Controls: Input gain; modulation (rate and depth); tone; output; bypass; and

Selected Standard Features: +12 dB input level: and two separate stereo choruses

Frequency Response (input/output): N/A

Distortion: N/A.

S/N Ratio (input/output): Better than -85 dB. Pro-User Price Range: \$299

RX-100 Reverb Box

Inputs: Three. Outputs: Four

Effects Type(s): Reverb unit. Delay Ranges: 20 to 400 ms. Reverb/Echo Parameters: N/A.

Operational Controls: Input gain switch; channel A and B volume; reverb volume; panpot; and mode switch.

Selected Standard Features: Stereo capability; mode one allows phase cancellation of 180 degrees.

Frequency Response (input/output): N/A.

Distortion: N/A.

S/N Ratio (input/output): N/A Pro-User Price Range: \$230

RBF-10 Flanger

Inputs: Two. Outputs: Two.

Effects Type(s): Flanger

Delay Ranges: 1 to 13 ms. Reverb/Echo Parameters: 100 ms to 16 seconds

Operational Controls: Manual: rate: depth: level; balance; and effect on/off.

Selected Standard Features: RCA or jack connection; stereo capability.

Frequency Response (input/output): N/A.

Distortion: N/A

5/N Ratio (input/output): N/A. Pro-User Price Range: \$160

RPH-10 Phaser

Inputs: Two. Outputs: Two.

Effects Type(s): Phase shifter.

Delay Ranges: LLO rate, 100 ms to 14 seconds. Reverb/Echo Parameters: N/A.

Operational Controls: Mode 1, 11, 111; manual; rate; depth; and resonance.

Selected Standard Features: Two-stage phasing: RCA or jack connection; stereo capable. Frequency Response (input/output): N/A.

Distortion: N/A. S/N Ratio (input/output): Better than -80 dB. Pro-User Price Range: \$160 For additional information circle #181

BRICK AUDIO 102 South Porter Elgin, IL 60120 Phone: (312) 742-7425

Plate Controller

Inputs: One. Outputs: Two.

Effects Type(s): Plate reverb.

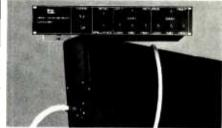
Delay Ranges: N/A.

Reverb/Echo Parameters: 0.5 to 7 seconds,

depending on size ordered. Operational Controls: N/A.

Selected Standard Features: "Brilliance" on send: three-band EQ on each return; plate con-troller is a rack mounting, plate chamber is four inches deep.

Frequency Response (input/output): 100 Hz to



Distortion: N/A /N Ratio (input/output): Better than -80 dB. Pro-User Price Range: \$995 and up For additional information circle #182

CONNECTRONICS CORP. 652 Glenbrook Road Stamford, CT 06906 Phone: (203) 324-2889

Accessit and GBS Reverbs

Inputs: One and two respectively

Outputs: Two.

Effects Type(s): Spring Reverb.

Delay Ranges: N/A.

Reverb/Echo Parameters: 2.5 seconds. Operational Controls: Accessit: Mix; input match; and sweep EQ: GBS: input match.

Selected Standard Features: Accessit: Outboard spring tank

Frequency Response (input/output): N/A. Distortion: N//

S/N Ratio (input/output); N/A.

Pro-User Price Range: Accest: \$349; GBS: \$715 For additional information circle #183

DELTA LAB/ADS One Progress Way

Wilmington, MA 01887 Phone: (617) 658-5100

CE 1700 NVM Compu Effectron

Inputs: One Outputs: One

Effects Type(s): Programmable digital delay



Tom Jung, President Producer/Engineer Digital Music Products, Inc.

"Recently, I did a project, Music for Christmas by Keith Foley, with 9 synthesizers all MIDI-interfaced together and fed into the console. The AN-2 really opened up the sound and spread it out . . . it sounded three dimensional and very interesting. Anybody that has a synthesizer rack should have an AN-2.

I have also used the AN-2 on a lot of guitars—makes them sound great! It's as useful as reverb itself!'

For the name of your local dealer call Studio Technologies, Inc. at 312/676-9177.



STUDIO

7250 NORTH CICERO AVENUE • LINCOLNWOOD, ILLINOIS 60646

Delay Ranges: 0 to 1.724 seconds Reverb/Echo Parameters: N/A

Operational Controls: Phase: input: feedback: delay; sweep; ratio; mix; output; store; recall; setup: repeat: record: play: bypass: and numeric keypad.

Selected Standard Features: Built in library of effects: sample and trigger mode: "glitch-free operation from one effect to the next": real time processing: 219 user locations: remote capabilities; MIDI interface; and touch control front panel.

Frequency Response (input/output): 20 Hz to 20 kHz, all delay settings.

Distortion: 0.2%, maximum at 1 kHz.

S/N Ratio (input/output): Dynamic range 90 dB. Pro-User Price Range: \$999

> Effection III ADM 1030 Effection II ADM 1024/ Effectron LADM 1020

Inputs: One. Outputs: One

Effects Type(s): Programmable digital delay processor

Delay Ranges: 1030: 0.25 to 1.024 seconds: 1024: 0.22 to 1.024 seconds; 1020: 4 to 1.024 seconds. Reverb/Echo Parameters: N/A.

Operational Controls: Units include: input. positive/negative feedback, delay range, modulator, width, speed: 1030 includes: envelope. postive/negative mix, and write banks A/D.

Selected Standard Features: Programmable: 17 kHz bandwidth on all settings; all steel chassisimulated stereo: optional footswitch for 1030

Frequency Response (input/output): 20 Hz to 17

kHz: 1020: 20 to 15 kHz. Distortion: 0.2%, maximum

5/N Ratio (input/output): Dynamic range 90 dB.

Pro-User Price Range: 1030: \$699: 1024: \$499: 1020: \$329

For additional information circle # 184

DOD ELECTRONICS, INC. 5639 Riley Lane

Salt Lake City, UT 84107 Phone: (801) 268-8400

Model R-848

Inputs: One. Outputs: One

seconds

Effects Type(s): Reverberation.

Delay Ranges: Pre-delay: 20 to 60 ms Reverb/Echo Parameters: Reverb time: 2

Operational Controls: Pre-delay: drive level: reverb time; four contour presets; two-band quasi-parametric EQ; and mix output level.

Selected Standard Features: Variable pre-delay: frequency contour presets; footswitch control-lable; and reverb kill switch.

Frequency Response (input/output): Wet: 5.6 kHz; dry: 20 kHz.

Distortion: N.A.

S/N Ratio (input/output): Better than -72 dB. Pro-User Price Range: \$399.95

Model RDS-900/1900

Inputs: One. Outputs: Three

Effects Type(s): Digital flanging, chorus: dou-

bling: and echo. Delay Ranges: 1.5 to 14 ms: 6 to 55 ms: 50 to 470 ms: and 100 to 900 ms.

Reverb/Echo Parameters: N/A

Operational Controls: Speed; width: delay time: repeat: hold; feedback; mix: output level; input level; and effect on/off

Selected Standard Features: Footswitch controllabel delay; kill and repeat hold functions; VCO control input; and dry output.

Frequency Response (input/output): Wet: 5.6 kHz; dry: 20 kHz.

Distortion: N/A

S/N (input/output): Better than -85 dB wet; and -90 dB dry. Pro-User Price Range: 900: \$295.95: 1900: \$299.95

Model RDS-3600

Inputs: One.

Outputs: Three. Effects Type(s): Digital flanging, chorus, doubling, and echo.

Delay Ranges: 1.5 to 14 ins: 6 to 55 ms: 50 to 450 ms; 200 ms to 1.800 seconds, 400 ms to 3.600 seconds: and 800 ms to 7,200 seconds.

Reverb/Echo Parameters: N/A.

Operational Controls: Speed: width: delay time: repeat: hold: feedback; mix: output level: input level; and effect on/off.

Selected Standard Features: Footswitch controllabel delay: kill and repeat hold functions; VCO control input; and dry output.

Frequency Response (input/output): 40 to 15 kHz, at 1.800 seconds: 40 Hz to 7.5 kHz and 40 Hz to 3.7 kHz at extended delay ranges.

Distortion: N.A. S/N Ratio (input/output): Better than -85 dB wet: and -90 dry

Pro-User Price Range: \$399.95

For additional information circle #185

EMT-FRANZ

U.S. Distributor: Gotham Audio Corp. 741 Washington Street New York, NY 10014 Phone: (212) 741-7511

EMIT 251/252

Inputs: One.

Outputs: Iwo

Effects Type(s): Reverb: echo: chorus: and

Delay Ranges: 0 to 440 ms.

Reverb/Echo Parameters: Variable, 0.4 to 18 seconds.

Operational Controls: Reverb time: reflection amplitude and time delay; and high, mid, and low reverb contour

Selected Standard Features: 251: floor standing digital reverb with LCD parameter display: 252: rackmount processor with remote control panel and 128 memories

Frequency Response (input/output): 30 Hz to 15

Distortion: N/A

5/N Ratio (input/output): 252: better than -75: 21 better than -

Pro-User Price Range: 251/252: \$16.5000: 252: \$16.5000

EMT 245

Inputs: One.

Outputs: Two.

Effects Type(s): Digital reverb.

Delay Ranges: 0 to 84 ms.

Reverb/Echo Parameters: Variable, 0.4 to 4.5

Operational Controls: Dealy: reflection amplitude: reverb time: LF/HF reverb contour: and optional 10-memory remote control

Selected Standard Features: Rackmount digital

Frequency Response (input/output): 30 Hz to 8

Distortion: N/A

5/N ratio (input/output): Better than =68 dB Pro-User Price Range: \$10.145

Inputs: Iwo.

Outputs: Two.

Effects Type(s): Gold foil reverb unit.

Delay Ranges: N//

Reverb Echo Parameters: Variable, 0.8 to 5 seconds.

Operational Controls: Reverb time and lofrequency roll-off.

Selected Standard Features: Gold foil driver. with two drivers and two pick-ups

Frequency Response (input/output): 50 Hz to 15

Distortion: N/A.

S/N ratio (input/output): Better than -65 dB Pro-User Price Range: \$8,815

For additional information circle # 186

Model PC 80 The SCV PC 80—the audio tool for the 80's. Two small battery-powered units test phase integrity in any portion of an audio

chain.

The transmitter unit generates a special "wide-band" 1 Hz tone. This signal is available at the XLR output as an electrical signal, controllable from infinity to one volt. This allows testing of any system or unit, anywhere from the mic to the speaker. The signal also drives a built-in speaker for simple testing via the acoustical path.

The discriminator unit has both a built-in microphone and an input connector; phase integrity is indicated as either "In Phase" or "Reverse"

Simple, reliable and inexpensive, the S.V.C. has become the true time saver for the audio engineer.

SCV Inc.

414 North Sparks Street

Burbank, CA 91506

818-843-7567

For additional information circle #84

Model SP2016

Inputs: Two. Outputs: Iwo

Effects Type(s): Digital signal processor/reverb. Delay Ranges: 0 to 3.2 seconds (to 1.6 seconds at

full bandwidth)



Reverb/Echo Parameters: Zero to "hours" decay time: room position; wall texture: room size: hi and low EQ controls: pre-delay: and

size: ni and low EQ controls, pre-delay; and feedback (all are program dependent).

Operational Controls: Dual input/output and dry effect mix faders; status mode indicators; control modes; select/adjust sliders; optional user-development system (SPUD) allows user to design custom programs with external computer: optional hand-held remote control.

Selected Standard Features: 65 presets for custom setting; loop edit; flanger; multitap delay; simulated plate and room reverbs - all with adjustable parameters; alphanumeric display;

Frequency Response (input/output): 20 Hz to 16

Distortion: THD at 1 kHz, less than 0.1%: 0.5%

S/N Ratio (input/output): Dynamic range is 82

Pro-User Price Range: \$6.895

Model H949 Harmonizer

Inputs: One. Outputs: Two

Effects Type(s): Pitch change: delay: and flanger.



Delay Ranges: 0 to 393.75 ms in 6.25-ms step Reverb/Echo Parameters: Feedback and delay

Operational Controls: Input level control; repeat and hold button; feedback control for both main and delay outputs only; and pitch

Selected Standard Features: Pitch change of one octave up, or two octaves down; frequency outputs for controling tape machine motors; and time compression

Frequency Response (input/output): 20 Hz to 15 kHz. ±1 dB.

Distortion: Less than 0.15% at 1 kHz.

S/N Ratio (input/output): 96 dB dynamic range. Pro-User Price Range: \$3,500

Model H910 Harmonizer

Inputs: One.

Outputs: Two.

Effects Type(s): Pitch change: delay; and echo. Delay Ranges: 0 to 112.5 ms in 7.5-ms step Reverb/Echo Parameters: Feedback and delay control

Operational Controls: Input, feedback, antifeedback, and pitch change controls; delay; line

Selected Standard Features: Second delay-only

output (to 82.5 ms)

Frequency Response (input/output): 20 Hz to 12 kHz. +1 dB.

Distortion: Less than 0.2% at 1 kHz.

S/N Ratio (input/output): 90 dB dynamic range. Pro-User Price Range: \$1,500

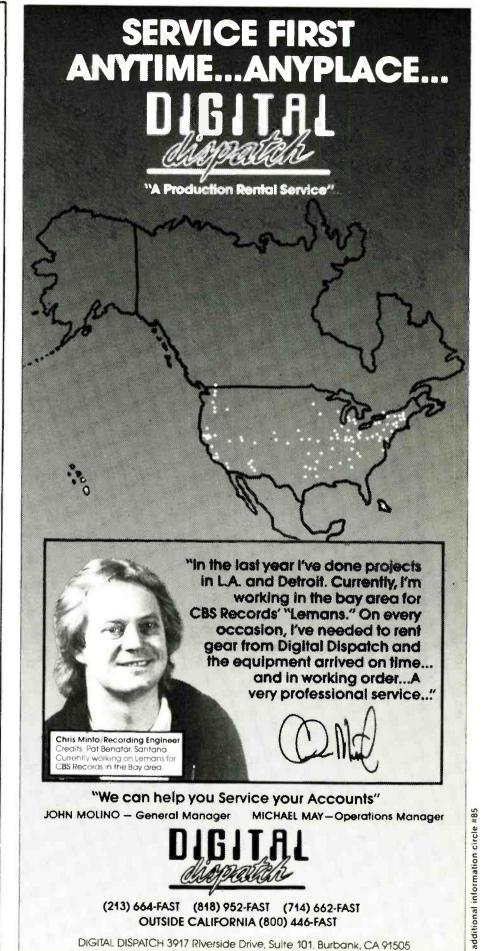
Model FL201 Instant Flanger

Inputs: One. Outputs: Two.

Effects Type(s): Flanger

Delay Ranges: 200 microseconds to 10 ms (fac-

Reverb/Echo Parameters: N/A.



Frequency Response (input/output): 50 Hz to 15 kHz. ±1 dB.

Distortion: Direct channel: less than 0.05%; delayed channel: less than '

S/N Ratio (input/output): 85 dB dynamic range. Pro-User Price Range: \$700

Models JJ193/CD254

Inputs: One. Outputs: Two and four, respectively.

Delay Ranges: J[193: 510 ms standard. optional one- or two-second versions: CD254: 254 ms. (Both units adjustable in 2-ms steps.)

Reverb/Echo Parameters: N/A. Operational Controls: JJ193 has front-panel DIP

switches: CD254 has internal switch selector. Selected Standard Features: N. A.

Frequency Response (input/output): 50 Hz to 11 kHz. +0.5 dB.

Distortion: Less than 0.15% S/N Ratio (input/output): 90 dB dynamic range. Pro-User Price Range: JJ 193: \$1.195 to \$1,495:

For additional information circle #187

FOSTEX RECORDING CORP. 15431 Blackburn Avenue Norwalk, CA 90650 Phone: (213) 921-1112

Model 3180

Inputs: Two. Outputs: Four

Effects Type(s): Two-channel reverb.

Delay Ranges: 24 ms pre-delay

Reverb/Echo Parameters: RT of three seconds referenced at 1 kHz

Operational Controls: Separate input, dry and everb for each channel: input mix switch.

Selected Standard Features: Two channels with stereo out for each channel; input limiters: overload indicators; delay matrix provides pre-delay for six-spring system.

Frequency Response (input/output): 20 Hz to 20

Distortion: N/A.

S/N Ratio (input/output): Dry: hetter than -80 dB unweighted: reverb: better than -58 dB unweighted

Pro-User Price Range: \$400

Model 3050

Inputs: One. Outputs: One

Effects Type(s): Digital delay. Delay Ranges: 0.13 to 270 ms. Reverb/Echo Parameters: N/A

Operational Controls: Input level; delay range multiplier (10 steps): speed and depth modulation controls: separate dry and reverb send: output control; delay phase reverse switch.

Selected Standard Features: Eight-bit encodedecode with compander circuitry to minimize flange sweep noise; parallel toldback and auxiliary output connections; voltage control input for VC delay: limit/normal/present indicator Frequency Response (input/output): 20 Hz to 20

Distortion: Delay THD 0.5%

S/N Ratio (input/output): Better than -80 dB. Pro-User Price Range: \$400

For additional information circle #188

FURMAN SOUND, INC. 30 Rich Street Greenbrea, CA 94904 Phone: (415) 927-1225

Model RV-1

Inputs: One Outputs: One

Effects Type(s): Spring reverb.

Delay Ranges: N/A.
Reverb/Echo Parameters: Pre-delay ranges of 33, 37, and 41 ms.



Operational Controls: Semi-parametric mid-EQ: shelving treble EQ: two output level controls (wet/dry); ground lift; and input level Control

Selected Standard Features: Input limiter: lowand high-level inputs; and footswitch jack

Frequency Response (input/output): Direct: 20 Hz to 20 kHz, -0.5/+0 dB; reverb: 45 Hz to 7 kHz. with closely spaced peaks and dips.

Distortion: Direct: less than 0.01%

S/N Ratio (input/output): Direct: better than -109 dB; reverb: -85 dB.

Pro-User Price Range: Mono: \$321: Stereo: \$535 For additional information circle #189

IBANEZ

U.S. Distributors: Hoshino USA and Chesebro Music Co. 1716 Winchester Road Bensalem, PA 19020 Phone: (215) 638-8670

DM1100 Digital Delay

Inputs: Two. Outputs: Two

Effects Type(s): Time delay effects (modulated and unmodulated)



Delay Ranges: 7 ms to 3.600 seconds. Reverb/Echo Parameters: N/A.

Operational Controls: Input level; delay tone: delay time; modulation width and speed: feedback; dry and delay levels.

Selected Standard Features: Mike/line level switching; normal and inverted outputs; and repeat-hold capabilities.

Frequency Response (input/output): Delay: 30 Hz to 8 kHz. -3/+0.5 dB.

Distortion: THD less than 1% on all ranges S/N Ratio (input/output): EIN: -95 dB (IHF-A). Pro-User Price Range: \$329

DM2000 Digital Delay

Inputs: Two. Outputs: Four.

Effects Type(s): Time delay effects (modulated and unmodulated).

Delay Ranges: 0.1 ms to 2.047 seconds. Reverb/Echo Parameters: N/A.

Operational Controls: Input level; delay EQ: delay time; modulation speed and width: feedback; dry and delay levels; and preset select. Selected Standard Features: Fight presets:

remote switching; normal and inverted outputs; repeat-hold capabilities.

Frequency Response (input/output): Delay: 10 Hz to 20 kHz, -3/+0.5 dB. Distortion: THD less than 0.2% on all ranges.

S/N Ratio (input/output): EIN: -95 dBv (IHF-A). Pro-User Price Range: \$449

HD1500 Harmonics/Delay

Inputs: Two. Outputs: Three.

Effects Type(s): Pitch shift and time delay.
Delay Ranges: 0 to 504 ms; shift range: +1300 to

-1300 cents



Reverb/Echo Parameters: N/A.

Operational Controls: Input level; delay EQ; delay time; modulation speed and width; feedback; dry and delay levels.



Selected Standard Features: Mike/line level switching; dry and mix outputs; three preset shifts; with optional remote footswitch.

Frequency Response (input/output): Delay: 30 Hz to 8 kHz, referenced at 2 and 4 kHz; harmonics: 30 Hz to 8 kHz.

Distortion: THD less than 1% on all ranges. S/N Ratio (input/output): EQ input noise: -93 dBv (IHF-A).

Pro-User Price Range: \$559

For additional information circle #190

INDUSTRIAL RESEARCH PRODUCTS, INC. 321 Bond Street Elk Grove Village, IL 60007 Phone: (312) 439-3600

Model DF-4015

Inputs: One.

Outputs: Up to four.

Effects Type(s): Digital delay.

Delay Ranges: Zero to 192 ms. in 3-ms increments

Reverb/Echo Parameters: N/A.

Operational Controls: Input level; and thumbwheel switches.

Selected Standard Features: Red and green clipping LEDs; transformer balanced in and out: security panel.

Frequency Response (input/output): 12 Hz to 15 kHz, ±2 dB.

Distortion: Less that 0.012% at 1 kHz, +4 dBm. S/N Ratio (input/output): Better than -90 dB unweighted.

Pro-User Price Range: \$1,500 to \$3,000 For additional information circle #191

> KLARK-TEKNIK, INC. 262a Eastern Parkway Farmingdale, NY 11735 Phone: (516) 249-3660

> > Models DN700/701

Inputs: One. Outputs: Three. Effects Type(s): N/A

Delay Ranges: 0 to 434 ms; and 0 to 1.7 seconds, respectively

Reverb/Echo Parameters: N/A.

Operational Controls: Input level: independent delay control per channel.

Selected Standard Features: Electronic safe switch; LED readout; and headroom indicator. Frequency Response (input/output): 20 Hz to 15

Distortion: 0.01%

S/N Ratio (input/output): Better than -85 dB. Pro-User Price Range: 700: \$1,295; 701; \$1,795

Models DN780

Inputs: One. Outputs: Two.

Effects Type(s): Digital reverb-hall: plate; chamber; room; and gated.

Delay Ranges: Pre-delay 0 to 99 ms; RT zero to 99 seconds

Reverb/Echo Parameters: Pre-delay; early reflections-pattern; and level.

Operational Controls: HF and LF equalization;



decay; room size; input; and reverb time. Selected Standard Features: Remote control: 16 program sequencing; 50 user memories; and five special effects.

Frequency Response (input/output): 20 Hz to 12

Distortion: 0.03%

S/N Ratio (input/output): Better than -85 dB. Pro-User Price Range: \$5,500 For additional information circle #192

> LEXICON, INC 60 Turner Street Waltham, MA 02154 Phone: (617) 891-6790

> > Model PCM-41

Inputs: One. Outputs: One

Effects Type(s): Digital delay.

Delay Ranges: Delay #1 range: normal delay of 1 to 200 ms at full bandwidth, double delay 400 ms at 6kHz; delay #2 range: normal delay of 400 ms full bandwidth, double delay 800 ms at 6 kHz.



Operational Controls: Input; teedback; output mix; delay multiply; VCO depth, waveform, and rate; delay select and range; feedback filters and invert; infinite repeat.

Frequency Response (input/output): 20 Hz to 15 kHz. +0/=1 dB in #1 delav mode

Distortion: 0.1% typical over bandpass 20 Hz to 15 kHz

S/N Ratio (input/output): Dynamic range better than 90 dB. 20 Hz to 20 kHz Pro-User Price Range: \$715

Model PCM-42

Inputs: One. Outputs: One

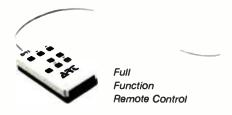
Effects Type(s): Digital delay line.

Delay Ranges: Standard memory 16 kHz mode: 0.5 is 400 ms and 1.5 is 1.2 seconds; 6 kHz mode: 0.5 is 800 ms and 1.5 is 2.4 seconds.





- ☐ FULL 16-BIT TECHNOLOGY/14KHz BANDWIDTH
- FULL FUNCTION REMOTE CONTROL INCLUDED
- ☐ OVER 100 PRESETS/USER PROGRAMMABLE
- FULL MIDI CAPABILITY
- ☐ STEREO IN/OUT/FULL MIX CONTROL
- SOFTWARE BASED/UPDATEABLE



Our brand new software based DR1 Digital Reverb has 16-bit technology and 14KHz bandwidth, giving you wide dynamic range and frequency response. This range and response result in high definition performance.

Couple this technology with the convenience of full function remote control, over 100 user presets and full MIDI capability. Add your talent and you've got the edge in high definition.

And that's not all. We've gone several steps beyond by providing stereo in and out with full mix

control and our famous FIR programs so that all the sound you're looking for can be realized.

There's one more thing. Our powerful software is updateable. That means when you buy a DR1 today, you won't lose your edge tomorrow.

Applied Research & Technology Inc. 215 Tremont Street

Rochester, New York 14608 (716) 436-2720

■ DR1 DIGITAL REVERB ■ 01A DIGITAL REVERB ■ DR2 DIGITAL REVERB ■ 1500 DIGITAL DELAY ■ 1/3 OCTAVE EQUALIZER ■ 2/3 OCTAVE EQUALIZER ■ PITCH TRANSPOSER PACKAGE

The Directory

Reverb/Echo Parameters: N/A

Operational Controls: Input: feedback: high cut: output mix: modulation: VCO sweep. depth, waveform, and rate; clock indicator; 6 kHz bandwidth indicator: and infinite repeat. Selected Standard Features: Slap echo: ambient

echo: long echo: doubling: flanging: resonance: vibrato: pitch shifting: and clock output. Frequency Response (input/output): 20 Hz to 16 kHz. +0.5/-3 dB in first delay mode.

Distortion: 0.2% typical over bandpass 20 Hz to

S/N Ratio (input/output): Dynamic range better

than 90 dB. 20 Hz to 20 kHz. Pro-User Price Range: 2.4 second delay: \$1.000: 4.8 second delay: \$1.235

Model 95 Prime Time II

Inputs: One (plus one auxiliary)

Outputs: Two

Effects Type(s): Digital delay processor.

Delay Ranges: Standard memory 960 ms; double 1.92 seconds: full memory option in normal mode 3.8 seconds: in double mode 7.68 seconds. Reverb/Echo Parameters: N/A.

Operational Controls: Two separate dry controls: delay modulation depth, shape, and rate: infinite repeat: dynamic recirculation; input level: A and B feedback: feedback filter output mix: master output.

Selected Standard Features: Dynamic recirculation: doubling: tripling: chorus; flanging; resonance; clock output; slap echo; long echo. Frequency Response (input/output): 20 Hz to 16 kHz +0 5/-2 dB

Distortion: 0.1% maximum, 20 Hz to 10 kHz, 5/N Ratio (input/output): Better than -90 typical. 20 Hz to 20 kHz

Pro-User Price Range: \$1.980

Model 97 Super Prime Time Inputs: One (plus one auxiliary)

Outputs: Two

Effects Type(s): Digital delay processor. Delay Ranges: Star:dard memory: 0.2 to 640 ms. Reverb/Echo Parameters: N/A.



Operational Controls: Delay modulation depth. shape, and rate: main and auxiliary levels: delay output mix; recirculation controls with filter. Selected Standard Features: Flanging: resonant flanging: doubling; tripling; chorus; slap echo; short echo; long echo; and 32 user registers.

Frequency Response (input/output): 20 Hz to 20 kHz. +1/-2 dB.

Distortion: 0.05% maximum at 1 kHz.

S/N Ratio (input/output): Better than -85 dB. 20 Hz to 20 kHz

Pro-User Price Range: \$3.170

Model PCM-60

Inputs: One. Outputs: Two

Effects Type(s): Digital reverb.

Delay Ranges: Room program 0.3 to 3.8 seconds: plate program 0.2 to 4.5 seconds.

Reverb/Echo Parameters: Two programs; four sizes; four reverb times; and frequency contours. Operational Controls: Input level; mix control: output control; input and output level range select: and bypass

Selected Standard Features: Plate/room programs with various sizes and reverb times. Frequency Response (input/output): 20 Hz to 10

kHz. ±1 dB. Distortion: Better than or equal to 0.05%, maxi-

S/N Ratio (input/output): Better than -80 dB. 20

Pro-User Price Range: \$1.500

Model 200

Inputs: Iwo. Outputs: Two

Effects Type(s): Digital reverb.

Delay Ranges: 0.1 to 99 seconds, plus infinite

Reverb/Echo Parameters: Room size: reverb time: pre delay; and frequency contour

Operational Controls: Input levels: output mix: input and output mute.

Selected Standard Features: Six standard programs with 54 variations, plus 10 user storage

Frequency Response (input/output): 20 Hz to 10 kHz, ±1 dB.

Distortion: 0.07%, maximum at 1 kHz. S/N Ratio (input/output): Better than -84 dB. 20 Hz to 20 kHz

Pro-User Price Range: \$4.800

Model 224XL

Inputs: Iwo. Outputs: Four

Effects Type(s): Digital reverb/effects processor. Delay Ranges: 0.1 ins to 1.96 seconds effects program: 0.1 to 70 seconds plus infinite reverb on reverb programs



Reverb/Echo Parameters: Over 32 user adjustable parameters

Operational Controls: LARC (Lexicon Alphanumeric Remote Control), fully programmable. Selected Standard Features: Alphanumeric listing more than 60 reverb and effects variations. Frequency Response (input/output): 20 Hz to 15 kHz. +1.5 dB

Distortion: 0.07%, maximum for all reverb times between 0 and 35 seconds.

S/N Ratio (input/output): Better than -84 dB. 20 Hz to 20 kHz for all reverb times between 0 and 10 seconds.

Pro-User Price Range: \$12.500 For additional information circle #193

MARSHALL ELECTRONIC P.O. Box 438 Brooklandville, MD 21022

Phone: (301) 484-2220

Model AFS-357

Inputs: Two Outputs: Four

Effects Type(s): Ambience effects system: room simulation, stereo synthesis, and reverb pro-

Delay Ranges: 35 microseconds to "several seconds

Reverb/Echo Parameters: 3,000 program locations: 132 output taps; up to 1.200 initial

Operational Controls: Room size; room shape; ambience; stereo spread; width; depth; echo density: "image type.

Selected Standard Features: 100 types of stereo image generation with 1,000 programs; 100 room-shape size combinations of room simulation and ambience generation: 100 post-reverb processor images: R\$232 interface

Frequency Response (input/output): 20 Hz to 20

Distortion: N/A

S/N Ratio (input/output): Better than -95 dB. Pro-User Price Range: \$2.995

AR-300 Tape Eliminator

Inputs: One. Outputs: One

Effects Type(s): "Replicates the sound of a quaity tape recorder without the noise.

Delay Ranges: Interhead delay 20 to 75 ms at 30 ips; 40 to 150 at 15 ips; and 80 to 300 ms at 7.5 ips.

Reverb/Echo Parameters: Three tape speeds with VSO; internal adjustment of HFEQ curve and bias; choice (blend) of even or odd harmonic dominance at tape saturation for each tape speed.

Operational Controls: Tape speed and VSO. Selected Standard Features: Tape slap for golden ears" effect.

Frequency Response (input/output): 15 Hz to 15

Distortion: As per over-bias and flux settings. S/N Ratio (input/output): Better than -102 dB. Pro-User Price Range: \$1,295

5402 Time Modulator

Inputs: One. Outputs: One

One

Effects Type(s): Positive/negative flange: ADT; vibrato: pitch detune: echo: delav: vocoder effects: resonant drum tuning: plus combinations of above.

Delay Ranges: 150 microseconds to 400 ms. Reverb/Echo Parameters: Six delay ranges in combination with mix-sweepable time, with no quantization steps.

Operational Controls: Dry feed: three positive and negative output taps: level control: feedback; time, depth, and speed modulation; waveform

Selected Standard Features: Modulation input; full multi-tap output mixing: 2000 to 1 delay range sweep continue: total analog signal path for no digital distortion.

Frequency Response (input/output): Bandwidth 20 Hz to 15 kHz

Distortion: N/A

5/N Ratio (input/output): Better than -90 dB. Pro-User Price Range: \$1,995 For additional information circle #194

NEPTUNE ELECTRONICS, INC. 934 N.E. 25th Street Portland, OR 97232 Phone: (503) 232-4445

Model 351

Inputs: One. Outputs: One

Effects Type(s): Spring reverb. Delay Ranges: Variable. Reverb/Echo Parameters: N/A.

Operational Controls: Input gain: output level; five-band graphic EQ: in/out switching: mute: and signal activated reverb.

Selected Standard Features: Signal activated reverb helps eliminate howling and spring slap due to external vibrations.

Frequency Response (input/output): Direct: 20 Hz to 14 kHz.

S/N Ratio (input/output): Better than -80 dB. Pro-User Price Range: \$375

For additional information circle #195

ORBAN ASSOCIATES, INC. 645 Bryant Street San Francisco, CA 94107 Phone: (415) 957-1067

Model 111B

Inputs: Two. Outputs: Two. Effects Type(s): Spring reverb. Delay Ranges: N/A.

Reverb/Echo Parameters: N/A



Operational Controls: Input/output attenuators; bass and midrange; EQ controls; and floating/-fixed threshold peak limiter.

Selected Standard Features: Two independent channels; peak limiter to protect springs from EQ controls to tailor frequency

Frequency Response (input/output): 25 Hz to 16

Distortion: N/A

S/N Ratio (input/output): Better than -76 dB. Pro-User Price Range: \$899

For additional information circle #196

Manchester, CT 06040 Phone: (203) 649-1199

Loft Model 450

Inputs: One. Outputs: Two

Effects Type(s): Delay/flanger. Delay Ranges: 160 to 360 ms. Reverb/Echo Parameters: N/A

Operational Controls: Reverb input, amount, output; regeneration (EQ shift); and LED indicators

Selected Standard Features: Muscial instrument pre-amp: rear-panel toot pedal jack; jack and XLR connectors on inputs and outputs: rack mourrable

Frequency Response (input/output): N/A. Distortion: Flange is 0.2%; delay 0.8%. S/N Ratio (input/output): Better than -80 dB.

A-weighted.

Pro-User Price Range: \$399 to \$549.

For additional information circle #198

PUBLISON AMERICA, INC. 6464 Sunset Blvd. Suite #980 Hollywood, CA 90028 Phone: (213) 460-6355

Internal Machine 90 Inputs: Two.

Outputs: Lour

Effects Type(s): Reverberation: pitch change: nd time compression on two separate channels Delay Ranges: 0.04 ms to 200 seconds.



Reverb/Echo Parameters: Volume: bass: dual treble coefficients: three primary reflections in delay and gain

Operational Controls: Controlled by digital keyboard

Selected Standard Features: Two entirely independent stereo reverber channels: two pitch changes: two 20-second memory: 200 memories for parameters: MIDI interface

Frequency Response (input/output): 20 Hz to 20

Distortion: THD less than 0.03%

S/N Ratio (input/output): Dynamic range: 96 dB

Pro-User Price Range: \$10,900 For additional information circle #199

> QUANTEC U.S. U.S. Distributor: **Europa Technologies** 1638 West Washington Blvd. Venice, CA 90291

Phone: (213) 392-4985 Models QRS & QRS/L

Inputs: Two and one, respectively Outputs: Four and two, respectively Effects Type(s): Digital Room Simulator.

Delay Ranges: 0.1 to 100 seconds (up to 400 seconds at 40 Hz).

Reverb/Echo Parameters: Room size: 1 separate HE and LERT 60 times: to one million cubic

Operational Controls: Room size: level and delay for first reflection; and enhance and freeze program (loop).

Selected Standard Features: LLD bargraph: XLR connectors: infinite rotary control pot: 64 programmable memories; optional infrared remote controller and JL Cooper MIDI interface

Frequency Response (input/output): 20 Hz to 8 +1/-3 dB

Distortion: N/A

S/N Ratio (input/output): Better than -88 dB.



ace

n 1984 AMS was honoured to receive England's highest award to industry - Her Majesty the Queen's Award for Export Achievement.

To be one of the handful of companies to win this award is a great honour. To win the Award again in 1985 is exceptional.

To celebrate this fact, each of the next 100 AMS digital audio processors shipped to America (serial numbers 3500 to 3600) will come complete with a celebration "Leading the World" quilted satin tour jacket bearing both AMS and the dual Queen's Award logos.

Check with your local dealer now.

Get The Jacket!

ADVANCED MUSIC SYSTEMS (A division of AMS Industries plc)

Wallstreams Lane. Worsthorne. Burnley. Lancs. BB10 3PP England Tel: (0282) 57011 Telex: 63108 AMSG





DEALER INFORMATION: HARRIS SOUND SERVICES 6640 Sunset Blvd.. Suite 110, Hollywood. CA 90028 U.S.A. Tel: (800) 233 1580

Tel: (213) 469-3500

Jackets offered on a first come, first served basis and subject to availability.

The Directory

Pro-User Price Range: QRS: \$7.995: QRS/L: \$4,495

For additional information circle #200

RANE CORP. 6510 216th SW Street Mountlake Terrace, WA 98043 Phone: (206) 774-7309

Model CD 48

Inputs: Four. Outputs: Four

Effects Type(s): Analog delay

Delay Ranges: 0 to 8 ms, continuously variable.



Reverb/Echo Parameters: N/A.

Operational Controls: Each channel has a 0 to 2 ms control and three pushbuttons for +2 ms

Selected Standard Features: For phase alignment of multiway speaker system.

Frequency Response (input/output): 20 Hz to 20

Distortion: Less than 0.09% at +4 dBm

S/N Ratio (input/output): 106 dB at +20 dBm. Pro-User Price Range: \$349

For additional information circle #201

ROLAND CORP. 7200 Dominion Circle Los Angeles, CA 90040 Phone: (213) 685-5141

SDE2500

Inputs: Three Outputs: fight

Effects Type(s): MIDI programmable digital

Delay Ranges: 0 to 750 ms.

Reverb/Echo Parameters: 15 bit A/D/A con-

Operational Controls: Input gain: delay: modulation (rate/depth): memory; delay time; writecopy, program channel

Selected Standard Features: 64 programs: 128 MIDI positions

Frequency Response (input/output): 10 Hz to 17

Distortion: Direct: 0.008%: delay: 0.05% S/N Ratio (input/output): Better than -96 dB. Pro-User Price Range: \$795

SRV2000

Inputs: Two.

Outputs: Three Effects Type(s): MIDI programmable digital

Delay Ranges: Reverb time: 0.1 to 99.9 seconds: pre-delay 0 to 300 ms

Reverb Echo Parameters: First initial response

FIR): pre-delay Operational Controls: Input gain: MIDI:

memory number: EQ: manual EQ: pre-delay: reverb time: HF damp: copy/write: room size. Selected Standard Features: FIR: 32 programs: MIDI channel selectable; and MIDI in/thru.

Frequency Response (input/output): N/A. Distortion: N

S/N Ratio (input/output): Better than -80 dB. Pro-User Price Range: \$1.495

Inputs: Four. Outputs: Fight.

Effects Type(s): MIDI programmable digital

Delay Ranges: 0 ms to 4.5 seconds. Reverb/Echo Parameters: All front-panel controls programmable

Operational Controls: Input gain; MIDI; memory ×8: filter: ×2: phase: modulation: feed-

back phase; delay output; rate; depth; time. Selected Standard Features: Feedback effect loop: "playmate": modulation CV in: remote delay switching

Frequency Response (input/output): 10 Hz to 17

Distortion: 0.0083

S/N Ratio (input/output): Better than -88 dB. Pro-User Price Range: \$1.095

Inputs: Two. Outputs: Six

Effects Type(s): Digital delay

Delay Ranges: 0 ms to 1.125 seconds. Reverb/Echo Parameters: Four programs

Operational Controls: Input gain: feedback; delay out: modulation: time delay phase:

Selected Standard Features: User programmable: "playmate" and hold features; modulation (cv) input.

Frequency Response (input/output): 10 Hz to 17

Distortion: 0.08%

S/N Ratio (input/output): Better than -80 dB. Pro-User Price Range: \$499

SPE1000

Inputs: Three. Outputs: Seven

Effects Type(s): Digital delay. Delay Ranges: 0 to 640 ms.

Reverb/Echo Parameters: 0 to 10 ms in 0.10-ms steps: above 10 ms in 1 ms steps.

Operational Controls: Input gain: feedback: single repeat switch: delay out: phase invert: delay x2: and modulation

Selected Standard Features: Rack mount: +12dB input gain: features for doubling delay time. Frequency Response (input/output): 10 Hz to 16

Distortion: 0.05°

S/N Ratio (input/output): Better than -112 dB. Pro-User Price Range: \$1.295

For additional information circle = 202

The Aphex Compellor. Invisible Compression in Stereo or Mono.

The Aphex Compellor is the most acclaimed compressor/leveler/peak limiter ever made. With good reason... you simply can't hear it work. It doesn't add any color or other sonic effects. Best of all, the Compellor is easy to use. Set it once and it goes to work automatically... inaudibly controlling your dynamics

Ask your professional sound dealer for a demonstration of the remarkable Aphex Compellor. Available in monaural and

stereo versions. Or write us for the name of your nearest dealer and more information on the full line of innovative Aphex products.







Aphex Systems Ltd.

13340 Saticoy St., N. Hollywood, California 91605 (818) 765-2212 TWX: 910-321-5762

Compellor is a trademark of Aphex Systems Ltd.

1985 Aphex Systems Ltd

SCV. INC. 414 North Sparks Street Burbank, CA 91506 Phone: (818) 843-7567

Model RB52

Inputs: Two. Outputs: Iwo.

Effects Type(s): Spring reverb.

Delay Ranges: N/A.

Reverb/Echo Parameters: Delay time: 3.5

seconds; first reflection: 30 ms.



Operational Controls: Reverb input, amount, output; spin (regeneration); low filter; bass; treble; and single/stereo input switch,

Selected Standard Features: Six spring channels: lett and right drive level VU (EDS); two-piece package (electronics, plus spring reverb). Frequency Response (input/output): 20 Hz to 20

Distortion: THD less than 0.1%: IMD 0.01%. S/N Ratio (input/output): Better than -70 dB.

Pro-User Price Range: \$925
For additional information circle #203

SONY CORP. One Sony Drive Park Ridge, NJ 07656 Phone: (201) 930-1000

DRE2000A Digital Reverb

Inputs: Two. Outputs: Two.

Effects Type(s): Modes: foor reverb: two echo:

Delay Ranges: Mode 1; channel one and two has 0 to 999 ms in 1-ms steps; mode 2: channel one has 0 to 999 ms in 1 ms steps; channel two has 0 to 499 ms in 1-ms steps.

Reverb/Echo Parameters: REVERB: 0 to 9.9 seconds, in 0.1-second steps; early reflection level of 0.1 to 0.9 in 0.1-steps; pre-delay 0 to 255 ms in 1-ms steps: sub-reverb level 0.1 to 0.9 in 0.1-steps, delay 0 to 255 ms in 1-ms steps: LCHO: echo-1 feedback factor 0 to 1.9 in 0.1-steps for channels 1 and 2: echo-20 to 999 ms in 1-ms steps for changelone, and 0 to 499 ms to 1-ms steps for channel two.

Operational Controls: Touch keys; direct access with numerical keypad; LED displays; and head-

Selected Standard Features: Non-volatile user memory for 10 programs; one parameter memory for each master program; and eight factory presets.

Frequency Response (input/output): 30 Hz to 13 kHz. =3 +1 dB.

Distortion: Less than 0.3% THD at 1 kHz. 5/N Ratio (input/output): Better than -78 dB on reverb and echo: -81 dB for delay. Pro-User Price Range: \$9,500

For additional information circle #204

STUDIO TECHNOLOGIES 7250 N. Cicero Avenue Lincolnwood, IL 60646 Phone: (312) 676-9177

Ecoplate III

Inputs: Iwo. Outputs: Two.

Effects Type(s): Plate reverb.

Delay Ranges: N/A

Reverb/Echo Parameters: RT 60 from 0.5 to 5

Operational Controls: High and low EQ. Selected Standard Features: N. A.

Frequency Response (input/output): 80 Hz to 20

Distortion: N/A.

S/N Ratio (input/output): Better than -65 dB. Pro-User Price Range: \$1.695

AN-2 StereoSimulator

Inputs: Iwo. Outputs: Two.

Effects Type(s): Stereo synthesizer.

Delay Ranges: N/A.

Reverb/Echo Parameters: N/A.

Operational Controls: Stereo width and depth: gain: and modulation.

Selected Standard Features: N/A.

Frequency Response (input/output): 20 Hz to 15 kHz, ±2 dB.

Distortion: 0.2% THD.

S/N Ratio (input/output): Better than =70 dB.

Pro-User Price Range: \$650

For additional information circle #205

SYCHRONOUS TECHNOLOGIES 1020 West Wilshire Blvd. Oklahoma City, OK 73116 Phone: (405) 843-9626

Hot Springs

Inputs: One. Outputs: One.

Effects Type(s): Springs reverb with equalizer, Delay Ranges: N/A.



Reverb/Echo Parameters: Frequency select;

resonance; and boost/cut. Operational Controls: N/A.

Selected Standard Features: Paramteric EQ and

overload EQ.

Frequency Response (input/output): 20 Hz to 8

LESS THAN ONE PERCENT **FAILURE!**





Meyer UPA-1 Loudspeaker System, U.S. Patent 271967

We were pleased, but not surprised, when our distributors and dealers told us that buyers of Meyer Sound equipment reported less than a one percent failure rate in the new gear they purchased.*

At Meyer Sound we take extraordinary precautions to ensure that all the components used in our systems are of the highest quality obtainable. All the parts in each piece of Meyer equipment are 100 percent tested to guarantee reliability and consistent performance. Each assembled unit is thoroughly tested again before leaving our factory.

At Meyer Sound reliability isn't just a word to sell loudspeakers—it's the philosophy on which our reputation is built. If you've heard about Meyer, but you haven't heard Meyer, call or write us. We'll give you the name of a dealer who can arrange a demonstration.

*Figure includes warranty and non-warranty repairs on an annual basis.



Meyer Sound Laboratories 2832 San Pablo Avenue Berkeley, CA 94702

(415) 486-1166

The Directory

Distortion: N. A. S/N Ratio (input/output): Better than -66 dB. Pro-User Price Range: \$499 For additional information circle =206

> UNICORD 89 Frost Street Westbury, NY 11590 Phone: (516) 333-9100

> > Korg SDD 1000

Inputs: One Outputs: Three

Effects Type(s): Digital delay

Delay Ranges: 1 ms to 2.048 seconds. Reverb/Echo Parameters: Delay time frequency and intensity modulation: effect level; feedback; high-cut feedback filters.

Operational Controls: Input level; direct output level; effect level; delay time; factor; feedback; hi-cut; and frequency input attenuator with unity gain control

Selected Standard Features: Sampling up to 2.048 seconds: infinite hold; external setting of delay time

Frequency Response (input/output): 30 Hz to 10 kHz at 1.024 secor:ds: 30 Hz to 5 kHz at 2.048

Distortion: 0.05% direct: 0.1% effect \$/N Ratio (input/output): Better than -80 dB. Pro-User Price Range: \$395

Korg GR1

Inputs: Two. Outputs: Two

Effects Type(s): Spring reverb

Delay Ranges: N.A. Reverb/Echo Parameters: Gate threshold and decay time; three-band EQ.

Operational Controls: Input level; direct output level; gate on/off switch; threshold; decay time

LF. MF. HF EQ: direct output level: reverb level: incremental control for all delay parameters; input attenuator with unity gain control. Selected Standard Features: Integral gate section

allows setting of decay time: EQ section

Frequency Response (input/output): 200 Hz to

Distortion: N/A

S/N Ratio (input/output): Better than: -60 dB, for effect: -8 for direct

Pro-User Price Range: \$295

Korg SDD2000

Inputs: One. Outputs: Three.

Effects Type(s): MIDI programmable digital

Delay Ranges: 0 ms to 4.368 seconds

Reverb / Echo Parameters: Delay time: frequency and intensity modulation; effect level; feedback Operational Controls: Input level: direct output level; incremental control for all delay parameters; input attenuator with unity gain control. Selected Standard Features: Sampling up to 4.368 seconds; MIDI program change; 64 programmable settings; MIDI playback of sample. Frequency Response (input/output): 30 Hz to 18 kHz at 1.092 seconds: 30 Hz to 4.5 kHz at 4.368 seconds.

Distortion: 0.05% direct: 0.1% effect \$/N Ratio (input/output): Better than -80 dB. Pro-User Price Range: \$695

For additional information circle = 208

URSA MAJOR, INC. P.O. Box 28 Boston, MA 02258 Phone: (617) 924-7697

Space Station SST-282

Inputs: One. Outputs: Two

Effects Type(s): Digital reverb effects Delay Ranges: Echo delay time: 0 to 256 ms Reverb/Echo Parameters: 0 to 3.5 seconds of delay time

Operational Controls: Knobs and push button controls throughout; audition delay mixer for taps 1 thru 8: pushbutton control for room selection one thru four; comb filters; pre-set programs

Selected Standard Features: N/A.

Frequency Response (input/output): 20 Hz to 7

Distortion: Total distortion and noise 0.1%,

S/N Ratio (input/output): Better than -80 dB. Pro-User Price Range: \$2.195

Stargate 626/323

Inputs: Two. Outputs: Iwo.

Effects Type(s): Digital reverb/effects

Delay Ranges: Pre-delay: 0 to 320 ms.

Reverb/Echo Parameters: 323: 0 to 10 second decay time in eight room programs: 626: 0 to 20 second decay in eight effects programs.

Operational Controls: LF decay. HF decay: direct and reverb mix controls; room selector; pre-delay control; input mode; dry only; reverb

Selected Standard Features: LED level and numeric displays

Frequency Response (input/output): 15 kHz for all rooms at all decay times; sampling rate is 32

Distortion: Total distortion and noise 0.1%

S/N Ratio (input/output): 80 dB dynamic range. Pro-User Price Range: 626: \$2,500: 623: \$2,000

Model MSP-126

inputs: Two. Outputs: Two.

Effects Type(s): Multi-tap stereo processor: comb-stereo processing: room early reflections: delay clusters; pan mode; digital delay; repeats;

and musical scale in steps. Delay Ranges: 100 to 360 ms Reverb/Echo Parameters: N/A.

Operational Controls: 16-character alphanu-



In a time of changing technology, "newest" often seems "best". While fancy, expensive digital reverbs are popping up right and left, "old faithful"—the Orban 111B Dual Spring Reverb—still offers some unexpected advantages.

The first is cleanliness. The 111B offers a decay which is smooth and clean, without buildup of irritating noise and "granular" distortion found in many low-cost digital reverbs.

The second is simplicity. The 111B's circuitry is vastly simpler than the circuitry used in the digitals. This can be important in any application where a failure can cost you money or downtime.

Most importantly, the 111B offers the best price/ performance value in the industry. Where else can you get quasi-parametric EQ and a protection peak limiter in a two-channel unit for \$899? So, if you don't want to spend four figures for a mono digital reverb, check out "old faithful": a proven performer with the right sound at the right price.

Orban Associates Inc., 645 Bryant St. San Francisco, CA 94107 (415) 957-1067 Telex: 17-1480

meric display shows knobbed control of parameter one: 16 delay variations of each mode parameter two: 16 amplitude variations. Selected Standard Features: LED level display and bypass Control.

Frequency Response (input/output): Bandwidth 20 kHz, 44.1 kHz sampling rate.

Distortion: Total distortion and noise 0.1%,

S/N Ratio (input/output): 80 dB dynamic range Pro-User Price Range: \$2.000 For additional information circle #209

YAMAHA INTERNATIONAL CORP. 6600 Orangethorpe Buena Park, CA 90620 Phone: (714) 522-9011

Model D1500

Inputs: One. Outnuts: Two

Effects Type(s): Digital delay. Delay Ranges: 0 to 1.023 seconds

Reverb/Echo Parameters: Delay time and LFO.



Operational Controls: Delay time lowpass fil level: signal invert: LFO rate: wave and depth mix: recall memorized for each preset. Selected Standard Features: 15 memories; MIDI recall of presets: bypass and repeat hold by front panel or footswitch: jack and XLR connection: imput and output levels

Frequency Response (input/output): Input: 20 Hz to 20 kHz: delay: 20 Hz to 18 kHz

Distortion: Input: 0.008%; delay 0.08% 5/N Ratio (input/output): Better than -90 dB. Pro-User Price Range: \$895

Model REV-1

Inputs: One Outputs: Two.

Effects Type(s): Digital reverb

Delay Ranges: Farly reflections: 0 to 255 ms; subsequent reverb: 0 to 600 ms.



Reverb/Echo Parameters: Up to 40 early reflections, and up to 99.9 seconds of reverb.

Operational Controls: Low and high pass filters: early reflection (mode, number of early reflections, and room liveness); reverb (mode, level in four frequency ranges).

Selected Standard Features: 99 total memories, with 30 pre-programmed, 50 user-programmable, and nine in remote controller; edit-recall function; RCR-1 remote control with LCD readout and eight screen menus.

Frequency Response (input/output): Input: 20 Hz to 18 kHz.

Distortion: Less than 0.3%

S/N Ratio (input/output): Better than -85 dB. Pro-User Price Range: \$11,900

Model REV-7

Inputs: Two. Outputs: Two.

Effects Type(s): Digital reverb.

Delay Ranges: Up to 100 ms; up to 10 seconds of reverberation.

Reverb/Echo Parameters: Far y reflections; subsequent reverberation; pre-early reflection; and pre-reverb delays.

Operational Controls: N/A.

Selected Standard Features: Mono/stereo modes; three-band semi-parameteric EQ; MIDI recall of presets: 10 presets: 60 user memories: amd remote control

Frequency Response (input/output): Input: 20 Hz to 20 kHz



Distortion: Less than 0.03'

S/N Ratio (input/output): Better than -66 dBm. Pro-User Price Range: N/A

Model R1000

Inputs: One. Outputs: One

Effects Type(s): Digital reverberator

Delay Ranges: Reverb time: 1.5, 1.6, 2.3, and 2.4 seconds

Reverb/Echo Parameters: N/A

Operational Controls: Input: output: mix con trols; and bypass.

Selected Standard Features: Semi-parameteric EQ with bypass. -20 or +4 dB output

quency Response (input/output): Input: 20 Hz to 20 kHz

Distortion: N/A.

econds/N Ratio (input/output): Better than -60

Pro-User Price Range: \$795

Model YDD-2600

Inputs: Four Outputs: Eight.

Effects Type(s): Digital delay.

Delay Ranges: 0 to 2.660 seconds (one input): 0 to 1.333 seconds (two inputs); and 0 to 655 ms (4 imputs)

Reverb/Echo Parameters: N/A.

Operational Controls: Level: memory: delay

time entered in ms or distance.

Standard Features: Various in out configurations available: remote control: 12 memories: LCD display

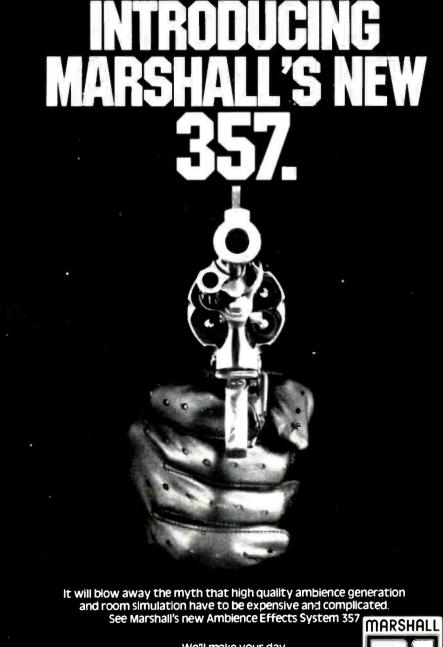
Frequency Response (input/output): 20 Hz to 20

Distortion: Less than 0.03%

S/N Ratio (input/output): Better than -90 dB.

Pro-User Price Range: \$7.700

For additional information circle #207



We'll make your day.

SONY APR-5002 ANALOG TWO-TRACK RECORDER

Reviewed by Peter Butt



he APR-5002 is the first new product to emerge from the former MCI Fort-Lauderdale facility since that firm was sold to Sony more than two years ago. At only 91 pounds, the APR-5002 is smaller and lighter than other professional quality mastering recorders have ever been. The machine accommodates reels of up to 12½ inches diameter, and quarter- or half-inch tape widths. The APR-5000 is supplied in a number of configurations, from monophonic, full-track ¼-inch, to two-track NAB-or DIN-track

geometry, to two-track ½-inch format in two speed configurations, covering the range from 3.75 to 30 ips. Equalization characteristics are IEC, NAB, and AES selectable. The model tested is the one featuring the higher three common analog tape speeds: 7.5, 15 and 30 ips with NAB geometry.

The machine is small enough to be used as a table-top unit or as console mounted in the optional SU-14 stand, allowing deck orientation to be horizontal or 15-degree tilt.

A tertiary central tape track intended for timecode purposes is to

be available on APR-5003 two-track models within a few months. The exact nature of this feature remains obscure, although it is to include an internal SMPTE generator and the capability for "chase" mode operation. No mention is made of timecode offset accommodation capability, an important feature for real-life synchronization applications. The preliminary service manual accompanying the machine refers to a "special" timecode track equalization used with record/play functions provided by a fourth head situated between the erase and record heads. No further description of the timecode recording process is given, although one would infer that it is based on linear analog recording reproduction, rather than a modulated carrier to permit data scanning at high tape shuttle speeds. The machine is configured to facilitate synchronized applications with all deck and audio data channel status control functions accessible through parallel and RS-422 serial ports at the rear of the deck assembly. Flux-frequency references for timecode track alignment have not been indicated thus far.

The APR-5000 is microprocessor controlled; evidently, the CPU is time-shared between deck-control duties and signal-channel functions. All signal-channel functions, except manually uncalibrated input and output gain adjustments, are controlled by the CPU. All audio control settings are indicated in a two-digit hexadecimal code, giving 256 discrete values for input-monitor level, record-level, record-HF boost, record-bias drive, reproduce and sync gain, LF

Figure 1: Input impedance magnitude versus frequency for input port 1, typical.

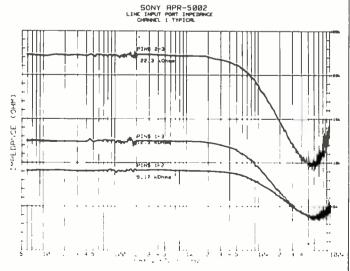



Figure 2: Input port common-mode response. Top trace is the normal-mode response of channels 1 and 2 overlaid; top graticule reference is +4 dBv. Common mode responses for channels 1 and 2 are shown as the center and bottom traces, respectively. Scale factors are 10 dB/division, vertical, and log frequency, horizontal, as graduated.



first the bad news

Your present 24-track console is obsolete. It was designed for music recording, but today that's only the beginning. Now you've got synthesizer dates needing MIDI interface, audio for video with computer editor control, and a forest of external processors. Throw in a mix minus requirement and a few stereo lines that need EQ; now the producer wants to compress the vocal subgroup. If you're running out of patience it's because you're running out of console. What you need is something completely different.

and now the good news

The new **Elite** consoles were designed specifically for contemporary multipurpose studios. They are a major step ahead of split monitoring and inline monitoring consoles, no matter how many contrivances or computers have been tacked on. The **Elite** I/O strip has two signal paths with linear faders. Each path has independent input selection and output assignment and its own solo, mute, phase reverse, and peak indication. The patch point, highpass filter, equalizer, and each auxiliary send can be assigned to either path; each path can become the input to the other. Signal paths can be Y-ed at five points, allowing simultaneous control of different mixes on two main stereo buses as well as the 24 multitrack outputs. Full-featured I/O modules with stereo sends, filters, patch, and four-band stereo EQ are available for stereo line inputs and subgroup masters.

The result is the most flexible operating system offered in a multitrack console. There are over 75 simultaneously useable line inputs and 72 effects sends on a typical **Elite**, yet intelligent layout, clearly labeled switches, and calibrated controls keep this power smoothly under control and make the console quick to reset. The **Elite** logic mute system offers direct digital interface to video editors, MIDI controllers, and computer data lines. An **Elite** with full-featured **Audio Kinetics** automation offers an incredibly powerful disk-based SMPTE-locked system. With factory installed **Massenberg Labs** moving fader automation the **Elite** delivers power and flexibility second to none, but without the sonic shortcomings of comparable computer controlled consoles.

Elite consoles meet the challenges of contemporary studios. They will change the way you think about multitrack recording.

Join the Elite. Let others compromise.

NEOTEKGORPORATION

1154 West Belmont Avenue Chicago, Illinois 60657 U.S.A. 312-929-6699

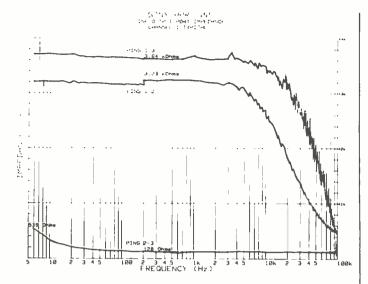


Figure 3: Output impedance magnitude versus frequency for output port 1, typical.

and HF equalization, (Oddly, the hex

code for maximum setting values is

"00," while minimum values are indi-

cated by "FF." The numerical weight

of the indication is inversely related

to the magnitude of the indicated

use of each of the control and align-

ment functions in a step-by-step

sequence, where proper CPU responses

are indicated, as well as the precise

stimulus sequences required. The

sequential and conditional precision

demanded by semi-smart devices is

difficult to convey by general discus-

sion. The hand-holding instructional

approach taken by the writers of the

APR-5000 manual is appreciated, and

should be emulated by other manu-

facturers as well. All visual annun-

ciators or indicators are either LEDs

or electroluminescent devices that

need no external lighting for func-

The unit's service manual gives the

variable.)

tional visibility, and can therefore be clearly seen in low ambient lighting. LCDs don't serve well in the dark.

Provision is made for the retention of data for up to three audio electronics alignment settings, for each of the three tape speeds. The alignment data memory is kept alive during power interruptions by an internal battery; tape counter and the 30-address program cue point data are not retained during power interruptions, however. This oversight would seem to be minor, as all sections of random-access memory could be easily serviced by the same stand-by power source.

The mechanics of the APR-5000 show vestiges of the MCI heritage. The MVC control is still a deck feature, although it mechanically resembles the Sony videodeck counterpart, relying on body capacitance sensing for activation in shuttle modes



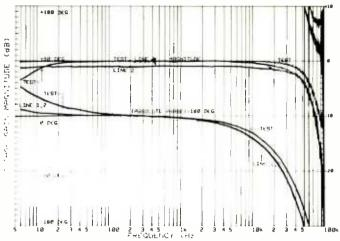


Figure 4: Input monitor transfer functions for main audio channels and Calibration Input/Output ports. Main audio channels phase contours are rotated -180 degrees for clarity.

only. Head suspension is substantially identical to that of the JH-110 machines, with ISO metric hardware. The head assembly is rotated approximately 45 degrees counter-clockwise from the customary parallel-front position. Mercifully, the sheet of 1/4inch aluminum that served as the deck chassis for MCI tape machines has been replaced with a true aluminum casting. Although still in use by at least one tape-machine manufacturer, the single-slab approach to deck design has been proven inadequate, and should have been universally abandoned by the industry years ago.

A spooling function is provided through use of the MVC control in shuttle mode. Winds are smooth and clean, although they do tend toward the uneven at the higher of the MVC speed range. Spooling does not engage the capstan.

Head-shield activation and tape-

Figure 5: Input monitor high-frequency group delay response. Curves are derived from the phase curves of Figure 4.

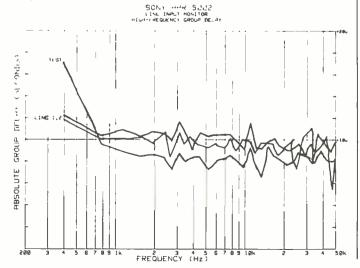
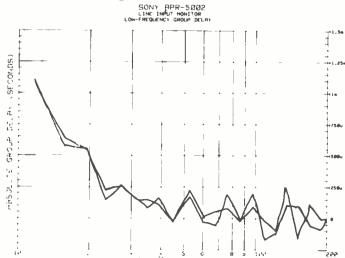


Figure 6: Input monitor low-frequency group delay response. Calibration Input/Output curve deleted. Curves are derived from Figure 4.



R-e/p 134 □ August 1985



In the early evening of Sept. 17, 1973, Jay Barth was at the wheel of a 22 ft. utility truck that was loaded with sound equipment. Just south of Benton Harbor, MI an oncoming car crossed the center-line; fortunately Jay steered clear of the impending head-on collision. Unfortunately, a soft shoulder caused the truck to roll two and one half times. Exit several Crown DC-300A's through the metal roof of the truck's cargo area.

The airborne 300A's finally came to rest—scattered about in a muddy field, where they remained partially submerged for four and a half hours.

Jay miraculously escaped injury; the amplifiers apparently had not.

Unbelievably, after a short time under a blow-dryer all the amps worked perfectly and are still going strong.

The rest - and the truck, is history.



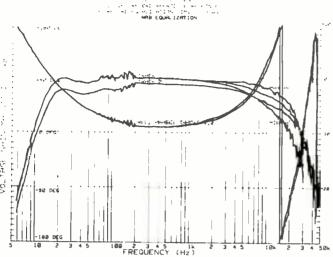


Figure 7: Record/reproduce transfer functions at 7.5 ips. Tracks #1 and #2 magnitudes are shown separated by 1 dB for clarity. The effects of maximum and minimum record HF boost are shown for track #1. Note that phase advances with frequency.

SP 163

Figure 8: Record/reproduce transfer functions at 15 ips. The effects of maximum and minimum record HF boost are shown for track #1. Note that phase advances with frequency.

lifter functions can be defeated with toggling deck buttons. Changing the head-shield status does introduce a "thump" in the main audio channels, and should be avoided during play operation of the machine. Command of the machine can be transferred to an external controller and back by use of Network and Local command buttons. One should be able to safely presume that there is no interferance with Local manual operation of the deck from any external controller when the machine is set for Local control, and that the external controller is sheltered from deck status signals. which should be ignoring anyway when the APR-5000 is being manually controlled. Inasmuch as some machine controllers are not impervious to information that may be

none of their business, this is a detail that can make a difference in convenience and efficiency of operations.

It is stated that local control of the deck is impossible in the Network mode. If this is absolutely true it could prove inconvenient, should a manual Stop command be necessary during external-control operations. Good sense dictates that the Stop command, from whatever source, should be able to override any other tape machine function, and that the user must never be denied his manual Stop option.

The RS-422 control port protocols and data timing schemes are not given in the manual. Attention is drawn to the possibility of the Sony Sync Master and BVE-5000 serving as machine controllers, but no prom-

ises are being made at this time; the relevant SMPTE documents governing the protocols are referenced, and that is all. The reluctance of most synchronizer and editing-system manufacturers to offer usable interfacing and control software for nonvideo devices is disheartening. It would be refreshing to encounter use of a standard data transfer and control system, such as the IEEE-488 standard, that would serve everyone's needs even though the overkill in using it would be extensive. It would seem that the tendency for equipment manufacturers to strive for new, unique and unfamiliar control interfaces. compatible only with a specific controller, is not in the long-term interest of anyone. I think it is time for the audio/video hardware industry to

Figure 9: Record/reproduce transfer functions at 30 ips. The effects of maximum and minimum record HF boost are shown for track #1. Note that phase advances with frequency.


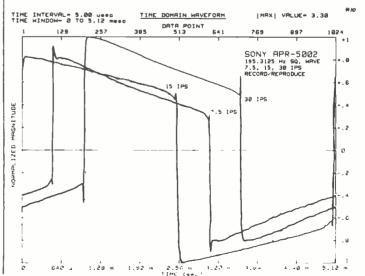


Figure 10: Time domain response at 7.5, 15, and 30 ips. The traces are displaced vertically and shifted in time for clarity.



R-e/p 136 □ August 1985

stop re-inventing the wheel, and use technology that has served the rest of the electronics industry for over 10 years, and which has the capability of meeting its every possible need.

Spot erasure capability for either or both of the audio tracks, and perhaps for the timecode track, has been included as standard deck function. In this mode only the selected sections of the erase head are driven, so that manually-swept erasures can be accomplished without interference from any bias drive to the record head. If the timecode option does include this capability for the timecode channel, it should be used with great discretion since discontinuities in the timecode channel can render an otherwise perfeet master unusable in synchronized applications.

The audio channels may be optionally muted during Lifter Defeat or, other non-play operation by transmission of a FDR Start Enable command via the parallel control port or, presumably, the RS-422 port as well.

Triggering of external noise-reduction devices is possible by use of optically-coupled conductances between pins of a rear-panel connector provided for this purpose. These conductances are rated at 24 VDC in their "off" condition, and 100 mA in their "on" state.

Cue monitoring of the audio channels is provided through a small speaker located to the right of the VUmeter panel. Acoustic level should be adequate for most applications, and a 4-inch stereo headphone jack is available.

Rear-panel BNC coaxial connectors provide access to the audio channels for a test generator and measuring instrument. Activation of the audiochannel alignment function connects the signal appearing at the Calibration Input BNC, so that it is added to the normal audio channel inputs to provide calibration drive to the record electronics. The output signal of the channel selected to be controlled by the computer is routed to the Calibration Output BNC for observation. I'm not entirely sure that this feature is of great value for a one-, two- or fourchannel tape machine, although such a feature can be extremely helpful in multitrack cheeks and alignments. Phase (not polarity) relationships between channel outputs cannot be observed directly through the Calibration facilities, because only one output is observable at a time although the vector sum of the two channel outputs should be available if "All" channel adjustment mode is selected while in Sync or Reproduce mode. Optimal azimuth alignment could then be determined by adjusting for a maximum magnitude indication at the Calibration Output port.


In the case of inclusion of a time-code option, it is not clear that a squared timecode signal would not be present also in the reproduce vector sum. Nor is it clear how the timecode bias, level, and equalization adjustments could be done without use of the extender card. Timecode and output will evidently be available as a retriggered, squared binary-level signal as seen at the timecode output connector.

Performance Assessment

The machine provided for testing featured transformerless audio signal paths. Audio-port inputs are of the single op-amp, differential amplifiertype, while the audio output ports are

dual op-amp, quasi-balanced pushpull drive. Single-ended output connections may cause significant, nondestructive ground currents in the grounded audio lead, and may cause difficulties in some applications; caution is advised. Inclusion of transformers in the audio input and/or output ports is optional.

The main audio input ports look into a single op-amp differential input. Impedance versus frequency characteristics between audio connector pins 1 and 2, 1 and 3, and 2 and 3 are shown in Figure 1. The differential load measured 22.3 kohms at 200 Hz, greater than the 10 kohms claimed. The impedances between each side of the audio input pair and ground were



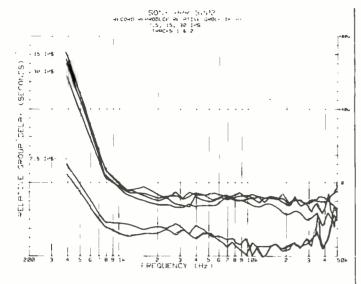



Figure 11: Record/reproduce relative group delay response. Group delays derived form Figures 7, 8, and 9 are shown overlaid.

measured at 12.5 and 9.17 kohms, an imbalance of about 4:3. Inclusion of R-C lowpass filtering and cable capacitance is likely responsible for the drop in impedance magnitude at frequencies above about 2 kHz. Normal mode impedance magnitude declines to about 10 kohms at about 60 kHz, while the imbalance side impedances bottom out at about 3.8 kohms at the

same frequency

Input port common-mode performance is shown in the photograph of Figure 2 as observed at the respective main audio channel output ports. The top trace is the normal mode response at +4 dBv, channels 1 and 2 overlaid. The center trace is channel 1 common-mode response, and the bottom trace is the channel 2 common-mode



SONY FIPR-5002

Figure 12: Record/sync transfer functions at 7.5 ips. Tracks #1 and #2 magnitudes are shown separated by 1 dB for clarity. The gap-loss null is readily observable in the magnitude null and phase reversal circa 15 kHz. Note that phase advances with frequency.

response. Channel 1 and 2 CMRR is seen to be about 45 and 62 dB, respectively. Input port interfacing should present no problems.

Figure 3 shows the output-port impedance magnitudes for channel 1 output typical. Normal mode source impedance measured 128 ohms at 200 Hz, remaining constant to about 90 kHz. Line imbalance is about 3.62/3.23 or 9:8 for a perfectly floating load. I would like to see an output balance ratio closer to 1:1 for balanced outputs, although this condition seems to serve well enough. In situations where an active-balanced output is driving an imbalanced differential input (the most common condition), the resulting degree of line balance is determined by the parallel combination of side impedances of each port from signal pair to ground. If the output port has a fairly low impedance magnitude of side impedance, and is closely balanced, the condition of the entire circuit will tend to be in balance, even though the differential input load is imbalanced when observed by itself. This can be a significant matter in the case of highintensity RF and magnetic fields where transmission line imbalance is most apparent. A common-mode rejection ratio of about 18 dB could be expected for a line imbalance of this magnitude.


Input-monitor transfer functions for the APR-5002, surprisingly, were found to be inverting for the normal audio channels. The Calibration Input proved to be the exception, having an erect polarity (not phase) response as observed at the Calibration Output port and at the main audio channel output connectors, pin 3 taken as "HI." Audio-connector pin 3 was taken as the "HI" signal terminal for



A SIGHT FOR SORE EARS.

If ears could talk, they'd scream for SONEX.

The only patented acoustic foam with a specially sculptured anechoic design can replace traditional studio materials for a fraction of the cost. SONEX absorbs sound, controls reverb, eliminates stray reflections, and kills standing waves. What's left is true sound. Your ears know. Listen to them. Simple to apply and economical to buy, SONEX blends with almost any decor and looks clean, sharp, professional. Call or write us for all the facts and prices.



SUMMARY OF SONY APR-5002 SPECIFICATIONS

		SPECIF	ICATIONS		
Specification	Quoted	Observed	20 Hz to 20 kHz		
Power Require- ments:	102 (120 (138) 204 (240 276 VAC; 48 to 60 Hz.	Yes	UNWTD; Ref: 510 nW/m. Recorded		
Power Consump- tion:	300W max.	Not checked.	Distortion: (1 kHz; 510 nW/m)	00' 1 0 057	10: 0.14
Fuse Rating:	5A (102V), 4A (120V) 2A (240V); normal or fast blow.	Yes	3rd Harmonic	30 ips less than 0.35%; 15 ips less than 0.52%; 7.5 ips less than 1.6%.	30 ips 0.16% 15 ips 0.50% 7.5 ips 1.8%.
Reel Size:	3 to 12.5 inches; NAB or EIA hubs; DIN hubs optional.	Yes	2nd Harmonic	30 ips less than 0.10%; 15 ips less than 0.10%; 7.5 ips less than 0.10%.	30 ips: Unreadable at 15 ips: 30 Hz; analyzer 7.5 ips: resolution.
Tape Format:	0.25-inch, two-track NAB track-standard; 0.25 inch, two-track DIN track standard; 0.25 inch, 3-track center-track timecode, (0.5 inch, two-track	As tested.	3% 3rd Harmonic Fluxivity Level:	30 ips: 1,040 nW m. 15 ips: 1,020 nW/m; 7.5 ips: 1,000 nW m.	Not measured.
	timecode feature optional.)		Frequency:	400 kHz.	Not measured.
Tape Speed:	Standard (high- speed) 7.5, 15 and 30 ips; optional (low	As tested.	Erase Frequency:	100 kHz.	Not measured,
Speed Stability:	speed) 3.75, 7.5 and 15 ips; ±50% variable. Better than 0.02%,	±0.017% head to tail;	Depth of Erasure:	Greater than 76 dB below 1 kHz at 250 nW/m; all	Erasure below 1 kHz at 520 nW/m: 30 ips 78-82 dB; Tk 1/2.
Start-Up Time	30 ips 900 mS; 15 ips 500 mS; 7.5 ips: 500 mS.	Not checked.		speeds and track formats.	15 ips 80/84 dB; Tk 1/2. 7.5 ips 83/83 dB; Tk 1/2.
Fast-Wind	2,400 feet 110 sec;	2,490 feet 114 sec;	Input	Audio Amplifier Electronics:	
Time: Spool-Wind	4,800 feet 170 sec; 2,400 feet 370 sec;	Not checked Inp.	Impedance	10 kohms, balanced.	22.3 kohms, imbalanced differential input.
Time: MVC	0 to 1.9 meters	Not checked.	Output Impedance	120 ohms, balanced.	128 ohms, imbalanced active differential.
Velocity: Wow and Flutter:	per sec. 30 ips less than 0.025% 15 ips less than 0.035% 7.5 ips less than 0.10% (±peak, DIN-weighted).	15 ips: ±0.027% 7.5 ips: ±0.037% 3.75 ips: Not Tested	Maximum Audio Output level Weight Table Top	Not quoted. 91 pounds; 46.26 kg.	+22.4 dBy (600 ohms); IHF load.
Frequency		weighted.	Stand type	110 pounds; 49,89 kg.	Not measured.
Response: Record Play	30 ips: 40 Hz to 28 kHz; +0.75/-2 dB.	30 ips: 53 Hz to 20.9 kHz; +0.8/-2 dB.	Polarity Response:	ADDITIONAL OBSE	Audio port pin #3
	15 ips: 30 Hz to 24 kHz; +0.75/-2 dB.	15 ips: 29 Hz to 30.0 kHz; +0.1/-2 dB.	Record play Record Sync Line In Out		taken as "HI": Negative Negative Inverting
	7.5 ips: 30 Hz to 20 kHz; +0.75/-1.5 dB.	7.5 ips: 14 Hz to 5.27 kHz; +1.3/-1.5 dB.	Generator In Meter Out Generator In		Non-inverting
Frequency	001 -	no.t	Line Out		Inverting
Record Sync	30 ips: 50 Hz to 16 kHz; +0.75/-2 dB.	30 ips: 42 Hz to 25.6 kHz; +1.4/-2 dB.	Line In Meter Out Repro		Non-inverting
	15 ips: 30 Hz to 10 kHz;	15 ips: 27 Hz to 21.3 kHz;	Meter Out Sync Meter Out		Inverting Inverting
	+0.75/-2 dB. 7.5 ips: 30 Hz to 4 kHz; +0.75/-2 dB.	+0/-2 dB. 7.5 ips: 15 Hz to 6.8 kHz; +0/-1.5 dB.	Hardware:		ISO Metric: Hex socket- head; Totsu head ("slot 'n' dot")
Recorded (S+N)/N Ratio:	30 ips 66 dB.	30 ips 66.5 dB. 15 ips 62 dB.	Testing tape stock: Flux-		3M 226-54
Record/ 7.5 ips 63 dB. 7.5 ips 57.5 dB. Reproduce		Frequency References:		MRL 21L221, 21J205, 21T204.	

Suggested End-User Price: APR-5001 (Mono) \$6,800; 5002 (DIN/NAB stereo) \$7,500; 5003 (DIN stereo plus IEC timecode) \$9,000; SU-14 stand \$500.

Manufacturer: Sony Corporation of America, Sony Drive, Park Ridge, NJ 07656. (201) 930-6137.

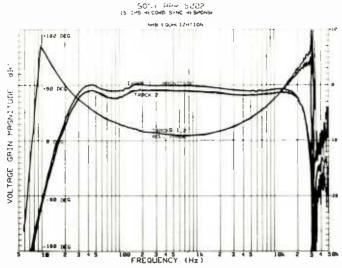


Figure 13: Record/sync transfer functions at 15 ips. Tracks #1 and #2 magnitudes are shown separated by 1 dB for clarity. The gap loss null is readily observable in the magnitude null and phase reversal circa 33 kHz. Note that phase advances with frequency.

38 TRE RECORD-SYNG RESPONSE

188 DEC 1

Figure 14: Record/sync transfer functions at 30 ips. Tracks #1 and #2 magnitudes are shown separated by 1 dB for clarity. Note that phase advances with frequency.

all measurements given here, which conforms with the conventions followed by both Sony and MCI in the past.

The input-monitor transfer functions are shown in Figure 4. Phase (not polarity) curves for main audio channels 1 and 2 are displaced -180 degrees so that they will tend to rotate about the central abscissa of the graph. The line-input magnitude functions are remarkably flat at low frequencies, showing only about 10 degrees of lead at 6 Hz. By contrast, the Calibration Input/Output response is down about 3.5 dB at 6 Hz with a phase lead of around 53 degrees, and down about 0.5 dB at 20 Hz. It should be possible to improve this performance to match the main audio channel response. At the highend of the band, the main audio channel I magnitude tends to roll off a bit faster than the channel 2 or Calibration Input/Output does. All three channels were found to exhibit very linear lagging phase response with increasing frequency.

Group-delay response for the APR-5002 main audio and Calibration Input/Output channels is shown in Figures 5 and 6. Figure 5 shows that. in all cases, the curves flatten out and are approximately horizontal to 50 kHz, indicating equal propagation delay at all frequencies in that range. The notable exception is the delay curve labeled "Test" which rises steeply below frequencies below about 800 Hz — is a consequence of the low frequency magnitude rolloff in the Calibration channel noted above. Low-frequency group delay is shown in Figure 6 with the Calibration delay curve deleted, as it is off-scale through most of this region. The main audio channels' group delay becomes fairly flat above about 60 Hz, and oscillates about the zero-second abscissa above that frequency — a remarkably good performance for any AC-coupled audio signal device.

The APR-5002 attends to its prime task of recording and reproduction very well indeed, as witnessed by the curves of Figures 7, 8 and 9. The lowfrequency contour irregularities are restricted to a band +1.5 -1 dB about the magnitude reference. Record/reproduce magnitude response was adjusted to be flat at 1 and 10 kHz against the calibrated reproducer using the CW sinewave signal. Flatness was observed to be within -1 dB of that reference line between the two frequencies. The data shown is the result of a deconvoluted Fourier transform of a 195.3125-Hz squarewave, and therefore represents a more dense signal spectrum than would a sinewave sweep. The magnitude response limits given in the Summary of observed performance were determined from these curves.

A seasoned reader of these equipment assessments will note the unusual signal phase-function behavior shown in all of these record/reproduce graphs. In this case, the signal phase leads rather than lags with increasing frequency — as is more often encountered for electronic signal paths in general — due to the inclusion of a variable, single-pole allpass filter network in the record electronics signal path. The frequency of the allpass pole is adjusted by the computer to track the phase response of the record pre-emphasis filter. This can be done with reliability, because there is no phase contribution to the analog record/reproduce processes,

leaving only the electrical responses of the various electronic stages involved to be contended with. The reproducer phase response is largely dictated by the time constants of the reproducing characteristic to be used, leaving only the record phase response as the major variable in the system.

Time-domain plots of track #1's 195.3125-Hz squarewaye response are shown in Figure 10. Each of the displaced squarewave traces shows a pre-transition spike, which is fairly small at the 7.5 ips speed, growing somewhat at 15 ips and becoming quite large at 30 ips. The 7.5 ips waveform shows a post-transition spike, implying that as great as the induced corrective phase lead may be at that speed, it is still not adequate to minimize the overshoot due to the phase rotation caused by the radical HF boost required to overcome the tapewavelength response for flat magnitude response at that speed. At 15 ips, the phase correction would appear to be about the correct value for minimal overshoot, while the phase correction for the 30 ips case appears to be more than required. The absence of any ringing in the region of the squarewave transitions of Figure 10 indicates very accurate reproducer head termination.

The APR-5002 record/reproduce, relative group-delay curves for tracks #1 and #2 are shown in Figure 11. The conclusions drawn from examination of the character of the time-domain traces of Figure 10 are confirmed for the cases of the 7.5 and 15 ips speeds. The slight drop in the 7.5 ips delay in the region 6 to 30 kHz does look like the delay compensation could profitably be increased in this region. The 30 ips curve is close to optimal, with a

slight droop above about 10 kHz. The choice of delay compensation as shown here is very close to optimal, and likely could not be improved very much to yield truly flat group-delay response.

The flux-loop sweeps of Figure 15 show the linearity of the pre-equalized reproduce head response versus frequency, while Figure 16 shows the same kind of data for the sync head. The lack of any deviation from linearity about the peak due to undamped head resonance is clearly indicated, showing careful attention to critical termination of the respective track cores. The two channels are very closely matched in all cases.

The flatness of the APR-5002 metering is quite good; Table 1 gives the observed meter response for a constant main audio input level. Examination of the magnitude curve for track #1 given in Figure 4 shows that the meter follows the channel magnitude response closely over the range measured.

Analysis Summary

The APR-5002 is easily the best analog tape machine to emerge from any manufacturer over the past several years. The quality of performance exhibited in these tests indicate that there may be hope for high quality audio recording in the absence of any more Ampex ATR-100s, the benchmark against which I have tended to judge all other analog machines. The wow and flutter performance is very good, although there is a tendency for the flutter readings to rise above their lowest values at the extreme head and tail of the reel.

The service manual is very complete, and offers step-by-step procedures for most significant repair and maintenance actions. The schematics

TABLE 1: VU METER INDICA-TION VERSUS FREQUENCY. (Constant line input.)

(
Frequency	Meter Indication	
5	0.0 (dB)	
10	0.0	
20	0.0	
50	0.0	
100	0.0	
250	0.0	
500	0.0	
1 k	0.0	
2 k	0 0	
4 k	0.0	
6 k	0 0	
8 k	0.0	
10 k	-0.05	
12.5 k	-0.15	
16 k	-0.25	
20 k	-0.35	
25 k	-0.60	
30 k	-0.80	
40 k	-1.65	

and parts lists show the same completeness that Sony has given to its video equipment. Once one is introduced to the documentation philosophy and the nomenclature, it is fairly easy to find the relevant section of the manual that applies to a given situation.

The Totsu (slot 'n' dot) hardware may present problems in tooling for the technician accustomed to dealing with slot, hex-socket, Phillips and Posidrive hardware. Yielding to the temptation to make do with careful application of a common slot-blade screwdriver rather than the proper Totsu tools will result in unnecessary mayhem. The investment in proper quality tooling is always a rewarding,

if intangible, one.

The machine is small, light and easily moved. All major electronic assemblies are accessible from the front, or by removal of the rear panels. The audio mother board is more than just a carrier of interconnects and board receptacles; it contains a couple of data demultiplexers, LED drivers and the cue-speaker drive amplifiers. The placement of significant active components on relatively inaccessible mother boards is, I think, a poor choice of configuration from a tech support viewpoint. The obvious difficulty in observing a circuit contained on a mother board assembly can be frustratingly since installation of the daughter boards is often required to



hether in Multi-Track Recording or Sound Reinforcement, AHB brings to you over 14 years of experience in the design and manufacture of mixing consoles. This experience has been incorporated into the System 8 Series of mixers, making them one of the most reliable and versatile consoles on the market, while offering one of the best cost-to-perfomance ratios within the industry.

We invite you to Look, Listen, and Compare . . . You will agree that the System 8 Series of mixers are Designed not only to handle your present needs, but also your needs of the Future!

AHB

Allen & Heath Brenell Ltd. 69 Ship St. Brighton, BN 1 1AE England Telephone: (O273)24928 / Telex 878235 Allen & Heath Brenell (USA) Ltd. Five Connair Road Orange, Ct. 06477 / (203) 795-3594

Post Fader / Post E.Q. Direct Outputs

Alps Glass Smooth Faders / 48 Volt Phantom Power

Canadian Distributor: Heinl Electronics Inc. / 1-416-727-1951

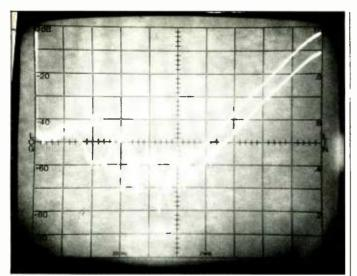


Figure 15: Reproduce head flux-loop response. The upper trace is track #1 response, track #2 is the lower trace. Scale factors are 10 dB/division, vertical, and log frequency, horizontal, as graduated.

Figure 16: Sync head flux-loop response. The upper trace

Figure 16: Sync head flux-loop response. The upper trace is track #1 response, track #2 is the lower trace. Scale factors are 10 dB/division, vertical, and log frequency, horizontal, as graduated.

place the system in a configuration permitting intelligent fault isolation and observation of dynamic signals.

The mechanical design is rugged, and the many exploded assembly drawings clear and uncluttered. Printed-circuit assemblies show the Sony influence, and bear white silk-screened component designations over a solder-resist coating. (There are a couple of "Oh yeahs" evident as components tacked onto foil runs in places they were obviously not originally intended — these problems will undoubtedly be corrected as serial numbers advance.)

The polarity-inversion problem is just one of those things that sometimes slip through the engineering design review process and, though mundane, needs to be corrected immediately. The most advantageous solution to this problem would seem to be reversal of the audio pairs at the main audio-input connectors, which would bring all signal ports into polarity agreement and result in erect recording and reproduction in both sync and play modes.

The matter of the inverse hexadecimal parameter indications is more a matter of preference on my part than a deficiency. The hex values are unique to any parameter magnitude, and serve their intended purpose.

The phase (not polarity) correction network seems to be designed very close to optimum for the speeds and equalizations observed. The ability of the microprocessor to track the record equalization delay as closely as it does is a compliment to its designers. Removing responsibility for proper delay compensation from the back of the maintenance technician is a definite technical step forward.

In closing, I should think that a deck having 14-inch reel capacity and

four-track channel capacity would be a worthy entry for the pro audio/video market. Four-track is still widely used, since the central timecode track convention is not yet widespread, and new equipment capable of format compatibility with existing program libraries is still needed.

MANUFACTURER'S REPLY

Hiro Konno and Takeshi Yazawa, of the Product Management department, Professional Audio Division, Sony Corporation of America, reply as follows:

We appreciate the author's thorough evaluation and his report on our new product, the APR-5002. We have found it to be quite detailed, and our consensus is that the author did an excellent job.

However, there are some discrepancies in his findings, some misinterpretations of design goals, and general differences of opinion. We gratefully acknowledge the author's pointing out the polarity reversal in the audio path in production units. This problem has since been resolved by Engineering.

The areas requiring clarification are as follows:

1. Published versus Measured Specifications Discrepancies:

In this particular area, it appears as though the author's measured specifications were based on criteria other than those used by Sony engineering. Therefore his data is slightly different. Some of our specifications have recently been ammended (S/N ratio, 30 ips 65 dB; 15 ips 62 dB; 7.5 ips 62 dB), actually eliminating some discrepancies.

We do find a large variance, however, in his measured 7.5 ips frequency response and S/N and our factory measurement. We are not in a position

to comment further without consulting the author on his test procedure and problems encountered. [We understand that Peter Butt used a 195-Hz squarewave excitation signal to provide frequency response measurements, which are available by examining the time-domain traces thus produced — *Editor*.]

2. Timecode Processing:

As this evaluation was intended to be on an APR-5002, we chose to provide no description of our timecode processing methods, or any actual operational specifications. The APR-5003 is uniquely different from the APR-5002, and trying to lump them together in an evaluation based on the APR-5002 alone would not be appropriate in our opinion. We are very pleased to supply an APR-5003 at a later date for a complete evaluation on its own.

3. Memory Mapping and Data Back-Up:

The APR-5000 Series retains all Audio Alignment, Search Cue points and Timecode status information in a battery backed-up memory system. Each specific type of data is mapped into its own unique locations, and is only written over by an operator performing a detailed alignment procedure. This data back-up also allows for each of the 12 possible head assemblies to have its own data for call-up at any time in the future. This data is also supported in the case of the power supply being reviewed for service. We do not understand why the author may have had a problem in this area.

4. Serial Control Protocols:

This is an area of conjecture by almost everybody today. We have chosen to support two protocols in the APR-5000 Series, both of which can only be practically realized in the

APR-5003, using a Time Referencing System (i.e. Timecode SMPTE/EBU). They are the Sync Master specific, RS-422A and specific sub-set of the Sony BV-type, emulating a BVU-800 for Transport Motion Control Commands. We refer to the work of SMPTE/EBU and the published documents to date in the manual. This is meant to give the readers some insight as to the work going on for the future implementation. In respect to protocol listings, Sony has a policy of supplying them on a controlled basis to qualified users, but not publishing them outright.

5. Line Input Differential Coupling Imbalance:

We do not agree with the author in his evaluation of this section at all. We use a hybrid Diff Amp for this section and, upon examination of the actual circuit, one can see that his results are not possible. We feel that he may have incorrectly connected his test equipment to the Input Amp and unbalanced it improperly, resulting in the results mentioned.

6. Author's Comments on Signal Processing Performance:

We feel that these are based upon personal opinion and, although valid on a strictly theoretical basis, are not achievable with the technology that is available today.

As always, we will continue to endeavor in achieving absolutely "perfect" audio performance, as technology allows.


7. Audio Mother Board Servicing:

The author comments on the lack of serviceability of this particular PCB. In actuality, this is *not* the Audio Mother Board, but the Audio Control Mother Board, located in the Meter housing. This PCB is easily accessed and serviced by anyone. In addition, the real Audio Mother Board is a passive backplane, which can be removed and repaired with the same relative ease.

8. Polarity Reversal:

The description of the reversal in polarity of the Audio Signal Path is correct and incorrect. He assumes that we use pin #3 as "HI," and proceeds to describe the reversal in terms of input coupling problem. In actuality, we conform to IEC Standard #286, which calls for pin #2 to be the "HI" in XLR connectors. The conclusion that we came to is that the coupling problem is actually in the output path (where it was later actually found and corrected).

As time does not permit consultation with the author prior to publication, we are confident that R-e/p will afford us the opportunity to reply in greater depth following our dialog.



he Sanken CU-41 is the most expensive microphone of its kind. Its breakthrough double-condenser design gives you textbook performance: a flat frequency response from 20Hz to 20kHz; an inherent no se level less than 15dB; and a dynamic range of 125dB.

But specs alone aren't reason enough to invest in the CU-41. Neither is the fact that leading sound engineers from LA to London, including Doug Perry, Eric Prestidge, Steve Levine and Tony Faulkner, are using the CU-41 to record the likes of Dolly Parton, Anne Murray, Culture Club, and the London Symphony Orchestra.

To really evaluate and appreciate one of the world's first microphones able to capture the full potential of digital recording, you must try the CU-41 yourself. **Call the Sanken dealer nearest you to arrange a free trial.**

The CU-41 by Sanken. Discover the new standard.



Japan's most original microphone maker.

Exclusive CU-41 Dealers

Martin Audio Video Corp. 423 W. 55th St., New York, NY 10019 (212) 541-5900 Studio Supply Company, Inc. 1717 Elm Hill Pike, Suite B-9, Nashville, Tern. 37210. (615) 356-1890

Sole agent: Pan Communications, Inc. 5-72-6 Asakusa, Taito-ku, Tokyo 111 Japan Telex: J27803 HiTech Phone: 03-871-1370

New Products

MODEL 246 PORTASTUDIO COMBINED MIXER/CASSETTE RECORDER FROM TASCAM

A portable, completely self-contained, four-track production system the 246 Portastudio is said to successfully meet the recording needs of artists involved in music, electronic music, multi-image, and non-sync video. As a complete system, the 246 combines a full function 6×4×2 mixer, and a two-speed, four-track recorder with dbx noise reduction.



In addition to portability, the 246's all-inone packaging provides automatic switching and single-step switching, virtually eliminating time consuming and confusing patching necessary on many multitrack recorders and mixers. Automatic monitor switching during punch-in and insert recording, one-button meter and 'phones switching, and tape-signal routing for remix, also are featured.


Two-speed operation and a dbx defeat switch allow tapes made on other Tascam multitrack cassette machines to be played on the 246, and vice-versa. Memory transport functions and a Zero-Return allow sections of the tape to be repeated automatically for rehearsing punch-ins, overdubs or remixes. The Portastudio may also be controlled by the RC-71 Remote Transport Controller or the RC-30P controller or the RC-30P Remote Punch-in Footswitch.

Any of the six mixer channels may be recorded by any or all of the four tracks of the recorder at any time, via a combination of bus. Assign and Record Function switches. A stereo effects system and stereo monitor mixer system are also provided. In addition to the four meters that are automatically switched to display the signal level in the four busses or four recorder tracks, the 246 also has a pair of meters that can be switched to read the stereo bus, monitor outputs, or the effects outputs.

The Model 246 Portastudio has a suggested retail price of \$1,300.

TASCAM

For additional information circle #100



AURATONE MODEL 5MC RACK MOUNTABLE THREE-CHANNEL MONITORS

Designed specifically as an ultra-compact, three-channel monitor for the video/broadcast industry, the Model 5MC is equivalent to three, side-by-side 5C Super-Sound-Cubes contained in a single enclosure measuring only 5½ by 16½ by 8½ inches. The unit will provide separate audio feeds for functions such as cue, program, emergency channel, talkback, news, sports, etc., and can be used for A-B comparisons of stereo-mono quality for both broadcast program material, and in recording production. In this latter application, the two outside channels are used for stereo, with the center for mono.



Quoted frequency response for the full-range close-field monitors is ±3.5 dB on-axis, (anechoic from 150 Hz to 12.5 kHz). Each five-inch round driver has a specially shielded magnet structure for preventing distortion of the TV image on adjacent CRTs due to flux leakage. Impedance is 8 ohms, and power handling 30 watts per channel.

Optional metal rack ears simplify mounting in standard 19-inch relay racks. Protective plastic bumpers are provided for use on console meter bridges or desk tops and nylon hangers are included for wall mounting.

Suggested pro-net price for the Model 5MC Multi-Channel Monitor is \$150; an optional 19-inch rack-mounting kit is \$10.

AURATONE CORPORATION

For additional information circle #101

GARFIELD ELECTRONICS MASTER BEAT FOR TIMECODE/MIDI SYNCHRONIZATION

The new unit provides sync generation in beats per minute, 24, 25, or 30 fps film/video calibrated tempos from all SMPTE/EBU formats: 24- and 25-frame, 30 DF and NDF, and simultaneous production of 16 musical-instrument sync formats. In addition, a "Doctor Click" facility enables sync to click tracks, live tracks, MIDI, and all tape sync codes.



A high-resolution, programmable "timing map" allows any beat-interval sequence to be stored, edited, and offset under SMPTE control, for adjustment of rhythmic "feel." Also available are six multi-programmable SMPTE controlled-event gates, each with five-volt and contact-closure outputs for synchronized sound effects and control triggering.

Recommended list price of the Master Beat is \$1,995.

GARFIELD ELECTRONICS

For additional information circle #102

HOQUE ELECTRONICS UNVEILS MATRIX M-250 POWER AMP

The Matrix M-250 stereo power amplifier will provide 100 watts rms into 8 ohms and 180 Watts rms into 4 ohms, with less than 0.05% distortion, and features extensive amplifier and load protection plus has precision peak-power LED meters with clip indicators.



A high-speed, non-switching design is said to provide an accurate wide-band response of 5 Hz to 100 kHz, with less than 120 dB signal-to-noise ratio.

Two toroidally-wound transformers permit the amplifier to be housed in a $3^{1}2$ -inch rack mounting steel cabinet, and be powered by 115 or 230 line voltage.

Suggested pro-user price for the Matrix M-250 amp is \$458.

HOQUE ELECTRONICS

For additional information circle #103

SHURE ANNOUNCES TWO NEW BOUNDARY-EFFECT CONDENSER MICROPHONES

The two new additions to the company's line of boundary-effect (surface) microphones are the Model 819 Unidirectional and the Model 809 Omnidirectional condenser models. Both mikes, according to Sandy Schroeder. Shure's marketing manager professional entertainment and general audio products, "These two new microphones will offer sound contractors and music dealers improved performance, durability, and flexibility in those applications where a boundary-effect microphone is required, but where budget is limited.



Both microphones are priced below that of the professional Shure SM90/SM91 models and should prove to be very attractive to the general sound and semi-professional markets, because of their superior reproduction quality and long-term reliability."

Both the 819 Unidirectional and the 809 Omnidirectional Condenser Surface Microphones have a user net price of \$200.

SHURE BROTHERS, INC.

For additional information circle #104

Your Recordings Can Only Sound as Good as the Cables Used to Record Them



Introducing Prolink High Performance Studio Cables by Monster Cable?

Many people in the recording business used to think that cables were just cables. And in fact, many of us still do.

A Sound of their Own. Many engineers have found that the opposite is true. They are discovering that ordinary cables have "a sound of their own" and distort music recording and reproduction in ways that we were never even aware of. Critical areas such as clarity, depth of bass response, quickness

For your free brochure please call or write Paul Stubblebine, Professional Products Division Manager. of transients, and the "naturalness" and "presence" of voices and instruments, are all lost through conventional cables.

A Monster New Technology in Cable Design. Monster Cable has shown music listeners worldwide that the sound of their playback systems could be significantly improved simply by changing their cables to the Monster. Now you can obtain an improvement in the sound of both recording and playback that will sur-

Monster Cable* Products. Inc. 101 Townsend, San Francisco CA 94107 415 777-1355 Telex: 470584 MCSYUI prise the most critical and skeptical of engineers, simply by switching from your current connecting cables to Prolink by Monster Cable.

Come Hear the Monster.

We invite you to hear our entire line of microphone, speaker, and studio hookup cables. Put them through your most critical listening and durability testing. You'll discover just how good your recordings can really sound.

Prolink ..

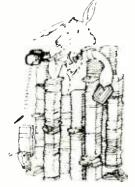
MONSTER_CABLE

When Your Reputation Depends On It, There's Only One Choice

IAN COMMUNICATIONS GROUP, INC. Cassette, Open Reel, & Video Tape Duplications

- Otari MTR-10 Mastering, Dolby HX-Pro, Digital Mastering!
- Otari DP-7000 Duplication
- In-House Printing & Packaging
- Full Line of Studio Supplies
- Agfa & 3M Audio/Video Tapes

Call us. You should hear what you're missing!





Communications Group, Inc.

10 Upton Drive

Wilmington, MA 01887

(617) 658-3700

For additional information circle #106

New Products

SCIENTIFIC DESIGN ANNOUNCES NEW COMPUTER-AIDED SPEAKER DESIGN SOFTWARE

The Computer-Aided Speaker Design, for use on an Apple II computer, was developed for contractors, sound companies, consultants and manufacturers. This package allows complete modelling of loudspeaker systems, and accurately predicts system response before any prototypes are built.

Version 2.0 now comes as a two-disk set. Besides the main program disk, a file disk allows data storage on up to 800 speaker drivers, and is shipped loaded with data on over 120 drivers from various manufacturers. The program calculates and graphically plots the response and displacement limited functions for both sealed and vented systems. The inclusion of an electronic filter can also be incorporated in the design chain. The user has full control over graph scales and resolution.

A complete crossover design program allows 6, 12, 18 and 24 dB per octave crossovers to be designed complete with impedance correction circuits. Nine utility programs calculate various often-used functions, including reference efficiency from Thiele/Small parameters, vent tunings, passive radiator mass, etc.

Computer requirements are an Apple II computer with 64K memory; Applesoft ROM and two disk drives. The Grappler parallel

printer interface is supported for graphic screen print-outs. An IBM version is presently in development.


Computer-Aided Speaker Design has a suggested retail price of \$99.95.

SCIENTIFIC DESIGN SOFTWARE

For additional information circle #109

SOUNDMASTER AUDIO EDITING SYSTEM FROM AMTEL SYSTEMS

SoundMaster is a SMPTE timecodebased, computer-assisted editing control system, designed for audio-for-video and audiofor-film post production, and is described as offering the speed, ease of operation and flexibility previously available only in videotape editing systems.



The system can simultaneously control up to four tape machines (typically three audio and one video transport), using tape synchronizers as intelligent interfaces to the transports. An IBM microcomputer acts as a host for SoundMaster's custom hardware and software.

The system can store and execute over

2.500 editing events. Three different video display screens are generated that furnish the user with: real-time transport status display, an edit decision list with list management functions; and a system parameter set-up screen. See a feature article in the June issue of *R*-e p for a full description of operational features in use at The Master's Workshop—Editor.

List price of the Sound Master system is \$9,995, which includes the IBM computer. Users who already own the necessary computer hardware may purchase the system for \$8,195

AMTEL SYSTEMS, INC.

For additional information circle #110

E-MU SYSTEMS ANNOUNCE EMULATOR SP-12 SAMPLING PERCUSSION SYSTEM

The new unit uses 12-bit data sampling, and comes pre-programmed with a full complement of acoustic and electronic drum and percussion sounds. Additional sounds can be loaded from cassette, an optional disk drive, or custom sounds recorded with the SP-12's built-in user sampling facility. Because the SP-12 samples into battery-backed memory, sounds are always available instantly the SP-12 is turned on.

Tuning, decay, mix level and tempo (including gradual accelerados and deaccelerados) are totally programmable, while touch-sensitive play buttons provide control over dynamics and expression. And with the SP-12's multiparameter modes, any sound can be assigned to all eight play buttons



Flexible repeat and subsong functions greatly simplify the creation of complex sound structures. A step programming mode lets the user create intricate rhythm patterns, as well as examine and edit patterns originally programmed in real time.



For use in professional film, video, and recording applications the SP-12 includes a built-in SMPTE code reader/generator, as well as a standard 24 pulse-per-quarter clock. A full MIDI implementation allows control from MIDI keyboards, sequencers, and computers.

Suggested list price for the Emulator SP-12 is \$2.745.

E-MU SYSTEMS, INC.

For additional information circle #111

SENNHEISER ELECTRONIC INTRODUCES EM 2003-9 NARROWBAND VHF RECEIVER

Utilizing true diversity circuitry, the new receiver is said to offer consistent, noise-free performance. Available for use with carrier frequencies ranging from 150 to 216 MHz, the EM 2003-9 offers uninterrupted, broadcast-quality audio, and employs the same frontend helical filters as the company's larger multi-channel diversity receivers, which result in extremely high selectivity of RF, and the elimination of intermodulation from other stray carriers.



The unit may be rack-mounted or stacked, and has an integral antenna splitter for efficient use of antennas and installation simplicity. LED instrumentation displays both audio modulation and RF strength, as well as the selection of the strongest RF signal at the two antennas. Adjustable squelch guarantees positive muting of unwanted signal. Two discrete outputs — balanced and unbalanced — are available, each with a separate level control for applications requiring both monitor mix and live mix without the use of line

SENNHEISER ELECTRONIC CORPORATION

splitters.

For additional information circle #112



Bryston's 2B-LP

Bryston has been known and respected for years as the manufacturer of a line of amplifiers which combine the transparency and near-perfect musical accuracy of the finest audiophile equipment, with the ruggedness, reliability and useful features of the best professional gear. Thus. Bryston amplifiers (and preamplifiers) can be considered a statement of purpose to represent the best of both worlds – musical accuracy and professional reliability to the absolute best of our more than 20 years' experience in the manufacture of high-quality electronics.

The 2B-LP is the newest model in Bryston's line, and delivers 50 watts of continuous power per channel from a package designed to save space in such applications as broadcast monitor, mobile sound trucks, headphone feed, cue, and any installation where quality must not be timited by size constraints. As with all Bryston amplifiers, heatsinking is substantial, eliminating the requirement for forced-air cooling in the great majority of installations. This is backed up by very high peak current capability (24 amperes per channel) and low distortion without limiting, regardless of type and phase angle of load. In short, the 2B-LP is more than the functional equivalent of our original 2B in spite of the fact that it occupies only half the volume, and will fit into a single 1.75" rack-space.

The usefulness of the 2B-LP is extended by a long list of standard features, including: Balanced inputs; female XLR input jacks; dual level-controls; isolated headphone jack; and individual two-colour pilot-light/clipping indicator LEDs for each channel. In addition, the channels may be withdrawn from the front of the amplifier while it is in the rack, vastly facilitating any requirement for field-service, including fuse-replacement.

Of course, in keeping with Bryston's tradition of providing for special requirements, the 2B-LP can be modified or adapted to your wishes on reasonably short notice, and at nominal cost.

Best of all, however, the 2B-LP is a Bryston. Thus the sonic quality is unsurpassed. The difference is immediately obvious, even to the uninitiated.

Other amplifiers in Bryston's line include the model 3B at 100 watts per channel, and the model 4B at 200 watts per channel. All ratings continuous power at 8 ohms at less than 01% IM or THD.

IN THE UNITED STATES

RFD#4, Berlin Montpelier, Vermont 05602

IN CANADA

57 Westmore Dr., Rexidale Ontario, Canada M9V 3Y6



By Popular Demand...

Now, there's a Gatex module for your dbx F-900 frame. And, as you would expect, the unit incorporates all of the important features that made the four-channel version an overwhelming success.

In its noise gating mode, Gatex employs **Program Dependent Attack** to eliminate turn-on "pop", while maintaining attack times sufficiently short to accommodate all percussion instruments. **Program Controlled Sustain** automatically lengthens the release time as dictated by program content. This means freedom from distortion when using shorter release times.

As an added bonus, Gatex offers two expansion modes. Users of the original Gatex have found them unsurpassed for reducing noise on instruments, vocals, and mixed program material.

The Gatex 904, just what you'd expect from...

USAudio

USAudio Inc. P.O. Box 40878/NASHVILLE, TN 37204 (615) 297-1098

THE BEST SPECS COST LESS.



- Frequency response: 20 Hz to 20 kHz ± .5 dB
- •.5mv to 6 volt RMS capacity without clipping or distortion
- •.05% THD

Whirlwind TRSP-1 transformer for signal isolation and splitting with uniform response (single secondary).

Whirlwind TRSP-2 transformer for signal isolation and splitting with uniform response (dual secondary).

Whirlwind TRHL-M transformer for Hi to Lo signal conversions and signal isolation.

The best specs in the business... for half the price. From The Interface Specialists



THE INTERFACE SPECIALISTS

Whirlwind Music, Inc., P.O. Box 1075 Rochester, New York 14603 (716) 663-8820

New Products

RLA INTERNATIONAL INTRODUCES X3000A ELECTRONIC CROSSOVER

The two-channel, three-way unit provides a variety of outputs: a sub-bass output with a bandwidth of 30 to 100 Hz; a full output with a bandwidth of 30 Hz to 65 kHz, and a tweeter output with a bandwidth of 7 to 65 kHz. The sub-bass and tweeter outputs have frontpanel level controls allowing 16 dB of boost or cut, while the full output has a level control allowing 6 dB of boost or 40 dB of cut. The input signal is thus divided into a buffered and subsonic-filtered, full-spectrum output that is available to feed the main system crossover, as well as two special purpose low- and highend drive signals that can be used to feed additional power amplifiers connected to sub-bass bins and tweeter arrays.



The sub-bass and tweeter filters are 24 dB per octave, Linkwitz-Riley slopes, and the subsonic filter is 24 dB per octave Butterworth at 30 Hz. All outputs are balanced line drivers with a maximum output level of +26 dB into 600 ohms; input is active differential, transformerless-balanced. In addition, an EQ loop in the sub-bass circuitry enables inser-

tion of an outboard equalizer (such as the future RLA Q5000 rotary program equalizer) or any special effects equipment.

The X3000A has a suggested retail price of \$550

RLA INTERNATIONAL, LTD.

For additional information circle #117

TANNOY SR840 POWER AMPLIFIER

The SR840 is a 250W per channel stereo amplifier designed for use in high-level studio monitoring, professional sound reinforcement systems and high quality public address work. The new amp is described to be the



result of "no-compromise" design and manufacturing standards: before dispatch each completed unit receives a full test on every specified parameter.

Quoted technical specifications include max RMS output power at clip point (+0, -0.5 dB) with both channels driven into 8 ohms of 250W, 440W into 4 ohms, 645W into 20 ohms, and 860W bridged mono into 8 ohms; THD and noise of less than 0.05% at any power over band 20 Hz to 20 kHz (typically 0.01% at 200W into 8 ohms); intermodulation distortion less than 0.03% (50 Hz and 7 kHz,

CHICAGO MUSIC EXPO

CHICAGO • HOTEL CONTINENTAL SEPT. 20 • 21 • 22

Presented by

KBA Enterprises, Inc.

Sponsored by



Call or write:

CHICAGO MUSIC EXPO

110 Schiller, Suite 205 Elmhurst, IL 60126

312-279-8323



Seminars by naras and



CENTER
FOR
MUSIC
BUSINESS
STUDIES

"Finding your place in the music business."

279-8323

4:1 -12 dB); Unweighted noise ref 250W into 8 ohms -105 dB (A-weighted 116 dB); full power bandwidth +0, -0.5 dB 15 Hz to 40 kHz; and crosstalk at reference rated output at 1 kHz better than -75 dB. Output indicators have a rise time of 10 milliseconds, a fall time of 1 second, and $\pm 2\%$ of indicated level.

TANNOY NORTH AMERICA, INC.

For additional information circle #118

FAIRLIGHT UNVEILS CMI SERIES III DIGITAL SYNTHESIZER

Technical features of the new Series III include:

- •Digital sound quality using 16-bit, randomaccess waveform storage and converters;
- •A total 16 audio output channels, each with their own 16-bit DAC, VCF, VCA and output connector:
- ·Ability to route any of 16 voices to any of the 16 output channels:
- Massive common Waveform RAM to allow multiple samples across the keyboard, different waveform samples per keyboard section selectable or blended from performance dunamics:
- •Several methods of off-line synthesis, including full Fourier analysis and resynthesis, FM and comprehensive sound manipulation and sustain techniques;
- Up to seven Megawords of Waveform RAM may be installed, providing 140 seconds of 16-bit sound when sampled at 50 kHz. (This time can be split as needed between instruments.) The sample time is more than doubled if WRAM is used in 8-bit mode (at 44.1 kHz sample rate: 5.2 minutes). Sixteen

and 8-bit waveform modes can be intermixed, and up to 120 independent sounds accessed for each "Voice" (e.g. multisampling over split keyboard);

- Stereo sampling to WRAM at 50 kHz, mono sampling to 100 kHz;
- •Playback sample rate to 200 kHz;
- •External control via MIDI/SMPTE and click-track:
- ·Control of external equipment via MIDI, SMPTE in out and TTL clock signals;
- •A Real-time Composer sequencer can controlup to 80 instruments simultaneously - 16internally, and up to 64 via Fairlight's 16-voice slave racks or the four MIDI output sockets; and



"Mega-sampling" capability to and from 60 Mbyte hard disk.

The main physical changes from Series IIX are an expanded motherboard, to hold the extra waveform memories, a 500-watt, switchmode power supply and a 150-watt analog supply. A small high-resolution X-Y graphics tablet has also been introduced, in place of the previous lightpen, providing greater accuracy, ability to draw on black areas of the screen, and elimination of operator fatigue.

FAIRLIGHT INSTRUMENTS

For additional information circle #119

TASCAM SERIES 200 SOUND REINFORCEMENT AND RECORDING MIXERS

The M-208 (eight inputs) and M-216 (16 inputs) rack-mountable mixers feature four program busses, each with its own pan and fader, and a stereo bus also with separate faders. The program bus faders allow multiple input-channel signals to be grouped on a single fader for quick and accurate control during live performances, or recording.



The Series 200 also provides eight tape inputs with corresponding switches in the channel strips, so that an eight-track recorder can be left connected and brought into the mixer for playback monitoring.

Each channel strip provides: pad, trim, channel insert, overload indicator, two tapeselector switches, three-band shelving and sweep-type parametric EQ, effect and fold-



The Incomparable Direct Box

Bruce Swedien - 1984 Grammy Award winning engineer of Michael Jackson's "Thriller" album; and engineer for Quincy Jones, James Ingram, Sergio Mendez, Missing Persons...on the DI-100 Direct Box:

"The DI-100 has a very warm sound...very rich. It sounds just great to me!"

"I like to use it with synthesizers. What I do is take an output from the synthesizer, and because the DI-100 is capable of Line Level, I run it right into the tape machine...straight through...by-pass the console totally! It works great! Oh...and you know what else I really like about it?...that little gain control...that's handy!" The DI-100... "it stays right with me, I won't give it up!!!"

We appreciate the support of our users...thanks again to:

OHIO

land

BRUCE SWEDIEN DAN WALLIN GLEN GLEN SOUND PARAMOUNT PICTURES-LOS ANGELES

EFX STUDIOS-LOS ANGELES WONDERLAND STUDIOS-LOS ANGELES RECORD PLANT-LOS ANGELES ABC-TV

SWEDISH RADIO & TELEVISION CENTRE CULTURAL-MANITOBA, CANADA ANN-MARGRET SHOW SHIRLEY MACLAINE SHOW

WAYNE NEWTON SHOW ENGELBERT HUMPERDINK SHOW CAESAR'S PALACE-LAS VEGAS HARRAH'S-ATLANTIC CITY N.I.

CALL US AND ASK ABOUT OUR NEW RACKMOUNT DIRECT BOXES!!

DISNEY STUDIOS-LOS ANGELES

Alaska Stage Craft

Anchorage ARIZONA Ear Audio Phoenix CALIFORNIA Studiobuilders Sound Genesis San Francisco Whittier Music CONNECTICUT New Haver Stamford

ALASKA

W Hartford

FLORIDA

Goldie Libro Music La Salle Music Jacksonville New Hope Sound

Miami Harris Audio Paragon Music GEÓRGIA The Music Mart INDIANA Dallas Music Pro Shop Indy Pro-Audio Indianapolis

CLAIRE BROS.-MANHEIM, PA MASSACHUSETTS E.U. Wurlitzer, Inc. Scorpio Sound Berkshire Pro-Audio La Salle Music Boston . Brockton Dalton .

MICHIGAN Watermelon Sugar Saginaw MINNESOTA La Vonne Wagener Music

NEVADA Celestial Sound/Light Las Vegas. — Ci NEW HAMPSHIRE NEAT NEW YORK Audiotechniques Martin AudioVideo Night Owl Music Supply New York New York New York NORTH CAROLINA Fantasy Music

OREGON Portland Portland PENNSYLVANIA SOUTH CAROLINA **TENNESSEE** TEXAS Austin Dallas

Dallas WASHINGTON Bellevue Seattle WEST VIRGINIA WISCONSIN

Portland Music RMS Sound Tekcom Corp.

Fox Music Valley Audio

Xeno Sound, Inc. Gemini Sound Guitars Etc.

RMS Sound Appalachian Sound Flanners Pro-Audio





ARTISTS X-PONENT ENGINEERING

Central Music Exchange Hauer Music

BOX 2331 RP • MENLO PARK, CA 94025 • (415) 365-5243

©1984 AXE

In A/B tests, this tiny condenser microphone equals any world-class professional microphone.

Any size, any price.

compare the Isomax II to any other microphone. Even though it measures only 5/15" x 5/8" and costs just \$189.95,* it equals any world-class microphone in signal purity.

And Isomax goes where other microphones cannot: Under guitar strings near the bridge, inside drums, inside pianos, clipped to horns and woodwinds, taped to amplifiers (up to 150 dB sound level!), Isomax opens up a whole new world of miking techniques - far too many to mention here. We've prepared information sheets on this subject which we will be happy to send to you free upon request. We'll also send an Isomax brochure with complete specifications.

Call or write today.






COUNTRYMAN ASSOCIATES INC 417 Stanford Ave., Redwood City, CA 94063 • (415) 364-9988

990

Discrete Op-Amp



Actual Size

Electronic Design by Deane Jensen Packaging & Production Design by John Hardy

• Fast: 18V/μS @ 150 Ohms, 16V/μS @ 75 Ohms

• Quiet: -133.7 dBv E.I.N. (20—20kHz, shorted input, unweighted)

Powerful: +24 dBv @ 75 Ohms (Ref: 0dBv = .775 V)

AND IT SOUNDS GREAT!

THESE USERS AGREE:

Sunset Sound, JVC Cutting center, Mobile Fidelity, K-Disc Mastering, Sony (Digital Audio Div.), Capitol Records, Inc., WFMT Chicago, Jensen Transformers, Bonneville Productions, DeMedio Engineering, ABC-TV, 20th Century Fox, Armin Steiner, and many more!

THE HARDY CO.

Box AA631, Evanston, IL 60204

(312) 864-8060

Vew Produc

back level controls, bus design switches, and pre-tader listen (solo) switch. Balanced and unbalanced inputs are available for all input channels, as are balanced and unbalanced outputs for the program busses and stereo bus. Sub-buss inputs allow the Mixer to accept signals from another mixer, to increase the available signal sources.

The Master Section includes, in addition to the program faders, pan controls and the stereo faders; effect return level and pan controls; master level controls for effect and foldback mixes; solo master level; and switching matrixes for the monitor and meters.

The M 208 carries a suggested retail price of \$995, while the M 216 is priced at \$1,495.

TASCAM

For additional information circle #123

IMAGESCOPE STEREO PHASE DISPLAY UNIT FROM B&B SYSTEMS

The new unit displays the complex stereo audio signal graphically showing the actual dispersion pattern of the sound energy as it will appear in a typical listening environment. The Imagescope provides a true visual realtime representation of the balance, separation and level of the stereo signal, and is intended for use in recording studio and audio production post-production facilities. in addition to the TV and AM broadcaster looking to stereo.



In recording and production, Imagescope is used to position exactly any track or tracks in the stereo image, in real-time, thus avoiding stereo phase errors. The unit is also used at transmission sites to verify separation and or mono compatibility.

B&B SYSTEMS, INC.

For additional information circle #124

SENNHEISER MKH-40-P48 STUDIO CONDENSER **MICROPHONE**

The combination of symmetrical capsule with optimal resistive loading is said to result in a highly linear frequency response, and in inherent noise level that is virtually imper-



ceiveable by modern digital recording equipment. The MKH 40 is described as handling both high and low sound-pressure levels with ease and accuracy, and is capable of recording the most subtle sonic nuance to the loudest boom without coloration, noise, or intermodulation distortion.

Featuring a cardiod directional pattern, the MKH-40 has a quoted frequency response of 40 Hz to 20 kHz, and a sensitivity of 25 mV Pa (8 mV Pa), ±1 dB. Nominal source impedance is 150 ohms, balanced, and minimum load impedance 1 kohm. Equivalent RMS SPL (DIN 45500) is 12 dBa (16 dBa), and equivalent peak SPL (CCIR 468) 21 dBa (26 dBa). Maximum SPL for less than 0.5% THD at 1kHz is quoted 134 dB (142 dB).

SENNHEISER ELECTRONIC CORPORATION

For additional information circle #125

CS-1200 POWER AMPLIFIER FROM PEAVEY

Peavey begins shipment of a new "power house" amp, the CSTM 1200. This unit is larger than their extremely popular CS-400™ and CS-800TM models that have been acclaimed as the industry standard in power amplification.



The new CS-1200 is described as a "brute" of an amplifier, built for ruggedness, reliability and superior performance. Large continuous duty power transformers are of a new semitoroidal-type, and the entire unit is

designed to meet rigid European electronic and heat dissipation specifications.

The power amp has two separate channels, and its two massive power supplies are complemented by a large number of rugged silicon output transistors in a unique "tunnellike" dissipation tube that maximizes heat dissipation; it is rated 600 watts RMS continuous per channel into 4 ohms, and 1,200 into 8 ohms in bridge mode.

As well as Peavey's patented DDT compression, the CS-1200 features the company's new "back porch" accessory plug-in patch panel for balanced input transformers, and crossover special function modules.

Suggested retail price of the CS-1200 is \$1,199.50.

PEAVEY ELECTRONICS

For additional information circle #126

NEI LAUNCHES DAX 2800 THIRD-OCTAVE ANALYZER EQUALIZER

The DAX 2800 combines the functions of a third-octave, real-time analyzer with a digitally controlled third-octave graphic equalizer, and adds a computer for measurement and control functions. Under the control of the on-board computer, gain settings on each of 28 ISO-centered filtering bands can be stored and instantly recalled from 16 memory locations: specific requirements for EO can be recalled on demand by the push of a

Additionally, the unit incorporates a digitally controlled RTA that can display the spectrum of an audio source on the 28-band LED matrix to locate room acoustic anomolies. Through the use of an internal pink-noise generator and sensing microphone, the DAX 2800 will perform computer-controlled automatic equalization and quickly EQ a system to any memory setting.

The unit also provides instantaneous, automatic EQ and RTA curve averaging of up to eight curves, and can be weighted as much as 7:1. Sensitivity of EQ or RTA settings can be changed from 3 dB to 1 dB.



For the sound contractor, the DAX 2800 acts as the "master" computer to download into the DAX EQ POD any prescribed room equalization curve, the latter unit is a blankpanelled, third-octave equalizer for permanent sound system installations, and cannot be adjusted by unauthorized personnel without the DAX 2800

NEPTUNE ELECTRONICS, INC.

For additional information circle #127

NEW UREI MODEL 809 TIME ALIGN MONITOR FOR SMALLER CONTROL ROOMS

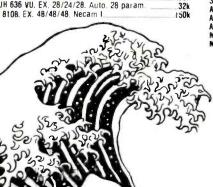
The 809 Studio Monitor features an all-new 12-inch coaxial driver that is said to deliver a true, one-point sound source, tight bass and superior stereo imaging. The new coaxial driver incorporates a titanium diaphragm compression driver in the HF section that

PRESTIGE EQUIPMENT FROM A WORLD CLASS SOURCE

Neve 8038 VG 36/16/24 Ex Crescent Studio II K

CLASSIC AUDIO CONSOLES SSL 4040E, MINT

SSL 4040E. MINT, 40/32/40. Recall Ready w/Computer API Oemedlo. VG. 24/16/24. 550 Eq's API. VG. 28/16/24. 550A. 4 ret w/E0 API. VG. 32/16/24. 550A. 4 ret w/E0 API. VG. 32/16/24. 550A. 4 ret Auto AMEX 3000. EX. 36/32/36. Automated Auditronics 501. G. 26/16/26. 5534. IC's Auditronics 501. VG. 26/16/26. Jensen Tx Harrison MR-Z. EX. 48/32/48. Auto MCI JH 528B VG. 28/24/28. LM/JH-50 MCI JH 536C. EX. 36/32/36. LM/JH-50 MCI JH 536C. EX. 36/32/36. LM/JH-50. 8 Returns MCI JH 636 VU. EX. 32/24/32. 8 Para. JH-50 MCI JH 636 VU. EX. 32/24/32. Auto. 28 param. Neve 810B. EX. 48/48/48. Necam I 35k 301 Neve 8108 FX 48/48/48 Necam I



HERE 0030. VO. 30/10/24. EX CIESCEIII SIUUID U.K	/ 0
Neve 8038. VG. 38/16/24. 1074 EQ. Ex CTS. London	65
Neve 8068, EX. 32/16/32, 4 Returns, 2 Limiters	70
Neve 8068, MINT, 32/16/32, Refurbished	85
Neve 8078, VG. 36/16/24, Necam, 2 1081 EQ. 8 ret	_145
Soundcraft 1624, EX. 24/8/24, 4 Band EQ	15
Soundcraft 3B. EX. 32/24/24. 8 Returns	22
Soundworkshop 30, EX. 28/24/24, 8 para	15
Trident BOB, MINT, 32/24/24, 7 Months old	28
Trident Series 70, NEW.	
28/16/24, Auto Ready, Para, 8 Ret	201
Trident TSM. EX, 40/24/40. Refurb. Ex Vineyard. U.K.	_551

TAPE TRANSPORTS

gital System, 32T. 4T. Editor	90k
ATR 102	6.5
ATR 104	7.5
MM 1200, New Head, 24T, All Mods	221
H 100/24T. Loc I	t2.5k
H 100/24T. Loc II. New Heads	14
MCI JH 110 B 2T	4.21
MCI JH 110B 4T	71
MCI JH 16/24T. Loc III	176
MCI JH 114/24T. Loc III	171
MCI 16T, New Heads	310
Otari MTR-90 Mark 2, 24T. w/Locator	271
Studer A80RC. 1/2" 2-Track	814
Studer ABOO Mk III/24T.	
Locator, 2 remotes, 1 TLS 4000	461
Tascam 85/16. 16 Channels, DBX	8.5

UNIQUE PROCESSING GEAR

ADR Vocal Stresser.#769XR-Limit/Expand/Gat/EQ _	1.1k
Oolby M24H	13k
Oolby 361, MINT	.850
EMT 140 ST. Tube Stereo	
EMT 250	
Eventide 1745M, with Pitch/Shift	
Fairchild 670, Tube limiter	800 2k
Lexicon 224 XL	
Lang PEO-1	
Lang PEO-4	
Necam II 40 Channel, Retrofit Neve, Trident, API	
Neve EQ 4 Band. 1091	1.2k
Neve EO 3 Band, 1064, 1073, EC	
URIF 1176 I N	750

TUBE MICROPHONES

3-AKG C-24. EX	2.2k
2-AKG C-12. MINT	2k
1-AKG C12A, MINT	1k
2-Neumann U-47fet. VG	600
4-Neumann M-49, VG	1.6k
10-Neumann KM-54, VG	200
4-Neumann U-67, VG	
3-Neumann SM-69, VG. Stereo Tube	1.6k
5-Neumann U-87. G	650
2-Neumann M-250. EX	2k
10-Neumann KM-254, EX	170
5-Sennheiser 421 NFW	170

Ask about our unique Console Rent/Purchase Plan Looking for something special? Call us!

OCEAN AUDIO INTERNATIONAL, INC.

(213) 454-6043

TELEX (316706)

IMC (OCEANAUDIO-US)



New Products

extends response envelope to beyond 17.5 kHz.

When high- and low-frequency portions of sound do not reach the ear at the same time, the result is "time smear" which, UREI explains, can be fatiguing after hours of critical listening. The Time Align" technique utilized by the 809 solves "time smear" by considering driver placement and adjusting crossover group delay parameters to achieve simultaneous arrival of sound from the voice coils of the two transducers.



The unit utilizes the patented UREI HF horn with its diffraction buffer for correct acoustic impedance matching and smooth out-of-band response. Shadow slots eliminate the midrange shadowing common to conventional coaxial loudspeaker horns, while ceramic magnet structures are said to ensure that the system's sensitivity will not degrade with time or continual use.

JBL PROFESSIONAL

For additional information circle #131

STEWART ELECTRONICS EXPANDABLE PHANTOM POWER SUPPLY SYSTEM

The new expandable system is designed to be used with most microphones and accessories requiring 48 VDC.







Starting with the basic single-channel supply, the system is expandable to a full 12 channels, features full 48 VDC supply. Because of individual channel regulation, each channel is said to feature very low crosstalk, hum and noise. Low hum, coupled with isolation from input to output, permits the option of unbalanced operation, as well as providing protection for the inputs of equipment that does not have its own isolation.

The system also features short-circuit protection, which allows adjacent channels to remain unaffected in the event of a short.

STEWART ELECTRONICS

For additional information circle #132

SIMON SYSTEMS RDB-400 FOUR-WAY DI BOX

The new unit is a four-channel version of the DB·1A DI with added features and capability. The AC-powered RDB·400 is based on a totally active circuit design — there are no transformers in the audio path.

A three-position output level switch provides a "normal" output which, unlike other

- ADVERTISEMENT -

LAKE EXPANDS CAPABILITIES

What's new at LAKE? Besides the influx of new people . . . A host of new computer systems. Computers that assist in the design, engineering, drafting, and service of audio/video systems. One of the most exciting new computer systems is the audio departments Tecron TEF System 10. A portable audio spectrum analyzer that can be used in the field and the data brought back to the office for further analysis.

LAKE is involved in the design and building of television stations, recording studios, post production editing systems, and sound reinforcement systems worldwide. A computer system that could quickly analyze the acoustic parameters of any space was very important to the engineering department. They are currently using the TEF 10 to help expedite the engineering requirements of an expanding customer base.

An example of its value was recently discussed at a meeting I attended. It seems that microphones placed at a specific area on stage were experiencing excessive feedback. The client had tried a number of corrective measures to no avail. LAKE's engineers, using the TEF 10 were able to pinpoint the problem, something that at first



LAKE'S audio systems engineers Dennis Smyers (foreground) and Steve Blake analyze data on the TEF System 10

glance seemed insignificant. a steam pipe located near the speaker cluster was causing a strong reflection into the problem area. Covering the pipe with absorbent material, eliminated the problem.

Without a doubt, this type of commitment on the part of LAKE in R & D, positions them as the systems company of choice in the audio field. Contact them at (617) 244-6881.

Dls, has no insertion loss; "attenuation" mode with variable attenuation trim; and "line level" output mode with line trim for direct connection to a line input or tape deck, bypassing the console completely.

Because the unit is independently powered, design techniques are said to have been utilized that are not possible with a phantom-powered DI.



The RDB-400 can be floor-or rack-mounted, and has front and rear XLR, balanced outputs, and front-panel unbalanced buffered outputs. Suggested retail price of the RDB-400 is \$895.

SIMON SYSTEMS

For additional information circle #133

RANE MODEL GE-30 THIRD-OCTAVE GRAPHIC EQUALIZER

Every aspect of the GE-30's design is said to have been fully optimized by computer analysis for maximum accuracy, minimum phase shift, minimum noise contribution, the



greatest flexibility, and total freedom from imprecise filter bandwidth variations common to other brands of graphic equalizers. Having been subjected to a thorough series

of worst-case calculations by computer automation, the GE-30 is described as providing the highest levels of reliability and freedom from environmental stresses associated with the sometimes abusive requirements of commercial-audio installations.

Features include 30-band second-generation, state-variable constant-bandwidth filters: boost/cut (+12 dB boost and -15 dB cut) or cut-only (-18 dB) capability with LED indicator; switchable, active-balanced or transformer-balanced output; sweepable ultrasonic and sweepable subsonic filters; plus overload indicator and automatic "fail-safe" hard wire bypass with LED indicator.

RANE CORPORATION

For additional information circle #134

MODEL 310 COMPRESSOR/ LIMITER/LEVELER FROM ROCKTRON

The Model 310 is a fully automatic compressor leveler that offers program-dependent ratio, attack and release with selectable compression or leveling modes. The unit employs Rocktron's unique logarithmic compression for smooth compression, the company says.

The input gain switch allows the musician to plug his instrument directly into the Model 310 for use in live applications; when used in this mode, the musician may also use the 310 as a pre-amp.

The compression control simultaneously adjusts the threshold of compression and the input level to the compression circuit. Compression ratio automatically changes

from 1:1 (below threshold) to 20:1, delon the program. Output level is adjust over a 25 dB range

Two different modes of operation are selectable via the front panel: compression and leveling. In leveling mode, attack and release times are slow enough to have a minimal effect on program transients and short-term changes in dynamics.

The Model 310 also features a 10-segment gain reduction meter for monitoring the amount of gain reduction taking place.

ROCKTRON CORP.

For additional information circle #135

TANNOY FSM TWIN 15-INCH STUDIO MONITOR

The new FSM is an addition to the company's dual-concentric SRM Series of monitors. Improvements in specifications are said to have resulted in a high power, high sensitivity, studio monitor capable of resolving fine detail at extremely high SPL.

The cabinet constructed of 1.25-inch medite (a very dense, hard, manufactured timber product) is divided into two totally separate internal chambers. The bass reflex system employs one 15-inch dual-concentric for mid high frequencies, and one 15-inch transducer for bass.

The system also utilizes an all-new Low Frequency Window for bass equalization and Hard Wire crossover technology.

Suggested Retail of the FSM is \$4,198. TANNOY NORTH AMERICA, INC.

For additional information circle #136

QUIET . . . PROGRAM EQUALIZATION

L-C ACTIVE 2 Channel Octave Band Graphic Equalizer 4100A

The model 4100A features Active, Inductor-Capacitor (L-C) Tuned Fi ters. The resonant frequency of each filter is derived PASSIYELY by a Tuned L-C Pair. This drastically reduces the number of active devices necessary to build a Ten Band Graphic Equalizer. Only seven operational amplifiers are in each channel's signal path: THREE in the differential amplifier input; TWO for filter summation; ONE for input level control; ONE for the output buffer. The result . . . the LOWEST "Worst Case" NOISE of any graphic equalizer in the industry 90dBv or better.



THE WHITE INSTRUMENTS ADVANTAGE—CRAFTSMANSHIP

- · Hand Tuned Filters
- · Brushed, Painted Aluminum Chassis
- Captive, Threaded Fasteners—No Sheet Metal Screws
- · Integrated Circuits in Sockets
- Glass Epoxy Circuit Boards—Well Supported
- . High Grade Components
- · Highest degree of Calibration in the Industry
- 100% Quality Control Throughout the Manufacturing Process
- Instant Above and Beyond the Call of Duty Response to Field Problems.





instruments, inc.

P.O. Box 698 Austin, Texas 78767 512/892-0752 TELEX 776 409 WHITE INST AUS J'RE NOT

- - SELL IT!

THE ORGANIZATION

YOUR NATIONAL CLEARINGHOUSE FOR FINE USED AUDIO & VIDEO

Our mailers reach thousands of professionals every month. We'll list your used equipment free of charge—or help you find that rare item you've been looking for.

THE BERTECH ORGANIZATION

Distributors, brokers and custom fabricators of quality audio and video equipment.

6804 FOOTHILL BLVD. TUJUNGA, CA 91042 (818) 352-3181

THINK BERTECH FIRST!

Classified

— RATES \$82 Per Column Inch $(2\frac{1}{4}" \times 1")$ —

One-inch minimum, payable in advance. Four inches maximum. Space over four inches will be charged for at regular display advertising rates.

EQUIPMENT for SALE

EQUIPMENT FOR SALE

Used & New Mixers. Amps, Effects, Mics. Etc. YAMAHA, JBL, BGW, SHURE, ETC. Low Prices, eg: BGW 750B's, \$700. Lexicon 224, \$4,950. Quantity discounts. A-1 AUDIO, 6322 DeLongpre Ave., Hollywood, Calif. 90028. (213) 465-1101.

AUTOLOCATORS

CM50 full function microprocessor based autolocator and SMPTE reader available for 20 different multitracks, typically: M79, MM1100, A80.

You've seen it on the B16 and X80! Call us now if your multitrack needs a little help finding its way around. Prices around \$1100.

Applied Microsystems Ltd., (213) 854-5098.




For additional information circle #141

FOR SALE

MCI JH-532C Console, Plasma Meters, Automation, Producers Desk, Center Grouping Masters, Reverb Returns with EQ. Excellent condition, asking \$53.5K. Call Alan (312) 822-9127.

FOR SALE

MCI JH542B console with 28 I/O modules. Automated Plasma Meters SACRAFICE \$25.000.00 or B/O call Bobby (212) 921-1711.



RECORDING ENGINEERING

WORKSHOPS

For the last nine years, The University of Sound Arts has been producing tomorrow's recording

We use the finest and the most modern state of the art equipment in the world, thus producing

CALL COLLECT in California 213-467-5256 or 1-800-228-2095 or write to University of Sound Arts. 6363 Sunset Bl., RCA Bldg., Hollywood, CA 90028

AMPEX

REPLACEMENT HEADS

RECORDER PARTS

REFURBISHMENT

BASE PLATE REPAIRS

800-553-8712 800-325-4243 N CA

SPRACUE CACACNETICS INC.

IN STOCK
IMMEDIATE
SHIPMENT

15759 STRATHERN STREET VAN NUYS, CA 91406 TELEX: 754239

818-994-6602

engineers and video producers today

engineers that are most effective and current in their approach Also available: 1 yr. program in Audio-Video Technology Package: \$5000

CONSOLE - (1)MCI 24*24 JH416 Package: \$6000

OUTBOARD - (1)UREI 527: (4)gainbrains: (4)kepex's: (1)Allison main: (1)Ashley 66 Param: (2)UREI LA3A: (2)UREI 1176: (1)Eventide 1745m: (1)AKGBX20echo: (1)EMT 162echo: — Package: \$9000

Call - Dale at Dale Ashby & Father 201-658-3026.

Amek 2500 console 36 input, 24 plus 6 out, near mint condition; full parametric EQ continuously variable w/3 dB detents: extra patch points: 6 aux sends and returns; automation ready; 10 grouping busses; XLR snakes available. (213) 462-0000.

Sphere Eclipse B Console — 20 channel, 8 with graphic EQ in good shape. 360 System Digital Sample keyboard — excellent condition and priced to sell. Allen & Heath System 8 console 16 × 8. Call Jim R. at 614-663-2544.

FAIRLIGHT CMI FOR SALE

used by ATARI audio lab 408/747-2870

"TVU" PUTS STEREO LEVEL BARGRAPH ON VIDEO MONITOR

Accurate hi-res display is VU FPM switchable Scale has full in notation peak flasher positionable on screen. TVU accepts balanced lines and semi-pro inputs.



Inovonics



NEOTEK CONSOLES

Mint Series II, 20×16, 40-TT patch cords, spare module, pedestal, \$10.5K; Series I, 16×4×2, rec module, flight case, \$5.2K Call days **802-658-6475** 30-day warranty by seller.

CLEAN PATCH

NO DOWN TIME



VERTIGO BURNISHER AND VERTIGO INJECTOR RESTORE ORIGINAL PERFORMANCE TO YOUR PATCH BAYS

VERTIGO 1/4"TRS AND TT BURNISHERS:

Each eliminates noise in main contacts under normal patching situations.

VERTIGO 1/4"TRS AND TT INJECTORS:

Each injects cleaning solvent to eliminate intermittents in breaking contacts (normals) when patch cord has been removed.


ONLY \$29.95 EA. Please write for additional information and order form today.

VERTIGO RECORDING SERVICES

12115 Magnolia Blvd. #116 North Hollywood, CA 91607

additional information circle #142

Six new things from NEI:



The DAX 2800. A digitally controlled 28-band third-octave graphic equalizer.

The DAX 2800. A digitally controlled 28-band third-octave real time analyzer.

The DAX 2800. Storage and immediate recall of 16 digital EQ or RTA memory settings.

The DAX 2800. Instantaneous automatic EQ and RTA averaging! A real time-saver when equalizing acoustically complex rooms.

The DAX 2800. Automatic equalization to any RTA memory setting! The **DAX 2800** will actually measure the room and quickly EQ your system to any desired memory setting!

The DAX 2800. The master programmer for NEI's new DAX EQ POD, a blank-panelled, dedicated third-octave equalizer for permanent sound system installations.

The DAX 2800. Truly a remarkable integration of high-quality audio engineering and digital technology.

See our complete line of professional audio equipment.



934 N.E. 25th Avenue • Portland, Oregon 97232 __Telephone (503) 232-4445 • Telex 364412 INTR Public Auction Sale
Thurs., Sept. 12
at 11 A.M.
at 220 Broadway
Huntington Station.

Huntington Station.
Long Island. New York
Well maintained, top of the
line equipment of complete

mastering & recording studio

lequipped for cassette tapes & record discs)

and mobile recording equipment. Studio Equipment:

Tape recorders by: Ampex. Nakamichi. Stellavox. Telefunken. TEAC. Kenwood. Microphones: Over 400 Neumann Mikes incl: U47 tube. KM87. & KM89. & many others by: RCA. EV. Shure. Capps Crown PZM. Beyer. Mike Stands by: Neumann. Atlas. Keith Monk: Mike Accessories such as: Holders. Cables. Wind Screens: Speaker Monitors by: UREI. Altec. EV: Amps Tubes & Components by: Fairchild. UREI. Macintosh RCA: Headphones by: Koss. Beyer: Yamaha Mixers: Scotch 206 & 207 Blank Tape: Noise Reduction Equip. by: dbx. Oolby A & B. Telecom. Advent. and many other items too numerous to mention.

Mastering Equip:

Neumann Lathe. Westrex Heads. Pultec Stereo Panner. UREI Equalizer. Gotham Delay Units. Scamp DeEssers. EMT Limiters. UREI Notch-Peak Filters. EMT Reverbs. Westrex Amps.

Tape Ouplicating Systems by Ampex & Electrosound.

Digital Equip:

Sony PCM1. Digital Encoders. Sony Recorders & BTX Editors.

Mobile Equip:

Telefunken & Nakamichi Tape Recorders. Yamaha PM 700 & PM 100 Mixing Boards. Klein & Hammel Monitor Speakers. Stellavox Bile Special Effects Recorder. All of the preceding are equipped w/Anvil Cases

Misc. Equip:

Quadrophonic by: Sony, CVS & Neumann: VCRS by: Sylvania & Sanyo: Sony PVM Monitor & VCR.

CALL OR WRITE FOR
FREE BROCHURE
BY BALDWIN INDUSTRIAL
LIQUIDATORS INC.
AUCTIONEERS AS AGENTS

PO Box 920 Wantagh L.I., N.Y. 11793 Auctioneers Telephone: (516) 826-4700



record manufacturing corp.

902 Industrial Boulevard, Dallas Texas (214) 741-2027



EQUIPMENT for SALE

IBM PC/XT COMPATIBLE

AVATAR SYSTEMS offers a PC/XT compatible that is better than IBM's and costs less too. 640K Ram. dual drives. 50% faster Ser/Par Ports. Battery-Time-clock, w/Amber monitor = \$1400. Color = \$1625. Add: 20 meg Hard Disk \$700. Other systems & software available. (AV related products coming). (IBM is a reg TM of IBM).

AVATAR SYSTEMS 1-213-559-5350

FOR SALE

Soundcraft 3B Console 32×24×24 -\$22K; MCI JH114-24 w/Locate III - \$19.5K; Lexicon Prime Time 93 - \$.5K; UREI Digital Metronome - \$.2K; 2 Valley Kepex II's w/4 card rack — \$.8K; Eventide Harmonizer 949 w/ ALG-3 — \$2.8K: 2 UREI 1176 Limiters \$.2k ea.; Aphex Compellor Limiter — \$850; Scamp Noise Gates - \$150; Ampex AG440 -4tk w/ 2tk heads - \$2.7K; Ampex AG440 2tk Deck \$1.4K; Lexicon 224 - \$5K; Eventide Flanger - \$.5K; Orban 622B stereo EQ \$450; Klark Teknik Stereo EQ — \$.4k; AKG C-24 Tube Mic —\$1.8K; Neumann KM54 Tube Mic -\$450: JBL 4313 speakers - \$.4K:call 818-763-0130.

FOR SALE

Sound Workshop Series 30; ARMS automation with Super-Group. Full 336 pt. TT patch bay. 28 Main Frame. 25 I/Os. IMMACULATE CONDITION! Must sell. \$14K. Contact: Michael Creamer (305) 298-3917.

EQUIPMENT for RENT

NEW YORK



NASHVILLE

"The Audio Rental People"

DIGITAL RECORDERS • CONSOLES

TIMECODE • WIRELESS MIKES

SYNTHESIZERS • EFFECTS

1619 Broadway, NY NY (212) 582-7360

MISCELLANEOUS

5 albums of 180 crisp stereo sound effects grouped by category Under 50 cents a cut

Get your free demo of Write EDX, 2325 Girard S, Minneapolis, MN 55405



PRODUCTION [LIBRARY


For additional information circle #149

please mention ... YOU SAW IT IN R-E/P special projects, will handle the production of live concerts on the East Coast, utilizing his own custom-designed mobile recording facility. Starfleet's mobile will join Westwood One mobile studios based in Los Angeles and Cleveland. Most recently, Starfleet produced a worldwide radio broadcast of the *Live Aid* concerts from Philadelphia's J.F.K. Stadium.

 PEAVEY ELECTRONICS COR-PORATION recently was presented with the Presidential "E Star" Award for continued excellence in export achievements. In accepting the award at a special ceremony ir. Meridian, Mississippi, company founder and president Hartley Peavey said: "I want to personally thank all of our loyal distributors in the 92 countries around the world for making this possible. Without their support, we would not be able to accomplish this major goal." Eligibility for the award in exporting requires that a company be selected previously for the Presidential "E" Award, which the company received in 1978.

• EMI MUSIC has announced plans to build a Compact Disc mastering and manufacturing facility in the U.K., to be located at Swindon. Wiltshire. The new plant is scheduled to begin initial production early next year, with annual capacity gradually increasing to between eight and 10 million CDs. The new capability will significantly increase the company's Compact Disc supplies, which currently are being met by manufacturing services in Europe and Japan. At present, Nimbus Records is reported to be the only company to be manufacturing Compact Discs in the U.K.

 According to GOTHAM AUDIO service laboratory manager, Joe Leung. parts for restoring NEUMANN U47 and U48 microphones are now available from the company. Metal parts for U47/48 mikes have been unavailable since the early Seventies, Leung explains, but now Neumann has begun re-manufacture of a limited supply of housing tubes, head grilles, output transformers and other items. Further details of restoration service costs are available from Leung at: (212) 741-7411. THE PLANT STUDIOS, Sausalito, CA, has introduced a mobile maintenance service for the San Francisco Bay Area. Complete with mobile van, radio dispatch, and utilizing a Sound Technnology Model 1510 Tape Recorder Audio test System. The Plant's maintenace team will be on-call 24 hours a day to service recording and production studios. As part of the new service, the facility also is offering a Preventative Maintenance Program that will provide checkups of studio equipment on a regular basis. "Maintenance is a mutual ... continued overleaf -



Do you have any... equipment for sale?
... employment opportunities?
... studios for sale?
... services to render?

If so, then place your

R-e/p CLASSIFIED AD TODAY!

Dollar for dollar *R-e/p* classifieds reach more people PROFESSIONALLY employed in Audio Production

It's \$82.00 an inch — one inch minimum
Type or print your ad clearly
There are 8 lines to an inch and
35 characters to a line
Send check or money order with copy to:

R-e/p Classifieds P.O. Box 2449, Hollywood, CA 90078 (213) 467-1111 For additional information circle #147

problem that all recording studios share in this industry," says Plant owner Stan Jacox, "Now it's time, in the Bay Area, to make it a mutual asset." More details of the new service are available from The Plant Services: (415) 332-6100.

• PROFESSIONAL AUDIO SER-VICES has relocated to larger premises in Burbank, CA, According to owner Bob Hacken, the company is now based in the former site of Kendun Recorders. whose 5,000-square-foot facility features an "acoustically-correct" demonstration room measuring in excess of 500 square

feet. The address of the new location is 619 South Glenwood Place, Burbank, CA 91506; the company's telephone number remains (818) 843-6320.

 WOLFF ASSOCIATES has purchased the entire API product line of recording and production consoles, plus modular signal processors. The final transfer of ownership, which took place in late June, means that the company will now be manufacturing the API console line once again, as well as developing a new range of products that is expected to include retrofits for older consoles and a moving-fader system. To date, one authorized dealer for the new product line has been appointed: Studio Consultants, New York; a network of distributors will be chosen within the next few months, the company says.

• OCEAN AUDIO, the Los Angelesbased used pro-audio equipment dealer, has rented a Solid State Logic SL4000E console to AMIGO STUDIOS, North Hollywood. The SSL board previously was in service at Ridge Farm Studios, England, and features a 40-input mainframe with full automation capabilities. According to Ocean Audio president David Hadler, Amigo is renting the console on a three-month renewable lease, at a rate of 6% of the SL4000's resale value per month; the studio also has the option of purchasing the board at the end of each lease period. The Amigo lease is Ocean Audio's first in the console rental market, and may indeed represent the first such rental deal of a Solid State Logic board in the U.S. "There's a substantial number of studios that would like to seriously work with the SSL consoles," Hadler offers, "but not all can afford the luxury of placing an order for a six-figure piece of hardware. We've put together a very reasonable and affordable rental/purchase program for high-end consoles that puts them within easy grasp of just about anyone who's serious about the kind of business boards like these could generate for their studios." The company also is reported to be arranging for the delivery of several additional SL6000 Series consoles for the U.S. rental market. More information is available from David Hadler on (213) 454-6043.

THIS ISSUE OF R-E/P IS SPONSORED BY THE FOLLOWING LIST OF ADVERTISERS

THE FOLLOWING LIST OF ADVERTISERS				
A&R Record Manufacturing Co 156	La Salle Music 146			
Advanced Music Systems 127	LD Systems 144			
Agfa Gevaert	Lexicon, Inc 45			
AKG Acoustics	Linn Electronics 93			
Alesis 55	Magnetic Reference Labs 98			
Allen & Heath Brennel 141	Manny's Music			
Alpha Audio	Marshall Electronic			
AMEK 4	Meyer Sound Labs			
Ampex Corporation 37	Midcom 87			
Amtel Systems 68	Mitsubishi Pro-Audio Group8-9			
Analog & Digital Systems 106-107	Monster Cable 145			
Aphex Systems, Ltd 128	NEI 155			
Applied Research and Technology 125	NEOTEK 133			
Audio Intervisual Design 91	Rupert Neve, Inc			
Audio Kinetics 74-75	New World Audio 6			
Audio Productive, Inc	Nikko Audio			
Audio-Technica US	Omni Craft, Inc 82			
Auratone Corp	Orban Associates 89,130			
AXE	Otari Corporation 47			
B&B Systems	Peavey Electronics			
Baldwin Liquidators	Polyline Corp 114			
Bertech Organization 154	Pro Audio Services			
Bryston 147	Rane Corporation 59			
Capitol Magnetics	RCA Records 82			
Cerwin Vega	Rocktron Corp			
Cetec Gauss	Samson 66			
Chicago Music Expo 148	Sanken Microphones 143			
Cipher Digital 67	SCV Audio 122			
CMS Digital 85	Sennheiser Electronics 81			
Connectronics 120	Shure Brothers, Inc 162			
Countryman Associates 150	Simon Systems 69			
Crown International 7,95,135	Solid State Logic 77			
C-Tape Development	Sony 2			
dbx, Inc	Soundcraft 38-39			
DeltaLab	Soundtracs, Inc			
Digital Dispatch	Sprague Magnetics, Inc			
Digital Entertainment Corp 8-9 Digital Services	Storer Promotions			
DOD Electronics	Studer Revox/America 63,161			
Eastern Acoustic Works 105	Studio Technologies			
Educational Electronics	Summit Audio			
Everything Audio	Symetrix 118			
FCC Fittings	Tannoy 57			
Fostex 14	TASCAM Division/TEAC Corp 109			
Garfield Electronics 97	Telex Communications			
Goldline	3-M Companies			
Gotham Audio Corp 27	Trident U.S.A			
Hardy Company 150	University of Sound Arts			
Harris Audio Systems 58	URSA MAJOR 117			
HRC Magnetics	U.S. Audio			
IAN Communications Group, Inc 145	Valley People			
Innovation Specialties	Westec Audio/Video 73,124			
JBL, Inc	Westlake Audio			
Jordax Inc	Whirlwind Audio			
JVC Company of America	White Instruments			
Key Clique, Inc	Wolff Associates 83			
Klark-Teknik28-29	World Records			
Lake Systems 152	Yamaha 20-21			

STOP PRESS: Mitsubishi Pro Audio Group Established in UK


Digital Entertainment Corporation, a subsidiary of Mitsubishi Electric Sales America, Inc., has announced the start of full sales and service operations in the United Kingdom, under its recently acquired subsidiary, Quad-Eight/Westrex, Ltd. Formation of Digital Entertainment Corporation, Ltd., is currently in process, which company will act as the overall UK subsidiary headquarters. The primary trading name to be used in the UK is Mitsubishi Pro Audio Group, which means that both the North American and the UK operations will be integrated under one common control.

Peter Sidey has been appointed special executive consultant with full responsibilities for Mitsubishi Pro Audio Group UK operations; he previously served as managing director with Neve during the Seventies.

Adrian Bailey has been appointed manager of Pro Audio Marketing, Manufacturing and Technical Services at the UK headquarters; he joins the company with 15 years experience at Neve Electronics.

Barry Motton will continue in his position as managing director of Quad Eight/Westrex,

"We have been working a long time to get to this point," says Mitsubishi Pro Audio Group president Tore Nordahl. "With the resources of our \$8 billion-strong Mitsubishi Electric parent company, our commitments to the UK market are substantial and long term. We are putting our energies into key pro-audio products in the major markets around the world. Our three-year plan is to be the leader in digital recording, film recording, and in digital/analog consoles.



The hardware is typically Studer. The software is simply astounding.

ransport mechanics in our new Analog Master Recorder are stable, and precision-crafted Swiss tradition. That's all typer Studer. What's new is an inous network of software-olled operating systems.

uture Perfect. The A820 is ded to meet the demands of tow's computer-controlled audio
action facilities. Multiple onI microprocessors control all
ating sub-systems, including
an drive, spooling motors, and
parameter settings. Most opig features are user programe, allowing you to tailor an A820
ur exact needs in a matter of
tes. If your needs change, you
ly re-program your features.
virtually every operating feature of the A820 may be accessed

Gentle on the Wind. The A820 handles your valuable tapes with kid gloves. The DC capstan motor starts, following a defined ramp, only after the pinch roller is engaged. A closed

and controlled through an optional

RS232/RS422 serial data port.

loop servo system monitors tape tension and reel inertia to provide optimum acceleration and braking. Both tape tension and tape winding speeds are user programmable.

The Wheel Thing. The A820's dual thumbwheel shuttle/edit control makes tape-cut editing a breeze. One wheel fast winds tape in either direction at increasing speeds while the other precisely positions tape for the edit.

Also Noteworthy. The A820 incorporates Studer's new generation of phase compensated audio electronics, available with either transformer or active balanced inputs and outputs. In sound quality, the A820 takes a quantum leap ahead of recorders made just a few years ago. Options for the A820 include a center-track SMPTE time code channel and test generator.

The Payback. The "hardware" in the Studer A820 is made to give you dependable service for years to come. That's the Studer tradition. Plus, with its advanced software, the A820 also does more different jobs,

gets more jobs cone in less time, and produces sonically superior results. That's the bottom line in any upgrading program.

For more information on the new A820 Analog Master Recorder, please contact: Studer Revox America, 1425 Elm Hill Pike. Nashville, TN 37210; (615) 254-5651.

STUDERREVOX





Mick Jagger, Pete Townshend, Tina Turner, Ronnie Milsap, Eddie Rabbitt, Randy Owen—great performers know their legendary stature depends on the quality of their voices. That makes the purity of vocal reproduction critical. That makes rugged, reliable Shure mics essential.

Shure mics have been the number one choice of top professionals for many years from the legendary SM58 dynamic to Shure's newest trailblazer, the SM87 condenser.

Whether you're on your way up, or you've already made it, don't trust your great performances to anything less than the best—
Shure mics.

BREAKING SOUND BARRIERS