
May 1983 £1

studio sound

AND BROADCAST ENGINEERING







Live sound

SOUNDCRAFT SERIES 2400, BBC TELEVISION, GLASGOW.



Sound on Vision

ericanradiohisto

Some rather discerning people are using Soundcraft Series 2400 master recording consoles. They've established that Soundcraft performance and reliability meet the rigorous standards broadcast and video post production impose – within some fairly tight budgets too.

In conjunction with Television Projects in London, Alan Bunting, the Audio Manager for BBC Scotland, specified the Series 2400 for their new dubbing suite – making this the second 2400 the BBC have purchased for their Glasgow studios so far. If you'd like to find out why more and more Soundcraft consoles are being specified for broadcast and post production audio mixing, contact Soundcraft or your Soundcraft distributor today.



Soundcraft Electronics Limited, 5-8 Great Sutton Street, London, EC1V 0BX, England. Tel: 01-251 3631. Telex: 21198. Soundcraft USA, 20610 Manhattan Place, Suite 120 Torrance, Ca. 90501. Tel: (213) 328 2595. Telex 182499.



VOLUME 25 NUMBER 5

AND BROADCAST ENGINEERING

MAY 1983

ISSN 0133-5944

5

48

52

56

66

58

ditoria

Lo and behold, and the Compact Disc did come forth, and there might be slight problems ...

32 feat ews

APRS engineers' course—every year, the APRS runs a 'refresher' course for studio staff, helping to fill an important area—training—which is sadly lacking in the UK

36

Economical autolocator-Westlake monitor-Frankfurt Music Fair—SELA mixer—sound restoration unit—Korg and ADA digital delays

> ۲

.....

Alpha Audio, Virginia—Hispavox Studios, Madrid

lar Book reviews-automatic panning-name and address changes-contracts-forthcoming product guides

lers

Disk or disc—plus yet more feedback on Experts' Errors

è **USI** less •

Barry Fox's monthly look at goings on in the recording industry

roduc

PA processing equipment—Mobile recording—Mobile contractors Guides to products and services in this month's featured industry segment







Panii Panii PersiP TOA RX-7-164 console ... 74

by Hugh Ford

7Δ

ΔN

68

Brook Siren Systems FDS 340 crossover ... 84 DDA DD500 crossover ... 90

Sky Live

In Part 1 of this 2-part feature, Ralph Denyer discovers the technology and techniques used by the band on their recent UK tour

Reviews



The Rolling Stones Mobile

Mick McKenna wouldn't exchange his Helios console for anything—Ralph Denyer finds out why, and discusses the ins and outs of Britain's best-known mobile recording unit

Psychoacoustics: 64 Overload

In the first instalment of an occasional series, Ted Fletcher of Alice (Stancoil) Ltd looks at what happens when you drive the meters into the red

Rockpalast

Ken Dibble examines the problems of putting on Europe's biggest rock show for stage, radio and TV




Richard Elen Deputy Editor: Keith Spencer-Allen Ann Horan Linda Fieldhouse Hugh Ford Carrie Love

ADVERTISEMENTS

| Group Exec Ma Assistant Mana Secretary: Production: | Ŷ, |
|--|----------------|
| PUBLISHER: | Paul Messenger |

Editorial and advertising offices: LINK HOUSE, DINGWALL AVENUE, CROYDON CR9 2TA, GREAT BRITAIN Phone: 01-686 2599. International: + 44 1 686 2599. Telex: 947709 © Link House Publications PLC 1983 All rights reserved



526A Dynamic Sibilance Controller Clean, inaudible de-essing of vocals with consistent action regardless of levels

672A/674 Equalisers

A parametric EQ with graphic and low-pass filters usable as an electronic crossover (mono or stereo)

622B Parametric Equaliser An exceptionally versatile EQ controls, including variable high which has become the standard in studios, broadcast and road shows.



European Master Distributor



Scenic Sounds Equipment Limited 97-99 Dean Street London W1V 5RA Telephone: 01-734 2812/3/4/5 Telex 27 939 SCENIC G

Belgium Trans European Music (Bruxelles) Finland Studiotec (Espoo) France 3M France SA, Mincom Div (Paris) Germany Estemac (Hamburg) Greece Audiolab Hellas (Athens) Holland Cadac Holland (Hilversum) Italy Audio Products International (Milano) Norway LydRommet (Oslo)Spain M. Llewellyn-Jones (Madrid) Sweden Tal & Ton (Gothenburg) Switzerland Audio Bauer AG (Zurich)

venture ATEST go-it-alone diple -3r's Foreign Office

wil 100 ien 19

av

ad an

don't most of Foreign Office's doing most canho are regarded nost of the regarded fans quiet with BBC Radio 1, and confection of why no telegrition of the ambassado devite the trans of BBC ambassado devi iessions of the of why no telegri over the beginnings of BBC Radio 1, and When the Tories returned decided it was returned to the tories When the Tories returned to I ambassado decided it was time the

Lo and Behold!

Yea, verily, and the Compact Disc came to pass upon the land (or Europe at least). And Sony didst display it unto the Press with loud videos and Noel Edmonds, and Philips did not, taking over instead the great Sound House of CTS with Audio Visuals and an Songe which taketh after the Brochure in its Lyrics. And Graham of Cirrus didst come forth and conduct his Musick before the Philips dealers, who saw that it was good, and did go forth and sell unto C's and D's and other socioeconomic groupings. And the Compact Disc players from Sony and Philips manifested in the Audio Stores, along with other devices of the same sort with a multitude of other brand names, although their internal essences be also of *Sony* and *Philips* with the exception of the cases and the labels.

And lo, also came there forth Software, on many labels, including Toshiba-EMI but not EMI unto itself, they being faint of heart. And recording engineers of great note came forth upon the Television, saying: "EMI, being run by lawyers and accountants, is like unto a soccer team which brimmeth over with goalkeepers". And most of the industry did laugh up its collective sleeve and did note that EMI artists applied pressure unto their record company, saying: "Thou wilt let us record an Compact Disc or we will go elsewhere". And the rest of the industry did hold its breath and wait.

But behold, there were also voices of dissent heard in the Industry, apart from those who sayeth that Digital was like unto a crock of excrement. There came forth those who said: "But, verily, the Punters and the Record Reviewers will cometh over all confused, having purchased an Compact Disc made from a tape recorded in 1977, which haveth modulation noise and distortion,

and they will not know its cause, being kept in ye dark about the fact that it be Analogue in nature. And they will blame their Discs and will take them back to the Shops as duff, and will blame also the mighty Inventors at Philips and Sony, saying: 'Thy Players worketh not satisfactorily', and: 'Thy machines are like unto a crock of excrement when I play this Disc upon them'." And they noteth also that Reviewers did give such Discs bad Reviews, knowing not their Analogue nature.

AN inu

ditorial

And those dissenters put forth questions unto the Record Companies, saying: "Perhaps thou mightest consider labelling thy Discs according to their station, be they All Digital, Slightly Digital or Not Digital At All, such that all will know and understand what they are getting". And some of the Record Companies did bullshit the dissenters, saying: "Thou shalt find our Discs labelled Digital Recording if they be indeed All Digital, or Digitally Mastered otherwise, and this be quite sufficient. Thou shouldst think thyself lucky that we tell you that much." But the dissenters accepted not this idea, saying: "But all Compact Discs be, by their innermost nature, Digital, even if their Master be but Analogue. Thus the term Digitally Mastered should henceforth be regarded as Nonsense. Many years will come to pass before Recordings on Multitrack are All Digital, as many Studios are not equipped with the foresight or capital investment capability of the great Harris of CTS, who shall be seen to be installing the DSP and 3324 before this year is laid to rest, and his recordings shall be truly wondrous and capable of exploiting the full potential of ye Disc, except in that ye Punter will be able to hear the string players folding their copies of the dreaded Sun newspaper

before they come in at Letter B, the Disc being made in the Image of the Digital Master, and being exactly alike unto it in its quietness and lack of rumble, hiss, distortion and other untoward phenomena." But behold, the Record Companies said nothing, being used to losing sales and blaming other people.

Then, however, came forth the great Nimbus, makers of the most wondrous vinyl discs in Europe, if not in other places, who could also make their conventional pressings very nearly like unto the Master, even though they be lowly Plastick. And the great Nimbus spake unto the dissenters, saying: "We are in total agreement, being of like mind. We also use both Digital and Analogue techniques, and maketh also Compact Discs which be recorded Ambisonically in UHJ and sound truly amazing.'

And Nimbus brought forth their Demonstration Disc, and it was a Disc of many colours, and many Tracks also (including a Tone which maketh Players quake unto their transit screws and their Lasers to falter) and the Disc did glitter in pretty rainbow colours under the flashing of powerful Television lamps. And the dissenters did look at this Disc and were truly amazed, and did listen unto it and were truly amazed also, despite the Hanover factory having messed up the CD P-Q-Cue Code in its Preamble, Postamble or Midamble such that Ambience at each end of each Track was removed. And they did look at the Packaging and, Lo and Behold, they saw under each Title a note on its origin, be it Super Analogue Master, Digital Recording or whatever. And they marvelled at this, saying: "Nimbus has got it right again", and hoping that everyone else would take the hint.

> emu ndoo

Richard Elen

NO' of to

quan

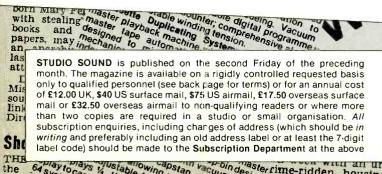
ceilings

co

SUL

nters

the by



THE biay to case in the second second

address.

founding

mpi^ying he

to

Studio Sound and Broadcast Engineering incorporates Sound International and Beat Instrumental.

umer

US mailing agents. Expediters of the Printed Word Ltd, 527 Madison Avenue Suite 1217, New York, NY 10022. Controlled Circulation postage paid at New York, NY.

Total average net circulation of 14,307 per issue during 1982. UK: 5,865. Overseas: 8,442. (ABC audited) Printed in England

clear

And the

bs' Jer

have

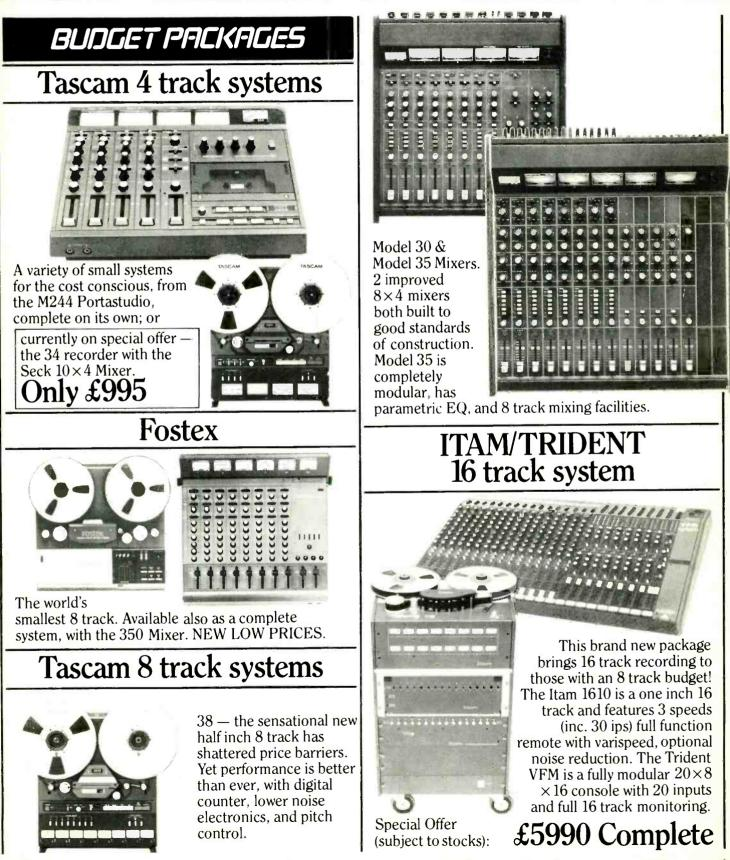
the

ner

Your


.90





ITA, 1-7 Harewood Avenue, Marylebone Road,

www.americanradiohistory.com



What do you need? A budget 4 track system? A 24 track recorder? The hire of a 2 track for a day, or just a reel of tape? Come to ITA — the Central London source for every requirement!



The ultimate compact 8 track studio. Otari's advanced MkIII-8 recorder, with microprocessor controlled transport, built-in oscillator, and full function remote. The MkIII-8 can be interfaced to video synchronizers for "audio sweetening" work.

The entirely new Itam 12-4-8 is a

professional multitrack mixer. All 8 tracks can be continuously monitored while recording and the 8 tape returns are additionally normalled to the line inputs on 8 of the 12 input channels.

SPECIAL OFFERS

TASCAM 38+DB30 Noise Reduction

Only from ITA, the new Tascam 38, 8 track with Itam dB30 noise reduction. 8 channels of simultaneous NR giving 30dB improvement in sig/noise ratio.





SPECIAL OFFERS





Any 4 of the following modules, complete with power supply and cabinet: parametric EQ, noise gate, compressor/limiter, stereo limiter, compander, stereo disc amp, high-low pass filter.

Only £260

Alternatively, buy any 4 D & R modules at our normal professional price, and get a 19 inch rack FREE!

NEW PRODUCTS



Get that extra mastering performance from your Revox B77 – supplied as a kit, or fitted to new machines.




FULL RANGE OF ALL B77 & PR99 IN STOCK. All prices exclude VAT

London NW1. Tel: 01-724 2497. Telex: 21879

ITF. The One Source.

TAPE + ACCESSORIES



Always available — big stocks of tape and accessories. Your Central London source for: AMPEX tape, Editing accessories, Jackbays and leads, Auratone speakers, Signal processors. etc. etc. Open an Account & order by phone! Daily deliveries.

I.T.A. — the complete Central London facility

I-IIRE

| | Week | 3 days | Daily |
|--|----------------|----------------|-------|
| TAPE RECORDERS | (£) | (£) | (£) |
| Fostex A8 8-track 1/4" | 60 | 40 | 20 |
| Fostex Multitracker | 35 | 20 | 10 |
| Tascam Portastudio 244 | 35 | 20 | 10 |
| Revox B77 Stereo | 40 | 25 | 15 |
| Otari MX5050B Stereo | 60 | 40 | 20 |
| Tascam 4-track | 50 | 30 | 20 |
| Tascam 38 8-track 1/2" | 90 | 50 | 30 |
| Otari Mk.III-8 8-track 1/2" | 110 | 60 | 40 |
| Itam 8-track 1" | 150 | 80 | 50 |
| Itam 16-track 1 | 200 | 120 | 75 |
| Otari MTR90 24-track 2" | 600 | 400 | 150 |
| Oldri Mil K90 24-track 2 | 000 | 400 | 150 |
| MIXERS | | | |
| Teac Model 2A 6×4 | 20 | 10 | — |
| Tascam Model 30 8×4 | 40 | 25 | 10 |
| Fostex 350 8×4 | 35 | 20 | 10 |
| Itam Stereo 8 8×2 | 45 | 25 | 15 |
| Seck 10×4 | 25 | 15 | 10 |
| Seck 10×4 | 75 | 40 | 25 |
| | 60 | 40 | 20 |
| Location 8×2 portable Itam 14×4 8-track monitor | 100 | 60 | 35 |
| Itam 14 × 4 6-track monitor | 100 | 00 | 55 |
| CASSETTE DUPLICATORS | | | |
| Otari DP4050C2 cassette | | | |
| master | 150 | 80 | 40 |
| Otari DP4050 OCF reel master | 300 | 200 | 80 |
| Glair DI 4030 O'CI Teel master | 000 | 200 | 00 |
| VARIOUS | | | |
| GBS Reverb | 20 | 10 | |
| Quad 405 amp | 20 | 10 | |
| DBX noise reduction 2-track | 20 | 10 | - |
| Dolby C N.R. 4-track | 20 | 10 | _ |
| Fostex Digital Delay | 20 | 10 | — |
| Fostex Graphic EQ | 20 | 10 | _ |
| Stereo compressor (various) | 20 | 10 | _ |
| Roland Drumatix | 20 | 10 | _ |
| Roland Space Echo | 30 | 20 | 10 |
| Roland Rhythm Composer | | + • | |
| TR808 | 50 | 30 | _ |
| | | | |
| Subject to our standard condition | is of hire. Pi | rices exc. VAL | |

SECOND HAND EQUIPMENT

The following equipment has been taken in part exchange, and has been overhauled in our workshops.

| MCI JH114 24 track | £12,500 |
|------------------------------|---------|
| STUDER A80 MkII 16 Tr | £9,500 |
| Brenell Mini 8 | £1,500 |
| TEAC 4 track/RX9 | £495 |
| Otari MX5050B | £700 |
| Revox A77 | £340 |
| Otari C2 cassette duplicator | £1,200 |
| | |


(Please phone for latest details)



We have been installing and servicing duplicating equipment for 10 years, and have built up considerable expertise for small or large systems. Whether you need to copy 100 cassettes per week, or 50,000, we can give you the back-up you need.

PENTAGON

Small incassette copiers, mono or stereo. 16 times duplicating speed. Prices from around £500.



OTARI



Highest quality and reliability from the world's leading manufacturer. Cassette or reel master. DP4050C2 is expandable to max. of 11 slaves.

Subject to our standard conditions of hire. Prices exc. VAT. Only a small selection shown here. Please phone for any requirement.

ITA, 1-7 Harewood Avenue, Marylebone Road,


www.americanradiohistory.com

(Cassette Duplication contd.)

DP2700. An automatic loader for blank or recorded pancakes. Will wind any length precisely. One operator can run up to 3 machines. Reliable and attractively priced.



OTARI 2 TRACKS



Otari's latest compact 2 track features microprocessor controlled transport, LED tape timer, active balanced input/output for better transient response, 3 tape speeds, ref. flux indicator. Now in stock.

MTR10-2 Half inch 2 track



OTARI MTR90-II

THE MULTITRACK





The new series MTR90 — the pinnacle of tape recorder technology.

Now available in 8 track 1 inch, 16 or 24 track 2 inch versions. Optimal Tape Guidance System, with pinchroller-less PLL capstan, two ½HP DC reel motors, and integral tape guidance headblock assembly governed by Otari's proven microprocessor controlled servo system. Transformerless I/O, adjustable record phase compensation, spot erase, tilting deckplate for easy access, 14 inch reel capacity.

The MTR90-II will interface easily to any video editing system.

<u>"This machine is to be thoroughly recommended,</u> <u>particularly when comparing its price with</u> <u>competition." Hugh Ford, Studio Sound.</u>

Contact us now for a demonstration in your studio.

Part exchange scheme: We are keen to buy your old multitrack — please ask for details. Financing arranged.

All prices exclude VAT

London NW1. Tel: 01-724 2497. Telex: 21879

www.americanradiohistory.com

APBS 83

INTERNATIONAL PROFESSIONAL RECORDING EQUIPMENT

WED THURS FRI **JUNE 22 23 & 24** 10.00 to 18.00 hours 10.00 to 17.00 **EXAMPLE 10** 10.00 to 18.00 hours 10.00 to 17.00 **EXAMPLE 10 EXAMPLE 10 EXAMP**

AKG Acoustics Advanced Music Alice (Stancoil) Audio Systems **Applied Microsystems** Allen & Heath Audio & Design Audio Services AC Electronic Audix Atlantic Music **Audio Kinetics** Agfa-Gevaert Ampex **Audio Developments** Audio Visual BASF **FWO Bauch Beyer Dynamics** Bruel & Kjaer Cetec International **Clyde Electronics Cunnings Recording** Crow of Reading Citec Ltd. Canford Audio Cadac Electronics Danbridge Dolby **EMO Systems Ernest Turner** Elliott Bros **Eardley Electronics**

Film Tech Formula Sound Feldon Audio Fraser-Peacock Future Film Hill Audio H/H Electronic **HHB Hire** Harman (Audio) Hayden Laboratories "International Musician" Industrial Tape Industrial Acoustics John Hornby Shewes James Yorke Klark-Teknik **Kelsev Acoustics** Keith Monks King Instrument Corp Leevers-Rich Leeholme Audio Lennard Developments Music Laboratories Mike Fraser Film **Magnetic Tapes** Mosses & Mitchell Midas Audio NEAL Neve International **Otari Electric Pilkington Fibreoptics Precision Audio**

Philip Drake Penny & Giles Rebis Audio Raindirk Roland (UK) Scenic Sounds **SRT Productions Stanley Productions** Samcine Sales Shuttlesound Syco Systems Soundcraft Solid State Soundtracs "Studio Sound" Sifam Swisstone Sony Broadcast Surrey Electronics Sonifex Shure Electronics Turnkey Tannov **Technical Projects** Thorn EMI Tape Trad **Tweed Audio Trident Audio** Tam Studio Tracktech **Tape Automation** Tandberg Vitavox

Tickets: APRS, 23 CHESTNUT AVENUE, CHORLEYWOOD WD3 4HA, ENGLAND



Since 1950 Bauch has supplied the finest products and an unrivalled service to the professional sound recording and broadcast industries.

Today, with the inclusion of broadcast video and semi-professional sound divisions, Bauch is actively satisfying the requirements of the entire spectrum of communications industries.

Bauch offers a complete service for the design and installation of professional audio and

broadcast video systems: an all inclusive service combining up-to-the-minute technology and skills with individual and personal attention.

From the initial enquiry through installation and acceptance to comprehensive back-up and after-sales service, Bauch provides the assurance and stability needed to meet the ever increasing demands of today's professional audio and video markets.

F.W.O. Bauch Limited

49 Theobald Street, Boreham Wood, Hertfordshire WD6 4RZ Telephone 01-953 0091, Telex 27502

www.americanradiohistory.com


When you want the makings of broadcast systems,

THE CONNECTION COLLECTION

VIDEO

JACKFIELDS ((((()))))))

AUDIO JACKFIELDS




.....

VIDEO/AUDIO JACKFIELDS

Complete range, various configurations. Video 2-rows – 18, 20 or 21 way (probe test points or Musa monitoring points): Audio 1-2or 3-rows – 20, 24 or 26 jacks per row. All by Brabury. Plus power distribution units, display consoles, automatic sync pulse changeover units.

DISTRIBUTION AMPLIFIERS

The 560 Audio Module provides up to 10 600 Ω balanced line outputs and conforms to ITCA specifications.



Please contact us for further details of the range of SOUND and VISION DA's and ROUTING EQUIPMENT.

here's the name you need.



Specialists in Desian and Manufacture of Broadcast Systems and Equipment

Smitham Bridge, Hungerford, Berkshire RG17 0QU Tel: Hungerford (0488) 83511. Telex: 848760 BRABRY G



THE INTERNATIONAL CHOICE

CALREC — Lead the world in microphone technology.

The Soundfield microphone has now established itself as the most accurate and therefore the most natural transducer available today. If you have not heard it yet contact the nearest of our 20 international agents or write direct for details of this and our full range of professional condenser microphones for all applications.

CALREC — the choice of professionals worldwide.




Calrec Audio Limited, Hangingroyd Lane, Hebden Bridge, West Yorkshire HX7 7DD. Tel: 0422 842159. Telex: 51311 U.S.A. AND CANADA: Audio & Design Recording Inc, P.O. Box 786, Bremerton, Wa. 98310. Freephone 1-800-426-6170.



SETTING NEW STANDARDS FOR SYNCHRONISED SOUND

The Melkuist Event Selector is a SMPTE time code based event/cue storage system. Any combination of up to 32 relay contacts (events) can be programmed at up to 250 cue points. It is available as either a stand-alone unit or as an intelligent peripheral for the Melkuist GT800 mixing console automation system. Easy to operate, versatile and



accurate, the unit sets new standards for synchronised sound in video post-production.

Event entry is a simple pushbutton operation. New events can be inserted into existing timecode or existing events can be overwritten or trimmed with the cue sequence being amended automatically.


Write or telephone for details:





F.W.O. Bauch Limited 49 Theobald Street, Boreham Wood, Hertfordshire WD6 4RZ Telephone 01-953 0091 Telex 27502

www.americanradiohistory.co





This is our new CM50 Autolocator.

It complements our range of tape timers for semi-pro. machines, yet it will operate with virtually any studio machine as well. So whatever your application, call us now for details:

Applied Microsystems Limited 60 Baker Street, Weybridge, Surrey KT13 8AL Phone: (0932) 54778. Telex: 8952022 CTYTEL GM COURSE FOR STUDIO ENGINEERS THE 10th COURSE IN THE SERIES WILL BE HELD SEPTEMBER 10-16, 1983, SURREY UNIVERSITY

The Course includes lectures on each link in the chain of operations, Microphone to Finished Product, to record sound for Professional Recording Studios · Radio · Television Video using a large range of modern equipment assembled especially for this Course.

Prospectus from:

APRS 23 Chestnut Avenue, Chorleywood, Herts., U.K. Telephone: 0923 772907

The Lexicon 1200. For anyone who knows the cost of running out of tim



Making commercials to fit precise time slots used to be time consuming and costly involving retakes and editing. Now, the new Lexicon Model 1200 audio time compressor enables you to speed up or slow down programme material without changing the pitch. Broadcast-quality audio – free from distortion.

Working with virtually any variablespeed tape recorder, projector or videotape recorder, the Lexicon 1200 can compress recorded material by up to 25% or expand it by up to 10% retaining full 15K bandwidth. The best 'take' can be time-adjusted easily to fit the available time slot.

The Lexicon 1200 enables you to inject increased vitality into recorded interviews and discussions. It is also ideally suited to the time adjustment of feature films, news programmes, special effects and dubbed translations.

F.W.O. Bauch Limited

For full details please contact F.W.O. Bauch Limited.



Lexicon Inc, 60 Turner Street, Waltham, MA 02154 International Distribution by Gotham Export Corporation New York --- Telephone (212) 741-7411

49 Theobald Street, Boreham Wood, Hertfordshire WD6 4RZ Telephone 01-953 0091, Telex 27502

www.americanradiohistory.com





The Dolby SP Series Multi-track noise reduction unit

Dolby noise reduction is an integral part of professional multi-track recording practice in music, radio and TV broadcasting, and film studios throughout the world. A new noise reduction unit, the Dolby SP Series, has been developed for these and other applications, and provides up to 24 tracks of Dolby A-type noise reduction in only 12¹/₄" of rack space. The SP Series' combination of compact size, ease of operation, and new features makes it ideal for equipping new recording facilities and upgrading existing ones.

For further information on the SP Series and other professional noise reduction equipment, contact Dolby Laboratories.

Highlights of the Dolby SP Series:

- Up to 24 tracks in only 12¹/₄" of rack space, including power supply.
- Dolby A-type noise reduction characteristics utilizing standard Dolby Cat. No. 22 modules.

• Separate regulated power supply unit with electronically-controlled output protection.

Low-noise fan cooling.

• LED display for each track permits accurate Dolby level calibration (within ±0.1 dB if desired) by matching intensity of LED pairs; further LEDs indicate the presence of signals and clipping, and assist alignment with high-level reference tapes.

• Front-panel "UNCAL" control for each track permits rapid resetting of Dolby level for playback and punchin on nonstandard-level tapes, then instant restoration of preferred preset studio Dolby level without recalibration.

• User-selectable option of "hard" or electronically-buffered bypass of individual tracks and of all tracks simultaneously.

• Snap-fit connectors on rear panel for rapid disconnection and reconnection.

Balanced and floating input stages.

• Output stages drive either singleended or balanced 600-ohm loads at levels up to +28 dB (19.5 V) before clipping.

• Ultra-low-distortion input and output amplifiers.

• Remote ground-sensing output configuration minimizes hum pickup when driving single-ended loads.

• Discrete FET switching for reliable, noise-free routing of audio signals.

Dolby Laboratories, 731 Sansome Street, San Francisco, California 94111, Telephone 415-392-0300, Telex 34409. 346 Clapham Road, London SW9, Telephone 01-720-1111, Telex 919109. "Dolby" and the double-D symbol are trademarks of Dolby Laboratories Licensing Corporation. S81/3621



Which range of studio monitors, apart from the new Tannoy SRM Series with SyncSource,TM provides a single point sound source for all monitoring applications?



Tannoy Monitors are available from:

Audio Services, Stockport 06632 2442 Elliott Bros., London W1 01-380 0511 HHB London NW10 01-961 3295 ITA London NW1 01-724 2497 Don Larking Luton 0582 27195 Music Labs, London NW1 01-388 5392 Sigma Sound, Nottingham 0602 783306 Michael Stevens & Ptns., Bromley 01-464 4157 Turnkey, London NW9 01-202 4366 and in the USA & Canada: Tannoy Crown, 97 Victoria Street N, Kitchener, Ontario, Canada N2H 5C1. Telephone (519) 745 1158 Telex 069 55328 The New SRM Series with SyncSource.[™] A range of time compensated single point sound source monitors from:



Tannoy Ltd., 21 Canterbury Grove, West Norwood, London SE27 0PW Telephone 01-670 1131 Telex 291065 multitrack hire: studer machines, headblocks, dolby, maglink, fairchild.

and now; q-lock, sony pcm-f1 digital system, sony u-matic ver & monitors.

phone the professionals,

01~348~1339

EELA AUDIO products designed for the future

S100 Series — Total flexibility Pick a frame size to suit your exact needs. The S100 series uses 4-channel modules with either mono mic/line inputs or stereo high level inputs and can be configured from 4 into 2 up to 20 into 4. As with other EELA mixers features and options include: phantom power, B.S ppm's, fader switches, PFL, balanced ins and outs.

S191 Series

A 6 into 2 channel mixer to fit a standard 19 "rack mount. Extremely suitable for video and film dubbing suites. Features

Mic/line input selection. Phantom powering. Peak indicator/limiter on outputs. Built-in talkback mic. Line-up oscillator (1kHz & 10kHz).

S200 Series Modular Mixing Consoles This series consists of a wide range of modules which may be easily configured for a number of applications. The simplest a 4 into 1 mixer ideal for film dubbing. The most complex a 32 into 8 group broadcast/recording console.

S41 FNG Minimixer

A 4 into 1 portable mixer ideal for use with radio, TV and film crews. Including powerpack the S41 weighs only 5lb and has such features as: Mic/line inputs, phantom power, PFL, 1kHz oscillator, conductive plastic faders. It will run for 8 to 10 hours on it's 2 × 7 nicad cells. Dimensions 246 × 162 × 72mm.



Audio + Design Marketing 16 North Street, Reading RG1 7DA, England. Tel: Reading (0734) 53411 Telex: 848722 ADR UK

Audio + Design Recording, Inc. PO Box 786, Bremerton, WA 98310, USA. Tel: (206) 275 5009 Telex: 152426 ADR USA

eatures

105mm audio facers; mono mic/line input module; stereo high level input module; VCA Compressor/limiter; telephone hybrid, tape remote, patch module.

EELA AUDIO PRODUCTS including: telephone hybrids, phantom and desk PSU's, phase meters, test sets, junction and stage boxes and high quality mic and multi-pair cable are available in the UK and USA only through Audio + Design.

Hondsruglaan 83a 5628DB Eindhoven, Holland. **Beela** audio Tel: 040-424455 Telex: 59281 bolle nl



The Challengers & the Workhorse

Otari's MTR 90 is specified as the New Workhorse throughout the real world of twenty four track studios. And Soundcraft's 2400 Challenger consoles are first choice when the widest range of facilities and highest quality of performance must be within budget.

Two winners, that together represent the finest value for working studios. We are Soundcraft and Otari distributors in Britain. A total service of supply, installation, backup, and finance.

Call Andrew Stirling or Garry Robson now, and discover more about this <u>exclusive system.</u>

Because success, breeds success.



Brent View Road LONDON NW9 7EL 01-202 4366





Short form catalogue is available on request

Gresham Wood Industries Stansted Essex CM24 8HS Telephone: Bishop's Stortford (0279) 813132

Gresham Wood

WITH 40 YEARS' EXPERIENCE IN THE DESIGN AND MANUFACTURE OF SEVERAL HUNDRED THOUSAND TRANSFORMERS WE CAN SUPPLY:

AUDIO FREQUENCY TRANSFORMERS OF **EVERY TYPE**

WE MAKE IT! YOU NAME IT!

OUR RANGE INCLUDES

OUR RANGE INCLUDES Microphone transformers (al types), Microphone Splitter/Combiner transfor-mers. Input and Output transformers, Direct Injection transformers for Guitar: Multi-Secondary output transformers, Bridging transformers, Line transformer Line transformers (Gramophone Pickup transformers, Audio Mixing Des transformers (all types). Min ature transformers, Microminiature transformer for PCB mounting, Experimental transformers, Microminiature transformer Inductive Loop Transformers, Smoothing Chokes, Filter Inductor Amplifiers to 100 yolt line transformers, Smoothing Chokes, Filter Inductor ive Loop Transformers, Smoothing Chokes, Filt fier to 100 volt line transformers (from a few watts up to 1 he transformers to speakers, Speaker matching transforme in Loudspeaker transformers up to 300 watts or more.

We can design for RECORDING QUALITY, ST JALITY OR P.A. QUALITY, OUR PRICES ARE HIGH E SUPPLY LARGE OR SMALL QUANTITIES AND RMERS. Many standard types are in stock and no ort and sensible.

OUR CLIENTS COVER A LARGE NUMBER OF BROADCASTING AUTHOR-ITIES, MIXING DESK MANUFACTURERS, RECORDING STUDIOS, HI-FI ENTHUSIASTS, BAND GRCUPS AND PUBLIC ADDRESS FIRMS. Export is a speciality and we have overseas clients in the COMMONWEALTH, E.E.C., U.S.A., MIDDLE EAST. etc.

Send for our questionnaire which, when completed enables us to post quo-tation by return.

SOWTER TRANSFORMERS

Manufacturers and Designers

E. A. SOWTER LTD. (Established 1941), Reg. No. England 303990 The Boat Yard, Cullingham Road, Ipswich IP1 2EG, Suffolk. P.O. Box 36, Ipswich IP1 2EL, England. Phone: 0473 52794 & 0473 219390. Telex: 987703G

MISSING LINK



A DUAL CHANNEL SWITCHABLE PATCHING SYSTEM WITH CABLE TEST FACILITY.

XLR, STEREO/MONO JACK, PHONO & DIN COMPATABILITY

KELSEY ACOUSTICS LTD 28 POWIS TERRACE, LONDON W111JH 01-727 1046/0780

Just for once, forget the copy and print AKG MICS prices! And by AKG MICS D12 f 109 D190 f 42.94 D310 f 41.24 D320 f 59.45 D330 f 81.48

MXR

% Octave Eq. f 375Dual % Oct Eq. f 355Dual Oct. Eq. f 239Dual Limiter f 389Delay System 3, f 1099 Flanger/Doubler f 449 Pitch Transposer f 789 Transposer Disp. f 199 Pitch Shift f 390.60

DELTALAB 1024 Effectron £639

DYNACORD 78 Digital Reverb £ **999** VRS 23 delay/reverb £ **539**

DRAWMER DS201 dual noise gate £ 249

DBX

160X mono compressor £ 289 150 Stereo N.R unit £ 230

BEL

Stereo flanger £ **494** Delay/flanger £ **500**

ACCESSIT

Compressor £ 44.95 Noise Gate £ 44.95 Equaliser £ 44.95 Mic Amp £ 44.95 2 x 15W amp £ 49.50 Stereo Reverb £ 115 4 Way PSU £ 29 RACKS 3' StakRak £ **SS**.75 Small Rak £ **46** Castors £ **18**

DI BOXES EMO £ **31** BSS £ **53**

QUAD AMPS 303 £113 405 £179

TASCAM 32-2B £ 510 34 £ 765 38 £ 1535 M30 £ 619 M35 £ 1090 M1 £ 90 M2A 180 122 cass £ 355 V44C cass. £ 96 DX 4D dbx £ 185 D330 £ 81.48 D202 £ 107.90 D222 £ 86.98 D224 £ 158.55 D1200 £ 64.96 C451 £ 78.17 CK1 £ 48.44 CK22 £ 57.25 C414 £ 329.22 EV MICS DS35 £96

671BL **± 72** RE10 **± 110** PL80 **± 115**

SENNHEISER MD421 £ 76 MD441 £ 115 K3U £ 39 ME20 £ 22 ME40 £ 29 ME80 £ 42 ME88 £ 54

CONNECTORS A3M XLR $\pounds | \cdot | |$ A3F XLR $\pounds | \cdot 97$ D3M XLR $\pounds 0.99$ D3F XLR $\pounds | \cdot 61$

Plus VAT, P&P



Brent View Road LONDON NW97EL 01-202 4366

What would you preferradio or rodeo?

Have you ever been listening to local radio when halfway through the latest No. 1, it skips a dozen bars? Now that most of the radio stations are using Stanton pick-up cartridges it happens a lot less, but there are still a few cowboys who reckon they can get by with less than the real thing. And with a heavily modulated record or one that's a bit warped the cartridge takes off like a bucking bronco.

Stanton professional cartridges have been the


Please send me details of the range of Stanton cartridges Vame Address Stanton Cartridges, Wilmex Ltd. Compton House, High Street, New Malden, Surrey, 01-949 2545 first choice of most of the world's broadcasting and record industry for years. And these same cartridges are available to the true audiophile at a cost no more than commercial grade cartridges. From the 500 Broadcast Series to the 681 professional calibrated range, from the 8815 stereohedron to the latest answer to the moving coithe 981HZS you can rely on Stanton, the choice of professionals.

Available from the better hi fi dealers.



BELGIUM-LUXEMBOURG-ETN De Greet-Steenweig OP Alssomberg 367-1180 Brussel-Tei 02 345 39 18 DENMARK-Lydwiden HiF. Centre Aps-Rosenorns Aile 2-1970 Copenhagen V-Tei (01) 351 11 0 FINLARD-Oy IR Vikstrom Ltd.-Ulvilantie 24 -00350 Heisniki 35-Tei 1551647 FRANCE-Deita Magnetics-41 quardes Martyres de la Resistance -78700 Contina-Tei 972-6861 GERMANY-Thorens Geratewerk Lahr GmbH-Erchgarten 5-750 Lahr-Tel. (0782): 7025 GREECE: Kinotechnik () E. Stournara 47 Athens-Tel 360 6998 HOLLAND-Atdlöscript BV-Nieuw-Loosdrechtsedijk (107-Loosedrecht-Tel. (02158) 3705 ICELAND B Skaptason & Co-Halnarstraeti 5-Reykjawik -1. 19630 ISRAEL-Danino & Co - 136 Rothschild Boulevard-Tel Avu-Tel (03) 235854 TRALY-Audum Si Va S Maria - 20090 San Maurzio al Lambro-Tel (02) 233818 SPAIM-Mabei SDAD (112A-Rholles 84-Barcelona-Tel 2354000 SWEDEN-ELPA-Radio & Television AB-S 17 117 Solna Sweden-Tel 08 7300 70 0 SWITZERLAND-Thorens Franz XG-Hardstrasse 41-5430 Wettingen-Tel: 036 2628 61

www.americanradiohistory.com




Provides everything that the serious music listener needs to obtain maximum enjoyment from disc, radio, tape and compact disc at the standard of quality for which QUAD has been famous for more than thirty years.



For further details and the name and address of your nearest Quad dealer write or telephone The Acoustical Manufacturing Co. Ltd., Huntingdon, Cambs., PE18 7DB Telephone: (0480) 52561

Intercom Systems: Wired & Wireless



An unbeatable combination

Technical Projects Command Communications System provides a complete solution for team communications where wires are acceptable. For the roving floor manager or film crew, HME's cordiess system allows unencumbered communications. Combined, HME & Technical Projects provide an ideal mix of the low cost and reliability of a wired system with freedom from cables when required.


Come to Technical Projects for your communications system

Other products include: HME Wireless Microphones The MJS range of Audio Test Equipment Audio consoles for Film and Broadcast applications DI, Balancing and Distribution Amplifier Systems Kliegt Lighting Dimmers and Control Desks Custom manufactured Audio and Lighting Equipment European distributors of HME wireless systems.


Millands & Florth of England Mike Sweetland Lighting, Tel. 061 273 4003 Denmark Audilux APS, Tel. 451 46 57 77 Telex 16777 Teatek Holland Theatre Projects BV, Tel. 31 2331 5300, Telex 41744 West Germany GTC Studiotechnic, Tel. 089 297171, Telex: 528592 South Africa. Eliron (Pty Ltd., Tel. 011 293066, Telex 8 9416 Norway Audilux A/S, Tel. 472 677 449, Telex. 72614

Technical Projects

Rampart House, 63 Victoria St., Windsor, Berks SL4 1EH. Telephone: Windsor 58154. Telex: 849988.







The great **16track package** from Music Lab.

Tascam's deservedly successful 85-16B 16 track/1" Recorder and Allen & Heath's sensational new 1616 Mixer. Each represents top value-for-money in its class; put them together and you have a professional performance recording team that will amaze even the most sceptical ear! The 1616 desk complements perfectly the 85-16B- the truly affordable multitrack package for the musician or studio with unlimited creative resources, but a not-so-unlimited budget.

Allen & Heath 1616.

16-8-2 format with flexible 16 track monitoring and metering. Comprehensive EQ with frequency switching 3 auxiliaries. Phantom powering. External power supply. Fully compatible with all current recording equipment. Optional 8 input add-on expander module available.

Tascam 85-16B. 16 track/1" with dbx noise reduction. Optional advanced auto-locate unit available.


PHONE FOR SPECIAL PACKAGE PRICE * TASCAM 85-16B + ALLEN & HEATH 1616. Ready to go with all leads, full service alignment and reel of Ampex 406 tape. Plus our famous after-sales back-up.



NON-STOP TASCAM SHOW NOW ON AT MUSIC LAB.

Music Lab are main sales and service Agent for both Tascam and AHB, as well as stockists of all major professional audio products. Call Paul Eastwood or Peter Berry to discuss your particular requirements. Better still, drop in at our comfortable showroom studios, just a few yards from Euston station.

72-74 EVERSHOLT STREET LONDON NW1 Tel: 01-388 5392



FREQUENCY DIVIDING... A SOUND STEP UP FROM CROSSOVERS

The FDS300 and MCS200 series frequency dividing systems have created new standards in sound control. Between them, they meet every requirement in the sound reinforcement field, with each unit offering four outstanding features to set them apart from other crossovers. Mid filter limiters for each section; subsonic and ultrasonic input filters; output level indicators; and a choice of programmable frequencies on 12, 18, or 24dB per octave slopes.

AGENTS: France: Regiscenc, Paris 374 58 36. Belgium: T. E.M., Brussels 569 1823. Holland: Ampto BV Jirecht 433 154. Germany: Audio Vertrieb, GmbH Hamburg 524 51 51. Spain: Leson Distribuciones, Barceona 203 4804. Italy: Ital Cida, Parin a 689 HA: Auterilia: Audie Shix Systems, Rose Bay, Sydney 02 371 9009. South Africa: Colosseum Acoustics: Johannesburg 23 4541. Austria: Bourke A Discertor for Mob Web 03728/7147. Canada: Gerr Electre Acoustics, Leronto 86805 28. Marrierica: Khar Kerk hit, NY, 2-2-9860. Japane: Matsuda Trading Co, Tokyo 295 4731. UK AGENTS: UK AGENTS:

UK AGENTS: HHB Hire and Sales, London 961 2055, Scenic Sounds, 01-734 2812. Music Laboratory, 01-388 5392, Turnkey, 01-440 9221. Wigwam Acoustics, C706 68766, Awtograph Sales, 267 6677.

Brooke Siren Systems, 213 Sydney Road, Muswell Hill, London N10. Tel: 01-444 7892. Telex: 912881 BSSAUDIO

Choose the package





At Don Larking Audio Sales we have put together some special Spring packages to suit you and your pocket. TRIDENT SERIES 80B/TRIDENT_TSR

Due to different manufacturing techniques, we are now able to offer a Trident package on these two very high quality machines at an unbeatable price. The Trident Series 80B has 32 inputs, 24 groups, 24 monitors, 4 echo returns and a very comprehensive patch bay. The Series 80B is a development of the popular Series 80 using exactly the same modules, and the reduction in price makes this console accessible to a much wider range of studios. This can be supplied in a package with the Trident TSR 24 track machine which has remote, varispeed and auto locator at a cost of £34,500. The Trident Series 80B is also available with the Studer A80 24 track machine at a cost of £43,900.

323 SERIES 2

Comprehensive facilities with custom options at realistic prices — with the well-proven Alice Broadcast quality, performance and reliability.


> 8 or 12 inputs — mono mic/line or stereo line/RIAA gram (phono) Mic inputs transformer balanced Two-group or stereo output, transformer balance optional

Stereo 'B' check and P.F.L. on meters — either VU or PPM

Mains or external battery power — both with 48v phantom standard

Alice (STANCOIL LTD.), Alexandra Road, Windsor, England. Telephone Windsor 51056/7 Telex AEGIS G 849323.

1285





Alice



CONCORD/SOUNDCRAFT PACKAGE

This package includes a Concord 28/28 in-line mixing console with extra patching and 5 band eq. together with a Soundcraft SCM 762/24 24 track machine with remote control and zero locator cycle function. We'll also supply you with a complete set of connecting cables and come along to your control room or studio to instruct you in how to get the most out of these machines. At £17,500, you won't find a better bargain from these two highly respected manufacturers. We have many other packages available at unbelievable prices, if you'ld like to know more, call us now on Luton 450066.



WE CAN NOW OFFER A COMPLETE 16 or 24 TRACK SYSTEM THAT SURPASSES ALL OTHER MAKES IN TERMS OF VALUE FOR MONEY

MODEL ML 24'24

* Input LED PPM's * 5 Band Equalization * 48v Phantom Powering *Transformer Balanced * 100mm Cond. Plastic faders Built-in Patchbay Two year warranty

| 2 | $\begin{array}{llllllllllllllllllllllllllllllllllll$ | Plus Plus | Model SM24′16′2 console £3000 Model ML24′24 24 into 24 in line console with patch bay £3800 |
|---|--|--------------|---|
| | | | |



With our total 'IN HOUSE' manufacturing techniques, we are able to ensure that each product is manufactured to very high standards ensuring the most cost effective use of materials whilst maintaining long-term operational reliability.

MODEL TR16

* ±50% varispeed

*

- * 68dB S/N ref. 320Nwb/m
- 30 to 20 kHz res.
- Silent drop in/out
- * 30 i.p.s. to order
- * Full function remote
- * Zero locate
- 2 year warranty

A.C. Electronic Services. Broadoak, Nr. Shrewsbury, Salop, England. Tel. (0939) 290574. Telex: A.C.Elec 337492.

A.C.E.S. (USA) 244 Lyell Avenue, Rochester, N.Y. Tel. (716) 458 5610

Startek Via Del Lapidari 8, 4029 Bologna, Italy. Tel. 3951 321063. Telex: 214841 MBTI

RDG Audio Products 20 Rue St Guerel, 29230 Landivisiau, Brittany, France. Tel. (98) 680 742. Telex: 940984

TTS Electronic GmbH Dammühlenweg 4, 6270 Idstein, West Germany. Tel. (06126) 2014. Telex: 4182297

EMM Studio Im Neumättli 27, 4145 Gempen b Basel, Switzerland. Tel. 061728972

Schlumberger's

Know-how

Turnkey installations (studios - broadcasting centres)

Equipment for :

- O.B. Vans
- professionnal sound
- broadcasting
- television

etc...

• Switching grid matrices • Talkback systems • Master F 462 tape recorders • F 500 tape recorders • UPS 5000 sound mixing desks • UPS 6000 sound mixing consoles

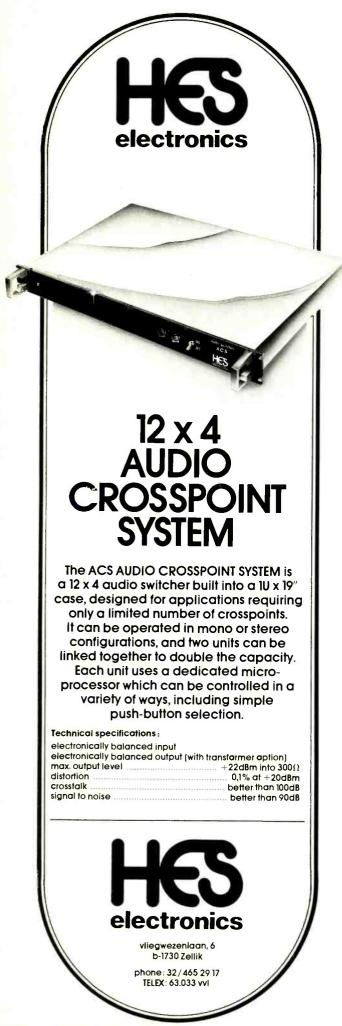
ENERTEC

Schlumberger

ENERTEC DEPARTEMENT AUDIO-PROFESSIONNEL *I* rue Nieuport B.P. 54 78140 Velizy-Villacoublay Cedex France TEL. (3) 946.96.50 TELEX ENERSON 697430 F LK. REPRESENTATIVES : CROW OF READING LTD. P.O. Box 36 - READING RG1 2NB - Benkshire - Tél (0734) E9.50.25 - Tx 847056

www.americanradiohistory.com

- 1412131







FROM THE LIGHT MONO-STEREO (SYNC) RECORDER SP8, THE PER-FECT MIXER AMI 48, TO THE POR-TABLE MULTI-STANDARD STUDIO TAPE RECORDER—TD88—(1/4''— 1/2''—perfo-film 16mm) all are distinguished by: MOBILITY—MUSICALITY BATTERY OPERATION MODULARITY—VERSATILITY



STL Offers The Most Complete Selection

Of Test Tapes Available Anywhere

If you are looking for precision test tapes, look no further, STL can serve all your needs with 2", 1", ½", ¼" and 150 mil tapes for frequency alignment, level set, azimuth set, flutter & speed test, sweep frequency tests and pink noise analysis. Available on reels, in cartridges or cassettes. Also available is the Standard Tape Manual and the Magnetic Tape Reproducer Calibrator.

Write or phone for fast delivery or free catalog.



ASONA fo

for Complete Cassette Production

ASONA offers a complete program of tape duplication and winding systems.

ASONA recording slaves are designed for cassette tape duplication with ASONA loop-bin master reproducers.

The plug-in interconnection capability enables the number of slaves to be easily varied according to job size.

Central bias generator in loop-bin, bias switch for chrome tape.

Robust construction, with a minimum of moving parts.

Low maintenance requirements, low personnel costs.

ASONA Twin Slave




The loop-bin/slave system employs neither compressed air nor vacuum. Completely self-contained; requires only one mains connection.

Economically priced.

We can tailor a cassette production system to your needs. Write or call for a proposal.

ASONA is manufactured in West Germany by AUVIS ASONA KG, Stollbergstraße 7, D-8000 Munich 22 Tel.: (0)89-225057, Telex: 522084 AUVIS D

THE GREAT EUROPEAN PARADE



will be on review this year from 9 to 14 june

Musical instruments, P.A. System, Hi-Fi sets, Equipment for discothèques, Recorded music, Broadcasting, Video systems, Television, Consumer electronics

june 9-14, 1983 milan fair

pavilions 16-17-18-19-20-21-26-41F-42

SIM-HI-FI-IVES General Secretariat: Via Domenichino, 11 - 20149 Milano (Italy) Tel. (02) 49.89.984 - Telex 313627 gexpo I



Entrances: Porta Meccanica (P.zza Amendola) Porta Edilizia (Viale Eginardo) Hours: 9 a.m. - 6 p.m. Open to the public on: June 9-10-11-12 Open to the trade onty: June 13-14 (no public admitted)

17th international exhibition of music, high fidelity, video and consumer electronics

news feature

APRS course for studio engineers

The UK has a world-wide reputation for the quality of service given by its studios, and for the technical standards in these studios. British audio engineers are spread around the world in much the same way as were the younger sons of inventive Empire-building Victorian families.

In view of today's UK engineers' international reputation it might seem unnecessarily carping to point out that Britain has woefully inadequate facilities for training new engineers for tomorrow. For a profession which combines a need for creativity, great sympathetic understanding of sound, and technical knowledge (particularly among those who specialise in maintenance rather than balance engineering) the lack of formal training courses in the UK strikes those in other technical professions as odd-bordering on lunatic.


Audio and video recording technology is now moving ahead too quickly for the old studio apprenticeship system to be fully adequate for much longer. This applies to both balance engineering and maintenance engineering. But while improved technology tends to make the balance engineer's work at the console easier, it makes the job of maintenance more complex. It is not an overstatement to say that in maintenance engineering a staffing crisis is looming (and may already have arrived).

The problem of training the audio engineers to cope with the audio/ video recording industry's demands in the future will have to be tackled by colleges and universities—because what is needed is properly-funded full-time courses, preferably within the national education system and probably as an adjunct to an electrical engineering degree or a music course such as Tonmeister.

But the problem of keeping today's engineers well-informed and fullycompetent is one which is annually tackled by the APRS. Unable to provide a full training course, for obvious practical reasons, the association offers the answer to the increasingly urgent question—'How does an audio engineer keep his (haphazardly acquired) knowledge up to date?'.

That answer takes the form of the APRS Engineer's Course, a refresher which is now in its 10th year. It is well-established, generally agreed to be excellently planned and put

32



across, and is the only course of its kind available here. All those factors should combine to create, by now, a massive demand for places from studios and manufacturers (at engineer and at management level, because management needs to know first hand the direction of technical development in order to re-equip wisely and to talk on equal terms with and international scale, is a vital part of this process. Attendance on the APRS refresher is possibly most valuable in providing the opportunity to do both; it seems generally agreed that the evening chat sessions in the bar are as valuable a part of the proceedings as the daytime lectures, seminars and hands-on sessions.

The mixture of students varies

"... the lack of formal training courses in the UK for studio engineers is odd ... bordering on lunatic."

clients and their own technical staff). It's a sad comment on the current economic situation that engineers cannot be spared to attend courses, and studios imagine that even the small fees of such a course as this cannot be justified in their budgets. It's an equally sad comment on general attitudes that the increasingly urgent need for technical expertise to keep pace with the state-of-the-art does not yet seem to have been fully grasped by the recording industry. Keeping pace with the thoughts of

fellow engineers, enjoying cross fertilisation of ideas on a personal from year to year, including broadcast, music studio, manufacturingand recently video-engineers; and from tape ops to managing directors. The mix is also international. Countries represented over the years have included Belgium, Brazil, Chile, Canada, Egypt, Finland, France, Germany, Holland, Italy, Iceland, Israel, India, Japan, Kenya, Malaysia, Malta, Norway, Nigeria, Portugal, Switzerland, Spain, Trinidad, and Zambia. And the total number of students to date has been 297. They have been predominantly male, but there is no male chauvinism

--women are welcome and do attend, as rarely as their rarity in the profession would predict.

Clive Green, who heads the APRS Education Sub-Committee, and who is chiefly responsible for the organisation of the refresher course (also the digital course and a possible future maintenance engineer's course), stresses: "We organise very good courses. The industry needs these courses, and we need more people to come to them.

"Generally, the reasons why the studio industry needs training for its engineers are the same as why any industry needs training. Ultimately it is a question of making money. The more time a studio can sell, the more money it will make. A good resident balance engineer helps to sell time, and to build relationships with regular clients. If equipment suffers breakdown and there is no sufficiently well-trained maintenance engineer on hand to cope quickly with repairs the amount of down time is increased and the possible income decreased.

"Balance engineers can to some extent be trained like creative artists; they can be apprenticed in studios and learn as they work with more experienced engineers. But they 34 ►

STUDIO SOUND, MAY 1983

Sony's PCM Fl Digital Audio Processor represents the world's first affordable digital recording system.

Simply connect the PCM F1 to any video cassette recorder and you will immediately benefit from Sony's advanced technical achievement: dynamic range of over 90dB, frequency response 10Hz-20,000Hz±0.5dB, harmonic distortion less than 0.005%, and immeasurable wow and flutter.

Ideally used with the SL Fl Betamax the system is not only very portable, but also offers: non-degradable copying, additional track for time code etc, and up to three and a quarter hours (on Betamax) recording/ playback time reducing tape costs to an all-time low.

Digital is an affordable reality now. Why not get involved sooner than later?

Callus and find out: HHB Hire and Sales, Unit F, New Crescent Works, Nicoll Road, London NW10 9AX. Telephone: 01-961 3295. Telex: 923393.

SONY FROM



new/ feature

APRS course for studio engineers



Martin Rushent explains the role of the producer

would obviously benefit from more formal training as well, and would certainly benefit from an APRS refresher once every few years.

"But the greatest need is for properly trained maintenance engineers. The maintenance engineering side of studio work demands much greater technical knowledge and practical experience. As head of my own equipment company, selling to studios, I always talk first to the technical man. In my travels I notice a marked difference in competence and understanding on the technical side.

The class of 1980 visits EMI

"The industry badly needs people with degrees in electrical engineering plus special training (if that were available, which it is not), plus training with specific equipment manufacturers. With digital equipment coming in now, and the *Compact Disc* which will require digital recording, there will be more and more instances of studios relying on manufacturers—not just for installation but also for lining up, and then for maintenance and repairs. This is not a good prospect."

The APRS course is held at Surrey University, in two lecture rooms in the teaching block. These are big rooms with easy access for movement of equipment in and out at road level. UK manufacturers are very generous in their loans of equipment for the course, so it is very well supplied with consoles, amps, speakers, tape machines, effects boxes, etc. The teaching block being quite isolated on the campus, the APRS sessions can be very loud, if necessary, without disturbing anyone else.

This year the course will include, for the first time, a special 'basics' refresher, on the first Friday afterdevelopments in acoustics, new pieces of equipment, new techniques.

One year the APRS students saw a prototype of a new piece of test equipment developed by Bruel & Kjaer to analyse the reverb in a room in real time. The following year B & K were able to lend a production model of the equipment. Also, for example, one of the earliest demonstrations of the *Compact Disc* was at an APRS course.

On last year's course there was a highly successful new variation of an old idea on show. Students found

'It's a sad comment . . . that studios imagine that the small fees of the course cannot be justified...'

noon. This is optional, being in the afternoon of the opening day, and 'gets right back to Ohm's Law' Clive Green promises.

Course entrants do not need to have been working for any specific length of time, nor have had any specific amount of experience. However, the students on any course will predominantly be engineers who have been sent by their employers, and they usually already have a good grasp of the subject. But there are also some self-employed (and unemployed) people who come at their own expense, one from as far away as Egypt last year.

Apart from studios and equipment manufacturers, various broadcast companies and authorities have supported the course well over the years.

The refresher is an opportunity for the APRS organisers and the lecturers to bring new ideas and new technology to engineers' notice—new themselves confronted with that ingenious precursor of the recording, the player piano. The originals used paper rolls, with playing power being provided first by foot and then by electric motors.

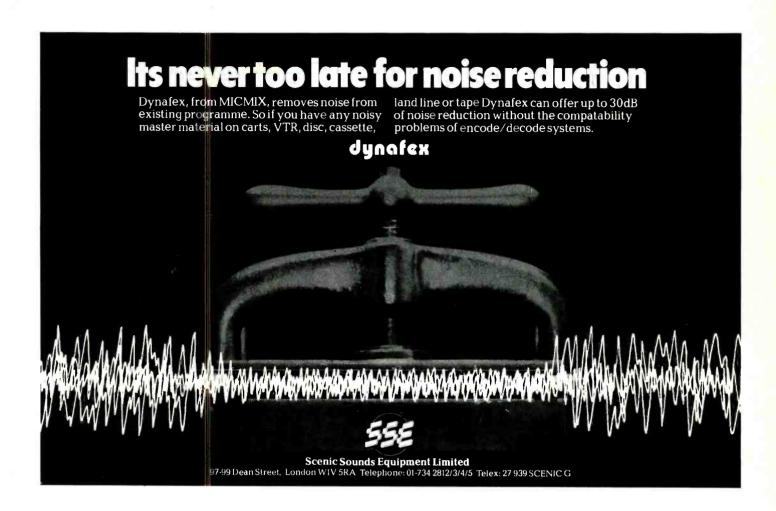
This new model was electronic. The hammers were worked by solenoids, and the piano roll is replaced by a floppy disk on which the musical information is stored. While the instrument gave everyone considerable pleasure there was more reason for its being there than aesthetic uplift all round. The instrument was part of an attempt to discover whether there is any discernible difference between digital and analogue recordings in the first generation (there being no argument that digital quality wins convincingly when there are several generations of recordings). The experiment demanded a consistent source of live sound. and a 'musically interesting' sound was wanted. Composer/arranger and co-owner of Lansdowne Studio Johnny Pearson played a tune and the piano played it back-as did the analogue tape recorder. There was no difference . . . and it had been proved in the most entertaining way possible.

Pearson, a veteran in the record business, announced that he had not attended the APRS course before, but intended to sign up again for 1983 immediately.

The courses have, over the years, remained general in content, with no particular area of interest, and no fixed pattern of requirements from the students. New lectures are added as the need arises—for example in 1981 a video post-production seminar was added to the programme because requests for it had been made.

This year's course will take place from Friday, September 9th to Friday 16th. Details may be obtained from E L Masek, APRS, 23 Chestnut Avenue, Chorleywood, Herts WD3 4HA, England. Tel: 0923772907. ■

34



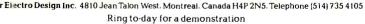
Looking for a Distortion Measurement System?

The Amber model 3501 is quite simply the highest performance, most featured, yet lowest cost audio distortion and noise measurement system available.

It offers state-of-the-art performance with THD measurements to below 0.0008% (-102dB), maximum output level to +30dBm and noise measurements to below --120dBm.

It has features like automatic operation, optional balanced input/output and powerful IMD measurement capability. It includes comprehensive noise weighting with four user changeable filters. Unique features like manual spectrum analysis and selectable bandwidth signal-to-noise measurements.

The 3501 is fast, easy to use and its light weight and small size make it very portable. It can even be battery powered. amber **





Scenic Sounds Equipment Limited 97-99 Dean Street, London WIV 5RA Telephone: 01-734 2812/3/4/5 Telex: 27 939 SCENIC G

Worldwide Export: Gotham Export Corporation. 741 Washington Street New York NY10014

new product,

Economical Autolocator

A new addition to the Applied Microsystems range of tape timing products is the *CM50 Autolocator*, which may be fitted to machines which have realtime counters, or, with the addition of a *Spin-Time* (see March 1983) to other recorders. The unit carries out normal autolocate functions such as cue search, memorise cue, and multiple play.

The control unit includes transport controls, locate, cue and modeswitching buttons, a numeric keypad and an LED display which indicates actual time, target time, cue number and other data. Nine cues may be memorised either by loading the desired time or on the fly. It is possible to enter relative times—for example, the command '+ 30 FIND' will roll the tape on 30 seconds. Cues

Frankfurt fair

This year's Frankfurt Musical Instrument Fair illustrated that the computer-based instrument has become completely accepted, not only by the pro- and semi-pro, but also by the musician in the street—the great buying public. You only had to look at the Casio stand to witness this.

There were many new variations on old themes to be seen on the literally hundreds of stands, but to qualify for adjectives such as 'revolutionary' and 'innovative' a new product has to be quite something these days.

One company stands out when it comes to pioneering new instrument techniques-Yamaha. We've discussed their GS and CE keyboards and the development of the FM system of voice generation in a past issue, but Yamaha have taken this technology a step further with 'Programmable Algorithm FM-Digital Synthesizers'. These manifest themselves in the form of the DX range of keyboards—the DX-I, $DX-\overline{7}$ and DX-9. All three models are polyphonic programmables and offer some extremely sophisticated control techniques.

Essentially the idea is to stack the FM equation generators into algorithms (the signal path) thus enabling the generator to act as a sound source or modifier. The result is an exceptionally fine-sounding signal output with the subtlety and expression that is typically Yamaha. The DX-1 is not as yet priced, but the DX-7 should be out at around £1,299 and the DX-9 about £899.

Those of you who, like me, fell in love with the CE-20 will be pleased to learn that there is a new CE machine —the CE-25. Whereas the 20 offered mostly monophonic presets, the new machine is equipped solely with polyphonic voicings, again utilising the FM technology. It is hoped that the CE-25 will be in the shops for less than $\pounds1,050$.

Also of interest is the fact that

)50. load f interest is the fact that will a

36 STUDIO SOUND, MAY 1983

may be assembled and played in any order.

A more upmarket model is also available, the CM55, in which the LEDs are replaced by a 5 in video monitor. This model allows the display of a wide range of data in addition to autolocate functions, such as track data and artist information, which may be dumped to a printer together with timings to form a recording log. The unit has 99 cue memories.

Timecode capability will be added



Yamaha are entering the home recording field with their MT-444-channel cassette deck. Also available is the MM-30 4/2 desk, MS-1020 W monitor systems and Yamaha's first free-standing rhythm unit—the MR-10.

Roland seem to have been content to follow in many areas of electronic music. True, they have evolved certain products-guitar synthesis, modular synths and signal processors, but their synth line although superbly engineered, hasn't been instrumental in pushing back the frontiers of R&D. Instead, Roland have brought us stunning products at realistic prices and consequently are the most successful electronic instrument company serving the UK. At Frankfurt they revealed a new division-Roland DG -to handle their range of musicoriented ancillary computer equipment, which was previously to have been marketed under the Amdek banner.

One of Roland's 'slow-burners' over the years has been the Micro-Composer. The MC-8 was released many years ago and was so ahead of its time that it sold only averagely. With the changes in the musical climate, the device has enjoyed increasing success-out came the MC-4 and MC-4B to satisfy demand; and now we see the MC-202 which, at £325, brings it within the reach of a greater number of people. It consists of an ultra-sophisticated dual channel sequencer with on-board voice module, and would be ideally matched to an SH-101 for the second voice. It will sync up to rhythm and tape machines, and is an ideal central control device for a small studio.

Roland also announced two new poly synths—the JP-6, a 6-voice polyphonic programmable version of the Jupiter 8, with 61-note keyboard (rrp £2,000); and the JX-3P, also a 'poly-prog' although a PG-200 programmer (£200) is required to load your own sounds. The JX-3P will sell for a remarkable £850—how do they do it? (see April 1983).

Other big news from Frankfurt concerns drum machines. They really do seem to represent the next big thing in the music world. In fact I'm not so sure about the 'next' because they really are happening now.

Emu Systems Inc are set to clean up with their Drumulator. They must take the wind out of Linn's sales (sic) with this machine which retails for a third of the price. Oberheim are obviously worried because they've introduced a low-cost version of their DMX machine—the DX—to fight off the Emu attack.

Many of you will have noticed that the Kit is doing big business, especially with the electronics bands working to a tight budget. Now comes the Kit II which is a complete system, utilising pads for real time playing but also with a sophisticated computer recording facility. A particularly intriguing aspect of the Kit II is that it can be linked to a Sinclair ZX-81 to enhance vastly its programming facilities. I think that this is the first instrument to take advantage of Clive Sinclair's economic miracle.

In brief

PPG had their new processor keyboard and sampling sounds system . CBS continue to do good business with the Chroma and can now supply Apple interface cards . . . Sequential Circuits Inc still haven't managed to deliver their Prophet-t8; however, they did have the Prophet-600 on show. This is a 6-voice version of the Prophet 5 styled along the lines of the Pro-One. It utilises the none-toopopular membrane switches for the programmer/arpeggiator/sequencer controls, but at £1,600 (or thereabouts) it is well worth a look. SCI now have Reverb, Flanger and Digital Delay modules for their Pro-fx system . . . Korg and Kawai both revealed similar types of new polyphonic programmables-the Poly61 (Korg) and the SX-210 (Kawai). Both sell for just under

to the system in the near future. Being a primarily software upgrade, no major mods will be required.

Applied Microsystems Limited, 60 Baker Street, Weybridge, Surrey KT13 8AL. Tel: (0932) 54778.

New Westlake monitor

Westlake Audio has announced the availability of a new portable reference monitor, the *BBSM-12*. Rated as 'medium powered', the driver complement consists of two 12 in LF units, a $6\frac{1}{2}$ in MF one and a $1\frac{1}{4}$ in dome tweeter. Crossover slopes are 24 dB/oct as used throughout the Westlake range of monitors. The *BBSM-12* is available in black or walnut finish.

Westlake Audio, 7265 Santa Monica Boulevard, Los Angeles, CA 90046. Tel: (213) 851-9800. Telex: 698645.

£1,000 and both utilise the incrementor control system which requires the player if he wishes to change a sound, to assign each parameter in turn, to a single control knob/switch; thus editing can be slow, but costs are kept down . . . Look out for a new monophonic from the Dutch company Synton, it's called the Syrinx and has a unique dual-resonant-peak VCF which gives it a most interesting array of timbres . . . Also on the monophonic front we saw the new OSCAR synth, which has been designed by Chris Hugget, the man responsible for the WASP . . . Simmons drums are so popular that it hurts, they've now sorted out the production problems re the stands and introduced a remarkably versatile (if rather ugly) computer sequencing system.

In a world in which standardisation seems to be a rare phenomenon, Roland and Sequential Circuits have joined forces to provide a new interface known as the MIDI buss. MIDI stands for Musical Instrument Digital Interface, and the hope is that other manufacturers will join forces with Roland and SCI and fit the DIN socket interface to their computerbased polysynths and amend the software accordingly. If they do we will soon find it possible to link up different makes of synthesisers and control devices, thus opening up the market considerably. With the MIDI bus a small manufacturer of sequencers (say) could sell his product to owners of all makes of instrument. Unfortunately, though, some companies aren't too enthusiastic about the buss and consider it to be incapable of meeting future requirements for data communication between instrument and controller. We shall be hearing more about this system—of that I'm sure.

The Frankfurt Show is a monster, this year's was the largest yet—what a pity we can't organise a show on this scale in the UK. Fifteen years ago we led the world in musical instruments, now . . . David Crombie 38 D



When it comes to Price/Performance, MXR Equalizers are more equal than others.

The balance between the dollars you invest versus the quality you get is what you should weigh into your decision when choosing an equalizer. That's why many leading recording and broadcast engineers, sound contractors and sound reinforcement companies have made MXR the industry standard for world-class performance at sensible prices.

There is an MXR Equalizer designed to fit your needs. Each one offers a quiet, professional way to eliminate feedback, tune a room, alter the frequency response of

monitors or program material, or accomplish any critical

application calling for graphic equalization. MXR now offers three professional models—the 170 Dual Octave EQ (10 band), the 171 Dual 2/3 Octave EQ (15 band) and the 172 1/3 Octave EQ (31 band). All feature center-detent controls, a lo-cut filter and signal present and Power LEDs.

The MXR Professional Graphic Equalizers. Helping you to make the equitable decision.

MXR Innovations, (Europe) 1 Wallace Way, Hitchin, Herts. SG40SE England phone 0462 31513, Tlx 826967



new products

The Tube

One of the most interesting microphones of recent years has to be *The Tube*, recently announced by AKG Vienna. While being very careful not to suggest that this mic is the 'way ahead' or a 'white hot technomiracle' AKG have introduced a valve mic, the first that they have built for many years.

The reasoning behind this mic can be easily seen. For some years now valve mics have been changing hands for vast sums and the aura surrounding certain models is immense. With this fact in mind, and that to their knowledge there is no manufacturer of similar mics in production, they decided to design a valve mic but using modern components and techniques. The heart of The Tube is a 6072 double triode. Early prototypes followed the method used in the past of utilising one side of the 6072 triode only. Field trials suggested that modern engineers were accustomed to rather more sensitive mics than this and so the design was altered to incorporate the other half of the

Portable Mixer

The SELA δF portable mixer is a new unit from Audio Services Corporation, North Hollywood, California. It features six mic inputs, four line ins and three outputs plus foldback send. All the inputs are assignable to any or all of the four outputs and four extra mic inputs may be added.

The mic inputs feature 3-band EQ with parametric midrange plus HPF, the inputs being electronically balanced with phantom power, 'T' power and phase reverse facilities. Penny & Giles faders are used, and each channel has PFL capability.

The three line outputs have variable threshold limiters and patch points and there is a built-in oscillator which may be routed to any of the outputs, with two separate level setings. The slate mic adds a 33 Hz slate tone and is assignable to all outputs. Five monitor outputs allow separate headphone feeds which may pick up any of the outputs independently.

The mixer may be powered by internal 'D' batteries for 20 hours or by an external 18-35 VDC source. Overall noise is less than 2 dB and the response is quoted as 60 Hz to 30 kHz ± 0.1 dB. THD is given as less than 0.01%.

Audio Services Corporation, 4210 Lankershim Boulevard, North Hollywood, CA 91602. Phone: (213) 980-9891.

Sound restoration unit

The Owl 1 is a new product from Conductart/Owl in New York, designed to provide capabilities for the correct replay of all mono recordings regardless of age, and also to offer a useful range of filtering. Controls on the unit allow selection

of a number of source inputs-a

triode. To this end there is an internal switch that allows the user to select the required operation. This addition gives an increase in level of about 10 dB. Due to the non-linear amplification characteristics of valves, this will also change the sound. The Tube has its own power supply unit (48 V phantom powering not being applicable) that also incorporates 2-position bass cut and remote control of the polar pattern in 9 steps from omni through cardioid to figure of eight.

THE AUSS TUBE

Mode switch allows the monitoring of left-only, right-only and mono, plus 'vertical' (hill and dale); turnover selects the bass emphasis, RIAA or non-RIAA (including a 0 Hz setting for acoustic 78s); rolloff selects treble pre-emphasis correction and includes settings for no preemphasis (78s), late 78s with a little HF pre-emph, early LPs with 'excessive' pre-emphasis, as well as RIAA. In addition there are adjustable HPF and LPF controls.

The unit accepts magnetic cartridge and line-level inputs.

Conductart/Owl, PO Box 616,

Ansonia Station, New York, NY 10023. Phone: (212) 580-2881.

Korg SDD-3000 digital delay

The SDD-3000 digital delay from Korg appears to be the start of a move into more studio oriented products. It is a standard 19in rack mounting design and claims a 20 Hz to 17k Hz frequency response at all delay settings up to the maximum delay time of 1023 ms which is possible without the use of extender modules.

Input and output connectors are at both front and rear and the unit

The Owl 1



adiohistory com

Inclusive in the price is a robust flight case, wind shield, shock mount and all the necessary cables. The mic is finished in a special brown nonreflective 'leather-like' enamel with brass trim and engraving.

AKG have made it quite clear that in terms of the specification it does not really compete with the best of current mics but have decided that in this case the sound is the important factor and the precise specification is only by-the-way. While a point of view with much to recommend it, this is not a step to change the shape of the recording industry as *The Tube* will be available in a limited edition and will also have a fairly high price tag, although probably less than the going rate for secondhand valve mics.

AKG GmbH, Brunhildengasse 1, A-1150 Wien, Austria. Tel: (43222) 9565170.

UK: AKG Acoustics Ltd, 191 The Vale, London W3 7QS. Tel: 01-749 2042.

USA: AKG Acoustics Inc, 77 Selleck Street, Stamford, CT 06902. Tel: (203) 348-2121.

has a 'true stereo' capability. Other features include delay bypass and hold switching, regeneration section with phase reverse and 4 high and 4 low filter positions on the feedback loop, final output phase reverse, square and triangle waveforms in modulation section with random and internal or external envelope control of the VCO, 3-position input and output attenuators, digital display of selected delay, most functions are programmable for quick changing between effects and the selected program is also displayed on the numerical readout.

UK: Rose-Morris & Co Ltd, 32-34 Gordon House Road, London NW5 1NE. Phone: 01-267 5151.

USA: Unicord, 89 Frost Street, Westbury, NY 11590. Phone: (516) 333-9100.

ACES equipment

AC Electronic Services of Shropshire produce a wide range of costeffective studio and live-sound equipment, all of which are detailed in their price list and brochures received recently. The range includes a number of crossovers, graphic EQ units and other ancillary equipment; a wide selection of power amps offering from 150 to 480 W per channel; a range of PA and studio consoles including units for 4, 8, 16 and 24-track applications (the top of the range being a 24-track in-line console with patch bay at £3,800the ACML24/24), and a range of tape recorders which includes 16track 2 in, 24-track 2 in, and stereo 1/2 in machines. Full details of the equipment available may be obtained from AC Electronic Services, Broad Oak, Albrighton, near Shrewsbury, Shropshire SY4 3AG. Phone: (0939) 290 574.

The funny-looking mike that's taken very seriously.

The PZM with its flat back plate, is as unconventional as it looks. Its revolutionary design eliminates phaseinduced interference and provides a significant improvement in signal quality.

Indeed the PZM represents the most important advance in microphone technology of the last fifty years.

But why take our word for it? The PZM has won the utmost respect from sound engineers all over the world.

0

In a recent issue, Studio Sound examined the applications of the PZM in contemporary recording, and its conclusions are a glowing endorsement of all we've claimed for this remarkable microphone.

Top engineers were interviewed and confirmed that the PZM provided an undistorted output, free from comb-filtering.

They found that it gave a 180° pickup with no off-axis problems and that it was ideal for reproducing anything from ambience to a grand piano.

> They spoke of its extraordinary reach and clarity, of the way in which it simplified the business of mikingup and how its low profile made it ideal in hidden applications such as theatre and television.

All in all, the experts are deeply impressed by the PZM and already regard it as an indispensable tool in the creation of a transparently natural sound, free from non-linear characteristics, both on stage and in the studio.

For details of available models, including the new 3LV tie clip microphone, prices and suggest-

ions for further applications of the PZM microphone, just telephone Mike Silverston on 01-961 3295.



HHB Hire and Sales, Unit F, New Crescent Works, Nicoll Rd, London NW10 9AX. Tel: 01-961 3295. Telex: 923393.

AUSTRIA: HI FI STEREO CENTER KAIN SALZBURG 37701. BELGIUM/FRANCE: GENERAL TRADING LUXEMBOURG 471548. DENMARK. TEAM SOUND APS GRAESTED 02.292522. GERMANY. AUDIO VERTRIEB PETER STRÜVEN GmbH HAMBURG 5245151 FINLAND: STUDIOTEC KY HELSINKI 80-556252. HOLLAND: IEMKE ROOS IMPORT BV AMSTERDAM 972121. ITALY: AUDIST SRL MILANO 8394728. SPAIN: MABEL SDAD. ANMA. BARCELONA 3517011. SWEDEN: ELA-LIJUD AB SUNDBYBERG 08-994422 SWITZERLAND: MUSICA AG ZURICH 2524352. Microphones



S KY is a group whose very existence relies on achieving a successful blend of acoustic and electric instruments. As they all have very different musical backgrounds, there is a wide range of influences in their music. This also means they have to achieve what is at times a delicate balance of musical values and criteria. After many years as a top classical virtuoso

THE group's chief sound engineer, Andrew Jones, has been with the group since their first tour. So how different is it for him working as sound engineer with Sky, a purely instrumental band?

"With an instrumental band, you are not masking the sound with a vocalist so therefore the quality of the sound on every instrument has to be that much better. So the approach is to go for more expensive microphones, using condensers when you normally wouldn't on the road. The DI boxes are all active instead of passive, so we don't get problems like saturation in the transformers and things like that. The approach is, in that way, more radical. With bands that have vocals, you tend to go for a certain quality which would be good enough.

"We can use a smaller system because we don't need the headroom for a vocalist over the top. We can use the whole system for the instrumentation which is why it can be small but loud."

At the other end of the scale the music can, at times, be very quiet indeed. During quiet sections such as guitarist, John Williams requires a far greater use of dynamics than is the norm with rock bands. Yet Sky's music employs many rock elements. Though also a classical guitarist, the major part of Kevin Peek's guitarlstic input to the group is most definitely rock. The same can be said of bassist Herbie Flowers though his abilities to play virtually any type of music are legendary. Both percussion-

Tristan's marimba feature, you could hear the proverbial pin drop. Andrew went on to explain the way in which he uses the gain structure in the system.

"You don't run the amps full out because you'd just amplify the hiss in the desk. We can drive the desk a little harder because, once again, we don't need the headroom. And we can turn the amps right down to a third power which is something you'd never be able to do with vocals, because you'd need a lot of headroom on the desk and need to get the amps turned up so you can do it. So the approach to how you use gain is different as well."

In fact, much of Sky's way of working on stage is closer to a recording studio approach.

Andrew continued: "I do go to the studio when they are recording and pick up on ideas. I talk to Tony Clark (co-producer of Sky's albums) about what to do on certain things. The whole live album was made easier because I've taken the studio approach on the road, everything was worked out in advance."

The live album was recorded with the AAV-Australia mobile. The only

ist Tristan Fry and keyboards man Steve Gray bring a wide range of musical expression to Sky.

With the exception of Tristan, they all play electric and acoustic instruments, and all are very discerning when it comes to amplification and recording of their music. As a result, there is a continuous dialogue between the group, their on-the-road sound crew headed by tour manager Andy Peacock and

differences between the equipment used for the live recordings and British tour was that Neumann mics were used on the piano in addition to a C-Ducer transducer, Neumanns were used on the marimba and an extra mic was used on the snare.

On the subject of the Malcolm Hill sound system, let's hear more about the very low levels of background noise they have been able to achieve.

"The real noise comes off the stage amplification, Kevin's amps and effects. But there's virtually no noise at all from the system.

"Malcolm's worked really hard on the EQ, there are no phase problems between the bands. There are not many selection switches. The desk has eight bands of EQ so you can cut or boost virtually anything you want. It gives you much more versatility than a 4-way parametric or something like that. It makes lifte a lot easier; obviously it takes a little bit longer to set up because you've got more of a choice but it certainly works well. So Malcolm's really come up with the goods this time."

The Hill J-2 Series mixing console is one of the key elements in the chief sound engineer Andrew Jones, the group's co-record producers Tony Clark and Haydn Bendall, and Małcolm Hill who designs, builds and supplies their touring sound systems.

The group, producers and sound crew worked together for two weeks at Abbey Road rehearsing for the group's *Sky Five Live* album, before the recording was made during a tour of Australia using the AAV-

success of the sound system.

"This desk seems to be the Rolls Royce so far but another one's in the pipeline already. We get the newest desk he's got every time we go out on tour."

Giving Sky his latest equipment to work with obviously provides advantages for both parties. Malcolm Hill gets a chance to check out the practicabilities of his designs while Sky get the best quality of equipment he can offer. And once again, the band's use of dynamic range gives Malcolm a chance to hear his equipment being stretched in ways that it wouldn't be with his rock band users such as AC/DC. If the desk is quiet enough for Sky, it will certainly be quiet enough for AC/DC or Saxon.

The System

Though the M3 was originally designed very much to meet Sky's requirement for a high fidelity type of system, it is now used in all new Hill sound systems at the top end of the scale. Broadly speaking, previously the company had been making three types of systems. One type of system intended to meet the requirements of





Australia Pty Ltd mobile. They are now seriously considering recording all future material live because they were so pleased with the sound of the acoustic instruments-acoustic guitars, harpsichord, grand piano and double bass-when making use

Ralph Denyer

of natural acoustics. Sky's music covers a wide dynamic range in terms of sound levels which is more akin to that employed by a classical

orchestra than a rock band. Whereas the monitor sound level on stage with most bands using the kind of amplification the group does is quite high, Sky keep theirs relatively low. To achieve this, Kevin's guitar amps are situated underneath the drum riser with the speakers heavily muted. Also perspex screens are placed around the drum kit. This is all done partly to give separation because of the

acoustic instruments, but also because John doesn't like a high sound level on stage. Initially, as any rock guitarist would know, this made life extremely difficult for Kevin as he was not able to play at the volume required to produce an overdriven valve amp sound.

But together they worked on the problem and by means of their current stage set-up, achieve a solution acceptable to

transport the entire rig in one trailer when usually a system with that kind of power handling capacity would require three vehicles. Continuing on the standard modular unit concept. all the cabinets incorporate a steel flying system. This does away withhaving two types of cabinet or separate hardware to fly sections of a rig.

Acoustic guitar

Moving on to the question of the sound of individual instruments, John Williams explained his requirements for his acoustic guitar in Sky.

"Well, I start from the idealwhich is obviously impossible but is the right aim to have-which is a completely faithful acoustic Spanish (or classical) guitar sound at unlimited volume with no intentional distortion.'

The Spanish guitar produces a wide range of sounds with a strident bass, harmonically rich middle tones and a clear, sparkling treble. The traditional Spanish guitar sound is of course purely acoustic and it is a relatively quiet instrument. Because of the variety of tonal character

all. So John didn't leave the group, Kevin met the challenge and now plays with a degree of control that most guitarists should envy. Indeed, solving the problem added to the individuality of his playing.

During Sky's British tour in February, members of the band, sound crew and Malcolm Hill were asked about various aspects of the group's approach to live sound and recording.

within the instrument, when it is amplified problems are frequently encountered.

John's diverging musical activities, including solo concert performances. digital recording and working with Sky, have resulted in a keen interest in the questions of reproduction and amplification of the sound of the classical guitar. For his solo classical performances apart from Sky he uses light amplification, as the situation demands. His purely acoustic Greg Smallman classical guitar is miked up and he places two cabinets-similar to the monitors used with Sky-to face at an angle across the stage so that no one in the audience gets the direct sound from them. As a general rule he finds that the preponderance of harmonic overtones in the middle of the guitar's register frequently becomes over-accentuated in concert halls. To combat this he reduces the effect by an EQ cut at around 400 to 500 Hz. The third G string has a fundamental of 196 Hz and its first harmonic is at 392 Hz. The second B string has a fundamental of 246.9 Hz and a first harmonic of 493.8 Hz. So the 400 to 500 Hz cut makes sense.

high volume rock bands including AC/DC, one for Gary Numan and similar acts, and then one for Sky. They all make different demands on a sound system, so the drivers have to offer high sound quality, versatility and be robust.

Malcolm says: "Our attitude was that our job was to reproduce-as accurately as possible-what the artist was putting in at the other end so that it didn't matter what type of act you were dealing with, it should be possible to design a cabinet which would reproduce the heaviest rock and roll to the lightest classical music and we've got about 95% there.'

Much development has gone into the M3 cabinet, distinct in its design in that one cabinet houses all the drivers covering the bass, mid and high frequencies. Also the bass drivers are 12 in units whereas most large concert systems currentiy employ bass bins using 15 in units. Each cabinet is rated at a power handling capacity of 1 kW by means of three ATC 12 in long coil high excursion drivers to handle bass end, two Tannoy 10 in ferro-cooled dualconcentric drivers for mid-range and

a Malcolm Hill designed dispersive flare glass fibre horn on a 1 in Renkus-Heinz throat. The bass driver section is heavily ported and the two Tannov drivers set at an angle on either side of the horn. An interesting design feature involves crossing over from the horn into the high frequency tweeter in the Tannoy speakers. (The horn is a custom item designed to meet Sky's specific demands. Normally, a 2 in Renkus-Heinz throat is used in a similar horn.) More of the details of the speaker configuration and cabinet design will be covered later.

In terms of practical considerations, the cabinet has quite a lot to offer. The systems work on a simple modular basis. Each cabinet is driven by its own individual tri-amplifier and connected by one multicore connection. Andrew Jones told us that the actual wiring up of the Sky system takes literally 10 minutes after everything has been put in place.

The cabinets are relatively compact and pack together well for transportation purposes. On their last USA tour, AC/DC used a massive 80 kW Hill system. They were able to

SKY LIVE

He then uses a boost at around 10 kHz to bring out the percussive elements of the sound of each note, including the nail striking the string as well as many of the characteristic sounds that make a guitar sound like a guitar. Following these basic guidelines, John achieves an amplified sound that he can live with.

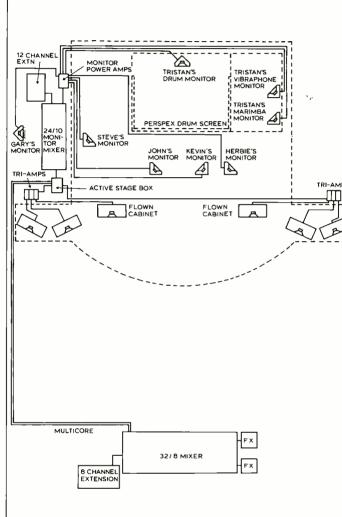
His experience on the classical concert platform and with Sky (until recently playing an Ovation *Classic* model with a piezoelectric-type transducer built into the bridge of the instrument plus a built-in preamp) has made him well aware of the problems involved when trying to produce a true Spanish guitar sound through amplification.

John says, "Sky would not have existed without Ovation Guitars," but he now plays a Takamine *Hirade E9* classical model guitar about which he is ecstatic. The instrument is fitted with a piezoelectric transducer and preamp arrangement which is the same as that of the Ovation in principle. However, apart from the fact that it has a florentine cutaway, it is constructed on traditional lines.

During the time in which he was playing an Ovation with Sky, John was constantly trying to improve the quality of the amplified sound. This he did mainly by using an MXR graphic equaliser on stage and the EQ on the sound system desk.

The change to the Takamine came when, during the time they spent working on the material for the Sky Five Live album at Abbey Road, John was experimenting, trying to get a particular effect for a piece called The Animals. He couldn't get the sound he wanted from the Ovation. He tried out the Takamine he now plays and was so impressed he bought it on the spot. The guitar turned out to be ideal for his requirements. He now just has to plug directly into the mixing console via an active stage box. In fact Andrew Jones said that if there is anything amiss with John's sound at the soundcheck for a live gig, he immediately knows that something is not quite right in his lining up of the sound system to the acoustics of the hall.

By the end of the February British tour, they were just boosting around 200 to 250 Hz to compensate for the slightly light bass. The bottom E string fundamental is 82.4 Hz with a first harmonic of 164.8 Hz while the fifth A string fundamental is 110 Hz with a first harmonic of 220 Hz. John



Hill Audio Sound System Sky at the Hammersmith Odeon

J2 Series mixing console 32/8 used in conjunction with 8-channel extension console

Six TX 1000 tri-amplifiers, each powering one M3 full range 1000 W cabinet (two M3 cabinets were flown at balcony level)

Sound processing equipment:

Four White 27-band graphic equalisers, one on each side of sound system, one on piano bottom end, one on harpsichord Four ADR *Compex* compressor/limiters for bass drum, snare

top, double bass and electric bass guitar

One Lexicon *Prime Time* digital delay line One Lexicon 224 digital reverberation unit

One Eventide Harmonizer

(Number of amps and cabinets varies with size of venue)

Monitor system:

J2 Series monitor mixing console 24/10 used in conjunction with 8-channel extension console

Four DX 701 dual channel amplifiers, each channel powering one of eight monitors of various designs, custom made for Sky adjusts the active tone control on the guitar itself to take off a bit of top and that is it.

"So what you do by boosting the first harmonic is you add a little bit to the overtone warmth to the sound but you don't muddy it up by boosting the fundamental. The Takamine compared to the classical Ovation is a little bit light in the bass, which can be an extremely useful thing to have. Its sixth string is a little light whereas the Ovations are notorious for having quite a woofy sort of bass resonance.

"The Takamine is a very good straightforward acoustic guitar; there's *life* in the sound. From my point of view, the Takamine is an enormous advance.

"We find that it's got all the warmth and harmonic content in the mid-range and it really *speaks*. Andrew says it's like a veil being lifted.

"To cover the general approach, I'd rather attempt the sound I want for the guitar within Sky on exactly the same principles as I do for a classical solo performance using a microphone. A lot of the acoustical problems are the same. The Takamine shows that you can successfully combine the natural ingredients of an acoustic sound which means overtones and harmonics. Those things which make a guitar sound like a guitar, sound like the *magic* of the guitar if you like.

"I think the main reason for them achieving this is they've made the guitar on absolutely traditional Spanish guitar lines. It's got a straightforward spruce top which is reasonably flexible, if you put your thumbs on it you can move it.

"It is the top of the guitar—as we all know—which produces 100% of the vibration. The fact that it is a proper Spanish guitar top means that crystal pickups are actually picking up wood movement as well as string vibrations through the bridge. Each harmonic the string sends is blended by the top of the guitar. If the top is not moving freely, it cannot integrate all those many harmonics and overtones."

This feature continues in next month's *Studio Sound* and covers various aspects of recording live, live performance, the combined use of acoustic, electric and electronic instruments, the main sound system and the monitoring system.

How to get the most mile ge out of

Best assured. If anything goes

Rest assured. If anything goes wrong with your Amcron power amplifier within three years of purchase, we'll fix it or replace it. But the odds are it'll continue to function sweetly and smoothly into the twenty-first century without so much as a hitch or a hiccup. And our warranty will be ancient history.

For, over the years, Amcron has earned a reputation for peerless engineering. Each of a range of professional power amplifiers represents a nearperfect synthesis of reliability and sonic precision, whether it was conceived for use in sound reinforcement, the studio, the theatre, in broadcast, or any of a host of industrial applications.

The D75, for instance, sets an impeccable standard at the lower output end of the range, with its 50 watts per channel into eight ohms, balanced and unbalanced inputs, front panel controls and patent Amcron IOC indicators.

The high-powered PSA2 is the acknowledged first choice for critical applications in studio monitoring and sound reinforcement, with its highpower output, fast slewing rate and sophisticated design.

Together, the Series II DI50A and DC300A represent the standard against which all general-purpose power amplifiers must be measured in terms of sound quality, versatility and sheer cost-effectiveness.

And new developments like the PS200 and PS400 with their Multi-Mode Circuitry[™] are dramatic testimony to Amcron's continuing ability to turn radical new technology into rugged and practical hardware.

For further information on the worldrenowned range of Amcron power amplifiers, just give Ian Jones a call on 01-961 3295.



HHB Hire and Sales, Unit F. New Crescent Works, Nicoll Road, London NW10 9AX. Tel: 01-961 3295. Telex: 923393.

AUSTRIA HI-FI STEREO CENTER KAIN SALZBURG 37701 BELGIUM/FRANCE GENERAL TRADING LUXEMBOURG 471548 DENMARK TEAM SOUND APS GRAESTED 02 292522 GERMANY AUDIO VERTRIEB PETER STRUVEN GMDH HAMBURG 5245151. FINLAND STUDIOTEC KY HELSINKI 80 556252 HOLLAND IEMKE ROOS IMPORT BV AMSTERDAM 972121 ITALY AUDIST SRL MILANO 8394728 SPAIN. MABEL SDAD ANMA BARCELONA 3517011 SWEDEN ELA LJUD AB SUNDBYBERG 08 984422 SWITZERLAND MUSICA AG ZURICH 2524952


The **Rolling Stones** Mobile

Ralph Denyer

URING the 12 years that the to well-known studios. The Stones do been operational, it has been consistently regarded as one of the top units of its type alongside those affiliated When not working, the vehicle lives

Rolling Stones' mobile has not have their own permanently located studio, so the mobile is booked through their London office.

Pic: Ralph Denyer



in Shepperton where its handlerrecording engineer Mick McKennafeeds, maintains, modifies and generally cares for the mighty mover, occasionally even teaching it to do new tricks. Mick engineers many of the mobile's sessions, as he has for the past 10 years.

The exterior of the unit is finished in genuine USA military matt camouflage green-and-brown colours with only a single small version of the Stones' logo giving any clue to the vehicle's purpose or famous owners. In fact the mobile's mysterious outward appearance gives it something of the ominousness of the truck in Spielberg's film Duel.

The original BMC Laird chassis, having clocked up some 160,000 miles, has recently been replaced by a new DAF 1600 Turbo unit with Air Ride suspension to protect the recording equipment from a bumpy ride over the UK's ever worsening road surfaces during transit. The mobile is air-conditioned and was blissfully warm inside during the afternoon in February when Mick showed us around.

being a rich group's plaything or tax write-off can be discounted. Though Mick is always more than happy when the word comes through to hit the road with the 'Guvnors' as he calls them, he quickly points out that The Mobile Studio Limited is primarily a business. The list of clients who have used the mobile is close to awesome and substantially backs up Mick's statement. They include Abba, Queen, The Who, Deep Purple, Led Zeppelin, Fleetwood Mac, AC/DC, Whitesnake, Ted Nugent and Motorhead. Also video, film and broadcast work fills a considerable part of the bookings diary, something Mick is keen to encourage in order to compensate for reductions in the amount of live albums being recorded of late.

The original acoustical design

work was carried out by the late Sandy Brown. Past users of the mobile should note that recently Mick has been at work in the ceiling. with "vast amounts of mineral wool and the like" with the result that the "somewhat messy bass end when monitoring" has been cleaned up considerably, allowing more accurate monitoring. Generally speaking, the interior of the mobile is attractive and comfortable with a surprising amount of space to move around in. This is partly due to the layout of the equipment which is positioned so that one engineer can operate everything if necessary. Interior dimensions are approximately 8 \times 22 ft with 9 ft headroom.

Dick Swettenham of Helios designed the 32-in 24-out mixing console, still in use after 12 years. Mick says they do get a certain amount of flak about its age, particularly from musical acts conditioned to being lured into studios by stateof-the-art technology, unaware that many engineers are quite happy to work on an early but well maintained Helios, partly because the EQ Any thoughts of the Stones mobile facilities remain highly rated. Also the console has been modified considerably over the years. Ten years of mobile recording have taught Mick that flexibility is a key word. As and when he encounters a new demand, he responds by making sure that the next time the throw of a switch or some painless patching in will do the trick. The cumulative effect of this is that the mobile is able to meet a variety of requirements for a wide range of synchronisation modes, split feeds, video and such. "My approach," says Mick, "is

that if you can get the basic sound you want with mics, you shouldn't have to spend all your time messing around with EO.

"That's an approach, my approach. The fact that the board does provide a very clean sound and 46 🕨



neither in-lin Angela can t

ears of expe onsole design an your mon Angela is de

AMEK "ANGELA"

AMEK SYSTEMS & CONT ISLINGTON MILL, JAMES SALFORD M3 5HW, ENGL (061) 834 6747 TELEX: 66

355





the fact that we very rarely go over 32 channels really puts me in the direction to keep this desk."

The feeling is that although a new desk could provide more channels as well as facilities such as parametric EQ, overall such a unit might not be as suited to the work as the Helios.

Mick continued: "In those situations when we've got more inputs than we've got input channels, we can run out up to 72 mic lines from the cable drums at the back of the truck.

"I've tried to work it out so that everything is flexible. So you could wind up with three different places having 20 inputs and another 12 with two of those groups of 20 or some similar set up. And we can then very quickly put another mixer in the mobile. All those lines actually appear at the Helios desk. So we just run out a couple of connections to patch in the additional mixer and Bob's your uncle."

The mobile has its own custom active splitter boxes with built-in monitoring, talkback and the like, that accept up to 10 inputs per box. This modular approach—which has grown out of *in situ* experience—is largely intended simply to make setting up quicker and easier. At the extreme, it allows the mobile to shuttle between completely separate locations which are ready and wired for sound.

There are two 3M 24-track recorders with 14 in spools, one 3M 2-track, two Revoxes and two 3-head cassette recorders. One Revox is usually consigned to the echo system. The Sony CCTV colour video system has

a *U-matic* recorder which can be used in conjunction with a Sony PCM digital encoder when required, with the latter being hired.

On the subject of linking recorders together, Mick explained some of the many permutations possible with the Audio Kinetics Q-Lock 310: "All the machines can be linked so we can work 46-track, or link the stereo machine and one of the 24-tracks, or whatever combination is required. To give you an idea, with the U-matic running as the master with pictures and timecode, we could mix 46-track.

"We could lock one 24-track machine to the *U-matic* and then dub across to the other 24-track, say for instance, our.mix tracks, two or three audience tracks and timecodes so that our mix tracks were on the other 24track. Then we could instantly play all that back with the pictures without any further plugging or messing about."

The sound processing rack houses two Pye limiters, two Universal Audio UA 1176 limiter compressors, two Audio & Design limiters and two compressors/limiters, Bel flanger, MXR phaser, two Roger Mayer noise gates, two Kepex noise gates, Orban Parasound parametric equaliser, vintage valve Pultec programme equaliser, and an Eventide H910 Harmonizer. Reverberation and echo is provided by a Lexicon digital reverb unit, Lexicon digital delay unit and two Master Room spring reverb units.

The mobile has a complete Dolby noise reduction system and a wide range of active and passive DI boxes. Virtually everything which is not screwed down is kept in stow boxes which can be quickly removed from the vehicle for setting up to leave it clear for clients as quickly as possible.

The main monitors consist of Tannoy Super Red speakers fitted in the Altec cabinets which originally housed their own speakers. They are powered by Cerwin Vega amplification and though EQ is available, it is not now used following the recent adjustments to acoustics. There are Auratones and the console's built-in talkback can be used as reference 'grot speakers', as Mick calls them. Also the Sony TV can be used for further mono reference monitoring.

The mobile currently carries a selection of over 100 microphones, including Neumann, Beyer, Sennheiser and Electro-Voice models. The Stones, as a group, have endorsed Shure microphones for many years, so not surprisingly the mobile carries a large number of them.

"We do use a lot of Shure mics but I think to great advantage. There are a lot of their mics I tend to use for fairly specific things. I've got good tom mics, good overhead mics. And there are certain Shure models-like the SM 7-if we only had SM 7 mics it wouldn't be the end of the world because you can actually use them on anything and it will sound OK. They're a bit directional for vocals but you could get away with it if you had to. Actually, the SM 7 is a great bass mic, that's the particular function I use it for." A hundred mics is a lot for anywhere, even a London studio.





KANGAROD" Nagra Pack

Get more from your Nagra recorder with a Kangaroo^{7M} Nagra Pack. Designed and built with the same care as our Kangaroo^{7M} Video Pack for video cassette recorders, the Nagra Pack provides the ultimate in a convenient, lightweight operational way to carry a Nagra tape recorder.

- Detachable pockets hold tapes, batteries, cables and clapperboard; Comes complete with heavy-duty, padded shoulder strap, cable organisers and
- more Made with care from the finest foam, cloth and metal materials for quality and long life.

WE SET THE STANDARD

In addition to the Kangaroo[™] Nagra Fack, our quality products for users of video equipment now includes:

Kangaroo™ Semi-tough Camera Case, an aluminium-reinforced padded case for carrying video cameras; Kangaroo™ Video Pack, a convenient, lightweight operational way to carry a

video cassette recorder and extra tapes, microphones and batteries; Gripper™ Strap, a padded heavy-duty shoulder strap that won't slide off nylon jackets or other slippery material



KVP Limited, 197 High Street, Egham, Surrey TW209ED, England Tel. (0784) 31846: Telex 923239 NOMOB G



Call us now for more information.



CONNECTORS by NEUTRIK 🕅

Distribution Nationwide

Sole Agent UK

Eardley Electronics Ltd.

Eardley House, 182-184 Campden Hill Road, Kensington, London W8 7AS. Telephone: 01-221 0606 Telex: 23894

Studiofile:1

Alpha Audio, Virginia

Richmond, Virginia—although it was once the capital of the Confederate States of America, and is today the capital of the state of Virginia—is only the third largest city in the state, and despite its colourful history, is hardly the sort of place one would expect to find a thriving recording industry. Nonetheless, Alpha Audio, a world-class multi-room studio, and the numerous subsidiaries that fill its three-storey downtown headquarters, are doing very well.

Founded in 1970 as Virginia's first 16-track house, Alpha now boasts an automated 24-track room (the only one within 100 miles), a separate 8and 16-track 'demo' studio slated for upgrading to 24-track, another 1/2 in 8-track room, a complete reel-to-reel and cassette duplicating facility, a multiple two-track voice-over and advertising production studio, a music production company (Candyapple Productions), a professional products division that does installation and custom design work as well as handling nearly 50 lines from AKG to X-Edit, and an in-house talent agency that draws musicians and actors from all over the mid-Atlantic region.

In addition, the company is the worldwide distributor to the recording industry of Sonex sound-absorbing panels. In his spare time, Alpha president Nick Colleran serves as treasurer (he was vice-president) of SPARS and sits on that organisation's Board of Directors.

Is there such a huge market for recording work in this lovely and peaceful city of 250,000? In a word, no—Alpha's clientele come from all over the East Coast, and as far away as Dallas and Los Angeles. Colleran calls his studio 'one of New York's largest ad agencies best-kept secrets'. There is, however, a large talent pool in the area, and the studio draws heavily from the Richmond Symphony. Artists who have made their living doing Alpha's jingle sessions in the past have included David Sancious and Pat Benatar.

About 60 per cent of the work done here is advertising and corporate audio/video. 'It's hard to find proficient engineers who are used to advertising work,' says staff producer Phil Coxon, 'The stuff here is tailored for agencies' needs. We do multiple twotrack a lot because it's cheaper than multitrack. When they need copies, we have the dubbers in the next room. The engineers all swing between ad and record work, but Joe Sheets, our chief, does mostly advertising, because he's requested by the agencies so much. He's got the right personality for it, and he's the fastest guy with a razor blade I've ever seen."

Coxon is in charge of Candyapple's operations, and is one of the few musicians/producers/arrangers employed full-time by any studio, anywhere. Besides his recording and musical duties, he travels widely, selling his and the studio's services. 'I can commit the studio to a project right there,' he says. 'I don't have to

48



check back with the factory."

It seems as if everyone on the 19person staff here comes from a music background, from Colleran down to the shipping staff. Colleran, for example, worked with a band in the late '60s that sold a record to CBS. 'Thirty days later,' he recalls, 'our lead singer was drafted'. So he studied to be a Certified Public Accountant, but held on to the idea of remaining in the music business. The idea of a studio was hatched in 1968, and it took two years to come to fruition.

Today, the staff includes six fulltime recording engineers. The operating philosophy throughout the organisation is that it's people who make a studio and bring the clients in. For example, when I arrived in town one Monday night, I was greeted at the hotel by a message from Alpha engineer (and former musician) Bobby Tulloh. He welcomed me to town, and invited me to go out with him and his girlfriend for some liquid refreshment—at 11 pm!

When I finally made it to the studio, bright and early Tuesday afternoon, Colleran, Coxon, Tulloh and general manager Eric Johnson were all eager to meet me. They even put off their bookkeeping (the auditor was due in the next morning) to spend the remainder of the day talking and showing me around.

Our tour began on the second floor with Studio IV. The building we were in, I was told, dates from 1913, and has served various functions, from a Railway Express Agency office to a synagogue. Some local clients, according to Colleran, get all mistyeyed when they come in here and remember that this was where they were Bar Mitzvah'd.

But back to Studio IV. It was built in 1979 around a (non-certified) LEDE-type design. It was constructed with music demo projects in mind, but lately advertising clients have taken to it as well. Equipment includes a Quantum *Gamma A* 16input console, with an MCI 16-track deck convertible to 8-track, and Otari and Ampex ¼ in machines. Monitors are UREI 811As.

Studio II next door is almost exclusively used for advertising work. It features a Sphere Alpha 8input board feeding several Ampex and Electrosound mono and stereo tape decks. Monitors are JBL 4311s. Studio III is the dub room, with half a dozen stereo and mono Ampex machines, Otari ¼-tracks, a couple of Technics cassette decks, various equalisers and limiters, and Otari cassette duplicators. Reel-to-reel dubs are usually made at double speed, and run backwards to preserve transients.

On the third floor of the building is a large conference room and the main music studio. Studio I divides its time about equally between record and advertising projects. The control room, which is accessible either through the studio or by a back stairway, measures 16 by 18 ft, and is centred around a customised Sphere Eclipse C 32-input board, fitted with Allison 65K automation. Multitrack tape is handled by a 24-track MCI with 16-track capability, while an Otari MTR-10-2 does the mastering chores. A BTX Shadow SMPTE system locks audio up with a Sony 2860 U-Matic video deck. The studio does a lot of tracks for TV and industrial video, but Colleran sees no need to invest in expensive video editing and layback equipment: with SMPTE, he can provide the client with a time-coded 1/4 in master, which can then be processed at the client's video facility. The video monitor is a Sony CVM-1900, and audio monitors available include Urei 813s, JBL 4313s, Auratones, Yamaha NS10Ms, and a speaker pulled from a wrecked '63 Chevy.

Dolby noise reduction is used all over the complex and the vast collection of outboard gear floats between studios. There are Pultec, Lang and Orban equalisers; DeltaLab, Loft, Marshall, Lexicon, Eventide and Cooper Time Cube delays; Teletronix, dbx, Orban, CBS, Allison, Urei, Eventide and Electrodyne dynamic processors; and Lexicon digital, EMT, AKG and MicMix reverb. The microphone inventory, 150 strong, is likewise shared by all the rooms, and includes an original U47 mic, which Colleran got in exchange for eight hours of studio time, and a pair of U67s, which the studio received from a television station in exchange for four Shure SM7s. 'The prices for mics like that are ridiculous,' says Colleran. 'Those

are the kind of deals I like to make."

The studio room measures 65×35 ft, with 20 ft ceilings. It features a wide variety of acoustic environments, including one wall that is equipped with risers and reflectors to simulate a concert hall. There have been sessions that have called on the entire resources of the Richmond Symphony.

Instruments in the room (and beyond) include a 7 ft Yamaha grand piano and a tack piano, as well as a full range of electric keyboards and synthesisers, drums, amplifiers and assorted percussion. There is even (remember this one?) a *Coral* electric sitar in mint condition, which Colleran keeps in his office and uses to occupy his fingers when he talks with nosey trade magazines.


The one piece of equipment that Bobby Tulloh is most proud of is a set of custom cue boxes, designed and built by Alpha's staff, that allow each musician to mix and match up to eight cue sends.

Just completed is Studio V, a 'nofrills' room with a *Ramsa* console and an Otari $\frac{1}{2}$ in 8-track tape deck.

As if the studios weren't enough, there is a suite of offices on the second floor, warehouse space behind the entryway on the ground floor, and a speaker-reconing and storage facility (Alpha sells and services JBL equipment) in the building next door.

Alpha Audio is doing remarkably well, and a lot of its success is attributable to the hustling that comes with almost everyone's job. Some feel that being the only game in town is something of a disadvantage, 'Rather than being the only 24-track here,' says Phil Coxon, 'we would have preferred five or six others to have opened when we did. It's like being the only gas station on a corner. If there were other teams of folks pulling in business, we would have people coming over here checking us out all the time.

Nonetheless, the clients are there. The studio recently won a gold record and an Ampex Golden Reel award for Fatback's *Backstrokin'*. Last spring, Snuff, who had come to Alpha after a horrid experience with a New York studio, finished up an 18-month-long project for Elektra. George Clinton, of Parliament/Funkadelic, was recently in producing Bootsy's



TOOLS...NOT TOYS

Already well known for its musicality and ultra low noise, the EQF-2 Equalizer/Filter packs 3 bands of sweep EQ with peak/shelf and 12 dB of reciprocal boost or cut as well as an independent sweep hi and lo pass filter section in an A.P.I. sized module. With + 30dBm output capability, the EQF-2 can fix that impossible part without adding any coloration of its own. The CX-1 Compressor/Expander offers performance beyond any similar device previously available. Total transparency, headroom to spare, up to 100 dB of expansion/gating without clicks, smooth acting "soft knee" compression and unique multi-function LED metering. It is simple to use, compact, powerful and effective.



Aphex Systems Ltd. 7801 Meirose Ave., Los Angeles, Ca. 90046 (213) 655-1411 TWX 910-321-5762 or: Aphex offices worldwide Also available through: AKG Acoustics (U.K., Germany, Austria)

Studiofile:2

Rubber Band, and Colleran boasts that it was two weeks before any of their fans knew where they were.

Among corporate clients have been the Lee Myles auto-transmission chain, Mobil Oil (whose campaign won a Clio), Reynolds Metals (a live show), and Anheuser-Busch, who use Candyapple Productions both for jingle work and to do orchestra tapes for the live shows at the Busch Gardens theme park. "There's lots of recording business around," says Colleran, "which has nothing to do with making records"

One of the more unusual ways that Alpha has attracted clients has been with a self-produced audio 'tour' of the plant on a 45 rpm record, complete with follow-along colour

photos, that was sent out to record producers, advertising agencies and other studios all over the country. Although it is now about four years out of date, copies of the record are still around, and Alpha's staff is still pretty proud of it. "The idea came to me," says Colleran, "when a friend of mine told me that reading about a recording studio is as useless as listening to a book". Of course, he's right, but if everyone followed his advice, a lot of nice people, like the ones who are bringing you this story, would be out of work.

Alpha Recording Corporation, 2049 West Broad Street, Richmond, Virginia 23220, USA. Tel: (804) 358-3852. New York tel: (212) 662-6711. Paul D Lehrman

Hispavox Studios, Madrid

To any of the millions of Spanishspeaking record buyers in the world the name Hispavox quickly brings to mind excellent classical records, collectors' items of Spanish music, a large list of modern day artists, and a number of worldwide hits in the pop music charts. Within the large complex which makes up Hispavox, SA, which is situated on the outskirts of Madrid, can be found the commercial offices of the record company, a modern 24-track Eastlake-designed recording studio for in-house recordings, a cutting room, record plant, printing plant, and a cassette manufacturing plant.

The direction of the studio has always been that of the company overall, which is to advance with the times, and if possible, be ahead of them.

Hispavox first opened its studio doors in 1963 and by anyone's standards, the original studio was very large with 5,000 m³ in volume. Curtains and floating 'clouds' were used to regulate the reverberation of the room. Recording was live, of course, and monaural in format, however it wasn't long before experiments in stereo were being made. The control room was one floor up from the studio, overlooking the large floor area. The recording console was home-built by Hispavox employees.

In 1966 a new console was brought in from Germany, this being an EAB, 14 in/4 out valve unit which is still in operation today in another part of the complex. A surprisingly modern looking piece of equipment utilising the modular design of today's consoles, this was used in conjunction with an Ampex 4-track tape machine. The orchestra was still recorded live, as before, but the 4track allowed for the addition of a voice later. The next move was to separate the recording of the loud parts of the orchestra from the softer elements, and the quest for more separation became important. To take more advantage of this dissection of the orchestra, the engineers began bouncing tracks and utilising several machines. This, of course, was a natural move away from what is natural. It's the same road everyone else travelled; turning away from control room for the new studio. The

naturalness and looking to technology for the answer. Of course, the possibilities of almost total control over what was to be recorded on to tape made this a very attractive road.

Due to the practice of bouncing, by 1969 Hispavox realised that they needed more tracks. The industry had taken up the 8-track format as a standard, but Hispavox felt they needed at least 12 tracks. They asked the Danish company, Lyrec, if they could design a 12-track machine with the same quality that others were getting on 8-track, and this brought about the building of what is believed to be the first 12-track tape recorder utilising 1 in tape. Each track benefited from the same recording head area as today's 24-track 2 in tape machines. Connected to the EAB console, it allowed 12 channels and 2 left over for echo. At the same time, Dolby was brought in for noise reduction, particularly for classical music recordings.

It was on this equipment that several worldwide hits were recorded. Many readers will remember Beethoven's 9th, Song of Joy sung by Miguel Rios (now today's undisputed No. 1 Spanish rock and roll star) and Mozart's Symphony No. 40 by the late arranger/pianist, Waldo de los Rios. It was also the beginning of a very successful career for the Spanish crooner Raphael.

Not long after this a new console was purchased from Rupert Neve, a 24 in/8 out board. The old EAB was moved into an adjoining studio which was used for overdubs and small groups. The need for more tracks eventually demanded a change up to a 24-track, also from Lyrec.

By now it was obvious that the control room technology greatly outdated the studio; there was also a great change in the consumer's tastes -large orchestras were being used less and less to back the various artists in the Hispavox nest-so they decided to give up the large studio area and redesign it to record today's modern music. Tom Hidley of Eastlake was brought in for the job and the new studio was placed in the area of the original control room and the overdub studio. The overdub control room then became the



area left downstairs was soon put to use for storage and manufacturing. The studio has a 'live' room with

seating for approximately 18 musicians, an equally large isolation room which is half 'dead', half 'live' for percussion, acoustic guitar or voice during live recordings, and the main rhythm/brass room. For very large sessions requiring natural resonance, the recordings are moved to a concert hall, church, or theatre.

Updating was made complete with the purchase of a Harrison 40/32 console with Auto-Set, and eventually a Studer A800 24-track tape machine. Monitors were originally Tannoy, but these were later exchanged for JBL 4343s.

The control room is very well equipped with an impressive rack including two UREI LA3 compressors, dbx compressor, two EMT compressors, two Neve compressors, and an Eventide Omnipressor. Gates include four Kepex and two EMT filters. For effects they have an Eventide Harmonizer H910, a DeltaLab Acousticomputer, an Orban de-esser, and a Countryman flanger. Reverberation is by a monaural EMT plate, a stereo EMT plate, and an AKG BX20. Over the past 12 months the two in-house engineers have also taken advantage of a Lexicon 224 digital reverberator and more recently an Eventide SP2016 digital reverb/ signal processor on a rental basis which gives them a greater versatility in conjunction with their own reverbs. Various other equipment is rented depending on the demands of the particular producer and the monitor system can also be changed for the producer who might prefer close, medium sized monitors such as Tannoys or JBL 4311s. There are also the ever-present Auratones.

Other equipment includes the older Lyrec 24-track machine, an Ampex ATR100 2-track, a Revox A77, a Studer A62, a Roland drum machine, and a new Akai GX-F91 cassette recorder with a remarkable space-age front panel cover which automatically disappears on demand!

Hispavox Studios are well covered in the field of microphones as the following illustrates: Neumann U67, U87, KM84, AKG 202, 224, 414, 451, Sennheiser 421, 441, Shure SM57,

SM58, SM5, SM7, Electro-Voice RE20 various Schoeps and two Crown PZM.

Amplification in the control room is by a Crown DC300 and equalisation is with White 1/3-octave graphics. The metering system is an NTP TV monitor with 24 bars plus 4 bars for output. The same monitor is used as a closed circuit TV for more precise vision into the studio and also as a spectrum analyser designed by Hispavox technicians.

Studio instruments include a Steinway grand piano, electric/acoustic Yamaha piano, Fender electric piano, a complete drum set (Rogers), and amps by Fender, Roland and Yamaha, Headphones for the musicians are AKG.

From that impressive list one can readily see that Hispavox is a serious and very active studio. Basically, the record company's stars are Spanish. some of whom are the biggest names. in Spain: Paloma San Basilio, Mari Trini, Juan Pardo, Jose Luis Perales, Raphael, and Enrique y Ana, who are now the top record sellers in the Spanish-speaking world after Julio Iglesias. Some of Spain's new groups have also found their home with this company and the two hottest items are Alaska y Los Pegamoides and male singer Ramoncin

On occasions, Hispavox is involved in on-location recordings, particularly with a series of recordings of religious music at a monastery. This is an annual occasion and the outdoor recordings will be done this year on a Sony digital system.

Chief engineer Angel Barco expressed his pleasure at doing these recordings because he feels that it is a return to the 'natural' recording that has been lost with modern recording techniques.

Hispavox, throughout its years of history, has used all of the techniques we know today to improve its product without losing sight of the one necessary ingredient-naturalness. Whatever means must be taken to satisfy this criteria is offered to the producer at Hispavox Studios, Madrid.

Hispavox Studios, Torrelaguna 64, Madrid 27, Spain. Tel: Madrid 415-6350. Jim Kashishian 🔳



THE AKG TUBE. NONE OF YOUR AFFAIRS CAN BE MORE PERSONAL

We manufacture this specific tube microphone in small series of a limited number. Mainly by hand.

AKG Akustische u. Kino-Geräte Gesellschaft m.b.H. Brunhildengasse 1, A-1150 Vienna, Tel. (43222) 956517-0



diary

Book corner

Without a doubt it is a brave man (some say foolish) who puts pen to paper on the subject of microphones and their uses. There is not often much to criticise in chapters on the historical background and straight technical descriptions outside of style and down-the-line technical accuracy. Any references to mic technique and placement will however be the subject of much contention with there perpetually being 10 mic users ready to knock down the author for every one who will agree. And so it should be with any topic that is as subjective as the use of microphones. It is also true that the practising engineer views with suspicion the fact that few of the available books containing information on mic technique are actually written by regular practising engineers. In my experience mic technique is an art that grows with you and that you constantly have to refine and develop to changing musical and technical needs. Lack of practice means lack of knowledge because with mics, knowledge comes through practice. Happily there are exceptions.

• The Microphone Handbook is a reference book detailing in 14 chapters a very practical and consistent approach to all aspects of microphones. These chapters are further divided into four sectionsfundamentals including basic transducer theory, directional characteristics, sensitivity ratings, care and maintenance; the microphone in its physical environment including use of patterns, proximity and distant effects, nearby reflections and multimic interference; the mic in its aesthetic environment with stereo techniques, live mic technique and use in the studio; and in the final

section, electrical interface problems and accessories.

The author, John Eargle, is a man with a solid background in recording beginning in 1962 with RCA in a capacity giving him overall responsibility for the recording facilities; he has been chief engineer of Mercury Records; president of the AES; he is an accomplished musician and his present position is vice-president with JBL. His writing style is concise yet

Ihe


Microphone

Handbook

John Eargie

Take for instance the drums. Details on the specific mic positions are left to a simple diagram and the text actually goes beyond this to discuss track layout and panning arrangements, the use of minimal mics and then a technical approach to positioning with regard to the dipole response of a drum.

Illustrations are plentiful and photographic examples are chosen from a dozen manufacturers. Brief



coverage is also given to newer and more specialised mic types such as the PZM and Soundfield. The ranges of topics covered necessitates some being less thoroughly detailed although further reference lists are given at the rear.

This is probably not a book that would be suited to a novice as it assumes a degree of familiarity with the topics covered but could be a highly recommended handy reference for the engineer seeking occasional terms-say no more.

Address changes

• Since February 1, 1983, the West Coast sales office of Gotham Audio Corporation and the Gotham Export Corporation has been relocated to the premises of Ouantum Audio Labs Inc, a company recently acquired by Gotham.

The new address is 1909 Riverside Drive, Glendale, CA 91201. Tel: (213) 841-1111.

Contracts

• Otari UK have announced recent installations by Turnkey and ITA of MTR series recorders including a second MTR90-II 24-track and MTR10 2-track to Windmill Lane, Dublin; a 24-track and 2-track to Crescent, Bath; 24-track to Silk Sound, London and the private studio of the Human League; two MTR10 2-tracks to Chapell Music, and other MTR10 2-tracks to Paddy Kingsland, Revolution London, Rooster London, REL Edinburgh; and two MTR 4-tracks to Rediffusion.

guidance. We leave this book with a quote from the section on percussion instruments that could almost become the subject of a book in itself if you consider the logical inverse statement. It is a confident engineer or producer who will record the drum set on a single stereo pair of tracks."

Although not a subject directly connected to this magazine, The Guitar Handbook by Ralph Denyer will be of interest to anyone who comes into regular contact with guitars, either as a player or in a recording capacity. With construction techniques, a brief history of some of the important marques, adjustment, maintenance, customising, full electrical details, amplification, playing techniques, a chord dictionary, sound processing, sound reinforcement, home and multitrack recording-it is a very comprehensive work that can really only be faulted in minor areas. The necessary simplification to fit this very wide range of topics within the 256 pages which include liberal splashes of illustration, has meant that in certain areas wide generalisations are made.

If you record a lot of guitars—or even if you don't-an understanding of the instrument from construction to playing will always be a useful aid.

Ralph Denyer, author and occasional contributor to Studio Sound, has had a long association with the guitar both as a player and a knowledgeable writer on the topic. From this background he is able to convey an enthusiasm for the instrument and one area that the book may be useful in is as a reference to non guitar playing producers who know what they want but cannot communicate it to their musicians in musician KS-A

Automatic panning equipment

We have been contacted by Richmond Sound Design Ltd, of 1234 West 6th Avenue, Vancouver, BC, Canada, with regard to our Product Guide in December 1982 entitled 'Autopanners', suggesting that the term 'Autopanners' infringes their alleged UK trademark 'Auto-Pan'. They request a 'retraction' of the use of the term 'autopan' (mentioned in the description of the Rebis RA215) and 'Autopanner' (used to describe the Survival Projects unit and as the section heading). While we believe that both terms are purely descriptive (unlike, perhaps, the word Harmonizer. which definitely is a trademark of Eventide Clockworks Inc) and note that it is uncertain exactly what standing the trademark 'Auto-Pan' has in the UK, or how widely it is defined, we have agreed to use other synonyms in the interests of goodwill unless it can be clearly demonstrated that those terms are not an infringement in the UK. Richmond Sound Design also wrote to the manufacturers in the 2889. Telex: 643678.

Product Guide with a copy of their letter to us.

very readable and I found it easy to

just pick up and read even if I was not

researching any particular point.

Beyond this I found the approach to

certain topics to be exceedingly well

balanced and here I am referring to

the miking sections. There is no bias

towards close or straditional'

techniques but a reasoned discussion

of the facts with relation to a selection

of instruments and without a 'this-is-

where-you-place-it' attitude; more a

'this-is-what-may-happen' stance.

We would suggest therefore that manufacturers think carefully about describing automatic panning equipment and any names they might give to such units, in the same way as they consider pitch-shifters. Otherwise they might receive similar, unnecessarily heavy, letters from Vancouver. We respect the need to protect trademarks but regard it as stretching credibility somewhat to attempt to annex a descriptive term because your trademark is derived from it. If you made a Compressotron, would you expect to own the rights to the word 'compressor'?

Name change

Canford Audio (North America) Inc have changed their name to the Connectronics Corporation although all other operations of the company remain as before. Connectronics Corporation, 652 Glenbrook Road, Stamford, CT 06906. Tel: (203) 324-

Forthcoming product guides

Each month Studio Sound carries several product guides and the occasional service guide. We depend on information supplied to us in the compilation and updating of these lists although in many cases we may well have the necessary information already in our files.

However, as a memory jogger for manufacturers and distributors with something new to be added to the guides (or an old product to be deleted) we will from now on publish the subjects to be covered in the next three available issues together with the final date for receipt of information for inclusion.

July:

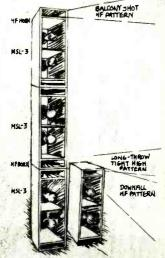
September:

tape recorders 16-track and above; autolocators; APRS Exhibition preview (29th April) August:

test equipment; test tapes; metering; interconnection (27th May)

mixing consoles (24th June)

Technical Information Series



Topic 1 Loudspeaker Arraying



At Meyer Sound, we've applied over a decade of research and field experience to the production of a growing line of reinforcement loudspeaker systems optimized for arraying, and we've developed sets of simple, clear guidelines for ap-plying these systems. For the professional user, calculation and experimentation are replaced by a body of dependable techniques offering the means to make arrays which afford consistent, exceptional performance.

Polar Control

An important key to this performance is careful control of polar response. Meyer Sound reinforce ment systems are designed to be coherent not only in terms of phase, but also in terms of propagation. For this reason, the crossover transition in Meyer systems is smooth and seamless, and frequency response remains consist tent over long throws. In arrays, propagation coherence means smooth addition between adjacent units, minimizing lobing and pro-

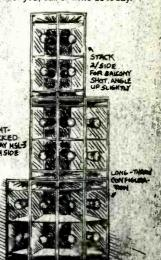
ducing a coherent image of the source behind the array. In practical terms, this means even, controlled coverage, greatly enhanced clarity, and little or no need for room EQ.

Modular Design Meyer Sound reinforcement loudspeakers are designed as modular systems: full-range building blocks which offer the flexibility to meet a wide variety of demands. This means, for example, that the same product which serves for live music reinforcement in a 500-seat club can be used to make a large array for voice reinforcement in a 15,000-seat sports arena. Finally, since the array retains the per-formance of the modular unit with which it is made, its characteristics are predictable.

User Orlentation

For the professional in the field, dependable real-world perform ance is the ultimate goal. At Meyer Sound, we direct our efforts in system design and documentation toward making that goal more N-I HERE

achievable. If you would like more information on the theory behind our arrayable systems, and how these systems can be made to work for you, call or write us today.







RMX 16 DIGITAL REVERBERATOR



The RMX 16 is a digital reverberation system of unparalleled sophistication.

The unit is housed in a 31/2" high, 19" rack-mounting case, and offers 9 different programs of reverberation ranging from the smallest room to the largest hall. Unique special effects programs are also included.

Specifications are the most impressive available with a full 18kHz bandwidth and 90dB dynamic range.

A hand-held remote terminal is available which can also store 90 user programmed settings as well as supporting a light pen input for ease of program updating.



Advanced Music Systems England: Tel. (0282) 36943 U.S.A.: Quintek Tel. (213) 980-5717 rident Tel. (203) 357-8337

| A.M.S. (Inti) Pty Ltd Sydney | Finland |
|---------------------------------|--|
| ABQ Zurich | France |
| Pro Technic A/S Oslo | W.Germany |
| Octopus Audio Toronto | Italy |
| Continental Far East Inc. Tokyo | Singapore |
| Singleton ProductionsBarcelona | Denmark |
| Audio Consultants Kowloon | Holland |
| | ABQ Zurich Pro Technic A/SOslo Octopus AudioToronto Continental Far East Inc. Tokyo Singleton ProductionsBarcelona |



THE NEW OTARI MTR-90 SERIES II

"The Otari MTR-90 Series II is a very well-built machine with the tape transport having many of the features of the premier recorders of European manufacture...

"Both the remote control and autolocator are highly practical with excellent layouts. Full and foolproof interlocking is provided for all functions with clear displays of the machine's status.

"This machine is to be thoroughly recommended, particularly when comparing its price with competition." We have refined the features and extended the performance and capabilities of the new, second generation

MTR-90 by working closely with recording and film/ video post-production engineers who demand the extra measure of technology and commitment. The Series II Mastering Multichannel machines are the logical result; microprocessor-controlled recorders specifically designed to easily interface with any SMPTE-based video editing system, machine controller or synchronizer.

The complete text of Hugh Ford's review, plus a comprehensive technical brochure and price details are available now. Further, should you desire your own

"thorough recommende Hugb Ford, Studio Sound, November 1982



"hands-on" review of the MTR-90, ring us directly at 0753-38261 and ask for Mick Boggis.

From our hands to yours, the new MTR-90 Series II recorders are engineered like no other tape machine in the world, with quality you can hear and feel – with affordability that makes Otari the Technology You Can Touch.

Otari Electric (UK) Ltd., Herschel Industrial Centre, 22 Church Street, Slough SL1 ITP, Berkshire, Tel: 0753-38261 Telex: 849453 OTARI G

In Germany: Otari Electric, Deutschland GmbH, Gielen Strasse 9, 4040 Neuss 1 ER. Germany, Tel: 02101-274011 Telex: 41 8517691 OTEL D Authorised Dealers: ITA

1-7 Harewood Avenue, Marylebone Road, London NW1 6LE Tel: 01-724 2497/8 & 01-724 3768 Telex: 21879 TURNKEY

8 Barnet Road, New Barnet, Herts EN4 8RW Tel: 01-440 9221





8. 16 & 24 channel versions available with Remote Session Controller & Autolocator.

© 1983 Otari Electric (UK) Ltd.

letter

Disk or disc

Dear Sir, My sixth edition of the Concise Oxford Dictionary shows 'disc, disk . . . ', and for 'disk' it shows 'see disc'!

Two US standards documents in my files (one from RCA, the other from RIAA) both use the form 'disc'.

The standardised logo for the CD uses the spelling "disc".

Our company dimensional standards for recordings also use the form 'disc', and looking around my office, I see that I have always used the 'disc' version.

So I vote for 'disc' is spite of the IEC and

Experts' Errors

Dear Sir, Re: Experts' Errors by Don Davis (October 1982), and letters on this subject in the January issue, let me try to clean this matter up a bit more. The statement '0 VU = 1.228 V' has two errors to it if it is found on any part of a Standard Volume Indicator.

1. The most glaring error is the use of 'equal (=)' instead of 'equivalent (\cong) '. VU can never be equal to volt.

2. The meter, as it is sold, should properly NOT be labelled at all, but if it must, then it should say '0 $VU \cong 0.775$ V', but may not be so operated for the reading of program modulation.

It should be noted that the ANSI C16.5 standard describes a Standard Volume Indicator as consisting of two parts: (a) the meter, and (b) the attenuator (adjustable loss) or pad (fixed loss).

Incidentally, the term 'vu(sic) meter' (always lower case vu for the instrument) is never mentioned in the ANSI C16.5 standard. It is only a colloquialism. The proper nomenclature is Standard Volume Indicator. Mr John H Roberts is to be commended for his excellent and impeccably correct comments.

Yours faithfully, Stephen F Temmer, The Gotham Organisation, 741 Washington Street, New York, NY 10014 (Member, Working Group 4 (Programme Level Meters); Committee 29B, IEC).

Dear Sir, I have always appreciated your magazine because of its high level of technical accuracy, therefore I was amused but not alarmed when the ubiquitous Murphy got in a glaring typographical error in Don Davis's Experts' Errors article in your October issue. The error of course was the transposing of the lines 'A four-to-one change in power is 6 dB' and 'A two-to-one change in voltage is 6 dB. With this change the article becomes consistent.

Imagine my disappointment when in your December issue I found not a correction but Hugh Ford's letter. Mr Ford is correct in his discussion of the dB until he gets to the dBm. Here his error is in tying the dBm to 600Ω , when the Standards define it as a power ratio with a 1 mW reference and no reference to any load impedance.

One could just as correctly speak of dBm delivered into an 8 or 75 Ω load. The dBV is in common use as a voltage ratio with a 1 V reference, and the dBu as a voltage ratio with a 0.7746 V reference. In America the dBv is often used instead of the dBu, but this leads to confusion with the dBV and therefore I would discourage its use.

As a person who has applied 0.7746 V to many VI meters, I must say that it has been a rare occurrence to find a meter that does not read 0 VU. Certainly, a good meter that meets most of the Standard, such as a Weston, will read 0. It possible raised eyebrows at the logical extension to 'discette'! It seems the computer people win with 'disk' but the audio industry has well and truly adopted our beloved 'disc'. Perhaps one day we may see a third form, 'disq', when the French throw their hat into the ring and add to the confusion!

Yours faithfully, D Hudson, Studios 301, 301 Castlereagh Street, Sydney, Australia 2000.

Dear Sir, Disc for audio applications. Disk for computer applications. When using the more readily understood standards relating to tape speeds, I would have thought that 'ips' is more

appears that a few 'VU meters' have been made with a built-in meter attenuator for +4 dBu = 0on the scale, but at least in America they are extremely rare. Any meter that will indicate 0 VU for a dissipation of +4 dBm in RL of Mr Ford's Fig 1 with the attenuator set to the +4 position, will also read 0 VU when 0.7746 V is applied directly to the instrument or as the 1940 Standard says: 'The reading of the volume indicator shall be 0 VU when it is connected to a 600 Q resistance in which is flowing 1 mW of sine-wave power at 1000 cycles per second'. To make the point even clearer, the Standard further says: 'There should be no confusion because certain instruments deflect to a scale marking of 0 VU when a level of +4 VU is applied to them. As in previous volume indicators, the 0 VU point on the VU scale is merely an arbitrary point at which it is intended nominally to read the instrument, and the rest of the scale represents deviations from the 0 VU point. The volume level is read, not from the scale, but from the indications on the associated sensitivity control when the latter is so set as to give a scale deflection to the 0 VU mark. If a deflection other than 0 VU is obtained, the volume level may be corrected by the deviation from 0 VU shown on the instrument scale.'

In conclusion I am also disappointed in you and Mr Ford for the cheap shot taken at Mr Davis in the opening paragraph of the letter. Both of you have had higher standards than that in the past.

Yours faithfully, Ray A Rayburn, 64-08 68 Avenue, Glendale, New York 11385, USA.

Dear Sir, In your December issue, I am confronted by a special box containing Hugh Ford's arrogant ignorance regarding the dBm and the VU.

I can only pray that you have access to someone you trust who is at the same time competent to help you and Mr Ford understand the dBm and the VU.

1. The dBm in no way whatsoever relies on the impedance being specified. The dBm is a level (a power level) expressed in decibels above or below a reference standard of .001 watt (one milliwatt) period.

2. It is quite true "that 0 VU on the meter scale corresponds to a volume level of +4 VU" because the level is always the sum of the meter reading plus any attenuators associated with the meter. The meter reading is not the volume level.

That the recording industry frightfully misuses these venerable standards (dBm—1929; VU— 1941) is evident from the correspondence generated by such a basic article.

Yours faithfully, D Davis, Synergetic Audio Concepts, P.O. Box 1115, San Juan Capistrano, CA 92693.

I thank Mr Rayburn for his constructive letter on the subject of VU meters and the dBm and might readily understood than 'in/s'.

Now then, my Hugo pocket dictionary says, micro-very small, phone-telephone. Telephone-instrument for transmitting conversation over a distance. So, by usage we get microphone, 'very small instrument for transmitting conversation'. Not 'mikrophone', unless perhaps you are of Germanic extraction. Mic looks OK to me. Mike could be mistaken for the engineer's name, so perhaps you should test the readership on this issue before continuing to use this standard.

Yours faithfully, Roger Norwood, Theatre Projects, 11-13 Neals Yard, Monmouth Street, London WC2H 2DP.

have had similar considerations for Mr Davis if he had refrained from accusing me of 'arrogant ignorance' and continuing with further personal insults.

My original letter was an attempt to clarify current practice in relation to the use of the dBm and to explain the original intended modus operandi of the instrument currently known as a VU meter, but defined in 1954 as a 'Standard Volume Indicator'.

In Mr Rayburn's letter he refers to documents 30 and 43 years old, and similarly Mr Davis goes back more than half a century for his 'standards'. The fact of the matter is that *current practice* often differs from historical practice even in such areas as spelling.

Whilst I agree that, historically, dBm referred to a power level of one milliwatt in a specified load, I am certainly not prepared to accept that this is current practice in the audio industry. To support my case I quote the Independent Broadcasting Authority in their *Technical Review No* 10 (May 1978) as follows: 'It has become accepted practice in sound broadcasting to regard a power level of I mW in a resistance of 600 ohms, corresponding to a signal level of 0.775 V rms, as an absolute datum (0 dBm).'

Turning to the sensitivity of VU meters, I will not repeat the facts which I stated in my first letter. I would refer readers to IEC publication 268-10 (an international document) which, having explained that a Volume Indicator consists of three parts—an indicating meter, an attenuator and a fixed series resistor—states 'when a steady state sinusoidal voltage of 1000 Hz adjusted to develop 1 mW in a resistance of 600 ohms (0.775 V), is applied to the input of a vu indicator, the instrument will read -4 vu. The attenuator will then be in zero loss position, this position being marked +4 vu.'

So far as I am aware, all current VU meter specifications require calibration with the meter in series with 3600 Ω with zero VU being calibrated to +4 dB reference 1 mW in 600 Ω .

In this context I quote from the inscriptions of three different makes of VU meter in my possession. A 1955 vintage MIP instrument states 'USE EXT RES 3600 Ω F.S.D. 1.76 V A.C.'. Thus full scale corresponding to +3 VU is calibrated to +7 dBm with zero VU corresponding to +4 dBm. The two recent instruments manufactured by Ernest Turner and Sifam have the inscriptions '0 VU = 1.228 V = 7500 Ω' again zero VU being +4 dBm and 'F.S.D. 1.734 V EXTERNAL RES 3600 Ω' —again +3 VU corresponds to +7 dBm and zero VU +4 dBm.

Measurement on the Ernest Turner instrument with the 3600 Ω series resistance supplied with the instrument showed that zero VU corresponded to +4.16 dBm, but without the series resistance zero VU corresponded to -1.8 dBm. Get the point? Hugh Ford



The BGW 750 – the world's most widely used professional Power Amplifier.

... and its nearest competitor the BGW model 550



Specifications

Output power 8 ohms 4 ohms Intermodulation distortion Frequency response

Model 550

200w 325w Less than 0.03% 20-20KHz Fan Cooled

Model 750

225w 360w Less than 0.02% 20-20KHz Fan Cooled

Profe

57



10 Long Acre, London WC2E 9LN Telephone: 01-240 5411 Telex: 27522 Tee Pee G

www.americanradiohistory.com



AB SYSTEMS (USA)

AB Systems Design Inc, PO Box 754, Folsom, CA 95630. Tel: (916) 988-8551.

UK: Autograph Sales Ltd, Stable II, British Rail Camden Depot, Chalk Farm Road, London NW1 8AH, Tel: 01-267 6677.

Model 2400: 2-channel unit with separate gain and two fully adjustable crossover controls per channel; additional subwoofer output.

ACES (UK)

AC Electronic Services, Broad Oak, Albrighton, near Shrewsbury, Shropshire SY4 3AG. Tel: 0939 290574.

ACXV: 2-way and 3-way stereo electronic cross-overs, fixed irequencies.

ACCUPHASE (Japan)

Kensonic Laboratory Inc, 2124-6 Motolshikawa-Cho, Midori-Ku, Yokohama. Tel: 045 901-2771. Telex: 3823780. USA: Teac Corporation of America, 7733 Telegraph Road, Montebello, CA 90640. Tel: (213) 726-0303. Telex: 677014.

Model F-5: 2-channel 3-way crossover with choice of 16 adjustable crossover frequencies.

ALTEC (USA)

Altec Corp., 1515 South Manchester Avenue, Anahelm, CA 92803. Tel: (714) 774-2900. Telex: 655415.

UK: Rank Strand Sound, PO Box 51, Great West Road, Brentford, Middx TW8 9HR. Tel: 01-568 9222. Telex: 27976.

Model 1630A: 2-way active system but can be operated in pairs for a tri-amped system. Model 9025: 2-way passive low level crossover networks.

ASHLY (USA)

Ashly Audio Inc, 100 Fernwood Avenue, Rochester, NY 14621. Tel: (716) 544-5191.

UK: Atlantex Music Ltd, 1 Wallace Way, Hitchin, Herts SG4 0SE, Tel: 0462 31511, Telex: 826967.

Range of electronic crossovers with similar facilities but different formats; stereo 2-way SC-22, stereo 3-way SC-77, mono 3-way SC-70 and mono 4-way SC-80

AUDIOARTS (USA)

Audioarts Engineering, 286 Downs Road, Bethany, CT 06525. Tel: (203) 393-0887.

1400: parametric electronic crossover for 3- or 4way systems, crossover depth control. 1500: tunable notch filter, feedback suppressor,

6-octave bandwidth, five identical sections cover ing 52 Hz to 7.3 kHz.

2100A: tunable electronic crossover, parametric with crossover frequency continuously variable.

AUDIOMARKETING (USA)

Audiomarketing Ltd, 652 Glenbrook Road, Stam-ford, CT 06906. Tel: (203) 359-2312. Telex: 996519.

Time/Sync: crossover designed to be compatible with Audiomarketing's *Red Series* studio speaker system, or any 604-type loudspeaker; incorporates time delay in the lowpass section to align the output of the drive units.

AUDIX (UK)

Audix Ltd, Station Road, Wenden, Saffron Walden, Essex CB11 4L9. Tel: 0799 40888. Telex: 817444.

Custom design of rack systems including ambient-noise sensing amplifiers.

BGW (USA)

BGW Systems Inc, 13130 S Yukon Avenue, Haw-thorne, CA 90250. Tel: (213) 973-8090. UK: Theatre Projects, 10 Long Acre, London WC2E 9LN. Tel: 01-240 5411.

Model 10: single-channel 2-way crossover system with subsonic filter. Model 5015: 2-channel, 2-way crossover with fixed

subsonic filters.

Electro-Voice model XEQ-2



BIAMP (USA)

Blamp Systems Inc, 9600 SW Barnes Road, Portland. OR 97225. Tel: (503) 297-1555.

M2/V: mono 2-way crossover includes low frequency filter and high frequency phase control. SM23: stereo 2-way or mono 3-way identical to M2/V but lacks LF filter and HF phase control.

BROOKE SIREN SYSTEMS (UK)

Brooke Siren Systems, 213 Sydney Road, Muswell Hill, London N10. Tel: 01-444 7892. Telex: 912881.

MCS Series 200: modular expandable crossover system with integral limiting and output metering. Maximum capacity of 5-way stereo. Frequencies of busile in particular series of the s

set by plug-in cards. FDS 300 Series: frequency dividing systems, FDS 320 2-way; FDS 340 switchable 3-way/4-way.

COURT ACOUSTICS (UK)

Court Acoustics (Sales) Ltd, 35-39 Britannia Row, London N1 8QH. Tel: 01-359 0956/5275. Telex: 268279.

EC-2/3/4: stereo 2-, 3- or 4-way system. Each crossover point has choice of four frequencies.

CROWN/AMCRON (USA)

Crown International Inc, 1718 West Mishawaka Road, Elkhart, IN 46514. Tel: (219) 294-5571. Telex: 810-295 2160.

WK: HHB Hire & Sales, Unit F, New Crescent Works, Nicoll Road, London NW10 9AX. Tel: 01-961 3295. Telex: 923393.

VFX-2A: stereo filter system that can be used to provide crossover network or bandpass functions. Two filters per channel high and lowpass. Setting both filters in one channel to a common frequency provides a 2-way crossover at that frequency. In mono it can be used as a 2- or 3-way system. MX-4: mono electronic crossover, 3-way plus subwoofer.

CUTEC (Japan)

UK: MTR Ltd, Ford House, 58 Cross Road, Bushey, Herts WD1 4DQ. Tel: 0923 34050. Telex: 925859.

CX230: 2-way 2-channel or 3-way mono electronic crossover with 8 crossover points. Rack mount.

DDA (UK)

DDA Ltd, Unit 7B, Worton Hail Trading Estate, Worton Road, Isleworth, Middx TW7 6ER. Tel: 01-847 0363.

North America: Heini Electronics Inc, 16 Mary Street, Unit 1, Aurora, Ontario, Canada L4G 3W8. Tel: (416) 727-1951.

DD1000: active frequency dividing network with plug-in programming modules. May be configured for 2-, 3- or 4-way stereo operation. DD500: 2-channel, 2-way or mono 4-way crossover.

ELECTRO-VOICE (USA)

Electro-Volce Inc, 600 Cecil Street, Buchanan, MI 49107. Tel: (616) 695-6831. UK: Shuttlesound Ltd, 200 New Kings Road, London SW6. Tel: 01-736 0907

XEQ-1A: electronic crossover, 2-band, 5-position Thiele LF equalising network. XEQ 2: 2-way active crossover/equaliser similar to XEQ-1A.

FURMAN (USA)

Furman Sound Inc, 616 Canal Street, San Rafael,

CA 94901. Tel: (415) 456-6766. UK: Atlantex Music Ltd, 1 Wallace Way, Hitchin, Herts SG4 0SE. Tel: 0462 31511. Telex: 826967.

TX-3: unit with 2 crossover points enabling use as stereo 2-way or mono 3-way system. Adjustable over 20 Hz to 20 kHz in three switch selectable ranges.

TX-4: identical to TX-3 except switchable for either mono 4- or 5-way, or stereo 3-way operation.

GELF (UK)

Gelf Electronics Ltd, Unit 5, Mount Avenue, Bletchley, Milton Keynes MK1 1LS. Tel: 0908 77503/647262.

GX-24: electronic crossover for stereo 4-way operation; crossover frequencies are fixed with each of the outputs having a VU meter and level control.

HH (UK)

HH Electronic, Viking Way, Bar Hill, Cambridge CB38EL Tel: 0954 81140. Telex: 817515. USA: Audio Techniques Inc, 652 Glenbrook Road, Stamford, CT 06906. Tel: (203) 359-2312. Telex:

996519

X300: switchable 2- or 3-way stereo frequency dividing network with sub-bass filter.

HILL (UK)

Hill Audio Ltd, Hollingbourne House, Holling-bourne, Kent. Tel: 062 780 555. USA: Hill Audio, 4204 Potter Hill Road, Saugerties, NY. Tel: (914) 336-6588.

3XMVF: stereo 3-way continuously variable cross-over system. Rack mounting. Mono version available.

INTERFACE (USA)

Interface Electronics, 6710 Alder, Houston, TX 77081. Tel: (713) 660-0100.

XO 612: stereo 3-way crossover with high, mid and low level controls; usable in other mono formats.

IVIE (USA)

Ivie Electronics Inc, 500 West 1200 South, Orem, UT 84057. Tel: (801) 224-1800. Telex: 910-971 5884. UK: FWO Bauch Ltd, 49 Theobald Street, Boreham Wood, Herts WD6 4RZ. Tel: 01-953 0091. Telex: 27502.

5202: modular 2-way crossover with continuously variable crossover points; selectable slopes for high and lowpass filters; optional equalisation for HF drivers and Thiele tuned LF enclosures; phase reversal and test points for real time analyser. 5203: 3-way crossover similar to 5202 with crossover frequencies adjustable between 200 Hz to

60 🕨



BROADCAST MONITOR RECEIVER 150kHz-30MHz

We have taken the synthesised all mode FRG7700M communications receiver and made several well thought out modifica-tions to provide a receiver for rebroadcast purposes or checking transmitter performance as well as being suited to communications use and news gathering from international short wave stations. PRINCIPAL MODIFICATIONS: " Radically redesigned front end stages yielding improved noise figure and overload levels, TOIP —2dBm (originally —21dBm) * Balanced audio line output * Reduced AM distortion * Buffered IF output for monitoring transmitted modulation envelope on an oscilloscope * Mains safety improvements. The receiver is available in free standing or rack mounting form and all the original features are retained: 12 memory channels, mains or battery operation option, IF bandwidths 2.7kHz, 6kHz, 12kHz, digital frequency and time display, timer for unattended recordings or external switching, advanced noise blanker, all modes including NBFM with squelch. Stereo Disc Amplifier 3 and 4 * Peek Deviation Amplifier * Peek Programme Atten Illuminated Boxes, Circuit Boards * 10 Outlet Distribution Amplifier * Stereo Microphone Amplifier.

Turner Movements * PPM5 Dual In-line Hybrid * Stereo Microphone Amplifier...

SURREY ELECTRONICS LTD, The Forge, Lucks Green, Cranleigh, Surrey GU6 7BG Tel. 0483 275997

All professional audio for all professional people!

All Pro-Audio products are now available from Sony Broadcast, City Wall House, Basingstoke... ... and Pro-Audio service and spare parts are available from Sony Broadcast, Priestley Road, Basingstoke.



SONY. PRO-AUDIO Broadcast PRO-AUDIO

Sony Broadcast Limited, City Wall House, Basing View, Basingstoke, Hampshire RG21 2LA Tel: 0256 55011 Telex: 858424

Sony Broadcast Limited, Service/Spare Parts Department Priestley Road, Basingstoke, Hampshire Tel; 0256 794011. Telex: 858373 Sony Broadcast Limited, Niederlassung Köln, Bleriotstrasse 1-3, 5000 Köln 30, Germany Tel: 0221-59-3097/98 Telex: 8883042

Sony Broadcast Limited, Case Postale 414, 1215 Geneva 15, Switzerland Tel: 4122 985225/6 Telex: 28737



2 kHz and 800 Hz to 8 kHz; can also be used as

5306: six tunable notch filters in module matching other 5200 series modules; each notch has depth of 0 to 12 dB and tuning range of 50 Hz to 3.2 kHz; compressor to sustain feedback during tuning. Modules form part of 5000 System.

JBL (USA)

James B Lansing Sound Inc, 8500 Balboa Boule-vard, Northridge, CA 91329. Tel: (213) 893-8411. Telex: 674993. UK: Harman (Audio) UK Ltd, Mill Street, Slough SL2 5DD. Tel: 0753 76911. Telex: 849069.

5233/5234: electronic crossover systems for mono and stereo operation respectively; mono system 2-way and stereo 2-way or 3-way mono.

LINDSAY (UK)

Lindsay Electronics Ltd, Unit 5, Salome Works, Prospect Place, Trowbridge, Wilts BA14 8QA. Tel: 02214 64282.

TANNOY (UK)

Tannoy Ltd, Rosehall industrial Estate, Coat-bridge, Strathclyde ML5 4TF. Tel: 0236 20199. USA: BGW Systems Inc, 13130 South Yukon Avenue, Hawthorne, CA 90250. Tel: (213) 973-8090.

XO 5000: dividing network incorporating single point parametric equaliser; separate plug-in modules for the optimisation of the crossover characteristics of different loudspeaker systems.

TAPCO (USA)

EV-Tapco, 3810 148th Avenue NE, Redmond, WA 98052. Tel: (206) 883-3510. Telex: 910-449-2594. UK: Shuttlesound Ltd, 200 New Kings Road, London SW6. Tel: 01-736 0907.

CP-X: stereo 2-way and mono 3-way crossover. EX-18: stereo 2-way or mono 3-way electronic crossover.

TEASER WIREWORKS (USA)

Teaser Wireworks, PO Box 59346, Dallas, TX 75229. Tel: (214) 233-9362.

Model 400/400A: fixed frequency 2-way stereo crossover; features clip indicators; 10 dB cut and boost for each channel; versions with preset controls or knobs. Version 400A has adjustable crossover frequencies from 50 Hz to 15 kHz. Model 600/600A: 3-way stereo crossover field under the crossover frequency variable crossover frequency.

'A' version having variable crossover frequency; fixed version available with any specified cross-over frequency at 18 dB/octave; options include mono bass output and subsonic filters.



7613: modular electronic crossover, compressor and delay system; max system capability is 5-way.

PROAUDIO (UK)

Proaudio Ltd, 30 Wolsey Drive, on Thames, Surrey. Tel: 09322 21078. Drive, Walton-

PA23: crossover/limiter system for stereo 2-way operation; each band has separate level control, limiter and line-driver amplifier.

RSD/STUDIOMASTER (UK)

Recording Studio Design Ltd, Faircharm Trading Estate, Chaul End Lane, Leag, Luton, Beds. Tel: 0525 570621. USA: Studiomaster Inc, 1365C Dynamics,

Anaheim, CA 92806.

3- or 5-way stereo crossover systems; separate level controls for each band with adjustable crossover frequencies.

SCV (France)

SCV Audio, Batiment 3418C rue de la Jeune Fil, Zone de Fret Sud, F-10314 Roissy. Tel: (1) 862.43.04. Telex: 212940.

Stereo crossover for tri- or quad-amping systems; independent adjustment for output level and crossover frequencies on each channel in addition to limiters with LED indicators.

SOLIDYNE (Argentina) Solidyne Sri, Tres de Febrero 3254, 1429 Buenos Aires. Tel: 701-8622.

ANTIR-305: anti-feedback system, introduces a 5 Hz shift in the audio spectrum. **251-IN:** ambient noise controlled processor, expander/compressor/limiter, ambient noise controlled VCA changes output level tracking noise level.

UREI (USA)

United Recording Electronics Industries, 8460 San Fernando Road, Sun Valley, CA 91352. Tel: (213) 767-1000. Telex: 651389. UK: FWO Bauch Ltd, 49 Theobald Street, Boreham Wood, Herts WD6 4RZ. Tel: 01-953 0091. Telex: 27502

27502

521 Series: crossover system, 521 P holds four crossover cards with integral power supply, 521 E is identical but lacks power supply; two versions of the crossover cards are available with frequency nanges suited to high and low crossover points. Model 525: switchable stereo 2-way, 3-way or mono 4-way or 5-way operation; integral frequency counter to measure crossover frequency under adjustment to nearest Hz; LED indication of active controls in selected mode; separate level controls

Model 562: feedback suppressor containing five

Model 562: feedback suppressor containing five active notch filters and continuously adjustable high and low cut end filters. Model 567: PA processing system including input amplifier, headroom indicator, pink noise genera-tor, 10-band graphic equaliser, four frequency feedback suppressor, 2-way electronic crossover with internal nower supply

with integral power supply. **Model 950:** ambient noise controlled amplifier which monitors ambient noise through a roomnoise sensing microphone (eliminating that portion related to the PA signal) and raises the PA level in exact proportion to fluctuations in the room-noise level.

YAMAHA (Japan)

UK: Yamaha Musical Instruments, Mount Avenue, Bietchley, Milton Keynes, Bucks. Tel: 0908 71771. USA: Yamaha International Corp, PO Box 6000, Buena Park, CA 90620. Tel: (714) 522-9105.

F1040: 4-way crossover network with six switch-able positions at each crossover point; separate output controls for each band; also available as





SONY. Wireless Microphone



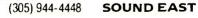
Eastern Acoustic Works, Inc.



MAIN DEALER IN THESE AND MANY OTHER FINE LINES COMPLETE SYSTEM DESIGN AND INSTALLATION


HARRIS AUDIO SYSTEMS, Inc.

1962 N.E. 149 St., N. Miami, Florida 33181









Better by design

CS.

16-2-1S

16-4-2S

24-4-2S

Announcing Soundtracs NEW S-series mixers. Value for money with even more facilities.

Based on the successful '16-series' range, the new 'S-series' mixers bring you more features and facilities that include: **NEW** inject points on all inputs and sub groups; **NEW** multi-voltage PSU selection; **NEW** 8 tape return facility; **NEW** comprehensive returns; **NEW** semi-modular construction with pluggable bus bars and inputs.

Soundout Laboratories Ltd. 91 Ewell Road, Surbiton, Surrey KT6 6AH, England. Telephone: 01-399 3392. Telex: 8951073/SNDOUT/G

WORLDWIDE DISTRIBUTION

America Soundtracs Inc, 262a Eastern Parkway, Farmingdale, N.Y. 11735. Tel: (516) 249 3669. Australia Klarion Pty, Regent House, 63 Kingsway South, Melbourne 3205. Tel: 0361 3801. Canada Omnimedia Corporation Ltd., 9653 Cote de Liesse, Dorval, Quebec H9P 1A3. Tel: 514 636 9971. Finland Disco Laitteet, Helsinki. Tel: 90-534 France Phase Acoustic, 163-165 Bd Boisson, 13004 Marseilles. Tel: 91 49 87 28. 134 Germany Audio Vertrieb, Peter Struven GmbH, Norderstedt. Tel: 040 524 5151 Greece Bon Studio, Athens. Tel: 3249 305. Holland Magro Nijmen by, Wolfskuilseweg 27, 6542 JB Nijmegen. Tel: 80-770910. Hong Kong The Radio People Ltd., 25 Chatham Road South, Kowloon, Hong Kong. Tel: 3-690217. Italy Ital Cida srl, Via Marmolada 17 BIS, Sorbolo, Parma. Tel: 0521-690158. Krinizi St, Ramat Gan. Tel: 735178/732044. Norway Hagstrom Musi 932101051. Sweden OFO Elektronik AB, Linkoping. Tel: 13 110241. Israel Barkai Ltd. 5 Norway Hagstrom Musikk AS, Oslo. Tel: 2 248090. Spain Comercial Lavilla, Legalidad 64-66, Barcelona 24, Spain. Tel: Switzerland Studio M&M, Schoenewerd. Tel: 64 4149 69. United Kingdom Don Larking Audio Sales Ltd, 29 Guildford Street, Luton, Bedfordshire LU7 2NQ. Tel: (0582) 450066.



This is a listing of mobile recording trucks, offer-ing multitrack remote facilities categorised by the country in which the facility is based.

AUSTRALIA

AAV-Australia Pty Ltd, 180 Bank Street, South Melbourne, Vic 3205. Tel: (03) 699-1844.

CANADA

Filtroson Mobile, 4 Careé des Bois, St. Thérèse, Quebec J7E 2R3. Tel: (514) 733-8166.

FRANCE

Le Voyageur, Société d'Enregistrement Laurent Thibault, Le Château, F-95300, Herouville. Tel: 446.54.59.

Publison Mobiles, 5-11 Rue Crespin du Gast, F-75011 Paris. Tel: 357.64.08.

NETHERLANDS

Mirasound, Langstrasse 51, NL-8131 BB Wijhe. 1826. el:

Studio Janssen, Nusseleinstraat 19, NL-5966 NH America. Tel: (04764) 1207.

SWITZERLAND

Heubi Mobile, Audiocom AG, CH-3210 Kerzers. Tel: (31) 95.57.42.

UNITED KINGDOM

Abbey Road Studios (EMI), 3 Abbey Road, London NW8 9AY. Tel: 01-286 1161. Biue Angel, 7 Derwent Road, Fulford, York YO1 4HQ, Tel: 0904 58436. Manor Mobile, The Manor House, Shipton-on-Cherweil, Oxford. Tel: 08675 77551. Mobile One, 29-30 Windmill Street, Tottenham Court Road, London W1P 1HS, Tel: 01-580 3744. The Mobile Studio (Rolling Stones Mobile), 2



This guide provides a listing of contractors for the construction of mobile recording units. Our service guide on studio designers and consultants (April 1983) details companies capable of designing such vehicles.

AFA (USA)

AF Associates Inc, 100 Stonehurst Court, North-vale, NJ 07647. Tel: (201) 767-1000.

AMPEX (USA)

Ampex Corp, 401 Broadway, Redwood City, CA 94063. Tel: (415) 367-2011. Telex: 348464. UK: Ampex International, Acre Road, Reading, Berks RG2 0QR. Tel: 875200. Telex: 847611.

AUDIX (UK)

Audix Ltd, Station Road, Wendon, Saffron Walden, Essex CB11 4LG. Tel: 0799 40888. Telex: 817444.

BOSCH (West Germany)

Robert Bosch GmbH, PO Box 429, Robert Bosch Strasse, D-1600 Darmstadt. Tel: 06151 808270. Telex: 419256. UK: Robert Bosch Ltd, Rhodes Way, Watford WD2 4LB. Tel: 0923 44233. Telex: 935244.

BRABURY (UK)

Brabury Electronics Ltd, Smitham Bridge, Hungerford, Berkshire RG17 0QU. Tel: 048-86 3511. Telex: 848760.

CLYDE (UK)

Clyde Electronics Ltd, Ranken House, Blythswood Court, Anderston Cross Centre, Glasgow G2 7LB. Tel: 041-221 5906/248 3001.

DELL (UK)

Dell Technical Vehicles Ltd, Broken ford Lane, Totton, Southampton SO4 4DX. Tel: 0703 860044/5.

Munro Terrace, London SW10 0DL. Tel: 01-352

RAK Recording Studios, 42-48 Charlbert Street, London NW8. Tel: 01-586 2012. Soundbox Mobile, 18 Clifton Villas, London W9.

Tel: 01-286 5490. Sutton Sound, 80 Queensway, London W2 3RL. Tel: 01-262 9066.

USA

USA Artisan Recorders, 1421-A SW 12th Avenue, Pompano Beach, FL 33060. Tel: (305) 786-0660. Chaton Recordings, 5625 Nauni Valley Drive, Scottsdale, AZ 85253. Tel: (602) 991-2802. Criteria Recording Studios, 1755NE 149th Street, Miami FL 33181. Tel: (305) 947-5611. Fanta Professional Services, 1213 16th Avenue S, Nashville, TN 37212. Tel: (615) 327-1731. Record Plant, 8456 W Third Street, Los Angeles, CA 90048. Tel: (213) 653-0240. Record Plant NY, 321 W 44th Street, New York, NY 10036. Tel: (212) 581-6505. Reelsound Mobiles, PO Box 280, Manchacha, TX 78652. Tel: (512) 472-3325. Roadway Recorders, 51 Glendale Avenue, Living-stone, NJ 07039. Tel: (201) 325-2056. Sanborn Productions, PO Box 120, Route 3, Ashland City, Nashville, TN 37015. Tel: (615) 254-6538.

Sound 80, 2709 E 25th Street, Minneapolis, MN 55406. Tel: (612) 721-6341.

Wally Heider Recording, 1604 N Cahuenga Boule-vard, Hollywood, CA 90028. Tel: (213) 466-5474. (No current information available.)

WEST GERMANY

Dierks Studios, Hauptstrasse 33, D-5024 Pulheim/ Cologne 33. Phone: (02238) 3333.



Telex: 477426

GERTENSLAGER (USA)

The Gertenslager Company, Wooster, OH 44691. Tel: (216) 262-2015.

HARRIS (USA)

Harris Corp, PO Box 4290, Quincy, IL 62301. Tel: (217) 222-8200. Telex: 404347. UK: Dynamic Technology Ltd, Zonal House, Alliance Road, Acton, London W3. Tel: 01-993 2401. Telex: 935650.

MARCONI (UK)

Marconi Communication Systems Ltd, Marconi House, New Street, Cheimsford CM1 1PL. Tel: 0245 353221. Telex: 99201. USA: Marconi Electronics Inc, 100 Stonehurst Court, Northvale, NJ 07647. Tel: (201) 767-7250. Telex: 9919752.

MVC & CROW (UK)

MVC & Crow Ltd, Darwin Close, Reading, Berks RG2 0RW. Tel: 0734-871654. Telex: 847056.

NEVE (UK)

Neve Electronics International Ltd, Cambridge House, Melbourn, Royston, Herts SG8 6AU. Tel: 0763 60776. Telex: 81381. USA: Rupert Neve Inc, Berkshire Industrial Park, Bethel, CT 06801. Tel: (203) 744-6230. Telex: 060629 Bethel, 969638.

RCA (USA/UK)

USA: RCA Broadcast Systems, Front and Cooper Streets, Camden, NJ 08102. Tel: (609) 338-3000. USA. Streets, Can. 2x: 834357.

UK: RCA Ltd, Lincoln Way, Windmill Road, Sunbury-on-Thames, Middlesex TW16 7HW. Tel: 09327 65511. Telex: 24246.

SIEMENS (West Germany)

Siemens Aktiengesellschaft, D-7500 Karlsruhe 21, West Germany. Tel: 0721 595 2428. Telex: 7826851.

THOMSON-CSF (France)

Thomson-CSF (france) Thomson-CSF, Division Radiodiffusion-Television, 94 Rue Du Fosse Blan, F-92231 Gennevilliers. Tel: (1) 790.65.49. Telex: 620573. UK: Thomson-CSF Equipment and Systems Ltd, Hunting House, Central Way, North Feitham Trading Estate, Feitham, Middlesex TW14 0UD. Tel: 01-751 6241. Telex: 934215.

KLARK TEKNIK Authorised worldwide distributors

AUSTRALIA Klarion Enterprises Propriétary Limited, Regent House, 63 Kingsway, South Melbourne 3205. Welephone: (03) 61-3801 AUSTRIA Peerless GmbH brlgasse 50, A-1120 Wien. Telephone: (0222) 83-22-24 HELGIUM Tirans European Music Koeivyverstraat 105, 1710 Dilbeek. Telephone: (02) 5691823 Gommimedia Corporation Limited 9653 Côte de Liesse Boad, Dorval, Quebec H9P 1A3. Tielephone: (514) 636 9971 CANADA DENMARK S C Sound ApS, Malervej 2, DK 2630 Taastrup. Telephone: (62) 99 88 77 FINLAND vores Ov Mankkaantie 32-34, 02180 Espoo 18. Velephone: 90-520311 EASTERN EUROPE Denis Tyler Etd 59 High Street, Great Missenden, Buckinghamshire, England. Telephone: (02406) 6262 FRANCE RégiScène 21 rue de l'Alouette, 94160 Saint-Mandé. Tielephone: 103) 74-58-36 GERMANY Hausmann Concert Electronic, Alt Tegel 12, 1000 Berlin 27 Telephone: (030) 4-33-60-97 GREECE Hon Studio. 14 Zaïmi Street, Athens 148. Telephone: 1011 3633572 HOLLAND Pieter Bollen Gehuidstechnick by Eondsruglaan 83a, 5628 DB Eindhoven. Telephone: (040) 424455 ITALY Fal C.I.D.A. S.E. Via Marmolada 17 Bis, Sorbolo, Parma. Telephone: (0521) 690158 JAPAN Hilbino Electro Sound Inc. Nishizawa Building, 4-6-8 Asakusabashi, Taito-ku, Tokyo II, Telephone: (03)-864-4961 NEW ZEALAND General Video Company Limited 63 Miramar Avenue, Miramar, Wellington. Ticlephone: (04) 881-169 PORFUGAL Vacentim de Carvalho CI SARI. Rue Nova do Almada 95-99, 1200 Lisboa. Telephone: (079) 367051/4 SINGAPORE Eltralinear International 4201 International Plaza, Anson Road. helephone: 22-10387 SOUTH AFRICA Coosseum Acoustics PCBox 23817, Joubert Park 2044, Johannesburg, Telephone: (011) 23-4541 SOUTH EAST ASIA Studen Revox Ura East) Limited 25th Floor, Arion Commercial Centre. 2-12 Queen's Road West, Hong Kong. Delephone: 5-412050/441310 SPAIN Singleton Productions viē Augusta 59, Desp. 804. Edificio Mercurio, Barcelona 6. Telephone: (03) 228-38-00 SWEDEN Intersonic AB Vretensborgsvägen 9, 80x 42 133, S-126 12 Stockholm. Ticlephone: 08-744 58 50 SWITZERLAND Dr. W. A. Günther Seestrasse 49-51, CH-8702 Zollikon-Zürich. Jelephone: 01-391-3939 LAIWAN

Fir fair Engineering & Trading Limited 7th Floor, 7 Jon Ai Boad, Sec. 2, Taipei Telephone: 321-4455

Distributed in the UK by:



"No noise, nor silence, but one equal music."

John Donne, 1571-1631.

The new Klark-Teknik highperformance DN30/30 graphic performance DN30/30 graphic equaliser offers much more than just a quiet ability to balance channels right across the audio spectrum. Thoughtful ergonomics are backed by a new circuit design breakthrough using ultra-stable microelectronic filter networks to cot parformance standards microelectronic filter networks to set performance standards comparable with Klark-Teknik's 'golden oldie' the DN27A. The DN30/30 is the equaliser to boost a studio's reputation, meet broadcasting specs in less rackspace, cut costs and equipment failures on the road equipment failures on the road — because ...

II I

It fits two matched high specification graphic channels into a single unit, each providing ½ octave equalisation over a full 30 ISO centre frequencies.

It gives fine fingertip low-requency control covering the subwoofer range down to 25Hz — with touch-sensed centre detents, selectable cut boost level range and fail-safe design giving extra certainty during live events. Its advanced design, tough construction, stringent testing and long burn in exceed even Klark-Teknik's previously high standards for reliability and consistent performance on the road.

For technical information ask for: Our DN60/RT60 Data Sheet Our DN30/30 Data Sheet. Our Application Notes on equalisation.

LUO


- 00



KLARK TEKNIK sound science

Klark-Teknik Research Limited Coppice Trading Estate, Kidderninster, DY11 7HJ, England. Telephone: (0562) 741515 Telex: 339821

Klark-Teknik Electronics Inc. 262a Eastern Parkway, Farmingdale, NY 11735, USA. Telephone: (516) 249-3660



A personal view of psy

Table 1

| dBu | volts RMS | voits peak-to-peak | | |
|--------------------|-----------|--------------------|--|--|
| - 100 | 7.75 μV | 21.9 μV | | |
| - 90 | 24.5 µV | 69.3 μV | | |
| - 80 | 77.5 μV | 219 µV | | |
| - 70 | 0.245 mV | 0.693 mV | | |
| - 60 | 0.775 mV | 2.19 mV | | |
| - 50 | 2.45 mV | 6.93 mV | | |
| - 40 | 7.75 mV | 21.9 mV | | |
| - 30 | 24.5 mV | 69.3 mV | | |
| - <mark>2</mark> 0 | 77.5 mV | 0.219 V | | |
| – <mark>10</mark> | 0.245 V | 0.693 V | | |
| 0 | 0.775 V | 2.19 V | | |
| + 10 | 2.45 V | 6.93 V | | |
| + 20 | 7.75 V | 21.9 V | | |
| + 30 | 25.5 V | 69.3 V | | |
| + 40 | 77.5 V | 219 V | | |

delay line'-or anything-sounded bad. Modern equipment is generally excellent; it has to be, the competition is fierce. Because of the weight of innovation and the clamour for custom, some manufacturers write their specifications to show their equipment in the best possible light. Then a reviewer gets hold of it and gives sets of results that although accurate, are difficult to interpret without considerable study and knowledge of test procedures. The pet T. Fletcher hobby-horse is noise measurement and interpretation; closely allied to this is the subject of overload—and this is the area that separates the men from the boysthe Studer from the Sanyo, (the Aston from the Austin?) Overload margin is the amount of extra signal that a piece of equipment will handle above the normal operating level. This amount varies considerably in different equipment.

T is now some time since any buyer

sional audio equipment has been able

to say that when used properly, the

'Bloggs special phase-corrected

of professional or semi-profes-

The human ear is a perverse instrument because of its logarithmic response-so for convenience, audio level measurements are also logarithmic, ie dB units. dBs are ratios-a figure of 6 dB merely shows that something is twice the signal voltage of something else. To get general understanding of absolute signal voltages between engineers, we use a device to refer everything to (a ratio of) a fixed signal voltage. In the UK this voltage is 0.775 V RMS; in the USA it is 1 V RMS-the difference between the two being about 2.2 dB.

The ear has an overall dynamic range of about 120 dB at mid frequencies. This statement has to be modified to include a time factor: there is no way at all that anyone can listen to a whisper at 30 ft immediately after Concorde has flown over (I get about 120 dBA in my back garden!) The ear possesses the extraordinary ability to apply an approximate 60 dB dynamic range 'window' to all it hears. Thus, on a quiet summer night, one can hear crickets about 1/2 mile away and if everything is extremely quiet, one can discern the sound of blood in one's own arteries. A noise of more than 60 (acoustic) dB higher than this will cause the 'window' to be moved up to accept the louder noise as comfortable. Once this has occurred, the low level sound will be placed below the threshold of hearing temporarily.

This effect is remarkably similar to a slow-reacting compressor-it is nature's own AGC with an attack time of between 5 s and several days.

There is no real answer to the question 'What is the absolute signal/noise ratio or dynamic range of the human ear?'-it depends on the programme content, the timing and dynamics of the input. Equipment that reproduces sound, ideally should be able to encompass everything that the ear can hear, with a safety margin.

Table 1 is an interesting look at what dB measurements mean in terms of volts: (0 dBu = 0.775 V)RMS)

The calculation for volts from dBu is:

| RMS voltage = .775 | antilog | $\frac{dBu}{20}$ | |
|--------------------|---------|------------------|--|
|--------------------|---------|------------------|--|

this is derived directly from

$$dB = 20 \log\left(\frac{V1}{V2}\right)$$

where $\frac{V1}{V2}$ is a voltage ratio.

It has become convention to measure audio signals in RMS volts (root-mean-square). For a sine wave, this is the same as an average reading-a sum of the shaded areas in Fig 1.

A microphone amplifier

Without going into noise theory, suffice it to say that the noise measured from a microphone amplifier should be within a couple of dB of the theoretical residual noise of a resistor of equal value to the microphone impedance. For a 200 Ω microphone the noise at the microphone input will be approximately - 128 dBu or 0.3 mV RMS. To this must be added the voltage gain of the microphone amplifier, say 50 dB. Then the noise at the output of the amplifier is -128 + 50 = -78 dBu. The maximum signal output of a

time of less than 1 s and a restore microphone amplifier will be in the region of +20 dBu, so the signal range from noise to overload point is - 78 dBu; 98 dB (note dB, -a ratio). This looks magnificent-however, it allows for no overload margin: all signals will be at the clip point of the amplifier. A realistic overload margin for a microphone amplifier is 22 dB-this allows for transient signals up to 12 times higher than peak level, so reducing our peak signal-to-noise ratio down to 98 - 22 = 76 dB—a respectable figure. down to

Mixers

With current (no pun intended) sophisticated mixing systems, basic mixing noise is down around the - 88 dBu figure for smallish mixers. Given a signal handling capability of up to +22 dBu this represents an overload/noise ratio of 110 dB. This is an interesting figure in that it gives the lie to the argument that a 16-bit digital mixer is going to be the ultimate-the reality is that a good analogue path can be at least 14 dB quieter than a perfect digital oneand will not suffer from quantising effects, restricted HF bandwidth, phase horrors and an affinity for kilowatts of power consumptions not to mention the cost.

Line in to line out of a good mixer should show a signal-to-noise ratio (noise-to-peak signal) of approaching 96 dB. This is using the conventional +8 dBu as a peak level.

Intermediate stages and ancillaries

Mixer equalisers add or subtract gain at different frequencies, making overload margin extremely important. If 10 dB of gain is added then the overload margin is reduced by that amount-so it is essential that an equaliser has a margin at least as good as a microphone amplifier. Later in the sound chain, level correction can be made and overload margin becomes less important, but

the practice is still to have about 12 dB in hand above peak level.

Limiters, compressors, delay lines etc, all have their own problems with overload margin. Most of these are sorted out-as far as the user is concerned—by the adoption of standard levels. Conventional professional equipment operates at 'nominal zero' indicating that +8 dBu is a sensible peak operating level while cheaper semi-professional equipment tends to work at '100 mV' which is approx - 17 dBu. A good way of using this sort of equipment is to crank it up till it cracks, then drop back 12 to 14 dBu and call that peak operating level. The lower operating level equipment will inevitably be more noisy or more prone to overload problems or both, but this is just an example of getting what you pay for.

The tape machine

Analogue magnetic tape works by magnetically lining up oxide particles in a pattern. 'Playback' is the sensing of this magnetic alignment by a sensitive detecting head. If too much level is pushed on to the tape, then all the particles are lined up identically and the tape is saturated. Unlike electronic circuits, the approach to overload is gradual, and partial saturation occurs several dB before complete saturation. This effect is sometimes known as 'tape compression'.

At the other end of the scale, the noise generated by tape is an effect of random magnetic alignment of the tape particles and-like the microphone amplifier—has a limit. This varies proportionally with the track width and tape speed. 1/4 in ¹/₂-track tape running at 7¹/₂ ins has a noise/overload ratio of approximately 68 dB, overload in this case being defined as the signal level where distortion becomes unacceptable-3% total harmonic. Because of the 'tape compression' effect, it is possible to work with a narrower overload margin than with a mixer (where the onset of distortion is sudden, and very audible) and this is usually set at 6 dB. It is then a simple sum to show what the best possible signal/noise ratio is from our tape machine: 68 - 6 = 62 dB.

This is quite a difference from our 96 dB possible on the mixer and demonstrates clearly the weak link in the recording chain. A 16-bit digital machine is an entirely different bucket of bits; the earlier figure of 96 dB noise to overload of a digital mixer or processor is still valid, as the tape becomes merely a data storage medium and the ratio is a function of the digital system not the

choacoustics-Overload

medium. Because overload is sudden and catastrophic, the overload margin needs to be more than for an analogue machine—similar to a mixer where the figure was 12 dB. A careful operator watching his levels could get away with 10 or even 8 dB making the signal/noise ratio 86 or 88 dB—a very acceptable figure and not only 4 dB than the best noise reduced analogue machine (¼ in stereo anyway) but with the added advantages of zero wow and flutter and excellent linearity.

Power amplifiers

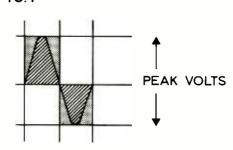
The arithmetic of overload margins with respect to power amplifiers is sobering if not frightening. Supposing that a system was designed so that at peak recording level a power output of 100 W is being delivered to the loudspeakers (not uncommon). This means that when listening to desk output, the possible overload drive before distortion could be 14 dB above this. In order to cater fully for this eventuality, the available power output from the amplifier would have to be 2,511 W! This is plainly not on for wageearning mortals and luckily, psycheacoustics come to the rescue to some extent. Transient clipping on power amplifiers does not get objectionable until the signal is well into distortion, so a figure of 5 times peak power is generally quite adequate for all but the most crystal-eared of our hi-fi half-brothers.

Disc systems

By disc, we mean round black things which revolve at 45 or $33\frac{1}{3}$ rev/min. The record pick-up is an electromechanical device which is designed to reproduce deviations of the disc groove. The level from the disc is proportional to velocity. 'Standard level' on a test disc is 5cm/s and practically, this corresponds to a music level of about 10 dB below peak recording level for a 'hot cut' single or 10 dB above peak for a compilation album.

Disc cutting processes are very sophisticated and, in order to achieve maximum signal/noise ratios, they run very close to the absolute overload point on the disc-this, strangely enough, is usually determined by the high level, low frequency component of the signal-where the grooves deviate most. This little explanation throws a considerable brick at those who extol the virtues of enormous overload capability for disc pre-amplifiers. The range between extreme records is about 20 dB-10 dB above that is more than adequate, more than that is merely a waste of

FIG.1



AVERAGE' = _____SHADED (SHADED+DOTTED)

good headroom which could be used to reduce noise. Extreme transients do not exist on record—they never got past the limiter or cutter head.

What does overload sound like?

Going back to the human ear, overload of acoustic power causes pressure and depression in the air adjacent to the ear drum to a greater extent than can be interpreted by the cilia in the inner ear. Information to the brain gets scrambled to an increasing extent with volume and even more interestingly, this effect is not equal for positive and negative going pressures. The 'overload' effect is not noticeable to the brain as a plainly distorted sound but in some way the asymmetric form of the information going to the brain gives a clear indication of the absolute volume level of the sound hitting the ear. This is a basic reason why signals which have significant second order harmonic distortion sound musically acceptable and partly why compressed material (tape compression or compressor/ limiter) sounds louder than it ought to compared to energy level metering.

Mixer/amplifier overload

Modern circuitry is designed with a peak operating level and an overload margin. By their nature, feedback amplifiers (all solid-state audio amplifiers) reach to within a few millivolts of their clip level with little appreciable distortion. At clip level the output voltage can go no further positive or negative and so stays at maximum (or minimum) voltage until the overload part of the waveform disappears. The clip effect is similar to a squarewave: this produces acoustic products above and below the applied frequency which are not musically related to the signal. The effect is a tearing, crackling sound which is disturbing and extemely unpleasant. Severe clipping distortion is certainly the most obvious nasty distortion effect.

Another form of distortion less often met nowadays is 'crossover' distortion. This is (or used to be) caused by sad transistor output stages which do not respond properly during the transition between positive and negative going voltages or currents. The effect is less obvious but more pernicious because the distortion is at its worst at low levels. This type of distortion is predominantly odd order where the harmonics produced are not musically related to the signal; thus the effect is disturbing and accounts for a considerable amount of adverse critiscism levelled at transistor circuitry in the early days of solidstate electronics.

Tape

Magnetic tape (analogue) creates distortion, however well the bias works. The non-linearity of the recording/playback process is well controlled over the dynamic range from noise (no signal) up to average recording level, but above that, distortion increases over the last 12 to 14 dB of signal until saturation occurs. The distortion is in the form of some second order (asymmetric non-linearity) and third order (squashing at positive and negative peaks). The effect is one of increasing loudness due to a combination of the second order psychoacoustic effect and a real compression, with the distortion limit being obvious by a rough or harsh quality caused by the rapid increase in nonmusical harmonics.

Ancillary equipment

Most 'bolt-on goodies' suffer from the same distortion effects as mixers and amplifiers: the odd men out are the gain-controlling elements—the

Ted Fletcher

compressors and limiters. These fall into two distinct categories as far as distortion goes. The first is the asymmetric type: valve compressors, FET limiters etc. These have nonlinear control circuits which produce second order distortion products when overloaded. The second category consists of VCA devices and some very elderly valve compressors. These both operate symmetrically and any non linearity produces third and other odd order harmonics. The 'second order' devices have two advantages in that they not only produce a musically-related distortion which is acceptable to the ears in small quantities; they also fool the brain into the loudness effectseeming more effective than they really are. A 'third order' device has to be much more carefully designed to produce a similar effect.

Disc

Record distortion is a highly complicated subject due to the number of variables in the seemingly simple action of removing sound from a vinyl groove. The distortions present are manifold and it is sufficient to stand in awe of those who can produce grooves sounding so good, when my distortion analyser finds them so indigestible (we do not mention the compact cassette!).

Power amplifiers and loudspeakers

It is complete folly to try to consider the 'sound' of a power amplifier. The amplifier/loudspeaker combination is a complete system and can no more be separated than a recorder from its tape or a disc from its pick-up.

The loudspeaker produces both acoustic and electrical distortions. The acoustic ones we hear directly; the electrical ones affect the performance of the amplifier. The most significant distortions created from the playback system are phase-related and are minimised by choice of good loudspeaker/amplifier combinations and acoustic treatment. A graphic equaliser will mask phase deficiencies but will not cure them.

System overload shows up in the extreme as amplifier clip which, as mentioned earlier, is not necessarily disastrous—the loudspeaker sees a suddenly reduced damping factor and turns the squarewave into a soggy sinewave—much nicer on the ears in very small doses. At high levels loudspeakers tend to show slightly asymmetric response and produce even order harmonics— again it sounds acceptable in small doses.

buriness

Tape levy

In early February, I took part in a debate organised by the National Music Council of Great Britain. It was put together by Bob Montgomery of the Mechanical Copyright Protection Society. The subject? Whether or not there should be a levy on blank tape or hardware. First of all, congratulations to the National Music Council for actually doing what the record industry should have done long ago, and that's get people with conflicting views together to discuss those views in public. Although it's unlikely that anyone present changed their views,

Secrets

Fish and chips, beer and skittles, eggs and bacon, PRS and Trevor Lyttleton. They all go together in the music business like a horse and carriage. So what is the PRS and who is TL?

The PRS, or Performing Rights Society, was established in 1914 to handle copyright on behalf of composers and authors. From the early 19th century, composers and authors have had the right to control the public performance of their works in Britain. In theory you have to ask the composer's permission before you perform his or her tune in public. Obviously this is impractical. Composers would spend so much time writing letters of permission and collecting fees, that they wouldn't have time to compose. That's why the PRS was created to act on their behalf. It's a non-profit-making society, with over 13,000 members, which in effect means virtually all British and Irish composers. By reciprocal agreements with similar organisations abroad, like BMI and ASCAP in America and GEMA in Germany, the PRS represents nearly half a million composers worldwide. If you run a radio 'station, or a restaurant, a dance hall or a bar, and you want to play any music in public, then one way or another you'll have to pay money to the PRS for a licence. The bigger you are, and the more music you play, then the higher the fee you pay. The only performances which are exempt are church services and occasional charity events. So every year the PRS pulls in around £40 million from Britain and abroad and it earns quite a few million more from investment.

Because the PRS is non-profit-making, all the money paid in has to be distributed to the composers, after administration costs (around 15%) have been deducted. In theory the people paying the PRS fill in forms which identify all the works performed, and so make it easy for the PRS to pay out royalties to the composers. A points system, which takes into account the length of the work (pop song or concerto) and the type of performance (village hall or Albert Hall) governs the amount of cash paid out. In practice, although radio stations and big concert halls are pretty accurate over their PRS returns, there is a vast pool of untraced and untraceable performances. On this score you've got to hand it to the PRS, they do their best at what is a virtually impossible task.

That's why, before Trevor Lyttleton started to row publicly with the PRS, few people outside the music business had heard of the society. But now, after over six years of editorial leaders in *The Guardian*, letters to the press from MPs, announcements in *The Times*, analysis in *Time Out* and snipes from *Private Eye*, the PRS is a household word. In fact the row has been going on for so long that most people have forgotten how it began.

Trevor Lyttleton is a lawyer and composer,

66

I'll bet that everyone learned something. I learned, for instance, that it's now official policy for the BBC to favour a levy, but on hardware rather than blank tape.

What a pity that so many of the people from the BPI and record industry press who have made the most noise about a levy weren't there to discuss their views. Were they afraid of learning something? But there was a good turnout from the music publishers and copyright bodies.

For what it's worth, the seminar hardened my conviction that the record industry, fragmented by in-fighting and handicapped by an appalling

best known for his contribution to the musical A Day in Hollywood/A Night in the Ukraine. This started life in a little theatre in Hampstead, transferred to Broadway and won a Tony Award. It also made headlines when the Marx Brothers' estate unhumourously sued all concerned because the production contained imitations of a Marx Brothers' act If the Marx estate had won, it would have put a stop to just about all entertainment on the American stage and screen, because almost everyone in comedy is impersonating someone else. Lyttleton the composer donned his lawyer's hat and together with a gaggle of American attorneys, successfully defended the show. But all this was 10 years after Lyttleton joined the PRS and started to find fault with the way it was run.

What he objected to was the lack of accountability. To cut a long and very complicated story short, the PRS operation is run by a council of directors made up from 12 composers and authors and 12 music publishers. These are elected by the members of the PRS. But only 14% of the total membership could vote, attend general meetings and receive corporate reports. The voting members were selected by the council and their identity was known only to the council. Not surprisingly, since 1914, when the PRS was founded, no one had been elected to the council unless they had been sponsored by the council. Lyttleton described this as a self perpetuating oligarchy and lobbied for a change.

The PRS argued that it is necessary to have a weighted system of voting to ensure that semiprofessional composers, who write music in their spare time, don't have as much voting clout as the most successful professional writers and the publishing companies. This is why around 400 members, who earn the most, have 20 votes each (the so-called supervoters) while the rest have either 10 votes or one vote or no votes. The PRS also argued against revealing the names of the supervoters, who effectively controlled the society and whose names were known only to the council, because it would embarrass those who weren't supervoters. They would immediately be identified as earning less, and thus seen to be less successful as composers.

The whole thing blew up, in most colourful fashion, in 1976 when *Music Week* quoted Lyttleton as saying "All we want is that the society be run properly, honestly and openly... there is no doubt that in the past PRS decisions have been made behind closed doors without the membership being aware of what was going on." The sludge hit the fan and the next week *Music Week* published a grovelling apology to the PRS and Michael Freegard, its general manager. But Lyttleton wouldn't apologise. So Freegard, backed by the PRS council and PRS money, sued Lyttleton. As Lyttleton prepared his case he also started to muster support amongst MPs and

BARRY FOX

PR image, is the worst possible body to be lobbying for a levy. How different things might have been if the campaign for a levy had been engineered by the copyright bodies, particularly the Performing Rights Society and the Mechanical Copyright Protection Society. These bodies are already geared to distributing royalties. Whatever their faults, they seem altogether a far more professional bunch of people than the 'gee whizz' record company executives who've let a fortune in profits slip through their fingers and now, like everyone else, don't like the feel of the recession.

journalists. If he ever tires of being a composer and lawyer, he could clearly do well as a PR man.

The libel case was dropped, one day before it came to court. Freegard and the PRS were ordered to pay costs. But Lyttleton wouldn't let things rest. He asked for a list of the supervoters, which the PRS promptly refused to provide. So Lyttleton sued the PRS. The High Court ordered the PRS to produce the list, but the PRS (with almost limitless funds available) appealed. Lyttleton buckled under the cost and backed down. Since then the PRS has been re-couping legal costs from Lyttleton out of PRS royalties payable to him for shows like the Broadway musical.' This has cost him over £2,000. But in all Lyttleton has spent six years of energy and tens of thousands of pounds on the campaign. The PRS has spent what must surely be hundreds of thousands in fighting back. Meanwhile the vexed question of the voting list went to the vote and the PRS members voted overwhelmingly to end the secrecy. So if you are a member of the PRS you can now ask to see the list of the 400 people who effectively control the society. Last year the law was changed with what became known as the 'PRS Amendment' to the Companies Act. As such, Lyttleton's campaign has been a victory for democracy. It's proved once again that if one man is prepared to spend enough time and money, and make enough noise, then immovable objects can be moved.

So how does Michael Freegard feel about the outcome? For anyone who has read or heard only Trevor Littleton's side of the story, Freegard's views come as something of a surprise. "Lyttleton had some good ideas on accountability," says Freegard. "And the matter he raised was going to be looked at by the council. But by that time Trevor Lyttleton was going to the courts." A little nervously I put the 64,000 dollar question to Freegard. Did he think he was right to sue Lyttleton, personally, using PRS money, and so unleash the full fury of a lawyer-composer-self-publicist scorned?

"With the benefit of hindsight I now know that I was badly advised to take personal action," says Freegard. "I should have withdrawn the writ, but by then the dispute was well under way. It wouldn't have resolved any problems."

Let's hope now that with the secret list no longer secret and Freegard big enough to say he was wrong to sue, the PRS can get on with its job of paying composers their royalties and Lyttleton can get on with his job of writing songs and earning money out of the law, rather than losing it. But let the last six years of trials and tribulations and expense for all concerned be an awful warning to any self-satisfied music business trade body which thinks it's too big to care about objections raised by individual members.

Synconfidence.

Shopping for a desk these days can be a chancy business. Limited budgets all to often mean limited equipment, limited performance – and limited potential for future expansion. It's a story that many smaller studios know to their cost.

Enter the SYNCON Series B – a mixer of unrivalled flexibility. Designed by AHB to grow with your studio, but with a minimum upfront capital outlay.

The in-line modular concept means that you can start with a basic 16 track format and, without factory modification, expand to a 44 input, fully automated console. For the 24 track user, the popular B36 (shown here) has 32 input/output modules, 24 track routing and 64 line inputs for remix.

The excellent design and superb sound-handling capabilities of the Series B puts it firmly in the Big League – but with a price tag that explodes the myth that a quality desk must necessarily set you back an arm and a leg!

We can confidently claim that the SYNCON Series B represents one of the best value-for-money deals in today's market.





69 Ship Street Brighton BN1 1AE Tel. (0273) 24928 Telex 878235 MBIAHB G

Allen & Heath Brenell (USA) Ltd Five Connair Road Orange, CT 0477 Tel. (203) 795 3594 Telex 643307

Live Sound

VER the last ten years the Rockpalast festival has undoubtedly become the premier European media rock event. It is staged at the Essen Grugahalle in West Germany in early April and is sponsored by the West German television service, WDR. The event has acquired something of a reputation for presenting only the very top internationally known bands, usually featuring two or three major acts in a 6 hr spectacular. In 1981 it was the Grateful Dead and The Who. The 1982 event featured the Rick James Band, Van Morrison and The Kinks, with no support acts to pad out the show. The concert itself starts at 10 o'clock on a Saturday night and runs through until about four in the morning, although the WDR television build-up gets underway about an hour earlier.

There is a real festival atmosphere about the whole thing with the audience in high spirits long before the first act takes the stage, having been warmed up by the television preamble which is relayed live to the audience over a large-screen projection system at the back of the auditorium.

From what I can make of the WDR running order it seems that live television coverage was taken by Denmark (DR), Norway (NRK), Sweden (SVT), the UK (BBC), French Switzerland (SSR) and France (A2F) and was recorded for subsequent use by Finland (YLE), Luxemburg (RTL), Austria (ORF), Czechoslovakia (CST) and Hungary (MTV). In addition to this, WDR also provided stereo radio coverage to nine German stations, two Swiss stations, and to Denmark, France and Holland. I was informed that apart from the Eurovision Song Contest and occasional special events like the Royal Wedding in 1981, Rockpalast attracts the largest international audience of any Eurovision networked programme, so this should serve to illustrate the scale of the event we are looking at. The entire presentation relies entirely on the technical competence of the crews and engineers responsible for the various aspects-sound, lighting, outside broadcast units, stage hands, etc-for its success. All of these, as well as the bands themselves, have to be co-ordinated and have to work together as one integrated team-especially with so much going on and with a very tight schedule to work to due to the live television coverage. Having set the scene, the remainder of this article deals therefore with the technical production of Rockpalast as I

Essen in April 1982.

Venue

The Grugahalle is on the outskirts of the town and is a large, 10,000-seat arena which is not unlike Wemblev except that it is much less spartan and is acoustically far better suited to the performance of music. The reverberation time of the building is surprisingly short for so large a space-to such an extent that WDR's sound engineers have to resort to special microphone techniques to capture any audience reaction from the hall at all. The

witnessed it at the Grugahalle in any control channel from the desk. The desk was also by Avo Lights but has been customised to Tasco's specifications. It offers 84 channels via three preset groups and has 12 matrix masters. One of its special features is a 10-program computercontrolled chase facility, which enables up to ten complete 84channel sets to be programmed in and brought up in sequence, WDR provided the lighting designer/ engineer, Roger Searle, with an onair TV monitor and four preview monitors all in colour to enable him to access the effectiveness of his plots as seen by the cameras.



general layout of the place is shown in Fig 1. All the essential facilities for rock music presentation are provided including a very large and rugged stage with direct truck access, full power supply for large lighting rigs, and ample dressing room accommodation. Immediately behind the stage is a large fover which, for Rockpalast, was converted into a makeshift interview and discussion studio to provide fill-in material during the changeover periods between bands. Unfortunately the only access to the dressing rooms and admin offices was through this foyer, but I don't think anyone did actually come bursting through in the middle of a broadcast.

Lighting

The lighting system was provided by Tasco London and comprised a huge aluminium truss canopy covering the entire performance area of the stage and fitted with 400 1 kW 110 V lamps wired in series pairs across a 220/240 V supply. These were fed from three Avo 72-channel dimmer racks rated at 2 kW per channel, each rack having its own pinboard patching system to enable any dimmer channel to be assigned to

Other lighting provisions included four follow spots with operators perched up in the lighting grid, a bank of motorised laser beam projectors and something like half a dozen super-trouper follow spots dotted around the sides and back of the hall on galleries as shown in Fig 1. It was quite a system and I am glad that it was not me who was paying the electricity bill.

Sound reinforcement

Tasco London also provided the sound reinforcement and it was one of the best systems I have heard at a live concert. The rig being used was Tasco's prestigious 40 kW Harwell system-which has a number of unique features and which is used only for tours by top international artists.

The loudspeaker system and its associated power amplifiers are based on a modular concept and are built up in sections to suit the size and layout of each auditorium. One complete section comprises separate cabinets for sub-bass, standard bass, low-mid and a combined high-mid/ top and is fed from its own amplifier rack employing BGW 750 amplifiers for the low frequency cabinets, a

BGW 250 driving the low-mid and an Ameron DC300A driving the high-mid/top cabinet. All the cabinets are of regular rectangular form, have identical base dimensions and scrim-covered fronts, so a complete system looks like a huge black wall, and is very stable when stacked. It is altogether neater and more convenient than stacking up piles of awkwardly-shaped bins and horns-not that the Harwell is by any means the first to adopt this concept, as TFA-Electrosound's Turbo system is similar and the old RSE systems were of this form 12 years ago.

The internal design and driver complement of these cabinets is also unusual and interesting. Inside the sub-bass cabinet is an 11 ft folded horn driven from the rear of the cones of two Gauss 4580 15 in units, with the front of the cones working into a small compression chamber. The standard bass cabinets contain two folded horns driven by a pair of Gauss 4581 15 in units, with the front of both drivers feeding into a 3 ft 6 in horn and the rear of both feeding a 7 ft horn-the general idea being that the $\times 2$ path length difference between the two horns will produce a 180° phase shift thereby enabling the output energy from each driver to be maximised by driving from both sides of the cone simultaneously.

The entire mid and high frequency section is based on the ring transmission principle. Although this is not an entirely new concept, no one, to the author's knowledge, has tried this approach for anything other than small high frequency devices, and, certainly, Harwell have come up with some very original engineering designs. The low-mid cabinet accommodates a large moulded glass fibre horn flare which is terminated with an annular ring entry of something over 12 in in diameter, and has a large concentric phasing plug. This is driven off the edge gap of a pair of Electro-Voice EVM-12L 12 in cone loudspeaker units mounted face-toface thereby providing an annular ring source with which to drive the horn. The high-mid cabinet is not dissimilar except that it is smaller in order to handle the shorter wavelengths, and the annular ring horn entry is converted to two diametrically opposite standard 2 in throat entries by means of an extremely complex aluminium casting. There is also a long throw version of this cabinet which has a different flare rate and four 2 in throat entries. Two or four JBL 2441 compression drive units are fitted as appropriate and

68

Rockpalast

accommodated within the same cabinet are four JBL 2402 'bullet' high frequency drivers which, of course, operate on the ring transmission principle anyway.

The sub and standard bass cabinets are the same physical size and are rated at an incredible 800 WRMS each. The combined size of a lowmid and a high-mid/HF cabinet stacked is also the same, but these are rated at 400 W and 200 WRMS respectively. The stacking arrangement as used for Rockpalast is shown in Fig 2. The entire system was stacked on either side of the stage and nothing was flown. Note that the only concession to near field coverage is the inclusion of just a single mid/HF section amongst the standard bass cabinets on the second tier of the stack, but it would seem that mid range level was intentionally rolled off at the front of the hall as previous experience has shown that apart from making communications difficult for the WDR cameramen over the intercom system, the SPL actually causes audio modulation of the pictures due to vibration of the camera lenses.

A Harwell SFX modular crossover system was employed to provide 4-way active crossover and an additional 80 Hz lowpass filter for the sub-bass cabinets. The crossover frequencies are-bass: up to 200 Hz; low-mid: 200 Hz to 1.6 kHz; high-mid: 1.6 kHz to 8 kHz; HF: 8 kHz up. The filters have an unbelievable slope rate of 36 dB/ octave and are phase-aligned to the loudspeaker system, but do not contain any form of limiting or compression. This latter function is performed by a pair of the new dbx 165 Over Easy compressor/limiters operating full band on the main outputs from the desk. A pair of Klark Teknik DN27 1/3-octave graphic equalisers in conjunction with a Klark Teknik DN60 real time analyser were used for system alignment and auditorium EQ.

The main mixing desk was a fine example of the ubiquitous Midas PR series live performance consoles which had been extensively customised to Harwell specifications. It is a 40-channel, 8-group stereo monster built in two halves-a 25-channel input section and a 15-channel input plus subs and master section-and is very smartly finished with solid light oak trim. The input modules are the all-singing, all-dancing PR/05s with LED ladders alongside the faders and full parametric mid band FO. The Harwell mods include the provision of an FX insert button on each module and the addition of

four auxiliary send modules to each monitor desk and to the fleet of outhalf of the desk which are interlinked to provide two groups of four auxiliaries or one of eight.

The effects and outboard processing facilities provided are extensive for a touring sound system. The effects rack houses a Roland RE-555 chorus echo machine, an Eventide H949 Harmonizer, a Lexicon 224 digital reverb system with full remote control from the desk, and Eventide 1745M and Lexicon Prime Time DDLs. The outboard processing rack housed two dbx 900 series main frames, one of which was filled with dbx 904 noise gate

side broadcast and mobile studio vehicles parked up outside the hall.

The entire system was under the very capable supervision of Tasco senior sound engineer, John 'Skin' Gadenzi, who, besides having overall responsibility for the rig itself, mixed for the Rick James Band and assisted Van Morrison's engineer Peter Grainger and The Kinks' engineer Mike Ponszek, both of whom had travelled over with the bands from America. When working with the bands' own engineers, Skin generally looked after the masters, set up and operated the effects and



and then either direct to BGW or Ameron power amplifiers or via crossover units as appropriate.

There was quite a variety of monitor loudspeaker types in use ranging from basic Martin Audio LE200 'wedges' with inbuilt passive crossovers and Martin 2 x 15 in plus horn 2-way bi-amped drum monitors. to a full 4-way side-fill system using a combination of bass and low-mid cabinets as used for the main auditorium system and JBL radial horns and compression drivers. In all there were 16 wedge-type cabinets, two drum monitors and two large side-fills-quite a system. and one which must have kept Gary pretty much on his toes throughout the night, especially with three bands to contend with.

Mobile Studio

Besides being broadcast live, the entire proceedings were being recorded for subsequent commercial use by the Dierks 24-track mobile from Cologne—a very impressive mobile indeed in the very experienced hands of Jürgen Krämer. Two recordings were being made, a 24-track for subsequent studio mixdown and a live 2-track stereo mix. A major German operator, Dierks has two permanent commercial studios, a research studio in Cologne and two mobiles. Whilst the desks, monitor loudspeakers, on-air and preview television monitors and certain other facilities are permanent to each mobile, the microphones, tape machines, outboard effects and processors are readily interchangeable between the two mobiles and the three permanent studios, so there is an infinite variety of facilities and equipment available.

Due to its 44-channel capability, the Dierks mobile was the first taker of the sound feeds from the Tasco stage box. In the mobile, some channels-tom-toms, miscellaneous percussion, brass, etc-were submixed and the rest were raised to line level before 28 line sends were provided for onward transmission to the WDR TV OB unit. The WDR radio OB was fed with the mixeddown stereo programme direct.

Dierks' desk is a rather fine and remarkably compact MC1 600 series console in 36/24 format. There are also K + H OY monitors, dbx 20/20 computerised analyser/equaliser, UREI stereo limiter and two 12channel LED PPM 'ladders' used to monitor the 24-output groups from the desk. Additional facilities carried on this particular occasion included an Eventide H910 Harmonizer, EMT 70



modules and the other with dbx 903 compressor/limiter modules, an Orban 672A 4-band stereo parametric equaliser and two Klark Teknik DN27 1/3-octave graphic equalisers. In the main, the RE-555, the H949 and the 224 were used on vocals and the two DDLs brought in on various instruments and backing vocals. The noise gates were used extensively on the drum kits, while the compressor/ limiters were employed mainly on lead and bass guitars, saxes, etc. A full patch bay is the nerve centre of the system-an unusual feature of touring systems. A Revox B77 tape machine was also provided for the Rockpalast fanfare and for the backing tracks to the Kinks' opening sequence

Continuing our journey through the system, we end up back on stage where the stage box is to be found at the other end of a bundle of multicore cable emanating from the patch rack. This is a mammoth affair providing 80 transformercoupled 3-way splits. The complex box of tricks accepts all the microphone and DI feeds from the stage and splits them to provide independent and fully-isolated input signals to the sound reinforcement desk, the outboard processing equipment and kept an eve on the umpteen VU meters and overload LEDs. Much of the working mix for a live concert is done on the subgroup faders and the eight groups were lead vocals, backing vocals, guitars, keyboards, bass, brass/wind, drums and other percussion and effects remix.

Monitors

The onerous responsibility for this not very rewarding (because you can never actually hear the result of your own endeavours) and largely unsung task fell to another Tasco staff engineer, Gary Marks. As there was no trace of any howlround and none of the artists complained about the monitor levels, he too must have done a good job.

The heart of the monitor system was one of those equally ubiquitous Midas PR series 28/8 monitor desks but in this instance, it was used as a 28/10 by pressing two unused auxiliary sends into service as two more main outputs. No oak trim this time, as this desk is usually tucked away behind the stage left loudspeaker stack out of sight. Each of the ten outputs from the desk was fed to a Klark Teknik DN27 graphic

Live Sound - Rockpalast

reverb system and a Dolby noise reduction rack.

The multitrack tape machine was an Ampex MM1200 2 in unit using SMPTE timecode and the stereo mix was recorded on a Telefunken M15A $\frac{1}{4}$ in $\frac{1}{2}$ -track machine. There were other machines in the truck but these were not in use.

The truck itself is, of course, fully insulated with an acoustically designed interior and has all the essential facilities for creature comfort including a well stocked pantry and bar. It is very well laid out and comfortable to work in which is conducive to getting the best results.

Radio OB

Under the watchful eye (or should it be the listening ear) of WDR sound engineer Christoph Gronare, the radio OB received the live stereo mix from the Dierks' mobile, the house stereo mix from the sound reinforcement desk and feeds from a number of ambience microphones in the auditorium and, from these three sources, he produced the stereo radio broadcast. In addition to these, he also received feeds from the announcer's and interviewer's microphones in the temporary studio backstage, and the soundtracks from the films and videos used for interval material along with the studio presenter's comments and introductions from the main studio in Cologne, and these he used to mix the interval presentations between bands.

The desk was a custom 20-channel production console built by WDR's own engineering department using a variety of standard commercial modules including Siemens pan/ auxiliary modules, Feiltek equalisers and Danner faders. Monitoring was on Spendor, Bosch and Sony.

The output from the OB was sent to a Deutsche Bundesposte (DBP) 'Messwagen' parked up alongside from where it was transmitted by landline direct to the Frankfurt Eurovision centre for international distribution. feeds from the ambience microphones in the auditorium and these

Television OB

In total contrast to the radio OB, its television counterpart is a very large, busy and extensively-equipped articulated truck. It is divided into three separate compartments, sound at the rear, production control room at the centre and vision at the front. The sound control room has a window through to the production control room so that the sound engineers share the on-air and preview monitors next door with a saving in space and equipment.

The WDR television people prefer to do their own sound mix but the OB is only equipped with a 28channel desk so some sub-mixing was necessary in the Dierks mobile and a further drum sub-mix was done in the TV OB on a Studer 16/2 outboard mixer before feeding the main console. In addition to the stage feeds received via the Dierks mobile, the TV OB also received

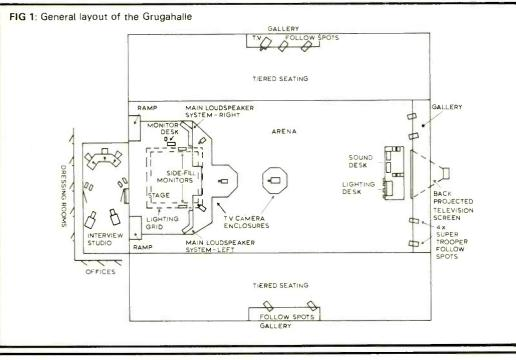


FIG 2: Stage left loudspeaker stack

| 1-6-8 KHZ | HIGH MID/HF | HIGH MID / HF | LONG THROW High Mid/ KF | LONG THROW High Mid / HF | HIGH MID/HF | HIGH MID/HF |
|---------------------|-------------|---------------|----------------------------|-----------------------------|-------------|-------------|
| 200 Hz - 1-6 kHz | LOW MID | LOW MID | LOW MID | LOW MID | LOW MID | LOWMID |
| 40-200 Hz | BASS | HIGH MID/HF | BASS | BASS | BASS | BASS |
| (80Hz | SUB BASS | SUB BASS | SUB BASS | SUB BASS | SUB BASS | SUBBASS |

phones in the auditorium and these were sub-mixed in two small Sennheiser portable mixers—so the sound control room was literally bristling with mixing desks. The main console was a Telefunken 28/1 purpose-built television desk and the outboard equipment in use included a Lexicon 224 digital reverberation system, a Lexicon Prime Time DDL and an Eventide H910 Harmonizer, with a UREI peak limiter and a Universal Audio 565 band-stop filter/2-band parametric equaliser both used on the main output. The monitors were again Spendor and the control room was also equipped with two Telefunken M5 1/4 in tape machines, one 1/2-track and one fulltrack, although these were not in use

There were around 10 TV cameras in use including two portables for close-ups and in use in the interview room with six full size studio units in the auditorium.

The programme presenter and the video and cine interval material was fed in from the WDR main studio to the production control room in the OB and the produced programme was sent from there via the DBP messwagon and DBP landlines to the Eurovision Centre at Frankfurt for international distribution.

Microphones

The microphone system was for the most part common to the sound reinforcement and monitoring systems, to the Dierks mobile and to the WDR radio and television coverage. Almost every microphone used on stage was by AKG and the general miking practice adopted was much the same for all three bands.

To start with, the band line-ups were as follows:

The Rick James Band:

front vocals, two keyboard sections, four brass, drums, large percussion section, electric bass, electric 6string guitar and four backing vocals.

Van Morrison:


front vocals, backing vocals, trumpet alternating with *Prophet 5* synth, sax, flute, Irish pipes, keyboards section, grand piano, two drum kits, electric bass and electric 6-string guitar.

The Kinks:

front vocals, three backing vocals, two electric 6-string guitars, electric bass, full drum kit and a heavily amplified keyboards section.

Most of the front and backing vocal mikes were AKG D330BT hypercardioid dynamics with their response contour switches set for moderate bass roll-off (-15 dB at 100 Hz) and moderate presence lift (+2 dB at 4 kHz). The notable exception to this was Van Morrison, who was brave enough to experiment 72

HALL& OATES CONTRIBUTE TO A MOVING EXPERIENCE.



Rescuing deserted housing in the South Bronx is part of what the Erma Cava Fund is all about. Then it's turned into comfortable, affordable housing for the area's seniors.

Daryl Hall & John Oates found this ongoing project a worthy one indeed. In fact, they contributed two one thousand dollar awards to the Erma Cava Fund. And the Ampex Golden Reel Award made it possible. It's more than just another award. It's a thousand dollars to a charity named by artists receiving the honor.

For Hall & Oates, Voices and Private Eyes, were the albums, Electric Lady and Hit Factory were the recording studios, and the seniors were the winners.

So far, over a quarter of a million dollars in Golden Reel contributions have gone to designated charities. For children's diseases. The arts. Environmental associations. The needy.

Our warmest congratulations to Hall & Oates, Electric Lady, Hit Factory, and to all of the other fine recording professionals who've earned the Golden Reel Award.





Live Sound - Rockpalast

with the new AKG C535EB super cardioid pre-polarised capacitor vocal mics with superb results. This same mic was used by their flute and Irish pipes—again with excellent results.

Rick James's and Van Morrison's brass section—comprising trombones, trumpets and saxes—used more AKG D330BTs, but this time set for a flat frequency response.

Most electric guitars were miked in front of the speaker cabinets using more AKG $D330BT_8$, again set flat, although Shure $SM57_8$ were used on the Kinks' guitars. The electric basses were miked from the speaker with an AKG D12 or Dled—or both.

The drum kits were all treated much the same way with some odd exceptions-again for The Kinks. The general pattern was AKG D12 inside the kick drum with a damping cushion; floor tom-toms, all rack toms and snare drums miked from the top skin only using an AKG D125 general purpose dynamic cardioid to each drum; more AKG C535EBs were used on the hi-hats and AKG C414 condenser mics were used as overheads to pick up cymbals and the overall kit sound. The additional percussion instruments included a pair of pedal tympani which were miked with AKG D202s from the top skin, bongos miked with one C535EB between a pair of drums, congas miked with one AKG D125 between a pair, shells—again a D125 and timbales, with a D125 inside each drum from beneath. There was also a full set of Syndrums, but these were wired to a Pollard Syndrum Quad Control Unit and Dled. The Kinks' variations were that Sennheiser MD421s were used on kick drum, floor tom and large rack toms, and Shure SM57s were used on the standard rack tom array and on the snare drum. The placings were as for the AKG microphones on the other kits.

That just leaves the various keyboard set-ups to consider.

The Rick James Band had two complete keyboard set-ups and these were positioned on risers, one on each side of the forestage just inside the main loudspeaker stacks. The stage left set-up comprised a Yamaha CP80 stereo electric grand piano, a Rhodes 88 stage piano and a Hohner D6 Clavinet. These were sub-mixed on a Mavis 12/2 desk and Died straight into the stage box, with the musician relying on one of the Martin LE200 wedge monitors to hear what he was playing and using no backline amplification as such at all. The stage right set-up comprised an Oberheim OB-Xa programmable synthesiser, an ARP String Ensemble and a Minimoog synthesiser, again mixed down on another Mavis 12/2 and Dled. This musician also relied on the monitor system but had a small Fender combo at the rear of the riser facing offstage, and this was miked using an AKG D330BT set flat as a broadcast feed only. As regards the sound as heard on stage by the musicians, it should be noted that each keyboards riser was almost right in front of a large 4-way side-fill monitor stack in addition to the small wedge monitors, so there was probably no requirement for any additional backline amplification anyway.

Van Morrison's keyboard system comprised a Steinway grand piano and a Hammond B3 electric organ. The Steinway was fitted with Magnasound transducers and Dled, and had an acoustically absorbent blanket covering the floor immediately underneath the instrument. The B3 was equipped with two Leslie L122s, one of which was used on stage while the other was shut away in a spare room off stage and miked up using an AKG D12 for the LF section and an AKG D330BT for the HF. Again, there was no backline amplification other than the Hammond Leslie and another monitor.

The Kinks used a Kawaii electric grand piano with Korg *Trident* and *Prophet 5* synthesisers. These were sub-mixed on a Yamaha 12/2 desk and besides being Dled into the stage box, were also fed to a large ML keyboards amplification system comprising an MXR 31-band graphic equaliser, an Ashley 3-way active crossover unit, large Yamaha power amplifiers and two 15 in, two 12 in and two compression-driven radial horn loudspeaker units.

In addition to the microphone setup and DIs used on stage, the WDR radio and television OBs were using quite an extensive system of microphones to pick up audience reaction and the general ambience of the stage sound as heard in the hall over the main sound reinforcement loudspeaker system, and the signals from these microphones, were mixed in with the straight feeds from the stage microphones. WDR's television sound engineer, Winfried Pannel, was careful to explain that in the past they had experienced difficulties in achieving an acceptable degree of hall ambience due to the very dry acoustics of the auditorium, and if the microphone provision for this purpose seemed excessive, there was good reason for doing it that The audience reaction was way. recorded as it would have been heard by the bands on stage using four AKG D224 2-way dynamic microphones mounted in polished glass parabolic reflectors, mounted two on each side of the stage just inside the main loudspeaker stacks, while the hall ambient sound was picked up with four Sennheiser MK810 shotgun microphones mounted up on the camera/lighting galleries. These were supplemented by three roving radio microphone systems used to provide specific accentuation of any particular part of the auditorium—for example, if one section of the audience burst out into song. The four reflector microphones certainly looked very impressive and futuristic perched up on stage facing back at the audience, but 1'm afraid that besides reflecting sound, they are also excellent reflectors of light and my several attempts to photograph the installations were an utter failure.

Critique

Apart from the odd problem here and there - like the sudden breakdown of the television coverage resulting in a ten or 20 minute break in transmission which had technicians running frantically hither and thither-everything went fairly smoothly. The changeovers went well and the event generally ran to time. The atmosphere in the hall was absolutely electric from the time the Rick James Band came on until The Kinks brought the festival to a really highly-charged close after three encores and tumultuous applause and foot-stomping at around half past four. But for me. Van Morrison was the highlight of the night.

The sound was good for all the acts, and I was particularly impressed by the way Skin mixed Rick James-a band he had never heard until the Rockpalast rehearsals a day or two previously. Van Morrison's first couple of numbers were not at all together, but as the band settled down on stage and the two guys at the desk, Van Morrison's own engineer, Peter Grainger, ably assisted by Skin-got used to working together, the whole show just seemed to slip into place and produced one of the best live performance mixes I have heard for a very long time. You could actually hear Van Morrison's two drum kits tighten up as Skin worked his way through the rack of dbx noise gates and compressors-and in my experience, it is very rare indeed to find an engineer on the road who really knows what he is doing with noise gates. The Lexicon 224 was 'tuned in' to Van Morrison's vocals and a touch of desk EO was used to give a little more bite so the vocals came clear and clean over the top of the band. Technically I found The Kinks somewhat disappointing with the engineer continually struggling to get any projection from Ray Davies' gravelthroated vocals. The Harwell rig is capable of a lot more than it was giving at that particular time, and I can only put it down to the mix. Using a freshly-calibrated SPL meter set to A-weighting and slow response. I measured a mean level of 100 dB at the back of the auditorium

with peaks at 106 dB, while the DN60 showed a reasonably constant level between 60 Hz and 4 kHz and a 6 dB/octave roll-off above, measured on a C451/CK1 at the back of the hall.

The crowd, however, suffered no such technical reservations and obviously enjoyed every minute of a reminiscent hour and a half of solid rock and roll delivered with a lot of energy and excitement which had them stamping their feet, jumping up and down and clapping their hands above their heads at every available opportunity.

Meanwhile, outside in the Dierks' mobile, Jürgen Krämer was doing great things on his MCI 36/24, achieving a very tight, punchy stereo mix, and I would be surprised if the mixdown from the 24-track gets very much better. The sound in the mobile was quite different from that inside the hall, with generally better definition and detail, but over a pair of Spendors and in an acoustically designed control room, as compared to a huge, sectionalised loudspeaker system feeding a 10,000 seat auditorium, this would hardly be surprising. The Kinks' mix in particular was much better than in the hall. I was not so impressed, however, with the WDR television OB mix, which I found somewhat bland by comparison and lacking drive-even allowing for the fact that it was in mono-but when added to the picture, the overall broadcast did reflect the atmosphere of the occasion.

I must confess to having found my visit to Essen for Rockpalast most interesting. The event is guite unique and has no parallel in the UK, even though most of the technical support for the concert itself came from our own shores. It was very well organised indeed and everybody involved worked together as a team with excellent results. For my part, I would like to thank the Tasco sound, lighting and stage management team, the people from Dierks mobile, the WDR radio and television crews and the musicians and roadies with the bands themselves for their willing co-operation in providing the fodder for this article by answering all my questions despite language difficulties at times, and in allowing me free and unhindered access to all technical areas with my camera and notebook. I would particularly like to thank Tasco for their much appreciated hospitality in Germany. Later in the day, after the Grugahalle had been stripped out, the three trucks were rumbling their way across Europe back to London for the Country Music Festival at Wembley the following night and to start rehearsals for Status Quo's European tour which was scheduled to take to the road the following week. So who'd be a roadie, anyway?

72

The Fl System by Sony





The PCM-F1 digital audio processor:

Available in two versions, PAL or NTSC the PCM FI can be used in conjunction with any V.C.R. recorder.

YF

I VIDEOCASSETTE-RECORDER SL-2000

Coupled with the SL.FI portable Betamax, the PCM FI provides a portable digital recording system with phenominal performance.

The Servo control system of the SL.FI Betamax will allow absolute synchronization of the recorded material at all times and enables subsequent transfers to be made directly to 35 or 16 mm film or video.

For Studio use, interface the PCM FI with any of the new Type 5 SONY U/Matic recorders.

Editing can be performed using a standard U/Matic video editing facility to an accuracy of \pm two frames i.e. 80 ms-P.A.L.

Quantization 16 bit linear or 14 bit linear (switchable) Frequency response: 10-20,000 Hz \pm 0.5 dB Dynamic range more than 90 dB 16 bit more than 86 dB 14 bit Harmonic distortion less than 0.005% 16-bit less than 0.007% 14-bit Wow & Flutter beneath measurable limits

For serious audio editing and subsequent transfer to disc, the recorded signal from the PCM FI can be transferred to the Sony PCM 100 or PCM 1610 digital audio systems and edited using the DAE 1100 digital audio editor.

Any number of subsequent copies can be made with no loss of signal quality.

The PCM F1 features a digital to digital dubbing facility.

Your discerning customer can make V.C.R. copies of studio masters and play them back on their own PCM FI system and experience exactly the same quality of sound as the original master.

For further information or demonstration – please contact Roger Cameron or John Didlock.

FELDON AUD

125 Great Portland Street, London WIN 5PH Tel: 01-580 4314. Telex: London 28668.

review*r*



Toa RX-7-164

MANUFACTURER'S SPECIFICATION

MANUFACTURER'S SPECIFICATION Frequency response (measurement from source impedance of 150Ω): +0 dB, -0.5 dB 50 Hz to 20 kHz; +0 dB, -2 dB 20 Hz to 30 kHz. Total harmonic distortion: less than 0.5% at +4 dB output at 1 kHz. Hum and noise (20 Hz to 20 kHz, input termination of 150.0 input level switches at -60 dB input

trim at 0; input level switches at -60 dB, input termination trim at 0; -128 dB equivalent input noise, -130 dB equivalent input noise, IHF A-weighted, -64 dB (68 dB S/N) group out, group and one input fader at nominal level, -64 dB (68 dB S/N) programme out, PGM master and group controls at

programme out, PGM master and group controls at maximum level, all group faders and one input fader at nominal level, 64 dB (68 dB S/N) fb out or echo send, fb master or echo send control and one fb or echo mix control at nominal level. **Maximum voltage gain:** 84 dB ch in to group out, 84 dB ch in to program out, 84 dB ch in to fb, 94 dB ch in to echo send, 20 dB aux in to group out, 20 dB echo in to group out, 10 dB sub in to group out. out.

20 dB echo in to group out, 10 dB sub in to group out. Equalisation (ch in, aux in, echo in): low 100 Hz shelving (\pm 15 dB maximum), mid 200 Hz to 5 kHz, variable peaking (\pm 15 dB maximum), high 10 kHz shelving (15 dB maximum). High pass filter: 12 dB/octave roll off switchable for 3 dB down at 60 Hz or 120 Hz. Oscillator/Generator: switchable sine wave at 400 Hz, 1 kHz and 10 kHz (1.0% total harmonic distortion at + 4 dB output) or pink noise. inputs and outputs: see review. Crosstalk: --60 dB at 1 kHz input to output. VU meters (0 VU = + 4 dB output): 4 large, illumina-ted meters, switchable for group or programme. 3 smaller, illuminated meters switchable for 2 fold-back or 2 echo and cue or tb. Peak indicators: LED built into each input turns on when the pre-fader level reaches 10 dB above nominal. LED built into each group, fb, echo and

programme out turns on when the output level Phantom power: 48 V DC is applied to balanced

input transformers for powering condenser microphones. Finish: black panel, rosewood trim, padded armrest.

Power consumption: 120 VA maximum. Dimensions: (wdh) 1026 mm × 822 mm × 353 mm (40≟ × 32≟ × 13∄ in). Weight: 78 kg (171 lb).

Manufacturer: Toa Electric Company Limited, Kobe, Japan.

NOTE: TO A Electric Company Limited, Castle Street, Ongar, Essex. Note: 0 dB is referenced to 0.775 V RMS.

HE Toa type RX-7-164 is a 16-input, four output version of the Toa RX-7 series of mixers which cover up to 32 inputs and eight outputs down to 16 inputs and four outputs.

All the RX-7 series are portable units constructed from a variety of seven modules including the external power unit which is common to all configurations. The mixers are based on a substantial wooden base to which are attached the fabricated steel side frames and cross frames at the front and rear. Attached to the side frames are heavyweight wooden sides finished in rosewood and equipped with two good quality recessed carrying handles either side. The modules are secured to the steel cross members and plug into a mother PCB which extends the full width of the mixer and carries the mixing 76 busses and power supplies.

The VOICE-MATIC Automatic Microphone Mixer

HRESHOLD

E

E

L

M

A

C

G

d B

MATIC

Introducing the LEVEL-MATICTM module option

The Voice-Matic Model DE-4013 has received wide acceptance in sound reinforcement, broadcasting and teleconferencing applications by eliminating feedback and fading sound levels. With the NEW LEVEL-MATIC master module option, the Voice-Matic is totally automatic.

- Soft talkers receive added gain.
- Loud talkers and background sounds are attenuated.
- A smooth, uniform output level is the result.
- Retrofits all existing DE-4013 mixers.

Once you hear it, you won't want your sound system without one.

Call or write today for more information on how the Voice-Matic mixer with the Level-Matic option can improve your sound installation...automatically! LEVEL-MATIC - OR OPTIONAL BY-PASS

VARIABLE THRESHOLD

10dB AUTOMATIC GAIN RANGE

VOICE-MATIC MODE OR STANDARD MIXER

MASTER SYSTEM GAIN

VOICE-MATIC automatic microphone mixer



 Victoria Road, Burgess Hill, West Sussex, RH159LP England Telephone: Burgess Hill (04446)5432 Telex: 87460

review/

FIG 1 TOA RX-7

COMMON MODE REJECTION

A VU meter panel is hinged at the rear of the mixer with a padded section fitting into spring clips at the front edge of the mixer.

All inputs and outputs are to the rear of the mixer and clearly identified, all connectors except the four group outputs and the pairs of echo send and foldback outputs being mounted on the removable modules.

To the left of the mixer are the 16 identical input modules each having a single balanced input at an XLR-type connector plus 1/4 in unbalanced jacks for the accessory send/return breakpoint and the individual direct channel output.

There are next two group echo and two group foldback return modules which are identical. The group section of each module feeds the associated group buss (if required via a breakpoint at unbalanced jack sockets) to the transformer coupled group output behind the VU meter panel. The module also feeds the appropriate echo or foldback buss to the echo and foldback outputs behind the VU meter panel in the form of transformer coupled XLR connections.

Each of these four modules include a balanced XLR accessory input to feed any group buss plus a similar XLR connection to be added to the group output.

The following two modules are the programme output modules which each have two separate channels accepting their input from a combination of the group busses and providing programme outputs at transformer coupled XLR outputs.

There follows the phones module which is provided with two balanced XLR connections for off-air inputs. The phones output may be derived from these off-air signals, from any of the foldback or echo busses or from the programme output.

The final internal module is the talkback and oscillator module which can send talkback or the internal test oscillator to any buss except the cue buss and the group busses. A separate transformer coupled talkback/oscillator XLR output is provided.

The power input from the external supply is at a dummy module to the right of the mixer which incorporates a locking multi-pole power connector, a grounding post and a master phantom power on/off switch at the rear of the mixer.

Seven illuminated VU meters are fitted to the rear of the mixer, four of which may be switched between the programme and group outputs. Of the three remaining smaller meters, two may be directed to the echo or foldback output with the seventh meter being fed from the cue buss or the talkback output.

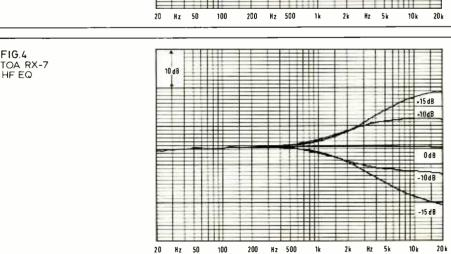
The power supply unit is a 19 in rack mounting unit 3 U in height and mounted into a substantial wooden case equipped with carrying handles at the front and also at one end, the other end being fitted with protective feet.

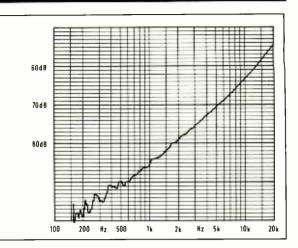
To the front of the power unit is the pushbutton on/off switch, an LED power indicator and recessed Imperial size fuseholder which is clearly identified with the correct fuse value. To the rear, the line input is via an IEC connector, a grounding post and the locking type multipole DC connector to the mixer.

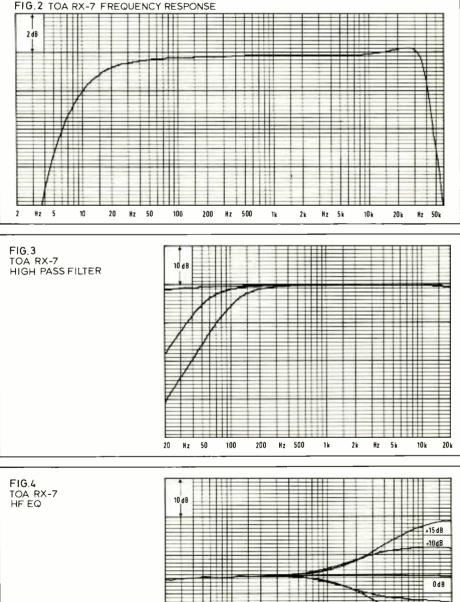
Within the unit the standard of construction was satisfactory with a medium standard of soldering and reasonable identification on the printed boards which include six identified fuses. Much the same comments applied to all the mixer modules which had a clean layout but

78 🕨










The AD145 Multimixer for people who are going places

The new AD145 is mixing business with pleasure and sport and current affairs and news etc.etc.





For personal attention contact Antony Levesley on 0543 375351 or write to Audio Developments Hall La., Walsall Wood, Walsall, West Mid. WS9 9AU

reviews

lacked useful component identifications. Almost all components connect directly to the module boards, the exceptions being the rear connectors, some audio transformers and the faders which were particularly nice in action.

The input modules

The single balanced input is fed to three toggle switches at the top of the module which switch the phantom power on/off, reverse phase and provide 0, 20 or 40 dB attenuation before the input transformer. There follows a gain trim stage before the unbalanced breakpoint and the equalisers. These comprise a ± 15 dB high frequency and ± 15 dB low frequency cut/boost plus a 200 Hz to 5 kHz mid frequency section may be switched in/out by a toggle switch below the four equaliser potentiometers. Proceeding down the panel there follows a three-position toggle switch offering a high pass filter at 60 Hz or 120 Hz with an off position.

At this point the audio signal is fed to a red peak LED indicator above the channel fader, the locking self-illuminating type cue pushbutton at the bottom of the module and the channel on/off button with its nearby green LED indicator.

From the on/off switch the signal is fed two ways, to the channel fader and to the echo/foldback send controls. The output from the channel fader feeds the individual channel output (unbalanced) and the pan pot which in turn feeds the four locking group assign buttons.

The foldback and the echo sends are identical, each having two send level potentiometers one of which is fixed post fade and the other which is switchable pre or post fade.

The group, foldback and echo modules

The group section of these modules accepts inputs from three sources, the individual group buss, the cue buss or a 'sub' input, the latter being a fixed gain transformer coupled input.

Both the group buss and the 'sub' input are combined and buffered before the unbalanced breakpoint which feeds the group fader at the bottom of the front panel before which the group signal is combined with the feed from the cue buss via a self-illuminating type locking pushbutton switch at the very bottom of the panel.

After the group fader the signal feeds a red peak indicating LED before the group on/off pushbutton with its nearby green LED. From here the group signal is fed to the individual transformer coupled group outputs and to the associated group buss.

The second function of the group modules is to deliver the foldback or echo sends derived from the foldback and echo busses as appropriate to the individual outputs. The appropriate buss is fed via a level potentiometer at the top of the module to a nearby red peak LED and thence to the transformer coupled foldback or echo sends.

The third function of the group modules is to feed the echo return (or auxiliary input) to any of the group busses and to the cue buss. The transformer coupled auxiliary input is first fed to an equaliser section at the centre of the front panel, the equalisers consisting of three ± 15 dB sections covering fixed low and high frequencies plus a mid section tuneable between 200 Hz and 5 kHz, there being an equaliser in/out switch below the four potentiometers.

From the equalisers the signal feeds the selfilluminating and locking cue pushbutton and the four locking group assign pushbuttons feeding the group busses.

The programme modules

The two programme modules each accommodate two identical channels each of which are fed via four potentiometer level controls which derive their inputs from the group busses.

The combined signals are routed to the phones module via two locking pushbutton switches which feed the left, right or both channels in addition to feeding the programme master volume control.

This is followed by a peak indicating LED circuit, the programme on/off pushbutton with its associated warning LED and the transformer coupled programme output stages.

The phones module

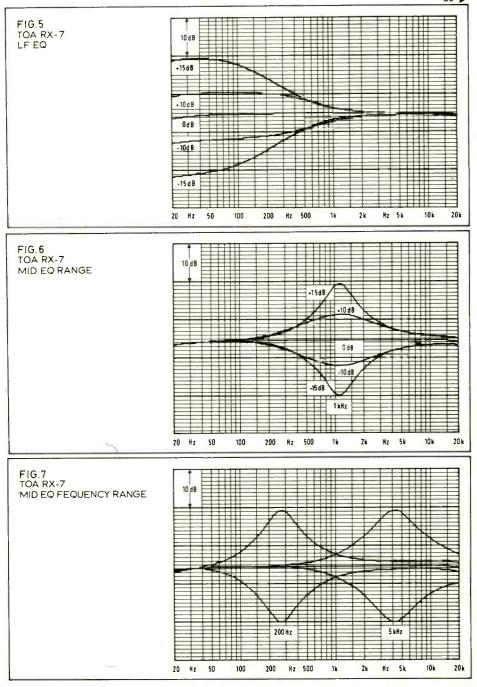
The phones module has two sets of outputs, a pair of stereo 1/4 in jack sockets on the front panel and a pair of mono (left and right) jacks on the rear panel. All these outputs are fed via a ganged stereo level potentiometer which derives its input from a number of sources.

If any cue button is pressed the input is automatically switched to a mono signal from the cue buss whilst without the cue feed in action the input is derived from a series of six interlocking pushbuttons. These provide stereo feeds from the programme module (which itself can feed a combination of the group busses), any individual echo or foldback buss or from an offair input connector at the rear.


The latter input is a low level input which is transformer coupled with switchable phantom powering and equipped with individual left and right gain trim potentiometers on the front panel.

The talkback and oscillator module

At the top of this module eight locking pushbuttons allow the oscillator or talkback to be sent 80



QUANTEC room simulation



see Review Studio Sound January 83

Cesosa

| Deutschland. | Holland: | Selgium: | Schweiz: | United Kingdom: | Australia. | USA. | Japan: | France: | Italia: | Denmark: |
|--|--------------------------------|------------|------------------------------|--------------------------------|----------------|---|--------------------------------------|-----------------------|--|--|
| GTC Rumfordstr. 10 D-6000 Munchen S Tel: 089-29 71 71 | P.O.B. 83 3620 AB Breukelen | 730 Zellik | Park-veg 30 CH-4051 Basel | 20. Conduit Place London W2 | Carnegie, 3163 | SDI 1775 N. W. 93rd Terrace Coral Springs, Florida 33065 Tel. (305) 753-8848 | 1-26-3 Zenpukuji Sugnami-Ku Tokyo | 95705 Roissy Aéroport | :MIM Via Savoia, 78 00198 Roma Tel. 06-84501 86 | SLT Heigesvej 9-11 2000 København F Tel: 01-3412.84 |

Quantec GmbH, Sollnerstr. 7a, D-8000 München 71, Tel. 089 / 7 91 40 41

www.americanradiohistory.com

review/

to any combination of the group and echo/ foldback busses. The talkback input is a transformer coupled XLR connector on the front panel with a nearby gain potentiometer and press-to-talk button. The latter switches between talkback and the oscillator inputs which are then fed to the transformer coupled talkback output and to the eight buss selection switches.

The oscillator section at the middle of the front panel has a green oscillator on warning LED, an oscillator level potentiometer and five interlocking pushbuttons. These consist of an off button, three buttons selecting sinewaves at 400 Hz, 1 kHz or 10 kHz and a fifth button providing pink noise.

Inputs and outputs

The single channel inputs had a maximum gain of 84.5 dB to the group outputs, changing to -64.1 dB and -45 dB with the input attenuator switch, the trim control offering a further 31 dB reduction in gain with sensibly accurate calibrations. Depending upon the setting of the input attenuator switch, the overload input at maximum trim gain was +11/-8/-28 dBmwhich is quite adequate with the maximum input being more than +22 dBm.


Whilst the trim control had no effect upon the input impedance of 1120Ω at the maximum sensitivity, this increased to 1240Ω at the other attenuator settings. This is fine for all types of microphone (with the switched phantom powering being 47.8 V) although it is on the low side for some high level sources. As shown in **Fig 1** which is typical for the inputs, the common mode rejection was excellent at low frequencies.

The unbalanced channel insert points had a maximum gain to the group outputs of 20.4 dB with a satisfactory input impedance of 19.5 k Ω and a drive capability in excess of +22 dBm. Similarly the unbalanced group insert points had a high impedance of 29.7 k Ω with a drive capability in excess of +22 dBm and a maximum gain to the group outputs of 11.2 dB.

The remaining high level balanced inputs for echo return, auxiliary in and sub in all had an impedance approximating 2.4 k Ω which is on the low side for some applications but they could all handle in excess of + 22 dBm with the maximum gain to the group outputs being 10 dB for the sub inputs and 18.8 dB for the auxiliary and echo returns. Typically the common mode rejection for these inputs was 90 dB at 20 Hz decreasing with frequency at 6 dB/octave.

An odd man out was the balanced off-air input with its switchable 47.8 V phantom powering, a constant input impedance of 5.9 k Ω and maximum gain of 60 dB—the overload input being only -8 dBm.

With the exception of the front panel stereo unbalanced headphone output with its drive capability of + 13 dBm from a source impedance



80 STUDIO SOUND, MAY 1983

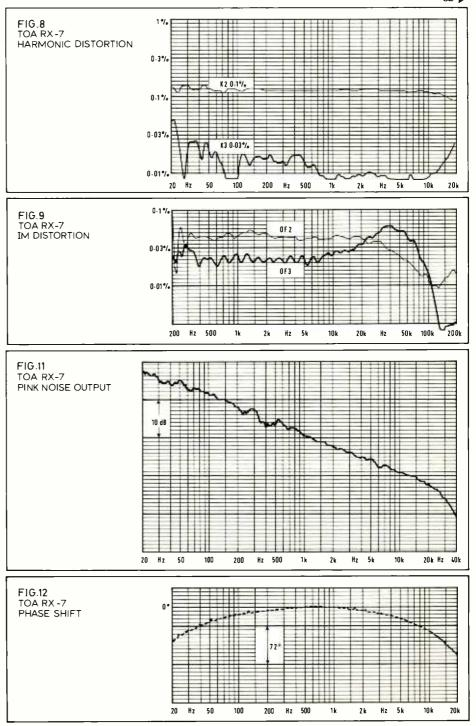
constant at 10 Ω , the outputs fall into two categories, unbalanced and transformer coupled floating. The unbalanced outputs all had a source impedance close to 100 Ω with a drive capability of +24 dB.7 V or +21 dBm loaded into 600 Ω . Similarly, the floating outputs had a source impedance approximating 80 Ω with a drive capability of +23 dBm loaded into 600 Ω or +24 dB.7 V into a high impedance — all outputs being completely satisfactory.

Frequency response

The frequency response from the channel inputs to the group outputs remained constant with changes in the overall gain, a typical response when using a low impedance source being shown in **Fig 2.** Very sensibly both the high frequencies and the low frequencies are rolled off at the edges of the audio frequency band.

Insertion of the channel module equaliser in the flat position had no significant effect upon the frequency response with the high pass filters having the characteristics shown in **Fig 3** with -3 dB points at 60 or 120 Hz and 12 dB/octave rates of attenuation. The performance of the shelving high and low frequency equalisers are shown in **Fig 4** and **Fig 5** for the 0 dB, ± 10 dB and ± 15 dB settings. It can be seen that the overall shapes are good but that the ± 10 dB calibration is rather arbitrary. This is not a bad thing, however, as the control law is better than the calibrations would indicate.


Similar remarks apply to the peaking mid frequency equaliser as shown in Fig 6 when set 82



www.americanradiohistory.com

Rebis RA200 Series

The Nº1 Gate



The Nº1 System

Get the full facts on the most creative modular system in the world.

Rebis Audio Ltd., Kinver Street, Stourbridge, West Midlands, DY8 5AB, England. Tel: 0384 71865. Telex: 335494.

Australia; Audio Mix Systems, Sydney 371-9009. Belgium; S.E.D., Bruxelles \$22:7064. Canada; Heinl Electronics Inc., Ontario 495-0688. Denmark; Kinovox APS, Lynge 18 76 17. Finland; Studiotec, Heisinki 90 556 252. France; Lazare Electronics, Paris 8786210. Germany; Thum & Mahr Audio, Leverkusen 2173-41003. Hausmann Concert Electronics, Berlin 4336097. Studiotechnik Jurgen Klever, Hamburg 6901044. Greece; P.D.R. (Recording Services) O.E., Athens 6820689. Hong Kong & China; Audio Consultants Co. Ltd., Kowloon 3-7125251. India; Kapco Sound, New Delhi 43718. Israel; More Productions B.P. Ltd., Tel-Aviv 62009. Italy; Startek, Bologna 23 30 34. Jamaica; Audiofon Systems Ltd., Kingston 926-2569. Japan; Hibino Electro Sound Inc., Tokyo 864-4961. Netherlands; Special Audio Products B.V., Amsterdam 797055. South Africa; Tru-Fi Electronics, Johannesburg 838 4938. Spain; Mike Llewellyn Jones, Madrid 445-1301. Sweden; Tal & Ton, Gothenberg 803620. U.S.A.; Klark-Teknik Electronics Inc., Farmingdale, N.Y. 249-3660.

A Sound Success

truet saturi

Vibratio

The Emulator.

When the Emulator was introduced a year ago it was immediately hailed as the 'soundcopier.' This sound copying machine enabled the musician to play any sound over its four octave keyboard. Either sampling the sound required or selecting it from the Emulator's enormous library of sounds on floppy disc.

The addition of extensive sequencer facilities caught the imagination of the industry. Such a versatile and user friendly machine is ideal for commercial effects, jingles, and video work requiring ease and speed.

Emulator

E-mu Systems now add to the Emulator's impressive range of options the analog interface making the Emulator interfaceable with any synthesiser or voltage controlled device.

Take a listen to the latest sounds behind the hits, sounds creating the ads, sounds fattening TV and film themes. The Emulator. Take a listen to what's become the latest sound success.



Syco Systems Ltd 20 Conduit Place, London W2 Tel 01-724 2451 for appointment. Telex 22278 Syco G

review*r*

for 1 kHz, the frequency range as shown in Fig 7 being slightly short of the specified 200 Hz to 5 kHz. The equalisers in the group modules fitted to the auxiliary inputs offered a similarly good performance. The frequency response from other inputs and to other outputs was-found to be completely satisfactory with various combinations of signal routing.

Distortion

Harmonic distortion remained remarkably constant with level below clipping and signal routing, a typical second and third harmonic distortion characteristic being shown in Fig 8 for the channel input to the group output. As can be seen the distortion is well below the specified 0.5% with the less offensive second harmonic predominating at 0.1%. The higher harmonics were at insignificant levels.

Provided that the input module was run well below clipping, the intermodulation distortion to the CCIF twin tone method using tones separated by 70 Hz was good as shown in **Fig 9**. However, the second order component could rise by 10 dB at higher input levels before the overload LED operated. Like the harmonic distortion, the intermodulation distortion was independent of signal routing, and with the proviso above, generally insensitive to level and gain settings.

The effect of applying a 1 kHz square wave to the channel inputs and routing to the group outputs provided remarkably good results as shown in **Fig 10**, irrespective of the output loading and gain settings.

All peak indicator LEDs required about 5 ms to give a visable indication with no hold circuit being used. However, the peak indication occurred 6 dB below clipping in the channel modules and 10 dB below clipping in the group modules and the foldback and echo sends.

In all cases, zero VU corresponded to +4 dBm at the line outputs with the VU meters indicating the correct output level as determined by the loading conditions.

Noise

Hum in any input/output condition was at negligible levels, partially thanks to the sensible facility associated with most balanced inputs and outputs which have a slide switch for lifting the ground connection.

Noise generally behaved in a logically anticipated manner with the insertion of equalisers and the grouping of signals. So far as the channel inputs were concerned, the output noise remained almost constant with the switched pad setting, the pad being located before the input transformer and the variable gain input stage.

In **Table 1** the noise in a group output is referred to the appropriate input with the channel and group faders at maximum gain as was the trim control on the input modules.

Table 1 indicates a very good microphone input noise performance, the input being shunted by 200 Ω for the above measurements. Table 2 shows noise referred to the input for the remaining inputs at maximum gain. Bearing in mind that all except the off-air inputs can accept in excess of + 22 dBm this performance is perfectly satisfactory.

The internal oscillator

The internal oscillator which provides a variable level sinewave source in addition to pink noise was found to be a very useful feature with the level at the three frequencies being within ± 0.1 dB. Frequency accuracy was good and whilst harmonic distortion was high for some purposes (and constant with output level) the maximum sinewave output level of + 24 dBm at the group outputs was useful. (See **Table 3**.)

The RMS pink noise output level was found to be 1.2 dB above the sinewave output level such that at the maximum output the pink noise could readily clip the group outputs.

Fig 11 shows a spectrum analysis of the pink noise demonstrating that the spectrum with a constant bandwidth analysis closely follows the theoretical -6 dB/octave line from 20 Hz to 25 kHz above which the level falls.

Other matters

The VU meters were found to have the correct average rectifier characteristic but the rise time of the large group/programme meters was found to be on the slow side with the meters indicating -0.5 dB on a 300 ms toneburst. Also, the fall time of these meters was on the fast side at 200 ms as opposed to the desirable 300 ms.

Whilst the crosstalk between adjacent channels and groups was negligible, other forms of leakage or crosstalk were significant. In particular, leakage across the channel on/off switch was typically 70 dB up to 2 kHz, falling to 50 dB at 20 kHz. Leakage across the group on/off switches in the channel modules was found to be 70 dB at 200 Hz increasing to 6 dB/ octave. Although the addition of channels to a particular group had no effect upon level, the addition of group routing within a particular channel could shift level slightly, 1 dB or a little more depending upon combinations.

The pan controls were found to be smooth in operation with the law shifting one channel up by 3 dB and the other down by 3 dB—a good law. Phase shift from the channel inputs to the group outputs was independent of gain and channel routing as shown in Fig 12.

Summary

This Toa mixer was of conventional and highly practical design for sound reinforcement and basic recording purposes. All controls had a clean and uncluttered layout with good identifications.

The interfacing arrangements were generally good (but some inputs might usefully have a higher input impedance) with the input modules being particularly versatile.

Both frequency response and noise were to a good standard under all conditions but harmonic distortion does not compete with some products. Mechanically the construction was to a good standard for this category of mixer and the modular construction should make servicing a simple matter.

Overall, this is a sensible mixer at a reasonable cost, with the general standard of construction offering good value for money. **Hugh Ford**

| TABLE 1 Measurement method | | | | Icrophone inputs se referred to input | |
|--|--|-------------------------------|---|---|---|
| 22 Hz to 22 kHz RMS A-weighted RMS CCIR-weighted RMS CCIR-weighted quasi-peak CCIR-weighted ARM | | -12 -12 -11 | 0 dB 6.7 dBm 9.5 dBm 0.5 dBm 6.1 dBm 7.0 dBm | 20 dB 107.2 dBm 109.7 dBm 100.5 dBm 96.4 dBm 107.0 dBm | 40 dB 87.9 dBm 90.5 dBm 81.3 dBm 77.0 dBm 87.8 dBm |
| TABLE 2 Measurement method | Channel | Echo/aux | Noise in di Sub in | Group | Off-air |
| 22 Hz to 22 kHz RMS A-weighted RMS CCIR-weighted RMS CCIR-weighted quasi-peak CCIR-weighted ARM | insert 81.8 78.6 74.4 82.6 | return | 86.0 88.4 79.5 76.0 86.2 | insert 85.9 98.4 89.6 85.2 96.2 | - 101.2 - 103.8 - 95.2 - 91.4 - 101.7 |
| TABLES | | | | nonic distortion | |
| Application Applic | Actual 391.7 Hz 1006.2 Hz 9945.8 Hz | K2 0.16% 0.16% 0.16% | K3 0.52 0.48 0.36 | % 0.032% % 0.032% | K5 0.16% 0.13% 0.063% |

STEREO STABILIZER



- Rack mounting frequency shifter for howl reduction in public address and sound reinforcement
- Mono version and box types also available

SURREY ELECTRONICS, The Forge, Lucks Green, Cranleigh, Surrey GU6 7BG. Tel. 0483 275997

reviews

Brooke Siren Systems FDS 340



MANUFACTURER'S SPECIFICATION

Inputs: 10 k Ω electronically balanced; 24 dB/ octave 30 Hz subsonic filter; 36 dB/octave 26 kHz high frequency filter; connector XLR 3-31 or equivalent.

Outputs: unbalanced 50 m Ω current limited source to drive 600 Ω load; maximum output level +20 dBm; transformer balancing available as retro-fittable option; connector XLR 3-32 or equivalent

Gain: +6 dB as standard or to customer's speci-

Gain: + 6 dB as standard or to customer's speci-fication (maximum + 20 dB). Noise: -85 dBm, 20 Hz to 20 kHz unweighted. Distortion: any level up to + 20 dBm less than 0.1% total harmonic distortion; typically 0.01% total harmonic distortion at + 6 dBm output level. Frequency and slope: any frequency, as specified at time of purchase; slope 24 dB/octave Butter-worth, unless specified as otherwise. Limiter and level ind: one off red and green LED per section; red LED calibration set by 20-turn preset and indicates start of limiter action; green LED automatically set 15 dB below red LED, and indicates presence of programme on that section;

limiter is feed forward type with attack and release times set depending on frequency band being covered. Power: 190 V to 260 V or 95 V to 130 V 50/60 Hz;

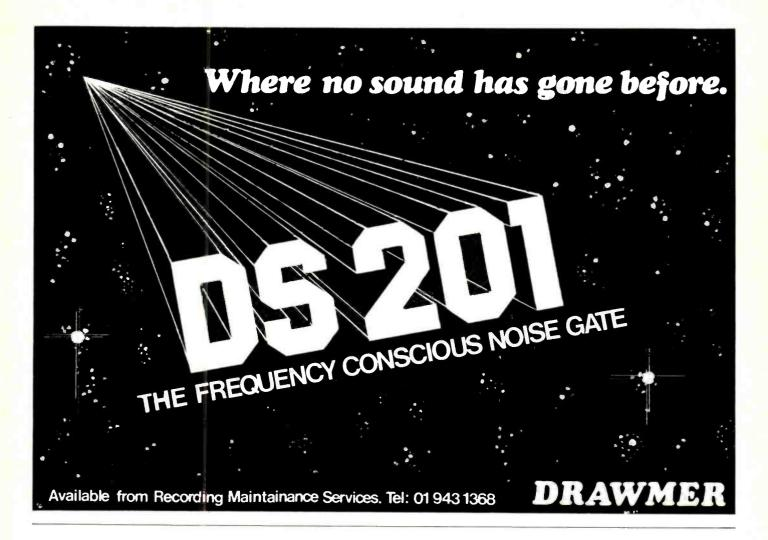
set by 2-position switch on rear of unit; approxi-mately 50 VA consumption; anchored 2 m power cord; AC fuse on rear of unit; DC fuses inside unit. DC fuse: two off inside unit; 250 mA quick blow 20 mm length.

Dimensions: (wdh) 19 x 7.5 x 134 in. Manufacturer: Brooke Siren Systems, 213 Sydney Road, Muswell Hill, London N10 2NL.

THE FDS Series 340 is a monophonic electronic crossover unit which may be switched to work as a 3- or 4-way crossover. In the latter case only the high mid filter is modified and the high filter, low mid and low frequency filters remain as they were in the 4-way mode. Designed for mounting into a 19 in rack 1 U high, the front panel has mounting holes with the electronics being based on a large PCB covering

the base of the unit. A further PCB on to which the front panel controls and indicators are mounted, extends the width of the unit behind the front panel with the three filter boards plugging vertically into the main mother board.

Interconnections between the front board and the main board are hand wired as are the connections to the rear panel features and to the front panel gain controls, etc. Overall this wiring is rather untidy and the general layout unimpressive. Whilst the main board has a label identifying the value of the two DC rail fuses no other component identifications were provided with the review sample but a layout diagram was supplied together with circuits. The integrated circuits are socketed for ease of servicing. Whilst the unit includes 12 preset potentiometers of unknown function no alignment instructions 86 🕨



" and the DD 500 is just one of our outstanding achievements."

Australia Klarion Enterprises Pty. Ltd., Regent House, 63 Kingsway, South Melbourne 3205, Australia. Telephone: (03) 61 3801 Telex: 34732. Canada & North America Heinl Electronics Inc., 16 Mary St., Unit 1, Aurora, Ontario, Canada L4G 3W8. Telephone: (416) 727 1951 Telex: 06 986618. Denmark SLT Aps. Helgesvej 9-11, 2000 Copenhagen F, Denmark. Telephone: (451) 34 12 84 Telex: 22924. Germany Music Produktiv, Gildestrasse 60, 4530 Ibbenburen 1, W. Germany Telephone: (0545) 114061. Telex: 94577. Barth Impex GmbH., Postfach 1130, 7000 Stuttgart 1, W. Germany. Telephone: (0711) 62 33 41 Telex: 723420. Amptown Sound Equipment, Wandsbeker Str. 26, 2000 Hamburg 71, W. Germany. Telephone: (0406) 41 40 25. Holland Selectronic B.V., Zijdelrij 1, 1420 CA Uithoorn, Holland. Telephone: (02975) 60 600. Telex: SELTR/NL 15728. Japan Unicus Inc. Nihonbashi, P O Box 225, Tokyo, Japan. Telephone: 662 8518 Telex: J29440. Sweden Tal and Ton, Kaempegatan 16, Gothenburg 411 04, Sweden. Telephone: (031) 80 3620. Telex: 27492. Finland Audiomen, Albertinkatu 22-24F, 00120 Helsinki. Finland. Telephone: 90 631 114. Telex: 121394. Norway Lyd Rommet. St Olavsgate 27, Oslo 1, Norway. Telephone: 02 1140 85. Spain Mabel SDAD ANMA Ripolles 84, Barcelona 26, Spain. Telephone: 351 7011. Telex: 51526 EMAB-E. Switzerland Professional Audio Systems, Munchensteiner Str. 270,

4053 Basel, Switzerland. Telephone: (061) 504151. Telex: 64782.



Unit 7b, Worton Hall, Worton Road, Isleworth, Middlesex TW7 6ER Telephone: 01-847 0363

review/

were provided.

A further aspect which is worrying is the standard of electrical safety—the clearance between parts directly connected to the mains input and parts connected to the chassis was far too small at the power on/off switch, the voltage tap switch and between conductors on the PCB. Furthermore the mains tap switch could be operated without the use of tools and possibly operated by accident.

Turning to the external features all controls and connections are clearly identified in white on the dark grey steel case. To the right of the front panel is the power on/off toggle switch with a nearby power on red LED. Near the middle a second toggle switch with a green LED switches between 3- or 4-way operation.

The remaining controls are divided into four identical groups, one for each filter channel. A momentary pushbutton is provided for muting each channel with the muted condition being indicated by a bright red LED. Finally, each channel then has an input level control potentiometer which is calibrated in 2 dB steps to ± 6 dB. Each channel with its own feed forward limiter has a 20-turn screwdriver-operated potentiometer accessed through a hole in the front panel for setting the limiter threshold. The limiting action which cannot be switched out of circuit is indicated by a red LED in each channel with a green LED becoming illuminated nominally 15 dB below limiting.

To the rear the power input is via a fixed 2 m long lead with the 240/120 V tap change slide switch and a properly identified 20 mm mains fuse being located next to the power cord. The electronically balanced audio input is via an XLR connector at the rear with the four audio output channels being unbalanced connections on XLR plugs. Balancing transformers are available as an option.

Finally there is a 7-way remote control socket which permits remote switches to mute any of the channels and to individually cancel the limiters. The circuit for this in the instruction manual was incorrect!

Inputs and outputs

The balanced input could handle + 32 dBm before the onset of clipping with the common mode rejection being 45 dB at 100 Hz, 60 dB at 1 kHz or 61 dB at 10 kHz. Whether balanced or unbalanced the input impedance was adequately high at 9800Ω at 1592 Hz. At the outputs the impedance was less than 1Ω with the unbalanced outputs being capable of delivering +21 dB.7 V or +20.5 dBm when loaded into 600Ω .

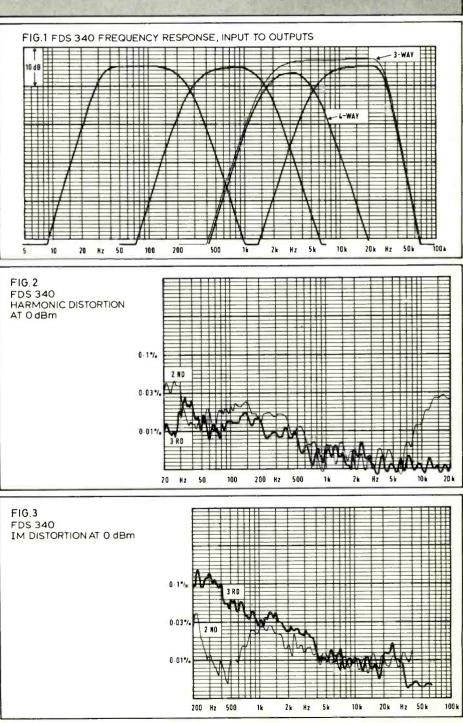
Gain from the input to the outputs at the filter centre frequencies at the extreme gain control settings and at the 0 dB calibration was as shown in **Table 1**.

Frequency response and noise

The frequency response from the input to the four outputs is shown in **Fig 1** for the 3- and 4-way modes which change the upper mid filter alone. The 24 dB/octave highpass filter had its -3 dB point at 29.5 Hz with the 36 dB/octave lowpass filter being sensibly placed at 26,060 Hz. The remaining filters had a rate of attenuation of 24 dB/octave with their -6 dB points being matched at 249/247 Hz, 1572/1392 Hz and 5406/4957 Hz in the 4-way mode. In the 3-way mode the high frequency -6 dB point become 1572/1528 Hz giving close matching.

Noise in the outputs when working at unity gain was measured in the four outputs in the 3-88

| TABLE 1 Filter frequency Zero dB Maximum gain Minimum gain | | Low - 0.2 dB - 5.6 dB - 5.0 dB | Low mid 0.4 dB + 5.6 dB 5.5 dB | High mid | High + 0.1 df + 5.8 df - 5.2 df |
|--|--------|---|---|-------------------|--|
| TABLE 2 Output Measurement method | Low | Low mid | Noise in dBm High mid 4-way | High mld 3-way | High |
| 22 Hz to 22 kHz RMS A-weighted RMS | | 101.0 102.6 | 96.6 97.3 | | |
| CCIR-weighted RMS CCIR-weighted guasi-peak | | 97.5 93.0 | | -83.2 -79.0 | 84. |
| CCIR-weighted ARM | -107.0 | -104.0 | -95.0 | -89.6 | 91. |



Every sound engineer's tool kit should have one.

The Ursa Major Space Station is one of those basic sound processing tools every sound engineer needs. It's a reverberation system. A delay line. An echo generator. A voice enhancer. A stereo simulator. An incredibly versatile special effects device.

In fact, the Space Station will let you create an almost infinite variety of acoustic spaces and time-delay effects. And this versatility doesn't come at the expense of sound quality or ease of use — both are exceptional. The price? Surprisingly reasonable.

We invite you to write us soon for detailed Space Station specifications, and for the name of an Ursa Major dealer near you who will arrange a hands-on demonstration.

Because without the Space Station, your tool kit just isn't complete.



URSA MAJOR, Inc.

Box 18, Belmont, MA 02178 • Telephone (617) 489-0303 Telex: 921405 URSAMAJOR BELM

reviews

and 4-way modes, only the high mid output varying with the mode as should be expected (see **Table 2**).

Remembering that the effective output noise is the sum of the output channels and also that the drive capability is large, a good dynamic range is available. Noise varied in the worst case +3/-1 dB with gain settings and was not affected to a large extent by muting.

Whilst mains hum was always at a low level an undesirable ± 2 mV spurious output at approximately 500 kHz was noted in the mid high and high outputs irrespective of control settings.

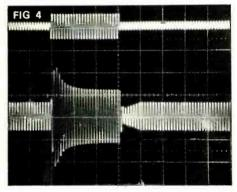
Distortion

In order to measure distortion the outputs of the four filters were summed with a resistive network as measurement of harmonic distortion within a particular frequency band would yield meaningless results in some cases. The second and third harmonic distortion for unity gain and 0 dBm output is shown in **Fig 2** to remain at low levels. At other gains and output levels below clipping there was little change in the harmonic distortion except that the high frequency second harmonic reduced with falling level.

Intermodulation distortion to the CCIF twin tone method using tones separated by 70 Hz produced **Fig 3** at 0 dBm output and unity gain. Whilst the intermodulation distortion is generally at a low level, the low frequency third order products (f2 + (f2-f1)) tended to rise.

Limiters

The threshold of limiting could be accurately set between the maximum output and -3.5 dBm



Manufacturer's comment

We would like to thank Mr Ford for his review of our *FDS340* unit and take this opportunity to comment on some of the points raised.

The aspect of electrical safety needs some clarification, as we are unaware of any danger arising out of the use of this product. After speaking to Mr Ford, the problem seems to rest with the mechanical clearances provided by some of the panel parts carrying the mains voltages, in that their casing—which is at mains earth-is too close to their terminations which carry the mains voltage. Although adequately safe for 240 V operation, they would not resist the 1 kV to 2 kV flash-over test required for safety standards. After consultation with the component manufacturers, we will be taking steps to ensure that future products will use components carry-ing the full UL, VDE, CSA and BS approvals. We would like to point out that in our opinion the unit is in no way unsafe, as suggested by Mr Ford's comments, as existing users of the product would verify. At this point it is also worth mentioning that full protection is provided against mains over-voltage caused by inadvertent 120/240 V switch setting or the connection to 3-phase 415 V supply, by the fuse and internal VDR components, as proved by some of our customers. output which might in some circumstances be inconveniently high. Once limiting was entered there was no measurable increase in output with increasing input level.

The attack and release times of the limiters appeared to be independent of the degree of limiting and the duration for which the threshold was exceeded with the fast attack and release times being measured as shown in **Table 3**.

| Attack time 4 | Low 40 ms | Mid low 7 ms 8 ms | Mid high 2 ms 3 ms | High 1.5 ms 2.5 ms |
|---------------|--------------|-------------------------|--------------------------|--------------------------|
|---------------|--------------|-------------------------|--------------------------|--------------------------|

In the case of the high frequency band the limiter took 0.5 ms to operate and ignored 'overloads' shorter than this. The effect of subjecting the mid high section to tone bursts into 5 dB of limiting is shown in **Fig 4** where the upper trace is the input and the lower trace the output, the scale being 2 ms/division.

Limiting was always free from clicks and other defects with the red limiting LED being rapid in action and the green 'operating' LED becoming illuminated 15 dB below the limiting threshold.

Other matters

The unit sensibly entered the muted mode on switch-on in order to provide loudspeaker protection. Simple external switching connected to the remote socket enabled remote muting of individual channels and also the switching out of individual limiters.

Power line variations down to 200 V had no effect upon the performance and the steel case provided a good hum screen. This, together with the low heat dissipation, should allow units to be stacked into a rack mount without troubles.

Summary

The Brooke Siren unit offers a generally good performance in terms of dynamic range and distortion with the accuracy of the filtering being good.

The limiters were effective and appeared to be free from defects while offering complete loudspeaker protection.

Whilst the mechanical construction was sound the layout was not impressive and the manufacturer must pay attention to the electrical safety of the unit. **Hugh Ford**

Returning to other points mentioned, we thank Mr Ford for pointing out the error on our wiring diagram for the 'remote' socket switch connections—It is surprising how the obvious errors are the ones that are always missed.

The limiter threshold lower setting point can be reduced to -20 dBV to order, if required. However professional high power amplifiers have input sensitivities of 0 dBV or higher, so the requirement to go lower has not arisen.

The untidy and unimpressive layout is obviously a personal opinion, and thus requires no comment. The unit contains both linear and logic circuit parts requiring careful layout to avoid spillage of the clocking waveforms. The design and layout used achieves excellent performance figures within a simple and professional package which supports the cost effective price.

Finally we apologise for not providing Mr Ford with the full alignment details for the mentioned 12 presets—we hoped that he would not require this information. Inspection of the provided circuit diagrams would have indicated their respective functions. Circuit descriptions and alignment procedures are provided as part of the servicing information released to our appointed servicing dealers.



| Atlanta Acoustics |
|---|
| - Amsterdam 'Ω' Sound Pty. Ltd. |
| - Sydney Rank Strand Sound |
| – London Thordur Arnasson |
| Adolf Toegel |
| – Vienna Head-Water Imports |
| - Ontario Telecsound |
| - Madrid Court Acoustics |
| - London Startek |
| - Bologna Danold Musique - Grenoble |
| Stason - Tours |
| RCA – Jersey |
| Ekachai Ent Ltd. — Bangkok |
| Music Lab — London |
| Hans Ressen Music – Viborg, Denmark |
| Elec Sound Products — Colorado |
| ASS Sound Products — Raleigh, NC |
| Chicago Music — Chicago |
| American Multi Media — Burlington, NC |
| Technical Audio Services — Atlanta |
| Long and McQuade — Canada |
| CJ Sound — Corpus Christi |
| Sound Advocates — Columbus, Ohio |
| RMS Sound — Portland, Oregon |
| Flag Systems – Los Angeles, Ca |
| Harshman Sound — Nashville |
| Audio Hawaii — Honolulu |
| Sound by Paul – New Jersey |
| Mercury Sound — Washington DC |

Hill Audio Limited Hollingbourne House Hollingbourne Kent ME17 1QJ Tel. 062 780 555

Scream, yell, shout, sing, talk, murmer, D

Astatic captures the whole performance. After 50 years experience of making high quality sound equipment in the J.S.A., Astatic have now arrived in Initain.

Arrived in anten. Our suggest quality microphones have long been recognized by the experts for their excellent and accurate sound reproduction. Being a unidirectional dynamic microphone, the Astatic AM50 has the technology to give true sound reproduction. The unique unidirectional cardioid pick up pattern seeps feed back, rever-beration, background noise and placement prob-lems to a minimum. lems to minimum.

Located on the top of the body is a low profile on-off switch and the rugged but stylish body has a durable semi-gloss finish.

For further information on Astatic microphones and carinoges, styli, pick-ups and other accessories contact Thomas Sweeting & Stringer Ltd, Romford 45756 or write to Thomas Sweeting and Stringer Ltd, Shatesbury Works, Shaftesbury Road, Romford, Essex.



C C C

ASTATIC MAKES A GREAT PERFORMANCE BRILLIANT!



reviews

DDA DD500



MANUFACTURER'S SPECIFICATION Input impedance: $>10 k\Omega$ (electronically balanced) Input impedance: >10k Ω (electronically balanced). Input level: +4dBv (nominal), +20dBv (maximum). Output impedance: <75 Ω (electronically balanced). Output level: +4dBv (nominal), +20dBv (maximum). Noise: < -85dBv at any output. Crosstalk: < -60dBv, 20Hz to 20kHz. Distortion: <0.05% THD (ref +4dBv output). Limiter: slope 10:1 Attack dependent on frequency hand.

Limiter: slope 10:1 Attack dependent on frequency band. Release dependent upon frequency band. Input high pass filter: 12dB/octave, 30Hz. Crossover slope: 12, 18 or 24dB/octave. Bessel or Butterworth selected on plug in cards. Interface: XLR-type audio. IEC type mains. Case: rack mount, aluminium. Dimensions: 483 × 44.5 × 205mm. Power requirements: 110 – 120 V 50/60 Hz or 220 – 240 V 50/60 Hz. Manufacturer: DDA, Unit 7b, Worton Hall, Isleworth, Middlesex TW7 6EB UK.

Middlesex TW7 6ER, UK. USA/Canada: Heinl Electronics Inc, 16 Mary Street, Unit 1, Aurora, Ontario, Canada L4G 3W8.

THE DD500 is an electronic crossover unit designed for mounting into a 19in rack occupying one rack unit in height with the front panel having holes for mounting.

The unit may be configured either as a stereo two-way crossover or as a mono four-way crossover, the change being accomplished by operating an internal latching switch and changing the three filter boards which plug into the mother board.

These plug-in filter boards may be either Butterworth or Bessel filters with 12, 18 or 24 dB/octave rates of attenuation. Most sensibly the manufacturer includes tables for altering the filter's frequencies in the instruction book, and furthermore the component values specified use the standard E24 series of resistor and capacitor values which are readily available.

Finished in charcoal grey with white control and interconnection identifications, the unit is

contained in a solid steel case. With the exception of the three plug-in filter boards all components are located on a single printed circuit board covering the full area of the case. All controls and connectors except the power input and on/off switch are mounted on this board.

Clear component identifications are provided with the printed circuit board layout and overall quality and presentation being outstanding. Similarly, the front panel layout in four groups - one for each filter - is clear and uncluttered. The features for each filter include a detented gain control with calibrations from -12dB to +4dB, three locking pushbutton switches with associated LEDs and a screwdriver operated multi-turn threshold control accessed through a hold in the front panel.

One pushbutton in each filter channel allows individual channels to be muted, a second pushbutton allows the phase of the channel to be reversed (each of these having a warning LED) with the third pushbutton switching a limiter into the individual channels.

Associated with the limiters are red and green LEDs, the red LED being illuminated when the signal reaches the threshold of limiting with the limiter switched on, and the green LED being illuminated at about 10dB below limiting with or without the limiter in circuit.

The remaining front panel features include two LEDs at the centre which indicate if the unit in configured for stereo or mono and the power on/off rocker switch with a nearby power indicator.

At the rear the audio inputs and outputs are electronically balanced XLR connectors with the power input being a combined IEC connector with voltage selector and power fuse.

Within the unit the input signals pass through a high pass filter before the four bandpass filters which are grouped in parallel or in pairs for mono and stereo use respectively. Following the

initial high pass filter stage is a gain control element used by the limiter, with the feed to the gain control stage being derived from the filter output so that out of band signals do not affect the limiter which includes a light dependent resistor module.

The channel gain control follows the limiter which is in turn followed by the phase reverse stage and the low pass element before the balanced output stage.

Inputs and outputs

The review unit which was configured for 4-way mono operation used the left input, with the right input being unused. The input impedance in the balanced mode was $18.6 \, k\Omega$ and $13.7 \, k\Omega$ unbalanced.

Common mode rejection was good being 71 dB at 100Hz, 70dB at 1kHz or 68dB at 10kHz with the onset of input clipping excellent at + 27 dBm.

Similarly the output performance was good with the outputs capable of driving +21 dB.7V or $+20 \,dBm$ loaded into $600 \,\Omega$ with the source impedance satisfactory at 73Ω at 1kHz.

The detented channel gain control steps were found to be less than 0.5 dB above -6 dB gain, increasing to less than 1db at lower gains with the controls having reasonably accurate calibrations. The overall gain ranges at the filter centre frequencies were as shown in Table 1.

Frequency response and noise

The frequency response from the input to each of the four outputs is shown in Fig 1. The 12dB/ octave high pass filter had a -3dB point at 20 Hz with the 6dB/octave low pass filter having its - 3dB point at 73.4kHz.

Proceeding upwards in frequency, the -6dB points of the bandpass filters were well matched at 245/243 Hz, 1503/1436 Hz and 7705/7270 Hz. The frequency response was found to be inde-92

Trident and Lynx -A Powerful Combination



Lynx Studios have gained a well deserved reputation for quality and sound. Brian Johnson of AC/DC has recently acquired a controlling interest in this busy company and his first move was to install a Trident Series 80 console and TSR 24 track machine.

Says John Craig of Lynx "Brian wanted the best for the studio—he aims to bring us to the forefront of the recording world—and by purchasing a Trident Series 80 and TSR machine we can offer a wide choice not only to local bands but to musicians from all over the world. The powerful team of Trident and Lynx will really put Newcastle on the recording industry map."

If you'd like more information on the Trident range, call us today for details on (09328) 60241. You'll be surprised how little star quality can cost.

Trident Audio Developments Shepperton Studio Centre Shepperton Middx. TW17 0QD, U.K. Tel: Chertsey (09328) 60241. Telex: 88139282 (TRIMIX G)

Trident (USA) Inc. 652 Glenbrook Road, Stamford Connecticut USA Tel: 203-357 8337 Sole UK Agents: Don Larking Audio Sales 29 Guildford Street, Luton Beds. Tel: Luton 450066



review*r*

pendent of gain and the use of the phase reverse switches.

Noise in the outputs was measured at unity gain for each output to the normal measurement methods and was found to vary logically with the channel gain setting. However, mains hum components in the outputs did vary with the insertion of the phase reverse stages with the band limited 22 Hz to 22 kHz, noise being degraded by 3dB in the high, high-mid and low frequency outputs but improving 1dB in the low-mid output. The manufacturers state that this problem has been overcome in current production.

Bearing in mind the drive capability of + 20dBm, a good dynamic range is available even when it is realised that the noise outputs of the four channels effectively add together.

Distortion

Distortion was measured by summing the four outputs with a resistive network as measurement of harmonic distortion in the individual outputs would be meaningless because many harmonics would be outside the individual frequency bands.

The individual second and third harmonic distortion at unity gain and 0dBm output is shown in Fig 2 where the low frequency second harmonic is the residual from the instrumentation.

Harmonic distortion at other levels below clipping was at a similar level irrespective of all control settings. CCIF twin tone intermodulation distortion was also measured in a similar manner and found to be very good at < 0.01% for the second and third order difference frequencies.

The limiters

It was found that the onset of limiting could be accurately set between -10 dBm and +15 dBm

output with the compression above limiting being 10:1 with the limiter being located after the front panel gain controls.

The application of tone bursts to all four channels shows that the onset of any limiting action was delayed by 10ms such that inputs exceeding the limiting threshold had no effect if their duration was less than 10ms.

With longer 'overloads' the action of the limiters is shown in Fig 3 where the upper trace is the input and the lower trace the output where the continuous tone is 5dB below limiting and the burst 5dB above the limiting threshold.

Whilst the limiters' attack was the same for the four channels and was insensitive to the 'overload' duration and amplitude the release time was programme sensitive. For short duration excursions into limiting the release was rapid, becoming longer with longer 'overloads'.

Limiting was always completely free from clicks or other undesirable features with the recovery from limiting being clean.

The red limit indicating LED was rapid in action being illuminated once limiting occured as

opposed to when the threshold was exceeded with the green 'operating' LED being illuminated 10dB below the limiting threshold with limiting switched in or out.

Other matters

The unit was extremely tolerant to power line variations, operating quite happily with only 200 V input on the 240 V setting.

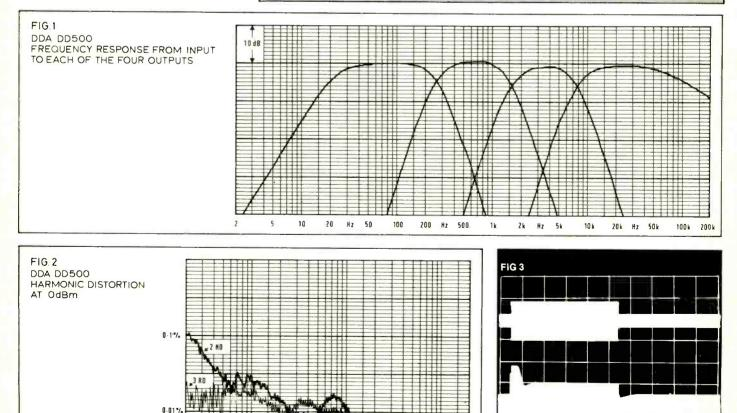
No problem should be experienced stacking the units in a rack mount as the heat dissipation was minimal and the case was a good hum screen.

Summary

This is an extremely well made unit with all connections and parts clearly identified. The limiters offered very good protection to loudspeakers whilst operating with the minimum of audible effects.

Overall, the performance was very good, with the mono/stereo feature and choice of filter frequencies making this a versatile crossover unit. **Hugh Ford**

| TABLE 1 | Filter frequency Maximum gain Minimum gain | Low + 3.9dB - 12.4dB | Low mid + 4.5dB - 13.0dB | High mid + 3.2dB – 13.3dB | High + 3.5dB - 13.0dB |
|---------|--|----------------------------|--------------------------------|---------------------------------|-----------------------------|
| TABLE 2 | Same Cost of | | Noise in | outputs (dBm) | |
| | Output Measurement method | Low | Mid low | Mid high | High |
| | 22Hz to 22kHz RMS | - 93.4 | - 92.6 | - 94.8 | - 91.6 |
| | A-weighted RMS | - 101.8 | - 98.0 | - 96.0 | - 94.8 |
| | CCIR weighted RMS | - 97.5 | - 95.0 | - 87.0 | - 85.4 |
| | CCIR weighted guasi-peak | - 92.5 | - 90.5 | - 83.0 | - 81.0 |
| | CCIR weighted ARM | - 101.5 | - 102.5 | - 95.0 | - 93.0 |



2.0

50

100

200 Hz 500

2k Hz 5k

10k 201

1 k

THE BEST-DRESSED RACKS GO BY THE BOOK.

ALTEC LANSING— the choice of sound professionals for over 50 years.

1674—4-Channel Automatic Microphone Mixer shares gain among individual mics in multi-mic set-up. Increases gain of in-use mics, lowers others for hands-off mixing.

1678—8-Channel Automatic Microphone Mixer with same features as 1674.

1689—2-Channel Mono/--Stereo Mixer/Preamplifier Includes phantom power, mic and line level inputs.

1651—Single Channel Graphic Equalizer with 10 1-octave, active filter sections. Up to ± 12 dB boost/cut with center detented slide controls.

1652—Stereo Graphic Equalizer with same features as 1651 for each channel.

1268—Stereo Power Amplifier. 60+ watts/channel into 8 ohms 20 to 20kHz at less than .03% THD. 200 watts/mono. Optional line transformers for balanced input. Computer protection of amp and load.

1269—Stereo Power Amplifier. 120+ watts/ channel, 400/mono, with same performance and ALTEC ALTE ヺヺヺヺヺヺヺヺ

1690—8-Channel Stereo Mixer/Preamplifier for sound reinforcement, recording and mixdown. Linking connectors allow coupling additional 1690s for expanded versatility.

1620—Acoustic Feedback Suppressor automatically detects feedback oscillations, lowers gain and adjusts system to optimum level for hands-off feedback control.

1692—6 in, 2 out Mixer/ Preamplifier. Each input with volume, gain, high pass, phantom power and optional remote volume control.

1699—6 in, 2 out Mixer/ Preamplifier/Mixer Extender. "Link out" feature provides 12 independent channels when paired with 1692.

- **1653**—1/3-Octave Graphic Equalizer with 29 active filter sections, 25 to 16kHz. 18 dB/octave continuously variable high and low pass filters.

1270—Stereo Power Amplifier. 400+ watts/channel into 4 ohms, 800 into 8 ohms/mono. Computer circuits protect amp and speakers. Fan cooled. VI limiter helps the 1270 handle the toughest loads.

Altec Lansing's Black Rack Book featuring Altec's new line of power amps, mixers, equalizers and related electronics. Precision-matched for optimum sound power and control, Altec's components work together for increased system efficiency and performance. For the ultimate in custom-tailored sound for your system, send the coupon to:




Address _____

THE PSIONICS N.G.4. QUAD NOISE GATE

FEATURES: FOUR INDIVIDUAL CHANNELS FEED FORWARD V.C.A. TECHNOLOGY BALANCED MIC/LINE AND KEY INPUTS XLR OR BARRIER STRIP INTERFACE OPTIONS SIDE CHAIN INSERT POINTS ON BARRIER STRIP OPTION ONE UNIT RACK MOUNTING WITH INTEGRAL POWER SUPPLY FOUR INDIVIDUAL OUTPUTS PLUS UNIQUE MONO SUM OUTPUT

NOISES OFF !



APPLICATIONS:

AUTOMATIC MIC SWITCHING IN CONFERENCE, CHURCH OR LECTURE ENVIRONMENTS. ELIMINATION OF BACKGROUND NOISE OR HUM IN MULTIPLE INSTRUMENT APPLICATIONS, REMOVAL OF SPILLAGE IN LIVE SITUATIONS.

DISTRIBUTED BY: KELSEY ACOUSTICS LTD., 28 POWIS TERRACE, LONDON W.11. TEL: 01-727 0780/1046

| Subscrik | <u>e Now</u> |
|---|--|
| studio sound AND BROADCAST ENGINEERING | Please send me magazine for 12 issues. I enclose a cheque/postal order/International Money Order pay- able to LINK HOUSE MAGAZINES for £12.00 UK or £17.50 Overseas.US rates: \$40 surface, \$75 airmail. Or debit my credit card account |
| JOIN THE AUDIO PROFESSIONALS | (please tick box) |
| You're obviously interested in professional audio. You want to know what's going on in the world of professional sound, be it in music recording, or new equipment and techniques, live sound reinforcement or broadcasting. There's only one answer, subscribe to | SIGNATURE Credit card holders can order ext 432, quoting your credit card number NAME ADDRESS |
| STUDIO SOUND. | |
| STUDIO SOUND gives you the hard facts, tech- niques and opinions which cannot be matched by any other publication in the field. Keep in touch Subscribe to Studio Sound Now The International Publication for the Professionals in Sound | (please print in block capitals) Commencing with the issue I understand that I am committed to one year's subscription to the above magazine, and should I wish to cancel my subscription, no refund will be made. To: The Subscriptions Department, Link House Magazines (Croydon) Ltd., Link House, Dingwall Avenue, Croydon CR9 2TA, Registered in England and Wales – No. 1341560 |
| STUDIO SOUND, MAY 1983 | |

CLASSIFIEDS

Advertisements for this section must be pre-paid. The rate is **40p** per word, minimum **£10.00**. Box Nos. **£2.50** extra. Semi-display rates on application. Copy and remittance for advertisements in JUNE issue must reach these offices by **12th APRIL** addressed to: The Advertisement Manager, **Studio Sound**, Link House, Dingwall Avenue, Croydon CR9 2TA. Cheques made payable to Link House Publications (Croydon) Ltd.

Note: Advertisement copy must be clearly printed in block capitals or typewritten.

Replies to Box Nos. should be addressed to the Advertisement Manager, Studio Sound, Link House, Dingwall Avenue, Croydon CR9 2TA, and the Box No. quoted on the outside of the envelope. The district after Box No. indicates its locality. **SEX DISCRIMINATION ACT 1975**: No job advertisement which indicates or can reasonably be understood as indicating an intention to discriminate on grounds of sex (e.g. by inviting applications only from males or only from females) may be accepted, unless (1) the job is for the purpose of a private householder or (2) it is in a business employing less than six persons or (3) it is otherwise excepted from the requirements of the Sex Discrimination Act. A statement must be made at the time the advertisement is placed saying which of the exceptions in the Act is considered to apply.

The attention of advertisers is drawn to "The Business Advertisements (Disclosure) Order 1977", which requires that, from 1st January 1978, all advertisements by persons who seek to sell goods in the course of business must make that fact clear. From the above date, consumers therefore should know whether an advertisement relates to a sale by a trader or a private seller.

SERVICES

CASSETTE DUPLICATING from 38p 1-1/hispeed. "SSP were very good quality, the best value for money."—Sound International, July 1981. Simon Stable, 46 Westend, Launton, Oxon. Tel. 08692 2831. (X)

DISC CUTTING EQUIPMENT and systems bought, sold and installed. Competent engineering for any make or type. Tony Batchelor, 13a Hamilton Way, London, N.3. Telephone 01-346 0033. (F)

CASSETTE DUPLICATION-REAL TIME. Perfect copies from your original. Competitive prices. Phone 08692 3986. N.R.A. Recordings, 37 West End, Launton, Oxon. (E)

STUDIO BUILDING AND ACOUSTIC INSULATION undertaken. Brickwork, concreting, custom joinery and cabinet making. Electrical and electronic installation. Experienced craftsmen. Reasonable rates. Ring Recession Recordings, 01-985 7573. (F)

J.

MUSIC SUITE. High quality real time cassette duplication. From $\frac{1}{2}$ p per minute. Labels, inlay cards. Phone for price list. 099389 8196. (G)

AUDIO SPECIALISTS: Repairs, modifications and maintenance service. U-matic video and audio equipment for hire including 8-, 4- and 2track recorders, monitors, mixers and processors. P.A.-V.S. Ltd. 01-5402164. (G)

AJ SOUND for broadcasting quality. OB's, location recording and P.A. Fully equipped Range-Rover with engineers available. Make a note of our number: 01-360 2098. (F)

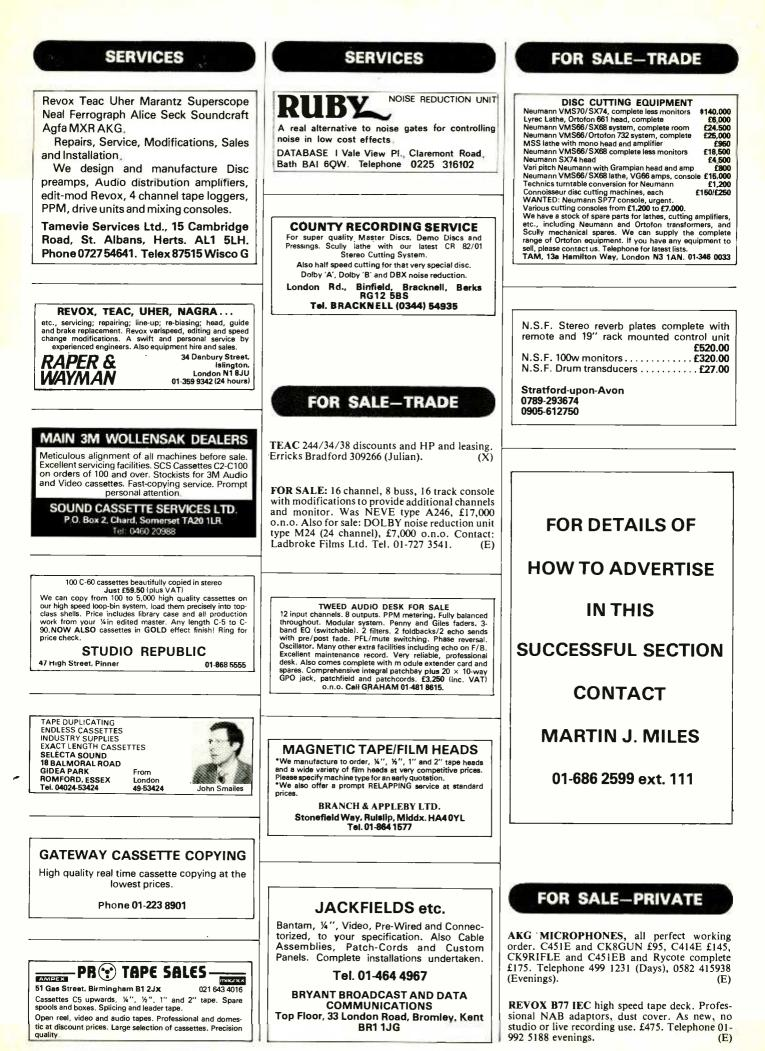
THE COMPLETE SERVICE. Disc cutting (masters and demos), pressings, sleeves, cassettes, labels. Fixed and mobile recording studios. Free brochure. TAM STUDIO, 13a Hamilton Way, London N3. Tel. 01-346 0033.(F)



We have an extensive stock of Tannoy spares and exchange units and offer a prompt, efficient service including delivery and collection. We perform B & K analysis on all units to factory set specifications.

For all repairs, contact the factory accredited service agents: Elliott Bros. Ltd. ELLIOTT BROS, (Audio Systems) Ltd., 9 Warren Street, London W1, Tel. 380-0511







Canada M5B 1H2

(416) 977-0512

STUDIO FACILITIES

ATTWELL AUDIO for classical sound recordings, location or studio (Steinway Grand), demonstration tapes, records or high quality cassettes. 124 Lower Richmond Road, Putney SW15 1LN. Tel. 01-785 9666. (X)

LOCATION RECORDING

to the highest standard: The Sound Advice 8 track Mobile (complete 1" studio installed in large trailer), from £78 per 8 hour day, plus mileage. VHS colour video facilities available for additional £20 per

Telephone Malcolm on Northampton (0604) 403624

SITUATIONS VACANT

EXPERIENCED MAINTENANCE ENGIN-EER required for small Studio complex in London N.W.I. Phone Pete Brown, 01-586 1271. (E)

WE HAVE A VACANCY for an experienced Sound Engineer to work full time or part time in our 24-track Studio and video production facility. Please apply to Q Studios, 1487 Melton Road, Queniborough, Leics. Tel. (0533) 608194. (E) **EXPERIENCED ENGINEER** required by major West End commercial production studio. If you have a real interest in radio and television advertising please apply to Box No 890 c/o Studio Sound. (E)

WEST END 24T studio requires experienced freelance recording engineer. Tel. 01-437 5175. (E)

Trilion Video Pty. South Africa, based in Johannesburg has a vacancy for AUDIO DUBBING ENGINEER AUDIO TECHNICAL ENGINEER

Top salaries negotiable. Good working conditions plus excellent pension, insurance and increment schemes.

Non ACTT position.

Please contact John Edwards, 36-44 Brewer Street, London W1. Tel. 01-439 4177.

TRILION

NATIONAL FARMERS' UNION

Radio and Video Studio

A junior vacancy (age 19-25) exists for a person with a good academic and/or relevant technical qualification to assist the person responsible for the NFU Studio. A basic knowledge of audio-visual equipment advantageous, but initial training given. The successful candidate will understudy senior with view to taking over on his retirement.

Application forms from:

The Director of Staff Relations, NFU, Agriculture House, Knightsbridge, London SW1X 7NJ



Kadek Vision have a vacancy for a Sound Assistant to work with the Sound Supervisor and assist in the everyday running of the Sound Department. Applicants should have a basic knowledge of sound recording and microphone technique. Salary as ACTT agreement. All applications in confidence to:

Ken Williams, Kadek Vision Limited, Shepperton Studio Centre, Post 21, Studios Road, Shepperton, Middlesex TW17 0QD. Telephone Chertsey (09328) 66941.

AUDIO SERVICES BEST PRICES-BEST AFTER SALES SERVICE-PROMPT DELIVERY-PART EXCHANGE WELCOME

| PROMPT DELIVERY-PAR | T EXCHANGE WELCOME |
|---|--|
| TAPE MACHINES (MULTITRACK) | Teac 3440. s/h. from £495 |
| Teac 80.8, ex. cond., with new DX8 £1,500 | Teac 3440, s/h, from £495 Tascam 85-16B, new P.O.A . |
| Otari MX 50/50 8T, s/h, mint £1800 | Tascam 44 fitted with DX44 |
| Tascam 38, new P.O.A. Fostex A8, new P.O.A. | NR, new £995 Tascam 58 (PRO ½" 8T), |
| Tascam 34, new P.O.A. | new P.O.A. |
| Teac 3340S, s/h, from £395 | |
| TAPE MACHINES (STEREO) Studer B67 MkII VU in console, | Otari MX 50/50 £795 |
| new £3,650 | Otari MX 50/50 £795 Revox A700, mint £995 |
| Studer A80 RC (VU) immac. £3,950 | Revox PR99 (NAB or IEC), new £775 |
| Teac 35-2B in console, new £900 Teac 35-2 in console, new £795 | Revox B77 HS (NAB or IEC), new £560 |
| Teac 32-2B (NAB/IEC switch- | Revox B77 HS NAB, s/h £450 |
| abie), new £495 M.C.I. JH 110BC (PPM), new | Tascam 52 (Pro ¼" stereo), new P.O.A. |
| ex-demo £2,500 | new F.U.A. |
| MIXERS | Allen & Heath 24/4/2, new £895 |
| Syncon A 28/24/4, new £8,300 Syncon A 20/16/4, new £6,850 | Allen & Heath 8/4/2, new £395 Tascam 15B 24/8 mon 16, |
| Syncon B, all formats, new P.O.A. | new P.O.A . |
| Trident Fleximix 20/8/2, good | Tascam model 16 24/8/16, |
| condition £2,750 Trident V.F.M. 16/4/2, one | new P.O.A. Allen & Heath System 8, |
| only, ex-demo £850 | from £1,037 |
| Soundcraft Series 2 16/8/2, re-built P.O.A. | Tascam M35+35EX 16/4/8, |
| Hill B Series 30/4/2 PA mixer, | new P.O.A. Allen & Heath 16/4/2, new |
| 100m multicore, stage box | and s/h, cheap! |
| flight cased £1,750 NOISE REDUCTION | Tascam M30, new P.O.A. |
| Immediate cash paid for modern | DBX 150, new, ex-demo (2- |
| Dolbys | channel) £190 |
| Tascam DX4D 4 chan simulta- neous, new £175 | Teac DX2B 2-chan simul. £95 Teac DX8, new £295 |
| CASSETTE MACHINES | |
| Teac C1 Mkii with RX8, new £500 Revox B710, new £525 | Tascam 133 (audio vis.) 'mint' £350 Teac A550 RX, new £195 |
| MONITORS | 1000 A350 MA, New £195 |
| JBL full range in stock, new | Ex-demo JBL clearance sale, |
| Tannoy full range in stock, new POWER AMPS | amazing deals P.O.A. |
| Turner A500 VU, new £495 | Quad 303 and 405 in stock, best |
| H/H and Yamaha in stock, best prices | prices |
| REVERBERATION | |
| EMT 140 plate, 1 year old £2,400 | Orban 622B 2 chan Parametric |
| Stocktronics plate with remote £1,100 | new £490 Vesta-Fire rackmount stereo, |
| Klark Teknik DN50 £395 | new £175 |
| Loads of 'Great British | Fostex 3180 Reverb £294 |
| Springs £ List EQUALISATION | Audio & Design E900RS, new £390 Klark-Teknik DN3030, ex- |
| Klark Teknik DN22 stereo, ex- | showroom £775 |
| showroom £425 Ursa Major Digital Reverb £3,900 | Tascam 4-chan, 4-band, para, new, PE40 £230 |
| COMPRESSOR LIMITERS, EXPAN UREI LA4 pairs (or split), new | DERS AND GATES |
| | Audio & Design express |
| (each) £270 Audio & Design Easy-Rider, | limiter, ex-demo £395 DBX 165 mono 'over-easy', |
| new £325 | new £375 |
| Audio & Design trans- dynamic processor with MkIII | DBX 160X mono, linkable, new£250 Drawmer Dual-gate Freq-cons |
| express limiters P.O.A. | new £225 |
| MXR 136 Dual Limiter, new £275 | Drawmer stereo comp/lim. £295 |
| TIME PROCESSORS Aphex aural exciter, new £650 | Eventide H949 inc, De-G, new £2,702 |
| Delta-Labs Effectron 1024, new £495 | Loft Stereo flangers, new £195 |
| Drawmer Multitracker Mkll, new £395 | Roland SDE2000, new £420 MXR 175 Digital, new £350 |
| Roland Space Echo 201, new £335 | MXRII Digital, new £795 |
| MXR pitch-shift Doubler, new £350 | Roland Phase Shifter SPH323, |
| Foxtex 3070 comp/lim/exp £228 Ursa Major Space Station £1.687 | new £150 Sonifex cart. machines, full |
| Portastudios: Tascam and Fostex | range P.O.A. |
| RADIO MICROPHONE ADAPTOR | |
| EDC Picamic – Brilliant plug on transm mic. Transmitter and receiver £450. Hir | |
| DE-ESSERS | |
| Orban 516EC 3 chan unit, new £295 ELECTRONIC X-OVERS | Orban 526 mono unit, new £195 |
| Klark Teknik Statik SA30 Electronic 2/3- | way stereo with Sub filter, new £195 |
| HEADPHONE AMPLIFIERS | |
| Tascam MH40 4 chan, independent, st per 4 chans £175. Sennheiser Infra R | |
| MICROPHONES (New and Secondh | and) |
| Neumann full range new and secondhand P.O.A. | AKG full range 'best prices' P.O.A. |
| Shure full range (quantity discounts) | Sennheiser full range P.O.A. Beyer headphones DT100, new £30 |
| Boom mic stands (Beyer type), each £2 | |
| SERVICE DEPARTMENT Fully equipped with latest technology | testing and analysis equipment all |
| test tapes, spares, etc. Main Service A | |
| Heath Brenell, Revox. | |
| PLEASE ALLOW FOR VAT and delivery ALAN CHEETHAM | |
| ALAN ONLET HAN | |

ALAN CHEETHAM AUDIO SERVICES Phone: (06632) 4244 (9.30am-8pm Mon.-Sat.) (Sunday by appointment) Address: Studio House, High Lane Village. Nr. Stockport SK6 8AA

INDEX TO ADVERTISERS Applied Microsystems Ltd. 14 Brabury Electronics 12 Dolby Labs......16 Hardware House 14 HarrisonOBC Klark Teknik Research Ltd......62, 63 Soundcraft Electronics IFC Theatre Projects Services Ltd......57

Studio Sound is available without charge to qualified readers: these are directors, managers, executives and key personnel actively engaged in sound recording, broadcasting and cinematograph industries in any part of the world. The Publisher reserves the right to refuse applications considered inappropriate and restrict the number of free copies sent to any one company or organisation. Non-qualifying readers can buy *Studio Sound* at an annual subscription of £12.00. All enquiries to : Subscription Department, Link House Publications PLC, Link House, Dingwall Avenue, Croydon CR9 2TA, Great Britain. Phone: 01-686 2599. Published by Link House Magavines (Croydon) Limited on behalf of the proprietors, Link House Publications PLC, Robert Rogers House, New Orchard, Poole, Dorset BH15 1LU and printed by Arthurs Press Ltd, Woodchester, Stroud, Glos. GL5 5PB.

When you come to choose your new multitrack, deciding on a Studer will probably be easy. What will be a little more difficult will be which Studer to take - the new A80/VU Mk III or the new

-

> A800. Both machines are superb examples of Studer precision. Both come with the new

narrow head block that cuts the travel distance between the erase and record heads to 88 millisecs at 30 ips (now available as a conversion for existing A80/VU models). And both are available in several tape width/channel number configurations. Whatever your criteria, choosing between the A80/VU Mk III and the A800 won't be easy. But then Studer never have been in the habit of taking the easy way out when it comes to performance.

()))

3

22

20



F.W.O. Bauch Limited 49 Theobald Street, Boreham Wood, Hertfordshire WD6 4RZ Telephone 01-953 0091, Telex 27502

STUDER REVOX AMERICA INC Nashville Telephone (615) 254-5651 STUDER REVOX SARLParis Telephone 533 5858 STUDER REVOX CANADA LTD Toronto Telephone (416) 423-2831

he Harrison TV-3. A new era in TV sound

he new Harrison TV-3 stereo video revolution of the 1980's. television console has been specifically designed to support audio production techniques for the

Equally at home in remote/OB vans, fixed studio operations, audio sweetening or post-production suites,



the TV-3 provides the highest standards of production facilities and signal performance.

With eight stereo audio groups, a versatile separate multitrack section, VCA input grouping and automation-ready, TV-3 heralds a new era in TV sound.

TV-3. The complete audio console for teleproduction. Write or telephone for full details.



F.W.O. Bauch Limited

49 Theobald Street. Boreham Wood, Hertfordshire WD6 4RZ Telephone 01-953 0091, Telex 27502 www.americanradiohistory.com