

THE INTERNATIONAL PROFESSIONAL AUDIO MAGAZINE FOR RECORDING, POSTPRODUCTION AND BROADCAST

JING

FORTY

July 1999

#### EXCLUSIVES

Drawmer DC2476 CEDAR BRX+ Sony MDS-EII Westlake BBSM-5 TOA IX-3000/5000 Roland VM3100 Pro Quantec Yardstick Merging Mykerinos Alesis ML9600


Sci-fi sound for the phantom channel

HISTORY OF THE MIXING CONSOLE 5.1 RECORDING IN THE MAKING MP3 IMPACT AND IMPLICATION WIN AN A&H GS3000

Interview

The

## Live Designed for broadcast



 HEAD OFFICE – AMS Weve plc • Billington Road
 Burnley • Lancs BB11 5UE • England - Te: +44 (0) 1282 457011

 Fax: +44 (0) 1282 417282 • LONDON -- Tel: 0171 916 2828 • Fax: 0171 916 2827

 GERMANY – Tel: 61 3 \* 9 42 520 • Fax: 61 31 9 42 5210 • NEW YORK - Tel: (212) 565 14C0 • Fax: (212) 965 3739

 HOLLYWOOD - Tel: (818) 753 8789 • Fax: (818) 623 4839 • TORONTO - Tel: 416) 3C5 2353

e-mail: enquiry@ams-neve.com - http://www.ams-neve.com

Libra Live is designed for versatile operation in a broadcast production environment. It provides all the advantages of digital control and a digital signal path with the ease of use of a conventional analogue console.

Full processing on all channels
 Soft configurations for user/application

 Built-in I/O router
 12-48 faders, 12-96 inputs

 Mix-minus/IFB output, including talkback

 and AFL on every fader
 Full surround sound capability
 Snapshot reset
 Up to 16 mono or stereo auxes
 Up to 8 mono or stereo sub-groups
 Up to 4 mono or stereo main outputs
 Redundant PSUs

Libra Live users include: ABC, All Mobile, Astro, CBS, Central TV, Cinetel, France 2, King TV, Korean Broadcasting System, MSNBC, Nickelodeon, Nihon TV, NTV, Radio & TV Hong Kong, YTV



#### 4 Editorial

• On the quality of audio and the clarity of vision

6 Soundings Professional audio, post and broadcast news

**World Events** Updating the pro's international events calendar

**Letters** Write on wrongs, write on rights

A&H GS3000 console

#### REVIEWS

6 **TOA IX5000** Exclusive: Japanese digital console contenders

20 Exclusive: New digital mastering processor

25 Merging Mykerinos Exclusive: PCI board addition to the Pyramix workstation

28 **Quantec Yardstick 2402** Exclusive: Old room simulation the new way

**33Alesis MasterLink** Exclusive: Fast and wide mastering moves mainstream

34 Sony MDS-EII Exclusive: Professional, fully-featured MD machine

36 Roland VM3100 Pro Exclusive: Making moves into digital mixing

38 CEDAR BRX+ Buzz removal the Series-X way

40 Westlake BBSM-5 The definitive loudspeaker review

#### FEATURES

**A Recording: Classics in Surround** Atmos 5.1 in the field

47Interview: Norbert Putnam Songs from the old country

52Postproduction: Driving the phantom channel

58 Celebrating 40 Years: The mixing console The desk's evolution

65 **Soft Focus:** Software by design

7 Broadcast: ITN Refurbishing the news

76 Facility: Electric Lady The wind cries Mary

78 Celebrating 40 Years: Quantegy Tracking tape development

#### COMMENT

**Comment** From our UK and US-based correspondents

**Broadcast** Defining quality in television broadcasting

980pen mic The industry's take on the trade show

#### TECHNOLOGY

33

92Coded messages from the future

96<sup>Dr John</sup> Time code Part 2



Studio Sound July 1999



0



## **Buying into the method**

PASSED ON AND INTEGRATED into our DNA with the first sip of Coca-Cola, even when it is used as a mixer, and fixed for generations when you accept those courtesy fries from someone else's MacDonalds, as a species we have become extremely good at being consumers.

You know it is the case when you wander out of the audio sphere and your area of expertise into the realm where all are equal in the eyes of the preying salesman and the saturating awareness campaigns.

Buy a washing machine and feel how you are swayed by the 'designer' layout of the controls and the easy-to-compare bullet point feature list. Let the mobile phone nestle in your palm and allow yourself to be persuaded that the smaller one is by far the most popular choice for those who can appreciate it. Catch yourself comparing car spec lists and electric gadgets and underlining BHP figures.

I cannot remember who said it but 'BHP sells cars, torque wins races' has always appealed to me as by extrapolation it condemns the his 'n' hers dashmounted cup holders to the bottom of the list of important things.

When was the last time you appraised a selection of potential purchase equipment on their audio quality? Was the dealer able to arrange such a comparison or did you just base your decision on operational experiences and detailed analysis of the competing feature lists?

One of the many incredible things that digital has allowed the audio industry to achieve is to largely drive around the audio quality issue. In too many instances we take the audio quality of digital equipment as read and largely similar despite the fact that common sense suggests that they certainly can not be identical. And we have emerged from the reign of analogue, where audio quality was everything as the features were relatively few.

We are buying into this new method of appraisal and it bothers me that audio quality is just not high enough up that feature list. This has to be because the manufacturers seem to think that potential purchasers don't expect to see it there.

Surely this cannot be because we are not bothered by it anymore?

Zenon Schoepe, executive editor

### **Reading the past**

CONSISTENCY IS EVERYTHING. Read my bedside table: *The Recording Angel* (Evan Eisenberg). *The Tears of an Angel* (Yukito Kishiro), *Burning Angel* (James Lee Burke)... If you are still unconvinced, you might look back to C16 Russia where, after a fire badly damaged Moscow, the authorities set out to predefine what an 'artist' should be in order to participate in its reconstruction.

The document of concern, penned over 300 years ago, was the work of a handful of authoritarians who believed that to leave the reconstruction of the city to circumstance was to court disaster. Instead, they chose to identify qualities and characteristics of architecture, painting, sculpture and the other arts that would ensure the regeneration of a city consistent with the cinders that were then Moscow. They did this obsessively—to the point of defining appropriate influences, listing artists and works that should be studied as references.

The question they had set out to answer was what should replace the old —a reconstruction of what went before or a new, modern Moscow? Their fears were that the new would obscure the old. That the new would be undeserving of the city's earlier accolades. They could not escape their fears.

Until recently, the document had not been translated out of archaic Russian. And even now, the only translation is into more modern Russian. Today it represents an important opportunity to compare and contrast conservatism and modernism. At the time it precluded the opportunity of a cultural paradigm shift.

Certainly, the nature of a paradigm shift is more closely allied to the objective doctrines of science than the subjective ones of art. But did the Russians miss an opportunity? I'd have to say that the British did when they rebuilt London after the Blitz...

There's nothing as simple nor as complex as progress. Comparable questions that pro-audio currently needs to answer concern what we are building with digital technology on the ashes of analogue. If we are embracing a genuine paradigm shift (as most believe we are), what is the potential cost in terms of yesterday's culture? The various, specialised groups protecting the past need more attention than most of us has time to give. Are we simply waiting to regret what we did not do? I invite you to think very carefully.

Tim Goodyer, editor



Incorporating Broadcast Engineering July 1999. Vol 41. No 7. ISSN 0144 5944

Miller Freeman Entertainment Group, A division of Miller Freeman UK Ltd, 4th Floor, 8 Montague Close, London Bridge, London SE1 9UR, UK.

Tel: +44 171 940 8500 Fax: +44 171 407 7102 Email: studiosound@unmf.com Net: www.prostudio.com/studiosound

#### Editorial

Executive Editor: Zenon Schoepe Email: studiosound@unmf.com Direct line: +44 171 940 8513 Editor: Tim Goodyer Email: studiosound@unmf.com Direct line: +44 171 940 8578 Production Editor: Peter Stanbury Email: pstanbury@unmf.com Direct line: +44 171 940 8523 Secretary: Eileen Sullivan Email: esullivan@unmf.com Direct line: +44 171 940 8524 Consultants: Francis Rumsey; John Watkinson

Columnists: Dan Daley; Barry Fox; Kevin Hilton

Design Consultant: **Ben Mallalieu** Regular Contributors: **Jim Betteridge**; **Richard Buskin; Simon Croft; Ben Duncan; Dave Foister; Bill Foster; Tim Frost; Yasmin Hashmi; Neil Hillman; Rob James; Caroline Moss; Philip Newell; Terry Nelson; Stella Plumbridge; Martin Polon; George Shilling; Patrick Stapley; Simon Trask** 

#### **Advertisement Sales**

Group Sales Manager: Chris Baillie Email: cbaillie@unmf.com Direct line: +44 171 940 8517 Deputy Ad Manager: Phil Bourne Email: pbourne@unmf.com Direct line: +44 171 940 8542 Business Development Manager: Duncan Clark Email: duncan.clark@unmf.com Direct line: +44 171 940 8561 US Representative: Bill Ford Email: bford@coastside.net Classified Sales: Andrew Lynn Email: alynn@unmf.com Direct line: +44 171 940 8518 Advertisement Production: Denise Walshe Email: dwalshe@unmf.com Direct line: +44 171 940 8539

Publishing Editor: Joe Hosken Direct line: +44 171 940 8602 Circulation Manager: Caroline Sharpe Direct line: +44 171 940 8579 PA to the Publisher: Lianne Davey Managing Director: Doug Shuard Publisher: Steve Haysom

July 1999 Studio Sound

## First we defined the modern multitrack recording console.

Then we built the digital one.

## The MT Digital Multitrack Console. Relax. It's an SSL.

No No No No No No No

## **Solid State Logic**

International Headquarters Begbroke, Oxford, OX5 1RU, England Tel: +44 (0)1865 842300 Fax: +44 (0)1865 842118 E-mail: sales@solid-state-logic.com http://www.solid-state-logic.com

TIM Axtom

The digital console that works the way you work



New Ynrk +1 (1)212 315 1111 Los Angeles +1 (1)323 463 4444

Bougas

Tokyo +81 (0)3 5474 1144 Paris +33 (0)1 3460 4666 Milan +39 02 2622 4956

4956 +1-(3)416 431 9131

Toronto

Singapore +65 (0)438 2272 ■ Kitchen Mastering, now at a new facility, designed by the Arthur Design Group, in Chapel Hill, NC has chosen Chevin A3000 amps to power its Duntech Sovereign speakers. Also in use are the Pacific Microsonics' HDCD convertor and a custom ATR-102. The facility has attracted artists and labels including Mammoth-Disney Records, The Squirrel Nut Zippers, FarToo Jones and Backsliders,

#### Chevin Research, US. Tel:+1 508 429 6881. Pacific Microsonics, US. Tel:+1 510 644 2442.

■ London's new Wave post facility has installed Spendor active monitoring throughout for its stereo and 5.1 studios, in line with West London's Master Room 777 Productions whose recent refurbishment has seen SA500 and SA300 in all four studios.

#### Spendor, UK.Tel: +44 181 388 5000.

Belgian national broadcaster,VRT, has installed several 360 Systems DigiCart II Plus hard-disk recorders and Short/cut 99 'personal audio editors' in its Brussels TV studios. The installation is part of VRT's move towards digital working and will see the systems in use jingles, musical intros and sound effects, using 360's D-Net transfer network for broadcast.

360 Systems, US.Tel: +1 818 249 8885.

Florida-based WFLATV has ordered two 36-channel Calrec S2 analogue production consoles for its new media centre. The facility, which will be shared between WFLA and the Tampa Tribune's newsroom, will provide both news and commercial production, one S2 being assigned to each.

#### Cairec, UK.Tel: +44 | 422 842159.

■ Italian commercial television network, VideoTime, has ordered a second SSL Aysis Air digital broadcast console to replace a Soundcraft 3200 in Studio 11. Part of the Berlusconi Media Group that already boasts six Aysis Airs, the new console will be used for live entertainment and games shows.

#### SSL, UK.Tel: +44 1865 842300.

Canadian postpro house Deluxe Toronto has taken 12 Tascam MMR-8 MDMs and a MMP-16 modular player for use on feature film productions and network cable series. They are currently providing 24-bit audio for *The Taste of Sunshine*, starring Ralph Fiennes.

#### Tascam, US.Tel: +1 323 726 0303.

French all-digital private radio station. Nostalgie, has purchased two Klotz Digital 20-fader Spherion digital on-air consoles for two studios and a main control room with three Vadis mainframes. The station serves both national and regional programming. A Vadis main control room, and 12-fader and 20-fader versions of the Spherion have also been delivered to RMC Moyent Orient's Paris facility from where they will deliver French-language programmes to the Middle East.

#### Klotz, Germany. Tel: +49 89 46 23 38 75.

Anong prousn nile companies, Birmingham-based SSE has ordered a second 48-channel Soundcraft Series Five front of house console and a pair of Soundcraft SM12 monitor consoles, while Wigwam has taken its first SM20 to replace an older SM12. London's Gig Hire. meanwhile, has also ordered Europe's largest SM20 specifically for the Sidmouth Folk Festival, while The Sound Company has added to its collection of Denon DN-C630 CD players. A novel hire option is offered by Dreamhire whose range of vintage and rare outboard comes with the collaboration of Strongroom studios. SSE, UK. Tel: +44 121 766 7170. Wigwam, UK. Tel: +44 181 655 9435. The Sound Company, UK.

#### Tel:+44 | 7| 286 7477. Dreamhire, UK.Tel:+44 | 8| 45| 4454.

ITN's refurbished London news facilities: have taken a 14-channel WL-8000 wireless mic system along with the new WRT-805 belt transmitter and ECM-77 miniature lavalier mics. Supplied by Total Audio Systems, the UHF system will be divided between the C4 news studio and ITV production facility. The new system joins the Sony WRT-860A/WRT-810A/ WRR-801A Freedom system in C4 News Mobile Production Unit The BBC's World Service, meanwhile, has bought 125 beyendynamic M58 interview mics in readiness for a busy summer OB schedule. The new mics will be used primarily for news gathering. Further north, Chrysalis Radio's new Galaxy dance radio station has taken two Audionics on-air studio consoles. The desks are part of a complete studio package supplied by Audionics. Sony, UK.Tel: +44 1256 355011. Total Audio Solutions, UK. Tel: +44 7000 456000.

#### Beyerdynamic, UK.Tel:+44 1444 258258. Audionics, UK.Tel:+44 114 242 2333.

Tokyo's Bernie Grundman mastering studios has fallen in line with its LA sister in installing Pacific Microsonics' Model One HDCD processors in all mastering rooms. ModelTwo HDCD processors are on order for DVD-Audio services at both facilities and for Grundman's forthcoming European facilities.

#### Pacific Microsonics, US. Tel:+1 510 475 8000.

Australian pay-TV giants Foxtel and Austar have invested in 23 Orban Optimod 6200s in preparation for the 2001 launch of digital broadcast services. Austar offers 13 channels of varied programming while Foxtel has 31 including locally produced material. Australian education advances through SAE Perth's upgrade. The new facility includes a 32-channel Soundtracs Jade console, Otari MX80 multitrack, Pro Tools system and Alesis ADAT XT20s.

#### Soundtracs, US.Tel: +44 181 388 5000.

Scottish Radio Clyde has taken Audix Broadcast's ADD7000 series of digital audio mixers to accompany ARM matrix and DATH telephone hybrids.The 8-channel desks all have dual input switching, channel limiters and stereo PPM metering.

Radio Clyde, UK. Tel: 44 141 306 2272. Audix Broadcast, UK. Tel: +44 1799 542220.



▲ US: After 15 years as one of Avatar's workhorses, the NYC studio's SSL 6('00E console has been moved aside for a new 9000j. 'We wanted to keep the room analogue, that was the first thing,' reflects President and General Manager Zoe Thrall (pictured with engineer Dan Gellert). 'Let's just say that we looked at every major recording console out there before choosing the 9k. We looked, we listened... Keep in mind that the board of directors are all engineers and producers, and we rely very heavily on their input because they're out there making records. Who better to ask?

'There were a couple of vintage consoles that came up—one was in Europe and I think the other was in Australia—over the last year. One was an 8078 the other was an 8068, both fully tweaked out, fully modded with GML. It was a serious consideration because this studio is known for the flexibility we have in tracking and the great sound that these rooms have, so it seemed like a good option to put in a nice vintage console because they sound so great. The SSL came up and, you know what, it really challenges the vintage consoles. And being new, you avoid all the inherent problems of an old desk and you have modern mixing capabilities. We ended up with the 9000. Now that it's in, I can't imagine any other console in there.'

Until the console arrived, the studio monitors had been Urei 813s. After measuring the room response, Sam Kinoshita returned to Japan to build a custom monitor system based on a horn and four 10-inch drivers to replace them. The Bryston 7B amplifiers will remain the driving force behind the.

'None of our control room monitors are soffit mounted and, to my understanding, Sam's never made a pair of monitors that weren't soffit mounted so it was unique for him to tackle it,' Thrall comments. As for the old SSL... 'We still have it and we have plans for it, so it's not retired yet. I think we're going to make a small demo-preproduction place with it. A small "creativity" place.

'Studio D will be the next room that we'll tackle. We haven't decided what equipment we want in there yet, but we're planning a major reconstruction for that room. It was originally designed to be a mix-to-picture facility, and we really need it to be a high-end mix room, so we're going to look at it that way. So yes, a major redesign acoustically. I don't know who's going to do that yet but we're talking to a few people.'

July 1999 Studio Sound

#### **Audio coding first**

**Italy:** The AES will host the world's first conference on professional audio coding between in Florence, Italy on September 2nd–5th. The 3-day event will take place in an old tocsin villa on the outskirts of Florence and will focus on all aspects of high quality audio coding. Topics will range from high-definition coding to low bit-rate coding like MPEG4 and include 31 papers and 3 introductory tutorials

Chairmen are Marina Bosi (AES President) and Karlheinz Brandenburg(Fraunhofer Institute) supported by Juergen Herre (Papers chair) and Giorgio Parladori.

Registration for the AES 17th International Conference High-Quality Audio Coding via the Fraunhofer Institute. Contact Mrs Michaela Beasley. Tel: +49 9131 776 306, Fax: +49 9131 776 398 or e-mail: 17th\_confinfo@aes.org. The program and online registration are available at the AES homepage. Net: www.aes.org.

## Aphex and Telex patents

**US:** Patent Number 5,898,395 discloses Aphex' method of analysing the duty cycle of the most significant bit of an A–D convertor to determine if the data stream is centred (there is no DC offset). If it is not centred, a correction signal is then fed into the input of the convertor to make the correction.

DC offset in the output of a convertor is conventionally handled by a high-pass filter in the digital domain. When a signal whose peak is close to maximum input is fed into the convertor, however, the DC offset may cause overload in the conversion process. That means that while the high-pass filter will remove the DC, it will not take away the overload distortion.



▲ UK: London's Royal Festival Hall recently hosted a concert by celtic band lona, London's All Souls' Orchestra and a Yamaha-Meyer SR rig. Also the occasion of a live recording, a 56-channel Mackie desk, six Tascam DA-88s and B&W monitoring were under the command of engineer Nigel Palmer and supervisor Matt Parkin. The event employed some 70 mics including B&Ks with Millennium Bug mounts, Neumanns, Schoeps and AKGs. FOH were a Yamaha PM3500 FOH desk, Soundcraft SM20 monitor desk and MSL-4 and 650P cabinets, all supplied by B&H Sound.

The design development came when Aphex engineers Donn Werrbach and Gary Liden were designing an A–D convertor for use in Aphex' FM Pro Model 2020 analogue broadcast processor.

Telex' Patent 5,883,804, meanwhile, covers modular processing for digital system architecture. Handling digital audio and control infrastructure for managing a modular family of distinct but interoperable audio function modules.

#### ATI group buys API US: The ATI Group has com-

**US:** The ATI Group has completed an asset purchase of Virginia-based API Audio Products.



▲ UK: Producer Nellee Hooper has insta led Genelec 1036 main monitors (seen above with engineer Pete Lewis) in his West London HQ, The Studio. The choice was determined in part by the bass requirements of Hooper's dance-based production work. Recently refitted to include an SSL console, the studio has a 5.1 surround theatre above it.

Studio Sound July 1999

Well known for its studio and broadcast mixing consoles as well as a strong line of external processing devices API developed all-discrete audio equipment throughout its 30-year history, notably the Legacy recording console, the Legacy Plus, and a range of console modules that can also be rackmounted. API also developed the industry standard 2520 op-amp.

The ATI Group is also the parent company of Audio Toys Incorporated and Uptown Automation. Audio Toys manufactures the Paragon mixing console and associated rackmount gear. Uptown Automation manufactures and installs moving fader and mute automation for analogue mixing consoles.

#### Magazine launch at IB0C

**UK:** *Content Creation Europe* (CCE) is a new magazine for the rapidly growing content creation industry, launching at IBC99. It will serve and represent a community of professionals who generate video -based content for a wide range of media—from broadcast television, film and video to games, the Web and DVD.

The sort of activities undertaken to achieve the above include editing, special effects. animation. 3D, authoring and design. The launch team at Miller Freeman has recognised that there's an increasing degree of crossover between the computerbased professional tools employed to accomplish these complex tasks for a variety of distribution media. Their aim in launching CCE is to provide sharp and incisive coverage of those tools and technologies, and thereby appeal to a broad range of practitioners. If a professional product is used to create content anywhere in Europe, it belongs in the pages of CCE; everything from workstations, acquisition devices and codecs to nonlinear editing systems, 3D software and data networks. Through the agencies of news, reviews, profiles and roundups, the new magazine will relay crucial information to the potential purchasers and users of these products-and identify new business directions for this dynamic media sector.

Content Creation Europe will be published by Miller Freeman UK Ltd, whose established European sister titles include One to One, Pro Sound News Europe, Studio Sound and TVB Europe. Further sister magazines published by Miller Freeman PSN Inc. in the United States include EQ, Government Video, Pro Sound News USA, Television Broadcast and Videography. Editorial: Nicola Godwin (ngodwin @unmf .com). Advertising: John Hancock (jhancock@unmf.com).



▲ US: PreSonus Audio's ACP88 was an integral part of the annual 5-day Les Festival International de Louisiane where the 8-channel compressor-limiter-gate was used for processing the live broadcast of the festival. This festival is an annual visual and performing arts celebration of the cultural heritage of southern Louisiana—fusion of French, African, Caribbean and Hispanic influences. Over 350 bands and artists participated in the event. World Cafe, a 2-hour programme produced by Public Radio International (PRI) broadcast parts of the event. Worldwide access to the programme was provided by KRVS radio station whose signal originates in Lafayette, LA —the home of the festival. Presonus.Tel:+1 225 344 7887.

#### Studio Sound publishes World Report

**International:** Recognising the need for comprehensive, up-to-date market data. *Studio Sound* has teamed up with market research experts MTI (Market Tracking International) to produce two volumes of unique, essential industry intelligence.

The 350 page *Pro Audio World Report* (Vol. I) provides purchasers and manufacturers with an invaluable insight into the workings of this broad, dynamic market. It dissects the major issues affecting the international industry, analysing the impact of economic conditions and new technologies on a wide range of end-user markets across key countries. The 150-page *Pro Audio Facility Survey* (Vol. II), reveals the vital findings of *Studio Sound's* 1998 survey of 750 professional recording facilities around the globe.

Studio Sound's executive editor, Zenon Schoepe, believes professionals in all aspects of the business have been crying out for this sort of research. The facts and figures contained in these volumes have been a long time coming for an international industry affected by so many external factors. Now, for the first time, trends can be mapped and crucial decisions made on the back of solid, reliable information.<sup>1</sup>

The research indicates some promising forecasts for the industry:

Studios are generally confident about the industry's future prospects... 61% of respondents expect their turnover to increase in the next 2 years.<sup>1</sup>

Advances in technology will enable facilities to enter the advertising market... in 1997, total media spending was estimated at around \$289 million... '

The in-depth world report, helpfully broken down into sections and subsections and including tables, graphs, company and country profiles, is the only comprehensive market data resource available to the global pro audio industry.

*Studio Sound* will publish more details of the report in the August 1999 issue. Enquiries to Lianne Davey. Tel: +44 171 940 8598. Email: lkdavey@unmf.com



#### MAIN OFFICE:

TC ELECTRONIC A/S · SINDALSVEJ 34 DK-8240 RISSKOV · DENMARK PHONE: + 45 8621 7599 · FAX: + 45 8621 7598 EMAIL· INFO@TCELECTRONIC.COM

#### USA:

TC ELECTRONIC INC. • 790-H HAMPSHIRE ROAD WESTLAKE VILLAGE • CA 91361 PHONE: (805) 373 1828 • FAX: (805) 379 2648 EMAIL: INFOUS@TCELECTRONIC.COM

#### **GERMANY:**

TC ELECTRONIC GMBH · FLUGHAFENSTRASSE 52 B D - 22335 hamburg Phone: +49(0)40 5310 8399 · fax: +49(0)40 5310 8398 EMAIL: INFOD@TCELECTRONIC.COM

#### AUSTRIA:

TC ELECTRONIC · POSTFACH 20 · A-1124 WIEN PHONE: 0800 20 16 52 · FAX: 0800 20 16 53 EMAIL: TCA@TCELECTRONIC.COM

#### SWITZERLAND:

TC ELECTRONIC · POSTFACH · CH-8030 ZÜRICH PHONE: 0800 89 89 01 (CH/UK) · 0800 89 89 02 (I/F) FAX: 0800 89 89 03 EMAIL· TCCH@TCELECTRONIC.COM

#### ASIA:

TC ELECTRONIC · ASIA · YOSHIDA BUILDING NO. 201. 26-8 · MARUYAMA-CHO SHIBUYA-KU · TOKYO 150 JAPAN PHONE: +81 3 5456-4071 · FAX: +81 3 5456-4072 EMAIL: INFOASIA@TCELECTRONIC.COM

#### UK:

TC ELECTRONIC UK · P.O. BOX 25767 LONDON · SW19 6WE PHONE: 0800 917 8926 · FAX: 0800 917 6510 EMAIL: TCUK@TCELECTRONIC.COM

TWO 0800 NUMBERS ARE AT YOUR DISPOSAL TO MAKE SURE THAT YOU RECEIVE TC ELECTRONIC'S RENOWNED CUSTOMER SUPPORT: PHONE: 0800 917 8926 · FAX: 0800 917 6510 THESE LINES ARE OPEN FROM MONDAY TO FRIDAY FROM 8AM TO 5PM.

TC ELECTRONIC HAS APPOINTED CIMPLE SOLUTIONS PRO LTD. AS UK SERVICE CENTRE. CONTACT CIMPLE ON 0181 9044141.

#### WWW:TCELECTRONIC:COM

8

L.C. electronic INTONA

## 

#### INTONATOR

VOCAL NTONATION PROCESSOR

## SAVE TIME PRESERVE VOCAL INTEGRITY



Encompassing the heritage of more than 20 years of delivering professional tools to the professional industry, TC Electronic proudly introduces a high-end vocal processing tool aimed at reducing tedious engineering time spent on doing vocal re-takes - dedicated to the professional vocal recording engineer.

The Intonator not only provides the ultimate solution to vocal pitch correction, but offers various highly useful tools as well, including adjustable De-esser and Adaptive Lo-Cut (ALC<sup>TM</sup>) filtering techniques.

#### **Vocal Integrity**

Preserving integrity is a must when dealing with delicate human vocals. By dramatically reducing the amount of re-takes needed, you minimize the risk of fragmenting and potentially destroying the emotional integrity and concistency of the artist's expression. The Intonator provides you with an ultra-transparent signal path thanks to industry-leading hardware specifications, incorporating TC's world-renowned DARC<sup>TM</sup>-chip technology, 96 kHz internal processing and real 24 bit resolution. Utmost care has been taken in the software development as well, ensuring that all adjustments applied to the incoming signal are being processed in a subtle, yet highly effective manner!

#### The Human Touch

Preserve the Artist's personal touch by allowing vibrato, initial intonation and limited correction individually. Use the custom scale feature to achieve a unique "Do-not-process-anything-but-this-note" setting. Specify when a specific note must be considered out of tune with the Pitch Window and limit the amount of Pitch correction added to these notes by using the Amount control.

#### Features:

- Unique Pitch Intonation Processing
- Vocal specific De-essing
- Vocal Specific Adaptive Lo-cut filter
- 96 kHz, 88.2 kHz, 48 kHz and 44.1 kHz compatible on digital and analog I/O's
- Wordclock Input for external clock synchronization
- Fully integrated industry standard connectivity: AES/EBU, S/PDIF & ADAT digital I/O's
- ADIOS<sup>TM</sup> (Analog Dual I/O's) configuration enables simultaneous recording of processed and un-processed vocal
- Full MIDI automation makes correlation to external reference-signal a breeze
- Audio-to-MIDI conversion allows tracking of correction history
- Easy Edit user interface with dedicated chromatic front panel controls and Alpha dial control
- High resolution display provides instant visual feedback of intonation and corrective action



DENMARK: TC ELECTRONIC A/S > SINDALSVEJ 34 > DK-8240 RISSKOV > PHONE: +45 8621 7599 > FAX: +45 8621 7598 UK: TC ELECTRONIC UK > P.O. BOX 25767 > LONDON > SW19 6WE > PHONE: 0800 917 8926 > FAX: 0800 917 6510 EMAIL: TCUK@TCELECTRONIC.COM > WEBSITE: WWW.TCELECTRONIC.COM

#### July 8 - 10

IIth PALA 99 Singapore International Convention and Exhibition Centre (SICEC), Contact: Ann Tan, IIR Exhibitions. Tel: +65 227 0688. Email: ann@iirx.com.sg

#### 26–28

**Conference:** Advanced A-D and **D-A** Conversion **Techniques and** their Applications University of Strathclyde, Glasgow, UK, Contact: ADDA99 Secretariat. Tel: +44 171 344 5472. Email: adda99@iee.org.uk Net: www.iee.org.uk/Conf/

#### 30–1 August ABC 99

Rajah Muthiah and Rani Meyyamai Halls, Egmore, Chennia (Madras), India. Contact: Exicom Tel: +91 22 641 2519. Fax: +9| 22 64| 2522 Email: exicom@bom.2. vsnl.net.in Net: www.exicomindia.com

September

#### 2 - 5AES UK Conference:

**High Quality Audio Coding** Florence, Italy

Contact: AES Tel: +44 1628 663725 Fax: +44 | 628 667002. Email: uk@aes.org

#### 5-8 Plasa 1999

Earls Court, London, UK. Contact: P&O events. Tel: +44 |7| 370 8228 Email: sophie.matthews @eco.co.uk Net: www.plasa.org

10 - 14**IBC 99** 

Bolkesjø Mountain Hotel,

Amsterdam, Netherlands. Contact: Gina Christison Tel: +44 171 240 3839. Email: show@ibc.org.uk Net: www.ibc.org.uk/ibc/

#### 23-26 Nordic Sound

Symposium Bolkesjø Mountain Hotel, Bolkesiø, Norway. Contact: Richard Andersen Tel: +47 67 54 |4 83. Email: riander@online.no

#### 24–27

107th AES Convention Jacob K Javits Convention Centre, New York, USA. Contact: Chris Plunkett, AES. Tel: +1 212 661 8528. Email: 107th\_exhibits@aes.org

#### October

8-17 Telecom 99 Palexpo, Geneva, Switzerland.

Tel: +41 22 730 5969. 5-17

#### MusicBiz 2005

Ex'pression Centre for New Media, Emeryville, California, U.S. Contact: Keith Hatschek. Tel: +1 415 227 0894. Email: info@hatschek.com

#### 21-23

**Broadcast India 99** World Trade Centre, Mumbai (Bombay), India. Contact: Kavita Meer, Saicom. Tel: +91 22 215 2721. Fax: +91 22 215 1269. Email: saicom@ bom2.vsnl.net.in. Net: www.saicom.com /broadcastindia

#### November 2 - 3

**Equipment Show** 

NEC, Birmingham Contact: Point Promotions. Email: info@pointproms.co.uk

© Miller Freeman UK Ltd. 1999. All rights reserved. No part of this publication may be reproduced or transmitted in any form or by any means, electronic or mechanical including photocopying. recording or any information storage or retrieval system without the express prior written consent of the publisher. The contents of Studio Sound and Broadcast Engineering are subject to reproduction in information storage and retrieval systems. Studio Sound and Broadcast Engineering incorporates Sound International and Beat Instrumental. Studio Sound and Broadcast Engineering & published monthly. The magazine is available on a rigidly controlled requested basis, only to qualified personnel. The publisher may pass suitable reader addresses to other relevant suppliers. If you do not wish to receive sales information from other companies, please write to Circulation and subscription at the address below. Subscription Rates. UK annual: £48.00. Europe: £65.00. Rest of the World: US\$124.00. Refunds on cancelled subscriptions will only be provided at the publisher's discretion, unless specifically guaranteed within the terms of the subscription offer. Circulation and subscription and address changes. UK: Miller Freeman UK Ltd. 109 Station Road. Sidcup, Kent DA15 7ET, UK. Controlled Circulation: Tel: +44 181 309 3617. Fax: +44 181 309 3681. Paid Subscriptions: Tel: +44 181 309 3842. Fax: +44 181 309 3661. US: Studio Sound and Broadcast Engineering Magazine, 2 Park Avenue, 18th Floor, New York NY 10016. US second class periodicals postage paid at Rahway, NJ. Origination by F E Burman Ltd, Crimscott Street London SE1 5TF. Printed in the UK by ET Heron, The Bentall Complex, Colchester Road, Heybridge, Maldon, Essex

CM9 4NW, UK. Newstrade Distribution (UK) Seymour Distribution, 86 Newman Street, London WIP 3LD, UK. Tel: +44 |7| 396 8000. Fax: +44 |7| 396 8002.



### 19-77

#### **SMPTE** Conference and exhibition

New York Marriott Marguis, New York, US Contact: Bryan Nella. Tel: +1 914 761 1100. Net: www.smpte.org

### 22-24

#### Messe Frankfurt

Trade exhibition and convention for audiovisual system installation CMF, Ludwig-Erhard-Anlege 160327 Frankfurt Contact: Metin Ergül Tel: +49 69 7575 6130. Email: metin.ergul@ messefrankfurt.com

### December

#### 8-10 **Convergence India 99**

Pragati Maidan, New Delhi, India. Contact: Exhibitions India. Tel: +91 11 463 8680. Fax: +91 11 462 3320. Email: exhibitionsindia@vsnl.com Net: www.exhibitionsindia.com

#### June 2000 6-9

#### Broadcast Asia 2000, Cablesat 2000 and **Professional Audio Technology 2000**

Suntec Centre, Singapore. Contact: Singapore Exhibition Services. Tel: +65 338 4747. Fax: +65 339 5651. Email: info@sesmontnet.com Net:www.sesmontnet.com UK contact: Overseas Exhibition Services. Tel: +44 171 862 2080. Fax: +44 862 2088. E-mail: singex@montnet.com.



21.648

#### Miller Freeman

A United News & Media publication

#### DISTRIBUTORS WORLDWIDE

entina 🏲 DBA Systems SRL : 00541 545 6800 Fax:00541 545 3668 stria 🕏 TC Electronic Austria 0043 800 201 652 Fax: 0043 800 201 653 trafa EElectric Factory 00 61 3 9480 5988 Fax: 00 61 3 9484 6708

ium & EML 00 32 41 23 23 55 Fax: 00 32 11 23 21 72

uzi 🕅 Proware Audio Innovations 00 55 11 55852866 Fax: 00 55 11 5584 6586 Toro.)

Tel:	001 416 947 9112
Fex:	001 416 947 9369
Tel:	001 514 332 6868
Fax:	001 514 332 5537

Chile F Clio Productora Musical Tel: 0056 2 274 9621 Fax: 00

[Mont.]

 Digital Media Technology
 00 852 2721 0343 Fax: 00 852 2366 6883 enia, Bosnia, Macedonia & Serbia

sic Export (Germany) 0049 89 746 12390 Fax: 0049 89 746 12392 Denmark 🖆 New Music AG Tel: 00 45 36 190899 Fax: 00 45 86 193199

- inland **F Studiotec KY** el: 00 35E 9 5123 5300 Fax: 00 358 9 5123 5355
- ace % DM2J Audio Solution 00 33 1 48 63 04 43 Fax: 00 33 1 48 63 18 09
  - many EFC Electronic Deutschland GmbH 00 49 40 531 08 399 Fax: 00 49 40 531 08 398 6 KEN

0030 E7 48 514/5 Fax: 0030 67 46 384 and 🗗 Tee Netherlands: Total Audio 0031 20 447 6447 Fax: 0031 20 447 6464

- and % E-ton 00354 551 2555 Fax: 00354 562 6490
- F 8 & S Electronics 0091 ≈ 636 9147 Fax: 0091 22 636 9691

reland 🕏 CT - Control Techniques Tel: DO 3521 454 5400 Fex; DO 3531 454 5726

Israel 🖉 Sortronics Tel: 00 972 3 570 5223 Fax: 00 972 3 619 9297 ly **% Gris**hy Music Professional : 00 39 0 71 710 8471 Fax: 00 39 0 71 710

n ♥ All %ccess 10 81 52 443 5537 Fax: 00 81 52 443 7738

ea **% Best Logic Sound Co** OD 82 2 515 7385 Fax: 00 82 2,516 7385 ta F Penni Audio 00 355 381 253 Fax: 00 356 381 502

v Zealand & Protel 00 64 4 801 9494 Fax: 00 64 4 384 2112

way ♥ Lidrommet 00 47 22 80 94 50 Fex: 00 47 2 80 94 60

and **% haxegon** Warszawa 0048 22 44 66 99 Fax: 0048 22 44 83 55

tugal **/ Sa**lus Tecnologias 0035 112 208 4456 Fax: 0035 12 208 6009

ssia 🍫 A@T Trade ssia) Tel. 7 095 956 1105 Fax: 7 095 956 6882

ncal Services Private Ltd 10 85 748 9333 Fax: 00 65 747 7273

them Africa & Powerhouse Electronics 00 27 11 728 3102 Fax: 00 27 11 728 6789

n 🖻 Media Sys. 2034 93 426 6500 Fax: 0034 93 424 7337

anka 😘 HiFi Centre Ltd 00 94 \* 580442 Fax: 00 94 1 503174

PolySonic 46 31 7069050 Fex: 00 46 31 706 9110 Switzerland # Bleuel Electronic AG [e]: 00 41 1 751 7550 Fax: 00 41 1 750 5153

ran F 0MT 00 852 2721 0343 Fax: 00 852 2366 6883

d 🔨 EEC 00 662 222 8613/4 Fax: 00 662 225 3173

y 🖻 im y Music Yapım VE Organizasyon Ticaret A.s D 90 212 216 7180 Fax 00 90 212 216 7189

Focusrite Audio Engineering Ltd. +44 (0)1494 462246 Fax: +44 (0)1494 459920

(Crowo 1 Ltd. t) Tel: CO 1 516 249 1399 OO 1 546 753 1020 st.) Tel: #0 1 760 360 8511 OO 1 750 360 8031

ezuala 🚱 CGM Audio 00582 263 8790 Fax: 00582 267 4319

www.focusrite.com







## HOT ects

Focusrite Platinum Range brings you three essential processors to ensure that your recording projects have great tonal quality, controlled dynamic range and all the power of a potential hit record.

WARMTH ---------

a great mic-preamp plus Focusrite EQ and compression - all the processing elements to create VoiceMaster outstanding vocal performances.

QUTPUT

DID

REBL

RELEASE



all

TO DE-ESSER

sounds g

MASTER FADER

PEAK OUTPUT LEVE

Trevor Curwen, The Mix

- the same great pre-amp stage plus an instrument input so you can record guitar, bass, keyboards anything you like - with great EQ, compression and, if desired, some creative distortion.

VOICE OPTIMISED EQ



- this dual compressor is designed to give your mix real power; it puts control of all parameters of dynamic control in your hands plus the unique "huge" control which will fatten up any mix at the push of a button. HRESHOLD RELEASEHOLD ATTENUATION

RELEA

ALITO

CLASSIA COMPRI

ATTACK

INPUT LEVEL 0 +10

0

Focusrite

RATIO

DESHOLD

#### pander...the section .. d in Compounder Paul White, Sound on Sound

VoiceMaster - Stucio Sound Saira Award Winner 1999

COMPRESSION

12





Focusrite audio engineering

#### **Class distinction**

I WAS QUITE HAPPY with Mr Watkinson's explanation of class-D amplifiers (*Studio Sound*, April 1999) in his excellent audio basics series. The operation principle was nicely explained with no traditional prejudice in sight. The subsequent installment was less satisfying, however, when dealing with the proposed class-D/ class-A hybrid.

Such a contraption is guite unnecessary, if only one were aware of the current state of the art of class-D amplification. Some examples include a number of class-D amplifiers such as those designed by our laboratory (Philips ITCL, Belgium) that are putting out hundreds of watts at distortion figures of 0.003% and less, with sound quality good enough even for 'tubeophiles' to consider an upgrade. At least three parties (including myself) have working all-digital class-Ds (operating without error correction of any kind) delivering better than

0.03% distortion figures. ITCL's upcoming G4A amplifier has expected distortion performance of < 0.001% and output impedance  $< 0.01\Omega$  at all audio frequencies.

I'd like to see anyone do that with even the classiest of class-A amplifier technologies.

Bruno Putzeys, ITCL, Belgium

#### **Ribbon** I

I ENJOYED YOUR recent article on ribbon mics (*Studio Sound*, May 1999). Regarding the Royer units and the upcoming stereo version, it has in fact been around for several years under its original manufacturer's name: the Speiden SF-12. I have one here, serial #127. On their web-site (www.royerlabs.com) they say:


'After testing an R-121 production prototype, David's long-time friend Bob Speiden offered his highly regarded Speiden SF-12 stereo ribbon microphone to the company for consideration—it is now Royer's second production ribbon microphone.'

It's an excellent unit and quite durable, although mine seemed to go a bit funny after recording a local percussionist in a concerto for percussion and wind band, and I had to send it in for servicing. I find it's really useful for spot miking piano, especially in m-s mode, and a friend who is the head engineer for the CBC here in Vancouver used his as a spot mic on Cecilia Bartoli for a broadcast a few years ago. I hope Royer send vou one in for evaluation! Stuart Tarbuck, Vancouver, British Columbia, Canada.

#### **Ribbon 2**

MAY I ADD to Dave Foister's excellent article extolling the virtues of the Ribbon Microphone (*Studio Sound*, May 1999)?

I've always heard such microphones referred to by professionals for their warmth of sound and presence—the latter without recourse to frequency shaping. I've used beyerdynamic M160s for



over 30 years, and find that by comparison with today's largediaphragm condensers the sound is 'solid' and 'immediate' without the 'separated' and 'transparent' features associated with loud mixing. Not 'boomy' or 'muddy', but clear and outstanding if used correctly, particularly on midfrequency textures.

An example to emphasise this: A record issued in the mid-seventies in the UK on Epic entitled Picnic at Hanging Rock by Pan Pipe virtuoso Gheorghe Zamfir comprised tracks from two sessions—a set done in 1970 recorded live in a Swiss church using (if I'm not mistaken from a photo I've seen of the session) a couple of pairs of M160s, and secondly a studio set done in 1971 using condensers. The 1970 tracks sound natural and 'woody' from an instrumental point of view, whereas the 1971 tracks sound metallic, thin and processed. The 1970 tracks are much easier on the ear, and the music comes over with

greater meaning. The difference is immense; well worth an investigative listen.

I've always understood that the reason for beverdynamic's dualribbon approach was not for producing a hypercardoid response (I have a number of single-ribbon M260s which also exhibit the same response) but for producing a 'linear' amplitudinal response, a point the sales blurb used to refer to. My conversations with the beyerdynamic sales rep from many vears ago suggested that by putting one ribbon on the leading edge of the magnet and the other on the trailing edge caused any logarithmic artefacts of the front ribbon to be cancelled out by the anti-logarithmic artefacts of the rear one, and vice versa.

Does this not suggest that every other microphone is 'nonlinear'? Correct me if I'm wrong, but do not single element microphones have an amplitudinal response which is somewhat proportional to the square of the distance between the diaphragm and the back-plate/magnet? That being so, have we spent the last 50 or so years conditioning ourselves to a nonlinear sound?

Dave mentioned source impedance. Again, my understanding from the beyerdynamic rep of the time suggested that the ribbon was effectively a 'single-turn' transformer primary, with the secondary providing the usual  $600\Omega$ output. Agreed, the output is very low compared for example with that from Sennheiser's MKH 405 and 415 series using the Varactor principle, but did not an American company many years ago (Cambridge, Massachusetts?) produce a transformer less ribbon with inboard electronics which overcame the sensitivity problem?

A good article, Dave, and thanks for bringing to the fore a genre which for those of us unaffected by technically sounding music was never out of vogue. Christopher Cathles, CAMM Music, UK



#### THE BALANCE OF POWER

Introducing two, new powerful active monitor systems from GENELEC. The GENELEC 1036A Large Control Room Monitor System brings NEW true weight to the phrase "20 Hz to 20 kHz".

The GENELEC 1034BC Center channel Active Monitor System brings NEW true meaning to the words "surround system integration". Two systems defining a NEW true Balance of Power. GENELEC<sup>®</sup> ACTIVE MONITORING The Whole Truth And Nothing But The Truth

International enquiries: Genelec, Olvitie 5, FIN-74100 lisalmi, Finland, Phone +358-17-813311,Fax +358-17-812267 Web: http://www.genelec.com In the U:S please contact: Genelec Inc. 7 Tech Circle, Natick MA 01763 Phone 508/652-0900 Fax 508/652-0909



STUDIO SOUND'S 40TH ANNIVERSARY party continues with Allen & Heath's GS3000 mixing console taking centre stage. As you can see from the accompanying listing of equipment, many of pro-audio's top manufacturers have conspired to make our celebration one to remember by building a one-off custom model. In this third installment, it's a 24-channel A&H GS3000 console. The GS3000 (Studio Sound, July 1998) is an analogue 8-bus in-line console with twin-fader, dual path inputs, designed with project and commercial studios in mind. It features two valve preamps, which can be patched to individual channel inserts, groups or the LR path. The preamps incorporate A&H SVT (Symmetrical Valve Technology), allowing them to be used in balanced mode for regular inputs or in single-ended 'guitar' mode, which drives the valve to give the type of harmonic distortion much sought after by guitarists. Each mic-line input has 4-band EQ with fully parametric mids, that can also be split between the monitor and channel paths, and the console features MIDI mute automation and MMC.

ALL YOU HAVE to do to secure a unique Ruby GS3000 is to answer the questions below and clear your conscience of anything that might displease Lady Luck.

#### **THE QUESTIONS**

- QI What is the name of A&H's first digital mixer?
- Q2 How many valves are used in a GS3000?
- Q3 What colour are the GS3000's pan pot caps?

#### **CLOSING DATE FRIDAY I OCTOBER 1999**

**TO ENTER**, you can either email your answers to ruby.competition@unmf.com, fax them (to +44 171 407 7102) or send them on a postcard to Ruby Competition, *Studio Sound*, Miller Freeman Entertainment, 8 Montague Close, London SEI 9UR, UK.

As long as you are a registered *Studio Sound* reader, you may enter any number of installments of the competition as long as you do so separately (multiple entries will be collected and used as fuel for Studio Sound's summer barbecue season), and include your Unique Reader Identification Number.

#### ...include your Unique Reader Identification Number.

The Unique Reader Identification Number is the 9-digit number located in the middle of the top row of your Studio Sound address label.

REWARDING RUBY PRIZES

AKG 535 stage condenser, C1000,

and C3000 microphones

A&H 32-channel GS3000 console

**CEDAR Series-X DHX Dehisser** 

Drawmer DS201 dual gate

EMO E520 Single DI box; E445 cable

tester; E325 3-way mic splitter

**Genelec 1029 monitors** 

Joemeek VC1 compressor

**KT graphic DN-360 graphic** 

Marantz CDR640 CD recorder

**TLAudio CI Classic compressor** 

Purple Audio MC76 compressor

Ongoing thanks are due to all those who have so readily contributed equipment, time and advice in the preparation of this competition.







#### 20-bit AD/DA Converters

Whenever finest details, an ultra-natural sound performance and the lowest possible noise figures are what you aim at, only professional specs will do. That is why we use ultra-high resolution 20-bit AD/DA converters at 64/128 times oversampling.

#### Internal Power Supply Unit

The internal power supply is a professional feature you want in your studio or live application. We leave wall warts up to our competitors.

#### 24-bit DSP Power

With both parallel and serial processing available from two engines, we are able to offer spinetingling virtual rooms and a fantastic selection that includes all types of chorus and flanging effects, stereo delays and a powerful vocoder.



PRO stands for Professional. The new DSP1000P now comes with fully balanced ins and outs on XLR and TRS jacks as well as greatly improved algorithms and up to 5 seconds of delay time.

#### MIDI

Full MIDI capability allows real-time control of all parameters, program selection and memory dumps (bulk transfers to and from the unit).

#### **Virtual Acoustic**

Precise mathematical models are used to calculate our unique reverb algorithms. The accuracy of hundreds of parameters used in the physical modeling of real buildings which also includes the important determination of "Early Reflections" ensures ultra-rich, dense and natural sounding reverberation. Compare against any other reverb!

#### **BEHRINGER** Quality



High-quality components and exceptionally rugged construction are specified for all our products, so that you can rely on a long life and durability of all BEHRINGER products. Take our word.

Looking for a great job opportunity?

#### YOU @ BEHRINGER?

www.behringer.de/eng/jobs

#### **BEHRINGER International GmbH**

Hanns-Martin-Schleyer-Straße 36-38 D - 47877 Willich-Münchheide II

support tel: +49 (0) 21 54 / 92 06 66 fax: +49 (0) 21 54 / 92 06 65 e-mail: support@behringer.de

## ...switch on, press start, and be ready to lift off...

Virtual reality machines can take you on amazing visual trips that make you feel you're actually there. Our new VIRTUALIZER PRO DSP1000P can take you and your audience virtually to any place you want. It creates rooms, halls and arenas that sound so real, you can almost feel the action.

Providing 32 breathtaking new FX algorithms with up to 5 editable parameters each, our revolutionary DSP1000P processor gives you the power to create unique effects and effect combinations. The VIRTUALIZER's full-blown 20-bit A/D and D/A converters with 64/128x oversampling achieve professional standards and ensure outstanding audio quality.

You can easily edit all parameters and values either from the front panel with the large jog wheel, via MIDI controllers or a Windows®\*-editor (free download at **www.behringer.de**). Any edits can be stored for instant recall in 100 memories. A big plus for your Project Studio.

#### The VIRTUALIZER PRO DSP1000P. Takes your sound to any place you can dream of.

VIRTUALIZER



Get more information about our entire product range and the Interactive World of BEHRINGER Hotline +49 (0) 21 54 / 92 06 66, Internet at http://www.behringer.de Copyright BEHRINGER 1999

## **TOA IX3000-IX5000**

Breaking technical and geographical boundaries, TOA's IX-series digital consoles are making a serious play for the international market. **Rob James** sits in on the latest iterations

HE NAME OF TOA will be well known to people working in the spheres of installation and live sound, but may be almost unknown to others. This is not the case in TOA's native Japan where it began operations in 1934 and has long been a major player in the market. It will also come as a surprise to many that TOA installed its first digital console, an IX9000, not in Japan, but in Europe in 1990. This console was born out of a 2-year collaboration with the Vienna State Opera. A few months later TOA began another joint venture with the Japanese broadcaster NHK to produce a fully automated broadcast console. The result was the IX1100.

Outside Japan, notable installations include four desks at ORF the Austrian Broadcaster.

Anyone with any experience of the development of a digital console will beaware of the steep learning curve, the

anguish involved in getting the thing to fly, and the level of support necessary. Digital console manufacturers have targeted music recording and sound for picture, at least in part because 'teething troubles' are more tolerable in these areas. TOA is the exception in aiming its first digital consoles at the fault intolerant theatre and broadcast arenas. With this experience, the company is seeking to broaden the range of applications and to widen its market. The first fruits of this initiative are the IX3000 and IX5000 series consoles.

Both consoles use the same core hardware. Elements of the control surface and software are tailored to suit the specific application and, correspondingly, versions are available to suit broadcast, theatre, post and music applications. The unit under review was built for demonstration purposes with elements of each type. As such it fulfills its pur-



pose of showing the versatile modular architecture. The software on this particular console is best suited to theatre work so I intend to focus on this area.

TOA has elected to follow a 2-unit approach, keeping all the audio processing and I-O in 19-inch racks separate from the control surface. This is connected to the rack by a single, lightweight, Hybrid Bus (H-Bus) cable. The H-Bus is able to network multiple consoles, racks, remote head amplifiers and GPI-MIDI interfaces. ATDM (Time Division Multiplex) bus is employed between the I-O and DSP racks. There are many possible I-O configurations with a maximum of 256 inputs and outputs. Available options are AES-EBU or SDIF-2 digital with or without samplerate convertors, 20-bit sigma-delta 64x oversampling A-Ds and 20-bit sign magnitude 8x oversampling D-As. These come in multiples of 16. I-O may be patched as required from the control surface. The overall limitation on maximum configuration is the number of signal channels-currently set at 160.

The console can be factory configured for a maximum of 60 buses, for which all channels have full processing at all times with the exception of delay which is optional. The inherent processing delay is fixed at about 1.3ms including conversion. However, if buses are reassigned (for example, groups to main outputs), the delay is doubled because you are routeing through two layers of processing. Operating level is factory defined and may be at any of the usual standards-the demo console was set to the EBU level of -18dBFS. Internal sampling rate is fixed at 48kHz and the console is intended to be synchronised to external word clock, although it will generate its own if necessary. The control model is an interesting mixture of assignability and layering with some unusual and clever extras. The control-surface construction has a satisfying heft. The modules slot into the frame in three planes. The faders are on the level behind the big armrest. Quick access keys and four rotary assignable parameter entry knobs are sloped and the pan-trim control, bus assignment indicators and meters are in the raked upstand. The angles are well chosen, at any rate they seem comfortable to me with a good compromise between keeping things within reach and keeping a reasonably low profile. The channel strips come in eight wide modules. System control uses a mixture of dedicated and assignable keys



and an LCD touchscreen. In the past I have never been a fan of the touchscreen, but here it is well integrated and feels natural in use. This sensation is helped by an audible relay click when anything is selected on the screen. A nice touch.

A single channel strip starts in the upstand with two red clip indicators, LED bar-graph level meters and gain reduction meters, gate indicator, LED bus assignment indicators-the exact arrangement depending on the factory configuration-a horizontal LED bar pan indicator, red alphanumeric function indicator and PAN-TRIM knob with Select keys. All knobs are touch-sensitive and need a positive grip to activate them. I found this disconcerting at first since I am used to flicking knobs with a finger, but I can see the wisdom in this approach on a live console since it protects against inadvertent adjustment. Each knob has a concentric arc of 19 indicator LEDS. The metering point is user-selectable between pre-EQ and post-fader positions. The sloping panel below the upstand is divided into five blocks. Four of these are identical and each consist of knob, concentric indicator, ON-OFF key and yellow alphanumericannunciator. The function of each of these blocks changes according to the nine access or global select all keys at the bottom. Normally, these knobs control and display parameters on a stripby-strip basis, but it is also possible to view and adjust all parameters associated with an individual channel by using all the knobs and indicators on the eight strips in a block to display and control a single channel. The fader section starts with a big, square ACCESS key, a STEREOstay indicator, green alphanumeric

6-character channel name display, PFL and AFL keys and a red MUTE key that lights when the channel is cut. The motor faders are 100mm ALPS types with adjacent Write-Safe-Isolate indicators, position indicators and Relative-Replace and Match mode indicators with a recessed MODE key to locally switch between them. A single strip can control a mono, stereo, LCRS or 5.1 source.

The control section is usually located in the centre of the console, but can be specified anywhere in the frame if the application requires it—such as when the monitoring sweet spot is not in the centre of the console.

The touchscreen in the upstand is a bright 640 x 480 TFT colour device and is used to set up the console and display information while mixing. For example, if EQ is adjusted on an individual channel the screen displays a graph of the combined effect of all the frequency bands together with numeric data for each parameter. Routeing maps allow the operator to look forward at all the destinations a source is routed to or backwards from a destination at all the sources feeding it. Two blocks of four keys flank the assignable parameter entry section; the left-hand block controls display windows on the touch screen with keys for INPUT, AUX, GROUP and MAIN OUTputs and VCA-style fader ganging.

The right-hand block has system functions. The RESUME key reloads all the console settings to the same state prior to switch off. PRESET stores up to 50 sets of console settings for recall. DISK allows access to the diskette drives for further preset and parameter storage. CLOSE closes windows on the screen and restores the channel display.

To enable a modest number of strips

to control a much larger number of channels **a** paging arrangement is employed. This operates on the block of eight strips. Eight FADER PAGE keys allow near-instant switching between user-defined pages of fader assignments. Individual faders may be locked on the surface independently of the FADER PAGE key selections.

TOA uses the Motorola 56k series of DSP chips along with custom silicon and Motorola CPUs. As an early entrant on the digital console scene the company has proved its ability not only to develop a viable console but to maintain the currency of the technology through several generations of components. Each channel strip can have any or all of the following processing blocks. LP and HP filters at up to 24dB per octave in 6dB per octave increments. 4-band parametric EQ in sixth octave steps with ±18dB of boost or cut and Q variable between 0.1 and 5.0. The maximum Q does not provide a particularly narrow band, but is well chosen for sweetening. If steeper filters are required bands may be stacked on top of each other to increase the depth, and, if demand exists, the Q may be increased. A compressor-limiter with soft-knee characteristics, Ratio, Threshold Attack and Release controls may be employed or gate-expander with the same controls plus hysteresis which sets the difference between the attack and release thresholds. Alternatively a combined compressor-gate may be used. External devices may be inserted pre-fader or pre-EQ and there is a variety of possible AUX configurations depending on specification. Standard configuration is from 12 to 16 auxes; N-M or mix-minus operation particularly applicable to >



< broadcast work is also catered for.

Output busing varies according to the specification of the individual console. One 'standard' configuration is two independent stereo mains and eight groups which can be reassigned to the mains, but note the earlier remark concerning latency. The rest of the possible control surface configurations vary according to the intended purpose of the console—with a several options available for monitoring control, talkback and oscillator functions. Theatre desks may be specified with eight buses set up to feed multiple speaker destinations with dynamic automation of panning. Motorised joystick panners and full 5.1 panning and downmixing

## The world's finest microphores are now on your desktop

#### www.dpamicrophones.com

Examine the world's most versatile range of compact microphones on our new and comprehensive website. Utilising the same outstanding Brüel & Kjær capsule technology, together with the exceptional build quality for which our Standard Microphones are ænowned - Serias 4000 Compacts additionally incorporate a miniaturised pre-amplifier for unrivalled acoustic transparency. Extremely robust in operation yet discrete and classic in appearance, this range of compact microphones includes models suited for every live or recording application and film, television and theatrical use. A wide range of accessories also ensures that specific requi ements can be exactly met. Series 4000 Compacts from DPA Microphones - the preferred choice of discorning audio professionals world-wide.

#### Series 4000 Microphones

Hejrevang 11 • 3450 Allerød • Denmark T: +45 48142828 • F: +45 4814270C

Australia (02) 99575389 Selasm (02) 5200827 Fast 11 548 4120 Ona 24981788 h Broubler 2 23 26 003 Denmark 48 14 28 28 Eston:& 6418006 Finland (09) 512 3530 France (01) 46670210 Germany 0180 2000 282 Greece (01) 3304228 Hungary 214 9549 iceland 551 2555 Indonesta (021) 8292202 man +44 (0171) 3855565 brad (03) 5441113 Italy 051 766648 Japan (03) 37798672 mt (010) 4147055 ten lealand (9) 2797206 Nerway 22 710 710 oruşai (01) 3538331 Russia 503 956 18 26 Sungapore 7489333 ublic 7 654 222 49 th Africa (011) 728 3102 ourk Sorea (02) 5653565 Spain (9) 3 203 48 04 Setden (046) 320370 erland (01) 8400144 lawar 22 713 9303 Thanland (02) 373 2722 furkey (212) 2243201 Urised Arab Emprates (02) 655446 ard Koydom (0171) 8907070 USA & Canada 519 745 1158 Venezuela 2 2581917



for post use are under development.

The automation software also varies according to application. For theatre use a combination of static and dynamic snapshots give up to 200 snapshots that can be stored in local memory. Snapshots can be named and the order varied for performances or rehearsals. Dynamic shots allow variation of parameters over time to be initiated at a key press or time-code trigger. It is possible to preview shots on the console surface without affecting the audio. It is evident that this automation has been developed over considerable time with a great deal of feedback from real-world theatre operation. I was unable to test the more conventional dynamic automation to time code which would be used for music or post applications, but to judge by the performance and features of the dynamic shot automation it should be fine.

In the short time I was able to use the console I was impressed by the thought and development that has gone into it. Any successful console in these target areas is aimed at making life simpler and safer for the operator. Comfort factors include redundant power supplies and hot swapping of modules. Automatic substitution of defective modules is under development. Other safety features include Resume which will restart the console with exactly the same parameters and the ability to continue passing audio while rebooting the surface. In the time I had with the demo unit I can only hope to skate the surface of what is possible. Suffice to say I soon felt at ease with the thinking behind the TOA console. The touchscreen displays the information needed when you need it, and the surface controls are reminiscent of a top end analogue desk. The general layout, and colour, and size of keys lend themselves to the instinctive operation theatre and broadcast work demand. The control surface construction feels robust, and may tolerate the abuse that years of use generate. Thanks to the assignable architecture the control surface can be kept compact. This is valuable in theatre work where a console occupying one extra seat can cost thousands a year in lost revenue. The network architecture also allows for an additional compact front-of-house console for rehearsal and programming in theatres where the control booth cannot be used. Once programmed the show can be run from the main console. If this console is anything to go by we shall be hearing a great deal more from TOA in the future.

US: TOA Electronics. Tel: +1 650 588 2538. Fax: +1 650 588 3349. Net: www.toaelectronics.com UK: TOA Corporation. Tel: +44 1277 233882. Fax: +44 1277 233566. Japan: onui@toa.co.jp

- 160 Digital Channels
   Worksurfaces from 16 to 96 motorised faders
   24 bit Conversion
- 24 bit Conversion
   96kHz operation
- Stereo, LCRS, 5.1, 7.1

#### THE WORLD'S LEADING FACILITIES ARE STAYING AHEAD..

- For the past two years, every couple of Cays one of the World's leading audio facilities has become a convert to a Soundracs digital console.
- Their decision to go digital may vary but their reasons for selecting Soundtracs appear to be unanimous.
- Whether for post-production, broadcast or music, there isn't a more cost efficient digital production console offering the features and facilities, with the high level of automation and sonic integrity, than that provided by Scundtracs.
- These facts, reinforced by the Soundtracs premier software and hardware support, is simply enabling them to stay ahead.

THE FARM - DUBLIN

BSKYB - LONDON

SOUNE LOUNGE - NEW YORK

ASTRALTEDH - MONTREAL

installed

ND

SOUND RAC

M2 - LONEON





MUSIC RECORDING



#### FILM SOUNDTRACK

#### SOUNDTRACS

Soundtracs PLC. Blenheim Road , Longmead Business Park , Epsom , Surrey KT19 9XN , UK Tel: (+44) (0)181 388 5000 , Fax (+44) (0)181 388 5050 Soundtracs USA Inc. 200 Sea Lane , Farmingdale , New York 1735 , USA Tel: (+1) 516 249 1234 , Fax: (+1) 516 249 4854 email: sales@soundtracs.com web: http://www.soundtracs.com

### Drawmer DC2476

Taking advanced digital dynamics processing and adding a convincing valve emulation stage, Drawmer's entry to the digital boys' club is complete. **Dave Foister** signs them in

RAWMER, ACKNOWLEDGED master of the analogue dynamic processor, surprised us all a couple of years ago by introducing digital elements. The combination of valves and A–D convertors in the 1960 was, while not unique, a decided departure for the company, but its latest range goes even further by operating entirely in the digital domain.

The unit offered to me for review is the DC2476 Digital Mastering Processor, clearly aimed at the same market as tc's Finalizer. It comprises a collection of processes relevant to mastering, from EQ to dynamics, but does not set out to be a Finalizer clone; its approach is quirkily different and it has some strong ideas of its own.

Drawmer's front panels have traditionally been the epitome of restrained blackness. Every one of the familiar analogue processors has commendably put function before style, making them easy to get round and fast to set up. The new range could be thought to go to the other extreme, with lurid main parameter area, and its current state is shown by a black arrow in the corner. Whichever is selected, there is a four-direction backlit rocker-button beside the display for moving around it, and a big domeshaped knob with a built-in push switch that adjusts the various parameters. The rocker takes a bit of getting used to, as it's not difficult to move it sideways when you mean down, and to think you're moving around the parameters when in fact you're on the menu bar. But this is easily mastered, and then becomes quite intuitive.

The palette of treatments this lot gives access to is very broad and comprehensive, with heavy emphasis on analogue-style processing. A full set of dynamic processors is included, with expanders, compressors and limiters all operating on three definable frequency bands. There is also a full-band compressor attached to the dynamic EQ section. There is 5-band EQ modelled on analogue circuitry, and the *pièce de resistance* is a valve emulation stage. out uses the bootstrap approach, where increasing compression keeps peaks in the same place while pulling up the quieter elements. This avoids the need for gain makeup either manually or automatically. The only adjustment for the limiters is the release time, as the threshold is set at digital full scale.

Note that the valve section follows this, as does the output page where the relative gains of the three bands can still be adjusted, but the overall gain management system avoids the possibility of these undoing the work of the limiter. Alongside it for some reason is 3-band control of the stereo width, an interesting and effective option that allows the top end to be opened out while the bottom retains its tight centre or can even be narrowed.

The two EQ sections complement each other well. The dynamic EQ is deceptively simple, consisting of a single parametric band with variable dynamic gain up or down. The filter section can be monitored for fine tuning, and then the whole thing can



A full set of dynamic processors is included, with expanders, compressors and limiters all operating on three definable frequency bands. There is 5-band EQ modelled on analogue circuitry, and the *pièce de resistance* is a valve emulation stage

colours, the now-obligatory curvy bits, and most things controlled from a screen and a few buttons with just one knob. It is quite a relief then to find that it is still easy to navigate, and that Drawmer's accessible style has been transferred to the medium quite well. Although I belong to the minority who think that manuals are there to be read rather than lost, it is always good to be able to get started before reaching for the guide book.

On the 2476 there is one key button next to the screen without which you will get nowhere; it switches control between a menu line at the top of the screen and the Very comprehensive control overall these processes is provided, aided by a few automatic variables. Time constants for the dynamic processors are 'programme adaptive' and the entire chain is subject to a gain management system that monitors the signallevel at several critical points and ensures that no internal overloads occur.

Nice touches abound, starting at the input stage where the screen shows the incoming signal level as a kind of sweeping oscilloscope display. This kind of graphic approach applies to several sections, most notably the valve stage, where three valves appear on the screen, a bar within each showing how much effect has been applied.

More importantly, the processes themselves are all very strong. The dynamics shine, as one would hope on a Drawmer design, with easy control over how gentle or aggressive the treatment will be, and the clear mastering benefits of multiband operation. Of course all the bands can be adjusted together, bringing the advantages of avoiding interaction between areas of the spectrum, but also each band can be adjusted separately, allowing complex tonal shaping at almost every stage of the chain. The effect of using a lower threshold for the upper and lower bands than for the middle is something familiar to mastering people but few others, and can beat any EQ for sheer enhanced loudness. Compression throughdo a good job of enhancing a particular area without bringing up all the low-level signals, or dealing with pops or esses in a simple and effective way. Attached to the dynamic EQ is a simple full-band compressor that operates completely separately from the big 3-band one.

The main EQ has five fully parametric bands with switchable shelf characteristics for the outer two, and a clear graphic display of the resulting curve. The shelf filters have a variable peak characteristic near the turnover frequency that increases the flexibility even more. Sonically it is smooth and easy, with enough adjustment to make it brutal if necessary.

Finally the valve section offers colours all of its own, with individually variable drive levels for the three frequency bands. To have the thickness, warmth, brightness and even distortion of the virtual valves under such detailed control allows a wealth of interesting possibilities, and the simulation of the real effect is very convincing and great fun.

A small yet effective selection of factory presets shows what the 2476 can do. Drawmer cheerfully admits that some of them are a little over the top, preferring to impress with power rather than subtlety, safe in the knowledge that any excesses can be reduced to taste very easily. There are several here—Beef it Up is a good one—that will throw you back in your chair if you're not ready for them, >

July 1999 Studio Sound

# YOU'VE NEVER HEARD IT SO GOOD!



The new Euphonix R-1 an ∋xtracrdinary, nonline∃r replacement for your old L near tapebased Multi-Track, joins the awarc winning Euphcnix C53000 Recorcing and Mixing Console to give you the highest somic quality jet! With Euphonix, you can expect superb sound and rock solid reliability.

NUMBER OF COMMON OF COMMON

"The Purple Suite" in New York's Chung King Studios features a 96 fader Euphonix CS3000 with Hyper-Surround™ and two R-1 Multi-Track Recorders.

euphonix.com Tel 181 901 7510



## HEAR THE DIFFERENCE

The world of audio has just changed everything. Just as the CD revolutionized the music industry some fifteen years ago, DVD is shaking things up even more.

#### The New World of Audio

Most people think DVD is just about video, but it's the sound that brings the picture into focus and immerses you in the experience.

DVD's large storage capacity and high bandwidth make it perfect to deliver a wide range of new formats. With the advent of the new DVD-Audio specification, DVD now delivers even more: High Density Audio in surround, sampling rates as high as 192kHz, streaming lyrics in multiple languages, Smart Content automatic mixdown, extended program lengths, and more. The world of creative possibilities has exploded overnight.

DVD-Audio is changing the way music is experienced, how it is mastered and delivered. If you're a professional mastering engineer or studio, then you need to be ready with the creative tools and technology to start working with audio for DVD today.

#### Sonic Keeps You at the Forefront

In 1988 Sonic delivered the first non-linear system for professional audio editing and CD prep, SonicStudio<sup>®</sup>. Since then, we have kept our users at the leading edge of technology, helping to deliver the Oscar<sup>®</sup>, Grammy<sup>®</sup> and Emmy<sup>®</sup>-winning productions that set them apart.

In 1996 Sonic pioneered the world of DVD publishing with DVD Creator<sup>™</sup>, the industry's leading DVD-Video production system. Today, SonicStudio HD<sup>™</sup> and DVD Creator are used to make DVDs by more facilities than all other companies combined. And now, Sonic integrates the best of both with the first-ever systems that enable you to master DVD-Audio.

Start with OneClick DVD<sup> $\sim$ </sup> – a powerful option for SonicStudio HD audio workstations that gives you the power to master DVD-Audio content, or set up a multi-workstation DVD-Audio workgroup – there's a system to match your individual application and budget needs, and you can add additional capability as you need it. In fact, you can easily expand your existing Sonic audio mastering suite to include multichannel, High-Density DVD-Audio mastering today.

If you are premastering high quality audio sound tracks for cutting edge artists, or editing a symphony master in multi-channel 24-bit, 96kHz audio, Sonic Solutions delivers the professional audio solutions you're looking for.

#### Hear the Difference Today.

#### Visit us at www.sonic.com

Sonic Europe • 21 Warwick Street, 4th Floor, London W1R 5RB, UK tel: 44.171.437.1100 • fax: 44.171.437.1151 • email: info@europe.sonic.com

© 1999 Sonic Solutions. The Sonic Solutions logo. Sonic, Sonic Solutions, and SonicStudio HD, High-Density Audio, OneCitck DVD and DVD Creator are trademarks of Sonic Solutions. All others are trademarks of their respective holders.



With all this on offer the 2476 constitutes a toolbox for mastering, with obvious elements combined with some surprising ones. Many of the parts have been seen

#### before so the overall concept is not new, but the presence of the valve stage and the general flavour make the 2476 distinctive

< with a good selection of EQ shapes, compression characters and valve effects. Some are more subtle, and there's a neutral patch for starting your own from scratch. The various processing blocks can be loaded individually from the presets if required, allowing a mix-and-match approach.

There is something here for any application, from clean tweaking to in-your-face maximum loudness. In case you can't hear it, there is plenty of metering all over the front to show the activity of the various dynamic stages, and some patches make it light up like a Christmas tree. I noted that with some of the louder settings it was possible to push it hard enough to produce a very occasional digital over on the output; as it was a downstream meter rather than my ears that alerted me to the fact, you can make your choice as to whether this would bother you enough to treat it with a bit more caution.

Several means of keeping track are provided, including a compare function and the facility to solo or bypass individual blocks as well as an overall bypass. Currently the

output block gets saved with the word length and dither settings, although this may change. I found it awkward to have to change the word length every time I selected a new factory patch, although the workaround is to use the

new factory patch, although the workaround is to use the block load function and simply not load the but it is c

Drawmer, UK.

Tel: +44 1924 378 669

Fax: +44 1924 290 460

Email: sales@drawmer.co.uk

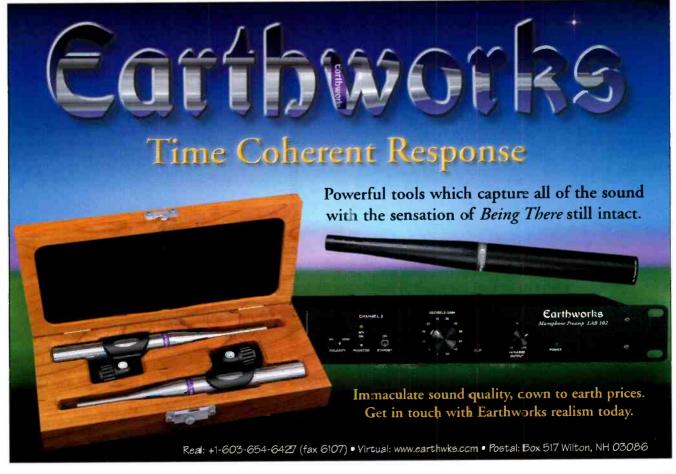
output block—simple. Software upgrades can be installed by the user via a MIDI adaptor box, having been downloaded from Drawmer's net-site or acquired on diskette. The MIDI ports allow the usual comprehensive control, and contribute to a well-filled rear panel with high quality SPDIF phonos and BNCs for word clock in and out. Conversion both ends deals in the increasingly standard 24-bit 96kHz format as well as almost anything else you can think of, with a choice of output word lengths and dither types.

With all this on offer the 2476 constitutes a comprehensive toolbox for adventurous mastering, with all the obvious elements combined with some surprising ones. Many of the component parts have been seen before elsewhere so the overall con-

cept is not new, but the presence of the valve stage and the general feel and flavour make the 2476 quite distinctive. I found it lent itself particularly to big fat sounds, which just seemed to fall effortlessly out of it,

but it is capable of subtlety and gentle correction and enhancement as well, all with superb quality. I had a great deal of enjoyment from it and would warmly recommend trying it.







Pro Tools for Post

**W**e're about to acquire our tenth system. Having worked with Pro Tools I can hardly entertain going back to anything else.

- Simon H. Jones, Sound Supervisor/Owner

hen you're a post professional, the tools of the trade matter. *A lot*. Some of the best names in the British film and t.v. industry choose Pro Tools' because it offers the creativity, speed, and price/performance they need to stay on the cutting edge.

#### PRO TOOLS INSPIRES CREATIVITY & PRODUCTIVITY

With 64 tracks, hundreds of Plug-Ins, and the world's most powerful mix environment, Pro Tools will unleash your creativity. Try some of those tweaks you never seem to have time for. Pro Tools will capture your every move quickly and easily, and your clients will hear the difference. All your edits, automation, and processing are truly integrated, so changes are a snap. Plug-Ins from Focusrite, Dolby, Lexicon, and many others add even more options!

#### PRO TOOLS DOES MORE FOR LESS

Whether the job requires sound design, editing, ADR, foley, scoring, or surround mixing, you can do it with Pro Tools for a fraction of the price of the alternatives. And Pro Tools will grow with your business. Add a MIX Farm<sup>™</sup> card, ProControl<sup>™</sup>, or PostConform<sup>™</sup>, plus any of the custom post tools offered by our many Development Partners.

#### PRO TOOLS IS UNIVERSAL

More post professionals use Pro Tools than any other system. So no matter what job comes in next, you'll be ready with Pro Tools.

DON'T TAKE OUR WORD FOR IT. TAKE THEIRS.





THE SOUND WORKS Full Service Audio Post Production Facility, Cardiff Bay Steve Castle | Simon H. Jones

In comparison to other audio post DAWs, Pro Tools and ProControl offer a more powerful and flexible solution.

– Nigel Edwards, Senior Dubbing Mixer Тне FARM Soho, London

The tremendous advantage that Pro Tools offers is straight forward editing and creative scope. It opens up instant and endless possibilities when sound designing. -Steve Schwalbe

STEVE SCHWALBE Supervising Sound Editor for Film and Television







A division of Avid

©1999. Digidesign, MIX Farm, PostConform, ProControl, and Pro Tools are registered trademarks of Avid Technology, Inc., or its subsidiaries or divisions. All other trademarks contained herein are the property of their respective owners.

## **Merging Technologies Mykerinos**

Following the continued interdependence of audio software and computer hardware, Merging Technologies' has adopted the Mykerinos PCI board. **Terry Nelson** plugs in and checks out

HE STUDIO SOUND READER will not have failed to notice the continuing emergence of Merging Technologies in terms of products and software. The latter is exemplified by the Pyramix Virtual Studio, while the former includes audio boards and more recently, a line of A–D/D–A convertors.

In terms of audio cards, the Kefren first provided 8-channel I-O and was the basis of the Pyramix Virtual Studio. The next hardware development for Pyramix was the Kheops 16-track system last year, but it was already evident that things were not going to stop there. The latest offering from Merging Technologies is the Mykerinos PCI audio board, which finds applications for both the forthcoming Pyramix v3 and OEM functions.

Merging Technologies claim that Mykerinos is the most powerful singleprocessor PCI audio board available. and a closer look at the specification seems to bear this out. The board employs a single VLIW (Very Long Instruction Word) processor that replaces a complete DSP Farm-or collection of processor chips-and provides what is to all intents and purposes, real-time processing by being connected directly to the PCl bus. The chip features a sustained 240MFlops of processing power with a peak of 480MFlops, thus making it extremely efficient. The processor also provides a very high memory bandwidth of 480Mbytes/s which makes it ideal for space-hungry algorithms such as highquality reverberation, flexible surround panning and room simulation.

In terms of track density, the new board features enough I-O capability to deal with most demanding situations. In terms of numbers, the IT can handle over 128 tracks at up to 32 bits for playback and recording, or, in a more real-world situation, 64 tracks of simultaneous record and playback. It is interesting to note that the system now becomes governed by the capacity of the PC motherboard PCI chip-set rather than by the audio board. For example, two hard disks in parallel are recommended for 64 track I-O from a single Mykerinos card.

The I-O capacity also opens up a new world in virtual mixers, and a single card can be used as a real-time crosspoint matrix (or switcher) in up to a 64 x 64 configuration. Additionally, each crosspoint—or matrix node—features control of level, phase and delay. This paves the way for large matrix systems having control of the three most important parameters, either for distribution or sound-reinforcement applications.

The logical progression from a matrix is to a consoles, and Mykerinos enables large virtual mixing consoles to be configured. A single board allows a 24 x 16 matrix mixer featuring individual gain and delay at the 384 matrix nodes—or bus crosspoints. In such a configuration, the mixer's low DSP load leaves plenty of space for audio effects processing.

Flexibility is the watchword of this

you into numbers, Mykerinos features 32-bit floating-point processing which provides extremely accurate internal calculations and a maximum headroom of +700dB on the high end and a total precision of -700dB in the low end. Quite where you would use all of this is another matter, but it is there.

In the mundane world of I-O, this provides 144dB of dynamic range for 24-bit I-O and up to 192kHz sampling is available for applications such as high resolution DVD audio premastering.

Of the system's low processing time.



Merging Technologies claim that Mykerinos is the most powerful single-processor PCI audio board available, and a closer look at the specification seems to bear this out

PCI board and the range of effects available includes 4-band parametric EQ for up to 64 channels, 10-band graphic EQ for up to 32 channels, dynamics processor for up to 16 channels and real-time reverb for up to 8 channels. The last effect is likely to be of particular significance now that the audio world has rediscovered surround-sound, as this is now a requirement for multichannel reverb units capable of creating convincing ambiences that are literally all around you. It will be interesting to see who will be first to take up the challenge.

If with all the power available here you're tempted to think that this is a case of 'never mind the quality, feel the width', I have to tell you that quality is also of the highest order. For those of Merging Technologies is quick to point out the advantages of what it calls 'Low Latency, Live In to Live Out'. The actual processing time from input to output is under 4ms at 48kHz and this makes the board perfectly usable for real-time audio events such as live recording, dubbing, mixing and even sound reinforcement. Another advantage is that the processing time is a fixed delay that is independent of any real-time effects that may be inserted on an input or output channel. This facility is maximised further by a very fast response time between mouse, keyboard or other external controller commands and the Virtual Studio response on transport commands and parameter changes (such as gain).

Delving more deeply in Mykerinos, >

<a distinct advantage can be found in the form of very flexible I-O formats —and all in a single slot module. The board uses a modular daughter card concept that allows it to be configured as required in the space of a single slot, whether it be 16 channels I-O of 2+2 ADAT optical, 8 channels I-O on mixed analogue + AES-EBU, 56 channels I-O of MADI or combined audio and video. A later release will be 64 channels of IEEE 1394 (or Firewire). The board can also be used without a daughter I-O in order to provide expanded DSP power.

Mykerinos features an HDTDM (High-Definition Time Domain Multiplex) bus and this allow up to 8 boards to be connected either in parallel or as a daisy chain. This provides up to 256 bidirectional audio channels (or 128 channels in each direction) and points the way to large systems. The high definition floating point 32-bit bus means that internal clipping or noise and distortion build-up due to truncation is all but eliminated.

Audio today is never far from video and Mykerinos features flexible AV sync possibilities that Merging Technologies claim makes it 'HDTV ready'. The onboard sync connector contains builtin video sync input-output, VITC readergenerator, LTC reader-generator and time code insertion in the video window. Audio monitoring is provided via a two channel 24-bit/96kHz output. All those working regularly—and not so regularly—with digital audio will know the importance of sync and lock. The Mykerinos board features an ultra-low jitter clock for sampling rates from 32kHz to 192kHz that can be run in internal (master) mode or locked (slave) to external video (auto detection of PAL and NTSC frame rates) or external wordclock. Lock to external time code is sample accurate.

Merging Technologies tend to make its products standards compliant and the new board is fully compliant with PCI v2.1, and will support both 3.3V and 5V operation. Big and little Endian are also supported. Over on the software side, Mykerinos is compliant with Windows 2000 (when it sees the light of day), Windows NT4 and Windows 95/98.

As it stands, the Mykerinos motherboard is delivered with 4Mb 120MHz SDRAM and free Pyramix editing software (a simplified version of the full Pyramix system). I-O daughter cards are supplied accord-

ing to requirements, and, as we have noted previously, the board still occupies only one PCI slot when a daughter card is fitted.

Though the hardware basis of the forthcoming Pyramix v3 Virtual Studio, Merging Technologies has its eye firmly

on the OEM possibilities for the board, calling it the VS3 OEM Audio Engine (interested parties, please take note).

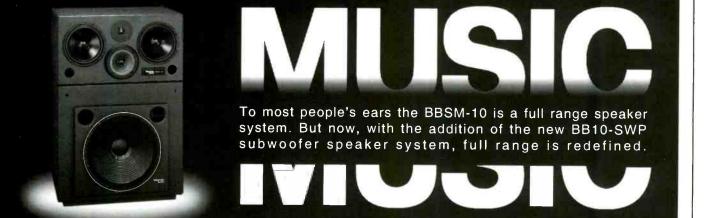
Other potential OEM solutions offered by the board include: Multiple 'Virtual Studios' run simultaneously and independently from one board, with each studio configured with it's own I-O routeing and mixer setup. The only limits are those of the total amount of I-O available and total hard disk tracks. This means that operations such as independent playback-record-mixing-CD mastering in different studios can be accomplished at the same time with one card-with the obvious benefits in timesaving. Film-type operation is also possible where up to eight 8-track digital recorder-dubbers may run together in an independent manner. And all of this

with real-time processing.

The Mykerinos PCI board is undoubtedly a big step forward in digital processing cards and the fact that it is also deliberately aimed at OEM use means that the user should not be locked into one person's system,

but rather on a common platform. It will be interesting to see what synergy will come out of this with other manufacturers (a combined AV non-linear workstation, for instance). In the meantime, do yourself a favour and check it out for yourself.

Westlake Audio - introduces the full range BBSM10 system...



Westlake Audio Speakers are designed for the most demanding of audio engineers and golden-eared audiophiles. The no-compromise manufacturing process includes extensive internal cabinet bracing, hand built crossovers with precision matched components, and drivers that are meticulously selected, tested, measured and matched. Cabinets, drivers and crossovers are also thoroughly dampened to eliminate any resonances or vibrations. So if you already own a pair of BBSM-10s and want to extend the bottom end, or if you're looking for a full range speaker system- you have to listen to the BBSM-10s with the BB10-SWP subwoofer system - you will be very impressed!

#### MANUFACTURING GROUP

2696 Lavery Court, Unit 18, Newbury Park, CA., USA 91320 • Ph:805-499-3686 • FAX:805-498-2571 • http://www.westlakeaudio.com

\_\_\_\_

Westlake

Auctio

July 1999 Studio Sound

 Contact
 with

 Contact
 T

 Merging Technologies
 is u

 Le Verney 1604 Puidoux,
 forv


 Switzerland.
 ing

 Tel: +41 21 946 0444.
 is al

 Fax: +41 21 946 0445.
 OEI

Net: www.merging.com

#### the sexiest outboard ever...



- five band digital EQ ±18dB
- multi band variable tube modelling
- de-essing autofade

- PCMCIA slot for parameter transfer
- word clock in/out midi in, out & thru
- AES/EBU, SPDIF digital in/out XLR analogue in/out

Japan • TEAC Japan • Tel: 0422-52-5081 • Fax: 0422-52-6783

Germany • Beyerdynamic • Tel: +49 7131 617 0 • Fax: +49 7131 60 459

//:d

USA • Transamerica Audio Group • Tel: 805-241-4443 • Fax: 805-241-7839

#### DRAWMER

## Quantec Yardstick 2402

Matching old-fashioned quality with unapologetically modern design, Quantec has delivered its Yardstick reverb processor. **Dave Foister** blesses the marriage of Art and Science

NCE UPON A TIME the Quantec Room Simulator was one of the elite. At a time when good digital reverb cost serious money, the QRS was one of the best, in very select company and very highly regarded. Unlike AMS and Lexicon, with whom Quantec shared such elevated status, the company put all its eggs in the QRS basket with the result that it eventually got sidelined, and, although it still gets used by those who know what it can do, many engineers new to the business have never heard of what was once a highly sought-after processor. I remember looking at it for Studio Sound when the CARL (anagram of LARC-geddit?) remote control was introduced, and, although it had a very idiosyncratic way of doing things it was obviously offering some of the finest reverb to be had.

Now Quantec is back, hoping to prove that not all classics have valves. The outlandish new Yardstick 2402 sets out to recreate the original eighties algorithms using nineties DSP, maintaining that the QRS design was so advanced that off-the-shelf chips have only just acquired the power to recreate them. Originally the QRS used dedicated hardware; now the Motorola 56009-80MHz processor is pressed into service for the job, although even now some streamlining of the original algorithm has been necessary to make it possible. At the same time, the price has followed the trend normally expected of digital technology---it has dropped, making the Yardstick far more affordable than it was originally.

Most recreations of favourite equipment go to great lengths to physically is hard to believe there can be any electronics in the slim box at all, never mind a full-blown Quantec Room Simulator —complete with mains power supply on board (no wall-warts for Quantec). Sadly this aspect is hidden as soon as the Yardstick is in a rack, but the appearance remains most striking.

Compared with some modern processors the Yardstick's display arrangements at first appear rather rudimentary, although it soon becomes clear that they are perfectly adequate for the job and quite elegantly arranged. There is a small LCD screen for navigating and editing the presets, and just enough LEDs to keep you informed about what is going on. There are 3-LED meters for input and output, and a row of LEDs showing the status of the incoming digital signal. That is all there is: the Yardstick has no analogue inputs or outputs, and, in fact, only has AES-EBU connectors. This means the back panel is as thinly populated as the front. Alongside the XLRs are three MIDI connectors and a 9-pin for data transfer to a PC-and the IEC mains input that leaves you wondering what on earth it can be feeding.

It would hardly be possible to have fewer controls than the Yardstick possesses. There is a big knob, strangely called the Pulsar, made of blue aluminium to match the panel and protruding conically, and a pair of bright orange push buttons—and that is it. The surprise is that the Yardstick still manages to be one of the friendliest and fastest processors I have used. Everything is to hand without the need for special tools or utilities menus, and nothing is more than a few twists of the

Quantec's philosophy on this is clearly explained in the manual. The most obvious difference between the QRS and other reverbs is that the QRS has only one First Reflection parameter where others use a multi-tap delay to generate a whole sequence of reflections. Quantec points out that a real room is a single signal processor, and generates early reflections, and the smoother decay by the same means; the feeling is that it is wrong to separate the two aspects. We all know that the early reflections play an important part in defining the character of a reverb, but Quantec maintains that this initial part should not be extracted from the rest of the effect. From this it follows that the First Reflection is not part of the reverberation itself but an extra

'Where's the rest of it?' is the comment passed by those who have seen it, as it is hard to believe there can be any electronics in the slim box at all, never mind a full-blown Quantec Room Simulator complete with mains power supply on board



replicate them, hunting down original bakelite knobs and toggle switches, matching colours, and copying every aspect of the layout so that only the manufacturer's name gives away the fact that it is a replica. The Yardstick makes no attempt whatsoever to do this. Instead it goes to the opposite extreme, presenting itself as perhaps the most bizarre design I have ever seen. The 1U-high panel is a vivid electric blue with the absolute minimum of controls, but the most striking aspect is its extraordinary leanness behind the panel. 'Where's the rest of it?' is the comment passed by those who have seen it, as it

Pulsar away. In part, this ease of use can be attributed to the basic concept of the QRS algorithms themselves, where the user has fewer parameters to play with, and the processor itself does most of the work. I find it refreshing to be able to get the sound the way I want it to be so easily, without having to wade through screen after screen of tiny adjustments. I would be interested to know how often they get used anyway; on a box with 300 presets, who really does much more than find one that's close and tweak the obvious things like reverb time, brightness and predelay? Answers on a postcard.

effect to add a distinct echo. It has its own level and delay parameters, and is only used in two of the factory presets-Backyard and Railroad Station -both of which show its specific use to create a slapback effect. This is an example of how reading the manual helps. If you do not realise that the real early reflections are incorporated into the main reverb algorithm it can be puzzling to find what looks like the early reflections switched off in all the Hall, Church and Plate presets, yet turning the early reflections on can mess up the naturalness of these effects completely.

# sometimes analogue is the right solution

1998 saw Calrec introduce two new digital consoles, emphas sing Calrec's commitment to a digital future. However Calrec recognise that for many applications an analogue console is the right solution. That's why Calrec still supply a full range of high performance analogue production and on-air consoles to broadcasters world-wide.

THE ME LINE

THE CALREC ANALOGUE RANGE



Q2





Believe everything you hear

MINIMIXER



Calrec Audio Ltd

Nutclough Mill, Heoden Bridge, West Yorkshire, HX7 8E2, UK Telephone : +44 (0) 1422 842159 Fax : +44 (0) 1422 845244 E-ma I . enquiries@calrec.com Website : www.calrec.com

## Lindos

## The new Lindos LA100-D

Consisting of the time-honoured LA100 analogue Audio Analyser and the all-new LDM24 Digital Monitoring Adaptor, the LA100-D system provides fast, accurate and repeatable measurements of both analogue and digital audio signals.



If you're already a Lindos user, you can add digital capability to your LA100 simply and inexpensively just by attaching the LDM24 Digital Monitoring Adaptor. New users benefit immediately from the LA100-D's speed and precision.

Conversion between analogue and digital is done in a precise and accurately calibrated manner, removing any uncertainty over what coding or decoding levels are being measured. Lindos sequences, tolerances and weightings are now usable both in the analogue and digital domains.

For further information, call us now.

### Lindos

LINDOS ELECTRONICS Saddlemakers Lane, Melton, Woodbridge, Suffolk IP12 1PP, UK Tel: +44 (0)1394 380307, Fax: +44 (0)1394 385156, e-mail: info@lindos.co.uk, http://www.lindos.co.uk Given a density parameter variable in increments of 1%, who can hear the difference between successive settings? Much better to have fewer options with a real difference between them—as long as the adjustment does not become too coarse

< This integration of the whole reverb envelope into one effect makes editing very simple indeed. Each preset type has only a handful of parameters for the reverb itself: main reverb time (up to 100s or Freeze), reverb delay, density, bandwidth, and high and low times as a factor of the main time. These last elements are also important to Quantec, following a similar line to the early reflections argument in that the room is seen as a single processor that deals with the entire spectrum continuously, not divided into bands. That is not to say that all frequencies are treated equally; the QRS algorithm treats the boundaries of a room and the boundaries of the diffusors inside the room as resonators at low frequencies or absorbers at high frequencies, with a smooth transition between the response characteristics across the spectrum.

Many of the parameters are adjustable in surprisingly big increments, which, again, I find quite logical. Given a density parameter variable in increments of 1%, who can hear the difference

Quantec Tonstudiotechnik,

Clemensstre.3, D-80803,

Fax: +49 89 33 089 555.

UK: HHB Communications,

Net: www.quantec.de

Tel: +44 181 962 5000.

Fax: +44 181 962 5050

Munich, Germany.

Tel:+49 89 333034.

between successive settings? Much better to have fewer options with a real difference between them —as long as the adjustment does not become too coarse. An example is the global Correlation setting, controlling the inter-relation of the reverb on the left and right channels. 0% is

intended for headphone listening, creating maximum out-of-head localisation, while 50% is for conventional loudspeaker stereo. 100% is mono.

Navigating this system is as easy as it could be. The Pulsar scrolls through the presets (there are only 17!) either autoloading them or waiting for the pown button to be pressed to select one. The chosen preset can be edited by hitting the pown button to get at the parameters, scrolling through them with the knob, hitting the DOWN button again to edit the one you want and hitting the UP button when you have adjusted it. The system setup stuff is accessed by scrolling down below preset 1 and editing in the same way, with options like hard-soft bypass, noise shaping and LCD meter decay. This approach is fast and simple, the sort of system that makes you want to play with the presets rather than giving up in exasperation when the reverb time is buried six menus

> deep. There are usermemories available too.

The sounds it produces are stunning. If you want fancy multiple effects and choruses and all the rest, forget it; if you want real reverb, smooth, natural and convincing, you won't find much better than this. It is good to see the Taj Mahal preset car-

ried over from the original, along with St Peter's, and the other halls are all persuasive. Add the specials like the swimming bath, the theatre and the muffled cinema and you see the potential for simulating real spaces with complete conviction, with an astonishing ease of control. The Quantec Room Simulator was always special; now its Yardstick reincarnation stands to become equally highly regarded, and is certain to get noticed in every respect.



Studio Sound July 1999

## **R.Ed-Recorder ◆ Editor**

BIO-1

5810

00:29

## The Next Generation DAW from Soundscape

- 32 tracks at 24 bit Resolution Per Unit (expandable to 256 tracks/24bit)
  - Up to 96kHz Sample Rates
    - 26 Digital In's and 28 Digital Out's as standard (3 x TDIF, 2 in/4 out AES/EBU)
      - 2 in/4 out 2496 analogue XLR Card\*
        - External High Res. AD/DA/ADAT/TDIF Break Out Boxes\*
          - Over 50 Powerful Editing Tools
            - 16 Bus Custom Digital Mixing and Real Time Plug In's\*
            - Punch In/Out "on the fly"

From

£3995.00

(Shipping August 1999)

- RS422 Machine Control\*
- Full Motion Non Linear Video Playback (requires capture card\*)
- VTC,SMPTE/LTC,Word/SuperClock<sup>™</sup> Sync<sup>\*</sup>
- Hardware Control Surfaces\* e.g. Mackie HUI™, JL Cooper, Motormix™ etc.
- Compatible with existing SSHDR1 Audio/Arrange Files

\* Optional extras may require additional hardware or software



www.soundscape-digital.com Tel: +44 1222 450120 Fax: +44 1222 450130 email: sales@soundscape-digital.com

UNDSCAPE DIGITAL TECHNOLOGY LTD. ALL RIGHTS RESERVED. SOUNDSCAPE IS A REGISTERED TRADE MARK OF SOUNDSCAPE DIGITAL TECHNOLOGY LTD. ANY OTHER TRADE MARKS MENTIONED ARE THE PROPERTY OF THEIR RESPECTIVE OWNERS

#### Otari high speed archiving

Otari's new archiving system tackles the problem of transferring analogue archives to digital formats with a means of reducing the vast amounts of time required. Various high speed reel to reel and/or cassette playback transports are available, transferring up to four audio channels simultaneously to an ADC unit that incorporates level and machine operation controls. The resulting digital audio is temporarily stored on a removable medium (hard disk, MO or DVD-RAM are available) for later downloading to external mass storage systems, or alternatively it can be transferred directly via SCSI. The system requires no specialist operating skills, and as with other digital archiving schemes it expects that defects in the sources will be dealt with later in the digital domain when the material is required. Also new from Otari is a CD to cassette duplication system that runs at 8x or 16x speed and can either incorporate two CD drives for simultaneous copying of the two cassette sides or automatically break the copying across the sides from a single source CD.

Otari, Europe. Tel: +49 2159 508 613.

#### **EV** radios and specials

Electro-Voice's new offerings include three wireless systems and two specialised wired microphones. The ENG 618 is an integrated boom-pole/shotgun system with a backelectret microphone permanently attached



to a K-Tek telescopic graphite pole. The base of the pole incorporates batteries for power, LF roll-off, output connector and even a headphone amplifier. At the other end of the size scale is the RE90L ultraminiature lavalier condenser, again using a back-electret capsule to give smooth omni response up to 18kHz. Top of the wireless systems is the MS3000 UHF diversity system, with the MR3000 receiver handling a choice of hand-held and body pack transmitters and a wide range of microphone capsules. A similar selection is available for the more affordable R200 system, also UHF diversity but operating in a narrower range. Lastly the R100 system is a new VHF diversity package with similar options. All use E-V's Secure-Phase circuitry that uses the signal from both antennae at all times rather than simply switching between them. EVI/Telex, Germany.Tel:+499421706317. >

Studio Sound July 1999

### **Alesis MasterLink ML9600**

The push to bring 24-96 to the masses has started with an unusual concoction of hard-disk recorder editor and CD burner.

Zenon Schoepe previews

the Alesis solution



LESISHAS FINALLY MOVED into hard-disk recording and editing, but with a typically unusual twist. The MasterLink ML-9600 is described as a mixdown and mastering system that combines hard-disk recording and editing, digital signal processing and CD creation in a single stand-alone unit, but has the distinction of being able to burn stereo 24-bit, 96kHz audio on to standard CD-Rs, in a CD24 proprietary format, in addition to traditional Red Book format. The Alesis CD24 employs the ISO 9660 disc format and AIFF audio files on standard CD blanks that can be played back on 9600 machines and accessed by and archived to by DAWs.

Alesis clearly sees the machine as a replacement for DAT and as a costeffective way into stereo high resolution recording, storage and archival. It is expected to ship in the third quarter of this year for \$1699 (US).

MasterLink has a 3.2Gb internal hard drive and a 4x CD-R drive. The system includes an internal sample-rate convertor allowing high-resolution files on the hard disk to be used to create Red Book CDs. Editing is accomplished using frontpanel controls, that allows audition use of edit start and end points.

Editing features allow the user to reorder tracks, adjust gain, build playlists, trim heads and tails of programmes, set start times, preserve best takes and delete tracks before committing the material to CD. Join and Split permit material from multiple

permit material from multiple mixes to be resequenced.

Front-panel controls include standard CD player transport with scan and skip, track controls (new track, delete track,

track information), cursor controls, CD resolution, input source (analogue, digital, optical), word length, sample rate and Create CD. The 2U-high rackmount has a wireless remote and front-panel headphones circuit.

Onboard DSP includes equalisation, compression, normalisation and peak limiting. Analogue and digital I-Os are provided on XLRs and phonos. Convertors are 24-bit and at maximum resolution the 3.2Gb drive stores 95 minutes of audio; although the machine can be configured for combinations of 44.1kHz, 48kHz, 88.2kHz. and 96kHz sample rates and 16-bit, 20-bit or 24-bit word lengths. Firmware is updated through the internal CD drive. Points to note include the fact that with regard to DVD capability Alesis says the MasterLink is 'currently' a 2-channel format and that the machine's architecture is such that proprietary plugins could be developed for it, not directX or VST compatible. The machine does not have word clock connection, but locks to incoming AES-EBU. A CD24 format disc can hold around 24 minutes of 24-96 stereo.

The move is an interesting one as it does not replace the company's 20-bit

 Constant
 mathematical

 Alesis,
 accurrent

 1633 26th Street,
 mathematical

 Santa Monica,
 car

 CA 90404, US
 ab


 Tel: +1 310 558 4530.
 at at

 Net: www.alesis.com
 thi

ADAT Type II multitrack format, but rather serves as an accompanying system for mastering to. Most significantly Alesis has jumped aboard the 24-96 bandwagon at a price point that will make this technology widely accessible and has simultaneously

answered requirements for CD-R burning and a logical DAT replacement. Quite clever really, and you could be forgiven for suspecting that more along the same sort of lines is likely.





## Sony MDS-EII

Taking a consumer format and adapting it for professional use is not a new endeavour. **Zenon Schoepe** assesses Sony's latest MD



INIDISC has been embraced by broadcast with the sort of gusto that could not have been imagined when this logical replacement for the humble compact cassette was foisted on to the suspecting consumer. It now enjoys a remarkable level of acceptance in sound acquisition and in radio playback duties that has offset MD's use of compression against the sheer convenience and smartness of the format. What seems to have mattered most is that you can record on it repeatedly, edit of a fashion on the machine, access is fast and running costs are low.

Of course the big achievement of Sony's MDS-E11 MD recorder is that the device only occupies a unit of rack space. If its been designed well to retain all the functionality then this has to be an advantage and aside from the loading of discs you can operate all the top layer playback and recording functions from a supplied infrared remote control. However, you will still need to have the machine close enough to be able to see the front panel display clearly.

In terms of connections, most of the bases are covered with phono and balanced XLR I-Os

The arrangement of the multiple key options normally associated with MD can be a issue. Sony has been clever in giving the box a simple look but with deep levels of control using a small LCD

with paralleled simultaneous outputs and switchable -10/+4 on the latter. Digital I-O is provided via coax (complete with automatic SRC) and the cluster of connectors on the rear panel labelled 'remote' is of particular interest.

A mini jack socket permits wired control from a suitable remote (which defeats the infrared unit) while three additional stereo mini jack sockets permit multiple MDS-E11 to be daisy-chained together in two configurations for continuous sequential play and recording duties. Furthermore, 9-pin D-sub connectors allow parallel and RS-232C operation for complete integration into a radio studios scheme. Despite this and the XLR 1-O pro stance the MDS-E11 supports SCMS.

With such a small front panel the arrangement of the sort of multifarious key options normally associated with MD can be a issue. In fact Sony has been clever here and given the box a rather rudimentary appearance with deeper levels of control relying on a small LCD. There are a clutch of transport controls that take in forward and rewind cue, pause, stop play and record in perfectly acceptable proportions. There is also a ganged record level pot working with an input selector and a headphones circuit with level.

And that's nearly it apart from a dial marked AMS (Automatic Music Sensor in very hi-fi parlance) which can be turned to access tracks directly or, more importantly as track access is far more convenient and varied from the remote, pressed to select functions and parameters in editing.

Two small buttons to either side of this dial marked NO/EDIT and YES, as you can imagine, get you in, around and out of the menus. As we are into the software stage it is worth outlining what this unit can do. In terms of editing you can erase a single track, all tracks and part of a track (by employing divide), divide, combine, move and, a new one for me, name the MD and tracks. All these routines are entered on the NO/EDIT button and involve spooling through menus with the AMS dial, and progressing through to the point where you hit YES to complete and exit, or No to abort. Quite straightforward, and thankfully there is a consistency to the logic of how things happen.

Crucial to all editing activity is the entry of track numbers which can be marked manually with a RECORD button press while in record, automatically with digital sources containing existing track numbers; automatically when levels drop below a threshold and then exceeds it again; or after recording has been completed by using Divide.

A particularly useful feature is the grandly titled Time Machine Recording mode. The machine captures the last 6s of audio when in record pause mode and these 6s can be transferred to disc along with the commencement of recording with a push of the AMS button. The machine will also auto insert 3s gaps between tracks, will auto pause after track playback and, usefully, when it sees 30s of silence from a digital input in recording will intelligently replace it with 3s of silence and park itself in record pause. The first time it does this it surprises you, but after that you begin to admire it.

The remote also permits control of a Sony CD player and instigates Synchro-Recording and it is worth mentioning that Sony has a companion 1U-high rackmount CD player planned for arrival soon. You can also run the MDS-E11 with a timer for recording and playback, and you'd expect track repeat, >

July 1999 Studio Sound

#### NEWTECHNOLOGIES

#### **Tascam Dubber**

Tascam's MMR-8 and MMP-16 dubber range was shown at NAB with new developments designed to broaden its appeal and its integration with third party systems. On show was Rorke Data's Galaxy 5 RAID array storage, which the Tascam units were sharing with a Pro Tools system, Tascam connected via SCSI and Pro Tools remotely via Fibre Channel. Tascam intends that this kind of centralised shared storage across platforms will increase work flow by removing the need to physically move disk drives. Also new is software Version 3.2, adding support for Sonic Solutions format audio. This allows the Tascams to play 16 and 24-bit audio projects from Sonic Studio and convert them to WaveFrame, Pro Tools and OMF formats.

Tascam, US. Tel: +1 213 726 030.

#### **Calrec Lip Stick**

Calrec has launched a novel system for dealing with the problem of mistiming between audio and video signals through complex signal paths. Lip Stick is claimed to remove the need for subjective operator estimation of the mismatch between picture and sound, instead using an objective



method of delay measurement. Details are not divulged, but it uses a transmitter and receiver pair to measure the delays incurred through any video path including MPEG links, and even when different paths are used for audio and video. Accuracy is quoted as  $\pm 2ms$ , and the whole system is dual-standard NTSC/PAL. **Calrec, UK.Tel:** +44 1422 842159.

ATC for the Millennium

ATC's new SCM70 SL is a new design heralded as the most radical speaker in the company's history as its outward design breaks with tradition in both shape and materials. The cabinet is made from a combination of aluminium, MDF and Corian and incorporates gentle curves where straight lines might be expected, although ATC stresses that the shape is driven by sonic demands rather than aesthetics. As is usual for ATC designs it is self-powered, driven by a new triamplifier with 2nd order filters using discrete circuitry. Sophisticated features include isolated secondary power supplies, programme sensing, auto power off and infra red control. All the drivers are new, and comprise a 234mm Super Linear bass driver, a Mk2 midrange dome with improved waveguide, and a 25mm tweeter reaching beyond 20kHz. ATC, UK.Tel: +44 1285 760561.

Studio Sound July 1999

program play and shuffle play and they are all here along with repeat modes.

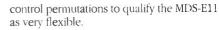
I thoroughly enjoyed using this machine, it has a robustness that in contrast to the accentuation of compact size and seeming fragility of the media and machines that is 50 apparent when using portable models. I want one in my car.

The remote control possibilities and options are admirable and the front panel's simplicity belies its power. However, ultimate oper-

ational convenience is grasped by a curious combination of the means in accessing the functionality—front panel, supplied remote control and additional remote. Many will prefer the direct track number key access

Contact Sony Broadcast & Professional, UK. Tel: +44 1256 355011

from the infrared remote while the convenience of a custom parallel configuration will be best for an install, but you will always need to edit from the front panel which is probably not a bad thing. There are **enough** 



It is a splendid experience to encounter an MD machine like this that is able to deliver the full features of the format. If anything this extended functionality explains why the format has been so well received by pro users as there is so much you can do with the data as it goes in and after it is on the disc. I could almost admit it is wasted on a consumer. Anyone who has used consumer

portables as anything more than a convenient acquisition medium will know the pain of accessing the cool tricks of MD. The MDS-E11 makes the whole business delightfully simple by comparison. In a way it is a

shame that most people's first encounter with MD has not been through a machine such as this. If it had been so Pro perception of the format would, I believe, have been even favourably advanced by now.



## Roland VM31000 Pro

From the digital studio to the digital mixer, Roland is playing a clever hand in the digital studio card school. **Rob James** sits in and cleans up

OLAND'S FIRST offerings to the digital mixer market are here. The VM-3100 and its 'Pro' version (under review) will be familiar to anyone with experience of Roland's V-series workstations —although there are differences that can be endearing or infuriating depending on your viewpoint.

EVIEW

The compact package offers 20 channels each with 3-band EQ, two internal effects processors, a pair of compressors and a number of connection options. There are some limitations and compromises, but these are not exacting. Inputs 1 & 2 have a choice of XLR or balanced 1/4-inch jacks with phantom powering. Inputs 3-8 are all on balanced /+-inch jacks with an extra guitar jack switchable with Input 4. Analogue stereo sources are best connected to Inputs9-12 via phonos. SPDIF in coax and optical flavours take care of the single stereo digital input. This is normally patched to Channels 11 & 12, but this can be altered. Analogue outputs are Master LR, Aux 1&2 and Monitor (headphones) on



jacks with LR Bus outs on phonos. Both the coax and optical SPDIF connectors output the same signal as the analogue master. In the absence of a separate wordclock input, sync is taken from the digital input. An external 2-track digital recorder is obliged to sync to the VM3100 output. If the digital output of the recorder is connected to the digital input of the mixer without an external sample-rate convertor the system ends up chasing its own tail in silence. The Pro version is also equipped with an RDMB11 multichannel dig-

italI-O connector that accounts for Inputs 13-20. When used with the optional extra DIF-AT interface box this enables connection to ADAT or Tascam 8-track machines.

I used the VM3100 with a stereo digital source and added guitar and mic, and had a lot of fun once I began to get a grip on some of the arcane logic. Roland is becoming infamous for its manuals and this one is

no exception. It appears thorough until you actually try to do something. Then you find yourself jumping backwards and forwards like a jack rabbit. The short-throw channel faders are layered using Audio Channel and

MIDI Channel keys. Thus the faders can control 16 channels of external MIDI control change parameters. In the absence of motor faders the layering could be confusing but since the display shows the fader positions it could be worse. The buttons feel positive and most have internal lights. The small display is clear and makes much use of soft keys. Scene memories are used for onboard automation: 32 memories in eight banks of four store a vast array of parameters. Transitions can be instant, do nothing until the controls are nulled, or, for level changes only, crossfaded over a predetermined time.

Roland has also employed its 'EZ' routeing trick here to some effect with 16 preset and 16 user-memories. Monitor select allows comparison between desk output and digital input. Compressors and EQ also get 16 preset and 16 user-memories.

The 3-band EQ uses dedicated knobs for boost and cut. Mid has variable Q. All the rotary controls apart from the parameter wheel look like the usual analogue controls in that they have end stops. The control does not actually do anything until the knob arrives at the previously set value then it behaves normally. All the EQ settings may be controlled from the parameter wheel, if you prefer. The effects are up to Roland's usual standard-100 preset and 100 user-patches are provided and they will be used with the number of possibilities on offer. The VM3100 Proalso has Roland's speaker modelling algorithm available on FX 2. This was first intended for use with Roland's own DS-90 digital powered speakers. I was amused by the rather cov descriptions of the some of the speakers modelled-Wh.CO1NE-sealed enclosure 2-way speakers known for their white woofers and widely used in recording studios

The VM 3100 is well equipped as a MIDI slave and also for use with a sequencer, but sadly it does not output MIDI timing messages.

Roland suggests a number of uses for the VM3100 Pro. I think it is best suited to demos or maybe as a keyboard submixer, I also see it becoming popular as a 'sidecar' simply for

UK: Roland Ltd, Atlantic

Glamorgan, SA7 9FJ, UK.

7200 Dominion Circle, Los

Angeles, CA 90040-3639.

Tel: +44 1792 702701.

US: Roland Corp US,

Tel: +1 213 685 5141.

Fax: +1 213 722 0977.

Park, Swansea, West

Close, Swansea Enterprise

its effects. I do have a couple of reservations. Internal processing is 24-bit so it is easy to run out of headroom when using steep EQ. However the more serious concern is the steepness of the learning curve. Usually once I have found a way to do something the knowledge sticks. In many instances this was not the case with the VM 3100. If eel Roland could find more intuitive ways

of controlling so much power from so small an interface. For all that I cannot help liking the thing. The effects are a pleasant change from the rest of the herd, the EQ is typically digital, it feels well built and I look forward

#### NEWTECHNOLOGIES

#### MTR double splits

MTR, well-known for handy problem-solving boxes, has introduced a doubled-up version of its established PS-4 passive splitter. The PS-8 has eight outputs on stereo jacks, mounted on in internal PCB. Each output has overload protection and a link on the board can be moved to convert the unit to mono operation. The obvious application is feeding multiple headphones from a single source.

MTR, UK. Tel: +44 1923 234050.

#### SCORE v4

San Andreas Press SCORE, the music notation program for PCs, is now in version 4 which provides a completely new menu system. The intention is to bypass the necessity to resort to the manual or memorise commands to offer far easier access to the power of the program's functionality. SCORE is said to be the standard for music engraving software, capable of notating anything from rock to the toughest avant garde classical.

New Notations, UK.Tel:+44 181 875 0429.

#### QSC ups the power

The latest addition to QSC's PLX Series of power amplifiers is the most powerful yet, capable of delivering 700 Watts per channel at 8Ω. The PLX3402 is still only 2U and 9.5kg,



and offers very low hum, noise and distortion, proportional-response clip limiters and user selectable low-frequency filters. QSC, US.Tel: +1 714 754 6175.


#### CobraNet goes 24-bit

Peak Audio's CobraNet Ethernet-based audio networking technology now has full support for 16, 20 and 24-bit operation. This applies to all CobraNet products now on the market, which are all capable of transmitting audio up to the resolution of the convertors used. In addition, all CobraNet compatible products can receive audio up to 24 bits regardless of the convertors used, giving full compatibility across all the products from the various manufacturers licensing the technology. Currently these include QSC, Peavey, Crown, Level Control Systems, Rane, EAW and Crest, and all their CobraNet products are software upgradable, ensuring continued compatibility in the future. Developments on the way include support for Gigabit and Switched Ethernet, ATM, and SNMP management. Peak Audio, US. Tel: +1 303 449 9337.

#### AKM codec

New from Asahi Kasei Microsystems is the AK4524, a high performance 2-channel 24-bit codec for use in 96kHz recording systems. The ADC uses 64x oversampling with a dynamic range of 101dB, and the A-D >

<



# " The Bottom Line.

Fairlight workstations have been the foundation stone of our ongoing expansion. Our facility has grown to three studios in as many years, due in a large part to Fairlight's MFX3<sup>plus</sup>. To survive in this time sensitive, fast paced current affairs audio post environment, we have to provide utter reliability to producers working on extreme deadlines. In three years we have never lost a session due to down time. This basic, undeniable reliability which is critical to getting and keeping new business, as well as the extremely intuitive user interface, is what makes Fairlight's workstations-and by extension, our audio suites-so productive."

> Cliff Jones The Sound Store London

The world's fastest digital audio workstations, purpose-built hardware, modular architecture, intuitive graphical interface, high speed networking, direct file exchange, and lease financing. A complete digital audio solution from recording and editing to mixing and dubbing.



Work Smarter.

#### CALL NOW - (0171) 267 3323 www.fairlightesp.com.au

Fairlight ESP Limited – Unit 12, Spectrum House, 32-34 Gordon House Road, London NW5 1LP Los Angeles (310) 287 1400 — New York (212) 819 1289 — Sydney +61 (2) 9975 1230 Paris +33 (1) 4610 5050 — Berliπ +49 (331) 721 2930 — Tokyo +81 (3) 5490 1515

### **CEDAR BRX+**

EVIEW

Latest in the line of stand-alone CEDAR processors, the BRX+ is intended to banish buzz in all its incarnations. **Dave Foister** chews on the bricks



RECENTLY RECORDED an orchestral concert in a church and was plagued by a subtleunacceptablehum (and it wasn't the verger). Of course I checked all the connections, and while I was on my knees inspecting the only join in my multicore I noticed that the stone I was kneeling on was warm. Surprise, surprise, the one vulnerable point in the cabling was sitting on top of a very efficient hum generator otherwise known as the under-floor heating. I moved the join a foot or two away and the problem disappeared. It was a useful experience to file away for the future, but what if I had not found the source of that hum? I would have had to filter it out somehow, almost certainly at the expense of some of the musical content.

It was handy, then, to have some of the rehearsal on tape when the latest CEDAR Series-X box showed up for review. CEDAR restoration processes seem to move freely between the computer-based systems and the dedicated hardware units, and the DeBuzz algorithm is the latest to migrate to its own 1U-high habitat. Within Series-X the DeHisser is the DHX, and the DeClicker the DCX, but applying this logic to the DeBuzzer would have landed them in court so the hardware buzz remover is called the BRX+.

The original DeBuzz process for CEDAR for Windows was reviewed here a while back, and a glance at its implementation makes it unsurprising that the Series-X hardware version has a rather more elaborate front panel than the first flush of Series-X units. Those first three units shared a common board and differed only in the number of pots sticking through the front panel. The latest entries need more than this, and so the BRX has a numeric display and a rotary encoder with built-in push-button alongside the expected couple of pots and three small buttons. Even so the simplicity of operation belies the complexity

of what is going on inside in the besttraditions of CEDAR.

The idea here is that the BRX will, with your help, identify unwanted buzzes of various types and frequencies—mains hum, thyristor noise, camera noise and their kind—and remove them using methods altogether more subtle than the kind of notch and comb filtering approaches normally employed. As with all process does the rest.

The rotary encoder is used to select a fundamental frequency for the buzz, and this is the most important parameter to get right. For instance, if you choose 25Hz for a 50Hz-based hum, the BRX will do unnecessary things at 75Hz, 125Hz, and so on, and likewise selecting 100Hz will miss harmonics at 150Hz and 250Hz. To help, a set of presets is available; pushing the knob in and turning it steps through a selection of likely candidates for both sides of the Atlantic. The chosen value can be adjusted manually if necessary to compensate for speed errors in the recording (or even in the mains).

Manual adjustment has coarse and fine controls, toggled by pushing the encoder and indicated with LEDS. Around 50Hz the fine adjustment is in increments of 0.01Hz, and assistance with getting it right is offered by red up-down arrows that light to show that the BRX has detected something near to the currently set frequency, and which way to go to lock on to it. Once the basic value has been set, the BRX is able to track variations in frequency in a window of 1Hz at 50Hz to allow for fluctuations in speed.

The next step is also typical CEDAR-crank the other adjustments up to full so that they make nasty noises and then back them off until they're right. In this case the two adjustments are Buzz Power and Attenuation, and even hopelessly over-adjusted they do not do the kind of damage to the signal you might expect. First the Buzz Power is backed off until the Buzz is just about to reappear, then the Attenuation is set to the required amount. Getting it right is easy, and far less critical than some CEDAR processes. My heater hum disappeared completely without affecting the low end of the musical signal at all, and CEDAR's demo recording, a conversation with a generous helping of one-legged style

buzz, was equally impres-

software precursor. Once

again it does a specialised job with an effec-

tiveness and integrity that perhaps nothing else

can match, and as such should become stan-

dard equipment in any facility that ever has to

deal with this kind of problem seriously.

**CEDAR Audio**, 9 Clifton Court, Cambridge CBI 4BN, UK. Tel: +44 1223 414117. Fax: +44 1223 414118. Net: www.cedar-audio.com US: CEDAR Audio, 43 Deerfield Road, Portland, Maine ME 04101-1805. **Tel:** +1 207 828 0024. **Fax:** +1 207 773 2422. **Email:** cedar-audio@gwi.net

CEDAR's treatments, the concept of the user helping the algorithm, rather than setting up the parameters on a dumb process, is important. Here the user has to identify the general area of the buzz's fundamental, and the

#### NEWTECHNOLOGIES

< has 128x oversampling and a 24-bit x8 digital filter. The D-A uses AKM's newly developed Advanced Multi Bit architecture that achieves low outband noise and high jitter tolerance by use of switched capacitor filter techniques. Applications for the device include MiniDisc, digital VTR systems, musical instruments and professional mixers.

AKM, UK. Tel: +44 1923 226 988.

#### **Tannoy Reveals**

Claiming to be the most affordable self powered professional monitor, the Reveal Active from Tannoy follows the success of the passive Reveals. The blue cabinet with 40mm



curved baffle contains a long throw 6.5-inch bass driver and a 1-inch soft dome tweeter, both magnetically shielded. Each is driven by its own 50W amplifier delivering continuous SPLs up to 114dB with a frequency response from 65Hz to 20kHz. Tannoy, UK.Tel:+44 1236 420199.


#### **Discmatic CD duplicator**

ONYX from Discmatic is a tabletop multidrive CD duplicator with new autoloading features that improve CD handling. It supports up to four 8x drives with a capacity of 100 discs, and its autoloading mechanism picks up each disc by its rim, lifting it off the spindle and loading it into any of the recorders. All contact with recording and printing surfaces is avoided. Further streamlining is provided by a batch copying feature that allows several masters and blanks to be stacked and automatically copied in sequence.

Discmatic, US. Tel: +1 516 864 9700.

#### Switchcraft plugs upgrade

Switchcraft has introduced two new ranges of chassis XLR connectors. The E Series have quick release inserts to facilitate part-assembly manufacturing processes and have various improvements including reshaped ground springs, a redesigned latch, and subtle changes to the body functionality and appearance. Complementing these are the EMI/RFI shielded F Series, incorporating a ferrite material to provide excellent shielding and filtering characteristics. This is intended to reduce material and labour costs and free up board space by eliminating a number of discrete components normally associated with EMI/RFI protection. Switchcraft, US.Tel: +1 773 792 2700.



# the Optical Advantage


Lightwinder Series<sup>™</sup> audio transmission and routing products provide complete networking and integration solutions for analog and digital audio, data and video. Fiber Optic cable reduces the bulk and cost of installation and provides the highest quality audio for analog and digital devices.

Recording & Film Studios •

- Concert & Theater Sound •
- Remote Recording & Broadcast
  - Theme Parks & Facilities

Call today to learn about the Lightwinder advantage.











www.otari.com

Otari Corporation, USA Tel: 800/877-0577 +1/818/594-5908 Email: sales@o.zri.com • Otari, Inc., Japan Te : +81/424-E1-8626 Email: salesinfo@otari.co.jp Otaritec Corp., Japan Tel. +81/3-3332-3211 Email: sales@otaritec.co.jp • Otari Singapore Pte. Ltd. Te : +65/284-7211 Email: otarisp@singnet.com.sg Otari Europe GrobH Tel: +49/2159-50861 Email: euro@otari.de R&D in cooperation with Sanyo Kogyo, a member of the Otari Group

## Westlake BBSM-5

For methodology see Studio Sound, April 1998, page 14. See it on the Internet net-site: www.prostudio.com/studiosound/apri98/r\_tannoy.html

Studio Sound's 'bench test' loudspeaker reviews continue with the BBSM-5. Keith Holland reports



90dB SPL for 2.83V input at

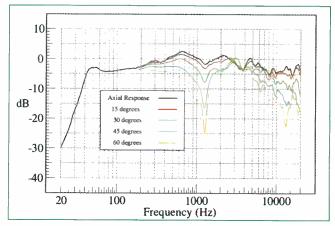
HE WESTLAKE BBSM-5 is a 2-way passive loudspeaker system comprising dual bass-mid drivers of nominally 125mm diameter arranged horizontally. High frequencies are handled by a 28mm softdome tweeter mounted between, and slightly above, the bass drivers. The cabinet has external dimensions of 455mm wide by 255mm high by 300mm deep, and has a bass reflex port below the tweeter. The back panel of the loudspeaker has four screw terminals which allow the option of biwiring. Westlake supplied an unusual accessory with the review loudspeaker that is claimed to improve subjective performance. The add-on consists of a block of opencell plastic foam that fits around the front of the cabinet, presumably to control edge diffraction effects. The main review was conducted without the foam 'muff', but the on-axis frequency response was remeasured with the foam in place. No power handling specifications were supplied with the loudspeaker, so no comment can be made about maximum levels and so on.

The on-axis frequency response of the BBSM-5 is charted in Fig.1. The response is maintained between ±4dB limits between 40Hz and 20kHz, which is an acceptable result, and the average sensitivity is about

Im distance. There is a distinct 'hump' in the low-frequency response at 50Hz prior to a classic 4th-order roll-off giving -10dB down at 35Hz. The harmonic distortion performance is truly remarkable for a loudspeaker of this size. The levels of harmonic distortion generated by this loudspeaker are among the lowest recorded in this series, and rival those produced by much larger systems. Second harmonic distortion is seen to peak to -27dB (4.5%) at 30Hz and -45dB (0.5%) at around 100Hz, but between these peaks the distortion is below -60dB (0.1%) at 50Hz. The reason for this drop in distortion at 50Hz is probably due to port tuning. The 'hump' in response at 50Hz suggests that the port is responsible for most of the output at this frequency. At low levels at least, the motion of the air within a port tends to be more linear than that of a drive-unit. Horizontal and vertical offaxis response are shown in Fig.5 and Fig.6, respectively. Because of the horizontal spacing of the bass-mid drivers, there is a severe interference notch in the horizontal off-axis response at 1200Hz. The vertical directivity shows no such problems however, due to the low-mounted tweeter. Highfrequency off-axis behaviour is well controlled with

little evidence of side-lobing.The time domain performance of the BBSM-5 can be seen in Figs 2, 3, 4 and 7, which show the acoustic centre, step response, power cepstrum and waterfall plots, respectively. The movement of the acoustic centre to just over 2m behind the loud-

speaker at low frequencies is typical for a ported loudspeaker without a high-pass protection filter. The step response shows that the high frequencies radiate some 0.5ms before the mid frequencies, indicating a crossover/time alignment problem. This delay is also evident from close inspection of the acoustic centre plot at about 800Hz or so (it is not known, however, how audible these forms of transient distortion are, but it is likely that, all else being equal, a loudspeaker with accurate transient response will out-perform one with problems). The power cepstrum shows evidence of echoes at about 0.2ms and which may 0.5 msbe responsible for the slightly irregular frequency response in the mid-range of frequencies. The waterfall plot shows that the hump in response at 50Hz, followed by a 4thorder roll-off gives rise to >





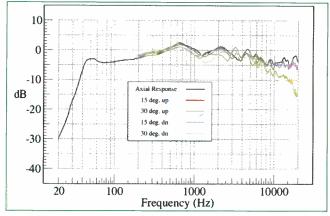


Fig.6: Vertical directivity

July 1999 Studio Sound

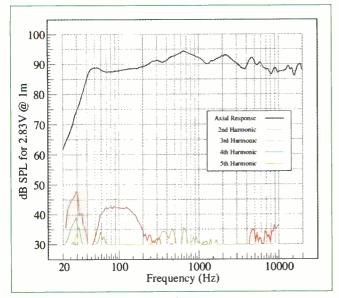


Fig. 1: On-axis response and distortion

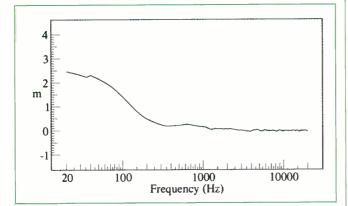


Fig 2: Acoustic centre

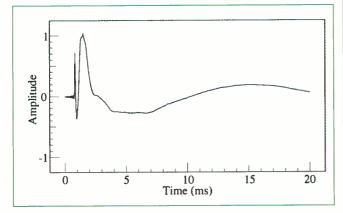


Fig.3: Step response

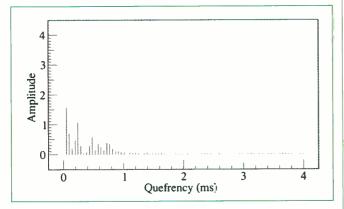



Fig.4: Power cepstrum

Studio Sound July 1999



### SURROUND YOURSELF WITH SPENDOR







Spendor is consistently associated with the highest quality active monitoring systems as many of the World's top Broadcasters and Production facilities rely on Spendor for their ultimate reference. Facilities such as the renowned Wave

Studios in the Soho district of London.

Spendor also recognise that to confidently create and mix natural, well-balanced audio in the 5.1 format, requires a monitoring solution specifically designed for the task.

It is with this in mind that we have developed a new range of dedicated 5.1 monitor systems.

Regardless of room size and budget, these systems simplify the task of installing definitive surround monitoring for both purist audio

and audiofor-video mixes. Call now for a full color brochure.







SPENDOR AUDIO SYSTEMS LTD STATICIN ROAD INDUSTRIAL ESTATE HAILSHAM + FAXT SUSSEX + IN27 25R TEL-44 (0) 1323 843474 + FAX: +44 (0) 1323 442254 web: http://www.spendor.mcmail.com email: spendor@mcmail.com

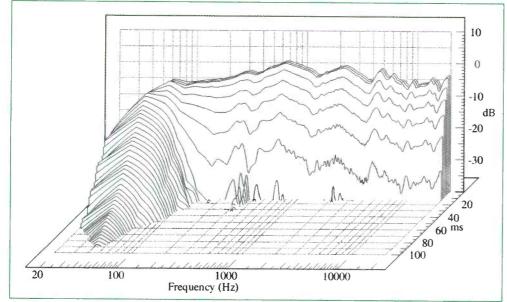


Fig.7: Waterfall chart

EVIEW

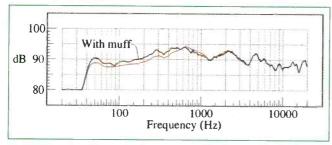



Fig.8: Effect of muff on on-axis response

< ringing at 50Hz. However the mid-frequency and high-frequency decay is very well controlled. The Westlake BBSM-5 is a good performer overall. It has some exceptional qualities, especially the very low harmonic distortion. It is let down slightly by an uneven on-axis response that just fails to meet the ±3dB limits.



Westlake Audio, 7265 Sante Monica Boulevard, Los Angeles, California 90046-6789, US. Tel: +1 213 851 9800, Fax: +1 213 851 0182.



July 1999 Studio Sound

## MASSIVE PASSIVE STEREO TUBE EQ



#### A PICTURE IS WORTH A THOUSAND WORDS...

Perhaps, but would photographs of our Variable Mu or VOXBOX have created their successes alone?

You have to hear this gear. You have to use this gear. Put your hands on the knobs and crank 'em.

Engineers who have already gotten hold of the MASSIVE PASSIVE have told us: "Why does it make everything sound so much better?", "It's organic and orgasmic.", "It's a f%#king powerhouse.", "It's unlike <u>any</u> other EQ.", "This is IT. The sound I've always dreamt of but couldn't ever get until now."

MANLEY

**GOT THE PICTURE?** 

Cont Co

Craig 'HUTCH' Hutchison designed these monsters... The MASSIVE PASSIVE

is a two channel, four band equalizer, with additional high pass and low pass filters. "Passive" refers to the tone shaping part of this clever new EQ design not using any active circuitry. Only metal film resistors, film capacitors and hand-wound inductors sculpt the sound, kinda like a Pultec EQ on hyper-steroids. Super-beefy, hugelyhigh-headroom Manley all-tube make-up gain amplifiers deliver your tunes into the

Long to the second seco

next realm. You'll need to experience this.

Contact us for your nearest authorized MANLEY dealer.

MANLEY LABORATORIES, INC. 13880 MAGNOLIA AVE. CHINO, CA. 91710 USA TEL: (909) 627-4256 FAX: (909) 628-2482 emanley@manleylabs.com http://www.manleylabs.com Syngapage and a series of provided the real opportunity of eld-est the SPP Brauner sur our decord is system. This were the fuel and is a Dave Poister found out

HE FULL SCOPE of what 5.1 surround can do is only now becoming apparent, along with the new methods we need to develop in order to exploit it. Faced at last with the reality of surround systems in the home, the race is on to make music work on the five speakers of a home cinema setup.

This has given Wolfgang Neumann of SPL the chance to realise an idea going back 20 years: a dedicated surround microphone array optimised for natural pickup of the acoustic event it is placed in. The idea became hardware with the involvement of Dirk Brauner, the microphone specialist whose top-flight models have caused such a stir, and the result is a striking piece of kit that looks like a space station or a chandelier depending on your mind-set. Brauner provides the microphone array, SPL the control electronics and the whole system is known as Atmos 5.1. Early showings aroused a high degree of interest, one of the keenest observers being Thore Brinkmann of Swiss recording outfit Sound Arts. So this is how I came to be sitting in one of two temporary control rooms at the Kultur-und-Kongresszentrum in Lucerne, Switzerland, as Sound Arts conducted their boldest experiment yet with surround recording of an orchestral concert.

But first, back to the system. The Brauner ASM 5 array will be familiar from photographs; less familiar, perhaps, is the SPL control console that interfaces it to the outside world. This is a 5U-high box, well laid out with sensible controls and functions that are readily apparent once you know the system. Although SPL is known for extremes of technology from valve to all-digital, the Atmos electronics are solid-state analogue. The microphone array is connected to its controller via a heavy multicore that carries signals, power and control voltages.

The microphones are side-firing capsule assemblies mounted on the ends of five arms that place them in positions corresponding to the conventional 5-speaker playback layout. There are three fairly closely spaced at the front for left, centre and right, and two further away at the back for left and right surround. But this is not a 'take it or leave it' system that makes you do things in one particular way; a surprising amount of fine tuning and adjustment is available to adapt the device to a specific task. It might be thought that given a standard playback speaker layout, a fixed microphone rig specifically set up for that layout would do the job best, but the Atmos system aims to allow for a wide range of acoustic conditions, microphone placements dictated by circumstance rather than choice, and different arrangements of the source material-in this case the orchestra

Each capsule can be swivelled from side to side (though not up and down) on its mount so it does not have to remain in line with its arm, and a great deal of further flexibility is built in to the control unit. For a start, each capsule can have its polar pattern adjusted independently. This is an infinitely variable adjustment, not switched, all the way from omni to figure-of-eight via cardioid in the middle. The centre capsule could be cardioid, the left and right wide cardioid, and the surrounds omni, if that is what suited the circumstances. From here the signals pass through five preamp modules, each fitted with the full complement of necessary functionsinput gain, pad, phase reverse, highpass filters and output fader (actually a rotary pot). An illuminated vu meter at the top of each channel shows output level. There is a neat trick fitted to allow

for the problem of adjusting all the gains to achieve correct modulation without disturbing the balance of the channel outputs: the input gain pots are motorised and channel 5's pot can be set to be the master, the other four following its changes.

Under many circumstances (and the Swiss concert was one of them) the preamplified microphone signals go directly to the five corresponding surround output buses for recording on a suitable multitrack. Further flexibility is added by a full-blown surround panning module on each channel. Any microphone can be routed to any bus, and panned LCR with divergence control, and between front and surround. I was puzzled as to why this would ever be useful, until it was suggested that an over-reverberant room could be compensated for by panning the left and right signals a little in from the centre, and conversely exaggerated effects could be created if desired. These facilities are augmented by controls for the stereo spread of the front left-right and surround left-right pairs, each having an associated correlation meter.

Metering is also provided for the bus outputs, and the sharp-eyed will notice that there are in fact six. These allow for a sixth channel derived from a selection of the existing five, the obvious use for this being a low frequency .1 channel. With this in mind the relevant output is fitted with a low-pass filter set at 130Hz, although this is switchable to allow other filter characteristics to be added externally.

Below this on the panel is a small set of controls for a 2-channel external input to be added to the surround mix. It can be sent to the front or back pairs or summed to the centre bus, or any combination, and has a single gain control. It does not stop there. Each channel has a separate microphone input to allow use with arrays of other microphones, and two insert points to allow the use of EQ and dynamic processing. As Wolfgang Neumann noted, there is a growing need for ganged 5-channel signal processing since it would be a nightmare to EQ this lot unless it were simultaneously adjustable.

Sound Arts is a 3-man team of Detmold Tonmeisters, Clement Spiess (unavailable for this job), Koichiro Hattori and Thore Brinkmann. Their presence near Lucerne led to an early involvement in the new concert hall. and the recording of a series of concerts given by the Lucerne Symphony Orchestra under Jonathan Nott. Nott's enthusiasm for surround coupled with the excellent variable acoustics of the hall prompted the idea of a series of recordings to establish a preferred way of capturing the performances in 5.1 surround, and after some trials with various ad hoc arrays this was to be the first with a dedicated surround system. Extra spice was added by the need to provide a conventional stereo recording for Swiss radio, and this necessitated two control rooms. Hattori was to handle the stereo mix while Brinkmann dealt with the Atmos system, with Wolfgang Neumann and Andre Indefurth of SPL on hand to assist.

The Atmos controller sat in one room, its outputs fed to an 02R in the stereo control room. Hattori created his own stereo mix from around 20 overhead and spot microphones, and the spots were mixed with the Atmos feeds on to a Genex 8000 while the stereo mix ran separately to another Genex and DAT. The 02R allowed all the spots to be independently panned to a stereo bus and to a 5-channel surround group, although the balance between them had to remain the same on both. The surround mix was returned to the surround room for monitoring, and meanwhile the raw Atmos outputs were recorded on a DA-88 for comparison with the full mix.

The surround monitoring was done on KS Digital ADM-2 active monitors, with features that made them in many ways ideal for the job. These speakers have analogue and digital inputs, with the crossovers and phase linearity processing implemented digitally. They automatically divide themselves into stereo pairs when fed with a looped AES-EBU input, and have global remote control of volume and input selection. For this session the digital signals from the full mix were fed to one input and the analogue output of the Atmos controller to the other, allowing simple switching between them with accurate overall volume control. The Atmos control unit was routed to the DA-88 and back again via its insert points, allowing tapes of rehearsals to be played back for checking and comparison. This also meant that the Atmos's monitor level

Studio Sound July 1999

control could be used to match its volume with that from the complete mix when the monitors were switched over.

Lucerne's new concert hall goes to elaborate lengths to provide adjustable acoustics. Its interior feels intimate for a 1,900-seater, but there is a further 8,000m3 of space behind the walls to act as reverberation chambers. Hydraulic doors can be opened and closed to allow these chambers to become part of the acoustic space, and the chambers also have heavy curtains that can be drawn across their walls to control their effect. The setting for the concert being recorded gave a delightful bloom to the orchestra with a consistently pleasant sound throughout the various seating areas.

The concert programme was adventurous, ranging from a Beethoven symphony to Adams' *A Short Ride in a Fast Machine*, beginning with a bizarre piece by Ligeti that could have been designed as a surround demo.

The piece requires 100 metronomes to be set up all round the hall, set to different speeds, and started ticking while the audience is coming in. They are then left to run down, the concert starting properly when the last metronome (the slowest) stops. This meant that the audience sat listening for around a 15 minutes surrounded by ticking metronomes with the orchestra on stage about to play.


The results in the control room were remarkable. The sensation of being immersed in the sound of metronomes was utterly convincing, and as the faster ones began to drop out it became possible to pinpoint individual metronomes all around the listening position. But perhaps more important is the way the system presented the orchestral works.

Many will agree that a good surround recording of an event like this will not attempt to place the listener in the middle of the orchestra, but in the best seat in the house, recreating the ambience of the hall in the listening room. It was immediately obvious in rehearsals that the Atmos system was doing just that. Newcomers to surround often expect dramatic effects from the rear speakers, but this kind of recording will rarely deliver them; indeed, it is often hard to tell just what the surround channels are contributing until they are turned off. The immediate collapse of the image into a flat line across the front is almost as dramatic as any deliberate effect would be. More than that, the presence of the rear channels seemed to enhance the depth beyond the front speakers, adding to the illusion in an unexpected way.

The issue with any surround system is the size of the sweet spot. Some are happy to be strapped into a chair in the centre of the speakers, while others prefer more latitude as to where reasonable results can be heard, and this is obviously hard to deliver. However it is not impossible, and the Atmos system shows this well; there may be an optimum position to hear the recording from, as there might be a best seat in the hall itself, but the reproduced soundstage works well from anywhere within the loudspeakers and even outside them. Another test of a surround system is whether the individual loudspeakers draw the ear, and the combination in use here passed that one too. With everything running properly, the loudspeakers disappeared, leaving a seamless sound stage enveloping the listener.

The ability to add panned spot mics into the Atmos signal without special equipment, and without compromising the surround image too much, is a great benefit of the system. The mixes with and without the spots both had merits; the spots inevitably added touches of detail, but the Atmos alone won for me in terms of the realism of the surround and the sense of space and depth. The Brauner microphones are superb, helping to deliver a memorable impression of the actual acoustic experience.

The conductor, Jonathan Nott, was also impressed, sharing the view that while both mixes were convincing and each scored in some way over the other, the Atmos system as it stands did a good job of delivering a faithful rendition of what he was hearing in the hall. Sound Arts plan to try further ideas in the magnificent Lucerne hall, but the Atmos package certainly proved itself on this occasion. As a dedicated surround microphone system it is not alone, (it has, perhaps, only one serious competitor) and its simplicity and flexibility make it very attractive to those who want to exploit the growing surround market for serious musical recording.



# on BASF tape

# "I use BASF SM 900 maxima

because of the sound – it is so punchy, the output is so high and the noise levels so low. A modern analogue tape like SM 900 gives me all the things I want: warmth, compression, etc., without losing that sound.<sup>77</sup>

Ash Howes's credits include recordings with Texas, All Saints, Bryan Ferry, Alisha's Attic, Astrid, Another Level, Montrose Avenue, Hillman Minx, Rare, Roddy Frame and The Other Two, Seafruit and Jimmy Sommerville. STUDIO MASTER

**BAS** 

BASE

SM 900 maxima is a highoutput analogue tape designed specifically for multi-track recording and mastering, with extra wide dynamic range, low noise and low print through.

### **EMTE**C Magnetics

Further Information from EMTEC Magnetics U.K. Ltd. Phone 07990/546900 or in the Internet: www.emtec-magnetics.com



From Muscle Shoals to Nashville to Memphis, Norbert Putnam seemed fated to help shape an alternative to conventional country music. **Dan Daley** plays the name game

HEY NAMED a street after Chet Atkins and a park after the late Owen Bradley, off Nashville's Music Row. These two producers are regarded as establishing the Nashville Sound as it is known today. In time, Norbert Putnam may receive a similar accolade as he has owned and traded about the same amount of real estate around the Row as both Atkins and Bradley, and owned more studios than the two of them put together. And he was the origin of that other Nashville sound, the one that's got little to do with steel guitars and fiddles, the one Nashville wishes it could hear more often.

While Nashville was focused on country music through the sixties, seventies and eighties, Norbert Putnam was producing much, if not most, of the noncountry music that passed through the city during that time. His productions included records that established such artists as Jimmy Buffett, Joan Baez, Dan Fogelberg, Kris Kristofferson, Brewer & Shipley, Pousette Dart Band, Donovan, John Hiatt, JJ Cale, the Flying Burrito Brothers and the New Riders of the Purple Sage. If it wasn't country and it wanted to come to Nashville, it usually wound up on one of Putnam's doorsteps-the ones leading to the four seminal recording studios that he was involved in, including Quadraphonic, The Bennett House, Georgetown Masters and Digital Recorders.

Norbert Putnam was part of the Muscle Shoals crew brought to Nashville by Elvis Presley producer Felton Jarvis in 1965, because TCA Records artist Presley used his label's studios there, and Jarvis wanted musicians with more of an edge than the current Nashville A-Team that included drummer Buddy Harmon, bassist Bob Moore, and guitarist Grady Martin. Along with Putnam came keyboard player David Briggs, drummer Jerry Carrigan, and saxcphonist Billy Sherrill, a crew that would become Nashville's second generation of session players. Putnam, a bassist, became a musician simply because, he says, 'There was nothing else to do in [Muscle Shoals] back then. If you didn't play music there was nothing to do. It was such a small town that if you stole a car they'd know who stole it.'

Muscle Shoals is a small town with a big history, tucked in the hill-and-lake country in the north-west corner of Alabama about three hours from Nashville. The place was a momentary blip



# Norbert Putman Muscle Bound

on the peripatetic journey of R&B music on its way to Detroit and elsewhere, leaving behind a small yet talented collection of white southern musicians and writers on whom R&B's voodoo had a lasting effect. The first hit black artist the town produced was the late Arthur Alexander and his recording of 'You Better Move On'. Alexander was the bellhop at the Muscle Shoals Hotel. The manager of the local movie theatre, Tom Stafford, then a gangly kid, would offer the musicians free passes to the movies in exchange for playing on his demos, recorded in the dilapidated offices above his father's corner drugstore, playing to an old Roberts mono tape recorder with only enough microphones to record half the drum kit and a Heathkit recording console with no volume fader-the fade-outs were accomplished by turning the console off and letting the tubes die out.

We'd hang out with Tom, go to the movies, then go upstairs over the drugstore,' recalls Putnam. 'Occasionally he'd go down a fill a codeine cough syrup prescription and share it with us. Arthur Alexander was coming over and bringing songs to Tom. Tom got Arthur together with Rick Hall [a future music producer and publishing magnate who would go on to produce Alexander and other country, pop and R&B artists], who was the bass player in a band called the Fairlanes. Billy Sherrill [who went on to produce Tammy Wynette and run Columbia Records in Nashville] was the sax player in that band. Rick called up Briggs, Carrigan and I. We did two songs and got in his car and drove to Nashville and played the tapes for Chet [Atkins] and Owen [Bradley] who said they couldn't do anything with it because it wasn't country. So Rick found Noel Ball, the leading DJ in Nashville. He had a sock hop on a local television channel on Saturday. He was the Dick Clark of Nashville. He also worked for a record company.' The record made the Top 10 two months later.

'That launched Muscle Shoals as a recording centre,' says Putnam. 'It wasn't as soulful as Memphis. We were listening to Burt Bacharach and Bobby Blue Bland. We had experience playing black music, but it didn't come out as black as Memphis. The profits from that record funded Rick Hall's Fame Studio. It also attracted Bill Lowery out of Atlanta with his R&B acts. He brought Joe South, Billy Joe Royal, Ray Stevens, Jerry Reed and Tommy Roe and his bubble gum hits. It was black music but with a white rhythm section. Felton Jarvis would come down to do Tommy Roe for Bill Lowery. Once we got there, we ended up playing for [Monument Records founder and producer] Fred Foster on sessions for Presley and Roy Orbison.'

Through the sixties, the Muscle Shoals musician club grew, mainly based in producer Rick Hall's Fame Recording Studios (actually in nearby Florence, Alabama; the name Fame was an acronym for Florence, Alabama Music Enterprises), and together they played on over 500 hit records of all genres. The Muscle Shoals players who moved to Nashville were soon playing demos for producers Wesley Rose and Jerry Bradley at RCA. 'From those demos came all the master sessions. The producers hired us based on those demos,' says Putnam. 'By 1970 I was doing about 600 record dates a year.' Those sessions included Bobby Goldsboro's 'Honey', Tony Joe White's >

< 'Polk Salad Annie', JJ Cale's 'Crazy Mama' and several Presley hits, as well as the Monument artists Orbison and Boots Randolph.

The Nashville Putnam came to in 1965 had few studios; he recalls only RCA's two rooms, Studios A (now Javalina Studios) and B (now a museum run by the Country Music Foundation), and the Quonset Hut, built by Owen Bradley and later sold to CBS Records, after which Bradley built his famous Barn studio, where he recorded classic records with Loretta Lynn and others. Fred Foster had Monument Studios, part of his record label, where he produced records for Roy Orbison.

Like his cohorts in Nashville's factorylike studio trenches, Putnam was approaching burn-out from all those sessions. But when Bob Dylan came to the city to record his influential *Nashville Skyline* album in 1969, it put Music City onto the larger map of the new mainstream pop music. Dylan changed folk music forever when he went electric at the 1965 Newport Folk Festival; following his lead, bands like the Byrds were suddenly looking to Nashville as a new resource for music away from the already jaded environs of LA.

And it was a veteran folkie and a brilliant and dissolute songwriter-each of whom had revolutionised their own milieu, that changed Putnam's career course from musician to producer. Putnam had played on several Joan Baez albums in Nashville, produced by her long-time recording mentor Maynard Solomon, who also owned her record label, Vanguard Records. But in 1970, Baez had become enamoured of composer Kris Kristofferson, who had stood Nashville's staid songwriting community on its ear only a few years earlier with songs like 'Me And Bobby McGhee', which blues-rocker Janis Joplin had turned into a radio anthem, and the brooding 'Sunday Morning Coming Down'. She chose Kristofferson to produce the record.

Meanwhile, Putnam and David Briggs had moved forward with an idea for a recording studio in Nashville that would let them indulge their fascination with technology, do their demos as wouldbe producers and perhaps make a few bucks in the process. Engineer Elliot Mazer, who worked on Linda Ronstadt's *Silk Purse* recording in Nashville, upped the ante by telling Putnam & Briggs he would bring projects to a leading-edge facility there.

They fitted Quadraphonic Studios —still located on Grand Street off Music Row—with a Quad-8 class-A, all-discrete desk with Jensen transformers and high-low shelving EQs and a 16-track Ampex MM1100 2-inch deck. Putnam had been talking with CBS Laboratories engineers in Connecticut about their work with the nascent quadraphonic format, and sensing a trend, he chose Quadraphonic as the studio's name.

We stuck a pair of JBL 4310 speakers in the back of the room and bang, we had quad,' laughs Putnam. The studio had quickly become a hangout for those disenfranchised by the Nashville oligarchy and for the swelling influx of young musicians and writers who were coming to Nashville in Dylan's wake. So it wasn't surprising when Kristofferson agreed to use Quad to make what would be Baez' Blessed Are album. It also wasn't surprising, at least in retrospect to Putnam, that Kristofferson, who was painfully shy in the studio, intimidated by the technology and the musicianship and who needed a belt to work up the nerve to bring his gravelly voice in front of a microphone even for demos, came to the first session tipsy and pleaded with Putnam, the bassist and arranger, to take over production chores, as well. The sessions went quickly, including the recording of a cover of The Band's 'The Night They Drove Old Dixie Down' which was Baez' first and only hit single.

This event caught the notice of Clive Davis, then president of Columbia Records in New York. He flew Putnam to Manhattan and feted him for making a record with a folkie and selling 1.5 million copies. 'He called me a genius,' says Putnam, still bemused by the meeting nearly 30 years later. 'I had never been called that before. So I said, "Mr Davis, it's my only record as a producer. I might have gotten lucky". He said you must know something, because she's made 10 records and none of them ever sold more than 100,000. Then he looks at me and says, like this was going to be the greatest honour a man could bestow upon me, "I want you to produce all the folkie artists on CBS Records". I thought to myself, I have died and gone to hell. This would be like conducting an orchestra made up of banjos. I had grown up in Alabama and I liked soul music. Clive said he had just signed Gamble & Huff out of Philadelphia to take care of that for him. Then Clive grabs a tape box and slides it across his desk to me. It was a demo of a guy named Dan Fogelberg.

Putnam produced Fogelberg's debut record, Home Free, released in 1973. The record, however, didn't live up to Davis' expectations and it wasn't promoted well. But there was hope. 'It was beginning to look like his career was over before it had started, but Dan called me from the road one day that year," says Putnam, 'He was playing in Jackson, Mississippi, and he was screaming into the phone telling me that 2,000 people had turned out to see him. Seems a local radio station had played the record and it was getting great response. So a while later, his manager Irving Azoff went to see Clive and asked Columbia to release him. Clive >



Australia Syncrotech Systems Design Pty. Ltd. Tel. (02) 98 79 08 00 • Fax (02) 98 79 08 99 Austria C. Grothusen OHG Tel. (0662) 4 33 68 80 • Fax (0662) 43 60 04

Belgium + Luxembourg A. Prévost S.A. Tel. (02) 2 16 80 25 • Fax (02) 2 16 70 64

Canada T.C. Electronics Canada Tel. (514) 457-4044 • Fax (514) 457-5524

Croatia cat audio d.o.o. Tel./Fax (01) 230-3962 • Fax (01) 601-632

Czech + Slovak Republic AUDIOSALE5 S.R.O Tel. (02) 2 32 60 03 + Fax (02) 2 32 58 88

Denmark Audio Visuel Centrum A/S Tel. (75 62) 45 77 • Fax 5 61) 46 99

Egypt Decibel Audio Equipment & Installations Tel. (304) 79 90 • Fax (304) 85 10

Finland Moderato Oy, Tel. (09) 3 40 40 77 • Fax (09) 3 40 40 82

France beyerdynamic france S.A. Tél. (01) 44.09.93.93 • Fax (01) 44.09.82.33

Great Britain beyerdynamic Ltd. Tel. (0 14 44) 258258 • Fax 🔯 14 44) 258444

Greece Bon Studio Tel. (01) 3 80 96 05 • Fax (01) 3 84 57 55 Hungary AUDIOSALES Hungary KFT Tel. (01) 214-9549 • Fax (01) 214-9549

Italy Audium S.R.L. Tel. (02) 27 30 42 42 • Fax (02) 27 30 90 18

Japan MTC Japan Ltd. Tel. (03) 5413-4611 • Fax (03) 5413-4619

**Korea** Young Nak **So** Ri Sa Tel. (02) S 14 45 67 • Fax (02) 5 14 01 93

**Mexico** Vari 5.A. Tel. (5) 6 04 69 46 • Fax (5) 6 04 16 14

New Zealand South Pacific Music Distrib. Tel. (09) 4 43 12 33 • Fax (09) 4 43 25 29

Netherlands Electric Sound B.V. Tel. (036) 5 36 65 55 • Fax (036) 5 36 87 42

**Norway** au**diot**ron Tel. (047) 22 87 15 50 • Fax (047) 22 38 41 28

Portugal Auvid Cientifico Tel. (01) 4767360 • Fax (01) 47543 73 Ruvina Tel. (02) 3394868 • Fax (02) 33948 79

PR China, Hong Kong Dath Chong Hong Ltd. Tel. (852) 28 08 61 11 • Fax (852) 28 73 39 11

Russia, MS MAX Tel. (095) 234-0006 • Fax (095) 249-8034

Saudi Arabia Jeddah 21495 Tel. (02) 6 69 12 52 • Fax (02) 6 60 08 50

South Africa EM5 Africa (Pty) Ltd. Tel. (011) 4 82 44 70 • Fax (011) 7 26 25 52

**Spain** Media-Sm S.L. Tel. (93) 4 26 65 00 • Fax (93) 4 24 73 37

Sweden KB Luthmanscandinavia Tel. (08) 6 40 42 42 • Fax (08) 6 40 73 35

Switzerland Go Wild AG Tel. (041) 7 20 05 20 • Fax (041) 7 20 05 25

**Turkey** ATE**MPO L**td. Tel. (312) 4 35 31 31 • Fax (312) 4 34 47 27

USA beyerdynamic Inc. Tel. (516) 293-3200 • Fax (516) 293-3288

for more information Tel. (01444) 258258 Burgess Hill, RH15 9TN e-mail: sales@beyerdynamic.co.uk

# Dynamic Rangeooo

What is Dynamic Range?

123dB

Dynamic range is the ratio of the size of the smallest signal that a system is capable of processing, to the largest. It is expressed in Decibels. A ratio of 123 dB is greater than 1,000,000,000,000 to 1!

#### So what's the big deal:

Real, breathy, o p e n sound – vocal clarity from a whisper to a scream. Precise detail in percussion and every nuance from the saxophone and trumpet. It means you can use all the dynamic range digital systems can handle with less dynamics processing.

> Get more for less with the new MCE 90 microphone



Start of the se


beyerdynamic... Fidelity in Audio.™

MCE 90

M Co ,

-124

for more information Tel. (01444) 258258 Burgess Hill, RH15 9TN e-mail: sales@beyerdynamic.co.uk



< when we recorded the score, with large portions of the film still being in temporary form due to visuals; primarily optical effects not yet finalised and computer effects not yet manufactured. Given the structure of some sequences in the picture we were relying on those final form opticals, and so what we did was score to a picture that was an approximation and then the music editor, Ken Wannberg, was assigned the task of aligning the existing music to the new picture. What you hear in the picture is a manufactured track from material that was meant to be there, but in adjusted synchronisation with the new picture, whereas what you hear on the CD is more of a compilation of the original material that was recorded for those sequences and in some cases cut down due to time constraints.

In terms of the Foley, there was a similarly rational approach. After all, having worked on the project for so long and ensured that there was a comprehensive temp mix, Ben Burtt had a fairly good idea as to where the music would be and what could possibly be heard over it.

'We would say things like "Don't worry about this. You'll never hear the footsteps",' Tom Bellfort recalls. 'However, Foley also contributed to some wonderful effects, and so they did a really terrific job.'

'We did everything that moved,' asserts Dennie Thorpe, who, along with Jana Vance, was one of the Foley artists on the film. 'You see, even if we're only going to use Foley in conjunction with sound effects or production effects, we



have to be there when all of the production sound gets stripped out for the foreign versions.<sup>2</sup>

Thorpe and Vance divided the main characters between them; the former taking care of footsteps and so forth for Anakin Skywalker, Queen Amidala and Obi-Wan Kenobi, while the latter did the same for Jar Jar Binks, Qui-Gon Jinn and Darth Maul.

'With whatever we do, we always want to convey that there's a reason for us to make a specific sound,' says Thorpe. 'Obviously the actors are telling the story and there are certainly production effects and other sounds cutting in and out, but we're all working together to create a sort of translation of what you're seeing into sound. For our part we had to deal with plenty of wet, gushy sounds, metallic sounds, zingy sounds.

'For instance, there's kind of a cute scene between Jar Jar and another character named Sebulba that takes place in a marketplace—Jar Jar sees all of this food, he gets hungry and wants to take something, and in sort of slapstick fash-

ion there's this iron grille that the food is hanging off. There's very little happening except for the characters' voices and what they're doing, and so we were happy to be assigned the squeaks of the iron grille, as well as other effects such as Jar Jar's tongue zinging out to grab a piece of food, the food

then flying through the air and splashing Sebulba as chaos ensues. To that end I was crunching food, mashing my hand inside a cut orange for the sloshing sounds, and flicking a metal Slinky inside a box for some of the more zingy sounds. Added to that were the footsteps and all of the other background stuff that we put in, helping to make the whole scene come to life.

'By that time we'd already gone out shopping and acquired all of our props, because on this film we weren't completely set up in the studio for everything. We looked at the film with Ben and with our sound editors and Foley editors, and then Jana and I went out shopping to various junk stores and recycling places for all of the materials that we wanted. Then, in terms of the recording, our top mic was a Neumann U87, and we used that in conjunction with a PZM and a room mic, and Tony Eckert mixed those three so that we could get perspective on our sound. That's something we really like to do in Foley. We don't want it to sound like it's in your face all of the time, and so as the characters walk through the hangars and the palaces and the courtyards their footsteps sound different on

every surface.

'That worked very well for us, a large part of the solution being the EQ that Tony came up with. Then, when the characters were shot up or blown apart, we'd use various old vacuum cleaners, jacks, drills and heavy pieces of iron, so that each head and arm and leg and hand and maybe torso had a sound of its own. Added to that were the sounds of the characters touching themselves or each other, and being that a lot of them are not people we would use pineapples or coconuts or even cantalopes for their skin surfaces.'

Dennie Thorpe also did Foley work on *Return of the Jedi* back in 1983, a film in which C-3PO had a somewhat more complete appearance than the skin-less, work-in-progress look that he boasts in *The Phantom Menace*.

'He had a whole different set of sounds in Jedi,' says Thorpe. 'For this movie we just ended up using a large stainless steel salad bowl with wires, whereas in *Jedi*—where you couldn't see inside of him—we manipulated ice trays along with some other aluminium,



metallic sounds. There again, in both films his feet are complete, and so for those I used these really old-fashioned, 18-inch-long kid's skis that sound sort of like flippers when you put them on and walk on the various surfaces.

'Foley can be a bit mysterious when you're sitting up in the control room because you don't know what we're using, but then when people come down onto the Foley stage and see us work it appears as if all we're doing is playing all day. They really like that, while at our end we're sometimes wondering if our stuff is going to cutthrough. However, the sound effects department always leaves room for Foley—we've worked with those people for quite a while now and they know what kind of things they can leave to us.'

'We knew right from the beginning is what effects could do and what Foley is could do,' adds Tom Bellfort, 'and so the tracks themselves were not as typically dense as on other movies. You know, what happens frequently is that everybody duplicates everybody else's work and then you throw it out, but that rarely happened on this project.'

Another departure from tradition was the uniform use of Pro Tools at > #


July 1999 Studio Sound

# SADJE DIGITAL AUDIO 24-96

**8 to 32 inputs and outputs 30 to 90 simultaneous replay tracks** up to 192kHz 24bit audio full surround sound mixing & editing Macintosh® disk support - AIFF SD **DVD** compatible real time architecture professional plug-ins segment based automation moving facler mixing direct exchange with Lightworks/Genex/BWF 4 9-pin machine controller ports region editing project management background autoconform/recording/archiving Exabyte backup 50 levels of undo sample accurate waveform display/editing integrated random access video reak mount system hardware control intenface all threeode formats supported

Studio Audio & Video Ltd The Old School Stretham, Ely Cambs, UK CB6 3LD Tel: +44 (0)1353 648 888 Fax: +44 (0)1353 648 867 www.sadie.com

Precision Digital Performance



Skywalker. Normally the dialogue people work on Studio Frames while the effects department uses Pro Tools, but this time around it seemed logical for everyone to be on the same platform while elsewhere Avids came into play.

'That meant I was able to transfer files back and forth very easily up to the main house over the network here at the Ranch,' says Matt Wood, who assisted both Tom Bellfort and Ben Burtt in terms of the sound editing. 'George would work on an effects scene for something like the space battle, and we'd take those tracks and we could cut something together quite quickly. We'd even do it Dolby encoded with surround information and send it back over the net, so that they could play it off their Avid right into a theatre up there at the main house and get a good idea as to where we were going.

'In terms of the ADR recording I was really interested in doing something different. The new Apple Mac Powerbook G3 had come out, and I thought it would be a good test to see if I could take some of the stuff that I had been doing in the studio with the Pro Tools and try to apply it to a portable-type system. I therefore built a portable ADR recorder; it's got a preamp, an A-D, a mixer and video distribution with streamers, and I had all of the information that Tom spotted in the computer. so I was able to effectively be a recordist. I could go into a quiet room anywhere and record, and when we worked at places like Mag Masters in London and the studio in the Bahamas I had a complete backup in case it failed. With that setup, the second we had completed some ADR I could take that information, back it up to CD and I could also send it back home over the Internet so that they could be cutting it immedi-



The Foley-stage team rattle their wares

ately. Towards the end, when we were still looping in the middle of print mastering, that was a necessity.'

In addition to helping assemble the music editing system, Matt Wood was in factalso responsible for recording some of the raw sound effects for the film. These largely consisted of those used for the pod race, entailing capturing the sound of cars going around a race track, while the overwhelming majority of both new and classic effects came from Ben Burtt's vast library of sounds.

'A lot of it is on <sup>1</sup>/<sub>4</sub>-inch tape,' says Wood, 'so we actually went straight from that format through an Apogee A–D convertor and into our system, enabling us to get the purest sound out of the source tapes. We ended up with 1,500 newly recorded sounds for the film, and, unlike most sound designers who will just give you a list of raw sounds, Ben cut them into the film as we went along and was able to distribute cut sessions to the editors. From an editing standpoint that was a great template.

The pod race is one of the main scenes in the movie and Ben worked really hard on it for a long period of time. It's not music-driven, it's all visual effects,

and George wanted a different sound to represent each pod. We had to get quite creative there and editorially it features a lot of quick cutting, so it was hard to really get a sense of the slow-mediumfast approach in a shot that lasts two seconds. It was challenging, but throughout the project we

had a good idea of what was coming in terms of visual effects. Ben also worked in the animatics department and they puttogether a virtual storyboard—a lowres video representation of what ILM was going to produce for each shot —and it was great to have that temp version to work with early on, transfer our efforts to his Avid so that he could listen to them in a theatre, and then get his feedback.'

Among the aforementioned 1,500 newly recorded sounds were recognisable oldies such as the light sabres and lasers, which often amounted to the original elements being tweaked to meet with present-day demands—sample the new double-edged light sabre.

'We used a lot of tools for processing,' says Wood. 'One of them was the Symbolic Sound Kyma, which is basically a giant DSP device that has the software control to do anything. In addition to that Ben also has a Synclavier which he used a lot, and then there was a vast array of plug-ins on Pro Tools.'

At the same time, the comprehensive use of Pro Tools at the Ranch also

proved to be advantageous when, at the last minute, Tom Bellfort was able to help cut some of the Foley and dialogue without even a hitch.

'It was really smooth sailing all of the way,' he says. 'George knew exactly what he wanted. He would sit through the mix and give us his notes, go to his editing suite and do some of the fine cutting, and then we would have playback. It couldn't have been more straightforward. The lack of stress was exceptional, and I cannot think of too many films that I've worked on that have been like this. It was a really sweet job and there are few of those around.'

After each big effects session on the Pro Tools the results would be divided into premixes for Gary Rydstrom, who would then solo up to 24 outputs per premix on the Neve Capricorn and go to an MMR-8 24-bit digital drive.

'The main challenge on this project was to live up to what people heard before on these movies as well as to their expectations for the new movie,' he says. 'That's why Ben Burtt's contribution was indispensable. He knows the sound universe of these films well. He knows how we should deal with



the laser swords and space ships, and so on, and he really kept an eye on how we did things so that they were consistent with what was done before. I would then try to go just a little wilder, making the laser sword fight one step up from the previous movies by spinning the sound into the surround and over the audience's head, and doing all sorts of fancy tricks that would place viewers more within the action.'

The result is an interesting blend of the cosily recognisable with the subtly new, highlighting the sonic advances that have taken place since the Jedi last appeared on-screen back in 1983.

'Just having digital editing and digital mixing is so revolutionary,' says Rydstrom. 'Finally we can control where things are panned and how we blend them together. It's quite striking. Our use of spacial playback in the theatres is much easier and much better these days, and in that vein we had one more surround channel that we could use for this film. I had three surround channels and three front channels, and it was really nice to take advantage of that.'

July 1999 Studio Sound

# EVE OF THE STORM

# calm control at the centre

Work like lightning with SoundStation STORM - DAR's latest flash of digital audio innovation. Maintain absolute calm with the most demanding workload, and stay in full control.

**STORM** strikes at the heart of audio production and post-production – thanks to its radical core design. Providing the ultimate networking resource for rapid, creative audio manipulation - recording, editing or mixing. A single operational environment, delivering consistent performance across the widest range of storage media and file formats. Flexible power within a cost-conscious platform.

Handling over 10,000 segments per project, and storing over 1000 projects on each machine. Offering 32 tracks in standard configuration, with full cross-fades, and scalable up to 128 internal tracks. With selectable viewing of waveforms, fades,

crossfades, marks vertical track zoom and more. 16- and 24-bit 192kHz capable – with DAR's 100Mbit **D**-*net* network port as standard.

Edit and manipulate by simply touching a sound on the high-resolution full-colour\_ STORM TouchScreen Controller. Alternative options to suit every working practice



 the STORM Compact Controller for use with a conventional monitor screen, and the automated Mixing Fader Surface. Systems can be supplied in a choice of colours and customised finishes from the striking to the calm.

DAR's SoundStation STORM - one of the fastest and most cost-effective ways of achieving the highest standards.



A Harman International Company

Digital Audio Research Limited, 2 Silverglade Business Park, Leatherhead Road, Chessington, Surrey KT9 2QL, United Kingdom Telephone: +44 (0)1372 742848 Facsimile: +44 (0)1372 743532 Email: mail@dar.uk.com Web: http://www.dar.uk.com



#### With some 60 years experience in the console business between them, Sony's **John East** and **Antony David** chart the development of the mixing desk

N THE EARLY DAYS of recording, a microphone amplifier would be connected to a gain control and the output fed directly to a cutting lathe. The only other control on the console was the switch for the red light to cue the musicians. Some might say that it has been downhill all the way since then.

If so, the rot started when equalising amplifiers were introduced to straighten out the nonlinearities in microphone frequency response, the object being to produce as flat a response as possible. Only men in white coats were allowed to use the  $\pm 3$ dB available to make the sound more true to the original. Things got worse when multitrack technology allowed music to be recorded sequentially. Soloists got a second, third or fourth chance to get it right or-when digital tape machines arrived-to be dropped in a demi-semi-quaver before that tricky line in the second half of the chorus, and later-with pitch shiftersjust to get the words in the right order, and later still just to utter to right syllables in any order into a sampler.

Initially, mixing consoles were designed by the organisations that used them. This continued for longer in some industries than others-National Radio stations, for example, continued to build their own until recently. The BBC started with Type A consoles in the late thirties; these had discrete mic amps and standard configurations of modules in an external rack with a one piece control panel and were used for recording talk shows and drama. These were replaced in the fifties by the Type B, still using valves, still modular but introducing features such as SLS (Studio Loudspeaker) muting with mic open + channel fader up + group fader up +main fader up and clean feeds (n - 1 outputs for cueing external contributors). It was not until the seventies that

the BBC started buying consoles from manufacturers based on the GP specification. Neve, Audix and Calrec built a series of consoles based around these specifications for different applications. Then in 1979 the first, albeit modified, in-line console, an SSL 4000E was installed in BBC Manchester Studio 7 then rolled out into all major studios and trucks. This was probably the first time an up-is-louder fader was introduced and it caused a lot of consternation. To this day some consoles at the BBC still operate in the traditional down-islouder mode. TV broadcasters embraced multitrack

TV broadcasters embraced multitrack recording for production and postproduction. This enabled them to improve soundtracks after the event and reduced pressure on the expensive shooting phase of production. Mixers were adapted from music multitrack consoles and TV production consoles had multitrack routeing and monitoring added.

The film community also developed a methodology that differed from music production. With relatively large budgets and a seemingly endless supply of mag dubbers, film dubbing studios were working with larger numbers of sources from an earlier date but had different routing requirements. The split of sources into dialogue, music and effects gave rise to a different mixing approach which in Hollywood culminated with the 3-man monster-effectively three consoles connected more physically than electronically and designed to rationalise sources by way of premixes. Uniquely, film studios worked in reverse as well as forwards (a function of the way film transports were used for audio). Companies such as Quad Eight-Westrex and later Harrison dominated.

Film sound was originally mono but the arrival in the mid-seventies of Dolby Stereo necessitated the expansion to four buses of the console outputs. Mixes were finalised in all the different release formats and required not just the complete mix but also submixes of Music & FX (M&Es) and Dialogue so that other language versions could be readily prepared without the need to remix the entire soundtrack. This introduced further complexity into the monitoring system, as mixing had to be done in the context of existing premixes. To handle this, large integrated monitor matrices were introduced which benefited later when resettability was added, pioneered in this instance by Harrison.

Film formats developed further with the arrival more recently of Dolby SR.D (5.1), DTS (5.1) and Sony's SDDS (7.1) which incorporated variously a subbass channel, stereo surround and Inner Left, Inner Right. These formats further complicated the design of consoles which required great flexibility in signal routing to enable the engineers to create mixes in all the release formats.

TV stations started to transmit Dolby Stereo encoded mixes, which are broadly compatible with conventional 2-channel stereo. As consumers started to buy decoders for home use, TV production companies, waking up to the opportunity, made their more prestigious productions in Dolby Stereo and more recently in 5.1, adopted as the standard for DTV. As a consequence TV production consoles now increasingly feature surround sound capability.

The Music Recording Industry dabbled with surround sound in the early seventies with the Quad, OS and SO -all 4-channel formats designed to be encoded onto vinyl records. Although none were ultimately successful, console designers left in the rear buses which were put to a variety of uses. Unfortunately panning circuits for these LF, RF, LB, RB formats do not readily adapt to the LCRS of Dolby Stereo which meant that multitrack music consoles from the seventies and eighties were not suitable for film-type work. This, and the differences in routing requirements, kept the designs of consoles for film and music recording quite distinct. More recently, designs are becoming more similar mirroring the convergence of the industries, with recording studios doing more sound for picture work, and movies increasingly dependent on TV and VHS distribution.

Consoles have been reputed for a variety of attributes—ergonomics, automation, technical performance, reliability, price-features ratio and pedigree but perhaps the most important and least quantifiable is sound quality. The quality of the entire signal chain involves a plethora of interrelated issues: mic amp performance, headroom, crosstalk, phase linearity, slew rates, intermodulation, distortion, output symmetry, frequency response and so on but one element of the console often dominated the sound quality issue —the equaliser. Nowadays the unique sounds of different EQs are reasonably well understood but names like API, Focusrite and Neve and the sonic magic they stood for, had a big influence on perceptions of the consoles with which they were associated. Dynamics processors also played a role in defining the sound of a console—SSL's noise gates and Quad Compressor for example.

Digital signal processing had a profound impact on mixing consoles. First came delay lines and digital reverbs as external devices, then large-scale digital consoles - not without false starts. Most public perhaps was Neve's DSP built in collaboration with the BBC (1981-1983), from whence stemmed the immortal words to the impatient wouldbe recipients 'It's just a matter of a few lines of code'. A spin-off from a US military project saw AT&T's powerful DISQ, adapted as the processor connected to existing control surfaces which had recall interfaces. While neither of these projects was commercially successful, both showed that it could be done. Prior to both these, EMI had developed an in-house digital console by 1980. Eventually digital consoles came of age with AMS Neve's Capricorn and later Sony's OXF-R3 'Oxford' console.

By the end of the eighties a number of workstations based on proprietary technology appeared like AMS' AudioFile and DAR's SoundStation. Small digital consoles were designed to work with these (AMS Logic 1) but the rules were changed forever when Yamaha entered the market with 02D and later 03R. Priced at or below their analogue equivalents, these consoles brought digital technology into the mainstream.

For postproduction came integrated console workstations such as Lexicon's Opus in 1988 and SSL's Scenaria in 1992, which included a digital video scratchtrack. Integration of the mixing console with an external routing matrix has been another recent introduction. Stagetec's Nexus router, for example, works on a TDM (Time Division Multiplex) bus and can interface with the Cantus console. Systems like this facilitate network operation—another trend for the future.

When we look back from 2009 what changes are we likely to see? The postproduction workstation model suggests that full integration of storage and mixing functions will be extended to music recording consoles. We can expect more platforms (including perhaps Windows 2000) which can support applications from a variety of suppliers and more screen driven user interfaces where the challenge will be to get the connection between the necessary hard controls and the screen more intuitive and direct. The move towards higher bandwidths will settle at some level but another parameter will emerge as being

Studio Sound July 1999

a key issue in sound quality. In short, the strange mix of technology, music and black art which has characterised the last 50 years looks set to continue in the same vein.


n the beginning everything was mono. Things were simple and mixing consoles had a small number of inputs and a single output. Consoles were physically small, so it was easy to reach any control. Stereo brought the requirement for twin outputs and later a pan control (typically a multiposition switch) to enable allocation to the left and right outputs. It was not long before the stereo recorders were adapted to record individual elements, not necessarily at the same time, on the two tracks and multitrack tape recording was born.


As the number of tracks grew, consoles got bigger to accommodate the increasing number of inputs and monitor channels. When 16-track recorders were introduced in the late-sixties console control surfaces moved towards having an input section on one side and a tape monitor section on the other.

As 24-track machines became available, this configuration became more unwieldy. Consoles were getting wider than could easily be reached from a central position and the distance between the input channel and monitor channel was a major inconvenience. Enter the in-line concept pioneered by MCI and Harrison in the mid-seventies, where monitor path and input channel sharing the same number were located in the same channel strip and could share resources such as filters or aux sends. This relatively complex idea took a bit of getting used to but reduced the width of the console to manageable proportions, made recording, especially overdubbing, much easier and began to offer some new and creatively useful possibilities. As a consequence channel strips became longer and knobswitch density increased.

Then along came SSL and refined the idea incorporating a dynamics section in every channel and putting a TV monitor for the automation system in the centre of the console. A corollary of this was that master sections grew larger to accommodate the display and keyboard. After two early iterations, the Aseries and B-series, SSL's 4000 E-series became the new industry standard. 'No one will ever buy a mixing console with a TV in it', one famous producer was heard to say at the AES show in 1979—we don't know what happened to him.

During the eighties the size of consoles continued to increase as two 24-tracks were synchronised and 32-then 48-track recorders were introduced. Consoles purchased by high-end studios during this decade increased by an average 3-4 channel strips per year. By the earlynineties in-line consoles with 80 channels or more—and getting on for >





< 5m wide—were not uncommon.

The widespread use of in-line design and the not dissimilar Neve V Series consoles created a de facto standard which spawned a generation of freelance recording engineers who could readily move between studios. In the case of SSL studios this was enhanced by the ability to transport mix and setup data on floppy disc. However, size had once again become an issue, partly of ergonomics, partly of cost and digital control offered a way to reduce both with the added benefit of resettability. Early pioneers of the analogue assignable console include Trident (Di-An) and Harrison (Series 10) but the Euphonix models, starting with the Crescendo, were perhaps the first to sell in any meaningful quantity and really succeeded in shrinking the control surface.

An obstacle to the acceptance of assignable control surfaces, particularly for those not very computer literate, has been the ease (real or perceived) with which engineers can use such systems. Interestingly, computer-based systems which have received good acceptance in the lower end of the market and have a serial control system (the mouse) are now adding increasingly comprehensive control surfaces. At the high end, control surfaces such as Sony's Oxford have balanced assignability with a short learning curve. ARLY MIXING CONSOLES were built with valves: apart from the obvious difficulties with heat, power, reliability and size, engineers and producers used to bemoan the 'roundness' and 'softness' of the sound they produced and wished for something with a bit more edge. They got it—the transistor, which gave designers a lot more scope for designing processors and made practical devices like noise gates and parametric EQs which were very difficult to implement with valves.

The 5534 integrated circuit which first appeared in the mid seventies was deemed sufficient both to make a mic amp and drive a  $600\Omega$  load; because of this it became a universal building block, reducing cost and perhaps most importantly, size. It was widely adopted and enabled more complex signal paths to be constructed within a channel strip creating more flexibility and creative possibility.

At around the same time VCAs were incorporated into designs as the controllable variable gain element of automation systems. Unfortunately early VCAs were a serious weak point in the signal chain because of their noise and distortion performance. This led to the introduction of motorised moving faders which, despite the mechanical challenges, put the audio through a conventional conductive plastic track.



### FCS-966 Constant Q Graphic Equaliser

Also in the Opal Series PR-422 Dual Compressor, De-Esser PR-522 Advanced Dual Noise Gate

#### 500 9.462. / 100 9.5546

DPR-944 2+2 Parametric Compressor/ Gaze

# So, what's different about this low-cost graphic EQ?...



*Centre-detent filter bypass for maximum performance?*  Custom finger-fi knobs?



±15dB of gain on every fader? While developments in analogue technology have plateaued, developments in digital signal processing are accelerating with annual quantum improvements in processor speed, storage capacity and transmission bandwidth. This suggests that the costperformance ratio for digital systems will continue to improve.

Improvements in A–D/D–A performance have now made digital systems capable of out-performing complex analogue chains. Once safely in the digital domain, properly implemented digital processors can preserve sound quality whereas in analogue systems crosstalk, noise and distortion are a constant concern. The enormous flexibility of digital mixing consoles and the potential to keep improving them with software updates clearly indicates where the future lies.


The challenge now focuses on software development: high level tools which enable skilled audio designers to accomplish their craft in the digital domain will be valuable in producing innovative devices and processes. The integration of applications from many sources will present challenges which may largely be solved by Apple. Microsoft and their successors.


Analogue electronics and the 'valve sound' in particular have provided a wealth of wonderful sounding devices whose value will only increase as time goes on. Sampling and emulation techniques will ultimately be able to accurately reproduce these sounds but the originals will undoubtedly become collectors' items.

HE MULTITRACK mixing session of the early seventies typically involved the engineer refining and rehearsing the mix, often in sections, until he ran out of hands and asked the assistant for help, then the producer, then the bass player and so on (excluding the vocalist for obvious reasons). The mix was finished with a series of edits on the <sup>1</sup>/<sub>2</sub>-inch (or <sup>1</sup>/<sub>4</sub>-inch) as the better elements from various attempts were combined.

The first VCA automation systems from companies like Automated Processes (API) appeared around 1973 and recorded multiplexed fader and switch automation data onto a spare track of the multitrack. Updates required the use of another track—the levels of undo being defined by how many tracks were available. Delays inherent in this process meant that after even two or three passes cuts were already becoming noticeably late.

Enter linear time code which migrated from videotape and allowed a solid relationship to be created between synchronising devices, including automation systems, and the audio on the tape by striping code >





#### ... It comes from BSS Audio

**BSS Audio USA** 

#### **BSS** Audio

A Division of Harman International Industries Ltd. Linkside House, Summit Road, Potters Bar, Herts, England EN6 3IB England Tel: +44 (0)1707 660667 Fax: +44 (0)1707 660755 e-mail: info@bss.co.uk


World Wide Web: www.bss.co.uk

Harman Pro North America, Inc, 1449 Donelson Pike, Nashville, TN 37217 USA Telephone: +1 (615) 360 0277 Fax: +1 (615) 360 0480 You know that the BSS Audio name means probably the ultimate in audio performance, so when it appears on a graphic EQ with all these features at such an affordable price, the choice, like the sound, becomes crystal clear.

Call us to get more information on your next graphic EQ



A Harman International Company



< on one track of the tape usually with a blank guard track to prevent crosstalk. With this reference, data could be stored in the computer and updated ad infinitum. Time code also made the synchronisation of multitracks a possibility which contributed to the use of greater number of tracks and the consequent need for more channels in the console.

The moving fader which came a little later (Necam and GML) overcame the concerns for sound quality caused by the noise and distortion performance of VCAs and started a long-running debate on the relative advantages of one approach against the other. VCA systems offered trim updates which refined existing fader moves while moving fader systems provided the reassurance of a visual indication of the 'real' position of the fader. Hybrid systems like SSL's Ultimation which used both moving faders and VCAs were able to provide the best of both worlds but showed that moving faders had eventually won the argument.


Integrated machine control was a valuable by-product of automation and was extended to include track arming and offset storage largely eliminating the need to have the multitrack remote next to the console and making the engineer's life easier.


Automation of other variable controls such as aux sends and EQ was also

added by some but the cost and complexity prohibited widespread use until the advent of assignable control surfaces. A popular solution to this was Total Recall, SSL's system for storing switch and knob position for subsequent display and manual matching via a colour screen. This enabled large consoles to be reset in a few tens of minutes and encouraged more efficient use of studio time and portability of projects to similarly equipped studios.

Next came digitally-controlled systems, both analogue and digital. Assignable controls which are not motorised required another method of displaying position or status: with fewer controls to accommodate, more real estate could be devoted to such displays and it became practicable to automate every useful function of the console including routing. This has opened up a new set of creative possibilities.

The Holy Grail of automation systems is complete dynamic automation of all useful controls and reset of all the interconnections and outboard gear involved in a session so that previous conditions can be exactly recreated. MIDI interfacing offers a way to achieve part of the external objective but the continuing use of venerable analogue devices means that this utopia will not be created. Perhaps this is a good thing—one moment can never be repeated.





July 1999 Studio Sound



At Amek we understand that all production facilities are nct alike.

And that every Engineer has his or her own style of creating. It is this belief that is the foundation for the Amek DMS Digital Mixing System.

In hardware, the DMS control surface is a user-configurable, small footprint console for facilities that, until now, could not support large-formet and expensive console topography.

In software, the DMS core allows console configuration on-the-fly, saving valuable creative downtime lost to reformatting. Multiple TFT screens can be placed at the discretion of the Mixer, not the Manufacturer.

Amek's unique STARGate<sup>™</sup> is a command system which provides transparent control of most Digital Audio Wcrkstations. W∋ don't lock you into our format, we work within yours. Call us at Amek, audition a DMS, and ∋xperience the power of being original.









< protocol, which it calls EASI (Enhanced Audio Streaming Interface). On a page on the Emagic web-site headed 'The true motivation for Emagic's engineers to develop EASI', Markus Fritze, chief developer for new technology integration at Emagic, does not pull any punches: 'Last year we thought that ASIO would be the natural choice to support new audio hardware, mainly because there were a number of drivers available. While we were implementing our ASIO host I soon ran into problems: the documentation is poor and the host side is almost undocumented. We had to do lots of trial and error experiments to get the ASIO drivers to work. In my opinion the architecture of this interface is too simple to be able to support the newest audio hardware with input monitoring, hardware mixers, etc. I think that Emagicas an innovative company-can't afford



to rely on this proprietary interface and just wait and hope for improvements from Steinberg which again may or may not be documented.<sup>1</sup>

Felix Bertram, group executive for hardware and engines, adds: 'We do not have a not-invented-here mentality at Emagic, we are just striving for a better solution. We want to share the EASI technology with the music industry to establish EASI as an open, alive and widely accepted cross-platform standard.'

To this end, Emagic is making EASI public (no Non Disclosure Agreements here), and has placed a preliminary EASI description up on its web-site as a PDF file 'to underline our honest intention in creating a technical solution that will be beneficial to everyone', with the addi-tional comment 'No politics, no hidden agendas, just straightfoward technical improvement.' Indeed, it seems that the company can not be faulted on either its honesty nor its honest intentions, but this is a story that has yet to unfold. Ultimately, what matters to users is that they get a system that works robustly and, hopefully, flexibly, but also that they do not get thrown into a dark age of format incompatibility and confusion. Today, Emagic's reach extends world wide. The company, that founded the Grass Valley, California-based Emagic Inc in 1994 to better serve the Americas and Pacific Rim territories, now sells into 44 countries, ranging from Iceland to



New Zealand, Hong Kong to Saudi Arabia, via its international distribution network, and employs more than 60 people. In recognition of the importance of the constant work to improve existing technologies and develop new, superior ones, Emagic places R&D at the centre of its business activities, with a third of its employees being engineers. The ASIO-EASI saga described earlier illustrates this orientation in action. Indeed, the pursuit of technical excellence comes across as being at the core of Emagic's philosophy. It is a pursuit that has stood the company in good stead as the power, functionality and flexibility of computer-based sequencing software has increased phenomenally over the past decade. What Emagic do next will be interesting to see-in particular what they do with the BeOS platform's multimedia, multiprocessing powerbut the same attention to technical excellence will be at the heart and soul of it.



# mapantz

# Professional



"The combination of professional features and easy to use remote interface makes the CDR640 unbeatable."

Graeme Clark (Producer/Bass Guitar) WET WET WET

Ma'antz Professional Kingsbridge House Padbury Oaks 575-583 Bath Road Longrord Middlesex U37 0EH United Kingdom Telephone: -44 1753 686080 Fax: +44 1753 686020 Internet: www.marantz.com


TUBE-TECH

#### Reader Response No. 057

#### **Distribution Contribution Production**



The Distributed Studio Network DSN Real time linear audio via ATM





Lawo Gerätebau GmbH, Am Oberwald 8, D-76437 Rastatt, Tel. +49(0) 7222/1002-0, www.lawo.de

The changing requirements of British independent news broadcasting has seen ITN busy re-equipping its established HQ. Kevin Hilton seeks out the truth

ELEVISION NEWS can no longer exist in a rarefied atmosphere it is programming much like anything else and so has to attract and keep viewers. Ratings are all and news providers have known this for a long time. As much as the likes of Walter Cronkite and Richard Dimbleby are held as examples of a different style and a different age, their reassuring presence still brought in the viewers. Times have changed; it is now brasher and more infotainment-based. Which is why American newscasters have become notorious for the bubble-headed bleach -blonde approach and UK television this year has seen a major shake-up of BBC and commercial news coverage

The news organisations of both countries have shuffled around their presenters and reporters and introduced new graphics. In an even bolder move, the mainstream commercial network, ITV, has replaced the flagship *News at Ten* programme with a 6.30 bulletin and an update at 11, leaving the rest of the evening clear for uninterrupted movies and dramas. The news programmes for Channel 4, the cultural, minority interest commercial station, and Channel 5, the most down-market commercial service, have also been repackaged, a tough job given that one organisation, Independent Television News (ITN), provides programming for C4 and C5, as well as ITV. As much new broadcast technology has initially been aimed at the news market, digital is a big part of the changes, particularly at C4, but this is understandable as the whole of ITN is in the midst of a major upgrade at its headquarters beneath the glass atrium in Grays Inn Road, which runs between the London districts of Holborn and Kings Cross.

ITN was founded in 1955 by the various ITV regional companies, operating as a wholly owned subsidiary with a remit to provide national and international news. At the time, BBC News shunned fancy visuals on the grounds that it would detract from the integrity of the coverage; ITN was given the brief to 'combine the verve of Fleet Street with the authority of the BBC'. It did this by importing many of the presentation stylings of American TV-most famously the 'double-header' approach, where two presenters anchor the programme-and picking up on the growing use of modern technology. fighting the BBC to be first with satellite links. ITN also succumbed to the lure of personality, hiring such flamboyant figures as Robin Day (a notoriously aggressive, bow-tie-sporting political interviewer, who later became a BBC mainstay) and the idiosyncratic, toupee-wearing Reginald Bosanquet, who became an unlikely sex symbol of the 1970s.

Channel 4 has used ITN for its news coverage since it went on air in November 1982. The UK's fourth terrestrial service (behind BBC1, ITV and BBC2) had been the cause of much debate before it was finally brought to air. Channel 4's remit was clear: to serve minority interests and encourage innovation. This it has done for broadcasting and the cinema, becoming a cofunder of many successful British and Irish movies through its Film on Four seasons (which it has now developed into a new digital channel. FilmFour). Alongside eclectic domestic fare, C4 has built up a reputation for importing much of the best US TV, such as ER, Friends and Cheers. It has also been fearless with regard to sex, violence and bad language, angering the moral majority of Middle England to the extent that a now ex-chief executive of the channel was dubbed the 'pornographer-in-chief'

To fit into this mix, ITN tailored its coverage, producing bulletins that give analysis and in-depth coverage of major (and sometimes not so major) stories. Until this year, *Channel 4 News*, which consists of short bulletins during the >

< day and a half-hour early evening programme Monday to Saturday, had to share a studio with *News at Ten*. With the contract to provide news for C4 up for renewal at the end of last year, ITN agreed to build a dedicated, integrated digital facility, with a new control room and studio, that went on air during January this year.

Having its own purpose-built studio is a key part of the new image of C4 News. The studio, which was previously the ITN kitchen, has full-length windows that look onto the atrium in the middle and into the newsroom to the viewer's left, the technical areas to the right. In keeping with the modern approach to current affairs, there is no intrusive desk for the presenter to hide behind; the main anchor, Jon Snow (who is as well known for his selection of vibrantly coloured ties as he is for his dogged interviewing style), usually stands in front of a video wall to introduce the main stories. Copresenters sit alongside a designer coffee table bearing a laptop computer. Sneakily, the studio is made to look much bigger than it is through the clever use of camera angles and deep perspective.

All this has modernised and sharpened up the programmes without detracting from the serious nature of the approach. Martin Swain, ITN's production standards manager, who selected the technical equipment and worked

with installation manager Kevin Morrison to oversee the project, says it was time for an update because the previous look was 'getting long in the tooth'. The decision to build a new studio means that C4 News now has full access to a facility; previously there were occasions when it could not always get the time it needed.

The studio has been built using our extensive knowledge of live television news,' Swain says. 'Our aim is to produce bespoke, polished programmes using relatively few operators. But this depends on the kind of programme -if it is a 2-minute summary, then obviously we do not need a large crew. This is why the studio had to be as flexible as possible, so that it could be operated by fewer people if necessary."

This flexibility extends to having broadly similar, if not the same, equipment in all the complex' studios and control areas, making it easier to bring in freelance crew. 'Technology has moved together more,' says Swain, 'and what we've tried to do is build a core. centralised ITN. Stories come into that central system and are then out-putted along various "arms" to the different departments, where they are presented in the character of the specific programme. C4 quite liked what we did for C5 la fast-paced bulletin with a presenter perched on a desk or walking around the studio, while journalists

work in the background], but wanted a different version. At one time we just used to produce one product, but now we have to be flexible and supply what the customer wants."


The first criterion that had to be satisfied was to establish a digital infrastructure for video and audio. All new TV facilities are being built with digital video capability, but it is not so commonplace for audio; many studios are sticking with analogue for live production work, arguing that digital mixing consoles are too expensive, unreliable, do not have the necessary headroom and cannot be used in the same way as the old technology. Swain agrees that television is still on the cusp of analogue and digital sound, which led to serious consideration.

'Initially we couldn't decide whether to stay analogue or go digital,' he explains. There is no sound desk that can handle serial digital video, which would have meant we would have had to strip out the audio. In weighing up analogue and digital, we looked at the costs and flexibility of the two. We decided that it would be nice to go digital, but that there was a cost premium, so we then weighed up the costs and the features."

The leading digital consoles were evaluated using these criteria. As ITN had already installed Quantel Clipbox video-editing servers as part of its inte->



#### Choosing the right audio Codec.



We are not American or British. We don't belong to a big industry corporation. So we have to work that little bit harder. We started 8 years ago with advanced MPEG integration into Audio Codecs and have dedicated ourselves to making them as user-friendly as possible. Our product know-how covers ISDN and satellite transmission, recording, editing and storage. Add our experience, research capabilities and production expertise and you have the legendary German Quality that keeps us one step ahead. For more information, call our UK distributor Charlie Day at THE UK OFFICE, Tel. +44 (0) 1442 870103, or contact our headquarters in Germany. The Dialog4 MusicTAXI range is one of the most comprehensive codec packages on the market today. It contains all the standard ISO/MPEG audio coding algorithms in common use today such as Layer 2 and Layer 3, as well as CCITT G.722 for high grade voice bandwidth connections, and G.711 so it can talk to a plain old analogue telephone line, too. Connectivity features include upto three ISDN terminal adapters and X.21 port, for operation up to 384kbps. Dialing is quick and easy using the 96 entry directory.



The range of network protocols included means that it can be taken to virtually any part of the world. In the studio the audio i/o can be analogue or digital (AES/EBU & S/PDIF interfaces are both provided). The aux data channel enables embedded control data to be sent alongside the audio, and the unit can be controlled remotely from a PC or the external Remote Panel if desired. Most importantly automatic sensing of the codec at the other end of the call means that it sets itself up to communicate with the most commonly used systems in use today, i.e. Telos Zephyr, CDQPRIMA, Glensound and



others without complicated manual programming. Operationally the buttons are large and straightforward to use, while the illuminated LCD display gives a clear indication of what is going on at all times. No noisy internal cooling fan to worry about in quiet studio conditions. The Remote Panel can control a MusicTAXI from over 500m away via the RS422 interface. The online menu indicates online time, send-level, receive-level, adjusted headroom, Rx

	-40	-		10 -5	2 - 2	<u> </u>	12	10	77	. t t	
ToL M		-	-	(A. 1999)		-	-		1		
TeR 🗖		111,	A Contraction	and the state				100			
,BedL 📕		Sec. 1	an paga	10.00	ARE REPORTED	10000	1000	-			
Raft 🗖			1111					-			
				dare man over		Tes:	1.7	1288	48 8	HULDT	STER

headroom, Rx and Tx audio configuration, SYNC flag of MusicTAXI at the other end.

Tapeless recording and transmission on the spot is the answer to the enhanced requirements of correspondents. The CTAXI is the solution and is set to become the standard for mobile recording and transmission, because it satisfies the users demand: stereo recording, editing, file-transmission to computers, realtime-transmission to all well known codces. The CTAXI is, of course, child's play to operate. You can use it as telephone, walkman, audio recorder, mobile editing station, transmission device. The size is as small as today's cutting



edge technology allows:  $58 \times 239 \times 150$  mm, the weight is 1150 g including 2 x Li-ION batteries. The charger is inbuilt and allows uninterrupted operation. PCMCIA flash cards or hard drives can be used for stereo recording. BWF format is supported.



DIALOG4 GmbH, Monreposstr. 55, D-71634 Ludwigsburg, Tel.-49-7141-22660, Fax-49-7141-22667 · http://www.dialog4.com · email: info@dialog4.com.

< grated newsroom system, Swain and his colleagues looked at another Carlton Group member, SSL. 'We have had a long relationship with Carlton,' Swain says, 'but SSL couldn't offer a desk with the capability we wanted at a price we were prepared to pay.' ITN turned to a company that, although established in recording and postproduction, is still behind its competitors in terms of television. 'AMS Neve were kind enough to offer us a good price to get a foothold in the TV market, Swain adds.

AMS Neve designed the Libra Live as a specific TV digital production console. For C4 News, ITN wanted 36 live operational channels, with enough flexibility to quickly change the desk's functions. 'This is important because we can be doing a live programme one minutes and a studio chat show the next,' says Swain. 'The live aspect was something we looked at very hard because it is our bread and butter-we need to be able to make changes when we want. As part of the evaluation, a panel of four sound engineers looked at the console and had in-depth discussions to ensure that we had made the right decision."

While saying that the Libra Live offers flexibility, Swain acknowledges that assignability does bring some problems. 'An analogue desk has a knob for every function, the SSL has a rotary encoder, but that puts the price up, so we decided that we could live with the small restriction of assignability. A permanent channel strip would be nice, but we have two banks of 36-input faders. It makes sense once you get your head around the fact that the desk is capable of doing more."

ITN had to address the perceived problems of headroom and unreliability in the early stages of the installation. but Swain comments these are no longer issues. 'As long as you're careful about the interfacing, there should be no headroom trouble,' he says. 'Once everything is in the desk, there is enough capacity. The only problems really come with the A-Ds and D-As. The installation of the control area, a narrow room with a sliding glass door, began in November 1998, with trial runs in December. Swain admits to early problems: 'The desk has never taken us off air, but we have had one or two scares, particularly with software bugs. We specified one or two changes, including a requirement for back-stop prelisten. A major worry was when a software revision introduced a new set of bugs into the system, so we kind of went back one step to cure it. But Neve has been quite attentive in dealing with these situations.

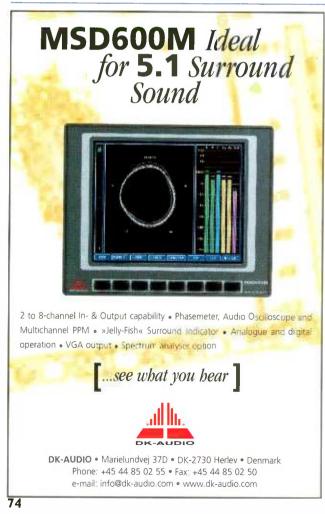
One of the staff operators admits that the control surface of the Libra is different, but that it is only a case of controls being in different places. 'Assign-

ability is very flexible,' he says, 'but it is a slightly different way of working." Swain adds, 'When you're on air, you don't think about whether something is analogue or digital, you just instinctively reach for a knob. The technology shouldn't get in the way.'

The control area also features a 360 Systems Instant Replay digital audio playback system and the accompanying Short/Cut editor. While the majority of on-air material will be either live feeds or preprepared packages, there is always last-minute footage that has to go straight out, without postproduction. Some of this can be from overseas broadcasters with foreign language commentary. In such cases, the soundtrack is stripped off and suitable sound effects added as 'mute' visuals are disliked in TV.

Upstream of the Libra Live is a Pro-Bel matrix, whose output is shown on an in-house designed touchscreen system. This enables inputs and outputs to be routed quickly, a necessary function given the amount of live and recorded feeds that come into an on-air news studio. More centralised flexibility will come when the central video servers are implemented, giving the various control areas access to everything and the ability to manipulate it as is needed.

Which, we can hope, is the only kind of manipulation the news goes through.



SONY SOUND AND VISION EQUIPMENT H **24 HOUR SERVICE** 7 DAYS A WEEK

Avid AudioVision • Avid Media Composer Pro Tools 24 Mix • Otari RADAR • Digital Multitracks Digital & Analogue Mixers • Equalisers & Dynamic Processors Digital Effects Processors • Sony Time Code DAT's CD & MiniDisc • Akai Samplers • Modules • Synchronisers Microphones & Monitoring • Apple G3/9600 Computers Sony Digital Betacam & Beta SP • ISDN

Avid • Akai • AKG • Alesis • Apple • Avalon • BSS Denon • Digidesign • Emajic • Eventide • Focusrite Fostex • Genelec • HHB • Lexicon • Mackie • Neumann Neve • Otari • Panasonic • Sennheiser • Shure • Sony Summit • Tascam • TC • Telos • Yamaha • 360 Systems

#### Audio & Video Post Production. Film & Television, Broadcast, Music **Recording, Editing and Cutting Room Equipment hire.**

Tel: 0181 992 4499 Fax: 0181 992 4466 e-mail: sales@gearbox.com website: www.gearbox.com



## Digital+Analog+Interface Audio Test



uu lac TRIGGER SIGNALS

DIGITAL REFERENCE

140 0 10



1 

0.00

-3.00 dBr -3.00 dBr 200.07 Hz

TORANCE

551- M

111

-00

589: O C : 88

O.



00

ANAL OF

### True Dual Domain Audio Testing at an Attractive Price Point

The Portable One Dual Domain is the complete portable test solution for analog and digital audio and the AES/EBU/SPDIF serial digital interface. As the first portable Dual Domain® audio analyzer, it includes separate and independent hardware for analog, digital and interface signal generation and measurement.

- Comprehensive analog audio analyzer
- True digital domain analyzer with -140 dB residual noise
- Independent analog & digital audio generators and analyzers
- Generate and measure interface jitter
- Digital interface analyzer
- View AES/EBU status bits

- Internal save and recall of 30 test setups
- Loudspeaker monitor for digital & analog audio signals



PO Box 2209 Po Box 2209 Beaverton, Oregon 97075-3070 Tel: (503) 627-0832 Fax: (503) 641-8906 US Toll Free: 1-800-231-7350 Email: sales@audioprecision.com

Our worldwide force of Audio Precision representatives will be pleased to demonstrate the many advantages of the Portable One Dual Domain

INTERNATIONAL DISTRIBUTORS: Australia: VICOM Australia Pty. Ltd., Tel: 3 9563 7844; Austria: ELSINCO GmbH, Tel: (1) 815 04 00, Belgium: Heynen N.V., Tel: 11 600 909; Brazil: Interwave Ltda, Tel: (2) 14 94 2165; Bulgaria: Elsinco Rep. Office Softa, Tel: (2) 958 12 45; Canada: Geraudio Distribution, Tel: (613) 342-6999; China: GEC, Tel: 2919 8282; China, Hong Kong; A C E (Int')] Co. Ltd., Tel: 2424-0387; S&V Instruments Co. Ltd., Tel: 283 9897; Croatia: Elsinco Rep. Office Zagreb, Tel: 1 618 14 48; Czech Republic: Elsinco Prana spoil: sro. Tel: (2) 966 699; Demark: npn Elektronik aps, Tel: 165 67 15 11; Filand Geneale: OV, Tel: 17 813 311; France: ETS Mesureur, Tel: (1) 45 83 66 41; Germany: RTW GmbH & Co. KG., Tel: 21 7013-0; Greece: KEM Electronics Ltd., Tel: 167 48514/5; Hungary: Elsinco Budapest KFT, Tel: (1) 330 0000; India: Comcon Industrees, Tel: 11 6311066; Israel: Dan-El Technologies, Ltd., Tel: 3-647 8770; Italy: Audio Link sr.1, Tel: 652 16 48723; Japan: Toy Corporation. Tel: 3 279 0717; Korea: BEP International Co., Ltd., Tel: 2 546-1457; Malaysia: Test Measurement & Engineering Sdn., Gelangori, Tel: 3 731 4017; Test Measurement & Engineering Sdn., (Penang), Tel: 4 6422088; Netherlands: Heynen B.V., Tel: 485 55 09 9; New Zealand: Audio & Video Wholesalers; Slovenia: Elsinco Ook, 51 327 0712; Slovenia: Elsinco Solvensko s r.0, Tel: 7 242 4165; Slovenia: Elsinco Ook, 61 132 62 77; South Africa: Soundfusion Mig., Tel: 11 477-1315; Spain: Alava Ingenieros; Tel: 9 15 67 97 00; Sweden: TTS Tal & Ton Studioteknik AB, Tel: 31 52 51 50; Slovenia: Elsince Ac., 61 131 62; 77 South Africa: Soundfusion Mig., Tel: 12 2596 0696; Thailand. Massworld Company Ltd., Tel: 2-244-4930; United Kingdom: Thurby Thandar Instruments, Ltd., Tel: (1480) 412451 (5/21/99)bb

# Pleasure

The installation of a console at New York's famed Electric Lady Studios signals changing times and changing plans. **Tim Goodyer** enjoys a purple patch

HEN THE TEAM came in to commission Electric Lady's new SSL9000j console, it had already hosted sessions with Santana and Japanese band The Bees. Worse, the only window the studio could only find for the installation opened at 2am on Friday and closed at noon on Saturday, so the whole exercise could easily have ended in tears. As it turned out, however, as soon as the SSL staff were clear, Diana Ross moved in, followed by Bon Jovi, David Sanborn, Di Angelo, and Naughty by Nature.

The studio ran almost until the close of a session with Ron St Germaine just before Christmas and then the madness began. 'We made it by the skin of our teeth,' confesses studio manager Mary Campbell, happy to reconstruct this short passage in Electric Lady's eventful history with the aid of the studio diary.

It was a big thing for SSL, too, because it's the first time since it opened that Electric Lady has been an all-SSL facility,' Campbell states with particular reference to the custom purple 9000j already installed in Studio B. In the early seventies it was all Neve,' she continues. There was an 8078 and two 8068s. First an 8068 went out and an SSL came in, then another 8086 was replaced with a Neve 8128 for a brief period of time. And then in 1988 the 8078 went out and the Focusrite came in—and stayed for ten years.'

The famed Focusrite had been a significant part of Studio A's character, its sound commanding a clientele in its own right, but mounting maintenance problems have seen it recast to support the new 9000.

'The console had its problems with busing and other things, but people were prepared to put up with all kinds of stuff because it was absolutely stunning. And that was part of the reason we kept it too,' Campbell agrees. 'So we had to decide whether we were going to sell it whole or keep it, and we came up with the idea that if we had a 9k with all the Focusrite mic preamps and EQs we'd have a one-of-kind room. Even if someone wanted one just like it, they never could have it. So we're in the process of chopping up the Focusrite and retrofitting it into

**Electric Lady Studios**,

Tel: +1 212 677 4700.

Fax: +| 212 228 8054.

NY10011, US

52 West 8th Street, New York

Net: www.electricladystudios.com

the outboard racks.'

If the decision to replace the Focusrite was straightforward, the selection of a replacement console was less so—particularly as it involved

changing the function of Studio A. With the Focusrite in situ, the room was basically used for tracking and overdubbing. Campbell wanted to make it more mix ready, and the clients and calls seemed to indicate a demand for another 9000j.

'People at the record companies were calling and saying "I need a S-S-L-ninethou-sand." That was coming up a lot. You can read into it that they don't know what they're asking for, but they wanted to book a 9k. The size of the room was another factor; there is a lack of sizeable rooms with a 9k in New York."

In further support of her case, Campbell quotes David Sanborn regular practice of recording and tracking at Avatar (formerly Power Station) and mixing at Electric Lady on the Focusrite. 'For this record he worked a lot in LA, then some at Sound on Sound, some at Avatar and then came down to mix in the A room on the 9k. He's an audiophile, he knows what he wants to hear and he was satisfied.

'With this console, 50% of the time will be top-notch mixing and 50% of the time will be tracking with the Focusrite modules, instead of having a room that's run at 60% of capacity throughout the month I wanted it to be 100% either way. There are two studios in New York that have 9ks and they haven't put them in yet—I don't know why. Mine went in in nine days—in and running and booked.'

On the matter of room rate, the newly equipped Studio A has fallen in line with the established rate for Studio B. 'The consoleitself is pretty pricey,' comments Campbell, 'so you have to set a certain rate in order to accommodate the price of the console and a profit margin. But it seems that it's not as hard a sell as you might expect. Sometimes a client will tell you they'd rather cut their record on an ADAT, but there seems to be a change of aspect where people want top-notch recording. Whether it's because their budgets allow it or whether their personalities want it or whether it's because it'stechnicallycorrect, I couldn'ttell you. There's a lot of rap and R&B artists with a few years success behind them who are booking out the giant room at the Hit Factory with a Pro Tools rig.

'Rates are staying real steady though, and there's enough business to go round. In Nashville, 9000 rooms are about half of what they are in New York even though the same amount of money goes into the control room; the same amount of money goes into the pur-

> chase on the desk. Sometimes we get the argument that "I could go to Nashville and get..." And sometimes they do—with airplane flights and accommodation, it's less than working in

a New York City 9000 room—but that console really seems to be the ticket." If only the landlord's remodelling of

the studio's frontage had met with equal enthusiasm...

76

# Summit Audio Presents:



element

The **Element 78** series from Summit Audio, designed by Mr. Rupert Neve, presents to the user a unique combination of "Class A," discrete and solid state, plus transformer coupled designs. Digital implementation of storage and reset capabilities enables comparison of 25 memory settings, copying of settings between units and MIDI control.

# Designed By Mr. Rupert Neve

Two independent paths with transformer coupled output stages are provided in each of two channels, comprised of:

- A high performance microphone amplifier with superb high and low pass filter sections.
- 2. A comprehensive four **band equalizer**.

Back lit rotary displays are enhanced by miniature LCD select/controls for an accurate status readout ... ... truly unique.





Sharing its birthday with Studio Sound, Quantegy has been a driving force in the evolution of audio recording. **Carl A Snape** comes up to date on 40 years of tape manufacture

OW KNOWN as Quantegy Inc, the history of Ampex tape manufacturing goes back 40 years. Ampex itself was founded in 1947 and its first product was the M-100 tape recorder, but it was not the need for analogue tape that initially made Ampex interested in manufacturing tape. It was video. During the early days, while developing its audio recorders, Ampex worked closely with 3M on tape development. In 1956 Ampex introduced its 2-inch video recorder-the VR-1000. In order to improve the performance of the video recording system the company needed to accelerate the tape development programme. The easiest way to do this was to have your own tape plant so Ampex established a small task force to look into the feasibility of building a coating plant near its headquarters in Redwood City, California.

Having found a site and worked out the details the task force presented its findings to the company. The plan was rejected, the company believing that in order to get on line quickly it would be better to buy an existing facility and in fact they had already identified a small plant in Alabama that looked quite suitable. It was a somewhat bitter blow to those that had worked on the California project, they would soon leave and set up their own facility in California. The name of the fledgling company: Memorex.

The Alabama plant that Ampex bought was owned by John Herbert Orr, an American soldier in the Signal Corp who, at the end of the Second World War, had been involved in a serious traffic accident in Germany. According to Steve Smith, director of marketing at Quantegy, the story, as he understands it, is that Orr spent several months in hospital in Germany and apparently the nurse who looked after him had been a former BASF employee. During the period of his recovery they would talk about tape and tape manufacturing.

When he returned to his home town of Opelika in Alabama, Orr began to see the potential of magnetic tape and in 1952 opened his own tape plant. It was purchased by Ampex and became the Ampex Magnetic Tape Division in 1959. In 1990 the tape plant became a separate subsidiary and was renamed Ampex Recording Media Corp. In November 1995 Ampex sold the plant and it was reborn as Quantegy Inc.

'Unbeknownst to us,' explains Smith, 'one day after we had become known as Quantegy, 3M announced that they were leaving the magnetic tape business. Our initial entré to 3M was to get some capital equipment, plastic moulds, things like that for our moulding machines and also some automation equipment that they had.'

In fact in August 1996, Quantegy ended up buying all 3M's professional tape interests including its formulations and some of the equipment, but it had no use for the actual facilities. 'They are still actually doing some magnetic coating in Kansas and they still do some VHS tape which we purchase from them. All our VHS tape is made by 3M.'

During World War II the Opelika site had been a prisoner of war camp and one of the original buildings-the doctor's surgery-still remains in the centre of the plant, protected, as a building of historical interest. According to Ken Holsenback, staff engineer, Audio Media Products, today the site covers 30 acres and contains half a million square feet of production area and offices. The production areas are spread over several buildings, the main ones being Plant 1 which is used for coating audio products, and Plant 2 which is used for video. There is also a third coating area, that is used specifically for R&D work. Along with the Mix-Prep building, Plant 1 is the earliest part of the facility, and, although it does not have the high tech, automated look of Plant 2, first impressions can be deceptive.

At the heart of Quantegy's tape manufacturing philosophy is consistency. Unlike some other tape manufacturers who strive to produce a better tape everyday—and inevitably there will be good and bad days—one of the main driving forces at Opelika is to keep each batch as consistent as possible. That may not sound quite so glamourous, but it is what professional customers expect and it is every bit as demanding and exacting a challenge, more so in some ways, as trying to produce batch to batch improvements at every opportunity.

'In our analogue product line,' says Smith, 'our customers have said once they identify a sound, a characteristic,

runability-all the parameters analogue tape exhibits on a transport. Once they say that is something they will buy and use, they don't want us to change it. So our goal here, with all our products, is that once we have introduced a product, it doesn't change. 456 was introduced in 1974 and, except for one oxide change, because the oxide supplier stopped making the original oxide, except for that, it is virtually the same as it was 30 years ago. The opportunity was there to make it better, but what we have done is introduce new tapes. Ampex 499 was the upgrade to 456 and now GP9 is the upgrade to 499. We have been doing this about every 10 years."

Analogue tape consists of three primary components: the base film, the magnetic coating and the back coating. The Mylar (polyester) base film is shipped to the plant on industry standard 660mm (28-inch) wide rolls. The coatings are manufactured on site from a variety of different ingredients depending on the application. The magnetic coating, for example, includes the magnetic oxide, binder, lubricants, whetting agent and solvent, and so on. For analogue tape there can be as many as 26 ingredients. Quantegy actually produces 57 different tape products using 16 basic formulae.

Contrary to popular belief few tape manufacturers actually produce their own magnetic particles. These are normally bought in from specialist suppliers.

The mixing of the ingredients is done in the Mix-Prep building. A critical part of the process is to ensure that the magnetic particles are evenly distributed throughout the binder. Another important consideration is to avoid breaking the magnetic particles as this generates non-magnetic particles, which reduces the sensitivity of the tape or creating clumps of particles, which increases distortion. Milling is the first stage of the process and this is done in large diameter drums containing either glass beads, steel balls or even stone pebbles. This can take up to 72 hours for an analogue tape. Video formulations tend to take less time as the magnetic particles are needle shaped and are therefore more easily damaged. The magnetic coating for video is also produced in individual batches whereas audio tape is treated differently.

Having the consistency of flour, the magnetic particles once mixed with the other ingredients, is stored as a slurry ready to be pumped to the coating area. For audio, typically 400 gallons of mix will be produced at a time and this 400-gallon mix is then added to a 1,500-gallon blend tank. This ensures that any variation, no matter how slight, is offset by the much larger quantity of mix already in the blend tank. This is important for consistency. It takes about a gallon of mix to produce a 2,500ft reel of 2-inch tape.

Studio Sound July 1999



In order to start the coating process the mix has to be pumped from the Mix-Prep area to the coating room (Plant 1 or Plant 2). It is at this stage that the actual catalyst (hardener) is added. One of the first jobs is to apply the back coat. This is done as part of a single continuous coating process in Plant 2, but a separate back coat line is used in Plant 1. Once the back coat has been applied to the base film the magnetic coating is put on the tape. Unusually Quantegy use a knife-coating process for all its analogue tapes.

'I don't think anyone else in the world, whether it's a small coating line in China making cassette duplicating tape or a brand new DVC video line—no one in the world uses a knife coating line,' says Smith. And the reason Quantegy uses a knife coater? 'We believe, sonically it makes the best sounding tape. It is the lowest technology, the oldest technology, but for the very thick coated analogue tapes it does it better than any other kind of coater. If you went to a coating >

Top right. I:One of Quantegy's Audio Test and Evaluation laboratories, showing DASH and a selection of analogue open-reel recorders. 2: 'Jumbo' tape storage area. 3: The pebble media used in the ball mill. 4: An ariel view of the Quantegy factory in Opelika, Alabama, US. Top left: The horizontal ball mill.







< symposium and you said you used a knife coater, people would be laughing because it is 40-year old technology. We have tried making our analogue tape on reverse roll gravure and slot die coaters, but they don't sound as good.<sup>1</sup>


So why has everyone dispensed with knife coating? It's an unsophisticated, manual process. A knife edge sits across the base film. The height at which it sits determines the coating thickness. When the system is running a puddle of magnetic coating collects behind the blade and it is the operator's job to ensure the puddle

size remains consistent. One explanation as to why this may produce a better sounding tape is the fact that the mix really does flow onto the backing film rather than beginning squeezed onto the film as in the case of the more modern coaters.

Once the mix has been applied, the magnetic domains in the coating need to be aligned. This is done by passing the through a strong magnetic field that aligns the North and South poles of the magnetic particles down the length of the jumbo tape. Once this has been done the coating is dried by running the tape through a series of large ovens that vary in temperature from 150°F to 100 F. The length of these drying lines, and the speed at which the freshly coated tape travels, varies according to the product (audio or video) being made. Oven lengths vary between 200ft-500ft and the tape travels between 200ft-800ft per minute.

What is remarkable is that throughout the drying process the tape does not touch anything, but is suspended on a cushion of air as it travels the length of the oven.

Once dried the surface of the magnetic coating is calendered. This is done by passing the tape between two rollers, one made from stainless steel and with



Tape reel assembly unit, showing flanges for the Quantegy GP9 analogue tape

a mirror like finish, and the other made of paper or plastic with a measured amount of give in it. This literally irons the surface of the tape forcing the binder that has risen to the surface during the drying process back into the magnetic coating and imparting the characteristic gloss like finish to the recording side of the tape.

Although I said earlier that the first stage of the coating process is to apply the back coat, 478 is an exception. 478's back coat is very rough (this is to allow the air to escape quickly during winding so as to give even packing) and the roughness of the backing can imprint itself on the calendering process so the back coat is applied after the tape has been calendered.

At this point the jumbo reels are now ready for slitting. This creates individual reels of tape (known as pancakes) in one or the other familiar tape widths (2-inch, 1-inch, and so on). After slitting the pancakes are burnished using silicon carbide wipes. This effectively removes any slitting debris and ensures the tape is physically clean. Each pancake is then tested, in some cases throughout its entire length. The appropriate test chart then put in an envelope and included with each reel of tape once the pancake has been wound onto individual reels and cut to the appropriate length.

When it comes to professional products quality and reliable performance are clearly important issues and Quantegy has extensive test and measurement facilities to ensure the appropriate standard is maintained. The facilities include not only detailed chemical and physical analysis, but also listening tests and investigations at the submicron level with various atomic microscopes. In the Microscopy Lab, for example, it is possible to examine the smallest conta-

minants, things that could cause a dropout, and identify the nature and hopefully the source of the problem. Another area of interest is the surface roughness of the magnetic coating as this can affect head-to-tape contact and the frictional properties of the tape. In a lot of ways the Physical Lab is a torture chamber for tape, and, although Quantegy do not have a rack or thumbscrews they have the high-tech equivalents. It is here that production and R&D samples are heated, twisted, bent and pulled apart in order to discover the physical limitations of the base film and equally important the magnetic coating itself. Given that some videotapes have three separate coatings and in some cases have to negotiate a fairly tight and complex tape path makes these kind of tests so crucial. And if you are recording at the North Pole or in the Sahara then the conditions are going to be even more demanding. The ultimate test for tape, however, is probably the Galileo space probe. Way up there, in the most extreme of conditions, there's Quantegy tape happily recording what's going on at the edge of the galaxy.

Back in Opelika, a lot of the work done by the Chemistry Lab is concerned with quality control, both of incoming materials and during the >



July 1999 Studio Sound

# BREATHTAKING

Neumann's fastest selling mic ever...

...and their best



Quite simply one of the finest microphones in the world. A stunning combination of classic and state-of-the-art microphone technologies. Nine polar patterns, a seven step high pass filter, and all the latest technical innovations you'd expect. The M149 Tube is the ultimate microphone.

NEUMANN - MICROPHONE

# M147

In the short time that the M147 Tube has been available, it has become Neumann's fastest selling microphone. And not without good reason.

Incorporating the K49 capsule from Neumann's legendary U47 and M49 microphones, it combines a valve impedance converter and an innovative transformerless output circuit. Resulting in a stunning ultra low noise microphone that is equally at home as a superb spot mic.

To top it all, the M147 Tube is now available at a new unprecedented price. So whatever your budget, be with the best. Give your dealer a call.

Neumann

Neumann, FREEPOST, High Wycombe, Bucks HP12 3BR. Tel: 01494 551571. Fax: 01494 551549. email: info@sennheiser.co.uk Web: www.neumann.com



The name Neumann has been associated with the manufacture of world-beating microphones for over 70 years. Today, the unique alliance of experience, proven design expertise and the latest technological developments that go into every Neumann, make us justly proud of the recognition by the industries most discerning organisations.

8

< manufacturing process itself. The staff is also involved in research work as well. One of the key responsibilities is to ensure that the correct amount of catalyst is being added to the magnetic coating. With as many as 10 different mixes being use on a shift this has to be constantly checked. Another important criteria is the mix viscosity. This has to be carefully monitored and it is also critical that the mix ingredients are probably dispersed. All these things are constantly being checked,

But even when all the scientific testing has been done it is in the studio where the ultimate test lies. What happens when a reel of tape is put on a tape machine? In order to find out Quantegy



'Dry' end of tape coating line showing coated 'jumbo' rolls of tape

has its own well-equipped audio testing facility with an impressive collection of recording machines. These include a Studer A800 and A80; a couple of Ampex ATR-100s; Nagra-D and IVS; Otari MTR-

# A Dual Classic TUBE-TECH CL 2A



The TUBE-TECH CL 2A is a dual opto compressor with the same features as two of the well renowned TUBE-TECH CL 1B, but only taking up two units of rackspace.

Austria: (02) 236-26 123 Australia: (02) 9975 1360 Belgium: (011) 23 23 55 Brazil: (011) 604 8339 Czech Republic: (455) 622594Denmark: (43) 99 88 77 Finland: (90) 512 3530 France: (03) 87 74 80 90 Germany: (089) 609 7670 Greece: (1) 82 38 200 Holland: (010) 414 7055 Hungary: (01) 214 9449 Italy: (051) 766 648 Japan: (03) 5489 3281 Korea: (02)565 3565 Norway:(55) 957 Poland: (622) 446699 Portugal: (1) 353 8331 Russia: (095) 956 1826 Slovak Republic: (07) 214 051 Singapore: (225) 5115 Spain: (3) 319 5388 Sweden: (046) 32 03 70 Switzerland: (01) 840 0144 Taiwan: (2) 719 2388 Thailand: (226) 2301 5 UK: (1691) 6585 50 USA: (805) 373 1828



Lydkraft Aps • Ved Damhussøen 38 DK 2720 Vanløse • DENMARK 90 (Series 2 and Series 3). Ampex MM 1200; two Sony 3340 digital multitracks; a Panasonic SV3800 and a couple of Sony DAT machines; Tascam DA-88; Alesis ADAT recorder and finally a Sony BBU800/1610 CD mastering setup.

The first professional audio tape made by Ampex was simply known as Ampex A. This was replaced by 406 in 1968 which went on to become one of the best selling tapes of its time, however 406 did have some oxide shedding prob-

lems particularly with the larger widths (1-inch and 2-inch). The problem was addressed when Ampex introduced its 456 Grand Master formulation.

'456 was much more durable,' explains Smith, 'and it had this really "thumpy" bottom end that other tapes didn't offer. We believe this bottom end on 456, and 499 and GP9, is due to the knife coater.'

Like 3M's 996, Ampex' 499 Grand Master Gold could be pushed to high levels, but some engineers preferred 996. When Quantegy bought 3M some people wondered why the company did not continue with the tape.

'996 had a large following, especially in the UK, because it sounded different to 499. I could come into the factory and say, "Make this" and they can look at it and try to get close to it, but that's it. I can't come in and say I was talking to Gus Dudgeon or someone and he said the tape had a real airy quality, but the bottom end was fat and the high end was bright and twinkly. These guys are just going to look at me and say, "What, are you nuts? What does that mean?"

In fact Quantegy did try to manufacture 996, but it is in the nature of manufacturing magnetic tape, that even with the original recipe books, and after spending a lot of money, and working on the project for something like 18 months, the essential sound of 996 still remained elusive.

'The outshoot of that was 3M had some good things in their recipes so we said why don't we see if we could get the best of both worlds. Use our manufacturing capabilities—knowledge of the industry—and the 3M recipes and see what we can get out of it. The result was GP9 which we introduced about six months ago.'

Although some tape companies constantly push new formats and high-tech developments Quantegy is much more choosy about what it manufacturers and for good reason. The company has experimented with metal evaporated techniques, for example, but the equipment has now been dismantled and sold off as Smith explains.

Obviously Sony recognised metal evaporated as an opportunity. We see

July 1999 Studio Sound

World wide representation:

CELEBRATING 40 YEARS

the newer technology of dual coating as much more of an opportunity for some of the newer products such as DLT 7000, AIT or DVC Pro. Most of these are dual coated—ME hasn't really taken off.'

Smith also raises another important point. No longer part of Ampex, the company is no longer involved in initiating or promoting the introduction of new recording formats.

'Obviously Sony has excellent insight into that because they produce both tapes and machines. Fuji works very

closely with Panasonic. I would say Maxell is in the same situation as us, and BASF is that way also. BASF is the world's largest coater of magnetic media. They make a huge amount of VHS and cassette duplicator tape. We don't have these product lines, so from a coating standpoint, among the professional companies, we are definitely the smallest. So when we decide to make a new format the format has to be successful.'

Quite a number of tape manufacturers, however, have got involved in making recordable optical media like CD-R, but Quantegy has made a deliberate decision not to go down this road.

'Optical is dye technology and that is quite different technology to what we currently have. We kinda pick our shots carefully and we are definitely not at the leading edge of technology innovation here. The markets has to get fairly large before we have an opportunity to get into them.'

Sooner or later, with the growing use of digital recording techniques the question has to be asked: How long will professional quality analogue tape be available? Will there come a point in time when the amount of tape being bought is just too uneconomical to produce?

'That won't be our decision; it will be the oxide manufacturer's. They are the ones that have the economy of scale. We can make one reel of tape a day. We could coat a jumbo a month and that probably wouldn't cost us a whole lot. And we are not looking to rip out Plant 1 and put two new metal evaporated coating lines in or anything like that. We have all the capability and capacity we need for video in our new plant. So the day after we make our last reel of analogue tape we will probably just put a big lock on the door and say, it's finished.'

For the time being at least, globally, there is still a big demand for oxide. Cassette duplication tape is still a huge user of analogue oxide, and so to is VHS, although this uses a slightly different type of magnetic particle and while studios may be using less analogue tape there is still a large demand for it in other areas of professional recording.

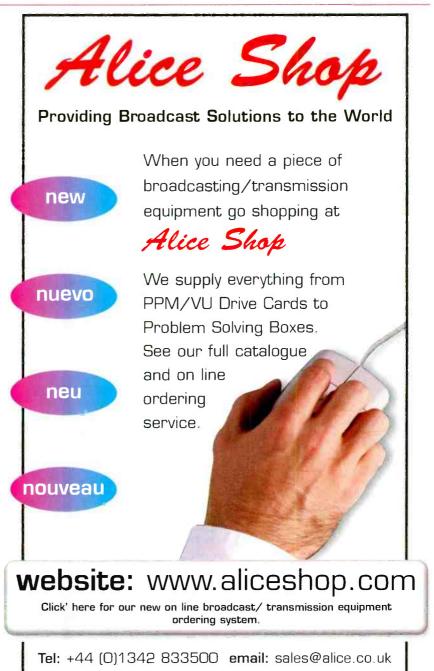
'The business was very large and con-



View of a tape slitter showing individual slit strands of tape.

tinues to be quite large. Some of the bigger users of analogue tape include Third World radio. Ethiopian Radio, Indian Radio and Turkish Radio—these are all customers of ours and they use a lot of tape. So if a professional user says, "Gee, I used to use 200 reels of 2-inch a month and now I'm using a 100 or 75; your factory must be closed half the time". Well that's not true. Since 3M left the market we are making as much analogue tape as we ever have. But now the analogue market is declining. There is no question of that. So I can't say there is growth or anything, but our business hasn't declined that much and looking to the future I would say it is good for at least 10 years.

We have just completed a 7-year plan and there is a lot of analogue business in that. So if you are using an analogue machine and you want analogue tape you can at least plan on 7 years.'





# IBC gives you the edge

The electronic media business is more competitive than ever. That is why more than 35,000 key players from 120 countries visit IBC each year.

The 600 exhibitors, filling nine exhibition halls, include all the world's major technology suppliers.

A full six stream, five day conference

tackles the technical, management, economic and creative issues impacting on your business.

And the IBC Widescreen Production Check out our Web Site Festival screens and rewards the best widescreen TV programmes.

Play your trump card - come to IBC99!

## IBC99 Amsterdam 10 - 14 September

#### TV • RADIO • FILM • MULTIMEDIA • CABLE • SATELLITE




IBC Aldwych House 81 Aldwych London WC2B 4EL United Kingdom Telephone: +44 (0)171 611 7500 Fax: +44 (0)171 611 7530 Email: show@ibc.org Web Site: www.ibc.org

#### STUDIO SOUND - THE FIRST CALL IN PROFESSIONAL AUDIO.

Now celebrating its 40th anniversary, Studio Sound has consistently charted the course of audio technology from its emergence to its present day sophistication. Currently offering a balanced diet of news, reviews, interviews, and features, Studio Sound is the only truly international magazine serving the pro-audio community.

From recording through radio and television broadcast, feature films and on to next-generation audio applications, Studio Sound's team of experienced writers offers a first-hand insight into the workings

and applications of today's technology. Topical and subjective comment is complemented by regular 'bench tests' to deliver comprehensive coverage of the most technically refined applications of technology Withthese ingredients. Studio



technology. Withthese ingredients, Studio Sound has consistently recognised key achievements and developments, and developed an

agenda-setting style that has helped inform generations of professional audio personnel throughout their careers.

Studio Sound is the most widely recognised and read title in audio. Take it from us.



TELEPHONE NUMBER: +44 (171) 940 8524 FAX: +44 (171) 401 8036 EMAIL: STUDIOSOUND@UNMF.COM



To place an advertisement contact: Studio Sound (Classified), Miller Freeman Entertainment Ltd., 8 Montague Close, London SE1 9UR, UK Tel: +44(0)171 940 8518 Fax: +44(0)171 407 7102 All box numbers reply to the above address

RATES: Recruitment £38 per single column centimetre. All other sections £33 (minimum 2cm x 1) Box number £10 extra per insertion. Published monthly.

### situations vacant

DIGITAL AUDIO RESEARCH



DAR has launched its new editing platform, the 64 channel SoundStation Storm, at the AES to rave reviews. Coupled with the OMR-8 product family, DAR now have one of the widest product ranges of any disk based workstation manufacturer, addressing many areas of the audio production industry at a variety of budget levels.

We urgently need to expand our Sales Department to handle the huge interest in these new products and are looking for:-

#### Regional Sales Managers - Basic £ negotiable + bonus + car

We are seeking dedicated sales professionals with a proven track record in direct sales and the ability to work on their own initiative. Dealing with corporate clients both within the UK and worldwide, the successful candidate will be comfortable with presenting high-end solutions to all level within an organisation. Experience in the professional digital audio industry would be preferred but is not essential. Enthusiasm, PC literacy, good communication skills and a willingness to travel will be required.

#### Sales Engineers - Basic £ negotiable + bonus + car

These positions provide pre and post sales support to the relevant regional sales manager assisting with demonstrations, seminars and distributor liaison. The ideal candidate would be PC literate, enthusiastic and comfortable communicating with people by telephone, email and face to face. A keen interest in audio is essential. There will also be the opportunity for overseas travel.

Please send written applications with a detailed C.V. via post or e-mail to: Mr. A. N. Campbell, Commercial Director, Digital Audio Research Ltd. 2 Silverglade Business Park, Leatherhead Road, Chessington, Surrey KT9 2ΩL Tel: 01372 742848 Fax: 01372 743532

Email: mail@dar.uk.com Web: www.dar.uk.com

A Harman International Company

### SS situations vacant

# **RECRUITMENT MADE EASY!**

TO ADVERTISE YOUR VACANCY IN THE LONGEST ESTABLISHED RECRUITMENT SECTION

> CONTACT **ANDREW LYNN ON** +44 (171) 940 8518 **OR FAX ON** +44 (171) 407 7102 e-mail: alynn@unmf.com

# SOUNDTRACS

## **Digital Audio Systems Customer Service Engineer**

Soundtracs is emerging as a Digital systems supplier for the Broadcast/Post Production and Film markets. We require a Customer Service Engineer to provide in house and on site support both in the UK and in Europe. A history of the repair and installation of large digital audio systems with particular emphasis on digital audio interfacing and machine control is required. Experience with fault finding to component level and PC systems trouble shooting is vital.

Computer literacy for modem interchange, report writing and record keeping is similarly essential.

A qualified candidate is preferred. Based in Epsom, Surrey, travel is inevitable. A generous salary with a full benefit package to include Pension, Private Health and Share Options is offered.

Please forward your CV by EMail or Fax to Tony Crockett, Service Manager, Soundtracs Plc tony.crockett@soundtracs.co.uk or 0181 388 5050.

NO AGENCIES PLEASE.

T (01795) 428425 Fax (01795) 422365

superfast co.uk

World Wide Web - http://wv

jbs records





#### **TEST TECHNICIAN**

Duties include testing equipment prior to despatch, upgrading equipment to latest specifications and the repair of returned equipment. Also to be responsible for our demonstration rooms and equipment and to assist the sales department with exhibitions. Experience with analogue and digital pro audio equipment and the ability to fault find to board level essential. Preference will be given to applicants with a relevant technical qualification. If you are a team player, able to work under minimum supervision, we would like to hear from you.

Contact : STEWART TRUSSLER

Tel: 0181 644 4447 Fax: 0181 644 0474 Email: Stewart.Trussler@preco.co.uk

#### Area Broadcast Engineer



HI-Q Broadcast Ltd is a dynamic company providing engineering and technical services for the broadcast market. We build OB vehicles, install and maintain radio studios and provide a flexible and cost effective OB service. Our growing client base is from both the commercial and public service broadcasters.

We are currently looking for another all-round, practical and motivated engineer to join the team who must have a good working knowledge of PCs, computer networks and electronics

We cannot tell you everything here, so if you are looking for a rewarding career, please send your C.V. to Mike Wells at:

HI-Q Broadcast Ltd, 7/14 Green Park Business Centre, Eastmoor, Sutton on the Forest, York, YO61 1ET



phone (31)30-6775911 or fax (31)30-6775912

### situations vacant

# **Digital Product Specialist**

Yamaha, the world's leading manufacturer of professional audio equipment, is seeking to appoint a digital mixing console product support specialist. As Yamaha continues to expand its range of professional digital mixing consoles, a specialist is required to provide technical and operational support for our European subsidiaries, dealers and customers.

The ideal candidate will have experience using digital mixing consoles, such as the Yamaha 02R, and a firm understanding of the principles of digital audio. Some experience in the field of live sound mixing would also be an advantage.

This position will be based in our London R&D Centre, with frequent European travel anticipated. Salary is negotiable, commensurate with experience and qualifications.

Please send your CV, including salary details, in confidence to:

Terry Holton Yamaha R&D Centre 3 Devonhurst Place London W4 4JE





Professional movers of studio equipment within the UK and Europe · Experienced, reliable, fully insured and always on time. Call Graham Cook on 0181 450 9127 · (mobile: 0385 290754)

134 Cricklewood lane, London NW2 2DP - Fax: 0181 208 1979 - Storage facilities also available

### The Digital Village

**Pro Tools and Outboard Specialists** 

New G3 in stock. Call Gavin Beckwith -London's leading Mac guru.

Avalon - Focusrite - Lexicon - Summit -TC Electronic - TLA - Eventide -Massenberg - Alan Smart -Neumann - Oram

Mackie d8b Main Dealer

Call Nicki Melville-Rogers 0181 440 3440

### equipment for sale

## FOR SALE

Soundtracs Quartz 48 Channels (104 Inputs)

4 band EQ 6 Aux Bantam Patchbay with 96 Tie Lines

Complete with PSU, Looms and Bantam leads

Absolute bargain £4,250 (ex VAT) Call 0171-381-2644 doug@thespike.freeserve.co.uk

#### For ALL Your Recording NEEDS AMPEX-BASF-MAXELL-3M-SONY-KAO AUTHORISED NATIONAL DISTRIBUTOR Spools, boxes, blades, splicing and leader tape Custom wound cassettes C1 120, labels, library cases, inlay cards. Bulk audio C.Os, cases, pancake, Broadcast cartridges. SOUND & VIDEO SERVICES Shentonfield Road, Sharston Industrial Estate.

Shentonfield Road, Sharston Industrial Estate, Manchester M22 4RW. Tel: 0161 491 6660 FOR QUALITY PRICE AND SERVICE

- mastering & duplication
  - CD Mastering £50ph CDR Duplication £2 each Copy Masters and Editing

Real Time Cassette Copying

Free Glassmaster: 1000 CDs c.£650

CD-audio & CD-ROM Printed labels & inlays Every copy individually checked Excellent quality & presentation Best prices, ultra fast turnaround

# HILTONGROV

where sound advice counts

The Hiltongrove Business Centre, Hatherley Mews, Walthamstow, London E17 4GP 3 Mins walk from Walthamstow Central (Victorie Underground/ BR Mein Line), 11 mins from M25

## **5.1 MONITORING**

products

services

C

#### Adgil Surround Sound Monitor System

- 5.1 or 7.1 from your Stereo Console
  200+ Inputs by up to 8 Outputs
  Fully Programmable
- Mute, Dim, Mono, Solo & Cut Controls
- Pec / Direct Switching
- Use as Mixer for Stems & Sub-mixes
- Insert for Encoding / Decoding Matrices
- Modular, expandable design
- Noise -96dBu @ 22Hz to 22kHz
- 32 In by 8 Out System Under £3k



#### AIR CONDITIONING & VENTILATION TO SOUND STUDIOS IS OUR SPECIALITY

We provide design only or design and installation for many well known clients. Whether it be for displacement free cooling, V.A.V., V.R.V., split, unitary or centralised call Mike Hardy of

#### Ambthair Services Ltd on 01403 250306 or Fax 01403 211269

Web:http://www.ambthair.com Email: cool@ambthair.com



6 Grand Union Centre West Row London W10 5AS

Tel. 0181 960 7222 Fax. 0181 968 1378 www.repeat-performance.co.uk

Tel: 0181 521 2424 Fax: 0181 521 4343


Email: info@hgrove.demon.co.uk

Compact Discs
 Pro Mastering
 5 Studios
 32 Bit Technology
 Cedar
 Sound Restoration
 Video Production
 Digital Video Editing
 Enhanced CDs
 One-off CDs
 In House Design/Print
 Digital Compact Discs





### product and brochure showcase



# Analogue Perfection

The Father of British EQ - John Oram For information on John Oram's stunning range of Consoles and Rack equipment, return details or visit our Web site.

www.oram.co.uk E-mail: saless@oram.co.uk

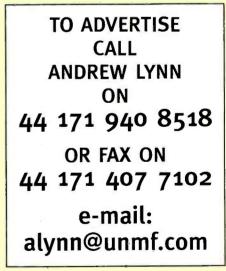
(ORAM)

ORAM PROFESSIONAL AUDIO Tel: +44 (0)1474 815300 Fax: +44 (0)1474 815400



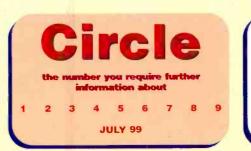
Heirevang 11 3450 Allerad, Denma Tel: +45 4814 2828 Fax: +45 4814 2700





For an immediate response either FAXBACK directly or mail to Studio Sound, 4th Floor, 8 Montague Close, London SE1 9UR-Fax: +44 171 407 7102

email: info@lindos.co.uk



beyerdynamic

Y O	U	R		t	N	F	0	R	М	A	т	I	0	N
MAN	Ε													
DD	RE	SS												
				• • • • •								• • • • •		
POS.	TC	ODI	E											
EL.														
AX														
														-

## US: Do nothing and die

The Internet is changing the face of the recording studio in ways never envisaged by recordists or netheads writes **Dan Daley** 

T WAS A TYPICAL David Bowie session. in New York-musicians and related personnel milling about, awaiting the Androgynous One's imminent arrival, catering nicely laid out on the lounge countertop, musicians tuning up. All in all, another quotidian day in the life of a recording studio. Except that this was not your run-ofthe-mill session. The presence of a CNN video crew gave it away, as did the bearded, tie-dyed bunch manning a small flotilla of laptop computers in the edit suite. What was going on that day at Looking Glass Studios on lower Broadway in Manhattan was what the studio industry in the US -and increasingly, the rest of the world -is about to resemble.

David Bowie was about to make a netcast, in this case a recording session, but one monitored by an 8-lensed netcam situated in the rear of the control room, whose operation could be controlled by the millions of computer mice wielded by anyone whotappedinto www.davidbowie.com that evening. It's still something of a novelty, as evidenced by the news crews and print journalists there to report the event. But the day is not far off when something like this won't be terribly newsworthy at all. It will be the day-to-day reality of a studio business on its way to a very different future.

What makes this transition so interesting is how smoothly it's taking place; only in retrospect will it appear revolutionary. The Wright Brothers' 1903 flight at Kitty Hawk was but a novelty at the time, and aeroplanes were still just that even as the guns of August 1914 began firing. But once a Frenchman realised that one could just as easily drop a hand grenade over the side of his scout plane and do some damage to the enemy, everyone was suddenly tripping over themselves to assemble entire air forces. The Internet has experienced the same effect; it's fun to go surfing along the Net, but once it was figured out how to make some real money at it, watch out. And that stampede is now hitting the studio business.

Though it is co-owned by Philip Glass, Looking Glass itself is a fairly conventional studio—two control rooms and a small digital editing suite. But Bowie didn't choose Looking Glass for its conventional aspects for the purposes of the netcast. It was the facility's extensive TT and ISDN telephone lines, and a staff well-versed in Internet operations, that made it appropriate on this occasion. Those have been in use for some time

## **Europe: Redefining CD**

## Sony's SA-CD standard challenges DVD for the attention of the serious audio consumer, but can it be made to deliver, asks **Barry Fox**

T THE END of May, Sony launched SA-CD in Japan as a \$5,000 stereoonly system, with the promise of surround in the future. At the Technics annual European seminar—held in Salzburg, Austria at the same time as Sony's launch—Matsushita (Panasonic-Technics) confirmed that it will launch the rival and incompatible DVD-Audio system worldwide before the end of the year. Matsushita also unveiled a whole range of 'DVD-Audio ready' amplifiers and loudspeakers.

Audiophiles can already get 96kHz and 24-bit stereo from ordinary DVD and Dolby AC-3 or DTS multichannel surround. It is going to be a hard job selling a system that offers bitstream stereo (SA-CD) or 192kHz/24-bit surround (DVD-Audio).

Sony has only limited support from the software industry, mainly from its own music company, Sony Music. Technics claims wider support and Peter Olliff, ex-PolyGram, now with Universal, was there to promise titles on DVD-Audio. But the man from Warner, Olivier Goulon (MD Ancillary Product with Warner Music Europe), neverturned up to fly his flag. Nor did he send anyone in his place. I'd like to be a fly on the wall when Warner's Mr DVD, Warren Lieberfarb hears about that. The SA-CD system has been sold on the promise of hybrid discs that can be played either on the 600 million CD players already in use, or new SA-CD players. Philips and Sony have dubbed hybrids a 'defining attribute' of their system. But when Sony launched SA-CD in Japan in late May, Sony's own record company did not support the launch with hybrids.

The official line is that while Sony regrets this, Sony's music division is independent and can do what it likes. And as the player sells for \$5,000 the audiophiles who buy it are unlikely to worry about CD playback.

David Walstra, General Manager of Sony Europe, is confident that when SA-CD launches in the US, there will be hybrids. He is also confident that they will play either on legacy CD players or new SA-CD hardware. But at the AES in Munich, doubts were already surfacing.

Set aside the issue of cost, and whether the record companies want to spend extra on hybrid pressing when so few people have SA-CD players, and the market is stifled by the format war with DVD-Audio. Set aside the issue of whether artists will ask for higher royalties if one disc carries two different versions of the same music and thus deters people from buying CD there and at other studios for technologies like DolbyFax and other high-bandwidth audio telecommunications systems. In fact, the session was something of a sideshow -it was the payoff in a promotion to build the popularity of the artist's net-site, in which fans emailed in lyrics to which Bowie wrote music to those of the winner. Though the netcast was staged to make it appear that it was a complete recording session, the basic tracks had been previously recorded. Only the vocals would be recording during the event. In a sense, much of the technology, like the console and tape machines and monitors, that older studio choices were based upon, were irrelevant to this session. To put it bluntly, with one of the audio streams going out at 28.8kps with 22kHz of frequency response, two Dixie cups and a piece of string were almost a match for the SSL E-G console in Studio A.

That underscores the point that what will make studios economically successful and viable in the future will be entirely new technologies and areas of expertise. This is not solely Internet-driven, either. Not by a long shot. Rather, it is propelled by the changing economic environment in which studios exist. Pressured by artist-engineermusician-based project studios and a constricted rate structure, conventional studios have to become unconventional in terms of the services they offer the entertainment industry. And in the process of learning to do that, they will reconfigure the industry as we know it today.

pressings now and SA-CDs later. Set aside the issue of whether the consumer will be interested in paying extra for a CD simply because they might one day want to play it on a SA-CD player. Consider just the technology of hybrids and how reliable it will be outside the labs and out in the real world.

The hybrid disc stores the two recordings at different depths in the surface. The lower layer, beneath 1.2mm of clear plastic, is a conventional CD recording to the so-called Red Book standard for CD. Another layer, at 0.6mm, conforms to the new Scarlet Book standard and is made of

Ted Abe head of Matsushita's Audio Technology Group:'Our tests suggest that 30% of legacy players will not be able to play hybrid discs'

semi-reflective material like a 2-way mirror. This layer carries the Direct Stream Digital recording used for SA-CD.

The laser optics in a standard CD player or ROM drive routinely focus at 1.2mm, and should ignore the semi-reflective layer of a hybrid disc. A DVD-Video player can focus at either depth, but is not equipped to decode the SA-CD recording so it should ignore the semi-reflective layer, focus down to 1.2mm, and play the disc as a conventional music CD. But if the laser in

In Nashville, where studios have been under intense economic pressures for over two years, I've watched the successful ones base their survival on new services, such as the broadcast access service that Emerald Recording developed in which record labels can use the audio facilities with an interface that allows their artists to give real-time interviews on radio stations anywhere in the world. Starstruck Studios implemented something similar, and are in the process of expanding that to video for television broadcasts. These are services that personal studios can't offer, and for which dedicated broadcast facilities would charge exorbitant amounts of money for. But with the right balance of technologies, expertise and a certain amount of vision and willingness to adapt, they are services to which that audio studios are perfectly suited.

This is not the old paradigm of adding some cassette duplication decks in an unused closet. This is a fundamental realignment and redefinition of what a studio does as its core competency. It's a fine line between evolution and revolution. But both are going on under our feet at this very moment. The trick is going to be figuring out, on a case-by-case basis, what new technologies and endeavours will work the best for each studio and each market. Change is unsettling, but it's also exciting. There are, in a sense, no wrong answers to the question of whiter the studio of the future, save one: doing nothing.

a CD player or ROM drive detects the semi-reflective layer, either because the player is cheap or old, or new and designed to read erasable CD-RWs discs which have lower reflectivity, the player will reject the disc as unplayable. DVD players may not switch to the lower CD layer when they fail to decode the DSD signal.

Ted Abe head of Matsushita's Audio Technology Group, and his engineers have made hybrid discs and tested them on a wide range of real-world players. 'We have very serious concerns about backward compatibility of hybrid discs' says Abe. 'Our tests suggest that 30% of legacy players will not be able to play them. It's impossible to predict which ones will reject hybrids and it's impossible to do anything about it when they do fail. We stopped research on hybrid discs and said No Way.

David Walstra assures 'We are 100% certain that hybrid discs will play on players if they conform to the Red Book CD standard. We have checked our own DVD players and they play hybrid discs. We can't speak for other manufacturers'

Payl Reynolds, Philips' director of new business development, says the company is now starting pilot production of hybrid discs at Eindhoven in the Netherlands to 'perfect the technology'

Ted Abe, warns that many real world players do not exactly match the Red Book standard, but play most CDs. Their owners will make a lot of noise if they buy discs that do not play.

## **Decaying orbit**

Rupert Murdoch's satellite lovers may be enchanted by spin, but his digital lures for terrestrials seem ill-prepared writes Kevin Hilton

OTHING LASTS FOREVER. The reality is that the really good times are only around for a relatively short period. I wonder if somebody has told Rupert Murdoch that? Probably not, because, in our money and power obsessed world, the majority of people would consider it unthinkable that a rich, powerful figure could suddenly start to look vulnerable and weak. But it can happen.

The media is no different to anything else and so has been pulled and shaped by trends, times and, more recently, technology. The all-powerful press barons, who dominated newspapers in the 1940s and 1950s, slowly gave way to a new breed of entrepreneur, most obviously embodied in Murdoch. While other media groups are exactly that-faceless amalgams of cash and expertise-Murdoch leads from the front. There may be chief executives running the various branches of his empire but, to the public at large, Murdoch is News International/Corp and the Fox Network. This was reinforced by his cameo on The Simpsons, playing up to his megalomaniac image

Now 68 years old, Murdoch has begun to address the question of his successor, as he contemplates retirement and old age

with his new and young wife. His children are cirthe empire. They could be disappointed. In April,

Mark Booth moved from his post as chief executive of BSkyB to head up News International's fledgling new media division, epartners. It is understood that Booth did not want to stay with the satellite broadcaster and had been approached by a 'major Internet provider'. Murdoch did not want to lose him and so engineered the move. No replacement had been announced but it was made clear that it would be someone from beyond the existing company structure, a snub to Murdoch's daughter, Elizabeth.

News Corp is putting \$300 million into epartners, which will count the Internet, interactive television and wireless communication within its remit. Murdoch made his first foray onto the Internet through the British tabloid The Sun and in June announced that BSkyB was joining the growing number of free Net service providers in the UK, the first broadcaster in the country to do so. This move, and the founding of epartners, is obviously part of the growing convergence between traditional media and new forms; arguably these moves were also prompted by Rupe's apparent paranoia over the growing influence of Bill Gates and Microsoft.

Murdoch showed himself to be master

of new publishing technology during the 1980s when he moved The Times and The Sun out of Fleet Street and into new. computer-based premises in East London. With broadcasting, he has revealed himself to be less canny. In the early satellite TV wars, Murdoch adopted the existing PAL standard for Sky Television. This undoubtedly gave him the advantage over BSB, which was courageously attempting to use new technologies (MAC and the Squarial) for a new age of broadcasting.

The price was to be absorbed by its rival. And now there is digital. Sky Digital's launch was delayed and there are signs that all is not well. Murdoch has successfully used price-cutting in the newspaper business and is again applying tricks from one discipline to another: in May, Sky began giving away set-top boxes in an effort to attract more subscribers. Those signing up will pay only a £40 installation fee, but service charges have risen by as much as £2 per channel in some cases.

On a more worrying level, Sky insists that the decoders be connected to the subscriber's telephone line. Many people seem unaware of this and there is speculation as to what information Sky is gathering when its computers connect up with the set-top

boxes. When London Time Out voiced these fears, Tim Allan, Sky's director of corporate communications, repudiated any 'sinister' undertones, saying that only one call a

monthismade, purely for billing purposes. Perhaps it is only coincidence that The X-Files is one of Sky's biggest successes.

Immediately after the free decoder offer was announced, Sky's share price rose by nearly 5%. It fell back again the following day. ONdigital, the UK's digital terrestrial service, soon announced its own special deal, but this did not help its already falling stock. The real winner in this is set-top box manufacturer Pace, although there must be the realisation that the market will change dramatically when affordable integrated sets start to appear later this year.

Sky Digital says it is on course for its target of 1 million subscribers, while ONdigital recently announced that 110,000 people had signed on since its began in November. However, it could be that a purely digital version of television as we now know it is not the future. The US has indicated that the real advance is not more channels, but high definition; HD is not a priority in Europe but interactivity could replace it as the extra component that truly makes a difference. And, despite epartners, it could prove that Rupert Murdoch is a creature of the analogue age who gives way to yet another breed of media overlord.

91

The US has indicated entertainment magazine ing at each other, trying to that the real advance work out who is going to ultimately take charge of is not more channels, but high definition

## **Compress to conquer**

MP3 champions the Internet and threatens the copyright of the record companies. **Ulrike Godet** discusses the file format set to conquer the Internet and broadcasting

P3 HAS BECOME one of the search-words most used on the Internet. Furthermore, its existence is a cause of much anxiety to record business executives. What began as a technology simply intended to make economical use of the telephone network has become a major threat to the operation of big entertainment companies. MP3 is about to transform the way music is sold, and to create alternative opportunities for musicians making their debut on the Net.

MP3-a file format based on MPEG-3 coding-offers a reduction in the data transmission rate of audio files. With it, you can listen to live events via the Net or download a song to hard disk. With current transmission bandwidths and storage constraints, and without some form of data compression, audio transmission is slow and its storage requirements too greedy. One minute of 44.1kHz, 16-bit 'CD quality' audio requires 44,100 samples/s x 2 bytes/sample x 2 channels x 60 s/min—around 10Mb of storage space. Using a 28.8kHz modem, it will take about 50 minutes to download a single minute of music. Clearly this is not going to be attractive to music buyers.

What troubles record companies today, was once a major achievement for the engineers and researchers of the Moving Pictures Experts Group (MPEG). It required extensive research, testing, and endurance, involving engineers from Fraunhofer Institute along others from the Friedrich Alexander University in Erlangen working in the field of highquality audio coding. First intended to transmit speech via the existing 'copperbased' telephone network, the work on AC3 gained pace with the introduction of ISDN. The aim became to transmit not only speech but also music via phone line or other channels, where you have to be economic with data rate.

The first real-time stereo encodingdecoding system was implemented in 1987 to deliver the highest practical quality (for lower bit-rates) to the first MPEG test. Based on collaborative work with AT&T, Thomson Multimedia, CNET, it was completed in 1990.

The decisive breakthrough for audio compression came about because of discoveries in psychoacoustics—the field of research describing the human auditory system. The key issue was to identify the frequencies that could be heard and the perception created when listening to beating sounds. The theory being that signals below the audibility threshold (those outside the perceptible frequency range) are superfluous and may be left out as irrelevant redundant data. Addressing the perception of sound by the human ear is the reason these techniques are termed perceptual audio coding.

The MPEG-family of audio coding schemes shrinks the original volume of data from a CD by factor of up to 12 while still preserving audio quality. Higher factors of reduction that are much better than reducing sampling rate or resolution of samples are also possible. Depending on the algorithms one will get different ratios. Keeping CDquality the different 'Layers' gain different compression factors: Layer-1: 1:4, Layer-2: 1:8 up to 1:10 and Layer 3: 1:10 up to 1:12.

Based on the application of MPEG Layer-3 (MP3), the table shows several data rates and the resultant quality:

Dista Paris	Seconds file	Gaption
8kbps	Telephone	mono
32kbps	AM-quality	mono
64kbps	FM-quality	stereo
96kbps	nearly CD	stereo
128kbps	CD	stereo
256kbps	Studio	stereo
Source frauthore-1	stitute for Integrated Circum	IS http://www.in.fbg.de

High quality audio-coding gave the market of audio-compressing impetus, and a lot of new players and companies appeared. Some used the MPEG algorithm, others used proprietary methods. There are several dominant audio codecs today within two areas of application: streaming or downloading audio files. These include WinPlay3 (Fraunhofer); Audioactive (Telos); RealPlayer (Real Networks); MediaPlayer (Microsoft); and Quicktime 4.0 (Apple). They all enable you to store, edit or arrange the audio data, but players for streaming work at lower bit-rates due to the narrow transmission capacity of the Net and the modem in use.

An evaluation test of the European Broadcasting Union, done at the Institute for Broadcasting Technology IRT

(Institut für Rundfunktechnik) in Munich identifies a direct correlation between audio quality and data rate. Best results were delivered by one ISDN channel with 64kbps. The quality level of MPEG Layer-2 and MPEG Layer-3(MP3) is comparable with good FM radio, no artefacts were only noticed with Layer-3 coded signals at that bit rate. If you want to get CD-quality, the encoder has to work at a bit rate of 128kbps (2 ISDN channels). The evaluation showed that the auditory impression was 'very annoying' when transmitted via a 14.4kbps analogue modem, but improved significantly at the data rate of an 28.8kbps modem. MP3 and Advanced Audio Coding AAC, were also devised by engineers of Fraunhofer IIS, these were the only ones that sounded better than AM radio at that transmission speed

The ongoing work of international standardisation at MPEG is leading to a better prospectus in the field of streaming audio. In particular, MPEG-4 audio provides excellent audio quality at extremely low bit-rates, for example with AAC. On the other hand the increasing capacity of the network promises better interaction of digital content with the transmission speed of the Net.

Today, broadcasting goes on-line. This new possibility has a many benefits, for producers and for the audience. It is a new medium for journalists and programme designers. Editing and production can work in different places and are not dependant on each other. News programmes can be distributed immediately at a lower cost compared to terrestrial, or cable and satellite broadcasting technology. That is mainly relevant for customised programme content or smaller radio stations. Information can be tailored to individual and specialist interests.

Transfer of audio data via the Net has pertinently gained importance in the last few years because of this emerging commercial potential. It is widely believed by experts that revenues of music and sound storage media distributed by the Net will dramatically increase while the turnover forecast of traditional music stores market will weaken. According to a survey of the GWU's WWW Surveying Team at the College of Computing at Georgia Institute of Technology, Atlanta, US, 50%–60% of intermediate and experienced Internet users are going on-line once a month or more >

# Inter BEE 35th International Broadcast Equipment Exhibition

November 17-19, 1999 Nippon Convention Center (Makuhari Messe)



### Show the World What You're Made of

This year marks the 35th anniversary of the International Broadcast Equipment Exhibition (Inter BEE), one of the world's premier events for professional broadcast, video, and audio technologies.

Our 1999 show promises to be the biggest and best yet, attracting even more than last year's record 500 manufacturers and 30,000 industry members from around the globe. Inter BEE '99 will celebrate its milestone by highlighting the digitization of broadcasting and visual production and presenting new audio formats. There will also be symposiums, forums, and seminars hosted by leading broadcasting, audio, and video software producers, and systems hardware developers. Be part of Inter BEE '99. It's a unique opportunity for you to market, network, get new ideas, and show the world what you're made of.

For more information on Inter BEE '99, contact:

Japan Electronics Show Association

Sumitomo Shibadaimon Bldg., 2 Gokan, 1-12-16, Shibadaimon, Minato-ku, Tokyo 105-0012, Japan Fax: +81-3-5402-7605 E-mail: info@jesa.or.jp URL: http://www.jesa.or.jp/bee99/



**Exhibition Categories** 

- Audio Equipment Cameras & Related Equipment
- Recording Equipment
- Editing and Production Equipment
- Electronic Displays
  System Conversion Equipment
- Output Systems Relay Systems
- Transmission Systems Lighting Equipments
- Measuring Equipment Transmission Cables
- ●Electric Power Units ●HDTV Systems
- •Satellite Broadcasting Systems
- ●Virtual Systems ●CG Production Systems
- DVD Systems Multiplex Broadcasting Systems
- Cabinet/Racks Other Related Items

< with an intent to buy, both in the United States and in Europe. They are aged under 26 years and even older ones are active. Music is among the top five products purchased on-line. Other leading products include software and hardware, followed by books. The growing number of Newbies on the Net is increasing all the time.

The biggest expenses for the record industries are in production—pressing the data on to the discs—marketing and distribution. These companies also invest huge sums of money to develop their stars and promote them. When an artist signs a completion contract with his label, more money is spent. Overhead costs make music expensive to distribute. New business models, such as Music-on-Demand, Net Shopping or Internet R@dio liven things up and befit the changing, youngster target group growing up in a purely digital world.

MP3 is the big thing here—the darling of the public. Compared to other audio codecs, MP3 promises viability and profit, it preserves sound quality and Net-users will quickly get their tunes.

Even so the record business is a tad jittery about the infringements of copyrights and royalties, but Michael Robertson of MP3.com looks into the future with less concern. From his net-site www.mp3.com 200,000 visitors download songs daily from more than 10,000 artist-and for free. There are no illicit copies. This business runs on his own concept: either download or buy CDs. MP3.com stimulates the sales and the artists keep their rights while getting 50% of the proceeds. In addition the company is building up a database, keeping track of the fans and where they live-useful for successful liveevents. Robertson talked in an interview with the German lifestyle and computer magazine Konr@d about the advantages for artists and the business promoting them: 'Why shouldn't a record company invest \$20,000 first (instead of \$2million) and wait to see whether a junior musician will succeed on the Net? They

Karlheinz Brandenburg: 'People are smart at finding ways to trade music without being detected. What is needed is a convenient, competitive and legal way of electronic music distribution'

can ask who of their artists are successful and worth investing in.' The attractiveness of MP3 is no longer a matter for newcomers to the music scene. Since stars and divas have also made deals with MP3.com, it has got a little more mainstream. The most recent news is of the live recordings from Alanis Morisette and Tori Amos now available for free on the MP3 net-site.

A major contributor to MP3, Karlheinz Brandenburg, discussed the task of protecting intellectual property rights with journalists at the last AES Convention in Munich: 'We think that MP3 pirating cannot be overcome just by hunting down illegal copies of music on the Internet. Audio coding cannot be "uninvented" and people are smart at finding ways to trade music without being detected. What is needed is a convenient, competitive and legal way of electronic music distribution.'

The Universal Music Group, one of the biggest music companies began by reacting to the force of the market, as the American media announced at the beginning of May. Universal Music Group is probably setting trends with its recent decision to establish a piracy fighting digital distribution system. Testing installations have begun in co-operation with the InterTrust Technologies Corporation, based in Sunnyvale, California, that supports electronic commerce and digital rights management systems. Together they are setting new rules for on-line music purchase. The device is embedded in the audio file and

allows consumers to listen to the music twice for free, but they must then decide whether to buy it or not.

For more mobility and flexibility in using MP3 files you are not confined to your PC. New portable gadgets are about to shake up the market. They look like Walkmans and are called Rio, MPMan, MPLayer3 or Yepp. These devices read the music data directly from a stampsize chip that can be recorded on over and over again, and there are no mechanical parts to reduce the listening quality. Joggers will now be able to enjoy their music in CD quality without vibrations causing tracks to skip.


These solid-state players either work with an integrated chip or flash-ROMmemory cards, or both, at a up to 64Mb of capacity. The music data—compressed MP3 files—are transferred by a PC onto the memory chip from personal archives or CDs via a serial interface. Selection and sequence of your personal favourite tunes can be varied at choice.

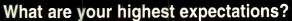
In professional audio there is the the Flashman, a solid-state recorder with no need for revolving tapes or disks, it uses CompactFlash Cards with a storage capacity of 96Mb and are on the market now . This means  $1\frac{1}{2}$  hours of high quality music in MP3 format. It is only a matter of time before the capacity of these carriers increases further. Flashman is also the result of collaborative work between the Corporate Computer Systems CCS Europe and Fraunhofer IIS. The Flashman will enable journalists to record all important broadcast formats such as MPEG Layer-2 and Layer-3 as well as using linear, uncompressed, recording. This direct access to the recorded audio will save valuable time. But data must not be loaded onto the PC or laptop in the way as DAT recorders-five minutes of music will not take five minutes to transfer.

It remains to be seen whether a multifunctional piece of equipment such as the Flashman will change the professionals market when introduced later this year.

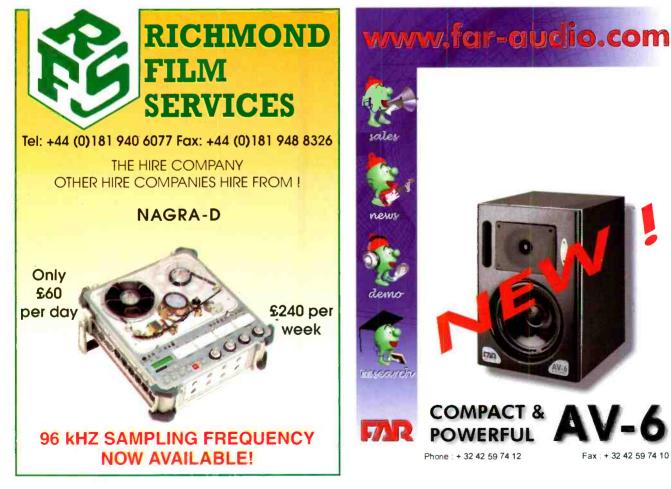


July 1999 Studio Sound









Studio Sound July 1999

Fax: + 32 42 59 74 10

## Time code

Last month we looked at how the different frame rates used in time code arose. Here in part two **John Watkinson** continues with the details of how time code actually works

HE FORM that time-code signals and recordings take today was moulded by the need to record the signal on a conventional analogue audio track. Thus, although the information in the signal is fundamentally digital, it had to be carried in a waveform that was capable of passing through analogue audio circuitry, cabling and media. A further issue was the requirement to read time code at shuttle speed in either direction. This is necessary to facilitate editing or chase synchronisation. Almost any type of signal would do if operation at play speed was the only requirement, but running

at variable speed and in reverse needs more thought.

The characteristics of analogue audio recorders and cabling make it most unlikely that any DC response exists. Analogue tape heads, balanced line transformers, coupling capacitors, and so on, all act as high-pass filters blocking DC. In audio this is actually a good idea since DC offsets cause thumps at edit points, and needless dissipation and offsets in speakers.

Fig.1a shows that a pure binary signalling system is of no use because different bit patterns result in different DC components. Fig.1b shows that pure

binary does not work in a timing sense either. Adjacent bits can be identical, and when serialised there is no change to signify the occurrence of a new bit. There might be a way around this at constant speed, but at variable speed this becomes impossible.

The solution to these problems is the adoption of a modulation scheme known as a channel code. In general, channel codes are designed to get real data down real channels despite the shortcomingsofthose channels. The channel code used for time code is variously known as Biphase, Biphase Mark Code (BMC). Manchester Code (so called because it was raining when it was developed), or Frequency Modulation (FM).

Fig.2 shows how FM works.The information content of the FM waveform has nothing to do with the voltage.Instead information is carried in the times at which the voltage changes from one state to another. These changes are known as transitions. The existence of a transition is all that matters, the polarity is irrelevant. As a result, a time-code signal can be inverted or polarity reversed without causing a problem.

Each bit is allocated a transmission period known as a bit cell and there must always be a transition between adjacent cells. This maintains clock content in the signal irrespective of the data content. In the centre of the bit cell a further transition may be inserted if the data bit is a one, or omitted if it is a zero.

Fig.2 shows that the result of this simple coding rule is that the signal has a rich clock content, which is useful in variable speed applications. It is also DC-free. This should be clear because the waveform for a single one is half positive and half negative and the same is true for a pair of successive zeros. Fig.2b shows that the lowest frequency results on a string of 0s and the highest results from a string of 1s. The fundamentals of these frequencies are only one octave apart and so it should be a relatively easy matter to equalise such a narrow-band signal. An advantage of a DC-free signal is that after heavy lowpass filtering the waveform may be unrecognisable, but the position of the zero crossings on the time axis does not move, hence the use of these to convey the data.

Fig.3 shows what a time-code signal may look like after it has been replayed. The waveform here is called an eye pattern and is obtained by retriggering an oscilloscope and superimposing many traces. Note that there is amplitude variation between the 1s and the 0s because of frequency dependent loss, there is noise added which shifts the signal in the voltage domain and there is jitter, which moves the transitions along the time axis. The decoder has to reject all of these problems.

Fig.4 shows how the decoder works. The first stage is called a slicer. This compares the incoming signal with a threshold and recreates a binary signal with jitter. As the signal is DC free, after slicing the average duty cycle should be 50% so it is possible to modify the slicing voltage until this is the case. Adaptive slicers like this avoid drift.

The jittery binary signal then goes to a phase locked loop that regenerates a stable clock locked to the signal. The phase locked loop contains a phase comparator comparing the phase of jittery incoming transitions with transitions from the oscillator. The jitter results in noise on the phase error. By filtering the phase error, the control signal to the oscillator reflects only the average phase

July 1999 Studio Sound

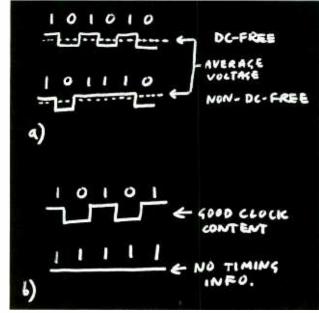


Fig. I: Raw data can not be used for recording or signalling

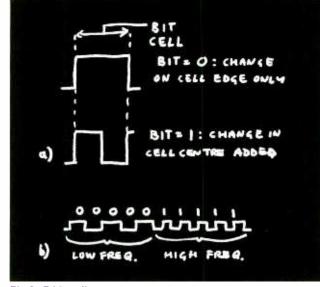


Fig.2: F M coding

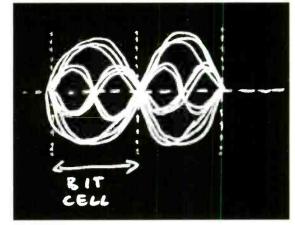
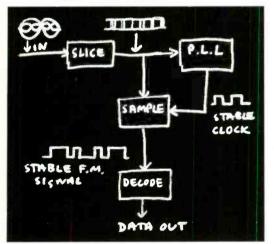


Fig.3: F M eye pattern



### Fig.4: F M decoder rejects noise and jitter

and not the jitter. Fig.4 also shows that when a stable clock exists, it can be used to sample the jittery sliced signal. When successive samples are different, there must have been a transition. When they are the same, there was no transition. The exact position of the transition between the samples is irrelevant and so the jitter can be rejected. In this way the FM waveform can be 'cleaned up' and returned to a stable signal for decoding to binary. As all bits look the same it is important to synchronise the serial data message by beginning with a standardised bit pattern that the decoder can recognise. By detecting this sync pattern, the decoder can then count off the bits and recreate the original binary coded decimal numbers representing the timing information. The sync pattern used in time code is not only unique; it is also asymmetrical so that the decoder knows if the signal is coming from a machine running in reverse.

The time-code data only change once per frame period, but the decoder can obtain higher resolution than this. The structure of the time-code recording is, however, closely defined and the frame always contains the same number of bits. As a result the decoder can obtain higher time resolution by counting the bits through the frame.

Once a decoder has obtained the actual time data from a tape then further

processing is needed to perform useful functions. One of the simplest functions is to position the recording at a predetermined code. This might be used in an editing application or in an autolocator. The required code is entered into the system, and the controller simply compares the desired code with the actual code to determine which way to go. This decision is used to shuttle the tape transport and as the tape winds, the difference between the two time codes will fall. As coincidence is

approached, the shuttle speed may usefully be reduced to prevent an overshoot.

For synchronising two machines together, one of them has to be a master, which means that it runs at a constant reference speed, and the other has to be a slave, which means that it will change its speed to follow the master. In the case of an audio recorder and a video recorder, the VTR would need to be locked to station reference video timing, so it would make sense for the audio recorder to be the slave.

Assuming that a common time-code generator was used when the recordings were made, synchronisation is obtained by comparing the time codes replayed from the two recordings. Clearly this requires two decoder stages. The time code from the master becomes a reference and the time code from the slave is used as a feedback signal. The slave transport is speeded up or slowed down slightly in such a way that the slave time code has the same value as the master time code at all times.

In addition to the obvious requirement for a synchroniser, the slave machine must have some means to accept an external control input. In the simplest case this may be no more than an analogue input that can slightly speed up or slow down the capstan. Different machines have different values of capstan inertia and different sensitivities to the control signal and it will generally be necessary to set up the synchroniser for a particular model of slave recorder.

If this is not done the gain of the system may be too low or too high. The gain is defined as the degree of acceleration of the slave resulting from a given time-code difference. If too low, the accuracy of lock of the slave may be poor; if too high, the slave may hunt about the right speed, slowing down and speeding up alternately and doing nothing for the sound quality.

In more sophisticated systems there may be full control of the machine so that the master can be shuttled in either direction and the slave will continue to follow it. If one machine shuttles faster, it will have to wait for the other to catch up before play can recommence.

# Advertisers Index

ADK 35
Alice Soundtech 83
Amek 63
Amptec 62
AMS Neve IFC
Behringer15
Beyer Dynamic 49
Broadcast India
BSS Audio 60/61
Calrec 29
CD Cyclone
DAR 57
Dialog 4
DK Audio
DPA Mics 18
Drawmer 27
Earthworks 23
Emtec 46
Euphonix 21
Fairlight
FAR
Focusrite 11
Gearbox
Genelec 12/13
Home Service
HW BI 66/67
IBC
Innovason 50
Joe Meek 98
Jünger 94
Lawo 70
Lindos 30
Lydkraft 82
Mackie Designs OBC
Magellan 66
Manley Labs 43
Neumann Bl 66/67
Otari 39
Preco BI 82/83
Protape BI 50/51
QSC BI 66/67
Richmond Film Services
Roxburgh
Sadie 55
Sennheiser BI 50/51
Sennhelser BI 66/67
Sonorus
Soundcraft 99
Soundtracs 19
Spendor 41
SSL 5
Studer 64
Studiospares BI 82/83
Summit Audio77
TC Electronic9
TL Audio 51
Westlake Audio 26

## To show, or not to show?

The trade show season now extends throughout the year setting the exhausting challenge of a perfect presentation every time. Why attend them all?

Dave Caulfield of E-mu /Ensoniq polishes the shop window

ERE'S THE CHALLENGE: To uproot your place of work, transport it several miles and rebuild it, paying special care and attention to decor (lots of plants are nice). If you are very lucky, you have two days to build it. Then you spend several days living in it, including a weekend (for which your staff thank you dearly) and then take it all back again. Oh yes, you may have to do this several times a year.

As you may have guessed, we are talking about exhibitions. Fairs, Shows, call them what you will. Exhibitions are a manufacturer's main opportunity to present their own 'shop window' to the buyer. Gather all the manufacturers under one roof and, bingo, you have a venue that every single buyer will want to visit (that is the theory anyway).

There is no particular season for exhibitions. Related shows (recording, broadcast, postpro and music equipment), take place in most months of the year. The ongoing challenge is always, 'Which ones shall we do?' (quickly followed by), 'Which ones can we afford?' The reason this topic has come up so much recently, is that there has been renewed interest and attention given to the promotion of quite a variety of shows, covering a wide range of interests.

The brutal truth is that not many companies can afford the budget to exhibit at all available shows (if I am wrong, let me know and I will start an exhibition company). Each company has to choose its promotional activities with care. The product line-up has to be considered to see where major opportunities lie, and the budget sliced up between; advertsing, PR, exhibitions, point of sale, and so on. Not every product fits every show, so the decision has to be taken—to partake or to resist?

E-mu/Ensoniq's products cover all of the above interests-so you can imagine that we have an unenviable task of deciding which shows we will have to pass over-never an easy decision, not least because it is generally considered desirable to have a presence at major exhibitions. Every exhibition stands or falls on the number (and calibre) of the visitors. The overall size of the show will determine how much the organisers will spend on show promotion, thereby attracting enough visitors to satisfy the exhibitors-a paradox, because if the potential exhibitors cannot be satisfied in advance that there will be enough visitors, they may not participate in the first place. The launch of each exhibition sees a testing of wills-the exhibition organiser presents the exhibition in the best possible light; 'nearly sold out', 'national TV coverage', while potential exhibitors jockey for the best positions and try to negotiate the price down.

So what makes an exhibition organiser want to do the job in the first place? First, you must understand that there are two distinct types of Organiser; the professional who does it for a living, and the Figurehead, who is usually a member of an industry association.

The former is motivated by profit—it is their business after all, while the latter is usually motivated by the desire to showcase the association and the members—and will often be supported by a professional organiser. There is nothing wrong with either, in principle, and the potential exhibitors can make their own decision, based on the given information. I have to confess that I love exhibitions. It is great to be able to meet customers, observe competitors and contact friends. There is always a high level of excitement in the planning.

However, exhibitions have a lot to do with image and many things can go wrong between the planning stage and the show itself. Those of you who have seen *Spinal Tap* appreciate the pitfalls of trusting a designer to produce the finished article from a quick sketch. The weeks leading up to a show can be tiring, as all the details have to be brought together, while conducting the normal day-to-day business. A loss of attention and an important detail can be lost, until the day of the show of course, and *voilà*—instant *Spinal Tap*.

But what of the visitors? Why aren't there a larger number of visitors? Let us take what is normally accepted as a 'trade' show (one that you would not usually find the public attending). I am mystified why they do not attract a more people. It cannot be cost-I simply do not accept that someone whose livelihood depends on the industry can not justify a visit to an event where they can see most of the industry under one roof, plus the possibility of meeting many of their peers. Is it because it is felt that the suppliers are there only to sell? Well of course they are, but we all have to sell in some way to survive in business don't we?-even if we are selling ourselves.

A show can never exist for its own sake—not for long anyway. Despite the incredible technology at our disposal, I feel that our industry's greatest strengths are derived from direct communication. Yes, its the old 'one on one'. See you at the next show.



Worldwide Distribution by: JOEMEEK Distribution, Quay House, Quay Road, Newton Abbot, Devon, England. TQ12 2BU. tel: +44 1626 333948 fax: +44 1626 333157 e-mail: sales@joemeek-uk.com NYE TAXI

3030

# ive sound is changing

77227777 22477774422 2774

## Broadway is leading the way

Live sound designers are increasingly being asked for the impossible. Thankfully, the Soundcraft Broadway delivers.

Already working hard from Seoul to Scandinavia, Broadway combines an advanced implementation of digitally controlled analogue technology with a flexible, modular system design to take the largest and most complex productions in its stride, effortlessly providing exceptional sound quality and perfect repeatability, night after night.



What's more, it does it from a fast, intuitive and compact control surface that doesn't eat into valuable seating space.

Soundcraft is delivering the future of live sound mixing. You'll find it all on Broadway.

## www.soundcraft.com



BROADW

Soundcraft +44 (0)1707 665000 Soundcraft US 1-615-360-0471



# NEW M-800. Same FR Series Amp Sound Quality and Reliability in a convenient snack size.

Our M•1400 and M•2600 have gained a well-deserved reputation for clean sound, bullet-proof reliabil-

ity and wealth of system enhancing features. Now they're joined by in a new slightly "smaller" size to provide you with a complete family of FR Series High

#### M-800 800 watts @4 ohms bridged 550 watts @8 ohms bridged 400 + 400 watts @2 ohms stereo 275 + 275 watts @4 ohms stereo 140 + 140 watts @8 ohms stereo

Current Power Amplifiers. Log onto our web site or visit your nearest Mackie Dealer and check out the best value amp line in the galaxy.

#### Keeps on cranking when "wall socket" voltage is as low as 90 volts (due to brownouts or very long, thin extension cords).

Outputs: 1⁄4" jacks plus 5-way binding posts spaced for standard banana plugs.

Switchable "soft knee" limiter helps maximize SPL's without over-driving your PA cabinets (or the M+800).

Quick switch configuration for stereo, mono or bridged output.



Inputs: Balanced/unbalanced ¼ "TRS jacks and XLRs plus XLR THRU for easy "daisy-chaining" to M•1400s, M•2600s and other M•800s.

LED display with output level ladder, signal present, overload & channel status.

Detented gain controls calibrated in both dB and volts.

dramatically improve your PA system's low-end response by cutv the bass cabinets'


Variable low-

cut filters can

ting frequencies below the bass cabinets' minimum tuned frequency. 12dB/oct., variable from "Off" (OHz) to 170Hz.

#### Built-in variable

**CD horn EQ.** Constant directivity horns achieve wide dispersion at the



price of reduced high frequency response. The M•800 lets you restore lost treble or just add some sizzle to your PA system's top end.

Generous front panel intake gets its cooling air from the room instead of from inside a hot road case.

**Other cool stuff** (pun intended) that our overworked art department can't figure out how to draw a red callout line to...

• Short T-Design cooling air paths for smoother thermal gradient and thus increased reliability.

• Mirror-polished heat exchanger maximizes heat transfer from output devices, further increasing reliability.

• Fast-Recovery circuit design lets you drive the M•800 into clipping without audible distortion.

• 5-Year Transferrable Warranty.



## M·1400i M·2600

M-800

M-1400

#### **All FR Series Power**

Amps have: • Variable frequency low-cut filters • Limiter with On/Off switch • Detented gain controls calibrated in dB and volts • Selectable stereo, mono & bridged amp modes • LED level display with Signal Present & Overload indicators • Balanced XLR & TRS inputs • XLR thru outputs • Superior T-Design cooling • 5-year transferrable Limited Warranty

**M·800:** 800 watts @ 4 ohms bridged • 400+400 watts @ 2 ohms stereo • Constant directivity horn EQ/Air EQ • 1/4" & 5-way binding post outputs

M-1400 & M-1400i: 1400 watts @ 4 ohms bridged • 700+700 @ 2 ohms stereo • Constant directivity horn EQ/Air EQ • 18dB/oct. subwoofer crossover with 2 selectable frequencies • M-1400: Neutrik<sup>®</sup> Speakon<sup>®</sup> and 5-way binding post outputs; 120, 220 & 100V models; M-1400i: 1/4" jacks and 5-way binding post outputs; 120V version only • Forced-air T-design cooling

# **M·2600**: 2600 watts @ 4 ohms bridged

• 1300+ 1300 watts @ 2 ohms stereo • 24dB/oct. subwoofer crossover with 3 selectable frequencies • XLR thru outputs have selectable full-range, & crossover low /high outputs • Neutrik® Speakon® and 5-way binding post outputs • Forced-air T-Design cooling

©1999 Mackie Designs. All rights reserved. "Mackie" and the "Running Man" figure are registered trademarks of Mackie Designs Inc. "FR Series" is a trademark of Mackie Designs Inc.



UK 0.1268.571.212 France 0.3.85.46.91.63 Germany 0.2572.96042.0 www.mackie.com