



MIDI

The JUNO-106 is a completely new polyphonic synthesizer that accepts all MIDI information. The Juno-106 features three MIDI jacks on the rear panel — In, Out, and Through — as well as a Function switch used to select the send and receive mode for I KYBD, Ill KYBD + BENDER + PGM CHANGE, or Ill ALL. The settings of all front panel controls (LFO, DCO, HPF, VCF, VCA, ENV, and Chorus) can be sent and received using the Exclusive Message in the ALL mode. There are sixteen MIDI channel select buttons on the front panel, enabling you to interface with other MIDI products. Several MIDI devices can then be simultaneously controlled using the MIDI Through jack. All instrumental parts of a composition can also be performed using the data stored in a computer.

ELEMENTAL PARTS

The JUNO-106, 61-key, 6-voice polyphonic synthesizer is easy to operate and packed with exciting functions. The JUNO-106 features a highly stable DCO, the same kind as used in Roland's famous JX-3P and JUNO-60. There are 2 groups (A and B) with 8 banks stored in each group. Each bank stores 8 patches for a total of 128 patch memories. All the LFO, DCO, HPF, VCF, VCA, ENV, and Chorus settings can be memorized. A cassette interface is provided to allow all program data to be stored on a cassette tape.

Since the program data of groups A and B are saved and loaded independently, it can be combined or rearranged as you like.

A memory protect switch is provided to prevent the program data from being accidentally erased.

PROGRAM MEMORY

The DCO's waveforms and ranges are selected by touch pads and the PWM, Sub-Oscillator, Noise and LFO controls are adjusted by sliding controls. The tone color is tailored at will by both VCF and HPF. The VCA has a level slider and ENV/Gate select switch. A Chorus effect is provided to reproduce realistic string or organ sounds. And for the first time in this price class, the JUNO-106 features a portamento function that is effective for both live performances and multitrack recording.

Typical set-ups using MIDI

A. JUNO-106 + other MIDI Keyboards



The JUNO-106 can control another MIDI keyboard. By connecting with its MIDI THRU jacks, the JUNO-106 can also control more than one MIDI keyboard simultaneously.


B. JUNO-106 + MSQ-700



When the JUNO-106 is connected with the MSQ-700 MIDI/DCB MULTI-TRACK DIGITAL KEYBOARD RECORDER, the MSQ-700 can memorize the JUNO-106's performance data.

If two JUNO-106 units are assigned different MIDI channels when writing performance data into the MSQ-700, the two JUNO-106 units can simultaneously perform two different instrumental parts.

C. JUNO-106 + MPU-401 + Computer



The MPU-401 MIDI PROCESSING UNIT allows the JUNO-106 to be connected with a computer to dramatically expand your music potential. For example you can perform all instrumentation parts automatically using the data stored in the computer.

Software planned for IBM, Apple IIe, BBC 'B' and Commodore 64.



Roland (UK) Ltd Great West Trading Estate, 983 Great West Road Brentford, Middx. TW8 9DN Telephone: 01-568 4578

to MIDI THRU

to MIDI IN

to DCB OUT

to DCB IN

800000

JUNO-80

· amamaman

JUNO-60

It took Chicago by storm

Vorld's No 1 Music Trade Show June '84

Best new product in 1984

The ultimate in synthesizer technology

UK RELEASE THIS SEPTEMBER DON'T MISS IT

The new "BIT ONE" heralds the dawn for a new age in synthesizers. It is what every true musician has been waiting for – the ability to control musical expressivity from the keyboard alone.

Sounds Great

The keyboard is completely touch sensitive giving you total control through the velocity of the keys over the attack and envelope of the VCF's, the attack and amount of the VCA's, the pulse width modulation of the DCO's and the modulation rate of the LFO's – all by the way you touch the keys – note by note ...but you'll really have to hear it to appreciate the difference this makes.

Great Sounds

In addition this six voice dual oscillator synthesizer combines the perfect blend of Digital access controls linked to Analogue filters to give a unique blend of the benefits of each technology combined with assignable splitable keyboard, doubling mode, unison feature, stereo output and cassette and midi interfaces.

The Complete System


Designed for simplicity of operation the "BIT ONE" is the first of a new series of modular electronics.

Also coming soon, the "BIT ONE Expander Unit", the "BIT ONE Sequencer" and the "BIT ONE Rhythm Unit".

And The Price

Normally for a synthesiser with all these features, but still not the revolutionary "BIT ONE" sound, you would expect to pay nearly £1,400. Our special introductory offer is an amazing £699.

TRY A "BIT ONE" – & YOU'LL NEVER WANT ANYTHING LESS



Only from

CHASE

LONDON 22 Charlton Street, off Euston Road, London NW1. Tel: 01-387 7626/7449

MANCHESTER 58 Oldham Street, off Piccadilly, Manchester M4 1LE. Tel: 061-236 6794/5

BIRMINGHAM 10 Priory Queensway, Birmingham, B4 6BS Tel: 021-236 8146



20 Denmark Street London WC2

Telephone 01-379 6690 (sales) 01-240 0085 (service)



CHAPMAN STICK SEMINAR

As played by Alphonso Johnson (pictured above) Tony Levin, Nick Beggs and many more ★The Chapman Stick Inc. Case★ Strap and lead

£795.00

(Demo Tapes Available Soon)

GREENGATE DS3

DIGITAL SOUND SAMPLING SEQUENCER We are the main London Agents for the amazing Greengate DS3. Designed for the Apple II plus and II E Computers. This digital sampling and sequencing unit slots into the Apple motherboard, making it a fully enclosed system. All samples can be played on the optional five octave polyphonic keyboard. Demonstration by appointment.

CUSTOMER FILE

For written details on all products, fill in the following:-Name

Product Information.....

Roland

MSQ100 MIDI Digital Recorder **NEW PRODUCTS (August) ROLAND TOTAL MIDI** SYSTEM (Keyboard controllers & modules)

MIDI keyboard controller 88 note, wooden keys touch sensitive split keyboard

MKB-300

MIDI keyboard controller 76 note (touch sensitive) split keyboard

MKS-80

Super Jupiter 8 voice MIDI Poly synth module (19" rack) 128 memory dynamic facility after touch

MKS30+

Planet S 6 voice MIDI Poly synth module (19" rack) can be controlled from any MIDI keyboard

MKS 10

Planet P Midi Compatible piano sound module, eight onboard sounds

SBX80

Sync Box programmable tempo controller. Roland's answer to Doctor Click (phone for the amazing story)

ZEOUENCIAL Ci3CUiTS inc



All SCI Products are stocked at Argents including: -Model 64 sequencer (pictured above) -910 software update -Drumtraks (alternative sound chips now available now considered the best digital drum machine
–Sixtraks -T8 The ultimate. POA

-Prophet 600 with new midi software

PRO I - special price £399 Phone for prices on all other products

D-DRUMS

New concept, add on Digital Percussion Modules. Can be incorporated into any acoustic or electronic drum kit. Features: digitally sampled sounds, totally variable dynamics, interchangeable sound cartridges, can be triggered manually (sticks etc) or by Synths or Sequencers. Call for availability and price

Drumulator

EMU SYSTEMS

Now available from stock the new sound chips for your Drumulator Latin Percussion African Percussion Heavy Rock Drums Special Effects 5 Trigger Conversions Also the New Emu Playing Pads to trigger your Drumulator and Graphic Rhythm Display for Apple computers.



SDS EPS Digital Sampler +E-Prom Blower

The new sampling device from Simmons, Allows the user to sample sounds from Mic, or line source, review sample in RAM and if desired 'Blow'. The sound onto 8 or 16 Kbyte E-prom. This E-Prom can then replace the E-Prom in an SDS7 module and can in turn be triggered from Simmons pads.



RX11 and RX15
DIGITAL DRUM MACHINES MIDI-EQUIPPED RX11 - 16 instrument voices store memory on ROM RX15 – 12 instrument voices store memory via cassete interface

Cassete interface
Phone for availability
NOW IN STOCK
DX7 – FM Polysynth
DX9 – FM Polysynth
PF10 – Digital Piano
PF15 – Digital Piano
R1000 – Digital Reverb
COMING SOON

Remote Keybpard for

RX5 – Remote Keyboard for DX7 ZX1 – Digital 8 Channel Sequencer T8PR – Modular FM sound source for QX-1 CX5 - Music Computer

ROD ARGENTS are Main Agents for the Following:

Wal Custom Bases Oscar Mono Synths CP & Packhorse Cases (awai Electric Pianos MXR Professional Products

THE PRO ROOM


You may book a personal demonstration or take time to evaluate any product we stock, simply by booking an appointment 10.30am - 6.00pm, Monday - Friday.

REPAIR DEPT.

Our service dept. is one of the most professional in England, For all modifications and repairs call Tim on 01-240-0085

Rod Argent's usicstore

15 The Butts Worcester Telephone 611774





E&MM September 1984 Volume 4 Number 7

NEWS

Comment 4
Editor's views.
Interface 6
Readers' writes.
Newsdesk 8
On the hour, every hour.
Newsdesk Special 10
What captured our attention at the recent British Music Fair in London.

HARDWARE/

Roland MPU40132
The Digital Group's MIDI interface is now available in the UK and compatible with

available in the UK and compatible with Apple and IBM PC micros. Katie Robinson checks out the unit and its associated composing software package, MRC.

Cactus MkII Electronic Drums 36
A revised version of ex-E&MM staffer

Pete Kershaw's electronic percussion system: it uses a hybrid of analogue and digital technology. Review by Paul White.

MUSIC

The Creative Technology Institute....38
Formerly one half of Throbbing Gristle,
Chris and Cosey have since leapt to the
forefront of Britain's avant garde electronic music scene. Interview by Dan
Goldstein.



You send in the demo tapes – we review them.

COMPETITION

Win Korg's New MIDI Modules........57
The second part of our competition requires you to read our review of the Korg EX800/RK100 system, and then answer questions about their respective specifications.


TECHNOLOGY!

COMPUTER/

MUSICIAN/

Editorial 77
The saga of MIDI software over-pricing, and what should be done about it.

Who needs SCI? Billy Cowie has come up with some simple software that enables the Model 64 Sequencer to be programmed in step-time.



ot a million miles away from this leader, you'll find the E&MM guide to last month's British Music Fair in London, traditionally the UK music industry's showcase for the new season to come. Like most show reports, it lists most of the significant new products that were on display, and also gives a few clues as to the general trends the various manufacturers' displays showed evidence of.

What it doesn't tell you is what the show's attendance figures were like or, indeed, why the BMF is Britain's only annual musical instrument festival: or why it's open to the trade only, not to the general public. The truth is, like almost every trade show over the last few years, August's BMF saw a Sunday in which almost every dealer in the land journeyed down to London to look at what was new, and three subsequent weekdays when very little business was done by anybody, anywhere. The reasons for that situation occurring are pretty obvious all the music shops are closed on Sundays but they all open again the following Monday - so why do the show's organisers, the Association of Music Industries, persist in closing the BMF's doors to all but members of the music trade?

Well, the reasons for that are mainly historical and not worth going into detail about here, but suffice to say that the AMI is a trade-only body that doesn't want to be involved in running anything other than a trade-only fair.

And in a sense, of course, they're right. The British Music Fair is never going to be the ideal venue for members of the public to cast their eyes over the latest musical goodies. The distances between the hotels are too great for most musicians for one thing, and for another, because so many of the younger manufacturers/ importers aren't members of the AMI, the show no longer covers such a comprehensive slice of the market as it used to.

What's needed instead is a completely separate. independently-organised event, open to all sections of the industry and, of course, Joe Public. 'But', I hear you cry, 'all that's been tried before, and

Fair's Fair

it's never worked.'

Perhaps not. But that hasn't stopped at least one organisation from making preliminary arrangements for a big trade-and-public show (possibly at the Olympia exhibition complex in London) and trying to gauge industry reaction to their proposals before this year's BMF the planned all-comers fair wouldn't take place until August 1985!

Although that plan may succeed, large, centralised exhibitions in one hall do pose problems in themselves. The most obvious one is soundproofing, or rather the lack of it. As anyone who's been to the Frankfurt Musikmesse will testify, lots of exhibitors all grouped together under one large, echoey roof do not make for an environment that's particularly conducive to the objective evaluation of new music hardware. True, keyboard players can wear headphones, but guitarists and drummers generally can't, and in any case, how much bass end can you get out of the cans supplied at most big demonstrations?

The other major problem is simply that of geography, or how to give as many

musicians from as many different parts of the country a chance to see and try out all the latest gear. The usual solution to this is to hold one big fair in London (see above), but how many musicians are going to travel down from Scotland to hear a couple of completely meaningless keyboard demonstrations, especially when they can read about all the new products two weeks later in E&MM or a similar publication?

Not too many, methinks.

E&MM's ideal solution would be to have lots of local shows dotted around the country, at which the local playing community would have ample time and space to evaluate new hardware, without having to travel hundreds of miles or having to be a member of some sort of trade organisation.

Whatever the final outcome, and it may well prove that a combination of the above possibilities will solve the needs of both the trade and the musicians, we remain convinced that music shows, of whatever kind and at whatever level, remain a worthwhile endeavour for all sections of the industry.

After all, no dealer - no matter how comprehensive his stock or how efficient his display - is ever able to demonstrate all the currently available hardware, in ideal surroundings, 100% of the time.



E&MM staff on the Music Maker Publications stand at the recent British Music Fair. From left to right: Terry Day, Dan Goldstein, Stuart Catterson, Linda Catterson, Ian Gilby, Trish McGrath, Dennis Hill.

Editor Dan Goldstein Technical Editor Paul White Production Editor Trish McGrath Consultant Editor (Computer Musician) David Ellis Administration Sandra Young Technical Administration Paul Gilby Art Editor Stuart Catterson Deputy Art Editor Eddie Allen Features Photographer Matthew Vosburgh Staff Photographer Paul Gilby Technical Illustrator Len Huxter Consultants (Music) Warren Cann, Ian Boddy, Geoff Twigg, Paul Wiffen Consultants (Technology) Ken McAlpine, Jay Chapman, Steve Howell, Jim Grant, Paul Williams, Peter Maydew Advertisement Manager Tony Halliday Accounts Secretary Sonja Betts Mail Order/Subscriptions Cheryl May Director Dennis Hill Publisher & Managing Director Terry Day

<mark>Electronics & Musi</mark>c Maker is published monthly by Music Maker Publications, Alexander House, I Milton Road, Cambridge CB4 IUY. 🕾 (0223) 313722. Typeset by Goodfellow & Egan, Cambridge. Printed by Thomas Reed Printers Limited, Sunderland. Distributed by Punch Distributors' Services, London. All material is subject to worldwide copyright protection, and reproduction or imitation in whole or part is expressly forbidden. All reasonable care is taken to ensure accuracy in the preparation of the magazine but Music Maker Publications Ltd cannot be held legally responsible for its contents. The Publishers cannot assume responsibility for the return of unsolicited manuscripts, photographs, artwork, or projects. Permission to reproduce printed circuit board layouts or to market kits commercially must be sought from the Publisher.

Subscriptions: UK £15.50, Europe & Overseas (surface) £16.20, Europe (airmail) £23.50, Overseas (airmail) £37.50. Binders: £3.95 (inc. postage).

C Copyright 1984 Music Maker Publications Ltd.



JUNO 6 P/Synth with arpeggiator
JUNO 106 NEW Midi P/synth
JX3P Preset/Programmable P/Synth
JUPITER 6 Midl split key/d P/Synth
JUPITER 8A Queen of Roland!
SH101 Mono synth
MKB1000 New Mother Key/d
MKB 700 NEW Mother Key/d
MKS Modules MSQ100/700
GR702/707 Guitar Synth
TR909 Rhythm unit

ROLAND IN STORE DEMO featuring the illustrious Alan Townsend of Roland UK scheduled Wed 26th (check first) DX7 P/Synth
DX9 P/Synth
PF10/15 P/Synth
CE25 Digital Drums
RX15 Digital Drums

NOW IN! DX7
RAM 1 Cartridges
complete with 32
new sounds £69

YAMAHA's DAVE BLISTOW (Ha So!) scheduled for IN STORE DEMO early October Don't miss it

> CX5 Computer coming soon R1000 Reverd in stock

Poly 800 P/Synth Poly six P/Synth Poly 61 P/Synth RK100 Remote DDM110 Rhythm DDM220 Rhythm EPS1 Piano/Stgs CX3/BX3 Organ Trident II MS10 £179 CX3 organ £550 BX3 organ £899

ALL READY FOR HANDS ON CHOPS F X15 S 250 T A-8 E NSTOCK X MONTHS'

INTEREST

語

REDIT

2

SELECTED

ITEMS

SESSION FENDERS H/H VAMP OHM VAMPLIFIERS

OSCAR TOONTH OSCAR TOONTH OHERE SYNTH POLARIS SYNTH FENDER, ARICH (NO) FENDER, RICH (NO) FENDER, RICH (NO) FENDER, ARICH (NO) FENDER, RICH (NO) FENDE

TAMAYAMAHA >

THE NORTH'S
most dedicated
SCI Dealer
we love it!
Phone re
INSTORE
Demo

CIRCUITS INC SEQUENTIAL

PERMANENT DEMO:

DRUMTRACKS
64 SEQUENCER
9W DISKETTE C/W

PROPHET 600
COMMODORE 64 COMPUTER

love it!
ione re
STORE
Demo
ig
Pau' Wiffen
of SCI

ALL EQUIPMENT
ADVERTISED HERE IS
AVAILABLE AT
FLASH ST
ELECTROMUSIC
BOLTON
AND
DOUGIE'S MUSIC
5 CHESTER ROAD
NORTHWICH
FOR NOW PLEASE USE
0606 782522
FOR ALL ENQUIRIES

COMPETITIVE PRICES P/EX EXTENDED GUARANTEES ACCESS VISA H.P.



Write to: Interface, E&MM, Alexander House, I Milton Road, Cambridge CB4 IUY

MIDI and the Micro

Dear E&MM,

I am currently running several synthesisers from a Commodore 64 via MIDI and appropriate software. Is it possible to sample sounds through the CBM 64 as you can with the Apple/Decillionix or Spectrum/Ricoll systems?

Pete Chelmes Auckland New Zealand

Our recent July issue carried brief details of a sound-sampling add-on for the Commodore 64 to be released soon by Autographics, to compliment their Microsound 64 Keyboard. We hope to publish a full review as soon as the hardware/software becomes available. In the meantime, further details can be had from Autographics, 3a Reading Road, Henley-on-Thames, Oxon PG9 1AB, UK.

BeeBMIDI 4?

Dear E&MM,

I have been following your series of articles about using a BBC Micro to control a MIDI synthesiser, and am very impressed by the potential of the system. However, I wish to drive a Juno 106



synthesiser rather than a Yamaha DX7/9: when can I expect the necessary software for this combination?

Lee Jones Wirral Merseyside

BeeBMIDI's designer, Jay Chapman, is currently putting the finishing touches to multitrack polyphonic sequencing software to drive all MIDI synths, which should fit your requirements admirably. You can also look forward to a similar voice dump program to that published for the Yamaha DX7 in E&MM July, but this time designed specifically for the Juno 106.

A Matter of Course

Dear E&MM,

I have been actively engaged in both playing and writing many types of music for the past six years, and last year went to the Colchester Institute to study a degree in music. The course was something of a disappointment and the electronic music course offered did not in fact materialise. As I want to work in, and ultimately own, a studio, I feel that although my knowledge of music synth-

esising, recording and studio techniques is fairly comprehensive, I cannot hope to pursue this career without further education in the above topics.

To this end, I would be most grateful if you could supply me with a list of colleges or universities that provide a course similar to the one outlined. Although UCCA provide a booklet detailing universities, they do not outline any other possibilities.

Max Howarth Edinburgh

What can we say? 'Home Studio Recording' July '84 contained 'A Guide to Recording, Electronic Music and Popular Music Courses in Britain', with details of all relevant training courses. Back issues available at £1.20 from our Mail Order Department.

We have no doubt that reading HSR regularly will supplement your recording knowledge, but it's worth keeping in mind that you don't need a university degree to set up a small studio! And from small beginnings...

On the Right Track

Dear E&MM,

Is there any chance that in the near future there will be a supplement in E&MM on portastudios? I have read through many rave reviews of the Fostex X15 and Cutec MR405, but as yet no comparisons have been made.

I would be grateful if you could publish a comprehensive review of personal multitrack machines, as other supplements in the past have helped me to choose equipment which is invaluable now!

Thanks anyway for being around for the past four years.

Richard Woodward

Folkestone

Up to September '83, E&MM regularly carried reviews and features related to recording, but as this aspect of the magazine expanded due to the 'home recording boom', we found ourselves with less space to devote to electronic instruments and music. So from the recording side of E&MM our sister publication, 'Home Studio Recording', was born in order to devote more space to studio equipment reviews, interviews, and techniques. We're sure you'll agree that in the long run this decision serves both recording freaks and electronic/computer music enthusiasts best.

Chip On His Shoulder

Dear E&MM,

I have now been waiting several

weeks for the supply of a 74C922 chip to enable me to complete the Bass Pedal Synth project featured in E&MM April '84, and have been told that the chip is unlikely to be available from Watford Electronics, or indeed anywhere else. Perhaps you could suggest an alternative as well as any circuit modification which might be necessary to accommodate the other component(s)?

T Dawson

Bath We are sorry you are experiencing difficulties obtaining this chip, and can assure you that at the time the project was designed, the 74C922 chip was in plentiful supply. Our enquiries to component suppliers brought to light the rather disturbing news that the average waiting time for this chip is now something in the region of two years! However, the latest news is that the worldwide shortage problem is improving. and we will let readers know as soon as we are aware of the chip being restocked. Further, if there's any component supplier out there holding a supply, please let us know!

We regret that no alternative to the 74C922 chip exists.

Voice Over

Dear E&MM,

I am interested in buying a Vocoder plus a headset, but am having trouble actually *locating* any of the less expensive models. I'm desperate (mainly because I'm not a very good singer!) so is there any practical advice you can give?

Kevin Baldwin Beckenham Kent

The only budget Vocoder still being manufactured (as far as we're aware) is the Roland SVC350, retailing at around £680 – not exactly 'cheap'. However, you

may find secondhand versions of the Korg VC10 (which comes complete with keyboard and mic), the Powertran ETI Vocoder, or (if you're very lucky) the excellent Roland VP330 Vocoder Plus.

Headset mics, no doubt due to consumer interest, are now being produced by many manufacturers, Boss and Shure to name but two. The Boss RH11M Stereo Headphones with Mic currently retail at just £69.

Incidentally, Advanced Music Synthesis (E&MM Nov '81) investigated the theory, technology and history behind vocoding.



NEW: MSQ 100 ● GR700 ● MKS 30 & 80 ● MPU 401

● MKB 1000 & 300 ● SBX-80 ● MCP-8

RRP £1199

£98 £49 £46 £46

£54

18a Soho Square, London W1V 5FB, Tel: 01-434 1365









DX7, DX9, PF10, PF15, MT44 IN STOCK NOW PRICE ON APPLICATION

MC-202

DEOSS

New DR110
New Hand Clap
New Heavy Metal Dist
New Perc Synth
CE-2 Chorus
BF-2 Flanger

New DD-2 Dig Del 800m.s. £129 New DR 110£98

JUNO-60

ITD

OFFER

WHILE

SEGUENCIAL CIRCUITS PRO UNE €375 PROPHET 600 POA PROPHET I POA PROPHET T8 POA

+ NEW Digital Drumtrax Sixtracks 64 K Seq POA POA

OFFER
RRP £399 PRICE £185 inc. P&PI

FEW

DM-2 Delay.
CE-3 St Chcrus.
PHI-R Phaser.
SD-1 Super Overdrive.
DS-1 Distortion.
CS-2 Compu Sust.
New TU12 Digital Tuner.
TW-1 Touch Wah.
OC-2 Octaver.

£539 inc. P&P





AS ADVERTISED ON T.V.

● Bass, snare, 2 toms. Cymbal and HH ● Use sticks or hands ● Drum pads are fouch sensitive ● Tom Tom 1 can be tuned over a sensitive Tom Tom 1 can be tuned over a 5 octave range 3 separate 16 beat memories allow storage of patterns. Each memory may be layered indefinately with patterns 4 Accent button © Roll button comes with leads to plug directly into-your Hi-Flygultar amp.

Rec Retail Price £99.95
UNREPEATABLE OFFER WHILE STOCKS LAST FULLY GUARAMTEED

Inc. pet

inc pap



West End agents for HAMMOND DIGITAL PERCUSSION DPN-48 Real sound and great programming £575.00 inc.

CENTRE

POA

POLY 800

KPR77 £224 inc P&P

NEW MEM MOOG Seq .. POA

CARLSTRO

Marlin 150-6 New Stingray Bass 150 £169 Cobra 90 KBD Combo £228 Hornet 45 KBD Combo £158



UK'S LARGEST SALES & SERVICE CENTRE

NEW USA FENDER STD STRATS

with trem with case INC P&P £359 New Squiers from £175. Phone or write for details. New Precisions RH,

LH and Fretless, Seletion, £299, All httech amps in stock, Detailson, application B300, 300W bass amp parametric, complete, soiled £299. 1982 4-bolt strat, small headstock. Two in the boxes offers.

BOND GUITARS

We are central London's agent for these remarkable new instruments.

Phantom Chrome Hardware - Less Trem with case Phantom Chrome Hardware - With Trem with case £490.00 £525.00 Phantom Gold Hardware - Less Trem with case Phantom Gold Hardware - With Trem with case £515 00 £555.00 In Stock Now

Best SESSIONETTE 75 Guitar 1212 SESSIONETTE 75 Guitar 2x10 SESSIONETTE 100 Bass 1x12

€56

| SALE SALE SAI | LE SMI |
|-------------------------|--------|
| SECOND HAND KBDS | |
| Korg Trident | £750 |
| Moog Opus III | £299 |
| Crumar Stratus | £299 |
| JD8'MC4'ODB | £2250 |
| Studio System: KBD, | |
| VCO VCF, VCA, ENV, MIX, | Phaser |
| Two Racks | £495 |
| Raland 505 Paraphonic | £195 |
| Hohner Cravinet | £119 |
| Wusfitzer Pianos | £325 |
| Rhodes 73 from | £375 |

| THIRD IN COURT DOOR STATE OF THE PARTY OF TH | 27.0 |
|--|---|
| Korg Micropreset | £95 |
| Teisco 607 Mono | £115 |
| Korg CX3 Organ | £425 |
| NEWKBDS | |
| Korg MS 20 | £210 |
| Korg MS 10 | £149 |
| | |
| Jen SX 1000 | £115 |
| Moog Roque | £189 |
| | Korg Micropreset Teisco 607 Mono. Korg CX3 Organ NEW KBDS Korg MS 20 Korg MS 10. Casio CT7000 Jen SX 1000 |

| • | Memory Moog | £1095 |
|---|-----------------|--------|
| , | Moog Source | £395 |
| , | Roland JP6 | £1099 |
| , | Roland HP400 | £599 |
| | NEW SOUND EQPT | |
| • | Roland 501 Echo | £395 |
| | Roland 555 Echo | £439 |
| , | Roland PV Synth | . £210 |
| | | |

| ESALESALESALE S | ALE SLAE SALE SAL |
|---------------------------------|--------------------------|
| S/H SOUND EQPT | Bass KM60 mixer £169 |
| Roland Rack guit pre amp £99 | Twin Reverb std£299 |
| Roland Rack Bass pre amp £99 | Twin Reverb JBL £399 |
| Roland Rack 31 band Eq £155 | Vox AC30 Blue spkrs £229 |
| Roland Rack 8 ch line mix £99 | SECOND HAND GTRS |
| Roland Rack VCA 800 £265 | Strats from £299 |
| Marshall 100w 8 > 12 stack £499 | Tele Deluxe£275 |
| Pr JBL Decade L26 £350 | Trauis Beam£385 |

Production Products

244 PORTASTUDIO £539 nc P& P Remotes, punch-ins, flight cases for 244

| 234 Syncaset | POA |
|--------------------------------------|-----|
| 122B Master cassette 2 speed | POA |
| 32 Open Reel Master | POA |
| 34 Open Reel 4 on 1/4" | POA |
| 38 Open Reel 8 on 1/2" | POA |
| M2-A 6 4Mixing Desk | POA |
| M/30 8 4 Mixing Desk | POA |
| Enhancement Series in stock eg | |
| PE-40 4 Band 4ch Parametric | POA |
| PB-64 64 way Patch Bay | POA |
| plus all Teac multitrack accessories | |
| cleaners demagnetizers cables etc. | |

TASCAM MULTITRACK PRIMER

Well written, extensive book on how to get the best results from the smallest of setups.

£4.99 postage free



OTHER FOSTEX PRODUCTS

| OTTENT OF EXTRODO | |
|-----------------------------|-------|
| Mains adaptor for X-15 | £22 |
| Orange punch IN OUT for X15 | £4.95 |
| A-8 Open reel 8 on 1/4" | POA |
| B-16 Open reel 16 on 1/2" | POA |
| 360 8/4/2 desk | POA |
| 3070 Compressor/Limiter | POA |
| 3180 Stereo Reverb | POA |
| WE GUARANTEE THE | |
| ABSOLUTE | |
| LOWEST U.K. PRICE | |

ON ALL FOSTEX PRODUCTS

STUDIO 4

EXCLUSIVE IMPORT



Double speed • Simultaneous 4 chann recording . Track send for easy bounding . Individual Chimonitoring • Footswitch of • Pan • Aux effect loops • Mix £345.00 and monitoring line out

YAMAHA MT44 £309
Other bits in stock

| MIXERS (See Tascam & Fostex) | | | |
|------------------------------|---|--|--|
| MTR 6:4:2 Unbeatable value | ı | | |
| BOSS 6:2 Pan E.Q. Effects | | | |
| DIGITAL DELAYS | ı | | |
| Roland SDE 1000 | ı | | |
| Roland SDE 3000 £699 | ь | | |
| Boss DE 200 | a | | |
| Boss DD 2 Pedal £129 | , | | |
| Ibanez DM 200 £399 | 8 | | |
| (h | , | | |

Maxim Dual Delay

Yamaha Midi

To Sono Soundhouse Mail Ord Evans EP 100 £89 Evans Mini £69 Boss DM2 £69 ROZZ R-8 £49 200 m.s. Prease send we work when Address Manie

reat British Spring £229 £132 Accessit Spring Vestafire Spring 19 £219 Aces Spnna 19' £89 Yamaha Digital RV 1000 . €459 Alantex Rooverb Spring £39 COMPRESSOR'S/NOISE GATES

REVERBS

FOSTEX 3070 Comp limiter 19" POA Vestafire 19" £225 £52 £52 Accessit Compresso Accessit Noise Gate MISCELLANEOUS

Freehost 38 London W.E. BOL Securited MPC Sync Trac (Drum Machine-Tope) £39

HE DESTITUTE HE WE ACCOUNT NO Be settle the the true to be start of the Hole of E

P&P inclusive in all prices 24 hour despatch Cheques 7 days Telephone orders welcome

EMM-9-84



MUSIC

UK Electronica

Please note that the ticket prices announced last month for the UK Electronica festival were in fact correct only for tickets purchased in advance. The full price list is as follows: Daytime -£4.00 in advance, £5.00 on the door (includes £1.00 food voucher): doors open 11,00am. Evening - £3.00 in advance, £4.00 on the door: doors open 7.30pm.

Also, we heard just before going to press that Computer Music Studios will be holding a day-long demonstration at the event, being held this year at Sheffield University Campus on Saturday, September 8.

Further details from the organisers: Inkeys, 50 Durell Road, Dagenham, Essex RM9 5XU.

lan Boddy - On Stage

Newcastle Media Workshops are playing host to Ian Boddy on September 22 at 7.30pm for an evening of electronic music. Ticket information from Newcastle Media Workshops, Bells Courts, Pilgrim Street, Newcastle Upon Tyne. & (0632) 322410.

German Oddities

Conrad Schnitzler, founder member of Cluster, has made available (through Transmitter Cassetten) a box of 12 previously unpublished albums in cassette form. Container T1-T12 consists of six C90s worth of new material at a cost of DM600. Contact Transmitter Cassetten for further info and their current catalogue, at Medienexperimente, D-6941 Lohrbach, West Germany.


News has also reached us from Germany about a new music cassette from Peter Kaminski: Synthesis. A mixture of EM styles ranging from Bach fugues, through Tangerine Dream to modern rhythmic synthesis, acoustic instruments are nowhere in sight on the album, the music being performed mainly on MIDI synths (two DX7s, SCI SixTrak, and Roland JX3P) controlled by a Commodore 64 and run by software and interfaces designed and developed by Kaminski himself. Copies are available from Electronic Music Productions, Peter Kaminski, PO Box 5026, 4709 Bergkamen, West Germany. Cost to residents of European nations (inc. postage airmail) is DM13 (IMO or Eurocheque), Overseas DM15 or \$6.

Computer Love

Due for release about now is a new film Electric Dreams, the plot of which centres around a home computer that 'falls in love' with the girl upstairs. Wait up, what's that got to do with E&MM? Well, it so happens that the film soundtrack features the likes of Philip Oakey, Culture Club, Helen Terry, Jeff Lynne (ELO), Giorgio Moroder, and Heaven 17. The film may not win any Oscars, but the soundtrack - combined with some impressive Tron-like computer graphics saves the day. We especially liked the part where the (home?) computer composed high-tech pop totally unaided, yet with the sound capabilities of a Fairlight. DX7, and Drumulator combined: and not a MIDI link in sight - strange . . . The original soundtrack is etched on Virgin Records, V2318.

HARDWARE/

Alternative Linn



Alternative percussion sounds are now available for the LinnDrum from Syco Systems, who've set up a special demonstration computer program to play any of the 100 available sounds on demand. Prices range from a single chip at £35.00, two at £45.00 and four at £65.00 (all prices plus VAT). An expansion board to increase the maximum number of steps per song (from 99 to 250) is also available.

Further information from Syco Systems, 20 Conduit Place, London W2. 28 01-724 2451.

Tubby Synth

The Tubby Drum Company have come up with a nice idea in the shape of their Tubby Synth percussion synthesiser. Tubby Synth comes complete with eight Tubby Drum mic pickups, one of which is placed inside each drum shell or under each cymbal of an acoustic drum kit, an eight-channel stereo mixer, and a drum synthesiser section incorporated into each channel.

Each input channel allows the user to balance the levels of acoustic and synthesised sound and create the desired synth drum effect, and also offers an input sensitivity control and a pan pot for placing the drums in a stereo mix. Eight XLR input and output sockets are provided (as well as master L and R outputs), so that the drums' sounds can be given further individual EQ and treatment at the main mixing desk. A headphone socket and volume control will no doubt prove useful, while a Sequencer input socket on the back panel allows the Tubby Synth to be controlled by any sequencer with a Centronics D output

The Tubby Drum Synth carries an RRP of £695.00 (inc. VAT) and further info can be had from the distributors, Musimex, at their new address 46a Mar-Iborough Road, London N22 4NN. 8 01-881 6060.

Judging was recently completed for the Carlsbro Competitions, featured over four issues of E&MM earlier this year. Details as follows:

January '84 Competition: Winner D W Fox, Leicester Prize Scorpion Lead Sound Dealer Carlsbro Centre, Leicester.

February '84 Competition: Winner Jerry Cameron, Southend-on-Sea Prize Cobra 90 Keyboard Combo Dealer Honky-Tonk Music, Southend.

March '84 Competition: Winner Tim Williams Prize Marlin 6-150 PA Mixer Amp Dealer R & T Music, Cumbria.

April '84 Competition: Winner Mark Duffield, London Prize Cobra 90 PA plus two 2x10 150W Speakers Dealer Rose Morris Ltd, London.

Congrats again to the lucky winners...

CORRIGENDA

DX7DUMP (E&MM August '84) The *SAVE command for the machine

NEWSDESK/

code should have been as follows: *SAVE MC CA3 DOO

You can thank an error in the Watford DFS manual for that one – but the rest of the DX7DUMP errors are all the author's (Chapman hangs his head in shame!). He's also set the keyboard links on his BBC Micro so that the beast boots up in screen MODE 3 – if you haven't, you might like to add the following line to DX7DUMP: 10 MODE 3

Finally, alter the lines below to read as shown in Figure 1.

reader has succeeded in using this device by changing the values of R2 from 15K to 47OR, and R3 from 220R to 100R. To solve the problem once and for all, we're arranging to supply an optoisolator with the right specification at the amazing price of only £2.75 (inc. p&p). Please send orders to Mail Order Dept, E&MM, Alexander House, 1 Milton Road, Cambridge CB4 1UY, making cheques/POs payable to Music Maker Publications Ltd, and allowing 28 days for delivery.

from synths (equipment and techniques), to electronic percussion devices, interfacing, synths in the studio, and interviews with leading exponents of synthesiser music. This 160-page publication will be available from Zomba Books, price £4.25, and a full review will follow shortly in E&MM.

Markk Lomas has sent us details of a new agency he's formed aimed at eliminating the expensive promotion stage that many bands have to go through on their ways to the teach.

their way to the top.

The list of facilities on offer includes a musicians' contact service, promotion of bands to record companies, photography, video, preparing demos and leaflets, mailing, and so on, all at reasonable prices. For further info and rates, send an SAE to: Markk Lomas Agency, 2 Chichester Rents, Chancery Lane, WC2A 1EG. © 01-404 5737 or 01-504 8582.

The Hi-Fi Show, Heathrow Penta Hotel, Heathrow Airport – September 6-9 (6-7 Trade Only).

Seventh Personal Computer World Show, Olympia 2, London – September 20-23 (£3.50 Adults/£1.50 Children).

Second APRS Digital Seminar, BAFTA Theatre, Piccadilly, London – October 29.

2390freq\$=STR\$(freq):IF lNSTR(freq\$,".")=0 THEN freq\$=freq\$+"."

2510pitch\$=" "+MID\$(note\$, pitch MOD 12 + 1, 1)+MID\$(sharp\$,
pitch MOD 12 + 1, 1)

2520IF pitch >= 3 THEN pitch\$=pitch\$+STR\$((pitch-3) DIV 12)+" "

ELSE pitch\$=pitch\$+"-1"

Figure 1.

BeeBMIDI

In order to ease the problem of obtaining the opto-isolator for this project, the magazine specified a different opto-isolator from that used in Jay Chapman's prototype. Unfortunately, the Maplin opto-isolator does not seem to be fast enough for the job, though at least one

STOP PRESS

September 28 sees the release of *The Complete Synthesiser Handbook,* written by Michael Norman and Ben Dickey. A preview of the contents looks mighty impressive, with chapters ranging



4/8 SMALLBROOK QUEENSWAY BIRMINGHAM

021-643 4655 SUMMER SALE TIME

Grab an Ibanez Guitar with 20% OFF
What about a Washburn – 20% OFF
EX -- EX -- EX Digital Delays from \$175 -- Ibanez DM2000 (3)

FX - FX - FX Digital Delays from £175 - Ibanez DM2000 (3.2sec!) £299

Tokai Guitars – Daft Prices – Rave Reviews

AND THERE'S MORE...

Recording Gear; Accessories – Hear It!
Take advantage of us – buy a Tascam 234 for £450!

AND IN THE DRUM STORE . . .

Simmons (super) & M&A Kits SDS7, SDS8 All Colours in Stock!
You (Yes you!) can afford Simmons Digital Claptrap £99!
Masses of Programmable Rhythms from Roland, Yamaha, Korg, etc.

SPECIAL KEYBOARD OFFERS Roland MC202 – £165 – Can You Risk Missing This? Casio & JVC – Special Discounts

Units by Roland, Korg, Yamaha WHICH MUST GO – NO SENSIBLE OFFERS REFUSED
The New Korg Poly61M is here – Stick that on your interface! – Software coming out of our ears

ALL PRICES INCLUDE VAT AT J&C!



J&C 4-8 SMALLBROOK QUEENSWAY, BIRMINGHAM B5 4EN

ACCESS - VISA - AMEX WELCOME - MAIL ORDER - GREATI





BRITISH MUSIC FAIR '84

The products that made headlines at the Association of Music Industries' annual London get-together. Dan Goldstein



or those not in the know, the British Music Fair is the most important event in the UK music industry's calendar, and while it pales into insignificance by comparison with the big multinational shows (at Frankfurt each February and Chicago every June), it's the one exhibition just about every dealer in the country gets along to, even if it's just to order another dozen or so trumpet mutes.

It generally acts as a launchpad for a good many new music products from manufacturers both British and foreign, and this year's show was no exception, even if many of the goodies on show had already been seen in alternative guises.


There were several themes running through the show from an electronic viewpoint, but perhaps the most important was the return of the modular synthesiser.

Korg and Yamaha were both showing performance keyboards, Korg's RK100 is designed specifically to link up with their EX800 MIDI Expander (you can win both of them in our free competition, see elsewhere this issue) while the Yamaha KX5 also transmits and receives information along the music world's most infamous communications bus: Dave Bristow was demonstrating it – along with its full-size brother, the KX1 – to the world and his wife in one of Yamaha's many demo rooms.

Roland's variation on the same theme – the Axis – won't be here until December, but they had an altogether grander form of modular system on display. First unveiled over a year ago, their MIDI-based 'mother keyboard' system should be available by the time you read this

Basically, you start off with a choice of two free-standing controlling keyboards: the MKB1000 (£1665), which has an 88-note wooden keyboard, or the MKB300, an altogether cheaper (£990) but only slightly nastier version. Both 'mothers' look very elegant, if a little on the delicate side considering that many musicians will no doubt want to use them on stage.

You've then got a choice of two rackmounting polysynth modules and a piano module. The latter is the MKS10 (or 'Planet P', as Roland would have it) which offers eight piano-type sounds and, like the others in the range, fits in a standard 19" rack and is fully MIDI-compatible. RRP is £990. The synth modules are the MKS30 ('Planet S') and the MKS80 ('Super Jupiter'), priced at £875 and £1800 respectively. Both have a lot in common with established Roland polysynths, notably the JX3P and Jupiter 6/8, and like the former, programmer add-ons are available for those unused to digital parameter value selection. The Planet S can be used with the already-established PG200, while the Super Jupiter has a 19" program-





Roland MPG80 programmer.



d-drum and sound chips.

'Both Roland's mother keyboards look very elegant, if a little on the delicate side considering that many musicians will no doubt want to use them on stage.'



Roland MKB1000 Mother Keyboard.

ming module of its own, the MPG80, RRP £395.

Hats off to Roland for taking the modular idea a step further than anyone else (MD Brian Nunney sees it as being 'the only way forward'), but whether many will be prepared to pay the new gear's formidable asking prices is a question only time will answer.

The 'Big Three' Japanese concerns weren't the only ones showing off modular systems, though. Italians Siel were one of the first to exploit the potential of expanding synths via MIDI when they released their Expander at the beginning of the year, and two further developments should ensure that their system remains competitive. The well-known Opera 6 polysynth has been re-packaged as the DK600, and new features include fullyassignable MIDI Channels and programmable keyboard dynamics: it's gone down in price too, to £999. Siel were also demonstrating a number of software packages for their own MIDI hardware interface, among which was the Expander Editor program, which displays an Expander's internal circuitry as a graphic representation of the DK600 control panel, and allows the user to adjust individual parameters accordingly.

Oberheim's aptly titled Xpander (see review elsewhere this issue) was drawing a lot of attention in the Atlantex room, and deservedly so, whilst Yamaha's modular DX rack (effectively eight DX7s in a 19" box for something in the region of £4000) has undergone a visual facelift and an ID change, from T8PR to TX816. Whatever it's called, it should prove immensely popular with wealthier musicians once it goes on general sale sometime in the ensuing months, especially if Yamaha's screen dump program for the CX5 (more of which anon) can be made compatible with each individual module, which will make programming the things a lot easier.

Siel UK were also demonstrating MIDI sequencing software for both the Spectrum and Commodore 64 (the latter package looking particularly impressive), while the company have also succeeded in modifying an interface to work with the BBC B, with production models on the way. Certainly, Siel's display showed them to be one of the most forward-looking of UK keyboard importers, and with the prospect of some new all-digital synths not too distant, their future looks rosy indeed.

Still, they weren't the only ones exhibiting MIDI software.




The magic of the blue boxes

"...The most exciting advance in enclosure design for years..." "...High velocity sound, stunning energy levels..." "... Amazing!..." SOLE NORTHERN STOCKIST

JSG

104-108 Main Street, Bingley, West Yorks. Tel: 0274 – 568843/564389 CARL or JOHN



NEWSDESK SPECIAL

Jellinghaus Music Systems were tucked away in the company of Rosetti, who illadvisedly stayed away from the main part of the show and exhibited instead at the Electronic Keyboard & Organ Trade Fair at the Connaught Rooms, thereby ensuring that almost nobody genuinely interested in the JMS stuff actually got to see it. I managed to, but only after being informed of the software demonstrations' existence by Wolfgang Jellinghaus himself.

'Jellinghaus' singlechannel analogue-to-MIDI interface should confidently undercut most of the competition, if the German price of £150 is anything to go by.'

JMS were in fact one of the first companies anywhere to start designing and marketing MIDI software, and their new Recording Studio package should be music to a good few computer musicians' ears, offering as it does 12 tracks of fully polyphonic, real-time note storage, complete with assignable MIDI Channels for each track and some basic editing facilities, and all at a very competitive £99.

The Germans are also close to releasing two bits of hardware that should be of interest to a good many modern musicians. First off is a single-channel analogue-to-MIDI interface that should confidently undercut most of the competition if the German price of £150 is anything to go by, while Jellinghaus' Master Synchroniser does the same job (give or take a couple of pulses-perquarter-note variations) as the Doctor Click et al for a fraction of the price. It's to be built in England and should be in music shops before Christmas.

Lastly on the software front are Yamaha, who are still in the process of developing multitrack sequencer programs for their own CX5M music computer. The latter is now in full production with a proper-sized QWERTY keyboard, MSX and MIDI, and amongst the software packages being demonstrated were some educational programs, a DX7 screen dump and an editor for the CX5's internal FM voices.

There are now two alternative keyboards (one miniature, the other full-size) to go with the CX, and it seems likely that the former will be offered as part of Yamaha's introductory package.

Electronic percussion – in the form of both programmable drum machines and more 'conventional' electronic drum kits – seems to be as popular as ever, as evidenced by the number of new percussion-related products making the debut at their show.

Yamaha (yes, them again) have now got the RX11 and 15 into full production, and both sounded as excellent as the prototypes had done back in February.

But Korg stole the show in the drum machine stakes with their remarkable 'Super Drums' and 'Super Percussion' units, previewed last month in our NAMM Show Report. Both employ PCM-encoded drum voices and are fully programmable, and although they lack MIDI, Korg's own KMS30

MIDI Synchroniser enabled them to be linked up to a Poly 800 for a truly stupendous (and largely impromptu – the machines only arrived in the country a day and a half before the show's commencement) demonstration of the Rose-Morris stand.

A few unbelievers were heard to mutter that the sounds on the DDM110 (the conventional drum kit variant) were a little on the muffled side, but who can seriously argue with the machines' specification at an RRP of only £229 each, or with the fact that the DDM220's Latin Percussion voices are simply *superb*?

Moving on to drums you can actually hit, Japanese giants Tama unveiled the Techstar, their first foray into the world of electronic drums. To many, the kit will have looked and sounded much like any other Simmons copy, but what a number of drummmers seemed to be remarking on was the sheer playability of Tama's pads: even the man from Simmons had a worried look on his face as he approached Summerfields' stand, and perhaps not surprisingly so, in view of the fact that Tama are the first manufacturers of 'traditional' drums to enter the electronic field.

Elsewhere, things aren't quite so rosy in the Dynacord garden. They proudly demonstrated a complete electronic drum system consisting of pads, sequencer, and sampling unit at Frankfurt back in February, but one production difficulty after another has meant that only the first of these is yet available. Still, the Germans have at least found a neat way of fitting the PROMs for each voice so that the user can exchange and insert them at will: Dynacord's plug-in modules looked about as drummer-proof as anything can be.

A similar plug-in system is also employed on the **d-drums**, Swedish-built electronic percussion units that are also made (under licence) by E-mu Systems in America where they're known as E-Drums, which is all highly confusing. Anyhow, d-drums are sold as single units containing a touch-sensitive pad, controls for pitch, pitch sensitivity, bass and treble, and one pre-recorded EPROM of the purchaser's choice. Some of these contain up to four sounds, depending on the length of sample needed to replicate a sound convincingly.

The units are superbly constructed, and the quality of some of the samples is excellent, thanks to some extensive research by the manufacturers into the sorts of sounds drummers want and how to set about recording them. Many of the available bass and snare sounds, for example, were recorded using a Lexicon digital reverb system, and it certainly seems to have paid off.

One of the most novel products in the 'things to be hit' section was Roland's MPC8 MIDI Pad. Demonstrated only in prototype form and awaiting a change of ID code to prevent further UK corporate embarrassment, it nonetheless succeeded in transforming the same company's TR909 rhythm box into a 'live' instrument of some power.

Basically, the MPC8 is a MIDI controller with eight individually-assignable, touch-sensitive pads, with foot control for hi-hat and bass drum, assuming you're using it to control a drum machine. You could, of course, connect the MPC8 to a MIDI keyboard and assign each pad to a different note, thereby reversing last year's fad for controlling individual drum machine voices via set notes on a dynamic keyboard.

Still on the subject of MIDI, it seems that several companies have realised the scope for putting the new interface standard on instruments aimed at the domestic end of the market, the idea being to encourage home

micro owners to get into 'serious' computer music without having to spend vast sums of money on sound-generating hardware they're not (yet) competent to handle.

To this end, Yamaha, Siel and Casio have all produced MIDI-compatible personal keyboards. Unsurprisingly, Yamaha's PS6100 features FM-generated preset voices and a drum machine that incorporates PCM-encoded percussion sounds, and a built-in 'music programmer' that takes the basic programming facilities of the smaller MK100 keyboard (reviewed in E&MM July) a stage further. Less predictably, the 6100's spec sheet also includes a three-way splittable keyboard and after touch – not the sort of thing domestic instruments are normally endowed with.

Like the new Yamaha, Siel's new MK900 incorporates some degree of programmability as part of its auto-accompaniment section, though in terms of sound-generation it is less adventurous. Still, one novel feature is the provision for four of the instrument's preset drum sounds (bass, snare, cymbal, and bongo) to be played manually using the topmost notes on the keyboard. Built-in rhythm units will never be the same again.

Meanwhile, Casio's lengthy abstention from the professional/semi-pro side of things was ended with the launch of the CT6000. Again, its keyboard offers touch-sensitivity and after touch, while as if to make absolutely sure *nobody* mistakes the 6000 for a home organ in a flashy case, its designers have also included a pitch bender in the traditional position at the left-hand end of the keyboard. There are 20 polyphonic voices to choose from, and many of them, the string voices in particular, were very impressive.

'Even the man from Simmons had a worried look on his face as he approached Summerfields' stand ... Tama are the first manufacturers of 'traditional' drums to enter the electronic field.'

Finally, a word about Polaris. This, as you may recall, is the Chroma's younger brother, a six-voice polyphonic synthesiser complete with 132 memories and a fully polyphonic sequencer. It's now being produced in Japan, and has undergone a drastic control panel colour change (from orange to blue) since it was first unveiled. Rhodes (or CBS-Fender, or Chroma, or whatever you want to call them) seem to have given in over the subject of MIDI, since both it and the standard Chroma Apple interface are incorporated into the Polaris' specification.

At the trade show, the Polaris was being ably demonstrated by the redoubtable Vic Emerson (see interview, E&MM April '84), a self-confessed Chroma freak and a great supporter of all things analogue. He wasn't the only one who was relieved that the Polaris had finally made it into production, exactly a year after it was featured on the front cover of E&MM...

RRP is expected to be in the region of £1700.

CONTROL THE MIDI WORLD.... DIGI-GTOM-4800 WITH YOUR ANALOG SEQUENCER.

The DIGI-ATOM 4800 Analog To MIDI Interface lets you connect an analog sequencer (such as the Roland MC-4) to any MIDI synthesizer, to control not only notes, but touch velocity, pitch bend, modulation amount, release, andsound program select too.*

ANALOG TO MIDI COMPATIBILITY

The microprocessor controlled DIGI-ATOM 4800 makes your analog equipment totally compatible with any MIDI synthesizer. That gives you more versatility to expand the expressive capabilities of your MIDI synthesizer. And compatibility saves you money too. All of your exsisting analog equipment can become part of an expandable MIDI network. Now the best of both worlds are at your command.

MUSICAL CONTROL

For years synthesists have been controlling modular synthesizers with control voltages and gates. Now the DIGI-ATOM 4800 lets you control your MIDI synthesizer in much the same way by opening up access to the most important musical parameters. Using an analog sequencer with one of the four different software modes on the DIG -ATOM 4800 you can add expression, dynamics, articulation, and imbre changes to your music that are simply not possible in real time. You can even create a "live" orchestra of MIDI synthesizers.

LIVE PERFORMANCE FEATURES

But you don't have to use a sequencer. The DIGI-ATOM 4800 also lets you add exciting live performance features to your MIDI synthesizer. You can plug in pedals, breath controllers, or drum pads for control of velocity, modulation amount, pitch bend, release, portamento (on Yamaha DX synthesizers), or program select.

AND MORE TOO

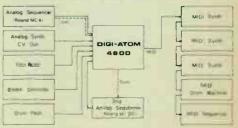
The DIGI ATOM 4800 may be able to solve your sync and interface problems too. A Roland type Sync Input lets you synchronize a MIDI sequencer to an analog sequencer. You can also connect your analog and MIDI synthesizers to play simultaneously togeth-

DIGI-ATOM ANALOG TO MIDI INTERFACE 4800

er. And you can even drive a MIDI Drum Machine from analog pulse or gate signals.

Now expressive musical control can be within the realm of every serious synthesist.

THE ANALOG-MIDI COMPATIBLE SYSTEM



zypher electronics

Limited to MIDI synthesizer capabilities


Distributed Exclusively by





Oberheim Xpander

The Xpander represents Oberheim's idea of a first class, no-holds-barred modular synthesiser, but does the high price-tag put its fascinating blend of analogue and digital technology out of the reach of the musicians who need it most? Paul White



he Oberheim Xpander represents a radical departure from conventional synthesiser design in that it has no keyboard, and takes its playing instructions in the form of control voltages or MIDI code. This is not as strange as it may appear at first sight, as it can be played *via* another MIDI-equipped keyboard, by a sequencer or even by several independent monosynths.

It's this kind of flexibility that makes the Xpander so useful and, as each voice may be programmed to produce a different sound, the eight voices may be configured as a single polysynth, eight monosynths or anything in between.

Clever application of electronic design techniques has enabled the Xpander to retain the flexibility of a modular design without the user having to resort to patch leads, and the makers claim that the unit's design philosophy offers the user more choice and sophistication than is currently available from any other programmable polysynth.

Certainly, the unit's paper specification makes impressive reading. You can't argue with 31 LFOs, 30 envelope generators, 12 oscillators, 18 tracking generators, 24 ramp generators, and no fewer than 90 (yes, 90) VCAs.

Voicing

Each Xpander voice may be programmed independently, and the filter design is such that 15 different modes of operation can be selected, enabling virtually any commercial synth filter to be emulated. Two voltage-controlled oscillators generate the usual array of waveforms, and phase sync may be employed on Oscillator 2, each oscillator having its own VCA.

Additionally, FM synthesis may be adopted by modulating Oscillator 1 with Oscillator 2 under control of one of the onboard microprocessors, and although this is a fairly simple form of FM, authentic, harmonically rich sounds can in fact be created quite easily.

The modulation section is really quite bewildering, as any modulation source may be routed to any destination or combination of same.

Each voice has five envelope generators and these incorporate a delay time function in addition to the usual attack, decay, sustain and release parameters. There are also five LFOs per voice, and

these reputedly offer 64 different waveform variations.

There are three five-position tracking generators per voice, and these convert linear inputs to non-linear ones and, used in conjunction with the keyboard, may be used to control the filter tracking. And as if the above selection wasn't enough, there are also four ramp generators and a lag processor so that portamento can be applied not only to pitch but also to modulation sources.

Front Panel

Finished in the distinctive Oberheim black and blue livery, the panel contains

Patch editing is divided into sections, so that when a function is being edited, up to six parameters can be adjusted simultaneously.

all the controls in addition to three information displays based on green alphanumeric LED matrices.

Patch editing is divided into sections, so that when a function is being edited, up to six parameters are available and can be adjusted simultaneously. This is a vast improvement over those polysynths that assign only one variable to a control at any one time, and makes experimentation with sound both easier to achieve and considerably more productive. During editing, the six parameter values and names are displayed on one of the Xpander's three LED readouts, and this information is referred to as a Page. When a new Page is selected the settings for the previous Page are held in memory and the controls are in permanent edit mode, enabling rapid

HARDWARE

changes to be made during performance

All this is made possible by the use of stepped encoders which, although they look like ordinary rotary controls, are in fact much more sophisticated devices that can be rotated continuously, there being no end stops. Moving the knob clockwise increases the parameter value while turning it anticlockwise, not surprisingly, decreases it.

A useful built-in automatic tuning facility enables the oscillators, filters and VCAs to be calibrated under control of the internal microprocessor in a few seconds.

Programming

One hundred voice patches may be stored within the machine, but what sets the Xpander apart from so many other polysynths is that each of its six voices is programmable individually, and any combination of those voices can also be stored in memory, resulting in a vast number of possible combinations. This 'multipatch' memory remembers the control source for each voice, any keyboard splits that have been set up and the volume and assignment of each voice.

The extensive stereo pan facilities are also programmable, and any of the six CV inputs or 16 MIDI channels can be assigned to control any voice of the Xpander. As 'these assignments are stored in the multipatch memory, a new assignment may be executed simply by calling up a new multipatch program.

If not all the voices are required to operate independently, two or more of them may be layered together to provide a fatter sound, and the keyboard may be split into up to three sections, each controlling a user-specified number of voices. The Xpander manual claims that this allows you to play bass at the bottom of the keyboard, chords in the middle and melody at the top, but no matter which way I add it up, this would appear to require at least three hands, and no spares were included with the unit we checked out.

The split information, along with other assignment data, may be dumped onto either cassette or a suitable MIDI device, enabling a library of sounds and patches to be built up for future use.

To the right of the front panel is the VCO and envelope section, and this is graphically illustrated to assist in the understanding of modulation effects.

Modulation

This is where the Xpander really goes to town. Twenty-seven sources may be routed to any of 47 legitimate destinations, and the amount of modulation and its effect can be either positive or negative as required.

The modulation sources include two pedal inputs on the rear panel of the machine, and two lever sources are assigned *via* the MIDI interface. All five envelopes and LFOs may also be used,

and the other sources are ramp and tracking generators, master vibrato oscillator and lag.

When the Xpander is used in conjunction with MIDI, velocity, pressure and release information may be interpreted by the system.

Sound

It's impossible to describe the range of sounds available from this instrument within the confines of the printed page, but what can be said is that it will produce just about any conceivable polysynth sound, plus a good few that you'd never thought of.

Perhaps because the filter configuration is so flexible, all the factory preset sounds are solid and vibrant along the whole length of the keyboard, unlike so many Japanese synths that tend to have woolly bottom ends (like sheep). Oberheim have long been respected for the tonal quality of their filter designs and in this respect the Xpander is a real beauty: you could fiddle with it for days and still find something new.

'The Oberheim's extensive modulation facilities enable you to create sounds that simply defy analysis, even before you bring the FM facility into play.'

Most conventional synth sounds are quite easy to analyse when you've had a bit of experience of setting up patches, but the Oberheim's extensive modulation facilities enable you to create sounds that simply defy analysis, even before you bring the FM facility into play.

Although basic, this last-mentioned feature permits the creation of metallic, bell-like sounds with a fair degree of authenticity. Although this invites comparison with the Yamaha DX series, such an evaluation isn't really valid, since FM is only one weapon in the Xpander's huge synthetic armoury. Nevertheless, it's surprising just what you can do using only one modulator and one carrier, especially when these sounds can be further filtered and modified by the rest of the system.

In such a short space of time it's impossible to do much more than scratch the surface of what this instrument is capable of but, fortunately, a detailed (if somewhat dry) handbook is provided with every Xpander. This incorporates a high fact-to-text ratio and so must be read slowly and repeatedly before much of it sinks in, unless you're a particularly fast learner.

There is also a useful addition in the form of a help guide at the end of the manual, and when things aren't going quite as planned, this could help maintain your temper and sanity.

Conclusions

Polysynth ads always tell you that the instrument's sonic horizons are limited only by your imagination and that you should be able to produce an infinite variety of sounds.

If that's true, then the laws of arithmetic are in for something of a hammering with the advent of the Xpander, because it's likely to extend your gear's sound-producing capabilities by a factor of about ten!

The sounds really are good, and in an age when drummers and guitarists are becoming more level-greedy than ever in live situations, it's good to come across a synth that can cut through at both the bottom and top end.

It's also good to see that old-fashioned CV inputs are provided in addition to the thoroughly modern MIDI, and the Xpander's channel allocation system would appear to cover just about every conceivable eventuality. The external trigger input means that the Oberheim may be used with non-MIDI drum machines, and trigger polarities are switchable under software control for maximum interface flexibility.


The facility for dividing the controlling keyboard(s) into zones – combined with the Xpander's formidable range of stereo panning options – should enable users to create huge soundscapes without recourse to a mixer. If you've got a decent sequencer and drum machine, you could almost consider throwing your tape recorder away. You can even set the keyboard zones to overlap, giving layered sounds over some – but not all – of the unit's octave range.

If the foregoing sounds like a stream of almost continuous praise, it's because the Xpander is one of the few instruments that seems to be free of any serious omissions; a piece of hardware whose designers have considered almost every operational eventuality and made provision for it accordingly.

There's simply no escaping the fact that you could have three DX7s for the same money and still have some spare to go to the pictures and buy some fish and chips afterwards (those were the days...). As a result, it's unlikely we'll see many Xpanders outside professional circles, particularly when you consider that the machine requires plenty of additional – and high quality – auxiliary equipment in order for it to be used to the full.

If you're in the market for an electronic instrument in this price category, then you'll find the Xpander has no serious competitors that can even approach it for musical and technological versatility, but I'm still left with a feeling of slight disappointment that a specification of this completeness has to carry such a high price penalty.

The Oberheim Xpander carries an RRP of £3945 (inc. VAT), and further information is available from the importers, Atlantex Music, at 1 Wallace Way, Hitchin, Herts. & (0462) 31511.



* INTERESTED IN THE MUSIC & RECORDING INDUSTRY *

We have devised a unique recording course designed to enhance the creative aspects of recording music and sound. The course covers a wide variety of topics including: Home Recording * Live Recording * Recording in the Studio * Instruments * Equipment * Computers in Music * Latest Developments in Recording * Drum Machines * Vocoders * Synths * etc.

Part of the course is carried out at **ELEPHANT RECORDING STUDIO, WAPPING, LONDON.**

The Course is designed for those with or without experience of recording. Advanced courses are available for studio engineers.

Daytime, Evening & Weekend Courses, now booking for the Autumn.

PROBLEMS WITH MUSIC ELECTRONICS AND COMPUTING!!

We are a team of qualified and experienced engineers offering the following services to the music industry. Music Electronics Technical Consultancy, trouble shooting, custom design services, ideas on effective use of electronics in your music. Analogue & digital applications. Computers in Music, hardware applications, software applications, interfacing, programming hints and advice. Why not commission us to write a special program for your music applications.

ELECTRONICS AND COMPUTING CONSULTANTS TO THE MUSIC INDUSTRY

Check us out and put your creative mind at rest. TEL: 01-265 0722 (24 hr ansaphone) 01-480 6228 or write

CASS LONDON

Unit 3D, Metropolitan Wharf, Wapping Wall, Wapping, London E1



Bound to Please

E&MM BINDERS

Keep your valuable back issues of E&MM in this attractive blue binder, with the E&MM logo and legend in white on the cover and spine. Price £3.95 each.

Prices shown include VAT, postage and packing.

Overseas payments, including Eire, should be made in Bankers Draft in Pounds Sterling. Please allow 28 days for delivery. All items subject to availability.

E&MM SWEATSHIRTS & T-SHIRTS

All the best people wear E&MM Shirts.

Sweat shirt size guide:

\$ 30-34; M 36-38; L 38-42; XL 40-44.

T-Shirt size guide:

3 28-34; M 34-36; L 36-40; XL 40-44.

Send completed coupon with cheque/P.O. to: Mail Order Dept, E&MM, Alexander House, 1 Milton Road, Cambridge, CB4 1UY.

| lease send me: | | | QUANTITY | PRICE | TOTAL |
|-------------------|--------------|----------|----------|-------|-------|
| E&MM Binder (hold | s 12 issues) | | | £3.95 | |
| | Red/Black | S/M/L/XL | | | |
| Sweatshirt | | | | £5.95 | |
| T-shirt | | | | £2.95 | |
| | | | | TOTAL | 2 |

| Name | |
|---------|--|
| Address | |
| | |
| | |
| | |
| | |

E&MM

HIGHER TECH BETTER SERVICE

Tt E.S.S. we've spent The last 3 months improving both our stock and environment. Introduced into our regular stock are Korg, Oberheim, and Fostex. add to this old favourites like H/H, Ohm, Session. Aria, Washburn, MXR and others. We know we are now in a better position to serve you more efficiently with the sort of products which you demand. As a measure of our success in recent months we are pleased to announce our appointment as Yamaha Hi-Tech Centre for Herts/North London, We look forward to meeting you soon. REMEMBER if you don't live too close to us we have an efficient mail order dept, at your service.

audio-technica 20% OFF



Try the ATM63 if you are looking for a superb all round performer for recording/road use. Our price £59.00 FREE DELIVERY

THE SESSIONETTE

The little amp with the BIG sound. We always carry a range of Sessionettes including the new Bass amps.

£239

£269

£279

£389

1 x 12 75w Guitar Combo Chan, switch, reverb.

2 x 10 Guitar, Same features as above

l x 12 Bass 9 Band Eq. Compressor

4 x 10. This is the pro machine

demands

Have the look, the style and the

features that the modern player

New products ready to hit the

streets Autumn '84 include the

TOUR 24 black and red, the

exciting range of headless full-

bodied basses the B42. Plus an

rack units made specifically for

entire range of musician

orientated electronics - 19'

and an

NEW MK II BANTAM, the

BANTAM 6 GUITAR

We've got the System - OB8. DX, DSX all up and running! PLUS in very limited supply the XPANDER a midi Complex of features and functions which will inflate your sound beyond existing limits. You have to hear this one!



CONFUSED ABOUT

interface Musicalc 64 Tellinghaus Sinclair Spectrum-Commodore 64 Composer, Appeggiator DX Editor

AND MORE - CALL FOR INFO.



MUSIC SOFTWARE?

If you have a BBC. COMMODORE 64 or APPLE we have these machines up and running with software.

EMR Midi track composer and

Coming soon MIDI/MSX softs for Yamaha CX



S YAMAHA

WE ARE YOUR HIGH-TECH CENTRE

All currently available NEW products in stock!

INCLUDING

KX5 Remote keyboard DX7 Poly Midi Synth PF15 The electronic piano RX11 Digital Drums RX15 Digital Drums R1000 Reverb

NEW LOW LOW PRICES

to personal callers on

PF10 Piano DX9 Poly synth MT44 Multitrac — the complete system for only £479

A NEW RANGE OF GUITARS AND BASSES.

- economy SG guitars, New Vibrato system, fretless and Medium Scale Basses

SG3000 top of the line guitar - in stock

BB3000 top of the line bass - in stock.

NEW COMPACT PA SYSTEM — Latest technology speakers have carbon fibre

cones!

Dynacová

We stock and supply the entire range of these quality German made products. BS412 Bass combo - the business

DRP16 STEREO DIGITAL REVERB - this one has it all -16 progs. pre-delays, true stereo.

FDD14 - Digital Delay New Eminent IV - PA head with digital delay.

FULL RANGE AVAILABLE

IN STOCK NOW!

- CRAZY PRICE

CALL 01-440 3449

Also in stock:-FOSTEX 250 Multitracker FOSTEX Mini mixer with compression FOSTEX Orange juice Power supply FOSTEX Punch in/out Squeezer

All UK SPEC, with full warranty back-up.

OUR SERVICE

- ACCESS
- VISA
- AMERICAN EXPRESS
- DINERS
- HFC
- INSTANT POSSIBLE
- MAIL ORDER on all stock items despatch within 24 hours.



KORG

COMING ANY DAY NOW TO THIS LOCATION

DDM-110 NEW ECONOMY Digital Drums - at the price of a modest analog machine

NEW MIDI SYNCHRONIZER KMS30

PK100 — Coming soon remote midi keyboard controller

EX800 Expander based on POLY 800 (but with midi touch facility) this will for many people be the rack unit to go for

SUPERDEAL ON CURRENT STOCK OF

Poly 800 Poly Six Poly 61 Trident II

CALL IN the store and bring your wallet for an AT COST DEAL



230 HIGH STREET BARNET HERTS 01 440 3449

OPEN 10am - 7pm every weekday (9.30 – 5.30 Saturdays)

ALL OUR PRICES INCLUDE VAT



the instrumentalist READY? OK CALL UI - 440 3449 NOW!

Zypher Electronics Digi-Atom 4800 Analogue-to-MIDI converter

Whatever else you may think of it, MIDI is definitely here to stay, and the Digi-Atom is the first interface that enables musicians to use analogue equipment with hardware of the new standard. Paul White

he introduction of MIDI has solved a number of problems for the modern musician, but it has also created a few headaches.

Because electronic equipment has become so reliable, there are a great many analogue synths, sequencers and drum machines, all capable of producing musically viable sounds, that will refuse to lie down and die for a long time to come.

Specification

The Digi-Atom enables up to eight CV and trigger inputs to be converted to MIDI code and squirted down a five-pin DIN lead in various different manners, depending on the mode selected. Dynamic information may also be interpreted by the interface, and four additional sockets are provided for converting CVs to modulation, bend, release and option' information, the possible options depending on the type of polysynth being controlled. There is no MIDI In connection (the Digi-Atom is a purely one-way device), which precludes syncing to a MIDI drum machine, but a sync input is provided for use with Roland drum machines, enabling the TR606, 808 and even the Bass Line to be successfully used within the system.

Modes

Only three MIDI channels may be addressed by the Digi-Atom, and these are dictated by the Output mode selected.

Mode 1 opens up MIDI Channel 01 and carries four-voice polyphonic information with independent velocity response, while Mode 2 allows eight-voice polyphonic information to be transmitted on Channel 01 but without velocity information. Mode 3 opens up channels 01 and 02, the first channel carrying four-voice polyphonic information with group velocity and the second carrying two-voice polyphonic data, again incorporating group velocity. Lastly, Mode 3 opens up Channels 01, 02 and 03, Channel 01 being four-voice polyphonic with group velocity, and

channels 02 and 03 being monophonic, the latter including velocity information.

Construction

Housed in a functional-looking 1U high 19" rack case, the front panel contains the trigger and CV sockets, which accommodate mini-jacks. The current mode is indicated by green



status LEDs, and these may be stepped through by means of the mode selector button.

On the CV In panel are two slide switches. The first of these is labelled Transpose, the L position giving the full

'The electronics consists of a dedicated microprocessor system which scans the analogue inputs via ADCs, effectively converting notes into digital codes.'

MIDI range of 10% octaves, corresponding to 128 keys. The H position sets middle C to code 24, for devices with a more limited pitch range such as the Roland MC202. The second switch (labelled A/B) is used only during tuning calibration, and this procedure is described adequately in the handbook.

After the Mode section come the MIDI out DIN connector and the Sync In DIN socket, which is parallel wired to the adjacent 'Patch Out' socket for chaining.

The electronics consists of a dedicated microprocessor system which scans the analogue inputs via analogueto-digital converters, effectively converting notes into digital codes. These codes are then embedded in MIDI command messages and despatched via the MIDI Out socket without any perceptible delay.

There are in fact a variety of different configurations in which the Digi-Atom system may be used, and several examples are outlined in the user's handbook, including patching diagrams. The handbook contains a wealth of potentially useful information, but this is presented in such a way that it could be considered intimidating by someone who has only recently encountered MIDI. The copy that we received had a footprint on the cover and several more inside: could they be a sign of the previous owner's frustration?

Conclusions

This unit is by no means cheap, and the restrictions outlined above must be seriously considered before any firm decision to purchase is made. If all you have is an MC202, there's not much to be gained from buying the Digi-Atom, as it costs about the same as a MIDI sequencer.

The high cost is probably due to lack of confidence on behalf of the manufacturer. If Zypher Electronics are only going to build a few at a time, then the Digi-Atom's price will stay high and sales will be limited. If, on the other hand, they saw fit to adopt the usual positive Japanese approach and produce these units for around £200 in the sure and certain knowledge that they would sell in their thousands, then sell they would, and the benefits of mass production would allow them to make a reasonable profit without having to charge prices that many people consider unacceptable.

The Digi-Atom 4800 has an RRP of £799 including VAT, and further information can be obtained from London Rock Shop, 26 Chalk Farm Road, London NW1. \$\mathbb{S}\$ 01-267 5381.

SGMUSIC BARCLAYCARD PHONE DETAILS FOR IMMEDIATE

ACCESS + DESPATCH

OPEN MON 11-9 pm **CLOSED TUESDAY** WED 10.30-5.30 THUR 11-9 FRI 10.30-5.30 SAT 10-5.30

Tel: 0274 568843/564389

WE HAVE ONE OF THE LARGEST SELECTIONS OF KEYBOARDS IN THE UK **ALL PRICES INCLUDE VAT** IN STOCK



ROLAND MAIN AGENT JUNO 106



JUPITER 8 JUPITER 6 JUNC 60 TR909

DX7

DX9

PF10

PF15

6 Trak £POA

PRO 600 EPOA

PROPHET T8 POA

64 SEQ SPOA

HP30 HP60 HP300 HP400 TR606 TR808 MD8 INTERFACE MXQ700 PHONE FOR PRICES

MC202 SPECIAL OFFER £175

FM KEYBOARDS

IN STOCK

JEOUENTIAL CIRCUITS INC

MK100 - PROGRAMMABLE KEYBOARD RX1 & RX15 FM DRUM MACHINES COMING SOON

THE ULTIMATE KEYBOARD 360 SYSTEMS IN STOCK!



DIGITAL KEYBOARD 8 note polyphonic splitting and doubling and layering modes. Sounds may be ordered individually





MOOG **Memory Moog** £2395

ROGUE SPECIAL PRICE £157 SOURCE SPECIAL PRICE £350





SDS5 IN STOCK SDS7 SDS8

KORG

POLY 61M (MIDI) IN STOCK POLY 800



4-octave 8-note polyphonic keyboard with MIDI 64 programmes, 2 DCOs and 250 note sequencer MPC STAGE PADS AND MODULES **CACTUS DRUMS**

KEYBOARD COMBOS

McGREGOR 200 £355 PEAVEY KB300 £355 HH K150 PPOA CARLSBRO COBRA 90 £225 ROLAND CUBE 60 £210

> **INSTANT CREDIT** SUBJECT TO STATUS

HOME COMPUTERS, SOFTWARE, AND PERIPHERALS IN STOCK

WE ALSO HAVE A HUGE SELECTION OF GUITARS, AMP, & RECORDING EQUIPMENT

SALES CALL MARTIN or PAUL. Tel. 0274 568843/564389

DRUMTRAKS SPOA

PROPHET T8 SPOA

Free delivery UK Mainland

HP Facilities (HFC Trust) 104-108 MAIN ST., BINGLEY, W. YORKSHIRE



ROLAND SPV-355 Pitch to Voltage VESTA-FIRE DEX-810 Aural Exciter VESTA-FIRE RV-1 Stereo Reverb VESTA-FIRE RV-2 Stereo Reverb VESTA-FIRE Dual Flanger/Chorus. T C. Electronics. 1220 Stereo EQ IBANEZ UE 400, Echo/ADT/Flange PEDALS & EFFECTS BOSS OC-2 Octaver BOSS VB-2 Vibrato BOSS FA-1 FET Amp BOSS SP-1 Spectrum BANEZ AD-9 Delay IBANEZ FL-9 Finger IBANEZ TS-9 Tubes Chorus IBANEZ TS-9 Tubes Chorus IBANEZ TS-9 Tubes Creamer LOCO by ARIA Overdrive LOCO DS-01 Delay LOCO PH-01 Phaser LOCO DS-01 Distortion LOCO FL-01 Finger LOCO CM-01 Compressor LOCO CM-01 Compressor LOCO CM-01 Stereo Chorus LOCO CH-01 Stereo Chorus LOCO CH-01 Stereo Chorus LOCO CH-01 Stereo Chorus LOCO CH-01 Stereo Chorus LOCO CM-01 Stereo Chorus LOCO CM-01 Stereo Chorus CASSETTE RECORDERS CUTEC MR808 8-track CUTEC MR402 4-track ARIA R-504 4-track CLARION XA-5 Master Unit CLARION XA-5 Master Unit CLARION XD-5 4-track CLARION XD5/XA5 System, as above £ TASCAM MX-80 Mixer TASCAM PE-40 Pre-Amplifier TASCAM PE-40 Pre-Amplifier TASCAM Pigh Rack for 234/MX/PE TASCAM Sync Sel System as above TASCAM Sync Sel System as above TASCAM Sync Sel System as above TASCAM 344 Portastudio YAMAHA MT-44, 4-track YAMAHA MR-30 Mixer YAMAHA Complete MT System, as ab CASSETTE RECORDERS BOSS DD. 2 Digital Delay BOSS MM-2 Heavy Metal BOSS MC-2 Heavy Metal BOSS MC-2 Percussion Synth BOSS MF-2 F Ianger BOSS CE-2 Chorus BOSS CE-3 Stereo Chorus BOSS CE-3 Stereo Chorus BOSS CE-1 Distortion BOSS SD-1 Distortion BOSS SD-1 Distortion BOSS GE-10 Mains Graphic BOSS GE-10 Mains Graphic BOSS GE-11 Noise Gate BOSS DH-1 Noise Gate BOSS DH-1 Noise Gate BOSS PH-1 Resonance Phaser BOSS PH-1R Resonance Phaser BOSS PH-1R Pesonance Phaser BOSS DM-2 Delay Phone £39 £45 £45 £59 £55 £59 £45 £39 £39 £39 £39 £36 £79 £32 £41 £45 £56 £75 DIGITAL DELAY UNITS DIGITAL DELAY UNITS YAMAHA D1500, 16 memories & Mid ROLAND SDE3000, 8 memories ROLAND SDE3000, 4 memories IBANEZ DM 2000 IBANEZ DM 1100 IBANEZ DM 1100 IBANEZ DM 1000 LUTEC CD-425 with Sub Delay EVANS MDD-1500 with S £550 £585 £249 FOSTEX 250, 4-track FOSTEX X-15, 4-track **ELECTRONIC DRUMS & PERCUSSION** REEL-TO-REEL ANALOG DELAY UNITS EVANS EP 250 Rack Mounted EVANS AE 250R, with Reverb. EVANS AE250R. Rack Mounted CARLSBRO AD-1 Studio Echo EVANS EP100 EVANS EP100 EVANS MX-101 Rack Mounted JMS Echo Tech. ET-100 MELOS DE-1 CHASER EM-510 CHASER EM-510 CHASER EM-400, Rack Mounted ROLAND RE 201 Space Echo S/H WEM Capital MKIV WEM Capital MKIV WEM Capital MKIV STEREO MIXEDS ANALOG DELAY UNITS SIMMONS SDS-8, 5 Drum Outlit SIMMONS SDS-5, 5 Drum Outlit KLONE-KLT 11, 5 Drum Outlit KLONE-KLT 11, Ex Demo TAMA TS-50 Drum KLT 11, Ex Demo TAMA TS-50 Drum KLT Early delivery, orders being taken KLONE Dual Percussion Synthesizer kun pads for "Simmons Sound" KLONE Dual, Ex demo MPC The Kut TASCAM 38, 8-track TASCAM 34, 4-track TASCAM 3440, 4-track FOSTEX A-8, 8-track MATTEL Synsonics with Memory JHS, Pro Rhythm Drum Synth MPC. The Clap BOSS Hand Clap FRONTINE Clap FRONTINE Clap AMDEK Percussion Synth MPC. The Tymp ELECTRO-Harmonix Space Drum RHYTHM UNITS SEQUENTIAL Circuits 'DrumTracks' ROLAND TR909 YAMAHA RX-11 HAMMON DPM-48 YAMAHA RX-15 KORG PSS-50 Super Section ROLAND CR 8000 KORG KR-558 ROLAND CR-5000 KORG KPR-77 ROLAND TR 606 SOUNDMASTER ST-87 KOLAND DR-110 SOUNDMASTER SR-99 YAMAHA MR-10 SOUNDMASTER SR-88 KAY Memory Rhythm 16 SOUNDMASTER SR-88 KAY Memory Rhythm 12 RACK UNITS RHYTHM UNITS Phone DRUM KITS with Stands Mahogany wood finish £995 LUDWIG 5-Drum Big Beat, outfit No stands, but 8 inch Coliseum Snare £795 LUDWIG 4-Drums only 22 16, 14 & 13 Tom-Toms, plus Holder ... £595 LUDWIG 6-Drum Double Bass Drum Kit. No Stands ... £495 STEREO MIXERS YAMAHA MC1204, 12 into 4 YAMAHA EMX 150, 12 into 2 E895 TRAYNOR 12/201, 12 Channel CUTEC MX-1200, 12 Channel STARSOUND Dynamix 6 into 2 STARSOUND Dynamix 12 into 2 STARSOUND Dynamix 16 into 2 STARSOUND Dynamix 16 into 2 PRO-MARK MX3, 8 into 2 MTR 6/4/2 Mutit format Mixer KORG KM-X8, 8 Channel ROLAND KM-60, 6 Channel MM-12 into 2, Modular YAMAHA MM-30, with Graphic MICROPHONES STEREO MIXERS PREMIER 5-Drum Soundwave Powertom outfit inc Trilock Stands Red Rosewood £645 PREMIER 5-Drum Soundwave Powertom Drum only, No Stands. Wood Finish £495 PREMIER 5-Drum Crown outfit inc Stands Natural Maple 525 PREMIER 5-Drum Crown Series Drums only, No Stands Tom-Toms, plus Heider LUDWIG 6-Drum Double Bass Drum Kit. No Stands YAMAHA 9000 Recording Series 5-Drum Outfit, inc Stands, New Cherrywood £11199 YAMAHA 9000 Recording Series 5-Drums Only, inc 7 inch 10 iug Snare Drum £975 YAMAHA 7000 Series, 5-Drum outfit in, all Stands, Black TAMA 5-Drum Swingstar, Power Tom outfit inc Stands White TAMA 5-Drum Swingstar Power Tom outfit inc Stands Jet Black TAMA 5-Drum Swingstar Standard outfit inc Stands Jet Black TAMA 5-Drum Swingstar Drums only, No Stands Sort White TAMA 5-Drum Swingstar Drums only, No Stands Sort Black TAMA 5-Drum Swingstar Drums only No Stands Sort Black TAMA 5-Drum Swingstar Drums only No Stands Sort White TAMA 5-Drum Swingstar Drums only No Stands Sort White TAMA 5-Drum Swingstar Drums only No Stands Sort White TAMA 5-Drum Swingstar Drums only No Stands Sort White TAMA 5-Drum Swingstar Drums only No Stands Sort White TAMA 5-Drum Swingstar Drums only No Stands Sort White TAMA 5-Drum Noon of Fibreglass outfit inc Stands Blue, S/H PEARL 7-Drum Mood Fibreglass outfit inc Stands Stands Stands Stands Stands TAMA 5-Drum Rock Kit, Large Size inc Stands Stands TAMA 5-Drum Power Tom, Export outfit TAMA 5-Drum Power Tom, Export outfit No Stands £399 PREMIER 5-Drum Royale outfit inc Stands \$235 PREMIER 5-Drum Club Kit. inc. Stands Blue 275 RACK UNITS YAMAHA R1000 Digital Reverb IBANEZ HD 1000 Harmoniser CUTEC Stereo Graphic/Spectrum CUTEC Stereo Graphic/Spectrum ARIA SO520 Graphic Spectrum ARIA SO522 Stereo Graphic ARIA SO525 Stereo Reverb ARIA ARS25 Stereo Reverb TEISCO Stereo Graphic 10-Band ROLAND SRA, 120 Power Amp. S/H. £110 ROLAND S1P-301 Bass Pre Amp. S/H. £99 RACK UNITS MICROPHONES Over 100 in STOCK including SHURE. AKG, AUDIO TECHNICA: EVANS, BEYER, SENMHEISER Studio Microphones Stands, Booms, Shockmounts etc PHONE for AMAZING PRICES. TRAK 7-Drum Power I om outstand State Black or Silver TRAK 5-Drum System Two Power Tom outfli inc, Stands, Black or Silver ROGERS 5-Drum R360 outfit inc, Stands ROLAND KM60 Stereo Mixer ROLAND KM60 Stereo Mixer ROLAND KM60 Stereo Mixer ROLAND KM60 Stereo Mixer Signature ROSE 402 Speakers with EQ- Stends £495 VOX Venue 120 watth EQ- Stends £495 VOX Venue 120 watth EQ- Stends £495 VOX Venue 121 Km 160 watt PA Cab. COX Venue 122 Mixer Amp Echo KORG KM570 FA Channel Stereo Mixer E195 WEM Songbird 300 Cabs, Pair WEM Songbird 3 P.A. EQUIPMENT CARLSBRO Marlin 300 Top CARLSBRO Marlin 150 Top CARLSBRO Cobra 90 Top CARLSBRO Cobra 90 Top CARLSBRO M 300 Slave CARLSBRO M 300 Slave CARLSBRO M 500 Slave CARLSBRO M 500 Slave CARLSBRO S 300 Stereo Slave CARLSBRO 1 * 12, DUS HOrn Cabs CARLSBRO 1 * 10, DUS HOrn Cabs CARLSBRO 1 * 10, DUS HOrn Cabs CARLSBRO 1 * 10, DUS HOrn Cabs CARLSBRO 1 * 12, DUS HORN CARLSBRO 1 * 10, DUS HORN CA (1) £375 Black ROGERS 5-Drum outfit, inc. Stands Black S/H £265 S/H £285 ROGERS 4-Drum Swivomatic outfit inc Stands, Pearl Finish, S/H £165 APOLLO 9-Drum Consert outfit inc Stands, (VIII) Stands Green PEARL 5-Drum Power Tom, Export outfit Catands Stands Stands Stands Stands PEARL 5-Drum Power Tom, Export outfit Catands PEARL 5-Drum Power Tom, Export outfit Stands PEARL 5-Drum Power Tom, Export outfit Stands PEARL 5-Drum Power Tom, Export outfit Stands PEARL 5-Drum Export outfit inc. Stands Stands PEARL 4-Drum outfit inc. Stands and Chrome Snare Biack MAXWIN 5-Drum 805 outfit, large sizes inc. Stands White PEARL 4-Drum 705 Series outfit inc Stands Black MAXWIN 5-Drum 705 Series outfit inc Stands Silver MAXWIN 5-Drum 705 outfit inc Stands Green Syl MAXWIN 5-Drum 705 outfit inc Stands Black S/H Stands MAXWIN 5-Drum 705 outfit inc Stands Silver MAXWIN 5-Drum outfit inc. Stands Sinished In Black S/H Blue AMMMA (Premier) 5-Drum Kit with Stands HAMMMA (Premier) 5-Drum Kit with Stands STACCATO 3-Tom-Toms with Gretsch, Bass Drum No Stands. Black E249 HAYMAN 4-Drum Pacemaker outfit inc Various other secondhand Kits complete with Cymbals from E125 W) DRUM HARDWARE Huge selection from Ludwig, Tama, Pearl, Capelle, Trak, Premier, Hohner, & Camco etc. phone for Amazing Prices. (18) PAISTE CYMBALS Largest selection in ESSEX 2002, Rude, 505, & 404, All 30% off Retail Price, ALSO Zildjian, Zanki, & Streamer Cymbals at Low, Low Prices. (1) LATIN PERCUSSION Vast selection in Stock, plus Drum Books, Tutors, Videos, Records etc. EVERYTHING FOR THE DRUMMER! ORDER FORM ALL PRICES INCLUDE VAT AND FREE DELIVERY (UK Mainland) NAME ADDRESS PHONE NO ... ITEM(S) REQUIRED ACCESS/VISA No. Southend (0702) 553647 Cheque enclosed HP Form Required Tick

Audio Electronics System Speaker

A new name in loudspeakers, Audio Electronics Ltd, produce a compact, full range system suitable for PA or keyboard applications. Paul White



A photograph of the review model, taken when the speakers carried the now-defunct 'Beat' label.

he days when you could reproduce anything from vocals to bass guitar via a box full of general purpose 12" speakers are at an end. Today's discerning audiences have been subjected to a constant stream of well-recorded, (generally) wellplayed music and have come to expect a high degree of sophistication in sound quality, even when they go out to hear a local band.

In the sixties, even the most successful bands played through appallingly inadequate equipment, but nobody noticed because there was no point of reference: stereo was still for the very rich and most records were played on Dansette portables, themselves only slightly more advanced than the old wind-up jobs.

But back to the present. Virtually everyone now owns or has access to a reasonable domestic hi-fi set-up, while the elaborate sound systems used by top concert bands have raised modern audiences' expectations to a level that is difficult to satisfy.

The invention of the synthesiser has placed still greater demands on loudspeakers, as it's probably true to say that no other instrument is capable of producing sounds that cover such a wide frequency range, meaning that ordinary guitar-type cabinets are totally inadequate for use with electronic keyboards.

What is required is a loudspeaker system that behaves as much like a hi-fi unit as possible whilst at the same time producing the high sound levels required for live performance. To accomplish this in a reasonably-priced, portable package is not easy,

but that's what Audio Electronics have attempted with their new range of loud-

Construction

Measuring about 23" x 21" x 111/2", the PA speakers under review incorporate four custom-built, seven-inch drive units and two Motorola piezoelectric tweeters in a ported enclosure. The wooden cabinet is finished (to a very high standard) in a tough but attractive vinyl, and the corners are protected by means of fairly standard plastic corners, the baffle being mounted to give a wide angle of sound dispersion. In accordance with current hi-fi design practice, the inside of the cabinet is filled with long-fibre wool, while the four drive units are protected by steel grilles, acoustically transparent foam being fitted to keep out

This type of loudspeaker performs best when mounted on a stand and, although no fittings are provided as standard, most types of top-hat fittings can be provided and fitted on request. Connection to the cabinet is made via standard quarter-inch jack connectors, though XLRs can be specified at no extra cost to the purchaser.

In Use

These speakers are rated at 160W each and useful bass response extends to below 80 Hz, making them suitable for use as a small PA system or for the reproduction of

keyboard instrument signals. The quoted efficiency at 1kHz is around 96dB for 1 watt at 1 metre, which is very creditable for a small speaker system and means in practice that more of your amplifier power is converted into sound than would be the case with less well-designed units.

We tested these speakers with a variety of synths and even a set of Simmons electronic drums with good results and, although the bass response does not compare with that of a full-blown concert PA system, the sound is by no means tinny or lacking in punch, while the clarity of sound is a great aid to clear

In this respect, the speakers would make first class monitors for vocals or electronic drums when used in conjunction with a large conventional PA system, and an added bonus is that the smooth frequency response reduces the risk of feedback.

In the normal run of things, speaker systems that utilise piezoelectric tweeters tend to sound harsh or scratchy, but when used to reproduce recorded music, the Audio Electronics speakers sounded surprisingly smooth, and should lend themselves readily to disco use, for example.

Conclusions

These speakers have been designed from the ground up and incorporate drivers built by Audio Electronics themselves using hightemperature voice coils, wound onto aluminium formers and bonded with modern high temperature adhesives, and it's this kind of attention to detail that sets a good product apart from the rest of the crowd.

It must be said that these speakers compete directly with the American Bose 802 units and, although the two systems' design philosophies differ in several areas, their general specifications are in fact very similar. The Audio Electronics speakers cost about half the price of a typical Bose set-up and as a bonus do not require any special EQ circuitry, so in economic terms they certainly make sense. Their portability and sound quality should endear these units to a variety of users and their construction is such that life on the road should present few problems.

It's gratifying to be able to say nice things about a British product, and when it's actually cheaper than the imported competition what else can you say?

If you're considering updating your keyboard amplification or perhaps setting up a small PA system, you owe it to yourself to give these excellent little speakers an exten-

The speakers reviewed cost £396.76 per pair inclusive of VAT and carriage, and further information can be obtained from the manufacturers, Audio Electronics Ltd, Elm Place, Station Road, Rustington, West Sussex. **28** (09062) 6483.



Cutec MX1210 Mixing Console

A multi-purpose mixer that boasts a wide range of facilities and a surprisingly low price tag. Paul White

Ithough only a comparatively recent arrival on these shores, the Cutec brand name is already well established in the field of budget proaudio hardware, and judging by the time I spent with their new MX1210 console, I'd say it can only serve to enhance their reputation.

The MX1210 is suitable for semi-pro live or recording work, while the provision of two pairs of RIAA-equalised record deck inputs extends its possible gain matching is achieved by means of a three-position slide switch that enables the sensitivity to be set to -15dB, 0dB, or +15dB, according to the type of input signal being used.

The EQ section is a simple bass/treble arrangement giving ±12dB of adjustment at 100Hz and a similar amount at 10kHz. This is adequate for most types of general-purpose work, but more than a little restricting in more demanding situations such as the equalising of

ates a transverse pan slider that enables the effect to be positioned in the stereo output mix.

In Use

The MX1210 worked pretty much as expected, the only real operational drawback being the limitations imposed by the two-band tone control. In terms of noise, the circuitry was no worse than many mixers costing three times the price of this model, and in general problems only occurred when a high gain was applied to the microphone output in an attempt to capture a quiet sound. The phono inputs could also be a little noisy at high levels, and I found it best to turn these right down when not in use.

No problems were encountered using the graphic equaliser section providing that only relatively modest amounts of cut and boost were applied, and the centre frequencies seem well chosen for the majority of possible uses. The sliders have centre detents (a nice touch), and if you're going to be recording live gigs, you'll be pleased to see that there's a pair of phonos for tape connection on the rear panel - also a thoughtful inclusion.


Conclusions

No mixer can be all things to all men especially at the budget end of the market - but this little unit manages to offer a great deal of flexibility, no matter what you intend to use it for. The layout is particularly sensible, and the positioning of the input and output sockets means that you can always see what you're doing without having to walk round to the back of the console.

In terms of physical appearance, this mixer is one of the most appealing I have come across, and the provision of record deck inputs should attract users from the disco and production fraternity as well as pro musicians and engineers. Because of its small physical size and clear layout, the MX1210 should also make an ideal keyboard mixer, particularly when you take its built-in graphic EQs into account.

Obviously some compromises have to be made in the construction and design of such a mixer, but for the most part these do not make themselves too apparent, and there's no denying that the Cutec represents an attractive and versatile package that meets all the normal requirements for a quality mixer at a sensible price.

The Cutec MX1210 carries an RRP of £358 including VAT, and further details are obtainable from the importers, MTR at Ford House, 58 Cross Road, Bushey Herts. 8 (0923) 34050



uses to production work and creative disco mixing.

Construction

Most of the chassis is fabricated from a single piece of steel, providing a strong but visually attractive exterior, while access to the electronics is through a separate steel bottom cover. Internal PCB construction is tidy if a little unremarkable, but there should be no need for most users to go inside in the normal run of things, since all user-adjustable functions are externally located.

The channel and master sliders are about three inches in length, which is perfectly adequate (perhaps even generous) for a mixer of this type, and all the controls have a smooth feel to them, which inspires confidence.

The cabinet is completed by a pair of wooden end cheeks, and the whole package measures only 620×105× 256 mm and weighs a modest 8kg. A case is also offered as an optional extra, and this brings the overall weight up to

Controls

Each channel has both mic and line input sockets, but there is no selector switch or input gain control. Instead,

closely-miked drums, for example. There are two auxiliary sends, one prefade for foldback, the other post-fade for use as an effects send control. The foldback output has a master level control, but the effects send relies on your

> 'No mixer can be all things to all men . . . but this little unit manages to offer a great deal of flexibility."

outboard unit having a controllable input gain if precise level matching is required.

A conventional panpot is incorporated into each channel, and although there is no PFL (pre-fade listen) facility, there is a peak-reading LED on every channel to indicate excessive input gain.

Just below the meters are two fiveband graphic equalisers (one for each output channel) and although these are not really flexible enough for exacting room equalisation, they do add greater scope to fine tonal adjustment. A stereo headphone output is provided, this being best-suited to high-impedance 'phones and having its own independent volume control. There is also an effects return level control, and this incorpor-

AND HP400 Piano
AND HP300 Piano
AND P3600 Digital piano recorder
AND P3600 Birthin plus
AND Sill101 Synth
AND M361 Optional extra for SH101
AND J32P Poly Synth
AND P3620 Porgramme for JX3P
AND JWNO 106
AND JWNO 106
AND JWNO 106
AND JWNO 106

WE MATCH OR BEAT ANY GENUINE ADVERTISED ROLAND PRICE

| ADVERTISED HOLAND FING | |
|---|-------|
| ROLAND JC-100 2 x 12° 120w | £425 |
| ROLAND C-20 Cube 20 | £110 |
| ROLAND C 40 Cube 40 | £149 |
| ROLAND C-60 Cube 60 | .£175 |
| ROLAND C-100 Cube 100 | |
| ROLAND C 60B Cube 60 Bass | £189 |
| ROLAND C-40K Cube 40 Keyboard | |
| ROLAND C-60K Cube Keyboard | |
| ROLAND C 40CH Cube 40 Chorus | .£160 |
| ROLAND C-60CH Cube 60 Chorus | |
| ROLAND BN 60 Bass Chorus 60 watt | |
| ROLAND BN 100 Bass Chorus 100 watt | |
| ROLAND SPIRIT 10A | |
| ROLAND SPIRIT 25A | |
| ROLAND SPIRIT 50 | |
| ROLAND SPIRIT 30B Bass amp 30 watt | |
| ROLAND SPIRIT 50B Bass amp 50 watt | 1,179 |
| ROLAND HK 20 Home Keyboard amp wood finish. | C115 |
| ROLAND PA-150 8 ch, mix amp | |
| ROLAND PA-250 8ch, mix amp. | C565 |
| ROLAND RE-501 Chorus Echo | |
| DIGITAL DELAY MACHINES | |
| NEW ROLAND SDE 3000 | .£679 |
| NEW ROLAND SDE 1000 | £325 |
| ROLAND SST 40 Speaker Cabinet 40w | |
| ROLAND SST60 Speaker Cabinet 60w | £180 |
| ROLAND SST80 Speaker Cabinet 80w | £215 |
| ROLAND SST 120 Speaker Cabinet 120w | .£425 |

| NCREASE|
| P0-1 Rocker Distortion | \$166 |
| P0-1 Rocker Wah | \$74 |
| PV-1 Rocker Wah | \$74 |
| PV-1 Rocker Wah | \$74 |
| PV-1 Rocker Volume | \$75 |
| PV-1 Ro

Roland New Products

JUNO-106

6-voice programmable polyphonic synthesiser Cost Effective Polyphonic Synthesizer with MIDI Memorizes up to 123 Timbres



NEW ROLAND TR909 DRUM MACHINE IN STOCK NOW!!

MIDLDCB MULTI-TRACK DIGITAL KEYBOARD RECORDER The MIDI-compatible 16-voice Polyphonic Digital Sequencer



New JSQ60 Digital Keyboard recorder

NEW MSQ100 in stock £350

NEW ROLAND GUITAR SYNTHESISER AVAILABLE NOW!



ROLAND MKS 30 Midi Polysynth Module ROLAND MKS 10 Midi Piano Module ROLAND MKB 1000 Midi Keyboard Controller POA POA POA

(Add 1.50 carriage per filem) **PEONEULIAL** CIRCUITS INC

BF-2 Flanger
CE-3 Chorun (with 2 stereo modes)
DS-1 Olistorhon
SD-1 Super Overdrive
GE-77 Danc graphic
GE-10 10 bend graphic
NE-1 Noise State
PH1-8 Phaser W. Resonance
TW-1 Touch Weh
DD-2 Digital Delay
OC2 Octaver
VB2 Vibrato
HM2 'Heavy Metal' compact pedal.

'Heavy Metal' compact pedal. Hand Giapper



New six tracs & **Drum tracs** in stock

BUY NOW AND BEAT THE PRICE INCREASE!

£12.50

£749

MODEL 64 MIDI SEQUENCER complete with Commodore 64 Micro Computer

£375



Digital drum machine

£895



microcomputer RRP £399 £175+£3 P&P

Roland

MC202

Now you can link your home computer to your Midi keyboard, a great range of software is available with more on the way. CALL IN FOR A DEMONSTRATION AND SEE HOW THE MIDI MICRO LINK OPENS UP A WHOLE NEW DIMENSION IN MODERN MUSIC.

WHOLE NEW DIMENSION IN MODERN MUSIC.

For Commodore 64
RMS 20L Muitt Track Composer
RMS 21L Sound Editor for DX7
RMS 22L Sound Editor for DX7
RMS 22L Sound Editor for DX7
RMS 22L Sound Editor for DX7
RMS 23L Sharpegiator
RMS 21S Muitt Track Composer
RMS 12S Muitt Track Composer
RMS 12S Muitt Track Composer
RMS 12S Muitt Track Composer
RMS 14S Muitt Track Composer
RMS 21B Muitt Track Composer
RMS 21B Muitt Interface for Commodore System SH Double Footswitch
RMS 3H Double Footswitch
RMS 4H Syncro Lable (Commodore user port)
All Camage Free 49.95 49.95 49.95 19.95

YAMAHA DX7 £1299 YAMAHA DX9 £799 YAMAHA CS01 £99

YAMAHA PF10 £699 YAMAHA PF15 £949 YAMAHA MKS100 £269

NEW YAMAHA RX15 Drum Machine £499 HAMMOND DPM 48 Drum Machine £599

KX5 in stock £449.00



The IXX1 connects to the MIDI terminal on either the DX7 or DX9 permitting remote control of either synthesizer's performance functions. Great for players who like to 'move' on stage. The IXX1 is battery operated and is supplied with a 15-meter MIDI connection cable.

Amplification by CARLSBRO Roland Penvey H/H V Amp plus loads of used bargains at ridiculously cheap prices.

ADDLESTONE









Where to find **ABC** music

ABC MUSIC 14-16 High St. Addlestone Tel. Weybridge 40139/54877 ABC MUSIC 56 Surbiton Rd. Kingston Tel. 01-546 9877

ABC MUSIC 324-326 Farnham Rd. Slough Tel. Slough 822754

7 DAY MONEY-BACK **GUARANTEE**

INSTANT CREDIT





Phone in your credit card number for instant dispatch!

MicroLink System ML10

for Casio MT200 and Sinclair Spectrum

British computer music pioneers Micro Musical have introduced one of the most cost-effective systems currently available. Paul White



The world of MIDI offers a great deal to those able to afford the luxury of a MIDI system, but now an alternative is available which provides polyphonic sequencing for the Casio MT200 home keyboard, using the popular Sinclair Spectrum microcomputer.

The Casio MT200 represents a break from personal keyboard tradition in that it is fitted with a connector that allows Casio's own PA1 adaptor to be plugged in, giving compatibility with any computer having a standard Centronics output.

Originally, this was intended for use with Casio's own home computer, but seeing as this is (a) very expensive and (b) not yet available in this country, the system would appear to have got off to a somewhat shaky start. Even if the above obstacles were not present, further problems exist in that the software as written for the Casio computer is, to put it mildly, rather crude. The program runs in BASIC which makes it slow to use, and all the note values must be entered as data statements, an inefficient and somewhat tedious system which renders any user-friendly form of editing quite impossible.

All the program really does is to send a stream of ASCII codes to the keyboard,

which is furtively pretending to be a Centronics-compatible printer and therefore produces music instead of text.

In addition to playing notes *via* the Centronics bus, the machine may be started and stopped, the rhythm machine's six preset patterns selected, and the left-hand auto chord section engaged or disengaged.

Before checking out the system produced by Micro Musical, it's worth looking briefly at the MT200 itself.

The Keyboard

This particular Casio is a four-octave instrument with a small-scale but nonetheless quite usable keyboard, and incorporates eight preset voices, six preset rhythms and the Casio autochord system which operates over the bottom one-and-a-half octaves of the keyboard.

As is typical of organ-based keyboards, none of the factory sounds is a particularly faithful representation of its title, but all are musically viable – great for playing 'Spanish Eyes' with lots of vibrato . . . Similarly, the rhythm section doesn't really sound like any

'The Spectrum is one of those computers you either love or hate; dedicated owners swear by them whilst many others swear at them.'

type of acoustic drum kit, being if anything more reminiscent of a bag of crisps stuck in the works of a very large clock but, again, its artificial nature does lend the instrument's output a peculiar appeal.

All the sounds may be processed by the MT200's built-in stereo chorus – which on the organ preset gives a fabulous caricature of a theatre organ – and the whole system is eight-voice polyphonic, twin internal speakers being mounted at either end of the control panel for home use or practice.

The Package

In order that the MT200/PA1 combination may be used with a 48K Sinclair Spectrum, Micro Musical have produced a software

package and hardware interface, and these are fully approved by Casio who are probably rather relieved at being spared the embarrassment of having to confess to their English customers that the Casio computer is not available.

Taking the system concept further, Micro Musical have produced a wooden desk which keeps the package tidy, and this may be fitted to the stand (which is also included in the price) for home or live use.

Once assembled, the system allows music to be entered from the Spectrum keyboard, and a comprehensive editing facility allows bars to be corrected, transposed, duplicated or moved so that complete polyphonic compositions may be readily created.

When the compositions are satisfactory (up to eight titles may be held in memory), these may be stored one title at a time on tape for future access.

In Use

Once connected up in accordance with the instructions, the system is ready to load from the software cassette provided: this contains four sample tunes to show you what can be achieved by careful programming.

The Spectrum is one of those computers you either love or hate; dedicated users swear by them whilst many others swear at them. Not being a regular Spectrum user, I tend towards the latter category since the multifunction, rubber keyboard takes a lot of getting used to, and the symbols never seem to be where they should be.

The tape is loaded in the usual Spectrum way by typing LOAD" "followed by ENTER, and then pressing PLAY on the cassette machine. A short time later, the program starts by presenting a few pages of introductory propaganda, and after these have been stepped through using the Enter key, the main music entry display appears. Pressing P ENTER at this point rewards you with a rendition of one of the sample tunes, and this repeats until you have read enough of the manual to find out how to stop it: not a pleasant experience unless you're a quick reader!

There is a list of some 30 commands which make the writing, editing, playing and storing of music possible, but since this would make very boring reading in isolation from the system itself, I'll cover the system operation in a more general manner.

Although the owner's handbook was only completed the night before I took delivery of

HARDWARE

the system, it is both concise and logical and should present few problems to users









Programming

Before you begin entering notes, the computer requires that you answer certain questions regarding your music's key, time signature, rhythm pattern, voicing, and so on,

after which you may proceed.

According to the Casio PA1 handbook, the four-beat bar may be divided into 96 time divisions but only even numbers may be used. Repeated checking with a slide rule confirms that this really is a bit of a con, since there are really only 48 usable divisions, a fact which Micro Musical at least have the decency to point out.

The time signature may be chosen to en-

compass just about any rhythm you have in mind, but in a straight four-beat bar, the note values are as follows:

| Semibreve | 48 |
|-------------|----|
| Minim | 24 |
| Crotchet | 12 |
| Quaver | 6 |
| Semi-quaver | 3 |

In order that all the variables are set up before the composition starts, these are usually put into bar zero, and the first command is generally a RESET which puts the keyboard into its default condition, ie. as though it had just been switched on. There is a simple list of codes for rhythm type and voice preset, and these are put in next. For example, T00 selects piano tone, T05 selects vibraphone and so on.

Key entry is a bit tricky, as if you are not playing in Cmajor, the computer asks how many sharps and flats are in your desired key and expects you to know: a bit daunting for the non-musically literate.

The rhythm machine may be on or off in any given bar and may be switched to a different pattern during the course of a song simply by including the new rhythm code in the appropriate bar. Voice changes may be performed in a similar way.

When it comes to programming notes, it's

'The computer asks how many sharps and flats are in your desired key and expects you to know: a bit daunting for the non-musically literate.

best to convert your music into a table of note values first so that these may be entered quickly via the computer keyboard. A note is identified by a letter and a number corresponding to its name and position on the keyboard, the keyboard octaves being labelled two, three, four and five, with the top C being C6.

Once notes have been entered, these must be given a length value (between one and 48 for a four-beat bar) and then, most importantly, they must be given a note-off command: this also has a length value, enabling rests or staccato effects to be created. This facility allows notes to be left on at the end of the bar so that they may be tied over to the next bar and, with thoughtful programming, the music can be given a surprising amount of feel.

It must be remembered that if the auto chord facility is used it takes up four of the eight voices available, and this also applies if you wish to accompany your composition manually on the keyboard, which is only possible if you haven't used up all the eight notes in the program.

Once a bar has been completed, it may be transposed or copied in different locations so that a 12-bar blues, for example, can be built up from only one bar of programming using these commands, and a useful repeat code may be embedded in the bar so that complex arrangements can be built up without using a lot of memory space.

Editing

If a mistake is made, which is almost a certainty, individual bars may be displayed

and a cursor system used to identify the offending part. This is then removed using the KILL command and replaced with whatever you think is correct. At the end of each bar, the computer adds up the note-on and noteoff durations, and if the total doesn't add up to the correct bar length, it drums its electronic fingers (or digits) until you do something about it. If you enter a wrong command, the computer types up PARDON? Personally, I'm sure I could think of some more suitable responses, but then again, this is a family product.

When the recorded composition meets with your approval, it can be stored on cassette using the XSAVE command and this is given a title or filename not exceeding ten

letters.

The loading and verification of files is fairly straightforward and no unforeseen problems were encountered in this area, although you must remember to remove the earphone plug from the cassette machine when recording, in the usual Spectrum fashion.

Conclusions

Many modern music products come with handbooks informing you that their capabilities are limited only by your imagination, a phrase much used by the industry that usually means you'll have exhausted all the equipment's possibilities within a couple of

The Micro Musical package does not, in fact, fall into this category. Its limitations are defined by the sounds available and by the tenacity of the user, as it can take all evening

to type in a piece of music.

Given that the system is limited by the specification of the MT200 keyboard and by the fact that sequences cannot be entered in real time from that keyboard, the system works very well indeed, the editing facilities being particularly flexible. The educational value of the system is potentially very high and, if you buy the whole package including the desk and stand, you save something like £22 off the individual component cost and get absolutely everything you need to get things working, except the colour TV.

The Casio keyboard may still be used on its own when required, and no doubt the Spectrum computer will be called upon to play a game of Intergalactic Megadeath from time to time, and this is another aspect of the sys-

tem's inherent flexibility.

Micro Musical are already considering updates for the system, and these include conventional on-screen musical notation and other refinements. It's also possible that note entry from the Casio keyboard may be added in the future, but no firm decision has yet been taken on this.

It's my hope that Casio will at some time in the future produce more adventurous keyboards that can interface with this system, as the MT200, although undoubtedly good value for money, is not going to satisfy many professional musicians or even discerning

Micro Musical have turned what could have been a technological disaster into a flexible and educational composition system, and it's nice to see the British sorting out Japanese problems, instead of the other way round.

The complete package costs £389, but for anyone who already has some of the items required, all the relevant component parts are available separately.

Further information: Micro Musical, 37 Wood Lane, Shilton, Coventry, CV7 9BR. 2 (0203) 616760.

ANTASTIC NEW Roland PRODUCTS JUST IN!!

NEW

MSQ100 POLYPHONIC MIDI SEQUENCER

NEW

G707 GUITAR

G700 MIDI GUITAR CONTROLLER

MSQ-100

THE GUITARIST'S DREAM COME TRUE" AT LAST GUITARISTS JOINT THE WOTALD SYNTHESS WITH THE WID CONNECTION OF THE WOTALD SYNTHESS WITH THE WID CONNECTION OF THE WORLD SYNTH SEARCH SYNTH SAN COUNTY OF THE WORLD SYNTH SAN COUNTY OF THE WORLD SYNTH SAN COUNTY OF THE WORLD SYNTH SAN COUNTY OF THE SYNTH

MPU 401 INTELLIGENT MIDI COMPUTER **INTERFACE FOR** APPLE, IBM, ETC.



JUNO 106 6 VOICE POLY MIDI KEYBOARD

UNIQUE 6 VOICE POLYPHIONIC SYNTH WITH 64 TIMBRE MEMORY AND MIGH OUTPUT AT A BUDGET PRICE INOW YOL REALLY CAN AFFORD A PROGRAMM BLE SYNTH WITH THE MIDI CONNECTIONS ENDESS FEATURES AND SOPHISTICATIONICOME AND TRY ONE MOTION



MKB 1000 & MKB 300 **MIDIKEYBOARD** CONTROLLERS

MKB 1000

MW. B 1000

NOW WITH NEW MODULES IN OLANDS SYSTEM
OF THE FUTURE AVAILABLE RIGHT NOW THE
FANTASTIC VELOCITY SENSITIVE MIDI
KYEDARD HAA COLUSTIC PROMO FEEL WITH
REAL WOOD REYS IT COANCONTROL ALL MIDI
PIANOS SYNTHIS GUITAR OF DRUM
MACHINES AS WELL SITS OWN SELECTION
OF MIDI MODULES WITH AT OTAL OF 128
DUAL, SPILT WHOLE PARTS OF THE
KYEDARD AND ME ASSIGNED AND
MEMORISED IN ANY THUBRE!!
POLANDS BUDGIT HAM SOU KEYBOARD
CONTROLLER OFFERS THE SOLUTION FOR A
HIGH OUALITY MASTER MIDI CONTROLLER
PACKED WITH FEATURES AT A LOW PRICE!!
ROLANDS BUDGIT HAM SOU KEYBOARD
CONTROLLER OFFERS THE SOLUTION FOR A
HIGH OUALITY MASTER MIDI CONTROLLER
PACKED WITH FEATURES AT A LOW PRICE!!
ROLANDS BUDGIT HAM SOUN FEATURES AT A LOW PRICE!!
ROLANDS BUDGIT HAS SOUR FARM FOR THE SHAP WITH SET PRIME FOR THE STACK MOUNT
MIDI MODULES POINT TO THE FUTURE OF MIDI
EXPANSION THE 6 VOICE PLANET AND B
VOICE SUPER ILLUTTER OFFER FULL SYNTH
FAIT LIVES AN CONVENENT AND COMPACT
19 "RACK SYSTEM"

MKS 10 PLANETP **MIDI PIANO** MODULE

. . . -- -----

MKS 30 PLANETS MIDI POLYSYNTH MODULE

MKS 80 SUPER **JUPITER MIDI 8 VOICE SYNTH**

MODULE



FANTASTIC NEW ROLAND PRODUCTS COMING SOON

SBX-80 SYNC BOX



THE SBX.40 IS AN AFFORDABLE PROGRAMMABLE TEMPO CONTROLLER THAT CAN GENERATE AND READ SHIPE TIME TO SELVE IT GENERATES PULSE SIGNAL SCONTROLLED BY MICHOLOTH ACH COLOR ON THE SBX.40 CLAN BE USED AS ANASTER TEMPO CONTROLLER ON ALMOST ALL ELECTROWICH INSTRUMENT, THE THAT OF THE COLOR OF THE SBX.40 CLAN BE USED AS ANASTER TEMPO CONTROLLER OF THE MICHOLOGY OF THE CLOR SIGNALS STORED IN THE CLOR BY THE CLOR SIGNALS STORED IN EXTREMEL FOR DIFFERENT PARISE.

NOT ONLY IN TIME WITH THE METRONOME RHYTHMS OF A DRIBM MACHINE OR A SEQUENICER BUT ALSO IN TIME WITH SHOWN RHYTHM THE SEX AND CAMME MORRISE ALL THE CHANGES OF TEMPO IN ANY COMPOSITION A DISPLAY SHOWS ALL THE DATA REQUIRED INCLUDING THE TEMPO WALUE AND TIME SYNCHEROLIZATION WITH A TAPE RECORDER — INDISPENSABLE FOR IMAL TI TRACK RECORDER — INDISPENSABLE FOR IMAL TI TRACK SECUENICATION THAN A TAPE RECORDER PROMITED WITH A TAP

MCP-8 MIDI PAD



THE MPC-B IS A COMPLETELY NEW MIDN CONTROLLER IT ALLOWS YOU TO PERFORM ANY INSTRUMENT THAT HAS A MIDNIMAD'S BY SIMPLY HITTING THE MPC-B SPADS THE MPC-B HAS ENOT THE MPC-B SENSITIVITY CAN BE ADJUSTED FOO E ROCHPAD WHEN A DRIM ON SOUND SOUNDE IS ASSIGNED FOO BEACH PAD DRIFT SHOW THE MPC-B ONE KEY IS ASSIGNED FOO BEACH PAD IN ADDITION FOUR SISTEMATIONS CAN BE MEMORIZED AND REACHED HAD IN ADDITION FOUR DIFFERENT SOUND COMBINATIONS CAN BE MEMORIZED AND PECALED BY JUST PRESSING A BUTTON OF PLAY A MIDNIMINATION OF THE MOORE OF THE MEMORIZED AND PROBLEM AND THE MEMORIZED AND FOUND FLAY A MIDNIMINATION OF THE MOORE OF THE MIDD CHANNEL IS ASSIGNABLE BY CONNECTED YOU CAN PLAY THE BASE SHOWN ALSO BE CONTROLLED WHEN A DRIM MACHINE IS CONNECTED YOU CAN PLAY THE BASE SHOWN AND CONTROL THE OPENICLOSE OF THE HINAT USING FOOT THE MPC-B CONTROL THE OPENICLOSE OF THE HINAT USING FOOT THE MICH SON THE MEMORIA SON THE MEMORIA OF THE MEMORIA OF

| KEYBOARDS | < |
|------------------------|--------|
| Roland JP 6 (au-dam) | 1989 |
| NEW JP 8 | £1150 |
| NEW Juno 6 | £400 |
| NEW June 60 | £599 |
| NEW JX3P | £875 |
| NEW JX3P + PG 200 | 2776 |
| NEW Juno 106 | 1786 |
| NEW JP 8 (ex-dem) | E1950 |
| NEW SH 101 & free case | 1248 |
| NEW Juno 60 + MSQ 60 | E796 |
| . ano 6t) + JSQ60 | |
| . Fr to LB Jung C pu | £699 I |
| PA & AMPLIFICA | TION |
| | |

CMU 800 + COMMODORE 64 £399!!!!

GUITAR SYNTHS/AMPS

Incredible Amdek Offer on made-up kits (completely assembled & ready

RMK100 Programmable Rhythm Machine DMK100 Analogue Delay

£50 £29 RRP \$85 £49

NEW SRA 4800 POWER NEW SUPERCUBE LEAD NEW JC120H LEAD AND AND BASS NEW JAZZ COMBOS COMBOS

SPEAKER

SYSTEMS



Incredible offer on Roland sophisticated MC4B & OP8 & OC8 system at almost 75% off

£799 🖥





B16 Remote £345 inc. VAT We have a number of Mixers available for use with the B16, all of which are subject to special package prices. Here are a few examples: B16, Remote, Dynamix 24.8.16 £4755 inc. VAT B16, Remote, RAM 18.8.16 £3999 inc. VAT

B16, Remote, Allen & Heath 24.8.2 £5450 inc. VAT



FOSTEX AS SYSTEM

CALL FOR PACKAGE PRICE ON AS SYSTEM INC. AS TAPE RECORDER, 350 MIXER 3060 METER BRIDGE



FOSTEX SIGNAL
PROCESSORS
3070 DUAL COMPRESSOR/
LIMITER
3050 DIGITAL DELAY
3030 STEREO 10 BAND GRAPHIC E0
\$160 inc. VAT
3180 STEREO REVERB
\$235 inc. VAT
3010 32 WAY NORMALISED PATCHBAY
\$45 inc. VAT £45 inc. VAT

£249 inc VAT

NEW MN15 Compressor/Mixer only £35

Mains supply, punch in/out switch ALL IN STOCK NOW

NEW LOW PRICE E249!!!! INC. VAT



Moring with the right People

AVAILABLE IN 10 AND 16 INPUT CHANNEL VERSIONS (RM10/RM16)
THE RAM HAS 4 ROUTABLE SUB-GROUPS, TWO MASTER OUTPUTS
AND 8 TRACK MONITORING FACILITIES.
IT IS TOTALLY COMPATIBLE WITH ALL 4 AND 8 TRACK RECORDING
APPLICATIONS ON EITHER – 10 OR +4 DBM TAPE MACHINES.
EACH INPUT CHANNEL OFFERS THE FOLLOWING:

- XLR BALANCED MICROPHONE INPUTS
 RCA TYPE PHONO AND JACK LINE LEVEL INPUTS
 INSERT POINTS
- INSERT POINTS
 3 BAND EQUALISATION (INCLUDING VARIABLE SWEEP MID BAND PARAMETRIC CONTROLS)
 2 AUXILIARY BUSSES
 SWITCHABLE PHANTOM POWERING PEAK OVERLOAD INDICATOR PAN CONTROL AND PFL CIRCUITRY
 4FL ON THE TWO MASTER AUXILIARY RETURNS
 MONITOR DIM CONTROL
 2 HEADPHONE OUTPUTS £635 INC VAT

£1865 INC VAT

Applied Ergonomics

Since its inception the MX3's designers have interpreted the needs of the user from a human as well as technical point of view. A unique approach to graphics and colour has given the MX3 a high degree of User Friendliness. Signal paths are clearly visible to all the other colour coded RCA type connectors. Control knobs

have raised pointers for easy setting. From the moment you switch on the MX3 you will appreciate the refinements achieved through advanced

construction techniques and applied ergonomics.

FULL FEATURE MIXERS AT INCREDIBLY LOW PRICES

SPECIAL OFFER
SDS 5
ELECTRONIC
DRUM KIT
COMPLETE
\$2999\$
ONLY A FEW LEFT

World Radio History

202 NEW KINGS ROAD, FULHAM, LONDON SW6. (OPP. PUTNEY BRIDGE TUBE). TEL: 01-731 5993

10 BADDOW ROAD, CHELMSFORD, ESSEX. TEL: 0245-352490

104-106 ELM GROVE, SOUTHSEA, PORTSMOUTH HANTS. TEL: 0705-820595

85 ST. MARY'S STREET, SOUTHAMPTON, HANTS. TEL: 0703-26798

Instant Credit Available











EXCLUSIVE SOUTH EAST AGENT



XPANDER

Drumulator: **NEW LOW PRICE!!** £795

OB 8

inc. VAT

Drumulator new sound ROMS Drumulator pads and Grafomic Software for Apple IIE in stock!



Future Music Store

FUTURE MUSIC STORES CARRY THE BIGGEST SELECTION OF MIDI KEYBOARDS, SYNTHS, DRUM MACHINES AND SEQUENCERS ANYWHEREI! PLUS THE LARGEST RANGE OF MIDI INTERFACE HARDWARE SOFTWARE AND MIDI SOUND SAMPLING SYSTEMS! WE ARE EXPERTS, ALLOW US TO SHOW YOU AROUND MID! LAND.



MIDI

KEYBOARDS

ROLAND

JP6 JX3P JUNO 106 MCK 100 MKS 30 **MKS 10**

YAMAHA DX9

OBERHEIM KORG POLY 61M 360 SYSTEMS
MAINFRAME 4 VOICE SOUND MIDI

MIDI REMOTE KEYBOARD

SEQUENTIAL CIRCUIT TO 6 TRACK

SEQUENCERS ROLAND MC48 + MD8B

MIDLINTERFACE SPECIAL PACKAGE PRICE £999

SYSTEMS DIGITAL KEYBOARD



MAINFRAME DS3.

sounds just in include Tympani, Vibes, Xylophone,

DIGITAL SOUND SAMPLER

INCREDIBLE PRICE BREAKTHROUGH SOUND SAMPLE BOARD FOR APPLE II ONLY £250! WITH MIDI OPTION! DIGITAL SCANKEYBOARD 4 NOTE POLYPHONIC E

Violins, Cello sections etc!

COMPLETE APPLE **IIE SYSTEM £1450**

COMPRISING APPLE II AND 2 DISC DRIVES + CARDS APPLE MONOCROME MONITOR PLUS MAINFRAME BOARD AND KEYBOARD SEND SAE AND \$1 FOR BROCHURE AND DEMO





MIDI COMPUTER **INTERFACES**

YAMAHA CX5 FOR MSX CO ROLAND MPU401 FOR APPLE, IBM, BBC EMR INTERFACE FOR BBC SIEL FOR CM64 AND SPECTRUM SEQUENTIAL CIRCUIT 64 FOR COMMODORE 64 MAINFRAME SOUND SAMPLER MIDI BOARD PASSPORT 'POLYWRITER' APPLE MIDI BOARD FOR POLYPHONIC MUSIC PRINT

GUITAR SYNTHS

G 707

MIDI DRUM **MACHINES**

ROLAND MCP8 PADS DELTA MIDI PAD YAMAHA RX11 YAMAHA RX15

FOR DELIVERY CHARGES PLEASE PHONE FOR OUT ATION

NAMES OF A THE BOUNDS OF THE LOCKING SPORTS OF THE MODICE & BOOK & & & O

World Radio History

Roland MPU401 MIDI **Processing Unit**

and MRC real-time recorder program

A product of Roland Digital Group - the American division of the Japanese parent company, the MPU is a MIDI-to-computer interface that supports MRC, an eight-track polyphonic recorder program, initially for the IBM PC and Apple only. Katie Robinson

tandard UART MIDI interfaces leave all data handling and protocol to the programmer, and the MPU401 contains its own processor and gate arrays that make realtime composer programs a good deal easier to write. The serial format and simple UART interface specifications for MIDI help to keep hardware costs low for the prospective computer musician, and as a consequence, most MIDI-to-micro packages rightly place most of the emphasis on the software provided.

Now, the sad truth is that most currentlyavailable MIDI composition programs are unfriendly in the way they allow the user to access MIDI control options, and usually fall short of full implementation. I suspect this is mostly because each supplier wants to be first in the music shops with product of some variety, leaving us with bland and unhelpful programs, hastily re-hashed from test software, and an 'It'll do for now and our next package will be amazing' story.



Software development almost always lags far behind hardware, but in this case there are a lot of knotty timing and memory management problems involved as well. It's a highly skilled task to design friendly programs that allow composition on a number of polyphonic tracks, especially from real-time synth keyboard inputs (surely the most attractive method to the majority of musicians?), and even if these problems are overcome and your megaprogram works, the resulting code will take up a large chunk of precious RAM, severely limiting the amount of MIDI 'event' data that can be stored - a major drawback for anyone interested in writing complex and lengthy pieces of music.

Roland are well aware of these problems, and their answer is the MPU401 MIDI Processing Unit. The MPU contains an eight-bit processor, 2K of RAM (for its own use), 8K of ROM, and specially-designed VLSI gate arrays that take care of all the protocol involved in transferring data between computer and MPU. The ROM contains a control program that manages information held in tables (using the 2K of RAM) to account for real-time MIDI event data on eight polyphonic tracks, timed by the MPU processor. The bottom line to all this is that data is transferred between host and MPU on interrupt to

the host processor so that many host functions, notably screen handling and disk I/O, can carry on while the MPU plays back or records event data. So, data can be saved and loaded as required, allowing your compositions to use as many events as your disk system will store.

Hardware

The MPU is supplied in a light grey metal box about 71/2" x 41/2" x 11/2", and weighs approximately 11/2lb. At the front edge are seven sockets - MIDI In, MIDI Out 1, MIDI Out 2, Roland five-pin DIN Sync out, and two jack sockets for FSK tape synchronisation (in and out). At the rear is a 25-pin 'D' connector for communication with a micro through the relevant interface. These interfaces seem unnecessarily expensive (approximately £70), as it appears that you need only connect the 'D' type socket's eight data lines, three address lines, Read, Write, Reset, DSR and Chip Select to the relevant pins on the parallel user port of your computer. Also required are 5V, 150mA power supplies (probably) available direct from the user port. It'll be interesting to see if anyone comes up with lowcost alternatives to this arrangement.

> 'The extra two address lines allow one host to run up to four MPUs . . . giving access to 32 tracks and 16 Channels of

Note that three address lines are provided where normally only one would be expected. The extra two lines allow one host to run up to four MPUs using polled interrupts, giving access to 32 tracks and 64 Channels of MIDI! However, before commenting critically on this prospect, I'd like to see them all actually

Removing four screws gets you inside the box, revealing a tidily laid-out PCB containing ancillary chips, connectors and so on, plus a 6801-family processor, the square chip containing the VLSI gate arrays, a 2764 ROM and a 6116 RAM. Also included is a tiny metronome 'beeper' to allow count ins to be employed independent of external instru-

Software

MRC is the eight-track real-time composing program that was shown working on an Apple II + MPU at the recent British Music

Fair. Although Roland insist it will be available from launch, there are no operating instructions in this country as yet, and poor old Rick Cannell of Roland had to figure it all out for

Happily, MRC is an excellent example of a user-friendly program: all features are selected from a simply laid-out, single screen menu arrangement by moving a cursor (using the I, J, K & M keys). Placing the cursor over a required feature and pressing Space or Return either selects a function (such as PLAY or RECORD), or allows you to specify a value, as for TEMPO Up/Down or TIME SIGNATURE, which is then displayed on the lower half of the screen. Helpful touches are the straightforward track selection (any track, any channel, any time), the 'percentage memory used' chart at the bottom of the display, and the efficient use of the MPU's timing facilities (far better than standard MIDI) to provide auto-correction to 4th triplets, 4ths, 8th triplets, 8ths, triplets, 16ths and

However, only the minimum number of facilities for simple composition have been included, and I hope we can look forward to some more complete packages in the future. Still, it's an excellent start.

Armed with the relevant function values, anybody who has used a multitrack recorder should get the hang of MRC very quickly, though it's a shame the MPU provides no aid for step-time input, as MRC with an editing facility would be a versatile program indeed.

Conclusions


It's very hard to fault the philosophy behind the MPU401. MRC, the computer I/F and the 401 itself are expensive as MIDI outfits go, but the relative simplicity of the software and the interrupt-driven operation offer some-

thing well above the norm.

As far as musicians are concerned, the choice of IBM PC and Apple as the first available incarnations is a poor one, and it's strongly in Roland's interest to introduce home micro options in the near future: no doubt other companies will oblige very shortly. As always, the main problem is lack of software, especially given the Roland approach of encouragement as opposed to direct supply. I hope they ensure that suitable packages appear, and assuming they do, all I need to know about them is when, because as soon as they're available, I'll buy one!

RRPs: MPU401, £160; computer I/F connector, £70; MRC software, £50. All prices are inclusive of VAT, and further information is available from Roland UK, Great West Trading Estate, 983 Great West Road, Brentford, Middx. TW8 9DN. 25 01-568 4578.

THE BIG MUSIC STORE FULL OF PRE-CHRISTMAS BARGAINS



AMDEK EFFECTS KIT

FLANGER £49 \$30 PHASER DISTORTION £25 RHYTHM MACHINE \$33 MAINS DELAY £55 POWER DISTRIBUTION £16

BOSS EFFECTS PEDALS

BF2 FLANGER \$54 CE3 STERED CHORUS \$53 CER MOND CHORUS /47 DSI DISTORTION 8.36 PHIR PHASER \$45 MAI MASCOT AND \$22 TUIZ TUVER \$32 ODI OVERDRIVE /38 HC2 HANDCLAP \$48 PC 2 PERCUSSION SYNTH PLAS 57: SUPER OVERDRIVE 136 USZ VISERIO 149 DRIIO DRUM MACHINE (PROGRAMMABLE) /49 ALL BOSS PRODUCTS NORMALY IN STOCK

DRUMS

JHS PEO EMPTHM DEUM SYNTH WISTOND /85 MINI DRUM SYNTH-CLIPONTYPE PLS LUDWIG DIG DEAT OUTER 1/HAND 26" 0/D 13.16 & 16 TONS + 600 S/DRUM WITH STANDS & PEDALS ALMOST WEW FRED GRETISCH OUTFIT S/HAND 20' B.D 16 8 16" TOMS GREAT VALUE \$220. PREMIER ROYALE STANDARD KIT S DRUMS & HARDWARE \$325 PREMIER POWERTOM & DRUMKIT INC 295 TENE LAGGE & LEWATS

LARGE RANGE OF LATIN PERCULLION L.P. TYPE PED BOWGOS /49 COOPERED WOOD TUNEARLE ROMGOS \$27 F/GLASS CONGAS WITH STAND STILL ONLY \$190 (CARRIAGE FOR CONGAS (6.50)

EXPORT OVERSEAS BUYERS

NEW ROLAND ITEMS

MKB 3000, LOW PRICE MOTHER KEYGOARD MKS 80 SUPER JUPITER MKS 10 PIANS MODULE BULLON HEAVE OF LAM MPG 800 PROGRAHMER HP 20 BUDGET PLAND MPC 80 MIDI PERCUSSION PADS AXIS FRONT LINE MIDI KEYGOARDS

ROLAND MC202 /199 PRINTING POLAND MC48 WITH INTERPRETATION MC48 WITH IN BBC B MIDI INTERFALE COMPLETE \$155 JMS MIDI INTERFACE 189-95
JMS MINI INTERFACE 229-95 JMS SPECTRUM SOFTWARE IN STOCK JMS COMMODORE 64 SOFT/LI IN STOCK FROM \$14-95 PHONE FOR DETAILS

ELECTRIC PIANOS

ROLAND EPIL £199 ROLAND HP30 1235 ROLAND HP60 1745 ROLAND HP70 /435 YAMAHA PFIS F849 (WITH CASE) YAMAHA PFIS F1044 " LOGAL PLAND \$599 WITH STAND

INSTRUCTION TAPES

HOT LICKS TAPES \$7-95 EACH EXCEPT WHERE PRICE STATED CARRIAGE 10-15 OFFER 3 OF MORE FOR FREE POSTAGE

JA22 GUITAR 1-6, ROCK GUITAR 1-6 ADVANCED GUITAR 1-6, ROCK A AND 1-6 JAZZ/ROCK FUSION 1-61 BLUES GUITAR 1-6 NASHVILLE GUITAR 1-6, REB GUITAR 1-6 HOW TO PLAYGUTAR 1-6, LEAD GUTARI-6 STEVE MORSE COURSE (2 TAPES) \$16-90 HOT TRAX 18-95 TAL FARLOW MASTER COURSE

(2 TAPES) (1645 COMPLETE NEW SYNTHWORKSHO 1,-6 TAPES VAT REFUND SCHEME,

17-95 EACH RING FOR DETAILS * HANDS ON TRIAL * SOUNDPROOF AMP STUDIO * P/EX *INSTANT HP * REPAIRS * SHEET MUSIC

HLL PRICES INCLUDE VAT AT 15%



(CLOSED THURSDAYS)







HOME.

627-631 HIGH ROAD LEYTONSTONE 20/7/86 * 114PA 2000 20 01-539 0288

CASIO KEYBOARDS

\$425 CASIO 7000 CASIO 310 199 * 1345 1245 1129 * 1249 * CASIO 610 CASIO CASIO MT 200 CASIO MT 800 CASIO PT 80 169 * £69 £69 * CANO PTSO CANO PT 30 199 * CASIO MT46 1129* CASID MT68 £44.45 * CASIO PT 20 £79 * CALID MT 35 CASIO MT 70 2175 x \$29 CASIOVLI CASIO CT 701 1395 CASIO CT 601

OUR PRICE

SOI MONO SYNTH

SUPER

* ALL CASIO MARKED WITH STAR ARE COMPLETE WITH MAINS ADAPTOR AND ARE POST FREE *

BASS PEDALS

ELKA PEDALS 1125 SYNTH BASS \$249 GODWIN WITH RHYTHM, CHORDS, ARPEGGIO & BASS GREAT FOR I MAN BAND \$520 SHURE 565 D \$ 169 WE CARLE SONY DUAL IMP WITH LEAD & MULTI USE PLUG (GREAT VALUE) ATM GI WITHLEAD [59 ATM PROI WITHLEAD [19 CARDINGE ON MICS PI-SO

DARTFORD

ROLAND SYNTHS

Jono 6 1499 Juno 60 1650 WITH CASE Juno 106 1799

EASY PARKING

NEAREST TUBE :-LEYTONSTONE CENTRAL (RWG FOR FREE COURTESY CAR) BUL :- 262 10 PASSES DOOR

ADDRESS

SEND LARGE

S.A.E. FOR

PRICE

LLUSTRATED

LIST

PLAN AND LEST LONDON EIN

2 FREEDHAW

EXPANDING MIDI

TWO NEW DEVELOPMENTS FROM SYCOLOGIC

London's Syco Systems — best known for their range of imported upmarket computer music systems — have formed a research division, Sycologic. The company's first offerings take the form of an analogue-to-MIDI converter and a memory expansion add-on for the Yamaha DX7.

*66363366

E&MM Staff

The MXI

mong the few criticisms levelled at Yamaha's DX7 are its shortage of memories (known in DX language as Internal Voices) and its ability to transmit MIDI data on Channel 01 only.

Sycologic have remedied these shortcomings with the recent launch of their MX1 Memory Expansion board.

The MX1 board plugs into the DX7 internally and doubles the existing number of Internal Voices to 128, arranged in banks of 32. Memory banks are selected by using Function 12 and the Data Entry controls, and the LCD indicates which bank is in use. Should a cartridge be inserted, these voices emerge in place of Internal Bank 2, and Internal Voices can be easily transferred or copied between Memory Banks.

MIDI Modes

With the MX1 fitted, the DX7 is capable of transmitting MIDI data on any MIDI Channel (between 01 and 16) using Function 13 (MIDI Out) and the Data Entry controls.

At the receiving end, the MX1 extends the MIDI In features by allowing the DX7 to operate in Omni Mode (ie. recognising and processing data regardless of which channel it belongs to) when Function 8's value is set to 'Ali'.

The MX1 software complies with the MIDI 1.0 specification (see E&MM May '84 for details of this), which among other things allows one of 128 patches to be selected. Since the DX7 will now hold 128 voices internally, any voice can be selected remotely via MIDI, and again cartridge voices are made available in place of Bank 2.

Installation

The User Manual gives clear, concise guidelines for fitting the MX1, but also advises that the operation should only be attempted by qualified service personnel.

The facilities offered by the MX1 should appeal to gigging and studio-based musicians alike, and especially to those who intend linking an array of MIDI products together with maximum versatility.

The AMI

his is a microprocessor-based device which converts the analogue one-volt-per-octave format into digital MIDI codes over a five-octave range, with additional inputs that permit the transfer of infor-

mation pertaining to dynamics, patch changes, modulation and even sync code. Conversion is strictly one-way: analogue synths and sequencers can drive MIDI synths, but there is no provision for playing analogue machines from MIDI devices.

Construction

Built in a smart custom-built 2U rack case, the AMI contains a small dedicated microprocessor system that runs under instructions from EPROM memory, in which reside the conversion routines for the various different modes of operation.

There are eight CV pitch input sockets on the front panel, eight Gate sockets (+5 to +15V range) and eight 'Dynamic and Control' inputs. These respond to inputs in the range of zero to five volts, but may be used to control note dynamics and other MIDI addressable characters.

Operation

When any of the eight gate inputs is triggered, its associated pitch and dynamic values are digitised and then transmitted as a MIDI 'note on' event. If no dynamic information is transmitted, a default value of half full-range is automatically generated.

The operating panel contains four push button switches (three of which have status LEDs) and a seven-segment numeric display is located directly to the right of these, which indicates on which MIDI channel the AMI is transmitting.

The four pushbuttons are labelled Dual, Mono, Control and Channel. When the Control mode is off, dynamic information is added to note events as follows: Poly mode allows control of eight voices polyphonically on one MIDI Channel, Dual allows control of four polyphonically on two Channels, while Mono – not surprisingly – allows control of one voice monophonically on eight MIDI Channels.

With the Control switch activated, the transmittable controls and parameters vary, again depending on the mode selected. In Mono or Poly modes, eight variables can be transmitted for CVs connected to the Dynamic & Control inputs. These are common dynamics for inputs 1-8, patch change (from 1-64), pitch bend upwards, modulation, after touch, and three parameters specific to Yamaha DX keyboards, volume, portamento, and breath control.

With the Dual mode selected, two entirely

separate sets of four parameters can be transmitted, depending on the MIDI Channel selected. The first group consists of common dynamics for inputs 1-4, patch change, pitch bend upwards, and modulation, while the second group comprises common dynamics for inputs 5-8, the remaining three parameters remaining constant.

On the rear panel are two sockets which convert drum machine sync signals into MIDI format: 24, 48 or 96 pulses-per-quarter-note clocks may be accommodated, the necessary division being carried out internally.

The socket labelled 'Start/Stop' is configured to operate with Roland equipment, and a Time Out facility generates a MIDI Stop command if more than half-a-second elapses between clock pulses.

When the interface is powered up, the displayed MIDI Channel defaults to 01 although this may be set by means of the front panel buttons to any integer between one and eight inclusive.

An ingenious calibration system is built in and, after a 30-minute warm-up period, the volts-per-octave and offset may be optimised by means of two presets accessible *via* small holes in the control panel.

It's not possible to say much about this unit other than 'it works' as it is completely user-transparent in operation – exactly what a good interface should be. The controls are sensibly laid-out and work smoothly, and for once the manual is written in clear, concise English: if only there were more pieces of UK-built hardwarel

Conclusions

The AMI does everything that can reasonably be asked of it, and all for a price that puts it within reach of the home user as well as the professional musician or studio. It is still rather sad that advances in technology (and marketing?) make this kind of elaborate interface necessary at all, but if you already have a good analogue polysequencer that you're happy with, it's probably cheaper to buy a Sycologic AMI than to sell the sequencer at a loss and buy a new MIDI machine.

The AMI's price is probably as low as could reasonably be achieved for what is a relatively low volume production item, and for the moment at least, there's nothing on the market to touch it in terms of either value for money or facilities offered.

The Sycologic AMI and MX1 retail at £399 and £199 respectively, and further information can be had from Syco Systems, 20 Conduit Place, London W2. & 01-724 2451.



86-MITCHAM LANE STREATHAM, LONDON SW16 01-769 5681 and 01-769 6496

22 RUSHEY GREEN CATFORD, LONDON SE6 01-690 8621 and 01-690 8622

OSTEX -FEATURE

FOR LIMITED PERIOD

£249

STOCK NOW WHILE BUYS LAST **FOSTEX X15 FOSTEX MN15** 4-1 MIXER + COMPRESSOR **FOSTEX 8070 POWER SUPPLY** 2 x FOSTEX ORANGES

£325

G E R

STUDIOMASTER

We are the London Agent for the STUDIOMASTER range of highly acclaimed mixers, power amps and multi-track cassette recorders.

The mixers feature: 3 Band EQ and EQ Bypass Insert Points 3 Auxillaries Full Routing and L & R Buss Long Throw Faders Accessible Rear Patchbay.

In our opinion these mixers offer better value for money than any other make on the market and are perfect for packaging with TASCAM & FOSTER RECORDERS.

8-2£1350 16-4-2£980 8-4£6 6-2-1£345 (Expander Modules Available) 16-8-2£1350 8-4 £699

Studiomaster Mosfet 1000 £675. Mosfet 500. Coming soon Studiomaster Studio 4 Multitrack Cassette Recorder/Mixer £ 'Phone

SOUNDTRAKS & SOUNDCRAFT

We are London Agents for these two up market brands of mixer. Prices start at £900. Satisfaction guaranteed.

SYSTEM PACKAGE TASCAM 38. STUDIOMASTER 16.8.2 WIRING LOOM. £2865.

3 YAMAHA MT 44 SYSTEM WITH YAMAHA MS10 POWERED MONITORS. £750.

SYSTEM PACKAGE

POSTEX A8, FOSTEX 350 MIXER
ACCESIT REVERB. TANNOY
STRATFORDS. £1859.

FOSTEX 250 MULTITRACK CASSETTE.
IBANEZ DM500 DIGITAL DELAY
FOSTEX PUNCH-IN SWITCH. MICROPHONE & HEADPHONE £620

S R 0 A D 3



S SEQUENTIAL CIRCUITS, INC SIXTRAKS!!

LINIOUE REAL TIME SEQUENCER ALLOWS UP TO 6 DIFFERENT SOUNDS TO BE PLAYED TOGETHER!!

UNIQUE SOUND STACKING MODE ALLOWS UP TO 6 DIFFERENT SOUNDS PLAYED FROM ONE NOTE!!

FULLY MIDI EQUIPPED, FULLY PROGRAMMABLE, POLY GLIDE, ARPEGGIATOR, 3 ENVELOPE SYSTEMS, 100 WAY MEMORY

DO IT WITH A SIXTRAKS ... £795!!



KORG

... THE MOST POWERFUL MONO £499 SYNTH EVER!

Roland . . . JX3P, JUNO 106, JUPITER6, SH101 QUICKLY

... DX7, DX9, LESSON WITH EVERY DX SOLD

. . . OPERA 6, EXPANDER, PX JR PIANO

... THE SOURCE £399!!

... POLY 61, POLY 6, POLY 800 IN STOCK

COMPUTER MUSIC

TAKING ABOUT IT IS NEVER AS AS GOOD AS DOING IT . . . YOU CAN DO IT ALL AT GIGSOUNDS

COMMODORE 64 COMPUTER £199.95 JELLINGHAUS SPECTRUM COMPOSER ZX SPECTRUM 48 K BBC MODEL 'B' £129 95 IELLINGHUAS SPECTRUM ARPEGGIO SCI 64 SEQUENCER INTERFACE JELLINGHAUS COM'DORE/SPECTRUM I'FACE £89.95 SIEL COMMODORE, SPECTRUM INTERFACE

£19.95 £395.95 JELLINGHAUS SPECTRUM 'LIVE' SEQUENCER £000.00 SIEL COMMODORE 64 COMPOSER £36.00 SIEL SPECTRUM SEQUENCER FREE WITH EVERY SIEL INTERFACE £99.00

Plus full stocks of Midi Leads, Midi In Line Sockets, Midi Extension Leads, Midi Thru Boxes etc, etc.

U

5



R

E M.R. BBC MODEL B INTERFACE

FREE MAIL ORDER - ANYWHERE!! Telephone 01-690 8621/2

> ... The ACTION STORE

P.A. CENTRE Marshall. £325 £299 £399 Split Channel 100 watt rev amp LONDON AGENT MV 100 Valve amp pair £760 £999 £145 640 WATTS RMS 302 802/C CON* ROLER BOSE LONDON AGENT IJBL CABARET 4612, 800 WAT BASS BIN 4695, 600 WAT pair £799 each £750 Marshall 75 LONDON AGENT 4x12 Cabs 280 watt 4x12 Cabs 400 watt SYSTEM 200 600 WATT Pairw EV Microphones, Stage a requaliser £1058 Recording EV SESSION A great deal Sessionette 75 Mosfet Combo LONDON AGENT Sessionette Bass Combo TANNOY THE LYNX I New concept THE LYNX II

STINGRAY 150 PA Amp 6 Lhannel STINGRAY 300 PA Amp 6 channe 2x 12 & HORN Cabs 300walts COBRA 90 PA Amp with reverb 210 & Horn Cabs £259 £340 pair £320 **213** Pair 100 Pair 100 pair £440 £500

aet 1000 power amp

£225 £249 £290 £89 Sessionette Bass Combo Fender Mixmaster Bass Combo Fender Yale Reverb Combo Fender Stage Lead 2x11 Combo Fender Sidekick 10 Fender Sidekick Bass 30 £250 £365 £85 £150 £85 **VOX Escort 30 Combo** WOX Lead 100 Combo
WOX Bass 100 Combo
WOX Meyboard Combo
Roland Cube Chorus 40
Roland 60 Bass Cube
Roland 60 Keyboard Combo £199 £299 £155 £199 £225 £185 £249 Carlsbro Hornet Keyboard Combo Carlsbro Cobra 90 Keyboard Combo HH Keyboard 80 Combo



ANOTHER GIGSOUNDS EXCLUSIVE THE ONLY DEALER IN S. LONDON FOR

THESE AMAZING DRUMS, HEARING IS **BELIEVING!**

01-769 6496

CARLSBRO

KUDOS

Cactus MkII Electronic Drum Kit

A new, revised electronic drum kit from ex-E&MM contributor Pete Kershaw that mixes analogue and digital sounds. Paul White



since Simmons started the ball rolling in the field of live electronic percussion, there have been several attempts by other manufacturers to break their monopoly, though by and large these have met with limited success.

This new kit from Cactus is a revised version of the model reviewed in E&MM March, and combines digitally-recorded sounds of real drums with analogue voices so that, in theory at any rate, the kit may be used to simulate acoustic drums or to create most of the popular synthesised drum sounds.

The kit comprises up to ten drum pads, complete with stands, a hi-hat pedal and the control module, the latter resembling a small mixing desk. All the pads connect to the control module by means of the XLR-to-jack leads supplied, and the hi-hat pedal also plugs in so that open and closed hi-hat sounds may be obtained by using conventional playing techniques.

Construction

As the photograph shows, all the drum pads are identical with the exception of the bass drum, which is somewhat larger than the others and has both

supporting spurs and provision for fixing any conventional kickdrum pedal. The pads have been somewhat redesigned since the appearance of the Mkl, the most noticeable difference being the bass drum, which no longer resembles a decorative jelly mould, the embossed cactus being no longer in evidence.

It's a bit weird at first, hitting a rubber-coated frisbee and getting a realistic, expensive-sounding cymbal coming back at you through the speakers.

All the stands are of the type used with conventional acoustic drums, and once assembled, the whole structure is quite secure and should not move during normal playing. The cream-coloured plastic pads are light but quite rigid, and their rubber playing surfaces give a reasonable amount of 'feel' so that few drummers should have problems adapting.

Console

The master console is solidly constructed from steel sheet with wooden end-cheeks. Triggering is accomplished by connecting the pads to the jack sockets on the rear of the unit, but a socket labelled 'digital interface' enables the unit to be driven from a sequencer or computer.

Five of the modules (including the cymbals and the two synth modules) are optional plug-in units, and this means that different combinations may be fitted according to the purchaser's requirements. Each module is fed to the main stereo output, but separate outputs are also fitted so that a mixer may be used to treat each voice individually.

The panel is tastefully finished in dark grey with clear legending in white, the knobs having coloured caps to indicate



their function. A stereo headphone output (with independent level control) allows for private practice, and there's also a knob labelled 'metronome level', though this does not function unless fed from an external source.

Voices

The system as provided for review included snare, bass, three toms, and two synth voicings, as well as ride, crash and hi-hat cymbals.

The snare drum is a digital sample, and a Mix control allows noise to be added: this mixture is passed through a filter with Frequency and Resonance controls. As with all the voicings, pitch, decay and pan are separately variable, each module having an individual volume, pan and sensitivity control, a red LED indicating triggering.

The voices are all touch-responsive, and with sensible adjustment of the controls, a variety of convincing snare drum sounds may be obtained, in addition to a selection of more synthetic tones.

The bass drum has only pitch and decay controls, while a slide switch gives a choice of two digitally-encoded

HARDWARE

sounds. Both are punchy and useful, though I would have preferred more click, the sounds being perhaps a mite too bassy. This is purely a matter of taste, of course, and if a mixer is being employed, a bit of EQ should help improve matters.

The three toms are identical, and like the bass drum have only decay and pitch controls. They are tunable over a sensibly wide range, but at very low pitches some clock noise is audible. These sounds are digitally encoded, and sound more authentic than most analogue simulations this author has encountered, and alternative samples may be available in the near future.

In the synth department, the voicings are the familiar blend of noise, pitch and stick click. The noise passes through a variable resonance filter, and both this and the pitch have variable positive or negative sweep controls which follow the decay time setting, all three sound sources being mixable. With a bit of careful manipulation by the user, the synth voices can sound just like Sss . . . you know who.

Too often, cymbal voices are the downfall of electronic drum kits, but in the case of the Cactus, they are digitally encoded and do in fact sound very impressive. The crash and ride cymbals have pitch and decay controls and may be adjusted to sound like just about

anything from gongs to finger cymbals.

Similar controls are fitted to the hi-hat, with the addition of a filter incorporating frequency, sweep and resonance controls. The digitally-encoded sound may be mixed with noise, and separate decay controls for open and closed hihat are also fitted. In operation, the hihat pedal works in much the same way as its mechanical counterpart, a sound being produced when the pedal is depressed in the usual way. The pedal also opens and closes the hi-hats (or at least, the sound of the hi-hat), and with the appropriate settings, this too sounds very realistic. If, on the other hand, your penchant is for sounds that are a little out-of-the-ordinary, the Cactus is capable of providing a full complement of these also, providing you're willing to do some experimental knob-twiddling.

Conclusions

One or two minor criticisms aside, this kit performs very well, though in the cosmetics department, the Desert Drums may not appeal to the fashionconscious drummer. Although the pads work well enough (apart from a little crosstalk between pads mounted on the same stand), they do not look inspiring when compared to some of their competitors. Likewise, the bass drum is a flimsy-looking plastic device which,

although mechanically very tough, does not inspire very much in the way of confidence at first glance.

My only gripe about the electronics is the clock noise breakthrough on some of the tom sounds, but this is not particularly loud and would probably not be of much significance in a live situation.

I should perhaps point out that the review sample was one of the first production models Cactus have produced, so there's still time for them to remedy some of these little faults before the kit becomes generally available.

On the positive side, the digital drum sounds are good, the cymbals particularly so, due to some generously long samples. The synth modules are capable of producing all the right noises, while the hi-hat pedal also behaves well, though it's a bit weird at first, hitting a rubber-coated frisbee and getting a realistic, expensive-sounding cymbal coming back at you through the speakers.

There's no reason to suspect that the Cactus will not stand up to life on the road, so if you put your music before flashy appearances, give this kit a try.

The Cactus MkII Electronic Drum Kit carries an RRP of £799 (inc. VAT) for a basic five-piece kit, and further information can be obtained from Cactus 10 Upcraft Avenue, Consultants, Edgware, Middlesex.

Eddie Moors Music

679 Christchurch Road, Boscombe, Bournemouth. Tel: 0202.35135.

Recording Equipment

Boss DE200 Digital Delay. Roland SDE1000 Programmable Delay. Roland SDE3000 Programmable Delay Yamaha R1000 Digital Reverb. Ibanez DM2000 Programmable Delay. Ibanez DM1000 Digital Delay. Ibanez DM500 Digital Delay £175

Huge reductions on all 19" Rack Mounting Signal Processors, Price on application.

Teac 244 Portastudio. Lowest ever price! Yamaha Producer Series..... New Price Reductions.

Roland Synthesizers

SH1Q1, Juno 6, Juno 60, JX3P + PG200. Juno 60 £585

MC202 2 Channel Micro Composer, JSQ60. Jupiter 8, MSQ700, MD8, MM4, Juno 106, NEW PRODUCTS: GR700 Guitar Synthesizer

We are one of Rolands largest dealers and at all times have vast stocks of the latest products from this remarkable

manufacturer.
Very Special Prices on all Products Listed. e.g. TR606 £169

YAMAHA Digital Keyboards

DX7 & DX9. Polyphonic Algorhythm Synthesizers. PF10, PF15 Digital FM Piano Keyboards. Large Stocks Available, SPECIAL PRICES!

KORG Keyboards

Poly 61. Poly 6. Trident Mk.2. Mono Poly,

The new Korg Poly 800 Now Available!

All Korg Products Available for One Month Only at Prices Well Below Our Usual Discounts. e.g. KPR77 £265.

Sequential Circuits

Prophet T8, Polyphonic Synthesizer. Prophet 600, Polyphonic Synthesizer Programmable Digital Drum Computer, Six Track

Multi-timbral Polyphonic Synthesizer.

Computer Rhythms

Roland TR606 and DR110 Here Now!! Roland TB303 Bass Line. Roland CR8000, CR5000

The New Roland TR90911

Korg KPR77 (2.15 Kerg KR558 Boss DR55 (49 Roland 18808 (465

We specialise in high-technology musical instruments, and are undoubtedly the largest stockests of synthesizers, and keyboard peripherals. At all times we carry the latest equipment from the current market leaders. You may have noticed that we do not print our prices, needless to say we are extremely competitive. Prices are available on application for single unit purchases, or complete studio packages. If you live too far away to call on us in person, our fast efficient mail order service is available nationwide. Phone through your Access or Barclaycard number for immediate despatch





The Creative Technology Institute

Free from the theological nightmare that was Throbbing Gristle, Chris Carter and Cosey Fanni Tutti have since risen to prominence as one of the foremost exponents of British electronic music, and one of the most prolific producers of videos and associated communications.

Interview: Dan Goldstein Additional research: Chris Heath

t's probably fair to say that Throbbing Gristle were not the most accessible band to emerge during Britain's independent labels boom in the mid- to late-seventies. Their use of deliberately shocking imagery and bizarre instrumental and vocal arrangements isolated them from the mainstream of electronic music development, despite the consistent emphasis they placed on technological innovation and experimentation.

The band was formed in 1976, when Chris Carter joined Peter Christopherson, Cosey Fanni Tutti, and Genesis P-Orridge, who had formed the nucleus of a prevous band, Coum. TG's first album – perversely entitled Second Annual Report – was recorded using two cassette recorders at a cost of £15: the band sold their initial pressing of 785 copies and then gave the master away free to interested friends to exploit.

One of the first bands to experiment so ruthlessly with anarchic tunelessness, they dubbed their product 'Industrial Music for Industrial People', though one critic preferred to describe them as 'the first band to produce an electronic record that sounded like goose farts.'

'To begin with', Chris recalls, 'we had very little of our own recording gear, so we used to hire it all. Genesis and Cosey used to live in the basement of a big old dress factory that had converted into lots of little artists' studios, and we used to keep our own PA down there and a lot of our instruments.

'Whenever we recorded an album, we hired eight-track or 16-track equipment. I remember the first time we hired a 16-track machine, Paul McCartney had been using it the day before at his farm up in Scotland. Everything kept shorting out, and we opened it up and found there was moss growing inside it. Apparently he'd been storing it in a barn!

'Although we were using multitrack equipment, we had a real mish-mash of gear, like mics from Tandys and so on. It was an unorthodox arrangement but it gave us the results we wanted. What we normally did was record the backing

tracks using the hired gear at home and move into a commercial studio to mix it, and that worked well.'

> 'I've modified our Boss DE200 so that you can play samples from a keyboard. It's a bit hit and miss which keys will actually trigger, but it does work.

Before playing their last gig (in San Francisco on May 29, 1981), Throbbing Gristle released a veritable barrage of recorded work: every one of their live performances was recorded and released on cassette, while their vinyl offerings included the vaguely commercial 20 Jazz Funk Greats (nothing of the



sort, in fact) and the ranting *Discipline*, as well as numerous soundtracks to films and multi-media occasions.

The Split

It was a concert at London's Lyceum Ballroom back in 1978 that first told Chris and Cosey that they were marching to a different drum from their TG colleagues. When the split finally came, Genesis and Christopherson continued to take Gristle's excesses to further extremes in Psychic TV (see interview, E&MM December '83), the propaganda wing of their bizarre Temple Ov Psychick Youth, but Chris and Cosey opted for a more orthodox career in electronic music.

Cosey: 'We actually started work on the first Chris and Cosey album while TG were on their final tour in America, and when that was over we came back to England to finish it. We sent the finished tape to Rough Trade and they put it out on record as *Heartbeat*. We then made a second album on cassette called *Trance*, but Rough Trade liked it so much they decided to put it out as a record as well.'

Both Heartbeat and Trance are examples of well-crafted, swirling industrial collages, though the music they contain is generally more accessible than the majority of TG's output in the band's final years. As a further extension of this accessibility, Chris and Cosey recorded a single — 'October (Love Song)' — that was uncompromisingly commercial.

Cosey again: 'Chris was doing some recording in our own studio (which at that time had a TEAC four-track and a Seck four-channel mixer), and suddenly he rushed downstairs and asked me to put some vocals on tune he'd just come up with, so I did! It was a long, fairly slow song, and very, very commercial for us.'

Chris recalls how 'October' progressed from there.

'We took it to Rough Trade as usual, and they loved it. The song was originally just going to be part of another

album, but everyone there was so enthusiastic about it, they told us they wanted to make it into a single.

Quite simply, they promised us some better recording equipment if we could then come up with a really good version of 'October', and what happened in the end was that they bought us an eighttrack Tascam and we borrowed some money off them to pay for a 24-channel mixer: that's still the system we're using at the moment.

'Anyway, we made the single, and it flopped totally, mainly due to bad promo, I think. We decided that from then on we wouldn't go out of our way to be commercial, and the result was Songs of Love and Lust.'

Chris's reference is to the duo's most recent LP release, a collection of what this author can only describe as 'electropop that is deliberately amateur-sounding', though that hasn't stopped it becoming the best-selling record either of them has ever made. Strangely, Songs of Love and Lust has not been so widely licensed abroad as some of their previous recorded efforts, though the reluctance of foreign record companies to take it on has only accentuated the rapidity with which Chris and Cosey have sprung to the forefront of the electronic music scene here in Britain.

Part of the reason for their success probably lies in the fact that, of all the synthesiser-based acts currently doing

the rounds of the British music media, Chris and Cosey are one of the most prolific. Their current situation vis à vis record deals is a unique one: three different contracts with different companies to produce different sorts of music. They're fortunate, and they know

'We are very lucky in a way because we're able to put out different things all the time, instead of having to stick to one predictable style', Cosey reflects. 'There are really two sides to our music: the Chris and Cosey stuff, which is still quite commercial and comes out on Rough Trade, and our CTI (standing for 'Creative Technology Institute') material, which comes out on our own label, Conspiracy International, distributed through The Cartel. Then again, there's our video soundtracks, which are released by Doublevision, Paul Smith's label.'

Having so many different projects running concurrently obviously requires that Chris and Cosey have their own recording facility at home, and their 'Studio 47' has been in almost constant use since the demise of Throbbing Gristle. In addition to the main recording equipment outlined above, the studio contains a vast array of electronic instruments, varying from the everyday to the bizarre.

Chris gives me a brief run-down.

'The main synth is a Roland System

100M, which I've had since TG days. I started off with just a few modules and gradually bought more, and in addition to the Roland stuff, I've also got some Digisound 80 modules that I built myself. The controlling keyboard is just a Roland SH101, but we don't really ever find we need any more, and we also use an MC8 Microcomposer that we've had for ages. Landscape had it before us, and they had the software modified which brought it more up to date: the great thing about it is that it's got a Tape Sync on it, which means you can link it to almost anything - we've got it going with a TR808 drum machine.

'We've also got an old Wasp synth and a Casio MT30 that a guy in San Francisco modified for us for about £40, which was ridiculously cheap for what he did to it. He put infinite sustain on it, harmonic fuzz, and a transpose function that adds two octaves to the keyboard's range: thanks to him, we still use it quite a lot. The next thing we want to buy is some sort of polysynth, but the manufacturers are changing them so quickly, it's difficult to know which one to go for.

The duo's 'instruments' aren't confined simply to keyboards, however. As Chris explained, his latest fascination is with rack-mounting outboard equipment, to extend the capabilities of the duo's recording set-up.

'Most of what we've been buying lately has been rack-mounting effects.



THE INCREDIBLE BRITISH SYNTH.

These are just some of the outstanding features musicians and press have been raving about.

Fully programmable monophonic with duophonic option, and new note priority keyboard • 24 factory preset sounds plus 12 user programmable sounds ● Two digital oscillators that never go out of tune ● Full complement of "standard" waveforms, plus the option of creating and storing your own digital waveforms, by adding any of 24 different harmonics up to 16 times each ● Unique dual peak filter with low pass, high pass and band pass modes ● 6 option L.F.O. with variable delay • 6 different glide modes including a unique constant glide time function • Programmable wheel amounts • Programmable arpeggiator with up, down, up/down and hold functions Fully comprehensive sequencer with 12 sequences and 10 chains. Voice changes, legato phrasing, repeat event, rests and tied notes can all be incorporated • Cassette interface to selectively save programmable waveforms, voices and sequences The OSCar is unrivalled for performance and sound creation. Contact your local dealer now for a demonstration.



MAIN DEALERS Rod Argents, London WC2 01-379 6690 Chromatix, Ealing Broadway W5 01-567 3623 Dougles Music, Northwich 0606 782 522 Gig Sounds, Catford SE6 01-690 8621/2 Live Wire, Cardiff 022 496619 Musical Exchanges, Birmingham 021 236 7544 Rock City, Newcastle 0632 324175
Sound Control, Dunfermline 0383 733353 Sounds Control, Edinburgh 031 557 3986 Sounds Plus, Bury St. Edmunds 0284 703366 White Electric Music, Sunderland 0783 780589 Eddie Moors, Bournemouth 0202 35135 JSG, Bingley 0274 564389/568843 Carlsbro Sounds Centres: Nottingham 0602 581888 Leicester 0533 24183 Sheffield 0742 640000 Mansfield 0623 651633 Norwich 0603 666891 Sensomania, Amsterdam 020 230398

OXFORD SYNTHESISER COMPANY LTD., 5 Gladstone: Court, Gladstone Road, Headington, Oxford. Tel: (0865) 862856/67065.

We've got a Roland vocoder and a Dimension D chorus, a Korg SDD3000 digital delay, and a Boss DE200 which we use for sampling. I've modified its trigger input so that you can control it from a one-volt-per-octave keyboard. It needs an inversion circut on the output, otherwise the higher the note you play on the keyboard, the lower the pitch of the sample will be. It's not to any logarithmic scale or anything, so it's a bit hit and miss which keys will actually trigger, but it does work.'

Both Chris and Cosey have been involved in artistic projects outside the field of music for some while. In the early days of Throbbing Gristle, the band carried a portable VHS video recorder with them for 'journalistic' purposes, and that fascination for the moving visual image continues in the context of the Creative Technology Institute.

Chris: 'The most recent thing we've done is a video to go with a live album we're releasing on Doublevision. We did the whole thing in a weekend; editing from eight hours' worth of material, shooting some new images, hiring all the gear, and mastering onto U-matic. We had about four different machines in here and one of them didn't work at all—it was a nightmare! Still, we managed it in the end, and cut the album on the following Wednesday. It'll be out in a couple of months, I expect.

'In the past we've used a video suite sponsored by the Arts Council. You paid an £18 annual membership and it only cost £46 a day to use it, whereas most places charge about £500. We couldn't, have done any of our recent video stuff without that facility, but the rates are going to shoot up now because they're turning it into a commercial venture, so we're going to have to get some video equipment of our own in the near future.'

The adventures of Chris and Cosey don't stop there, either. As well as taking an interest in investing in some video hardware, they've also just bought a 16mm film camera, the intention being to use it in projects that require film's inherently superior picture quality. The first will be entitled *Time Seldom Visits*, a documentary concerning the history of an old Victorian house in North London. Chris reveals that it's something the duo have had up their sleeve for some while...

'We've had the script written for ages, and now we've got to make a portfolio out of it plus some production drawings, to see if we can get funding from somewhere so that we can actually make it.

'We'll be collaborating on it with John Lacey, who's been involved with all sorts of projects since before even TG days. We've made a lot of videos with him, and he also works a slide show to provide the visuals at most of our gigs.'

He also records music under the title of 'The Lonely Hammers', and his collaboration with Chris should soon see

the light of day on the Conspiracy International label, mentioned above.

At this stage of the interview, I'm more than a little confused by the bewildering array of different Chris and Cosey record releases, both real and planned. Chris clears things up easily enough.

'The first thing on Conspiracy International will be a series of twelve-inch singles, and what distinguishes them from the ordinary Chris and Cosey material is that they'll be collaborations with other people, or they might be Cosey or myself recording on our own.'

Collaborations

Among those musicians teaming up with Chris and Cosey to produce CTI releases are Konstruktivists (playing at this year's UK Electronica), Lustmord (comprising ex-members of SPK), and perhaps most surprisingly, the Eurythmics. How did that unlikely collaboration come about?

Cosey: 'We'd know Dave and Annie for a while, going right back to the days when they recorded in a loft in Camden Town, with low beams you used to hit your head on. We started recording together nearly two years ago, before they'd had any of their chart success, but obviously as soon as that happened, things got done at a very slow pace, and although we've now finished a mix we both like, there's no way of telling whether Dave and Annie will like it as well. We haven't actually seen them since Christmas, and since then we've been communicating by telex, but we're hoping the single will eventually come out in some form."

In addition to their future multimedia releases, Chris and Cosey are also about to move house: from a non-descript two-up two-down in Tottenham, to a converted church near King's Lynn in Norfolk, part of which will, of course, be dedicated to the re-siting of Studio 47.

'Having extra space will certainly be a help', Chris muses. 'And we're going to try to incorporate some sort of video facility into it, as well as possibly going 16-track. I've looked at the Fostex B16, but I think I'd rather go for a Tascam again: I have a feeling it'll stand up better to constant use (and when he says 'constant', he means all the time!), and anyway I prefer dbx noise reduction to Dolby C.'

And once the duo have moved in comfortably and settled all their current recording commitments, they'll be going on the road again, taking their eccentric music to as many of their followers as possible.

Contrary to popular belief, they won't be performing – as they did last year – at the annual UK Electronica festival, but they will have a stand there, proving that in amongst all their current projects, they still have time to listen to the music of others and to hear the comments of their admirers.

Which is more than you can say for most of them . . .

Cactus

DESERT DRUMS U.K DEALER LIST

Kingfisher Music Company, Q 20 Kings Road, Fleet, Hants GU13 8PJ Tel: (02514) 21210/21554

Session Music, 163 Mitcham Road, Tooting, London SW17 Tel: (01) 672 3413

JSG Music, 104–106 Main Street, Bingley, West Yorks Tel: (0274) 564389/568843

Fusion Music, 46 Argyll Street, Birkenhead, Merseyside L41 6AE Tel: (051) 647 4394

Sound Control, Elgin Street, Elgin Works, Dunfermline Tel: (0383) 733353

Sound Control, 17 St Mary Steet, Edinburgh EH1 1TA Tel: (031) 557 3986

Sound Control, 40 Mitchell Street, Kirkcaldy Tel: (0592) 260293

Birmingham Drum Centre, 93 Sarehole Road, Hall Green, Birmingham 28 Tel: (021) 778 3626

Jailhouse Rock Music Ltd, 134 Wandsworth High Street, London SW18 Tel: (01) 870 2512

Music Inn, 10 Bucklersbury, Hitchin, Herts Tel: (0462) 59912

Sound Centre, 98 Clay Lane, Coventry Tel: (0203) 457175

Stix, 603 Lincoln Road, Peterborough Tel: (0733) 52357/46518

Don Larking Audio Sales, 29 Guildford Street, Luton, Beds Tel: (0582) 450066

Music Bar, 235 Freeman Street, Grimsby DN32 9DW Tel: (0472) 42236

Busker Music, 875 Fulham Road, London SW6 Tel: (01) 736 6797

Peter Noble, 11 Station Road, Llanishen, Cardiff CF4 5LS Tel: (0222) 753911

Chaterlands Music, 43 Grove Road, Eastbourne BN21 4TX Tel: (0323) 27137/29027

Rock City Music 10 Mosely Street, Newcastle upon Tyne NE1 1DE Tel: (0632) 324175




E&MM

Plant a CACTUS in your band and sharpen up your sound





Modular & digital drums, cymbals and percussion.



Thomas Leer, solo synthesist extraordinaire, reveals just how easy it can be to go from Stylophone to Fairlight, and still not have a hit record. DanGoldstein

wrote and recorded two songs in 10 hours, because that was the only hiring time I had left. I had a preset Roland drum machine and a bass guitar, but the main instrument on the record was a Stylophone – a bit like the one Rolf Harris used to advertise, only a bit more sophisticated.'

Thomas Leer, who's come a long way since these piezesting days is explaining the

since those pioneering days, is explaining the making of his first vinyl release, 'Private Plane'/'International', accomplished on hired four-track equipment and with the minimum of preparation or technical expertise. His voice is quiet – occasionally it rises above a whisper – but assured: resident in London 10 years, he's lost none of his native Glaswegian drawl, probably a reflection of his own fiercely-defended independence.

Truly one of Britain's synth pioneers, Leer has lived through more musical incarnations than he cares to remember, but his flirtation with things electronic began in 1978, when a London punk band he was in – Pressure – split

'The band just fell apart, and I realised that 'd be better off working on my own. I'd always been writing songs, in folk bands, soul bands,

cabaret bands – you name it – and I decided at the record them on my own.

'There were two things that I particularly liked at the time: the attitudes of the British punk into the difference of the British park into the difference of the German electronic bands like traftwerk, Can and Faust. What I wanted to do when I started recording was fuse the music of the Germans with the attitudes of punk, and the result was 'Private Plane' – a 'punk electroc' single.' The single did remarkably well for such a

small-scale release (it came out on Leer's own label, Oblique) and a few months later he found himself in demand from Throbbing Gristle (of which Chris Carter and Cosey Fanni Tutti were founder members - see accompanying story). They asked Leer to make an album with fellow-synth experimenter Robert Rental, for release on their Industrial Records label.

We met TG at a gig of theirs in London, and they offered to lend us a hired eight-track set-up for two weeks. By that time the two of us each had Wasp synths, which were excellent. Almost every sound on that album (which appeared a few months after the recording as The Bridge) was made by the Wasps, except for the odd bit of guitar and some tapes.

'It was a help, having eight-track equipment, but the problem was that neither of us had any real idea about how to use it properly. We didn't know how to monitor correctly or get the best sounds out of the gear, and I think that ended up affecting the record. If you listen back to it now, it sounds a bit quiet and limp, whereas it should really have been a lot more dynamic. At the time that sort of thing didn't seem important - we just wanted to get the record done.'

The Bridge is a record of two starkly contrasting sides: the first is full of conventional electropop songs - quite advanced for their day - while the second contains four longer, ambient pieces, notable not only for the range of sounds their creators managed to coax out of their equipment, but also for the extension of tapes and 'found sounds'.

'There's a flow diagram on the back of Eno's Discreet Music album that presents his serial loop idea, taking one synth line and modifying it bit by bit, and we used that as the basis of the first ambient track, 'Interferon', varying the length of the loops as we went

'There's another track - 'The Hard Way In & The Easy Way Out' - where we recorded Jukebox Jury off television. Joan Collins and Johnny Rotten were on it, and when we'd recorded the programme I injected some of their key phrases at random into the track.'

Cherry Red

From a commercial standpoint, *The Bridge* earned Leer sufficient capital to finance the purchase of a Portastudio and a Korg MS20 monosynthe nothing earthshattering, but still an important step in the right direction.

He continued writing music under his own steam, and eventually landed a contract with London independent Cherry Red Records, for whom he produced a 12" EP – Four Movements – and an album – Contradictions

Movements – and an album – Contradictions – that took the form of two twelve-inchers. 'I started using some Ultsound electronic drums for percussion', Leer recalls. 'They're actually very good, though I only know of one other guy, Yukihiro Takahashi of YMO, who's ever used them. My music was still very improvised, and for most of the Cherry Red stuff it was a case of turning the tape machine on and banging the drums for about five minutes or so, overdubbing the rest of the song in layers over the top of the rhythm

Leer's Cherry Red work contains germs of good ideas that are spoilt only by the limitations of the equipment their creator was

'Well, I was still working on eight-track, and there just came a time when I got fed up with the basic gear I had available. Cherry Red bought me some better gear – an Oberheim DMX drum machine and a Jupiter 4 – after I'd done Contradictions, and I actually recorded a second album for the same company lusing that equipment, but it was still only eight-track and I just wasn't happy with it. In the end all that came out from those sessions was the single, 'All About You'.

That single was, in fact, the most commer-

cial song Leer had released, and having added it to his copious portfolio, he went about looking for a deal with a major label.

> Sampling is easy – anyone can do it and Page R is nothing so terrible either. If you can use a Linn-Drum, you can use Page R.

'I saw it as being the only way I could get hold of the equipment I needed. I'd decided I had to have a Fairlight, so I had to find a record company that would get me one as part of my advance. There weren't many labels who'd touch it, especially when they found out how much it was going to cost, but Arista realised that it could potentially save a lot of recording time, and after a trial period of three weeks with one to prove that it would be useful, they leased one to me as part of my advance. I've had one for about six months.


Fairlight

'I didn't find the Fairlight particularly diffi-I didn't find the Fairlight particularly diffi-cult to get to know. When I was doing that first three weeks for Arista, we hired a CMI from Britannia Row, and they sent a couple of guys down here to give me a crash course on how to use it. Sampling is easy – anyone can do it – and using Page R is nothing so terr-ible either. If you can use a LindDrum, you can use Page R. The only difficult thing is building up your own sounds within the machine: that can be a very long process

The ease with which Leer has adjusted to the grandaddy of computer instruments is reflected by the fact that he's already written his next album three times over, all since the Fairlight entered his Clapham sitting room.

'It's so easy to write things with the Fair-light. It's enabled me to write material in a more orthodox manner, instead of improvising the way I'd done before. I generally sit at the Fairlight keyboard with the dium machine on and work away until something interesting comes up. The actual sounds I write with vary depending on what sort of mood I'm in. If I'm in an aggressive mood, I'll set up the Fairlight polyphonically with a split keyboard, and with a hard aggressive bass sound at one end and something similar – only chordal – at the other. If I'm in a softer mood, the sounds | work with are usually softer: I've modified the standard Fairlight piano voice so that it sounds a bit more Eno-ish, and I sometimes use that for writing.

'I've been sampling all sorts of things ever since I first got it. I mainly sample sounds from radio or records, rather than recording other instruments. What I like about doing that is it gives you half a second or a second of a complete piece of music: it might contain



drums, bass, guitar, synth, maybe a whole orchestra, and to me that's a lot more inter-

orchestra, and to me that's a lot more interesting than just playing from one sample.'

Photographer Vosburgh wonders if copyright law could rear its ugly head. What happens if, say, Phil Collins recognises his drum sound on one of Leer's records?

'Oh, I don't think that would be possible, because I change the sound of things so drastically on the Fairlight. I alter the timing, the amplitude, the dynamics, and once you've done all that, most samples end up being totally unrecognisable.

being totally unrecognisable.

'I recorded ome piece here at home that was made up entirely of samples from the

Building up your own sounds on the Fairlight is far too complex and timeconsuming. That's where something like the PPG scores, I think

radio. I just tuned in one night to a disco programme: I don't know what station it was though it was on AM so it was very poor quality. I turned the Fairlight on and sampled lots of tiny snippets of music. I programmed them all into Page R and got them going in time with a pattern on the LinnDrum, and it turned out to be a give in the instrumental. turned out to be a nice jazzy instrumental, without me having to play a note!'

Complaints Dept

So, Australia's greatest contribution to music since the Sydney Opera House has given Thomas Leer a great deal of artistic inspiration, as well as enabling him to write music in a less haphazard fashion than before. Is there any aspect of the CMI he isn't quite au fait with?

'Oh yes. Aesthetically it's well dodgy: they definitely could have worked a bit harder on making it look nice. That's a small point, of course, but on the general working of the thing, there are a couple of aspects that I personally don't like.

personally don't like.
'For instance, building up your own sounds 'For instance, building up your own sounds is far too complex and time-consuming. That's where something like the PPG scores, I think. I've used a PPG system in the studio and found it a lot quicker to built up sounds on, providing you're used to the way it works. I imagine it's the same with the DX7: provided you know the principles of FM, it should be a lot easier to develop your own sounds than it is on the Fairlight.

'The other thing I don't like about it is the fact that you can't link the two sequencer pages together. There's Page R – which most people know about – and a polyphonic sequencer, Page 9: they work great on their own, but there's no way of getting them to work in sync. I think you should be able to do work in sync. I think you should be able to do that, so that you can keep the chords you were working on originally and put new monophonic lines over them, and build up a song between Page R and Page 9. It's also very hard to edit or loop on Page 9, so I've ended up hardly using it at all, except as a sort of notepad to put basic ideas on. It means I have to rework a lot of my original writing ideas so that I can get them on to Page R, but it's the only way I can work it at the moment.'

In an attempt to cure his polyphonic sequencing problem, Leer is about to take delivery of a Roland MSQ700, which he hopes to link up to a Jupiter 6, itself only recently acquired.

'I got the Jupiter 6 because I wanted something that could generate rich, analogue sounds – the sort of thing the Fairlight isn't very good at. I'd compared it with the DX7, but although that's got a lot of tremendous sounds on it, it occurred to me that it had nothing I can't get on the Fairlight, so I decided it would be better to get a mix of analogue and digital sounds, and that's what this set-up gives me.

'I'm getting the MSQ because I'm hoping it'll take care of the polyphonic sequencing. At the moment I'm using Syco's Conductor card to link the Fairlight with the Linn, and I'm hoping to get MIDI fitted on to it, so that I can use the MSQ in conjunction with the rest of the system. That way I'll have a rhythm section taken care of by the Linn and the Fairlight, and the polyphonic stuff on the Roland gear, which should get round the Page 9 problem.'

The Single

The first fruits of Thomas Leer's newfound association with high-technology instruments have taken the form of a single – 'International'/'Easy Way' – his first product for Arista and by far his most accomplished work to date. Quietly assured and immaculately produced, both sorigs are signs that Leer's creative spirit has been rekindled afresh, after years of lying dormant under the inadequacies of outdated musical hardware.

Surprised that I'm even aware of the earlier single's existence, Leer explains the lyrical connection between this 'International' and the 1978 impression.

"I've always had this pet theory that the world isn't really controlled by the major governments at all, that the people who really govern us are the men behind the scenes: faceless businessmen in multinational companies who make all the major decisions. They were on the front cover of the first single, and the new one is about the way they control drug trafficking and the effects it has on other people.

'I was originally going to call it 'International 2', the idea being to make several of them as part of a series, but the song turned out to be quite commercial, so the record company got me to drop the '2' bit, on the grounds that not many people actually know about the original.

'The single was recorded at John Foxx's Garden studio, which was a big jump for me because it's 24-track, far bigger than anywhere I'd worked before. I'm working with a producer for the first time – a guy called Paul Hardiman. I chose him because having had a lot of experience working on eight-track and so on, I had very definite ideas about what I wanted, and Paul isn't the kind of producer who takes everything away from you and does it all himself. We work very much as a team: we have a few arguments but generally we each get what we want.'

I remain intrigued as to how the transformation in Leer's sound (from a succession of drab, lacklustre arrangements to a sparkling major label debut) has come about. Were there any specific studio techniques used in the recording of 'International'?

'No, not really. If anything, the single's quite underproduced in a way. Most of it is basic Fairlight sounds, with some string synth overdubs and the percussion player out of Central Line on congas and tambourine. And as far as effects go, we just used the standard Lexicon and AMS reverbs,'

Ambiences

Despite the success of Leer and Hardiman's production formula, they've now left the Garden for the Farmyard, stopping off at R G Jones at Wimbledon along the way . . .

'When we recorded 'International' we DI'd everything, but when we get on to do the album we're going to try some different, more natural ambiences. I think it's a good idea to record a synth's output through speakers and

'I want to be successful, but I'd like to think my songs were intelligent enough to make pop music interesting and worth listening to.'

capture some of the ambience of the room or the studio, because I like sounds that are quite open, and you can't get that from direct injection.

'We're also going to start using some other musicians. We've already started working with Dave Palmer – who used to be ABC's drummer – and his bass player, a guy called Jeremy Meek, and things have been going very well. There was one thing that wasn't right, though, and that came about because we hadn't really worked out how to record acoustic things along with the Fairlight: there



was definitely a clash between the openness of the acoustic ambiences and the closeness of the Fairlight, and it was that if anything that told us we were going to have to work on making the Fairlight more wide-sounding.'

A Fairlight, some reliable session musicians, an agreeable co-producer, and as much studio time as proves necessary. It sounds to me like an almost ideal backdrop against which to make an album, but Thomas Leer still isn't happy.

'At the moment I've got about as much studio time as I need, and the actual amount I'll require will depend pretty much on how much I've got programmed into the Fairlight before I go in. But I haven't yet got to my ideal working situation, which would be to have a studio of my own. I'm not really all that far away from it now, because I wouldn't want an orthodox 24-track set-up. What I'd like to do is build a system that works on a hybrid principle: I'd like to get an eight-track that works on a SMPTE code - like an Otari or a Tascam - to handle all the analogue and acoustic stuff, and the rest of the music would then either be written into the Fairlight or recorded on the MSQ700 using MIDI. That way, I could mix everything straight down onto two-track, effectively cutting out one generation of copying in the form of multitrack tape.

'All I need now is the recording equipment and a proper soundproofed room so that I can be sure the mixes sound right, and once I get to that stage I'll probably give up working in commercial studios altogether, and produce everything myself in my own set-up.'

Leer's long-awaited Arista album – as yet untitled – now looks as though it'll be a mixture of the balladic and the rhythmic, in much the same way as the 'International' single couples a soft, swaying, melodic track with an altogether harsher, more vibrant B-side.

Naturally, he's hoping his recent endeavours will bring him popular success, and has no qualms about making artistic compromises in the attempt to sell records.

'I accept that there is a compromise in releasing things that happen to become commercial, but I never set out to write a commercial song – I find it just doesn't work. Basically, I want to be successful, but I'd like to think my songs were intelligent enough to make pop music interesting and worth listening to.'

And if Leer does achieve that aim, his future could be a lot brighter than a lot of contemporary critics would like to believe, though it's unlikely his plans would include playing a nationwide concert tour ('I just don't enjoy performing, or going to see gigs'), collaborating with Howard Jones ('I don't find much of the electropop very inspiring, though I like the ZTT stuff'), or writing sell-a-million love songs ('the thing with writing songs about relationships is that you can't avoid using clichés, but at least I try and use worthwhile ones').

Still, the man's versatility is such that his output could comfortably encompass writing music for films, directing videos, and producing other bands – all areas he's shown an interest in becoming connected with, even if he's hitherto lacked the necessary time/capital/corporate back-up to get involved too deeply.

And, if his recent track-record is anything to go by, there seems little reason why Thomas Leer shouldn't lend those fields the same confidence and originality that flavours his own, distinctive brand of electropop.



is so much more than just a piano,



MOUNT AVENUE. BLETCHLEY, MILTON KEYNES, BUCKS, MK1 1JE
 (0908) 640202 24hr Ansaphone (0908) 649222

| Please send me further information on |
|--|
| the PF10 E'ectronic Piano |
| Address |
| Yamaha Kemble Music (UK) Ltd, Mount Avenue, Bletchley, Milton Keynes, Bucks, MKI IJE |



ANDY DAVIS IS ONE OF THOSE UNKNOWN MUSICIANS THAT'S UNKNOWN TO PRACTICALLY EVERYONE BUT MUSICIANS.

HE'S PLAYED WITH LENNON.

PLAYED KEYBOARDS WITH, AND WROTE FOR, THE KORGIS, AND TEARS FOR FEARS

HE NOW HAS HIS OWN BAND RECORDING ON DOODAH RECORDS (HIS OWN LABEL), AND IS ABOUT TO PLAY KEYBOARDS WITH JULIAN COPE ON HIS WORLD SHUT YOUR MOUTH" TOUR.

WE HAD A QUICK WORD WITH ANDY ABOUT HIS MUSIC AND HIS EQUIPMENT JUST BEFORE HE WENT INTO REHEARSALS.

ANDY, THE OBVIOUS FIRST: HOW OLD WERE YOU WHEN YOU STARTED? I WAS ABOUT THIRTEEN AND I STARTED ON GUITAR. BUT I USED TO BASH ABOUT ON MY MUM'S PIANO TOO, AND MY LOVE FOR KEYBOARDS STARTED FROM THERE.

AND WHO WERE YOUR INFLUENCES?

OH, LOADS - COLE PORTER, STUFF LIKE THAT, BOWIE OF COURSE WHEN DID YOU START USING SYNTHS?

USED TO PLAY KEYBOARDS FOR STACKRIDGE AND WHEN OUR FLUTE PLAYER SAID HE WAS GOING TO LEAVE I BOUGHT A SYNTH TO FILL IN HIS SOUND.

BUT THE GUY DIDN'T LEAVE AFTER ALL

HOW DID YOU DEVELOP YOUR SOUNDS? WAS IT SIMPLY A MATTER OF **EXPLOITING AND EXPERIMENTING ON IT?**

YES, I SUPPOSE SO.

I'VE ALWAYS BEEN FASCINATED BY ELECTRONIC NOISES. BUT IN THE EARLY DAYS YOU COULDN'T EXPLOIT A SYNTH THAT MUCH CAUSE IT DIDN'T HAVE THE PROGRAMS. IT WAS AROUND THE TIME I GOT MY FIRST KORG THAT I REALLY GOT GOING.

World Radio History



YOU SAY YOU USE KORG. WHAT ARE THEY LIKE ON THE ROAD?
THEY'RE VERY GOOD. THEY STAND UP TO ALL THE KNOCKS AND
BUMPS BETTER THAN I DO — I LIKE BEING WELL LOOKED AFTER.

AND WHAT ABOUT THE NEW KORG POLY 800?

WELL I HAVEN'T HAD CHANCE TO FULLY EXPLOIT IT YET BUT I LIKE WHAT I'VE SEEN AND HEARD VERY MUCH. IT'S GOT 64 PROGRAMS, SO THERE'S BOUND TO BE PLENTY OF INTERESTING NOISES IN THERE. IT'S GOT GOOD TONES, LOOKS GOOD AND IT'S PORTABLE OF COURSE. THERE ARE OTHER SYNTHS AROUND. BUT THEY COME IN AT LEAST FOUR OR FIVE TIMES THE PRICE SO IT'S EXCELLENT FOR THE MONEY.

IS PORTABILITY A GOOD THING?

SURE. YOU LOSE NOTHING ON THE QUALITY OF SOUND, AND THE CHANCE OF A GOOD BOP WITH ONE HAS TO BE A GOOD THING. I MEAN. THAT'S WHAT LIVE MUSIC SHOULD BE ABOUT ISN'T. T?

PLEASE RUSH ME DETAILS OF THE NEW KORG POLY 800.

NAME EMM/9/84K

ADDRESS

POSTCODE

ORG Rose-Morris

ROSE MORRIS & CO. LTD. 32-34 GORDON HOUSE ROAD. LONDON NW5 1NE TELEPHONE: 01-267 5151

World Radio History

ON CASSETTE

A look at the latest readers' demo tapes to find their way into E&MM's offices. Paul White

Dig Vis Drill Sheffield

Four tracks combining the sonic textures of electropop with the angry energy of new wave (now old wave). All the songs were recorded on a TEAC A3440 and an MM mixer, the results being mixed onto a Revox.

The percussion section is built up from Simmons and Digisound modules driven from a Sinclair Spectrum home computer, these being processed by an E&MM digital delay.

Generally, the tracks work very well but seem to lack something in the bass department: I feel a bit of punch is essential to keep this sort of music driving along. Considering the basic keyboards used (Crumar Multiman and Korg 700S), the band's sound textures are good, if a little organy is places.

The band are shortly to be releasing samples of their work in the form of cassettes under the title of Company Classics II - they could be well worth looking out for.

Yahaya Abdullah London

A mammoth collection of nine songs under the umbrella title of Texture on Paper.

The songs are simple and occasionally a little rambling, but some thoughtful production adds interest and punch. Vocals are heavily treated throughout with stereo flanging effects, lending the music a kind of vintage John Martyn quality, while drum machine backing provides a surprisingly human feel, largely due to thoughtful programming. Much use is made of reversed sound envelopes, various unrecognisable sounds being added to the percussion track to impart an almost surrealist feel to some sections.

If anything, the flanging and chorusing is a little overused, as most of the songs also feature flanged guitar as well, which does give the music something of an air of overproduction.

To counterbalance this, good use is made of delay effects, and some thoughtful stereo panning enhances the drifting quality of the music.

Candy Cubes Aberdeen

Snappy, funky pop driven along by an MXR digital drum computer. This cassette represents the fruits of only the band's second visit to a recording studio, and the results are very professional: bags of popping bass and driving percussion, but without the music's creators falling into the selfindulgent rut of jazz-rock fusion.

The combination of synthesisers with guitars gives a far better aesthetic balance than that presented by some of the all-synth productions currently in voque, and the arrangements of Candy Cubes' two songs ('Another Someday' and 'A Flower') shows a good understanding of what to put in and what to leave out.

Definitely a band to watch out for.

Masque Winchester

Drumulator adds percussion authenticity (?) to these recordings made by a three-piece consisting of vocals, guitar and synths. Rhythm patterns are well thought out and programmed, although the dreaded hi-hat is rather too prominent for my taste.

Singer James Lovegrove's vocals are a curious blend of Bowie and Dylan but, because they've been recorded without the benefit of compressors, they occasionally fall back into the rest of the mix and get a bit lost.

All the music was recorded by the band on their own four-track set-up and, although the finished result is a little on the noisy side, the production is really pretty good.

Although Masque's music does not betray any direct influence, it isn't in fact particularly original, but since when has that ever stopped anybody?

Peter Clark Aberdeen

Although Clark's recording equipment is so primitive that he ends up with a noise-to-signal ratio rather than vice versa, his songs are both pleasant and well-balanced. Main instrumentation is a Korg MS10 monosynth and matching SQ10 analogue sequencer, plus an Aria CS350 guitar and a few pedals.

The recordings are bounced between a music centre and an old HMV recorder using, and I quote, 'a cassette recorder mic with a slipper and some toilet roll over it to reduce its tinny response.

Judging by the level of mains hum (this competes with the noise for first place), Clark must do most of his recording in a power station, but for those who are interested, the three tracks enclosed here are entitled 'Do It By

Yourself', 'Tonight', and 'Tamla Notown': definitely this month's commendation for perseverance in the face of quite appalling odds.

He's hoping to upgrade to a wax cylinder in the near future . . .

Kirt

(no address supplied)

Four songs recorded at 'The Cupboard on the Stairs' during the summer of '83 on eight-track. No further information is supplied, but all the tracks feature synth and drum machine in addition to Kirt's vocals.

The lyrics are rather trite, but all the songs are interestingly constructed, even though they do owe something to the music of Depeche Mode, Yazoo et al.

ames Vincent Southampton

Five songs that all feature Vincent on Roland Juno 6 and SH2, Jen SX1000 and Eko 12-string guitar, with vocals attributed to 'a friend'. Recording revolved around bouncing between two Dolbyless cassette decks described by the artist as 'nasty'.

The first track seems to take this comment a stage further with an intro synth setting that sounds for all the world like someone's pet mouse being caught up in the capstan of one of Vincent's cassette machines, but fortunately this gives way to a pleasant if outstanding middle-of-the-road composition, with vocals that set the tone for the rest of the tape with their quiet assurance.

All the material seems to be in a remarkable state of preservation given the limitations of the recording method, though it must be said that there is little trace of anything above 4kHz. The songs are all to a uniformly high compositional standard (though a mite dated-sounding for my taste) and I'd say this artist could well be capable of performing minor miracles given some time in a studio with some decent gear.

However, abject poverty would seem to rule out that possibility in this case, unless some benevolent soul in the music business feels like taking an interest. If he doesn't, then I think we should seriously consider introducing a special commendation for perseverance in the face of extreme adversity.



THE UK'S FASTEST MAIL ORDER SERVICE – SAME DAY DESPATCH FOR NEXT DAY DELIVERY BY SECURICOR – FREE OF CHARGE (UK MAINLAND) SIMPLY RING OUR HOTLINE QUOTING CREDIT CARD HOTLINE (0705) 660036

SYNTHESIZER AND KEYBOARD BARGAINS

| KEYBOARD BARGAIN | |
|---------------------------|--------------|
| 1 only Tndent II s/soiled | £ POA |
| Yamaha DX9 | £750 |
| Roland JX3P | £675 |
| Roland Juno 60 sale | price |
| Roland Juno 106 | £699 |
| Roland SH101 | |
| Roland RSo9 | £299 |
| Roland PG200 | |
| Roland MC202 | |
| KORG Poly 61 | |
| KORG Poly 800 | |
| KORG Mono Poly | .£399 |
| KORG Micro preset | £120 |
| KORG Delta | |
| Casio PT30 | |
| Casio MT45 | |
| Casio PT50 | £79 |
| Casio MT70. | |
| Casio CT1000P | £229 |
| Casio MT800 | |
| The Gnat | |
| | |

Yamaha DX9 owners look 160 memory expansion board £270

RHYTHM UNITS

| noialiu i neue | |
|-----------------------|------|
| Roland TR606 Drumatix | £199 |
| Roland TR303 bassline | £179 |
| BOSS DR110 | £99 |
| BOSS DR33 Dr Beat | £36 |
| Yamaha MR10 s/h | |
| Roland Rhythm 33 s/h | 239 |
| Roland TR808 s/h | £375 |
| | |

Roland GR700 guitar synth Roland G707 guitar controller Phone for best price

RECORDING EQUIPMENT

| TEAC Portastudios M244 | £599 |
|------------------------|-------|
| TASCAM 22-2 2 track | 2399 |
| TASCAM 32 | £765 |
| TASCAM 34 | 2899 |
| TASCAM 38 | £1799 |
| TASCAM DX2D | £186 |
| TASCAM DX4D | £258 |
| TASCAM M30 | £699 |
| TASCAM M09 | £169 |
| TEAC MB20 : | £149 |
| TASCAM EX20 | 699 |
| TASCAM RC71 | £42 |
| | |

PA RACK EQUIPMENT

| Aces | stereo elec. crossover | £69 |
|------|------------------------|------|
| Aces | Graphic EQ | £120 |
| | stereo bass bin filter | |
| Aces | spring reverb | £94 |
| | graphic slave | |
| | 3 | |

PEDALS AND EFFECTS

| BOSS | CE2 Chorus | £53 |
|------|--------------------|------|
| BOSS | CE3 Stereo chorus | £57 |
| BOSS | DS1 Distortion | £38 |
| BOSS | DD2 digital delay£ | :139 |
| BOSS | HM2 heavy metal | £39 |
| BOSS | DM2 delay | £73 |

| BOSS NF1 Noise gate | £3 9 |
|---|-------------|
| BOSS GE7 Graphic | £55 |
| BOSS PHiR Phaser | £55 |
| BOSS BF2 Flanger | £61 |
| BOSS CS2 Compressor | £44 |
| BOSS SD1 Super overdrive | £39 |
| BOSS PC2 Percuss on | £44 |
| BOSS HC2 Handclapper | £45 |
| BOSS DP2 Damper BOSS PSA220 mains adaptor | £12 |
| BOSS PSA220 mains adaptor | £12 |
| BOSS ACA 220 mains adaptor | £12 |
| BOSS VB2 Vibrato | £49 |
| BOSS OD1 Overdrive | 238 |
| BOSS SP1 Spectrum | |
| BOSS SG1 Slow Gear | |
| BOSS TW1 Touch Wah | £49 |
| BOSS MA1 Mascot amp | £31 |
| BOSS Rocker Distortion | £69 |
| BOSS DM3 stereo echo | £85 |
| Ibanez AD9 delay | £89 |
| Ibanez 159 tube screamer | t.33 |
| Ibanez SD9 sonic distortion | 233 |
| banez CP9 compressor | E39 |
| Ibanez PT9 Phaser Ibanez CS9 Stereo Chorus | E09 |
| Ibanez C59 Stereo Chorus | E09 |
| Ibanez GE9 Graphic | C150 |
| Melos DE† Digital echo | C70 |
| Melos 350E Tape echo | 060 |
| Analog Delay w reverb AE205R | C145 |
| banez Hd1000 harmonic delay | CDOA |
| Carlsbro AD1 eche | C125 |
| Carlsbro Profex ADR1 | E336 |
| Carlsbro Flanger Minifex | |
| Carlsbro Compressor minifex | £40 |
| Schaller volume pedal | 619 |
| Schaller volume pedal Electro Harmonix gold throat s/h | C40 |
| MXR Blue box | £39 |
| MAD DILLE DOX | 1.33 |

TUNERS

635

BOSS TUBO

| BOSS TU120: | £65 |
|--------------|-----|
| BOSS TU12 | £39 |
| KORG Micro 6 | |
| KORG GT60X | |
| KORG GT6 | |
| BANANA Tuner | |
| DANAMA TUNCI | |

SANOX PEDALS (same as FRONTLINE)

| SANOX 15SX Octaver | .£20 |
|--------------------------------|------|
| SANOX 65SX Junction box | £7 |
| SANOX 71 SX Perc Synth 1 | |
| SANOX 82SX Perc Synth | .£30 |
| SANOX 75SX Parallel Box | £10 |
| SANOX 90SX Analog Delay | |
| SANOX 96SX Line Selector | |
| SANOX 98SX Power supply | |
| SANOX ES100 Jet Flanger | €49 |
| SANOX ES105 Super analog delay | |
| SANOX 110SX Exciter | .£20 |
| SANOX 95SX 6 channel mixer | |
| | |
| SANOX 32SX Crossover 11 | |
| SANOX 55SX Graphic EQ | .£20 |
| SANOX 14SX Super phase | |
| SANOX 22SX Distortion | |
| SANOX 70SX Pocket amp | .£15 |
| SANOX 85SX Flanger | .£35 |
| SANOX 112SX Parametric | |
| SANOX 84SX Charus | |
| SANOX 87SX Pre-amp | .210 |
| | |

Add £1 P&P on all pedals and tuners

MICROPHONES

| Beyer M200 | £49 |
|------------------------|-----|
| Beyer M300 NC | £65 |
| Beyer M400 NCS | £99 |
| Beyer M69 | |
| Audio Tech ATM 41 gold | |
| Audio Tech Pro 3 | |
| Audio Tech Pro 4 | |
| Electro Voice PL88L | |
| Electro Voice PL80 | |
| Electro Voice PL95A | |
| Electro Voice PL11 | |
| Electro Voice PL77B | |
| Shure PE86L | |
| Shure 588SA | |
| Fender D1 | |
| | |

OVATION GUITARS

| UVATION GUITANS | |
|------------------------|-------|
| Electric Anniversary | .£599 |
| Electric Glen Campbell | £499 |
| Electric Legend | £499 |
| Ultra Acoustic | |
| Ultra Electric | .£270 |
| Electric Balladeer | £349 |

WANTED FOR CASH USED SYNTHS, GUITARS AMPS AND COMBOS NEED THE CASH? RING US NOW

GUITARS

| sion Bass M/I | n | £335 |
|-----------------|--|--|
| sion Bass s/h | | £199 |
| | | £495 |
| aster R/N wh | ite | £279 |
| | | |
| | | £139 |
| | | £235 |
| | | £199 |
| | ed w/c | £199 |
| e 111 M/W w. | /c | £199 |
| (all colours). | | £199 |
| (all colours) | | £199 |
| | | €285 |
| star quitar (co | ols) | £165 |
| star natural | | |
| | | £188 |
| squerader l/h | s/h | £95 |
| | | |
| | | £99 |
| | | |
| | | £182 |
| ınder 1 guitar | | |
| | | |
| | | £320 |
| | | |
| | | 2135 |
| nadow bass F | /less | 1182 |
| | sion Bass s/h sion Special. aster R/N wh ustom R/N B master master master lecaster lall colours). star guitar (cc star natural lecaster latra dural lecaster | sion Bass s/h sion Bass s/h sion Special aster R/N white ustom R/N Black master ceaster se Bass Deluxe M/N red w/c e 111 M/W w/c (all colours) (all colours) star guitar (cols) star patiral star bass from squerader l/h s/h teor s/h under 11 A guitar under 1 guitar under 11 guitar under 11 Bass F/less under 111 Bass bass |

SESSION COMBOS NOW IN STOCK

AMPS CABS COMBOS

| Roland spirit 10 combo | £7 |
|-------------------------|------|
| Roland spirit 10a combo | £6! |
| Roland spirit 30 combo | |
| Roland spirit 25W combo | £129 |
| Roland JC120 | |
| Yamaha JX30 combo | |
| Yamaha G50112 combo | |
| H/H MA 150 amp | |
| HVH \$150 clave | C18 |

| H/H Studio 60B combo | 1199 |
|-----------------------------------|------|
| H/H Bass amp 100 | £168 |
| Vax Venue Lead combo 100w | £192 |
| Vox Venue 4Ch PA amp 120W | £192 |
| Vox 15w 2×10 | £106 |
| Carisbro Marlin 6-150 | £279 |
| Carlsbro Marlin 6-300 | £345 |
| Carlsbro M150 slave | £185 |
| Carlsbro Stringray bassamps from | £170 |
| Carlsbro Stingray multichorus amp | £275 |
| Carlsbro Cobra 90 Bass combo | £199 |
| Carlsbro Cobra 90 Lead combo | £199 |
| Carlsbro 150 bass combo | £254 |
| Carlsbro Hornet 45 lead combo | £147 |
| Carisbro Wasp lead combo | £58 |
| Kudos K653 speakers (pair) | £463 |
| BOSS MS100 monitor | £72 |
| HOED AMES SADS SOME | 200 |

| BOS |
|------|
| £160 |
| £85 |
| £95 |
| £95 |
| £135 |
| £295 |
| £95 |
| £120 |
| £225 |
| £150 |
| £165 |
| |

A COMPLETE RANGE OF PEAVEY AMPS – CABS – COMBOS AND PRO PA NOW ON SHOW

| Keyboard stands | £19.95 |
|--------------------|--------|
| Stand extension | |
| Speaker stands | |
| P&N mic boom stand | £17 |

CHASSIS SPEAKERS

| CHASSIS SELANLINS | |
|------------------------|-------|
| JBL E120-8 12" speaker | £120 |
| Tannoy 15" re-cone | £99 |
| RTC 15" 100 watt | |
| McKenzie 15" 150 watt£ | 79.95 |
| McKenzie 12" 80 watt£ | 34.50 |
| Piezo horns | |
| H/H bullet horns HF200 | £25 |

LARGE SELECTION OF NEW & USED MARSHALL AT SPECIAL PRICES

| Marshall | 100w M.V |
|----------|----------------------|
| Marshall | 50w M.V |
| Marshall | 260w 4 x 12 cab |
| Marshall | 200w 2 x 15 bass cab |
| Marshall | 30w transister |
| Marshall | 12w transister |
| Marshall | 100w valve 2×12 |
| Marshall | 20w 1 x 10 keyb |
| | |

TRACE ELLIOT

| (Full laringe ill stock) | |
|--------------------------|------|
| Trace Elliot AH250 | £539 |
| Trace Elliot AH150 | £317 |
| Trace Elliot 1048 cab | £305 |
| Trace Elliot 1514 cab | £327 |
| Trace Elliot 1110 combo | £641 |
| | |

HIGH QUALITY PA

| IIIGII QOALII I A | |
|------------------------|------|
| Bose 1800 amp | POA |
| Bose 302 Bass bins | £POA |
| Bose 802 series 11 | £POA |
| JBL 4612 speakers each | £465 |

ACCESS - BARCLAYCARD - AMERICAN EXPRESS - HP - PART EX. - CASH!

WE HAVE OVER 2,000 SQUARE FEET OF SHOWROOMS CRAMMED FULL WITH GOODIES — WELL WORTH A VISIT! HP P/X NO PROBLEM

Telecomms 189 London Rd., North End, Portsmouth PO2 9AE



ON STAGE

E&MM highlights two of this summer's most rewarding modern music performances.

Ultravox

Hammersmith Odeon,

London

upport band Messengers, who seem to have become a permanent feature of the Ultravox live show (they augment the main band with additional backing vocals, rhythm guitar and keyboards), delivered a competent set of songs. They perform as a duo, using backing tapes to provide rhythm parts and a synthesised backdrop. As these appear to have been recorded entirely with drum machines and electronic keyboards, it seems surprising that they haven't chosen the more modern option of using a sequenced accompaniment. It's interesting to note that while they perform with tapes on their own, their addition to the line-up means that Ultravox have no need for backing tapes to take care of extra vocal and guitar parts.

Ultravox's show began with the doomy introduction to 'Man of Two Worlds', string lines underscored with a heavy sampled percussion sound, itself a regular feature of the band's music. A brave choice for an opening number, as the vocal line features several sustained high notes and the synth solo is one of the most technically demanding that Billy Currie plays.


Both were executed faultlessly.

The band plunged without hesitation into 'Passing Strangers' before the final chords of the first number had died away. The delicacy of the middle section contrasted with Midge Ure's manic guitar solo: again, it was a surprise that it came so early in the set when most other bands would save it for a finale.

'Dancing with Tears in my Eyes' was followed by two more songs from the Vienna period, 'Mr X' and 'New Europeans'. Live, the strings-only third verse of the latter made for an even starker contrast with the jagged guitar chords of the rest, a delicate moment within the immense energy of the surrounding songs.

Then came a crop of songs from the new album, interspersed with a few old favourites. 'Heart of the Country' slid gracefully by (harmony vocals et al) and after a fascinating bridge passage that saw Midge Ure playing DX7 koto sounds from the Roland G707 guitar (thanks to MIDI) over two sequenced OSCars, Billy Currie picked up the main riff from 'Western Promise': during the course of the song, this was played on OSCar, PPG, Yamaha GS1 and finally (during Ure's Roland guitar synth solo) on Prophet T8.

'We Came to Dance' led quickly into



the triggered Emulator vocal line of 'White China', with Warren Cann pushing an SCI Drumtraks to its limit to recreate the tuned bass drum patterns of the recorded version, and thence 'One Small Day' with its astonishing vocal gymnastics.

By now the supply of new songs had been virtually exhausted, and we were into the 'greatest hits' section of the concert. The delicacy of songs such as 'Visions in Blue' and 'Vienna' fitted well alongside the raw power of 'The Voice', 'All Stood Still' and 'Hymn'; particularly effective during these louder numbers was the duelling lead guitar and lead synth. As the set drew to a close, Billy Currie turned in a fascinating solo on the OSCar, making effective use of glide and the duophonic capability.

The set culminated in the traditional four-man drum solo, combining Cann's acoustic drums with the Simmons pads the other three play, finishing the main performance on a high.

The encores matched the best of the old songs - 'The Voice' - against the best

of the new – 'Lament' – for which the previously vociferous audience was hushed, hanging on every word and chime. It was an unusual choice for a final encore (and all the more effective for that), and provided the perfect conclusion to a concert that was full of light and shade, power and delicacy. It also proved that MIDI can work most effectively on stage, for all you doubting Thomases out there.

Michael **N**yman **B**and Bloomsbury Theatre, London

yman is a modern composer often grouped in the same musical drawer as the likes of Philip Glass and Terry Riley. His arrangements rely on a similar ensemble of instruments – a curious mixture of electronic keyboards and traditional acoustic instruments, though with a distinct bias towards the latter – but whereas America's 'systems' music depends to a great extent on

repetition for its effect, Nyman's output is more lyrical.

His musical training is one of being a critic rather than a creator, but since his writing career began, his collaborators have included Brian Eno, David Cunningham (aka The Flying Lizards) and film director Peter Greenaway, who has used Nyman almost exclusively for some years.

Quite simply, he believes that modern music should be entertaining to listen to as well as thought-provoking to look at, and to prove his point, he and his band recently played a couple of concerts as part of London's Bloomsbury Festival. The first of these was a recital of the music to two of Peter Greenaway's films, The Draughtsman's Contract and Making A Splash, the two 'soundtracks' being conveniently divided by the interval.

Nyman conducts from the piano, and for the first half of the concert, his grand was supplemented by a Roland Juno 60 mounted above, used in the main for sparkling harpsichord-like tones.

The Draughtsman's Contract music has become almost as celebrated as the film itself (with the result that the Bloomsbury's cosy auditorium was filled almost to capacity), and the band's rendition of five of the film's seven pieces was warm and full of character, as well as being perfect almost to the note. Nyman's philosophy allows him and his colleagues to make subtle periodic

MUSIC/

alterations to the score, and several of these came to light as the concert progressed, adding further vitality to the proceedings.

Musical climax to both the film and the first half of the concert was 'Bravura in the Face of Grief', a long, moving piece with an instantly memorable motif carved out by the string section, on top of which is laid some bubbling brass and a dazzling, finale-making harpsichord. 'Bravura' is a typical Nyman composition, strongly melodic but with a structure that is gracefully subtle: the music changes rapidly but almost unnoticeably.

Unlike The Draughtsman's Contract, which was a feature film in its own right, Making A Splash was a short piece made specially for Channel Four television, meaning that the music presented in the second half of the band's concert (under the title Water Dance) was being heard for the first time in its unedited form: no album version is yet available.

The music as performed at the Bloomsbury Theatre consisted simply of one, extended piece, broken up by a series of four piano chords, played at regular intervals throughout the work's duration. The music in between those chords oscillated between the frantic and the serene, though such is the dexterity with which *Water Dances* has been composed, neither mood seemed to be at all

at odds with the other.

It will undoubtedly have pleased Michael Nyman that most of the audience found Water Dances instantly accessible, taking it to their hearts and applauding it even more warmly than they did the earlier, better established work, though the band refused the almost continuous pleas for an encore.

All Nyman's musicians contributed to the glory of the occasion, but special mention must be made of saxophonist John Harle (who performed another of Nyman's pieces - Le Ballet Mechanique, with his own Berliner Band later on in the festival), of the magnificent playing of violinists Alexander Balanescu and Ruth Erlich, and of the sterling contribution made by synth player Rory Allam: his OSCar monosynth stood out like a sore thumb in the midst of the rest of the ensemble's acoustic instruments, but the machine's subtle bass tones provided the backbone to much of the music's continuity and flow.

All the acoustic instruments were picked up and amplified through a splendid Bose PA system, through which each component could be clearly defined and analysed.

I left the Bloomsbury Theatre with a sense of enormous relief that Britain's 'serious' music scene has such a deserving champion of melody and form, coupled with a feeling of disappointment that he and his band don't perform more often...

MIDISOFT 1

Is a Package which consists of an extremely flexible MIDI Hardware Interface along with an advanced Software system for use with the following selected Microcomputers:

BBC MODEL B, COMMODORE 64, AND ALSO THE HIGHLY ACCLAIMED SINCLAIR QL

We have observed with interest the growing establishment of the MIDI standard. It soon became clear to us that the software supplied with most currently available MICO/MIDI interfaces is usually adequate but invariably includes compromises which can cause varying degrees of frustration and dissatisfaction with the whole system. We have now drawn upon our expertise in Software design and produced a system which we firmly believe represents current State of the Art in such systems.

Following are some extracts from the full specification of MIDISOFT 1:

PRICE £189.95 including VAT at 15%

HARDWARE – One MIDI IN, One MIDI THROUGH, and THREE MIDI OUTS Programmable Clock Output for Sync. with other units Clock Input – All events can Sync. to External Clock LED Status Indicators. 8 Fully programmable TTL Inputs and Outputs

SOFTWARE – Sophisticated EPROM based MUSIC COMPOSITION LANGUAGE which allows you to create complex POLYPHONIC Sequences in Segments and Chains, assign Sequences to Tracks and then assign Tracks to MIDI Output Channels.

User friendly Editing of Scores from graphically displayed standard Music Staves. Extensive use of default values takes the tedium out of composition.

Transposition to any key, Real time overdubbing, Hardcopy of Music Score for Graphic Printers.

Optimum usage of available RAM with dynamic Sequence allocation.


Many more features such as our Three way after sales support service to ensure you will always have the most up to date and bug free System.

Before you decide on which system to buy, why not send for our free brochure which gives the rest of the amazing specification of the above system. We know you will be impressed.

CHANNEL 8 SOFTWARE

51 FISHERGATE, PRESTON, LANCASHIRE. TEL. (0772) 53057

Watt Options!



Choosing a P.A amp can be a difficult business! There are so many features to be combined in one unit. The right number of channels, controls, inputs, and of course the right price. At the same time, you want a unit that is robust and will stand up to the rigours of the road. Carlsbro is a company of extensive experience — 24 years in fact — a company which has had the time, experience, and development resources to refine the ultimate in P.A amps.

Carlsbro's Cobra and Marlin range are Britain's best selling P.A amplifiers – quite simply there is no better choice available!



Master controls



Channel controls



Footswitch

Main features:

COBRA 90 P.A

- 4 separate channels with 2 inputs per channel
- Tape Record/Replay DIN socket
- Fitted with 19" Accutronic Reverb
- Supplied with Remote Footswitch for Reverb
- 90 Watts RMS output

M150 and M300 SLAVE AMPLIFIERS

- 12 LED output indicators
- 150 and 300 Watts RMS alternative

MARLIN 6-150 & MARLIN 6-300

- 6 separate channels with 2 inputs per channel
- Tape Record/Replay DIN socket
- Reverb and Effects control on each channel
- Supplied with Remote Footswitch for Reverb
- 150 and 300 Watt RMS alternatives


All units come complete with heavy duty vinyl covers. Guaranteed for two years.

For full details and the name of your nearest stockist, write to



Carlsbro (Sales) Limited Cross Drive, Kirkby-in-Ashfield, Notts. NG17 7LD, England. Tel: Mansfield (0623) 753902. Telex: 377472 CARLSB-G







- 22 digitally recorded drum sounds Toms 1, 2, 3 & 4, Bass 1, 2 & 3, Hi-hat closed, accent & open, Snare 1, 2 & 3, Cymbal Ride 1, Ride 2 & Crash, Cabasa 1 & 2, Clap, Agogo 1 & 2, Rim-shot.
- 2 RAM-pack cartridge stores 48 patterns and 3 complete tracks. Extra RAM-packs available as an option for additional storage.
- 3 RAM-pack cartridge supplied with DPM-48 is part programmed with specimen patterns and one complete track.
- 4 Real Time and Single Step programming.

- Built-in metronome. Individual outputs for each voice group. Built-in 8 channel mixer.
- DIN synchro in. DIN synchro out.
- 8 Trigger input.
- Full memory protected RAM-pack with switch to prevent accidental erasure.
- 10 Foot switch jack for run/stop.
- 11 Foot switch jack for repeat (rhythm breaks, etc.)
- 12 Main and fine tuning tempo controls.
- 13 Mix out volume control.
- 14 Computer keyboard and digital display.

CHECK THE FEATURES - CHECK THE PRICE

S.R.P. **£699**.00 INCLUDING VAT

Manufactured in Japan by Nihon Hammond Limited

For further information and name of your nearest stockist phone (0908) 321414 Hammond Organ (UK) Limited, 42 Blundells Road, Bradville, Milton Keynes, MK13 7HF

COMPETITION

Korg's new £1000 MIDI keyboard system in E&MM's exclusive two-part competition

his month's second and final competition instalment takes the emphasis off what you can do with your eyes (viz last month's spot-the-difference illustrations) and on to how carefully you can read and absorb information.

Below you'll find our review of the Korg EX800 MIDI expander and RK100 remote keyboard. All you need do in order to fulfil this part of the competition is read the review carefully and then answer the questions listed on the entry form: basically, it's a high-tech comprehension exercise, though if you read the text with even a modicum of attention to detail, you shouldn't have too many problems filling out the form with confidence!

So, eyes down, here comes the copy . . .

The EX800

This is an eight-voice polyphonic synthesiser expander module that communicates with the outside world *via* MIDI. Deceptively small, the EX contains all the functions of the self-contained Korg Poly 800, the only real difference being the lack of a keyboard.

Construction

Measuring a very modest 404 x 222.5 x 64.5mm, the EX800 boasts virtually the same front panel controls as the Poly 800, though the layout itself is somewhat dissimilar.

The top half of the panel is taken up by the Parameter Index, a look-up table detailing parameter codes and their respective ranges. Each of the expander's variable parameters is given a code through which it can be addressed by the user, and the Index lists this as well as the range over which the parameter can be adjusted. For example, the level of DCO 1 is addressed *via* code 17, while its value may be set at any integer between zero and 31, giving a resolution of 32 steps.

Below the Parameter Index is the control section, and the most noticeable features of this are the three display windows, behind which are pairs of numeric seven-segment LED displays. These yield information relating to program, parameter and value respectively.

The volume control incorporates the on/off switch, and next along the panel is the tuning control, which enables the EX800 to be fine-tuned to other instruments or synthesisers with which it may be interfaced.

Next is the sequencer which comprises only speed, step and start/stop controls and which, in conjunction with the keyboard, is capable of storing 256 notes polyphonically: these can be programmed in step or real time.

An eight-button numeric keypad is used for programming in conjunction with the 'bank hold' and parameter increment/decrement switches, and this is used to enter patch numbers, parameter codes and parameter values.

Turning our attention to the rear panel reveals a pair of five-pin DIN sockets for use as MIDI in and Out, followed by a jack socket labelled 'program step up'; when a footswitch is connected to this socket, the voice programs may be stepped through one at a time, though only upwards. Mini

jacks are provided which allow the connection of a cassette recorder and, using this facility, voice programs or sequences may be stored to or loaded from tape for future use. The internal memory is non-volatile so that the integrity of the voice and sequencer programs is preserved when the expander is powered down. Both sequencer and program write functions have enable/disable switches, and the main output is in stereo to make full use of the built-in stereo chorus effect.

Finally, a DC input socket connects to the mains unit provided; there is no facility for battery operation (unlike the Poly 800) which is fair enough, as the current required by the circuitry would make this a fairly expensive way to operate the expander.

Parameters

Sounds are built up from waveforms provided by eight digitally-controlled oscillators, and these can be configured to operate as eight-voice or four-voice polyphonic generators, in which case each voice uses two oscillators. In the interests of economy, only one voltage-controlled filter is provided, and this has its own envelope generator, as have the two oscillator sections, DCO 1 and DCO 2. All three envelope generators have the usual ADSR parameters but additionally, two new functions of 'break point' and 'slope' are provided. These functions allow the decay to be interrupted at a userdefined break point, and either a new decay rate or a second attack rate introduced, respectively. New percussive effects can be created in this manner and, by setting different envelopes for DCO 1 and DCO 2, the voice can be made to change dramatically, so long as a key is held down long enough to allow the second envelope to take effect.

Each oscillator has four octaves or footages, each of which is available with ramp or square waveforms, and these may be used simultaneously in any desired proportion. This is particularly useful for simulating organ sounds: a convincing Hammond voice can be programmed very easily, for example.

Any sounds created may be stored in any of 64 memory locations, configured as eight banks of eight sounds.

ory locations, configured as eight banks of eight sounds.

The modulation section is fairly conventional and includes delay vibrato, which may be fed to the DCOs or the VCF as required. Noise may be added to the DCOs for voice generation, while the stereo chorus is preset, only on and off controls being accessible to the user.

Either multiple or single triggering may be selected, and the whole unit may be set to respond to any MIDI Channel between 01 and 16. The sequencer clock may be selected to run at the rate set up on the EX800 or to respond to a MIDI clock, but no sequencer trigger input is provided for use with conventional trigger pulses, which is a shame.

Sounds

Given the limitations imposed by a single VCF, the EX800 is surprisingly versatile and, consistent with most recent Korg synths, has a fat filter sound as well as the capacity to generate more abrasive voices when required.

One system present on the Poly 800 but missing from the EX800 is the chord memory feature and, while this in itself is no great loss, it was the only way to force all the oscillators into unison, and this is a facility which will be missed on the EX800 as there is no unison mode as such.

As there are no performance controls on the expander, the 'bend' function is implemented via MIDI, and this was found to be compatible with most other MIDI products,

-COMPETITION/

including hardware by Roland and Yamaha, but check with your own synth before you buy if this function is one of your prime requirements.

Conclusions

This is a flexible synth capable of providing a wide range of both powerful and delicate sounds. The single filter is a limitation, but it does keep the cost down, and its omission is not as serious as it may at first appear.

To my mind, the real naughties are the lack of a conventional trigger input for syncing the sequencer to a conventional drum machine and the lack of a unison button.

I would imagine that the EX800 would appeal particularly to owners of MIDI pianos or Yamaha DX synths, as its fat textural sounds would make an ideal complement to their existing voice capabilities and the purchase price makes it a very realistic addition to the semi-pro keyboard player's armoury.

Altogether, this is one of the neatest and most impressive synth add-ons that we have yet had the pleasure(?) to test.

The RK100

This is the ideal companion for the EX800, and allows the keyboard player the freedom of the guitarist whilst giving him the means to control any MIDI-equipped synth.

Built on a wooden chassis, the 100 features a three-anda-half octave keyboard (C-to-E), and a bank of performance controls fitted within convenient reach of the player's left hand. Onboard controls allow the keyboard to be switched to select programs zero to 63, and an LED display shows the current 'bank and program' status for a maximum of 64 patches.

Available in black, white, red or natural wood finish, the RK100 weighs only 4.4 kg and balances in much the same way as a guitar. All except the natural wood models are coated with a tough, thick lacquer which visually resembles perspex.

Modulation Controls

The pitch-bend and vibrato wheels are ergonomically placed on the neck of the instrument and are spring-loaded, unlike the volume wheel which sensibly stays exactly where you set it. A switch is provided so that the modulation wheel may be routed to pitch or filter modulation, its speed and maximum depth being determined by the capabilities of the

receiving synthesiser.

Step buttons are also provided so that the program number may be incremented or decremented, and a three-way switch allows the pitch to be transposed up or down by one octave during performance. Additionally, the shift and number buttons can be used to specify a voice patch number directly.

The portable nature of the RK100 means that mains power would be impractical, so the unit normally runs from six AA-type cells which can be either standard or rechargeable.

The only connection is the MIDI Out cable, which has a locking plug to prevent embarrassing disconnections during performances, though it is possible to run the RK100 from an external 9V DC source if on-stage gyrations are kept to a minimum!

Handbook

As with all high-technology instruments, a good handbook is a must and fortunately this offering from Korg lists all the MIDI information required to understand what is going on when you plug the ubiquitous DIN plug into a remote synth.

The RK100 incorporates active sensing, ie. five times every second, the synth asks the RK100, "Are you still there?", and the RK100 answers "Yes!" This is the digital equivalent of the scene in *Cool Hand Luke* where Paul Newman has to shake the bush to prove that he isn't running away when he's out of sight! If anyone accidentally disconnects the cable, the synth will get no reply and will then go into a mode of ongoing silent sulkiness until someone talks to it. Joking aside, this is a preferable alternative to having your last note sustained after the plug falls out . . .

Conclusions

The RK100 is well thought out in terms of both ergonomics and facilities, and the MIDI department behaves well, with no unpleasant surprises. It's probably most at home driving the EX800, as other synths (such as those with more than 64 patches) could present some problems, as could early MIDI synths with suspect software.

Providing that you like the playing position and feel at home with its modulation controls, the RK100 is pretty much user-transparent: its keyboard has a conventional feel and the instrument isn't too heavy to play for long periods of time.

If you want to stand up and be counted, try one out – but don't trip over the footlights!

ENTRY FORM PART 2

EX800

- 1 The EX800 has a built-in sequencer. What is its note storage capacity?
- 2 Do the EX800's oscillators employ analogue or digital control?
- 3 What are the two new functions the EX800 adds to the standard ADSR envelope controls?
- 4 With which function control is the EX800's on/off switch incorporated?

...

5 Both user-programmed voices and sequences may be loaded from the EX800 to cassette tape. True or falce?

RK100

1 The RK100's mod wheel can be used to control two

- of the receiving synthesiser's parameters. What are they?
- 2 How many times each second does the RK100's active sensing circuitry receive a transmission from the associated MIDI instrument?
- 3 What is the maximum number of patches that can be recalled remotely from the RK100's program switches?

- 4 What is the RK100's overall weight in kg?
- 5 All the controls on the RK100 have a spring-loaded action. True or false?

Once you've completed the above set of questions, send this entry form – together with your answers to Part 1, printed in E&MM August – to this address: Rose-Morris Competition, E&MM, Alexander House, 1 Milton Road, Cambridge CB4 1UY.

Make sure BOTH entry forms are fully completed and enclosed.

Closing date for entries is second post, September 28, 1984.



48-50 Albert Road, Romford, Essex RM1 2PP. Tel: (0708) 754548 FAST EFFICIENT MAIL ORDER, IMMEDIATE DESPATCH ON ACCESS OR VISA CARDS.
INSTANT NO DEPOSIT H. P. (APR 36.7) PRICES INCLUDE VAT. PART EXCHANGE WELCOME.

World Radio History

I enclose cheque/P.O. for £ or debit my Access/Visa Account Number_ Tick if H.P. form is required _

TO USE A TAPE RECORDER OR NOT?

hat is the question! Whether tis nobler to the audience to endure the faults and limitations of computers and sequencers, or take arms against a sea of jack-leads and by opposing, end them!

I'm just a simple gear trader who learned and forgot his Shakespeare in the 5th form whilst wrestling with the problems of puberty and pending 'O' levels. At that time a young gentleman by the name of Buddy Holly was selling an unseemly quantity of black plastic, but met an untimely death due to logistical problems, and I'm sure it's logistics that are killing off (metaphorically speaking) many young groups today (Sorry, "bands" – showing me age again!)

Buddy's problem was very real – he either hired the plane or missed the gig but a lot of today's problems are self-induced. We do at long last, seem to have got over Mega-lomania; I have to report that in Lancaster at least, it is no longer necessary to use 2000 watts in the Brown Cow in order to remain Socially acceptable! But no sooner do we recover from the wattage war, than we get struck down by digitalitus! I had a fella in the shop the other day in an advanced state of anguish due to the fact that he wanted an MSQ700 but could



only afford on MC202. I said "whats" wrong with the MC202? He said "you can only get one song in it and the memory is volatile" (not altogether true but I took his point). I said "So what?". He said "for gigging". Having got over the shock of meeting yer actual live gigger I then discussed the various



merits of MSQ700 and TR909, 6 tracks and Drumtracks, DX7 and BBC B et al and I could see the

poor bloke going pale and thinking of selling his house. (we've known people actually do it!). Finally, having discovered he really didn't have any money, I drank what was left of his coffee and tried an experiment. "What would you say," I said, "to a product costing £500 or less, that you may already own, that can store as many sequences as you want, real-time or step, poly or mono and can dump all the songs to cassette!?" "What is it", he gasped, foaming at the mouth. "A tape recorder!", I said. "But that's cheating," he said, and dismissed me for being a smart-ass!

Who's the fool though? Isn't it another case of "the King is in his altogether?" Sure it's cheating, but it's not getting caught that matters! Many a time I've stood at the bar while all around have been praising the voice of the lead singer. They hadn't noticed the Roland 50I space echo and if they had, they'd have thought it was an amp! So why not rack-mount the offending tape-recorder along with the other effects? No-one would notice, much less care!

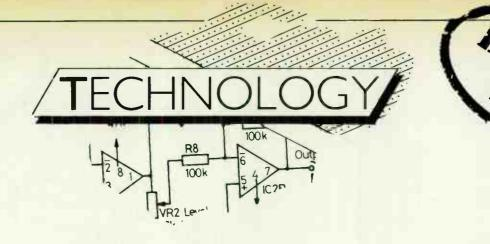
Let's talk money. You could buy a Tascam 234 for £500 plus, use it for making demos, then rack it for gigs. Four syncronised backing-tapes (or if you prefer – analogue stored sequences) can then be fed from one unit to the P.A. and separately EQed according to venue. Inexpensive goodies such as the MC202, DE200, HC2, TR606, TB303, SHIOI JSQ60, JX3P, Korg Poly 800, EX800, the new Korg digital drum machine costing less than £300 etc etc etc, can then be used without the limitation of their memories giving you problems on stage.

One of the commonest objections to this argument is, "What if the tape-recorder breaks down?". But what if your poly-sequencer or computer breaks down? Surely it is less expensive and easier to duplicate a tape-recorder than all the other gubbins; after all, you only need an ordinary stereo cassette deck, equipped with stereo cassettes mastered for emergencies. And (and this is where I do myself out of some sales), you don't always have to buy a PG200 or DE200 or whatever, you can borrow! Any mate will lend gear for recording at home, but they've all gone out when you want to borrow gear for a gig!

Should you decide to actually buy some gear, we recommend ourselves since all the other shops are staffed by organ salesmen, HM head bangers or digital whizz-kids (so are we really but we're cheaper!).


Finally, don't worry – RELAX! This type of advertising will be out of fashion soon and we'll revert to boring old lists of prices – promise!

HOBBS MUSIC 3-7 Mary St, Lancaster, LA1 1UW. Telephone 0524 60740



The SynthMix (2)

The conclusion of our keyboard mixer project, with PCB layouts and full wiring details. Paul White



3 Fit the -12V bus bar which joins all PCBs except the headphone board. Refer to Figures 1-5 when wiring to ensure that the connections are correct and that you are using the right holes.

4 Next come the three auxiliary bus bars which pass through the six-channel boards before splaying out to join the auxiliary PCB. Refer to Figure 3 and join these bus bars to the points labelled Aux bus 1, 2 and 3 respectively.

5 The left and right busses pass through all the PCBs except for the headphone amp board; there is no connection to the auxiliary PCB, but two holes are drilled to allow the wires to pass through.

B efore starting on the constructional details, there are a few ambiguities concerning the power supply that need clearing up, due mainly to problems encountered in translating the circuitry from the original RackPack design.


The PCB itself is identical to that used in the RackPack, but the components relating to the power LEDs are now omitted as these are not required. Referring to the PCB overlay, Figure 1, the component values should be REC1 – 2A/100V bridge rectifier; C1, C2 – $2200\mu F/63V$ electrolytics; C3, C4, C5, C6 – $0.1\mu F$; R4, R5 – 4K7; RG1 is a 7812 and RG2 a 7912.

The wiring diagram in Figure 6 is correct as it stands, but if an illuminated rocker switch is to be fitted, use a double pole type and check the manufacturer's wiring instructions before connecting up, otherwise the neon may end up being permanently on.

Assembly of the PCBs is straightforward and if the Maplin PCB mounting pots are used, these will fit directly to the boards making the wiring very simple. As always, check that electrolytics and ICs are mounted the correct way round, and I would recommend the use of sockets for all ICs except those used on the headphone amp, where the circuit track is used as a heatsink.

If you have made your own front panel as detailed last month, the PCBs may be fitted to it by means of the pot nuts, after the painting and legending is complete.

Once the PSU has been assembled, it should be tested before connection to the



rest of the circuit, and all exposed mains connections should be insulated with rubber sleeving or plastic tape.

As can be seen from Figure 6, most of the wiring consists of bus bars passing through the PCBs, and tinned copper wire is the best material for this purpose.

This should be stretched before use to straighten it so that it can be threaded easily through the necessary holes.

Figure 6 also shows the correct position for each circuit board, and the bus bars should be fitted as follows:

1 Fit the +12V bus bar which passes through the top holes in all boards.

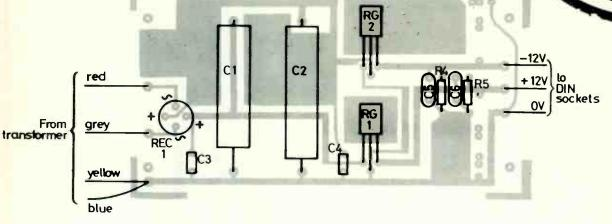
2 Fit the OV bus bar through the second hole down on all PCBs.

It's important to fit the two $100\mu\text{F}$ electrolytic capacitors to the power buses as shown in Figure 6, and these should be at least 16 volts working. The headphone amp is wired to the master PCB with insulated flexible wire, and the connections are from the top of the two sections of the ganged master gain pot to the left and right inputs on the headphone amp board.

All six inputs, the two outputs and the auxiliary send and returns are wired using coax-to-jack sockets on the rear panel and the earth or screen connection should be made to the 0V track which runs up the back of each PCB (see Figure 6).

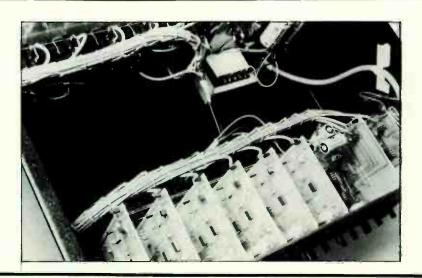
The prototype was built using a conventional transformer, and this had to be screened as a certain amount of mains hum was noticeable at

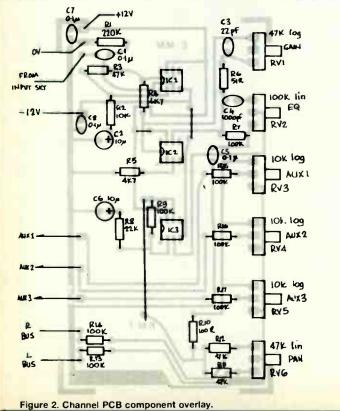




Fit heatsinks to RG1 & RG2

Figure 1. SynthMix power supply PCB component overlay.





AUX | C4

RETURNS | 2

C5

C6

-124

C8

C104

AUX NASTER

PAN 1

AVX 2 OUT

to AUX MASTER

PAN 2

AUX bus 2

C2

AUX bus 2

C2

AUX bus 2

C2

AUX bus 2

C2

AUX MASTER

FIN 2

AUX bus 2

C3

AUX bus 3

C3

C4

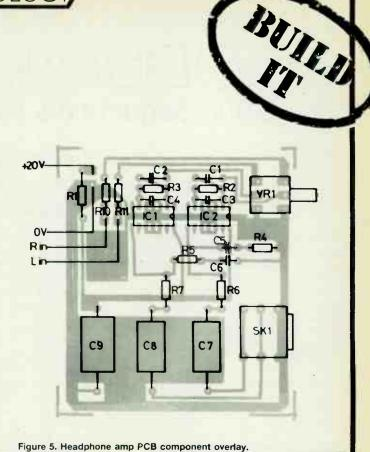
C5

C6

AVX 1004

AVX 10

TECHNOLOG TECHNOLOG ON L out R out Ca 10/4 R out Ca 22 f Ca 12 f C



high master volume settings. A far better alternative is to use the toroidal transformer specified in Figure 6, and this is available from Maplin, as indeed are all the other components. No additional screening should then be

Figure 4. Output and aux pan PCB component overlay.

necessary in the transformer department, but it does make a small further improvement if the leads to the front panel mains switch are screened, the screen being connected to the chassis at one end only.

Aux PCB

Aux

yellow

blue

YK10L 12-0-12 30VA Toroidal Iranni

Figure 6. SynthMix internal layout and construction.

To chassis

Figure 6 clearly shows the PSU wiring, and it's best to check that the power supply still provides +/- 12V when connected to the rest of the circuitry, preferably with the ICs unplugged first time round.

Testing

When all the ICs have been refitted and it's been confirmed that there are no power problems or elusive wisps of smoke, the unit may be tested with an audio signal.

Plug in two suitable power amplifiers and turn all the volumes to minimum before switching on, and don't forget to connect some speakers! There should be little or no background noise at this point, and if all is well, plug in a suitable keyboard instrument so that the level controls, EQ and pan functions can be tested. Check out each channel separately and then connect an effects pedal to auxiliary send and return 1 to verify the auxiliary functions, thus ensuring that the auxiliary level and pan controls work properly. Repeat this test for Aux 2 and 3, and if everything is working OK, test the headphone output, taking care to start off with the headphone volume set low.

At this point, the covers may be fitted and your SynthMix is then ready for use.

Pricing details for the complete SynthMix project will be announced in a forthcoming issue of E&MM. Meanwhile, a range of 19" rack-mounting cases - suitable for housing all present and future rackable projects published in both E&MM and its sister magazine, Home Studio Recording - are available direct from our Mail Order Dept at the editorial address. Top and side covers of the boxes are finished in textured black, while the front and rear panels are unpainted, allowing the user to finish the case in any suitable colour. Prices are as follows: 1U high - £9.95; 2U -£14.95; 3U - £16.95; 4U - £22.95, all including VAT and carriage. Please make cheques/ POs payable to Music Maker Publications Ltd., and allow 28 days for delivery.

PSU PCB

0 ٧

MODULAR SYNTHESIS

Using Sequencers with Modular Systems

Most synth players know all about what sequencers can do in conventional keyboard set-ups, but few are as aware of the possibilities a modular approach to sequencing can open up. Steve Howell

his month sees the continuation of the ongoing saga of how to go about sequencing with a modular synthesiser. Last month we looked at basic usage of simple digital and analogue sequencers for multi-voice, polyphonic sequencing, but the intention of this month's workshop is to explore more unusual applications, as it's here that the fun really starts. The possibilities for control are so much greater than on smaller instruments because of the access the user has to all the parameters on even the smallest of modular systems.

Programming Rests

Those of you who are equipped with modest little analogue sequencers may well have run into problems trying to program rests or gaps into your sequences. This, of course, is a fairly straightforward procedure on digital sequencers where there's a button marked 'REST' or something similar for this very purpose and there are also some analogue sequencers that allow you to switch out steps in the sequence, but this facility is the exception rather than the rule and is usually reserved for the expensive models.

Rest programming gives you much greater sequencing flexibility, especially when multitracking or, as with last month's examples, when you are using more than one monophonic sequencer for polyphony. Figure 1(a) shows a patch for rest programming with an analogue sequencer using the second CV channel to trigger the envelope generators. Whatever its make, your synthesiser will require a voltage to 'fire' the EGs, so it's best to program the CVs in Channel 2 so that some are above the required trigger level and some are below. Whenever the CV is greater than the required level there will be a note and vice versa.

Last month we saw that, despite their limited event storage, analogue sequencers score over their digital counterparts in that real-time interaction is possible with the sequence when it is running, and this is one example where this feature comes into play. By raising and lowering the CVs on Channel 2, you can drop notes in and out as you wish in an improvised manner, thus giving the impression of quite long sequences.

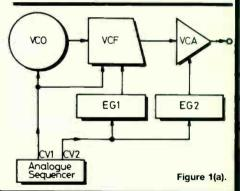
This is certainly preferable to the tedious eight-note sequences that trundle on aimlessly over the entire side of (too) many synthesiser music albums, and yet scores over the use of a microcomposer in that (a) you don't have to spend ages programming and (b) the results will be spontaneous as opposed to preprogrammed.

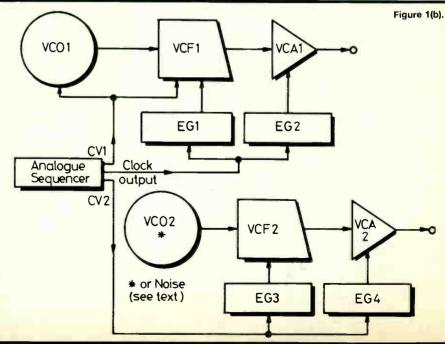
'But', I hear you cry, 'why can't I use the second CV channel to control the speed of the sequencer's voltage-controlled clock?' The answer is simple because you won't be able to sync the sequencer to anything else such as another sequencer, a click-track, drum machine, or whatever. Using the method already described, you still have access to the sequencer's Step input so that synchronisation can be easily achieved.

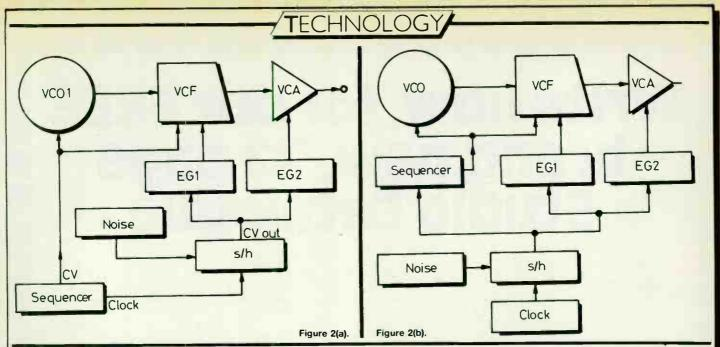
One point to bear in mind, however, is that the EG's sustain level and decay/ release times must be kept to a minimum to give short, staccato sounds, otherwise you'll hear the VCO(s) move to the next step during the release cycle whenever there is a rest programmed for that next step. This can be useful, though, as it allows you to program tied and slurred notes into your sequence if you deliberately set the EG controls fairly high and, again, these tied notes can be introduced at will by tweaking Channel 2's CV levels when the sequence is running.

This technique can also be usefully employed to trigger another synthesiser voice, as shown in Figure 1(b). Here, the main sequence is provided by Channel 1, but Channel 2 is used to trigger the second synthesiser voice at preset gaps. Once again, by fiddling with Channel 2's CV levels you can make that voice sound whenever you like. Naturally, you'll have to tune Channel 2's synth so that it's in tune with the main sequence, and this can then be used to add a variety of on- and off-beat accents to the main sequence. Alternatively, you could use a non-pitched or noise source as the basis of your sound.

(Note: Those of you who are using Moog







or Korg synthesisers will have to bear in mind that your equipment requires a trigger voltage different to that of most other synths. With Moogs, you'll have to set Channel 2's CV to give 12 volts for a rest, whilst 0 volts will trigger the EGs. Korgs, on the other hand, require a negative going pulse for a note to sound so Channel 2's CV has to be routed via an inverter.)

Sample and Hold

An extension of this technique (which has in fact been touched upon before in the article that looked at percussive sounds but which can be used just as effectively for pitched voices) is to use a sample and hold device to trigger the EGs randomly.

The patch is given in Figure 2(a) and you'll soon see that in this case the sample and hold is stepped through by the sequencer clock output. The random output is then routed to the EG trigger input so that whenever the random voltage rises above the trigger threshold level, the note will sound accordingly. Using this technique you can set up some fascinating effects in which notes suddenly appear at random, though their pitch has been pre-programmed into the sequencer.

One extension of this is to use the sample and hold to step the sequencer in a random manner (Figure 2(b)) so that, as well as the notes triggering at random, the sequenced notes also appear at random. This technique is more suited to accompanying a foundation sequence as a counterpart, and can sound particularly effective when the sequences are overdubbed and the sequencer and sample and hold are triggered by a click-track off tape. Alternatively, this patch could be used as part of a multi-voice sequencer set-up, with everything being triggered from a master clock from, say, a drum machine. Care must be taken to program notes into the randomly triggered sequence so that when notes eventually trigger, they don't clash with the main sequence. The total effect of this can be very interesting, as notes appear at random but dead on-beat. If this is multitracked a few times and then mixed down into a wide stereo image, notes will appear to 'bounce' from left to right.

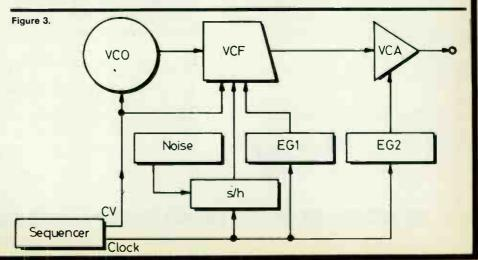
Whilst on the subject of sample and hold devices, it might be a good idea to look at another technique that makes use of these (extremely useful) pieces of equipment. They have, in fact, been covered in past episodes so I won't dwell too long on them.

Referring to Figure 3, you can see that the CV output from the S/H is routed to the CV input of the VCF. You will also see that the S/H is being stepped by the sequencer (though this could be a master clock) so that for every step of the sequencer there is a random change in voltage from the S/H. This should enable you to create a variety of melodic and rhythmic sequences in which each note has a different tonal character. With high resonance settings on the VCF the tonal change will be quite drastic, but with low resonance settings the effect will be rather more subtle and, as well as tonal change taking place, there will also be an impression of level change, thereby creating random accents. transform an otherwise simple (boring?) sequencer pattern into something considerably more interesting and, using a fast tempo, you should be able to create powerful and dynamic rhythmic structures

Feeding the white noise output of the noise generator into the audio input of the VCF should give the impression of the noise only sounding when the VCF is 'open' which will, of course, occur totally at random. In addition by routing the synthesiser into an echo unit whose echo speed is set to match the tempo of the sequencer the effect can be made more unusual still (especially when run in stereo), and by multitracking this technique, some incredibly complex polyrhythms can be set up.

There's no reason, of course, why the S/H shouldn't be routed to some other voltage-controlled device. My suggestions are the CV input of a synced VCO, the VCA, the PWM CV input of a VCO, or possibly the CV input of a voltage-controlled flanger or phase shifter, if you have these devices at your disposal. Whatever you choose to do with your Sample and Hold facility, beware. A lot of its possible uses have become terribly clichéd in recent times, so take care to avoid these as far as possible.

All this by no means concludes the possible applications of sequencers in a modular system: next month we'll be looking at some other techniques which should give you an even greater sonic vocabulary to play with.



Write now, for our FREE, brand new, 72 page Studio Catalogue

| First Fold | | |
|--|---|---|
| l hird Fold | NO STAMP NEEDED | Fourth Fold |
| | Turnkey FREEPOST Brent View Road LONDON NW9 6YP | Fold In |
| The Turnkey catalogue is packed full of products, prices and facts on all the latest in studio equipment. From plugs and tapes to 24 tracks. This latest fourth edition is the most comprehensive guide to the very best in recording. For your free copy, just simply complete this coupon, fold as shown, and post it off to us today. | Help us provide you with new product infe by completing this section; Have you ever bought from or enquired Yes No Do you own any recording equipment? No 2 Tk. 4 Tk. 8 Tk. Do you play any sort of musical instrume Yes No Have you ever attended the 'Hands on Sh Yes No Please send me further Which, one other magazine do you read? | ormation in the future, to Turnkey before? nt? now'? information |

Dual VoltageControlled LFO

An easy-to-build – yet exceptionally versatile – dual VCLFO has recently been introduced in kit form by Digisound Limited as part of their modular synth system. Charles Blakey, Pete Blakey, and Simon Bailey

his article describes a dual voltage-controlled low frequency oscillator providing a wide range of features not normally available from conventional designs. These include a frequency range in excess of 50,000:1, and typically this is greater than 150Hz down to less than one cycle every 10 minutes. The frequency of each VCLFO is adjusted using coarse and fine potentiometer controls and it may also be swept by an external control voltage. Three output waveforms are provided; triangle, sawtooth and pulse, with the latter being adjustable from almost 0 to 100% duty cycle. The output waveforms are nominally 0 to +10V at full gain, but each oscillator has a voltage-controlled amplifier in its output path to control the gain, either manually or with an external control voltage.

The design utilises a CEM 3374 Dual Voltage Controlled Oscillator and a CEM 3360 Dual Voltage Controlled Amplifier, both from Curtis Electromusic Specialities Inc. The CEM 3374 allows two modes of synchronisation. On one side, a positive edge causes the oscillator to reset and start from zero, which is valuable for a wide range of sweeping and synchronisation effects, while on side two, a positive edge causes the waveform to reverse direction, and can therefore be used to provide more complex modulating waveforms.

forms.

Circuitry

The complete circuit diagram for the Dual VCLFO is shown in Figure 1. Apart from synchronisation, both the oscillators are identical, so our discussion will be confined to VCLFO 1, derived from pins 1 to 9 of the CEM 3374 (IC2).

The 3374 contains two completely independent precision voltage-controlled oscillators. Each has an exponential control input (pins 7, 12) as well as a linear control input at pins 8 and 11. Triangle (pins 5 and 14) and sawtooth (pins 2 and 17) waveforms are simultaneously available on the chip, and the timing capacitors are connected to pins 6 and 13. In order to provide all these features on a single IC, the temperature-compensating circuitry incorporated into the CEM 3340 VCO has been omitted. The CEM 3374 does, however, contain a temperature sensor, which outputs (from pin 10) a nominal 2V5, having a temperature coefficient of +3300 parts per million per degree Centigrade. This output voltage is commonly required as a reference voltage for many digital-to-analogue converters, so using it as the reference and deriving the exponential control voltage from the same DAC results in excellent oscillator stability

DUAL VCLFO COARSE 1 COARSE f FINE f 10 10 10 GAIN GAIN SAW

The synchronisation input at pin 3 allows the output to reset to zero while the sync at pin 16 causes the waveform to reverse direction. The CEM 3374 operates with a positive supply in the range of $\pm 10V$ to $\pm 16V$ and a negative supply between $\pm 4V$ 5 and $\pm 7V$. To comply with these requirements, a $\pm 5V$ 5 supply to pin 1 is derived from the $\pm 15V$ 5 supply, using the regulator IC3.

Turning now to the main circuit, IC1 is used for the external sync inputs, which respond to a positive-going pulse from about +1V5 to +15V. The inputs are arranged so that synchronisation occurs on the positive edge of the pulse. C8/R5 (C9/R6) differentiate the output from IC1 and also provide current limiting to the sync input pins on IC2.

The exponential frequency control input at pin 7 has three inputs: an external control voltage with a nominal one-volt-per-octave scale via R19, a coarse control using RV3 and R21, and a fine adjustment using RV5 and R23. The input's polarity is such that a positive input increases frequency.

Two general points are worth noting at this stage. First, 5% tolerance resistors have been used throughout, and so accurate scaling is not available and there is likely to be some variation between two separate VCLFOs. Accurate components were not considered worthwhile in the absence of temperature compensation and in the context of most typical LFO-type applications. Secondly, the minimum specification for frequency sweep on the CEM 3374 is 50,000:1, and the design utilises this range (and more, if available) to the full. The result of the latter is that if both rotary controls are set fully clockwise (highest frequency) and a voltage is applied to the external control input, the output frequency is likely to increase, but this may be a long way from the expected onevolt-per-octave. Thus the external input should be kept within the designed frequency range of between 150Hz and 1 cycle per 10

The timing capacitor C16 (C17) in the standard design is a 100nF polycarbonate, and changing this component will alter the frequency range. A lower frequency limit (higher capacitor value) is not recommended since the total range may be reduced as a result.

The linear input (pin 8) is used to inject a reference current into the IC via R27, and for this low frequency application the current is kept at a very low level. For a typical VCO application, R27 would be 3M0 and C16 would be 1n0. Components R29, C12 and C18 are for compensation purposes.

Waveform outputs for the VCLFOs are selected by means of a switch - S1 for VCLFO 1 - and a current limiting resistor is

TECHNOLOGY

selected in relation to the output level of the waveform. The 0 to +10V sawtooth goes to S1 via R7, while the 0 to +5V triangle goes via R9. The triangle output is also used to generate a pulse waveform using the comparator IC4A. Varying the comparator's reference with RV1 allows the pulse width to be varied from about 0% to almost 100% duty cycle. The output of the comparator ramps between about +/-13V, and the negative portion is removed (or limited to about -0V6) by diode D3. The pulse then goes to S1 via R15.

The waveforms are switched to a CEM 3360 Dual Voltage Controlled Amplifier (VCA). This IC is of the current-in, current-out type and has both exponential and linear control inputs. Linear control has been chosen in this design since the user should find it easier to judge output level if this is linearly proportional to the input. The manual control input (RV7) may be bypassed, and a 0 to +10V external control voltage will adjust the gain over the full range.

A useful feature is that the CEM 3360 requires a few millivolts of control voltage, either from RV7 or externally, before the output level begins to increase. Thus the VCLFO may be left connected to a VCO or other sensitive module without fear of modulation breakthrough when the gain control is set to zero, and in fact it's this high level of performance that has resulted in the widespread use of the 3360 in synthesisers and other equipment.

Construction

The PCB component layout is shown in Figure 2, and is quite straightforward and unambiguous.

The main points to watch at this stage are the orientation of ICs, diodes, electrolytic capacitors C1 and C5 and the -5V regulator. One other point to observe is that the location for C8 and C9 have holes to accommodate other sizes of capacitors. Ensure that C8 and C9 are installed so that they bridge over the gap, ie. use the holes nearest to IC1.

This project was originally designed to be constructed on to a standard 9" by 3" rack-mounting panel for incorporation into an existing modular synthesiser system. However, the PCB would be quite suitable for inclusion in an existing synthesiser, or it could be used as a stand-alone item for use with any positive going voltage-controllable device. In the latter cases a suitable +/-15V power supply will be required.

Quite a lot of wiring is required and the connections to the potentiometers, switches and jack sockets are shown in Figure 3. The lettering and so on shown in this diagram indicate that a wire must be taken from that point to the PCB having the same identification mark – refer to Figure 2 for the latter.

The jack sockets illustrated in Figure 3 are of the type supplied by Digisound Limited. The top connecting tab is the connection made when a jack plug is inserted, while the lower connection is broken on insertion of a plug. There is also a ground tab underneath the socket, and we recommend these are connected to the 0V line so that the module can be used with equipment which may be powered separately.

Moving on to the switches, ensure that a wire link is installed between pins 2 and 4 and keep to the orientation shown. Once assembly has been completed, check the wiring carefully as well as the component placement and orientation of the PCB. You should also examine the foil side of the PCB to check for solder splashes and bridges which may be

shorting tracks together. Try to keep the underside of the PCB as clean as possible, especially around C16 and C17 since the capacitor charging and discharging currents are exceedingly low and will be affected by solder flux or any other extraneous matter. These will not affect the operation of the VCLFOs, but may well influence the lowest frequency attainable.

After careful checking (some of the parts are expensive!), the unit may be powered up and put into operation since there are no adjustments to make.

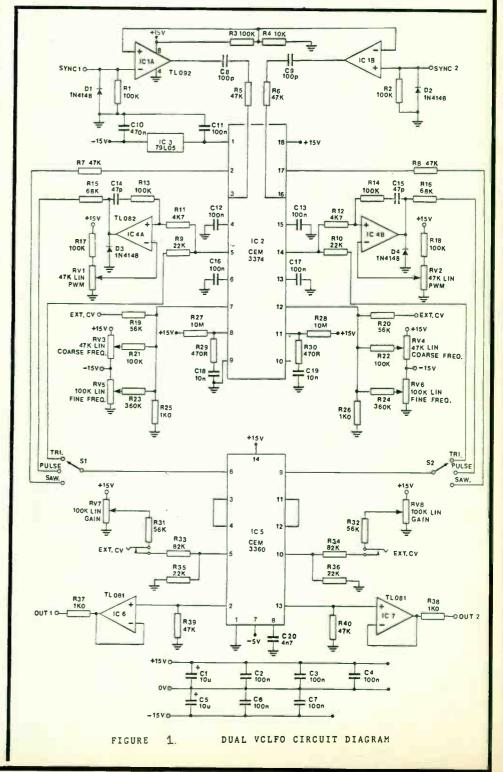
In Use

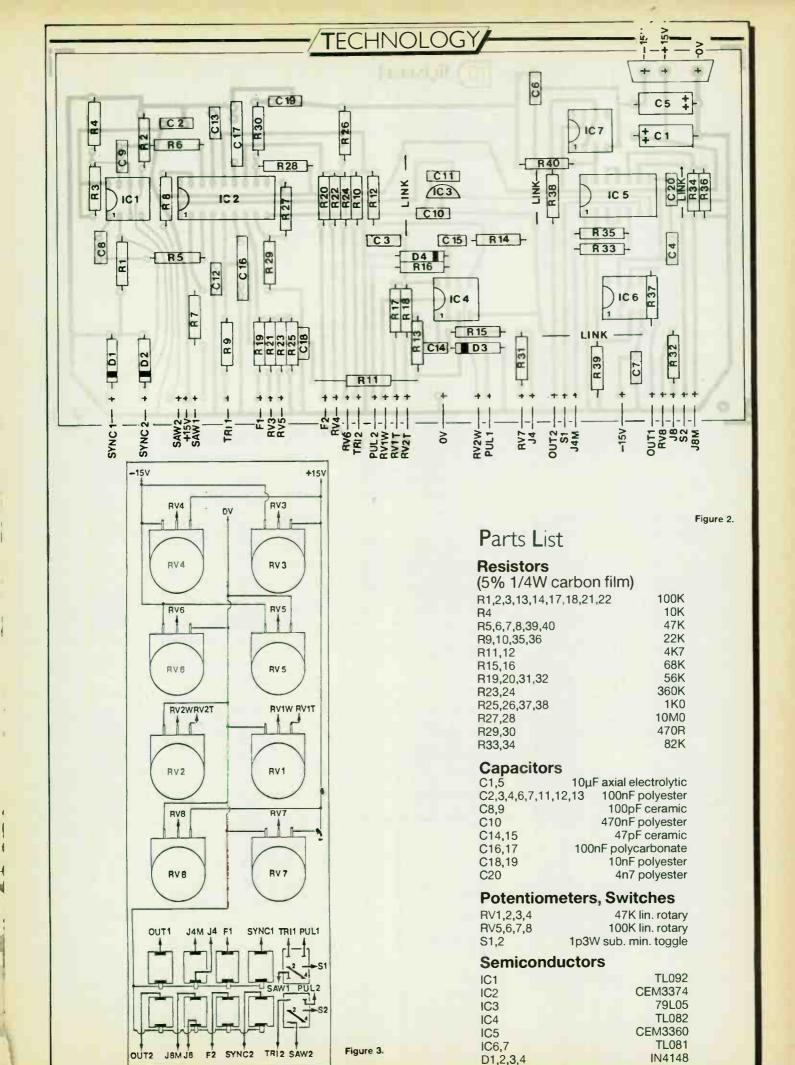
This unit is an extremely versatile design, and as such could be used to replace existing

LFOs and control many synthesiser parameters.

In particular, LFOs are commonly used for a wide variety of modulation effects, and a dual VCLFO (as described here) is particularly suitable for the recently popularised technique of FM synthesis. Finally, the addition of synchronisation techniques allows extremely complex modulating waveforms to be generated.

The Dual VCLFO is available from Digisound Limited, 14/16 Queen Street, Blackpool, Lancs FY1 1PQ, at a price of £34.50 inclusive of p&p and VAT. The kit includes all components detailed in the parts list and a PCB.





Understanding the DX7

Part six introduces the joys of sub-algorithms and explains how programming errors can lead to sounds of unexpected quality. $Jay\ Chapman$

elcome back! We can now continue our exploration of programming the DX7 by modifying existing voices. In case you didn't follow last month's extravaganza, we're in the middle of trying to set up a 'power chords' sound based on ROM 2B, program 7, otherwise known as 'SYN-CLAV 3'. Don't forget that I'm not trying to copy a guitar sound exactly but instead trying to get the gut-wrenching effect of power chords – this voice should be played *loud!*

Where were we? Well, we'd got rid of the random Amplitude Modulation effects by considering in detail the DX7's LFO control and routing. We'd also made the general envelope shape more acceptable and freed Operators 5 and 6 and the feedback loop, to give us some flexibility in modifying the voice.

First off this month, a quick note about the Keyboard Rate Scaling values which I mentioned I set to 1 rather than the SYN-CLAV 3 value of 7. Don't forget this is a parameter that applies individually to all six Operators, so you have to set it for each Operator separately.

Sub Algorithms

We now come to one of the most important points in any exploration of DX programming. Note first that the idea discussed below applies equally well to programming from scratch, but the position we are in with the 'power chord' voice is fairly typical as an example. Have a look at Figure 1 - particularly the boxed-in sections in each algorithm. You should notice that the boxed section is the same in all of the algorithms shown. The algorithm used in SYN-CLAV 3 is number 2, which is exactly the same as Algorithm 1 (shown in the figure) except that the feedback loop is around Operator 2 instead of Operator 6. The important point here is that since we're not using Operators 5 and 6 or the feedback loop (for the moment at least) the boxed subalgorithm is totally responsible for the current sound. This means that we can substitute any of the algorithms that have this sub-algorithm and get the same sound, but with a different potential for modification.

Usually, it's fairly easy to spot which algorithms have the common sub-algorithm you're currently interested in. Sometimes you need to look a little more carefully though – in this

case, for example, algorithm 13 isn't all that obvious without a second glance! I'm not suggesting this idea as the only way forward, but it is a simple and logical progression and will let you step through a lot of the possibilities without getting confused as to what you're doing.

The algorithms shown in Figure 1 are not all those containing the sub-algorithm we're interested in. See if you can spot the others from the diagrams on the DX7 front panel – there are 12 of them in all!

Before we start to explore the possibilities presented by some of these 12 different algorithms, it's worth looking a little more closely at the algorithms themselves. In Figure 1, for example, all algorithms but number 6 use our 'spare' Operators (5 and 6) in applying some modulation to part of the boxed sub-algorithm. Note that in every case, the sub-sub-algorithm (!) consisting of Operator 2 modulating Operator 1 is completely untouched. In fact, this is true for all of the 12 algorithms containing our sub-algorithm—this may well be something to do with the fact that the two Operators that are missing on the DX9 would seem to be DX7's Operators 1 and

The significance of the last paragraph is as follows. Currently we have two audible components in the dismembered SYN-CLAV 3 sound. This should be obvious because the boxed sub-algorithm, which is all that is in use at the moment, has two carrier Operators. Since all the related algorithms we're considering only apply the spare Operators 5 and 6 to the component consisting of Operators 3 and 4 (except algorithm 6 which creates a new component), we will not have tried any modifications to the other current component consisting of Operators 1 and 2.

Moving Parameters

Since the two current components of the boxed sub-algorithm differ, we should get different results from modifying the 'Operators 1 and 2' component than we would from modifying the 'Operators 3 and 4' one. 'That's all very well,' I hear you say, 'but how do I get Operators 5 and 6 to modify the 1 and 2 component without rewiring the odd Yamaha microchip or two?'

The answer is quite simple but, unfortunately, rather tedious! You exchange the two components by setting Operator 1 to Operator 3's parameters and vice versa and Operator 2 to Operator 4's parameters and vice versa. Now read that last sentence again, slowly!

Note that you can swap the envelope generator parameters by copying (using the orange STORE keypad) Operator 1's EG parameters to Operator 5 (since it's not in use), then 3's EG parameters to 1 and then 5's to 3 – you then do 2 to 5, 4 to 2, and 5 to 4. You then take two Aspirin and lie down in a darkened room!

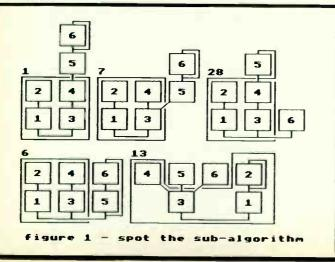
The above really isn't too difficult, if you keep your head. If you save the dismembered SYN-CLAV 3 into a spare voice slot before you start the combined waltz and tango described in the last paragraph, then it won't be so bad if you mess something up in the middle. Another possibility is to start from a VOICE INIT and set the parameters you're interested in, in this case old Operator 1 as new Operator 3, 2 as 4, and so on, from a listing of the voice parameters which you have laboriously recorded by hand (aagh!) or your computer printed out for you in about 20 seconds . . .

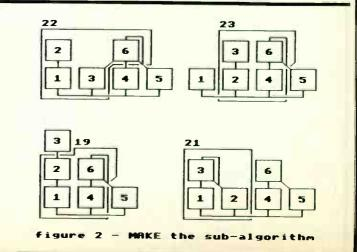
While we're talking about moving Operator parameters around, we can look at some more algorithms which we'll be able to use whilst still starting from the (effect of) the boxed sub-algorithm.

Have a look at Figure 2. The first thing you'll notice is that none of the algorithms shown have our sub-algorithm as boxed in Figure 1.

Let's take a closer look. Algorithm 22 has some three quarters of our sub-algorithm in that Operators 1, 2 and 3 are connected correctly. Operator 4 has moved over to become a carrier rather than modulating Operator 3, but if we move Operator 4's parameters across to Operator 6, the sub-algorithm (shown boxed in Figure 2) consisting of Operators 1, 2, 3 and 6 is now the equivalent of 'our' sub-algorithm, so we can add Algorithm 22 to our repertoire.

Algorithm 19 isn't quite so helpful, as two sets of Operator parameters would need to be moved, ie. 4 to 6 and 3 to 4. Algorithm 23 is even more painful since four sets need moving, and this would probably represent





TECHNOLOGY

more work than would be considered worth-while. In both of these cases, you'd need to decide which of your two original components, Operators 1 and 2 or 3 and 4, would be given the opportunity of using the feedback loop. Note that Operators 4 and 5 can each substitute for the other, and that either could have been included in the box for both of these algorithms.

Finally in this section, let's consider Algorithm 21. The boxed sub-algorithm shown in Figure 2 is obviously not equivalent to 'our' sub-algorithm, but in other circumstances it could well be. If Operators 2 and 4 had essentially the same parameters – which they don't in SYN-CLAV 3 – then they could be replaced by the single Operator, in this case 3, which frees one Operator for further use. Operator 2 in this case corresponds to Operator 3 in 'our' sub-algorithm, of course.

OK, we've now discovered a considerable number of algorithms from which we can continue programming. The point of this exercise is to discover how to make the sounds we want by logically trying all the possible sub- and sub-sub-algorithms in sufficient combinations, thereby gaining the experience we need. With time, you should find you start to know instinctively which algorithm or sub-algorithm to try in order to add a particular component to a sound.

Now, if you think all this sounds a little tedious and complicated, you're quite right. Those of you with experience of analogue synthesisers have probably already followed a similar route with different hardware. Things are perhaps more complex this time but the results, as you well know from the Yamaha supplied pre-programmed voices, are definitely worth the effort.

Power Chords

Let's get back to the voice I wanted to make and start using some of the algorithms we've discussed. As a first example, I want to add a solid bass growl under the dismembered SYN-CLAV 3 sound. This is an attempt to emulate the combined sound of power chords on a guitar, with the root note of the chord played hard on a bass guitar. The technical description of the bass sound is Baarrrooom!

Listen to the two components of the current sound in turn by toggling first Operator 1 and then Operator 2 off. The Operator 1 and 2 sub-sub-algorithm is responsible for the high end, and the 3 and 4 component for the bass end. Since I want to fatten up the bottom end and get the baarrrooom effect, my first thought was to alter the harmonic content of the 3 and 4 component (or bass end) and set up some harmonic movement.

I chose Algorithm 13, for two reasons. First because no Operator parameter copying was required – lazyness rules OK! – and secondly (and of far greater importance at this stage in the proceedings), because our two spare Operators can both be used to modulate Operator 3 directly, which allows two simple and direct modifications to the sound that are essentially independent of each other. In other words, I tried to keep the confusion factor as low as possible!

There are, of course, umpteen different ways to proceed from this point. In Figure 3 you can see all the main parameters for the six Operators, with 1 to 4 as already discussed and 5 and 6 as I set them after a couple of minutes of playing around. Tastes differ, of course, and this sound may not be to yours, but I was quite happy with it for so little effort! Before we move on, let's be sure we know exactly what's happening here.

Operators 5 and 6 have different frequency values (2.00 and 3.75) so their frequency modulation effects will be different. In particular, Operator 6 at 3.75 — whilst distantly related harmonically to the fundamental pitch of the note — is so far removed as to give a quite clangerous tone, used at the start of the note (see Operator 6's envelope parameters) to give some 'bite'. To check out the effect of Operator 6, toggle it on and off in the usual fashion, and to hear it in splendid isolation, toggle off Operators 1, 2, 4 and 5: it sounds fairly bell-like when a single note is played but pretty grotty when played as chords!

Operator 5 is used to give some harmonic movement during notes and should remind you of the 'wah' sound in the cheap synth voice discussed in an earlier article. Again, you can hear what it does by toggling it on and off, and in isolation by toggling Operators 1, 2, 4 and 6 off.

Keyboard Level Scaling

The combination effect of 5 and 6 gives the Baarrrooom effect I wanted at the bass end of the chords. However, the same effect causes the notes above middle C to be too harsh and strident, and would also have messed up the effect of the overall amplitude envelope shape, leaving the notes fading out on a high buzzing sound which I didn't find particularly appealing, though you may think otherwise!

Keyboard Level Scaling (KLS) allows us to reduce or increase the effect of an Operator's output by 'squeezing' or 'expanding' the amplitude range of its envelope generator. We can say where we want the effect of KLS

to start from in terms of its break point on the keyboard. You can see from Figure 2 that this is C3 for both of Operators 5 and 6. Both right curves are negative to compress the envelope shapes to the right of the break point and therefore reduce the effect by differing amounts, corresponding to the Depth values of 20 and 60, for Operators 5 and 6 respectively. These values were found by experimenting until enough of the modulation effect was lost from the treble notes. The choice between –LIN and –EXP is made in the same manner.

While trying to work my way toward the voice I could hear in my head (no - I'm not cracking up - I mean the Power Chords voice) I went on to try a selection of the algorithms shown in Figures 1 and 2. Sometimes by accident, a modification to a sound leads not towards the voice you're trying to find but in a totally different direction. I find this happens quite often when I'm attempting to use some sub-algorithm which I think will add a certain something to the current voice, and with a slight change of parameters something different and much better happens instead!

If this happens to you, don't be afraid to go off at a tangent and follow up the new effect to find out how it works – it may well be another useful effect to add to your FM repertoire! In the following example, I'd decided to use algorithm 6 to give an extra component to the SYN-CLAV 3 sound and I also wanted to investigate the effects possible with the feedback loop around both modulating and carrier Operator. As you will see if you compare the Operator 5 and 6 parameters from Figure 4 with the original dismembered SYN-CLAV 3 voice, hardly anything has changed except the frequency parameters.

| 5:R 2 4:R 0 3:R:OFF 1 | .75 | 171:38:41:99:99:70 :30:32:20:99:99:99 :95:16:15:30:99:85 :70:32:20:99:99:95 | 7:54: 0: C 3 -L - 5:96: 0: A -1 -L - 5: 0: 0: A -1:-L - | L: 0:20; L: 0: 0: L: 0: 0: |
|--|---|--|--|----------------------------------|
| : 1:R: : 1 : MODE/:FREQ : SYNC : COARS | .01 ; -4 :FREQ ; DET- :FINE ; UNE | 11 12 13 14 11 12 RATE : L | 3 :4 :BREAK:L :R | L: 0: 0: |
| + | LLATOR + | E. G. | :KB LEVEL S | CALING: |
| 151 0 1 9 | 70 1 1 19 1 1 26 7 1 | 50:99:75:99:50: | 50:50:50: C 3 | P O W |
| 1 1 9 | CITY + | | ++TRAN- | |
| ING + | PERATOR : | PITCH E. | LEVEL SPOSE + G. | NAME |
| 126 27 | 28 | 29 30 | 131 | 32 |

Following a tip from Dave Bristow, I tried setting the carrier (Operator 5) to an inaudible fixed frequency so that you hear Operator 6's (the modulator's) frequency via the FM sideband effect. By experimenting (not forgetting the feedback loop) I ended up with the voice detailed in Figure 4, OTTA-TMOSPH (OverTheTopAtmosphere – well . . . you can't call every voice SYN-LEAD 56). The point here is that I haven't ended up with a Power Chords sound at all! – but try the bottom two octaves of the keyboard for a superb lead synth sound which I'm much happier about than the one I was trying to find!

DX9 Owners

If you own a DX9 rather than a DX7, some of the experimentation techniques discussed will still apply, though obviously you have fewer bits and pieces to play with. For all those people out there who've been asking for some clues on how to modify DX7 voices for the DX9, you may be able to convert, or at least approximate, some DX7 voices by considering sub-algorithms in the manner discussed in this article.

I'll leave you all madly experimenting until next month . . .

Formed only a few months ago, the DX Owner's Club has gone from strength to strength in that time and now has over 300 members within its ranks. Facilities offered include a quarterly newsletter and discount prices on DX-related equipment, in conjunction with Yamaha and several other manufacturers. For further details, write to Tony Wride, DX Owner's Club, 28 Balk Top, RAF Dishforth, Thirsk, North Yorkshire.

| 10P: | | . | | | | | | |
|---|---|---|----------------------------------|--|--|--------------------------------|-------------------------------|---|
| 6 R | 0.50 1.00 1.00 | 0 : +4 : +3 : 0 : | 94:17 95:16 70:32 80: 7 | 115 40 15 30 20 99 21 30 20 99 | 99 87 99 85 99 95 99 85 | 0: 0: A 80: 0: A 0: 0: A | 0 :-L:- -1:-L:- -1:-L:- | E: 0:50; E: 0: 0: L: 0: 0: |
| !SYNC !C | REQ :FREQ OARS:FINE : OSCILLATOR | | 1 2 R | 13 14 + | 1 2 LE | 3 4 BRI ++PO: VEL | CURV | EIDEPTH: |
| +- 17 1 | 8 ; 19 | 20 | <u>-</u> 21 | E. | 22 | 23 | LEVEL S | 25 |
| ++ :0P: | • | · | | | | | | -+ |
| ++ | + -+ | | -+ | - | ++- | -++ | + | · |
| 6 0 5 0 4 1 3 1 | 99 96 99 | | 0:99 | 75 99 | 50 50 | 50:50 | C 3 | O T T |
| : 6: 0 : 5: 0 : 4: 1 : 3: 1 : 2: 1 : 1: 1 | 99 96 99 99 99 | 0 7 2 5 2 2 2 1 2 1 2 1 2 1 2 1 2 1 2 1 2 1 2 1 2 1 2 1 2 1 2 1 2 2 | 0 99 | | | 3 4 | : : :KEY | T T A T T T T T T T T T T T T T T T T T |
| : 6: 0 : 5: 0 : 4: 1 : 3: 1 : 2: 1 : 1: 1 : KEYB. | 99 96 99 99 | 0 7 2 5 2 2 2 1 1 1 1 1 1 1 | 2 | 3 4 NTE | 1 12 | | KEY +TRAN- SPOSE | T |

POWERTRAN APPROVED SERVICE AND KIT ASSEMBLY

Economical work by Professionals.

Specialists in Commercial Electronic Design, Assembly and Test for the Hi-Fi and Music Industry.

FOR REPAIRS ETC
PLEASE CONTACT:
COLIN MAXTED

01-646 5686 CIRCOLEC

TAMWORTH MANOR
302-310 COMMONSIDE EAST
MITCHAM, SURREY
Telephone: 01-646 5686

COURTNEY and WALKER LTD OF SOUTHSEA HANTS



SMASH SALE

| FENDER | YAMAHA | | |
|-----------------------|-------------------|------------------------|----------|
| Sidekick 10L | 82 00 DY7 | | POA |
| Sidekick 20L£ | | | |
| Sidekick 30L £ | | | |
| Sidekick 30B £ | | /synth | 00 00 |
| Sidekick 50B | | troller | F22 00 |
| Stage led 100w | 27.00 | doller | |
| Yale reverb 50w | 20.00 | | |
| Bullet d/luxe w/case£ | 62.00 CASIO | | |
| Telecasters w/case | 20.00 | | |
| Jazz bass w/case | 00 00 MIUI | | |
| P/bass w/case | 65 00 U.I.310 | | |
| | M.1.200 | | |
| | | | |
| 4BI4 B400=0 | | | |
| ARIA BASSES | | | |
| 0.0 50 | | | |
| S.B. Elite | 10.00 V.L. Ione | | |
| SBR 60. £2 | 99.00 C.I. 101 | | |
| Cardinal DLX | 88.00 C.1.202 | | £159.00 |
| | | | |
| IBANEZ basses | , | ALL SORTED ITEMS | |
| IDAIVEZ Dasses | Kora C A C | 20 km shand | 0405.00 |
| R.S. 125£1 | 26 00 Kora Piana | 20 keyboardstrings 80S | £485.00 |
| R.S. 315£1 | | eyboard | 2099.00 |
| R.B. 920 | | eyboard | C240.00 |
| K.B. 720 £1 | | lockinghird | C450.00 |
| H.D. 1000 effect | 99.00 B.C. Rich - | lockingbird Bitch | C150.00 |
| | 5.0. AICH = | DIGIT | £ 150.00 |
| | | | |
| | | | - |
| | | | |

ALL CREDIT CARDS AND MAIL ORDER SYSTEM OPERATIVE 82-86 ELM GROVE, SOUTHSEA, HANTS TEL. (0705) 822036

You can make it if you try





DIGITAL DELAY LINE

Digital quality at an Analogue price! With this unit you can have Phasing, Flanging, ADT, Chorus, Echo and Vibrato at the touch of a button. In a steel cabinet suitable for 19" rack mounting.

Complete kit (400ms delay)

£179.00 + VAT

Parts for Extra 400ms delay (up to 3 can be added)

£19.50 + VAT

TRANSCENDENT 2000

This professional quality, single board 3-octave synth is transposable 2 octaves up or down giving an effective 7-octave range. There is portemento, pitch bending, VCO with shape and pitch modulation, VCF with high and low pass outputs and separate dynamic sweep control; noise generator and an ADSR envelope generator.

Complete kit

£150.00 + VAT



MPA 200 100W MIXER/AMPLIFIER

A rugged mixer amp designed for adaptability, stability and easy assembly. The MPA 200 has four inputs (sensitivities can be easily changed), 3 separate tone controls and a master volume control. Steel cabinet to suit 19" rack systems.

Complete Kit

£79.50 + VAT

CHROMATHEQUE 5000 5 CHANNEL LIGHTING EFFECTS SYSTEM

Versatility is the key aspect of the Chromatheque. Musical input can perform switching or modulation of the light output. 5 banks of lamps of up to 500w each can be controlled in either analogue or digital mode. Variable light level controls provide a scope for "mood" lighting. The kit's single-board concept makes for straightforward assembly.

Complete kit

£79.50 + VAT

SP2 200 2 CHANNEL **100 WATT AMPLIFIER**

An ingeniously designed power amp. The SP2 200 can deliver over 100w rms into 8 ohms on each channel. Separate volume controls and a sensitivity of 0.775 mV (0dBm) make this unit suitable for virtually all pre amps or mixers. Construction is very simple, with minimal wiring and the steel cabinet is suitable for 19" rack mounting.

Complete Kit

£99.50 + VAT

This is just a selection from our range of products. All kits are complete down to the last nut and bolt and are supplied with an easy-to-follow assembly handbook. Write or phone for our latest catalogue, stating which products particularly interest you

Powertran Cybernetics Ltd, Portway Industrial Estate, Andover, Hants, SP10 3EM Access/Visa cardholders may order by telephone to avoid delays. 0264 64455

Prices apply to UK only, are exclusive of VAT and are correct at time of going to press. Overseas customers - please contact our Export Department for the name


and address of your local dealer. Allow 21 days for delivery. Offers subject to availability

SPECIAL ANNOUNCEMENT We now have an arrangement with Music Maker Publications and will in the future provide complete kits of projects that appear in Electronics & Music Maker and it's sister Publications Home Studio Recording and Guitarist. Watch out for the ads in all three mags.

cybernetics Ita.

Powertran Cybernetics Ltd,





Readers send in details of their own synth patches and how to play them...

ast month's hint to send patches for as yet unfeatured synths has prompted sufficient readers for us to produce the feature with no patch for the Yamaha DX7, which certainly makes a change. Patches for every type of synth are always welcome, so send your favourite sound settings (preferably on an owner's manual patch chart including a blank one for artwork purposes, plus a brief description) to: *Patchwork*, E&MM, Alexander House, 1 Milton Road, Cambridge, CB4 1UY.

JEN SX1000

'Solara'

Tim Xenon Norwich

Perhaps the cheapest monophonic on the market, the SX1000 Synthetone possesses just one VCO but is nevertheless capable of providing some surprisingly useful sounds, aided and abetted by two envelope shapers.

Just one of five patches submitted by Tim, Solara is a bright, organ-like sound that particularly impressed us, though we liked it even better when the LFO amount was reduced from 7 to 3, and the VCA release time increased from 2 to 4.

| 4 1 | | | • ; | | | | ١ |
|-----|----|---|-----|---|---|-------------|---|
| | • | | | • | | SN ,000 | A |
| 118 | 11 | | | | H | 111 | |
| Ш | Ц | Ш | Ш | | 1 | IIII | A |
| | | | | | | | À |
| | | | | | | | |

| VCO | |
|-----------------|----------|
| Tune | 0 |
| Octave | 4 |
| Vibrato | 2 |
| Waveform | Square |
| | or Pulse |
| Pulse Width | 50 |
| Pulse Width Mod | 5.5 |
| Level | 10 |
| Glide | 0 |

| LFO Speed Noise | 8 | Decay Sustain Release | 2 7 4 |
|-----------------------|-----|-----------------------------|-------|
| Noise | Off | Holoado | , |
| VCF | | VCA | |
| Frequency | 5 | Output Volume | 4 |
| Resonance | 2 | Attack | 1 |
| LFO | 7 | Decay | 4 |
| Envelope Level | 9 | Sustain | 8 |
| Attack | 1 | Release | 2 |

KORG POLYSIX

'Synth Choir'

A Horrell Bristol

An impressive and mellow choir patch has been manipulated on the Polysix by A Horrell, and should prove useful for atmospheric background chords. The bass end can be cleaned up by reducing the Resonance setting to 5, and a perhaps more realistic vocal envelope implemented by reducing the sustain from 10 to 5. This allows the sound to 'settle' in much the same way a voice does when it latches on to the exact pitch after an initial slight wavering (here represented by the Attack and Decay slope). Human vocalists rarely hit perfect pitch first time!



Cut Off and Release settings are best tweaked to taste, and bear in mind the potential for adding some subtle vibrato or tremolo effects as the sound fades for additional authenticity.

| TUNE | OCTIME NAMESTORY PAR SPEED SUB ORC | CUTOFF RESONANCE BS SITTEMENTY ISSUE TRACK | WOOK VCA |
|------|---|--|----------|
| BEND | O 6 0 0 0 0 0 0 0 0 0 0 0 0 0 0 0 0 0 0 | 6 6 10 7 ATTACK DECAY EG SUSTAM PELLARE | E 7 |

YAMAHA CS30

'Rhythm Sequins'

Ann Carroll Dublin

Yamaha's versatile (but sadly no longer produced) CS30 has been cleverly set in this patch to provide what can only be described as an 'auto rhythm section'. The built-in eight-step analogue sequencer is utilised to control the accents of a simple pulsing rhythm rather than to provide a melody.

Ann suggests setting the controls as shown and then fine-tuning the sound, beginning with the Noise (ie. turn all volume controls down except for the Master, Noise, and VCA1). Start the Sequencer and rotate the eight controls, beginning, if you like, with Step 1 only. Note that at about 2 the sound should resemble a bass drum 'thud', and at 4,

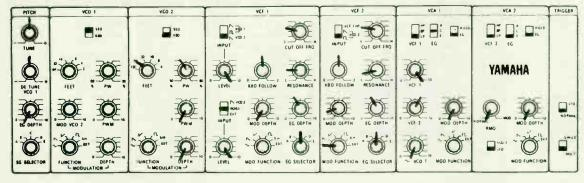
more of a snare shot. Practically no sound is produced with the control turned fully anticlockwise, which may prove useful for programming rests. At this stage, check VCF1 for optimum settings. The sequencer pitch controls can then be manipulated to provide simple rhythm patterns: basic one-bar pattern in 4/4 would be 2/0/4/0/2/0/4/0/.

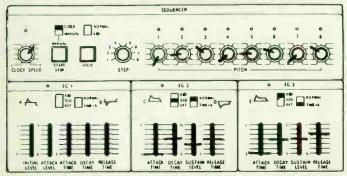
Once the rhythm is set, add VCO2 at VCF1. Notice that VCO2 is made to pulse by the sequencer, and that the higher the sequencer control is set, the more accent the pulse is given.

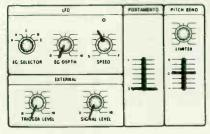
Remember that the sequencer can be programmed to act as a half bar (two


sequences per bar), one bar, or two bars (one beat per sequencer pitch control). Thinking of it in those terms should help if you want to link the synth to an external drum machine or sequencer. However, you should also remember that although the noise will be affected by the control being set at 0, VCO2 will still be triggered and the Clock Speed will need to be adjusted accordingly when the sequencer is set to be anything other than 'one bar'.

The pitch of the rhythm pattern (VCO2) is triggered from the keyboard. VCO2 is set to 'fade' slowly by EG3, and its envelope is accented by the sequencer at VCF2.









MEMORYMOOG


'Human Chorus'

Ghiozzi Maurizio Italy

Another newcomer to *Patchwork*, the MemoryMoog is considered the grand master of Moogs. Ghiozzi's patch is programmed to reproduce a human chorus, and he adds that it's necessary to keep the Octave key in the -I position, and to play from C2 to F5 on the keyboard.

Not having a MemoryMoog lurking in the depths of our studio (hint hint, Moog people!), we'll have to let the patch speak (sic) for itself...





PEDALS BY POST WASHBURN

£40

Distortion II...

Micro Flanger

ROLAND SEQUENCERS MXQ100 - MSQ700 JSQ100 Phone for current stock position

War said

| KEYBOARD | S |
|-------------------|---|
| ROLAND SYNTHESIZE | S |

| CHOI 43 HIGHO/Stered | 2.40 | |
|----------------------------------|-----------|--------------------------------------|
| Delay/Echo | £80 | BOSS PEDALS |
| Phaser | £36 | All in Stock |
| Compressor | £36 | ALL PEDALS POST FREE |
| GUITA | R ACC | ESSORIES |
| Bowen Handle trem units - gold | or chrome | £25 |
| | | £185 |
| | | Fender, Large section of replacement |
| hardware by Schecter, E.S.P. ar | | |
| | | ts, Resprays, B-Benders, New Necks, |
| Bodies etc. or just a set up. We | | |
| | | Boss Chromatic TU12 £37 |

| Juno 6 | £499 |
|-------------------|-------|
| Juno 60 | £599 |
| Juno 106 | |
| Jupiter 6 | £1199 |
| JX3P | £695 |
| PG200 programmer | £153 |
| CASIO KEYBOARDS | |
| CT310S | £199 |
| CT202 | £195 |
| A510 Amplifier | £195 |
| YAMAHA KEYBOARDS | |
| DX7 DX9 PF10 PF15 | |

Most in stock

| *SPE | CIAL OFFER* |
|------|-------------|
| Korg | Trident II |
| Ì | £1150 |

| | ROLAND PIANOS | S |
|-----------|---|------|
| HP30 | | £224 |
| HP60 | | £349 |
| HP70 | | £437 |
| | KORG SYNTHESIZE | ERS |
| Poly 800. | *************************************** | £499 |
| Polysix | *************************************** | £699 |
| Poly 61 | | £599 |
| | | |

| Bowen Handle trem units – q | old or chrome | | £25 |
|--------------------------------|--------------------|----------------------|------------------|
| Kahler trem units - gold or bl | ack chrome | | £185 |
| Pick-ups by Seymour Dunc | an, E.S.P. and Fe | nder. Large section | n of replacement |
| hardware by Schecter, E.S.F | . and Fender - alv | vays in stock. | |
| Our Customising Service i | ncludes: Refrets, | Resprays, B-Bend | ers, New Necks, |
| Bodies etc. or just a set up. | We don't try to be | the fastest - just t | he best. |
| Korg Guitar/Bass tuner GT60 | X £29 Bo | ss Chromatic TU12. | £37 |
| | | | |

| | 7011111EO |
|----------------------------|-------------------|
| Boss DR110 Graphic £110 | Roland CR8000£319 |
| Roland TR606 Drumatix £169 | Roland TR808£499 |
| Cora KR55B | Roland TR909 SPOA |

| Tokai Guitars from | £199 |
|--------------------------|------|
| Aria SB Elite I | £391 |
| Aria YS500 | £299 |
| Aria TA 30 | £199 |
| Gibson Melody Maker | £375 |
| Gibson 345 S/H | |
| Rickenbacker ¾ | £395 |
| Washburn Monterey | £299 |
| Washburn Monterey Custom | £399 |
| Washburn Tanglewood | |
| Washburn Woodstock | |
| F | |

Flanger...

Stack-in-a-box ...

6 band Graphic Eq

| Squier Guitars from | £199 |
|-----------------------|------|
| Fender USA Teles | £295 |
| Fender P.Bass Special | £395 |
| Westone Rainbow II | £265 |
| Westone Session II | £305 |
| Weston Concorde I | 99 |
| | _ |

MXR

Micro Chorus......£35

NOW IN STOCK ROLAND GUITAR SYNTH G.R.700 PLUS G.707 CONTROLLER

Fender California Series + Lowden Electro Acoustics Always in Stock

| | LIIGOOIOI | |
|-------|---|--|
| | PERCUSSION | |
| £395 | Natal Congas£299 | |
| £395 | Natal Bongoes £95 | |
| £345 | MIRAGE PERCUSSION | |
| £375 | Roto toms 6"+8"+10"+std£99 | |
| £175 | Timbales std £79 pro £125 | |
| £599 | | |
| £1083 | | |
| | | |
| £775 | | |
| £395 | | |
| | | |
| | £395 £395 £345 £375 £175 £599 £1083 £349 £349 | £395 Natal Congas £299 £395 Natal Bongoes £95 £345 MIRAGE PERCUSSION £375 Roto toms 6"+8"+10"+std £99 £175 Timbales std £79 pro £125 £599 Bongoes std £26 pro £49 £1083 Congas std £199 pro £219 £349 Skulls set of 5 £95 £775 Concert Toms 8"+10" £54 |

Loads of small percussion, Tambs, Guiros, Cabasas etc. etc.

AMPLIFICATION

| PEAVEY | | ROLAND |
|------------------------------|----------|-----------------------------------|
| Studio Pro 40wt | £167 | Cube 20 |
| Bandit 65wt | £228 | Cube 60 |
| Special 130wt | £282 | Cube 60 Chorus |
| Renown 160wt | £342 | Cube 60 Bass |
| Backstage 20wt | £122 | Cube 60 Keyboard |
| Classic VTX65wt | £358 | Spirit 25 |
| TNT 130wt Bass Combo | £256 | Spirit 50 |
| TKO 65wt Bass Combo | £204 | Spirit 50 Bass |
| Bass Combo 210/300wt | £417 | JC50 |
| CARLSBRO | | JC120 |
| New 6ch Marlin P.A | £249 | MARSHALL |
| Cobra 90 Keyboard Combo | £230 | 12wt Guitar Combo |
| Cobra 90 P.A. Head | £169 | 12wt Bass Combo |
| Cobra 90 Bass Head | £119 | 12wt Keyboard Combo |
| Cobra 90 Bass Combo | £199 | 30wt Bass Combo |
| Cobra 90 Lead Combo | £199 | 150/200wt Bass Combo |
| Hornet 45 Lead Combo | £151 | 100wt + 4 × 12 Bass Stack |
| Hornet 45 Bass Combo | £141 | 100wt 2ch + rev. Valve Head |
| Hornet 45 Keyboard Combo | £169 | 50wt Valve 2 × 12 Combo |
| Stringray 150 Bass Combo | £299 | 50wt Valve 1 × 12 split Ch. + rev |
| Pair 2 × 12 + horn P.A. Cabs | £285 | 100wt Valve 2 × 12 split Ch + rev |
| | | 75wt 1×12+rev |
| Wide range of P.A. | Amps and | d Speakers always available |
| | | |

4612 Cabaret Series.

| HULAND | |
|-----------------------------------|--------|
| Cube 20 | .£111 |
| Cube 60 | . £169 |
| Cube 60 Chorus | £186 |
| Cube 60 Bass | £194 |
| Cube 60 Keyboard | £210 |
| Spirit 25 | £124 |
| Spirit 50 | £169 |
| Spirit 50 Bass | £179 |
| JC50 | £224 |
| JC120 | £420 |
| MARSHALL | |
| 12wt Guitar Combo | £74 |
| 12wt Bass Combo | £82 |
| 12wt Keyboard Combo | £82 |
| 30wt Bass Combo | £146 |
| 150/200wt Bass Combo | £383 |
| 100wt + 4 × 12 Bass Stack | . £513 |
| 100wt 2ch + rev. Valve Head | £392 |
| 50wt Valve 2 × 12 Combo | £327 |
| 50wt Valve 1 × 12 split Ch. + rev | . £328 |
| 100wt Valve 2 × 12 split Ch + rev | £398 |
| | |

JBL Main Dealers ... £428 Plus all JBL Components supplied to order

Amdek Percussion Synth Kits ONLY £29.00 Mail order post free

Reduced from £70.00

Simmons Drums in Stock£2156 SDS8..... SDS7..... Full range of Zildjian Cymbals now in stock

MICROPHONES

Large range in stock from Audio Technica, Shure, and Teac Now Main Agents for Sennheiser

STAGE AND STUDIO MIXERS

| The new Dynamix range n | ow in stock - ti | ne best value for money mixe | rs available | | |
|---|------------------|------------------------------|--------------|--|--|
| Dynamix 6 into 2 | £172 | Dynamix 16 into 2 | £368 | | |
| Dynamix 12 into 2 | £258 | Dynamix 16 into 8 into 2 | £1033 | | |
| Ross Kayboard Mivers - full range always in stock | | | | | |

ECHOS + REVERBS

| Roland SDE1000In | Stock |
|------------------------|-------|
| Roland DM300 Analogue | £191 |
| Roland RX100 Reverb | £108 |
| Roland SDE2000 Digital | £339 |

| Roland SDE3000In | Stock |
|----------------------------|-------|
| Boss DMZ Analogue Pedal | |
| £115 down to £69 | |
| Boss DE200 Digital | £295 |
| Washburn including the new | |

Plus pedal echos by Boss + Washburn includi Boss DD2 Digital Pedal.....£150

PERSONAL GUITAR AMPS

MI632

Ideal for studio work, rehearsals etc. Roland Playbus inc RHIIM H/set.... £131 Arion Hot Watt Rockman X100......£235 Rockman Boss... £235

P.A. Systems 150 wts to 400 wts lots to choose from, prices start from£17.25 Also available: Keyboards, Home Recording Equipment, Drums, Simmons, Backline etc Send SAE for latest Price List



213-215 Kilburn High Road, London NW6. Tel: 01-6243900 48 High Street, Chatham, Kent. Tel: Medway 44068

E&MM



TEL.

01-680-1042 01-681-0328

TELEX 266332 MOROUK G



68-70 LONDON RD., WEST CROYDON, SURREY



the advanced electrics.



ONE OF THE HOTTEST GUITAR LINES, ALL AT ROCKBOTTOM.

KPR77



YAMAHA KX-5 SHOULDER-WORN REMOTE MIDI KEYBOARD

37-note keyboard - Fully touch sensitive 32 sounds can be accessed at any one time

IN STOCK NOW



BF-2 FLANGER -2 FLANGER -3 CHORUS (STEREO) 6-2 COMPRESSOR 6-1 DISTORTION 0-1 SUPER DISTORTION 1-7 GRAPHIC £42 6 260.29 GE-7 GRAPHIC
GE-10 GRAPHIC
PHIRPHASER
TWI TOUCH WAH
DM-2 DELAY
OC-2 OCTAVER
VB-27 VIBRATO
HC-2 HAND CLAPPER
PC-2 PERC-SYNTH
TIL-12H GE-10 GRAPHIC 284 67
PHIRPHASER 260.29
TWI TOUCH WAH 250 12
DM-2 DELAY 277.91
CC-2 OCTAVER 244.39
VB-2 VIBRATO 53.52
HC-2 HAND CLAPPER 246.74
PC-2 PERC-SYNTH 246.74
TU-12H 537.25
CE-2 CHORUS 662 32
HM-2 HEAVY METAL 537 26
DR-110 DR RHYTHM 291 45
MAIL ORDER ADD \$1 P&P £84 6

KORG SPECIAL OFFER £220

Roland JUPITER 6 POLYSYNTH "SPECIAL OFFER

THE LARGEST KEYBOARD STORE IN THE SOUTH

GR700 MIDI GUITAR SYNTH IN STOCK NOW

Rockbottom is an authorised GR pick-up installation centre



STANDARD, VINTAGE AND SQUIER SERIES. ALL AVAILABLE AT SENSIBLE PRICES!

OVER 300 AMPLIFIERS ON DISPLAY



CASIO,

COMPLETE **RANGE ALWAYS** IN STOCK - RING FOR BEST PRICE TODAY





OVER 450 GUITARS ON SHOW washburn

TRY A BANTAM!

SESSION

SESSIONETTE 75 COMBO

THE AMP DESIGNED BY YOU! - TRY ONE



QUALITY AND **VALUE GUITARS** TRY ONE AND YOU'LL BUY ONE

CARLSBRO

WE ARE

THE SOLE LONDON AGENTS FOR THE VIGIER PROGRAMMABLE **GUITARS**

PHONE NOW FOR QUOTES

YAMAHA

GUITARS, AMPLIFIERS, DRUMS AND KEY-BOARDS-INCLUDING THE INCREDIBLE DX9 AND DX7. ALL AT

ROCKBOTTOM.



750N5U1IV

3CUits ind

ALL AT ROCKBOTTOM NOW

COMMODORE 64 COMPUTER £199.00

NEW!
DRUMTRAKS DIGITAL
DRUM MACHINE - SIX-TRAK SYNTH
AND MODEL 64 MIDI SEQUENCER.

TODAY

DRUM HARDWARE AND DRUM KITS ALL AVAILABLE AT THE NEW ROCKBOTTOM MEGA MUSIC STORE

Marshall

MAIN AGENTS

INSTANT CREDIT **UP TO** £1.000 SUBJECT TO

THE ONLY AND SERIOUS CHOICE IN CYMBALS:-

ROCKBOTTOM!

ELECTRIC DRUMS IN STOCK - RING FOR DETAILS NOW

Check our 'Melody Maker' ad each wee for new offers.

ALL ABOVE ITEMS FULLY GUARANTEED ORDER BY TELEPHONE!!









Quote Your Credit Card Number For Immediate Despatch

Rumblings

The latest news, rumour and scandal in the field of computer music.

David Ellis

Expanding Universes

As part of their grand plan to conquer the musical sensibilities of civilisations across the Galaxy, Syntauri Corporation are now planning a 500Gigabyte RAM card for the Apple IIz.

Syntauri's current advertising campaign, appearing twice-nightly on all 90 independent satellite stations across the USA and Europe, centres around the construction of a computer-holographic representation of a pair of musical staves that stretches from their home base, Syntauri City in Southern California, to their light years-distant namesake, the star system alpha Centauri. They further say that they've given up trying to communicate with dolphins since the latter started asking for royalties on their perform-

Seriously, though, those Syntaurian folks have now released (admittedly more than a year late) their Meta-Expander add-on for the Metatrak software. For just \$200, you get software which bankselects notes out of a Synetix RAM card for consumption by Metatrak. The Synetix card (which they describe as a 'flashcard' presumably because it flashes big bytes at you as fast as you can blink) costs extra - \$295 for a 144K card (storing 10,000 notes) and \$495 for a 288K card (storing 21,000).

But God help you if you make a cockup on the 10,000th note. The problem is that Metatrak's booboo-tracing abilities go no further than a simplistic fastforwards emulation of a tape recorder. Shame those guys at Syntauri haven't heard of autolocators. .

Mind you, I can't help thinking that the real answer to mass note storage and playback is to spool the notes as and when they're needed from a floppy disk. After all, you wouldn't really buy a 288K RAM card for your word processor simply to be able to store a 21,000 page document. . . Oh well, some might, I suppose.

For more info, contact Syntauri at 1670 South Amphlett Blvd, Suite 116, San Mateo, CA 94402, USA (8 415-574-3335), or Computer Music Studios, 62 Blenheim Crescent, London W11 (201-

221-0192).

Sequential Sequel

Well, there's good news and there's bad news on the SCI front.

The good news is that the company have released their 910 expansion software for the Model 64 sequencer. The main additions to its repertoire of functions are the means for programming the Six-Trak polysynth from the micro, with the computer's screen display showing all 35 control parameters at once, and what SCI call the 'Super-Patch Mode', which allows the Six-Trak's keyboard to be split into three sections.

The bad news is that the Model 64 is undergoing a change of heart. As you'll recall, the Model 64's saving grace is that software is resident in ROM, so there's no loading-up delay. The move that's being mooted is to whip out the ROM from the cartridge, and then sell the Model 64 as a dumb unit with software on disk. This way, updating software is obviously much easier than if you're



adding on to the already pre-existing ROM software (as with 910). But against that, there's the not insignificant matter of the amazingly tedious Commodore disk drive slowing down creative proceedings, and the likelihood that the price of the Model 64 will go up, ie. a combination of marginally less for the dumb interface and rather more for the software.

Yet another case of swings and roundabouts. . .

Music and MOEP

The Capital Region Information Centre (CRIC), part of the Microelectronics Education Program, tell us that they're putting together a booklet aimed at music teachers and students entitled Microcomputers and Music Education. The aim is to introduce the subject in a general way and also to provide a list of the useful software and hardware currently

All that entails a good deal of searching around, so the booklet's author, Nick

Pickett, would welcome details from any reader about any item of software or hardware that connects micros and music in a potentially useful way.

Missives should be sent to the aforesaid at the Music Department, Middlesex Polytechnic, Trent Park, Cockfosters,

Musi Calc

Another variation on the VisiCalc theme, perhaps? Well, actually this program from the aptly named Waveform Inc. has absolutely no connection with that progenitor of clones. In fact, MusiCalc is a program for the Commodore 64 that comes nearer than most to making the SID chip earn its keep. A nicely interactive display gives the user slide controls over such synthetic essentials as ADSR envelopes, transposition, pulse wave width and level, filtering, and LFO modulation. On the music entry side, the program is basically a three-channel real-time sequencer with a sort of two-dimensional matrix display to show the notes unfolding on playback.

To complicate matters, however, there are a number of different bits to the software. The starting point is the Musi-Calc 1 Synthesiser and Sequencer, which basically does what the above paragraph suggests, once you've parted with \$74.95. Like another Californian company who believe in the modular software approach, Waveform are fond of their hyperbole. I'd take their promise of 'a synthesiser controlled by one of the most sophisticated step sequencers ever devised' with a generous helping of hypertensionpromoting sodium chloride.

Anyhow, MusiCalc 2 ScoreWriter (\$29.95) adds on the ability to 'turn your improvisations into sheet music automatically'; MusiCalc 3 Keyboard Maker (\$24.95) enables you to 'create your own custom keyboards' (I'm pretty sure that means from the QWERTY keyboard but with different tunings); MusiCalc Template 1 and 2 (\$24.95 each) provide African/Latin Rhythms and New Wave/ Rock scores and patches; and Colortone Keyboard and MusiCalc 4 (\$199.95) add a real keyboard to the system.

So, if you want to find out whether MusiCalc 1 is the 'awesome musical device' that the advertising copy proclaims, you've the option of sending for a \$5 demo disk or cassette (of the digital rather than audio variety, for which you'll obviously need a Commodore 64) from Waveform Inc. at 1912 Bonita Way, Berkeley, CA 94704, USA (2 415-841-

OMDAC UPDATE

Some Spectrum software – and a couple of hardware modifications – for E&MM's DAC computer peripheral, with more to come next month. *Jim*

Grant



n E&MM June '83 we published a computer peripheral project, the OMDAC. To recap, this was a general arrangement consisting of an ADC, an eight-way multiplexed DAC, eight output drivers suitable for synth triggers and four digital In/Out channels for clocks, switches and so on.

In addition to the constructional project several demonstration programs for the Acorn Atom were listed. The Atom is now an obsolete machine, almost entirely overshadowed by the BBC and Electron. Fortunately, the OMDAC is completely compatible with the Sinclair Spectrum, but unfortunately the original article did not include any Spectrum programs. To correct this omission, and to encourage reader response, we have written a useful 'Patch Change' program for the Spectrum.

Although the program is shown in two parts, the machine code and BASIC, the BASIC listing contains the machine code in the DATA statements at the beginning of the program. Since the BASIC program is highly modular, with each subroutine performing a distinct task, it is straightforward to trace program execution for different commands.

There are four commands displayed at the bottom of the screen, and these are shown in Table 1. Pressing 'C' on the keyboard causes the displayed command to flash, and the Spectrum next expects a number between 1 and 8 inclusive. When a valid number is supplied, the program immediately opens a link between the ADC and the selected control voltage channel. The current conversion is rounded and scaled to give a maximum of 63, and if the DAC is correctly calibrated will result in a voltage range of five octaves and one tone in semitone steps. When a different channel is selected, the last conversion is stored and continually output as a voltage through the old channel.

So far, the program does much the same as the Atom version: however, there are extra features. Pressing 'P' causes the command Panel to flash, and the Spectrum again expects a number between 1 and 8 inclusive. If you imagine each screen of eight channels as a patch (CH-1 to VCO-1 freq, CH-2 to VCO-2

freq, CH-3 to VCF ref, say) then selecting different Panels allows up to eight patches to be resident in the Spectrum.

To demonstrate this, BREAK the program and GO TO TEST (line 1510). The Channels will be filled with artificial data generated by the program: CH-1 to CH-8 of Panel 1 will be 0 to 7 respectively, while CH-1 to CH-8 of Panel 2 will be 8 to 15, and so on.

When 'S' (SAVE) or 'L' (LOAD) is pressed, the selected command will flash and the Spectrum will wait until the key is pressed again. If it is, a prompt appears for a filename and the eight Panels with Channel data are Saved or Loaded as bytes in the usual Spectrum way. If the same key is not pressed again, the command is aborted.

Assembler Program

The second program is an assembler listing of the machine code held in the DATA statements, lines 170-260. This short but very important program takes care of the Channel multiplexing, and can be included as an I/O subroutine in many OMDAC programs. Each time it's called by a RANDOMIZE USER 32344 statement, it fetches consecutive values from a table held in RAM (whose base address is 32256) and outputs them *via* the DAC to their corresponding channels.

The routine is best called fairly often to refresh the output sample and holds and prevent them from drifting. An outside limit would be about 10 seconds between scans if no discernible pitch occurs from VCOs connected to the control voltage channels.

Considering the importance of the machine code in the program, I think it's worth examining its action in detail. The program is quite simple and can be divided into three sections as listed below.

- 1) Initialise constants
- 2) Scanning loop
- 3) Delay subroutine

The section that requires the most programming care is the loop, and in particular the part which deals with changing the channel address. The output channel is controlled

by a CMOS 4051 (1 of 8 switch). This has three address lines to close a uniquely selected switch and a control line to open all switches regardless of the address. It's a useful chip, and there are many to be found in programmable synths such as those made by SCI. However, it does possess one annoying fault: when the switch address is changed, for the briefest instant all the switches are connected together thus corrupting the voltages held on the sample and holds. The problem is aggravated by changing the address at high speed, which is exactly what the machine code does.

A partial solution is to bring the control line HI (open all switches) before changing the address and to bring LO afterwards. This cures most funnies except for the worst case when all address lines are changing, ie. from the 111 code to the 000 code at the end of a scan. A simple way round the problem is to change only one address line between adjacent channels, and this can be achieved by scanning the channels in Grey code order. This explains the need for two lookup tables in the listing: lines 600 to 670 show the channel order for the control line LO, while lines 680 to 750 show the order for the control line HI (just add 8, remembering that it's HEX).

For those who are unfamiliar with Grey code, keep calm, it's nothing complicated, it's simply a way of generating a binary sequence so that only one bit changes between adjacent numbers, and is often used in mechanical binary encoders to minimise errors when the code changes. If more than one bit changes, perhaps due to some part being out of alignment, then the error can be detected and flagged.

| BINARY | GREY CODE |
|--------|-----------|
| 000 | 000 |
| 001 | 001 |
| 010 | 011 |
| 011 | 010 |
| 100 | 110 |
| 101 | 111 |
| 110 | 101 |
| 111 | 100 |

The delay subroutine is to give the sample and holds a chance to charge to the DAC voltage and settle down before the address is changed.

Modifications

Finally, it's been found that the conversion dither of the ADC can be reduced quite significantly by the inclusion of two 1uF capacitors, each used to decouple digital noise from the reference voltages. Solder – on the track side – one of the capacitors directly across RV4 between the wiper and ground and the other one between the wiper of RV1 and ground. Make sure that the polarity of the capacitors is correct: the minus side goes to ground.

```
SPECTRUM OMDAC
SY J.GRANT
JAN 1984
       10 CLS47 32248

120 FORE 23658.8

130 CUT 255,128

140 FOR C-32344 TO 32417

144 REM

150 REM MRCHIME CODE

150 REM N: PORE C,N: NEIT D

170 DATA 6,0,17,134,128,221,33
           163 DATA 128,14,223,25.237.121,
190 DATA 186.221,126 0 135,111, 126,14
200 DATA 189,237,181 881.126,0,
          1,223
E10 DATA 237,121 225,135,126 26
          220 DATA 13,221 35 4 62.8,184 3
                                      DATA 221 201 197 8 128 0 15
                                 DATA 221, 201 197 5 185 0

DATA 193, 201 0, 1 3 2 5 7

DATA 5, 4, 5, 5 11 16, 14 13

LET 513 12 10 10 14 13

LET TEST 1510

LET TEST 1510

LET DRAWNEL 200

LET DRAWNEL 200

LET DRAWNEL 200

LET COME 1010

LET COME 1010

LET COME 1010

LET COME 1010

LET FANCE 150

LET FOR 150

LET
           FANEL

560 IF K=OCH THEN GO TO RET

570 LET T=K: LET K=DCH: GO SUB

DESELECT

580 LET DCH=T LET K=T: GO SUB

580 LET DCH=T LET K=T: GO SUB
             ELECT
590 PRINT #1.AT 1,8;"CHANNEL"
500 RETURN
500 REM
510 REM
510 REM
610 REM
620 LET x=2: LET CH=K
630 IF K)4 THEN LET X=12: LET C
     #30 IF K34 THEN LET X=12: LET C
H=K-4
$40 LET Y=8*CH-6
$50 PRINT AT X,Y; "DH:"; K
#50 RETURN
565 REM
670 REM CH SELECT
#70 REM
630 I=T X=2: LET CH=K
#630 I= K>4 THEN LET X=12: LET C
#50 LET Y=8*CH-6
#10 PRINT AT X,Y; INVERSE 1; "CH
            720 RETURN
725 REM PRINT ADO
735 REM PRINT ADO
735 REM
740 LET X=4: LET CH=K
770 JF K)4 THEN LET X=14: LET C
  750 IF K)4 THEN LET X=14: LET C
H=K-4
750 LET Y=0*CH-6
770 PAINT AT X,Y;CHD;" ";
T80 RETURN
T80 RETURN
T80 REM
T80 PRINT #1;AT 1,27; FLASH 1,"
SAVE";
810 GO SUB IADC: GO SUB IADC: G
5UB IADC
820 LET I=CODE INKEY$
830 IF I=0 THEN GO TO SAVE
```

```
540 IF I(>83 THEN PRINT #1; RT
E7; "SAVE";: RETURN
E50 INPUT "FILE NAME "; N$
E50 SAVE N$ DODE BASE+8,64
E70 GO SUE COM
B80 RETURN
 885 REM
890 REM TAPE LOAD
895 FEM
800 FRINT #1;AT 1,22; FLASH 1;"
LOAD";
7AT M, 16; ""; AT M, 24; ""; AT M, 31
1030 NEXT M
1090 RETURN
1092 REM
1100 REM PANEL
1105 REM
1110 PRINT #1; AT 1, 16; FLASH 1; "
FANEL";
       PANEL";
1120 LET I=CODE INKEY$-48
1130 GO 30E IADO
1140 IF I(1 OR I)8 THEN GO TO FA
   1130 GO SUE IADO

1140 IF I(1 OR I)8 THEN GO TO FA

NEL

1150 IF I=OP THEN GO TO FET1

1150 LET OP=I: PRINT RT 0,19; IN

UERSE 1:OP

1170 LET T=BASE+8*(OP-1)+6

1180 FOKE BASE+1, INT (T/256)

1190 FOKE BASE+1, INT (T/256)

1190 LET T=OHD

1210 LET CHD=INT PEEK (BASE+8*I-
K-1)/4

1230 LET CHD=INT PEEK (BASE+8*I-
LET CHD=T

1250 RETURN

1250 RETURN

1250 RETURN

1250 RETURN

1250 RETURN

1250 REM KEY SCAN

1260 REM KEY SCAN

1260
        KEY
GO TO KEY
REM START
REM
          134505
        1055 REM
1050 BORDER 0: PAPER 0: INK 7
1070 CLS
1060 BO BUB DRAW
1060 FOR K=1 TO 8: GO SUB DESELE
CT
           1460 LET CHD=INT PEEK (BASE+7+K)
          /4
1410
1440
1440
1440
1440
1440
1440
                                          GO SUE ADC
NEXT K
IF F=1 THEN LET CHD=T
PRINT AT 0,13; INVERSE 1;"P
          1420 PRINT H. C,13; INDERSE 1; P

4NEL:1"

1480 LET T=8ABE+6

1480 POKE BASE+T-256*INT (T/256)

1470 90 SUE COM

1480 LET OF=1: LET CCM=1: LET K=
      1490 GD SUB SELECT
1500 GD TO KEY
1500 REM
1510 REM
1515 REM
1522 LET D=0: FDR C=32264 TD 323
27: FOKE C,D#4: LET D=D+1: NEXT
C
           1830 LET START=1380
1840 GO TO START
```

```
7E58H
0010
            ORG
                  7E00H
0020 TBLE
            EQU
0030 DAC
            EQU
                  159
                  223
0040 MUX
            EQU
0050 CNT
            EQU
                  8
0060
                  "INITIALISE SCAN
0070
0080
0090 STRT
            LD
                  B,0
                  DE, LKUPH
0100
            LD
                  IX, LKUPL
            I D
0110
0120
0130 ;
                  "BEGIN SCAN"
0140 ;
0150 LOOP
            LD
                  HL, (TBLE)
            LD
                  A,(IX)
0160
            ADD
0170
                  1
0180
            LD
                  L,A
0190 ;
                  A, (HL)
0200
             LD
0210
            LD
                  C, DAC
            DUT
                  (C),A
0220
0230 ;
0240
            LD
                  A, (IX)
0250
            LD
                  C, MUX
            DUT
                  (C),A
0260
0270 ;
            CALL DELAY
0280
0290
             LD
                  A, (DE)
0300
0310
             OUT
                  (C),A
0320 ;
                  DE
0330
             INC
0340
             INC
                  ΙX
             INC
                  В
0350
0360 ;
0370
             LD
                  A, CNT
             CP
                  B
0380
                  NZ,LOOP
             JR.
0390
0400
             RET
0410
                  "DELAY FOR S/H"
0420
0430 :
0440 DELAY PUSH BC
0450
             I D
                  B,80H
             NOP
0460 NEXT
0470
             DJNZ NEXT
             POP
                  BC
0480
0490
             RET
0500 ;
                   "GREY CODE"
0510
0520 ;
                   "LOOK UP"
0530
0600 LKUPL DEFB 00
             DEFB 01
0610
             DEFB 03
 0620
             DEFB 02
0630
             DEEB 06
0640
0650
             DEFB 07
             DEFB 05
 0660
0670
             DEFB 04
0680 LKUPH DEFB 08
             DEFB 09
0690
0700
             DEFB 11
             DEFB 10
0710
0720
             DEFB 14
0730
             DEFB 15
             DEFB 13
0740
0750
             DEFB 12
0760
             END
```

Next month's E&MM will feature details of further hardware modifications that adapt the OMDAC for use with the BBC Model B microcomputer, while additional software is also in the pipeline. Meanwhile, OMDAC PCBs are still available from the E&MM Mail Order Dept at the editorial address, price £5.95 each including VAT and carriage. The

June 83 back issue containing parts and construction details is also available at £1.30. Please make cheques-POs payable to Music Maker Publications Ltd, and allow 28 days for delivery.

Passport Designs MIDI/4

Software and Interface

Passport Designs' first foray into the world of MIDI comes in the form of hardware/software packages for the Apple and Commodore 64. David Ellis



he problem with the whole of the MIDI software industry is that too many well-established companies have their heads in the sand when it comes to taking the MIDI specifications by the neck and wringing some sense out of them. On top of that, so-called 'garage companies' are now springing up with wild abandon, offering several \$100-worth of instant MIDI software but no guarantee that you'll ever actually see the product — R&D sponsored by the consumer, in other

Well, I certainly wouldn't put Passport Designs into either of those categories. They're a respected firm with good products (the Soundchaser system and its attendant software), and if my memory serves me correctly, Passport were also one of the 12 companies that attended the original MIDI meeting back in January 1982. So all in all, it's fair to say that they've had plenty of time to put their collective thoughts into practice, and their track record leads to certain expectations of quality and ingenuity.

As their first stab in the direction of MIDI the modern music world's most fashionable acronym, Passport have gone for the two most popular personal micros in the States—the Apple II/Ile and Commodore 64—providing the necessary interface cards (\$195 each) for the aforesaid, plus some four-track real-time sequencing software (\$99). For the purposes of this review I've been looking at the Apple version, but it can be taken for granted that what's critically true for the version on this micro applies equally to that on the Commodore 64.

Hardware

Like every other Apple add-on under the sun, the Passport MIDI card plugs into one of the expansion slots on the motherboard. So, if you've just acquired your brand-spankingnew Apple IIc (which foregoes the pleasures of such expandability) for the purpose of running MIDI software, you're stuck – to put it mildly.

And like every other MIDI card in the land,

the chips on the card are exactly what you'd expect to find – namely an opto-isolator, a 6850 ACiA, and a handful of gates. In addition, there's also a 6840 timer chip on board to make up for the lack of this *chez* Apple II. Finally, three solid wires wend their way from the card to end in three heavy-duty (makes a change) five-pin DIN sockets, ie. MIDI In, MIDI Out, and Drum Sync In/Out.

So, hardware-wise, no surprises from the Passport stable – except perhaps the cost: \$195 does seem overly expensive for something as basic as this, especially considering that there's only one MIDI Out provided. As a point of interest, the manual also suggests that Yamaha's Apple MIDI card could be used in place of Passport's own. However, as Yamaha still don't seem to have made up their minds when (or whether) this'll be released, or indeed its price, this may not be such a viable alternative.

The excellent if ingratiating (typical Passport house style) manual guides you through the process of setting everything up, and includes a diagram of how you might connect

'The only way the four tracks can be played with different sounds is to have four MIDI keyboards, which you don't need me to tell you is an expensive business.'

up multiple MIDI keyboards. Therein lies the wishful thinking, of course: if only every keyboard actually had a MIDI Thru! And even if they had, if only they could be relied upon to work properly (the DX7 and JX3P being the principle miscreants in this respect). The manual then goes on to say: 'set all synthesisers to MIDI Channel 01. (For more details

see your synthesizer manual.)' Shame if your synth is stuck on Channel 01 for all eternity (the JX3P, for instance)...

Booting-up the MIDI/4 disk rapidly puts you and the main 'format' screen in the picture. To all intents and purposes, this side of MIDI/4 looks rather like Passport's much earlier four-track sequencing software for the Soundchaser computer music system. However, there are some pretty big differences beneath the surface.



Software

In contrast to Passport's previous software, the disk that MIDI/4 comes on is well copy-protected, so the days of making multiple copies of the software in case the cat does something unfortunate on what it thinks is plastic earth (it has happened) are over, alas. On the other hand, the disk does incorporate Passport's favourite speeded-up version of Apple's DOS 3.3 disk-operating system, the excellent Diversi-DOS, so all that waiting frantic minutes for programs and scores to be loaded up thankfully disappears into the mists of time. Also, a spare disk is provided just in case your precious plastic spirals off into the sunset in emulation of an errant UFO.

Looking at the similarities first of all, there are four software tracks which can be switched individually between three modes. These aren't MIDI modes – we're talking about record, play, or off here, which is all a little confusing if you expect the tag 'mode' to signify something to do with MIDI etiquette. Next along in the columns is the channel, and this time, this does refer to the MIDI Channel. This defaults to Channel 01 (surprise, surprise), but obviously any of the 16 available

from the MIDI protocol can be plugged in place for all four tracks. Last but not least, there are columns for the preset number and a note pad area for reminding yourself of the keyboard destination of the tracks.

Underneath all that lot, a handful or so of parameters keep the old brain informed about the tempo (wide-ranging), the drum sync status, any odd transpositions that have got left behind, the loop and click-track options (simply on or off), and whether or not you want to use aftertouch. The drum sync works in such a way that switching the sequencer on or off makes a drum machine perform (or not) on cue. Like all good and obedient servants, this caters for all manner of masters of the beat, including 96 pulses per quarter-note (Oberheim), 48 (Korg and Linn), or 24. The option for adding aftertouch when recording makes a good deal of sense. It's all very well doing truly wonderful things with your DX7 in the way of modulation index bendings, but try and record that as aftertouch and you'll get a touch of that 'I wonder where my memory went?' feeling.

Best to leave that for when the Sinclair QL is fully debugged and kitted out with a MIDI interface and 0.5Mbyte RAM pack. Well, we can but live in hope...

Practical Parameters

Soldiering on with the Apple's 48K of memory gives a fairly respectable 5500-note storage: OK, but not 'enormous', as the manual seems to think. Recording on a track is simply a question of making sure your keyboard's MIDI Out is connected to the Apple's MIDI In (worth pointing out as it has been known for the less technical amongst us

to connect MIDI In to MIDI In and Out to Out—well, you can see the logic of it, can't you?) and then pressing a few keys to set one of the tracks to record. Pressing the space bar stops and starts the sequencer—again, just as easy as the Soundchaser four-track sequencer.

Now, where all this starts to depart from Passport's earlier software is in what can be done to a track once it's been recorded. Before, if you'd forgotten to add that essential hook or twiddle, your only option was to re-record the whole track. Not now. The MIDI/4 software allows you to overdub more notes or control changes (like pitch-bend and vibrato) on the other three tracks and then bounce all four tracks together onto just one. This merge feature is an important addition to Passport's real-time sequencer, but it does carry one major penalty, and that's the fact that all those merged notes can only be piped down one MIDI channel: monotimbral polyphony, in other words.

Of course, having freed three of the four tracks by the merge operation, you're then in a position to put down new lines, merge these, and then pipe them off down a different MIDI channel to a different keyboard. But as with any bouncing-down operation, it's vital to sort out your parts into those that share the same keyboard and preset and those that don't. And remember that merged tracks can't be separated once the dirty deed is done!

Life isn't all sweetness and roses this time round, though. For instance, the MIDI/4 sequencer operates solely in Poly mode, so the only way the four tracks can be played with different sounds is to have four MIDI

keyboards, which you don't need me to tell you is an expensive business. Next, the 'punch-in' editing feature incorporated in the sequencer doesn't allow you to punch-out, so correcting a solitary goof entails re-recording everything that comes after it as well. Talk about infuriating!

Conclusions

Well, that just about sums up the state of play with MIDI/4.

It has plenty of good points and a few that are bad, including sticking with the curious American tradition of making few concessions towards the less keyboard-literate musician. One of these days, someone will come up with a sequencer that enables the user to forget the distinction between real-time and non-real-time, but until then, we're stuck with software that's either drearily reminiscent of a VisiCalc display (the step-time brigade) or little more than a re-working of the conventional analogue tape machine, though lacking even the autolocation features that the rock industry has come to expect.

No, in all honesty, I wouldn't use Passport Designs' description of MIDI/4 as a 'studio grade' sequencer. True, it's very serviceable and fair value for money (especially if purchased in the States), but there's still a long way to go. Mind you, I'm sure they're capable of it. So come on, Passport, what about digging that old head out of the sand and coming up with the goods that us computer musicians are longing to see?

UK prices and information from Syco Systems, 20 Conduit Place, London W2. 28 01-724 2451.

Audio Electronics Ltd.

Manufacturers of High Fidelity PA Loudspeakers
Monitors – Column Line Loudspeakers
PA Loudspeakers for disco and keyboard use
Bass-Amplifier combinations
8", 12", 15" high performance Bass Mid-range units
for many applications



Audio Electronics Ltd.

ELM PLACE, STATION ROAD, RUSTINGTON, WEST SUSSEX, U.K. Telephone: RUSTINGTON (09062) 6483



No. 37 BUYING KEYBOARDS

If you are buying a keyboard you need to consider 3 points:

1. PRODUCT NAME (avoid Guatamalen imports)

2. SERVICE

(do the staff understand the goods and can you understand the staff?)

3. PRICE

(Ask if they have a price promise)

If in doubt go straight to
Shepherds Bush and ask those
awfully nice people at the
Keyboard Shop. They've got all
the top agencies, the best
service and VERY competitive prices.
SIMPLE INNIT?



358–360 Uxbridge Rd., Shepherds Bush, W12 Tel: 01-749 1204/0859

308

CASIO

SEQUENTIAL CIRCUITS INC

ALEX



MAIL ORDER

1981-

MARCH (SOLD OUT) Music BBC Radiophonic Workshop Hardware Yamaha SK20 Computer Musician (CM) Using Microprocessors Technology Advanced Music Synthesis (VCOs, FM), Spectrum Synth, Hi-Fi Sub-Bass Woofer

APRIL Music Warren Cann (Ultravox) CM Using Micros Pt2, Programming Micros Technology Advanced Music Synthesis (PWM), Spectrum Synth Pt2. Syntom I

MAY Music Tim Souster CM Apple Music System, Using Micros Pt3 Technology Spectrum Synth Pt3, Noise Reduction Unit

JUNE Music David Vorhaus Hardware Fairlight CMI, Yamaha PS20 CM Using Micros Pt4 Technology Mosfet

JULY (SOLD OUT) Music Duncan Mackay Hardware PPG Wave 2 CM Using Micros Pt5

AUGUST Music Irmin Schmidt Hardware Resynator Synth, Casio VL1 Technology Harmonics, PA Signal Processor Pt1

SEPTEMBER (SOLD OUT) Music Kraftwerk Hardware Linn LM1 CM Using Micros Pt6 Technology Noise Gate, PA Signal Processor Pt2

OCTOBER CM Using Micros Pt7 Technology Harmony Gene Effects Link FX1, dbx Explained Generator.

NOVEMBER Music Landscape Hardware Casio MT30, Roland GR300 and CPE800 CM Using Micros Pt8 Technology Speech Synthesis, EMT (Phasing), Auto Swell Pedal

DECEMBER (SOLD OUT) Music Rick Wakeman, OMD Hardware Yamaha CS70M, Vox Custom Bass & Custom 25. Roland CR5000 & CR8000, Elka-Orla X50, Vox AC30, aphaSyntauri, Fostex 250, ElectroVoice Mics Technology Synclock

1982-

JANUARY Music Tangerine Dream Hardware Casio 701, Teisco SX400, Aria TS400, MCS Percussion Com-Soundchaser, Beyer Technology EMT (Flanging), Spectrum Synth Update Pt1, Volume Pedal FEBRUARY Music Ike Isaacs Hardware Korg Trident, AKG Mics, Roland TR606, Fostex A8, Tokai ST50 and PB80 CM PolySequencing on ZX81 Technology Yamaha GS1&2 (FM) Explained, Digital Delay Line Pt1, Spec-trum Synth Update Pt2

MARCH (SOLD OUT) Music Klaus Schulze, Robert Schröder, Kraftwerk 'Computer World' Music Hardware Firstman SQ01, SCI Pro One, Tascam 124AV, Shure Mics, Hamer Prototype Technology Power 200 Speakers, Digital Delay Line Pt2

APRIL Music Martin Rushent (Human League) Hardware Korg MonoPoly, Fostex 350, Roland TB303 Tech-nology MF1 Sync Unit, MultiReverb MAY Music Holger Czukay, Depeche Mode Hardware Moog Source & Roque, Calrec Soundfield Mic Technology Soft Distortion, Quadramix Music Jean-Michel Jarre.



Classix Nouveaux Hardware Emulator, Carlsbro Minifex Technology Panolo, Multisplit

JULY Music Ronny with Warren Cann & Hans Zimmer, J-M Jarre 'Magnetic Fields' Music Hardware Roland Juno 6, Peavey Heritage, Steinberger Bass Technology Universal Trigger Inter-

AUGUST Music Kitaro, Jon Lord Hardware Synergy, Korg Polysix, Tascam M244 Portastudio, Shergold Modulator 12-string, Yamaha Pro-FX Technology 8201 Line Mixer, Guitar Buddy practice amp

SEPTEMBER (SOLD OUT) Music Richard Pinhas Hardware Yamaha CS01, Jen SX1000, Casio 1000P, Squier, Carlsbro Stingray, Pearl Effectors Technology Comp Lim. Twinnak

OCTOBER (SOLD OUT) Music Kate Bush, Ken Freeman Hardware Fender Vintage Series, Rhodes Chroma, Kay Memory Rhythm Technology EMT (Performance Controls), ElectroMix

NOVEMBER Music Patrick Moraz, Robert Moog, Bill Nelson Hardware Yamaha PC100, Technics SXK200, Casio MT70, Hohner P100, JVC KB500, Gibson Firebird 2, Alligator AT150, AHB 1221 Mixer Technology ElectroMix 842 Pt2, Sweep Equaliser DECEMBER Music Cliff Richard Hardware Elka Synthex, Stratus, Tokai Basses, Shure PE Mics, The Kit *Technology* Transpozer Pt1,

1983-

JANUARY Music Richard Barbieri (Japan) *Hardware* Westone Bass, BGW 750C Amp, Korg EPS1, Clef BandBox, Zildjian Cymbals *Tech*nology Synblo, Transpozer Pt2
FEBRUARY Music Isao Tomita,

Human League Hardware Novatron, LinnDrum, Simmons SDS6, Klone Kit, Movement Drum Computer 2, Korg KPR77, MemoryMoog, Synclavier II, Powertran Polysynth, Vigier Guitars, Pearl Mics Technology Synbal, Cal-

MARCH *Music* Klaus Schulze, Michael Karoli, Francis Monkman, MARCH Bernard Xolotl, Chris Franke Hardware RSF Kobol Expander, Korg Poly 61, Aria Mics, BGW 7000 Amp, Ibanez Pedals, Tokai Flying V Technology Shaper, 842 Mixer Meter Bridge

APRIL Music Naked Eyes, Gabor Presser Hardware Casio 7000, SCI

Prophet 600, Chroma/Apple Interface, Eko Bass pedals, Vox Guitars Technology Syntom II

MAY Music Keith Emerson Hardware Roland MC202, Fostex X15, Carlsbro Cobra 90 Kbd Combo, M&A K1/B Kit. Echo Unit Supplement (13 reviews, inc. Roland SDE2000, Fostex 3050, Korg SDD3000) Technology Introducing the MIDI, MicroMIDI, Active Speaker

JUNE *Music* Steve Hillage, Arthur Brown *Hardware* Synclavier II, Synton Syrinx, Emu Drumulator, Vestafire Dual Flanger, Aria AD05 Delay, Suzuki Mics, Clarion and Cutec four-tracks Technology OMDAC

JULY Music Marillion, Hans Zimmer Hardware Trident VFM Mixer, Kawai SX210, Aria U60 Deluxe BBS, Deanvard VA30K Amp, MXR Omni FX, Milab Mics Technology Yamaha DX synthesisers, Ditigal Signal Processing Pt1. Tap Tempo

AUGUST Music Bill Nelson, Hubert Bognermayr, Barclay James Harvest Roland JX3P/PG200, Hardware OSCar, 360 Systems Digital Kbd, MPC Music Percussion Computer, Yamaha SG200, Fender 100W Stage Lead, Frontline FX Technology Digital Signal Processing Pt2

SEPTEMBER (SOLD OUT) Music Peter Vettese *Hardware* Prophet T8, Oberheim DX, SCI Pro-FX 500, Rickenbacker 360 12-string & TR75 GT Combo Computer Musician (CM) Music Composition Languages Sounding Out the Micro Pt1 Technology Which Synth Guide, Synclap

OCTOBER Music John Miles, Andrew Powell *Hardware* Yamaha DX1, OctavePlateau Voyetra 8, Siel Opera 6, MXR 185 Drum Computer, Ross Pedals, Fender Elite Precision Bass 1, Steinberger six-string *CM* Sounding Out the Micro Pt2, Speech Synthesis, Technology Digital Signal Processing Pt3, Mains Distribution Board

NOVEMBER Music Tony Banks, John Foxx Hardware Seiko Digital Keyboards, Eko EM10, UC1 Sequencer for SCI Pro One, Doctor Click, Klone Kit 2, Ibanez HD1000, Korg KMX8 Mixer, Ibanez RS315SC Guitar *CM* Music Composition Languages Pt2, Software Envelope Generator (ZX Spectrum), MUZIX 81 (ZX81) **Technology** Digital Signal Processing Pt4

DECEMBER (SOLD OUT) Music Gary Numan, Psychic TV, Philip Glass Hardware Prophet T8, Yamaha PC1000, Carlsbro AD1 Echo, Personal Keyboard Guide CM Decillionix (sound sampling for Apple) Technology Valve 1984-

JANUARY Music Simple Minds. Saga, Hawkwind, Dave Hewson Hardware Oberheim OB8, Vigier Bass, Siel Cruise, Ibanez DM2000, The Kit + Using Accessories Technology Sequencers, Electronic Metronome FEBRUARY Music Daniel Miller, China Crisis, Don Airey Hardware Korg Poly 800, Siel PX, Yamaha PS55, Eko EM12, Boss DE200, Roland Chorus Cube 60, Washburn Bantam Bass, Carlsbro Marlin, Dr Böhm Digital Drums CM Mainframe Technology Drumatix Mods, Voltage-Controlled

MARCH Music Vince Clarke & Eric Radcliffe, Blancmange *Hardware* SCI SixTrak. Roland SDE3000. Roland System 100M, Electronic Percussion Guide (nine reviews inc. SCI Drumtraks, Boss DR110, AHB Inpulse One, Hammond DPM48) CM Music Composition Languages Pt3 Technology S-trigger Converter, Lead Tester

APRIL Music Fad Gadget, Vic Emerson (Sad Café) Hardware Simmons SDS7 & SDS8, Jupiter 6, Roland TR909 & MSQ700, Yamaha PS Kbds, Crumar Composer, Ibanez UE400 & UE405, Klone Dual Percussion Synth, Vox White Shadow Bass CM Gentle Art of Transcription Pt1, Ins & Outs of Digital Design **Technology** Understanding the DX7 Pt1, Syndrom Pt1, Bass Pedal Synth

MAY Music Wang Chung Hardware PPG Wave 2.3 & Waveterm, Roland Juno 106, Roland JSQ60, Casio 310, M&A Electronic Drums, Dynacord PDD14 CM PDSG Pt2, Technology Understanding the DX7 Pt1, String Damper MIDI Supplement Pt1 Specification, Theory & Practice, Product Guide, MIDI By Numbers (Steve

JUNE Music OMD Hardware Roland GR700/G707, SynthAxe, Siel Expander, SCI Model 64 Sequencer, MFB512 Digital Drum m/c, Jen Musipack 1.0, Boss DD2 Delay Pedal CM Gentle Art of Transcription Pt2, PDSG Technology Understanding the DX7 Pt3, Syndrom Pt2, Multiwave LFO MIDI Supplement Pt2 Inside MIDI, MIDI & The Micro, BeeBMIDI Interface

JULY Music Human League, Steve Jolliffe, Jade Warrior *Hardware* Yamaha DX9, Korg Super Section, Yamaha MK100, Microsound 64 Kbd, TED Digisound, Ibanez DM1100 DDL CM JMS MIDI Software, PDSG Pt3 Technology Spectrum MIDI (SCI SixTrak and DX7 Patch Dump), Understanding the DX7 Pt4, RackPack, BeeBMIDI Pt2

AUGUST Music Rusty Egan (Visage) Cocteau Twins, Hans-Jaochim Roedelius Hardware Synclavier Update, PF10, Siel Piano Quattro & PX jr. Roland HP300, HP400, PB300 & PR800, Garfield Electronics MiniDoc, Electro Harmonix Instant Replay & Super Replay CM EMR BBC B MIDI Software Fairlight Explained Pt1, Technology Understanding the DX7 Pt5, BeeBMIDI Pt3, Syndrom Pt3, Miniblo,

Back issues are available at £1.30 each (inc. p&p) for 1983/84, while 1981/82 issues are available at a special price of 80p each (inc. p&p). All prices refer to the UK and surface mail to Europe and Overseas. Photocopies of articles from SOLD OUT issues can be obtained at 50p per article. Orders please to: E&MM Mail Order Department, Alexander House, I Milton Road, Cambridge, CB4 IUY.

This back issues page supercedes all previous listings, and the contents of each issue are presented in summarised form. See E&MM Feb 83 and Feb 84 for full Indices of 1981/82 and 1983 issues respectively.

Imagine a computer controlled stereo electronic keyboard that can automatically perform your own compositions. Imagine a complete convenient system that can provide a superb accompaniment for any band, group or solo artist. That can brilliantly enhance your own playing ability. Now stop imagining. Because just such a system is here and well within your price bracket.

Thanks to a unique package from MICRO MUSICAL. YOU CAN HAVE YOUR COMPUTER-KEYBOARD SYSTEM UP AND WORKING IN A MATTER OF MINUTES.

The package deal is based on the new CASIO MT-200/PA-1 keyboard. Look at its features, which no serious musician or computer owner should overlook.

★ High performance stereo



THE VITAL

The system is complete with the famous Spectrum 48K computer, the high quality Ferguson 3T27 Cassette Player and the MICRO MUSICAL ML-10 Music Editor/Interface, A MICRO MUSICAL Desk and Stand provides

★ 8 note polyphonic 4 octave

★ 8 pre-set instrumental voices

★ Full Casio Auto Chord System

keyboard

★ 6 auto rhythms

an ideal work station which can double as a live performance console. A complete, lightweight, computer music system at an incredibly low price from MICRO MUSICAL, a company of repute.

An ever expanding range of software programs are available to exploit the full potential of this very advanced system.

LINK BETWEEN THE COMPUTER AND PLAYING GREAT MUSIC

A unique package from Micro Musical Britain's Leading Mail Order Specialists in Electronic Music. All Casio and Yamaha Products available from stock.



SYSTEM COMPRISES

129.00 CASIO MT-200 STEREO KEYBOARD

29.50 CASIO PA-1 ADAPTOR

 MICRO MUSICAL ML-10 INTERFACE 43.00

9.95 MICRO MUSICAL 'MUSICOM' SOFTWARE

25.00 MICRO MUSICAL DESK 30.00

 MICRO MUSICAL STAND SINCLAIR SPECTRUM 48K COMPUTER 129.95

24.90

FERGUSON 3T27 CASSETTE PLAYER

421.30

PACKAGE DEAL OFFER

COMPLETE SYSTEM

BY TELEPHONE (VISA/ACCESS) BY LETTER (CHEQUE/PO/CASH)

BY CREDIT TERMS

Written details on request

or return coupon for further information

Address.

VISA

37 WOOD LANE, SHILTONO COVENTRY CV7 9LA

0203 616760

THE FAIRLIGHT

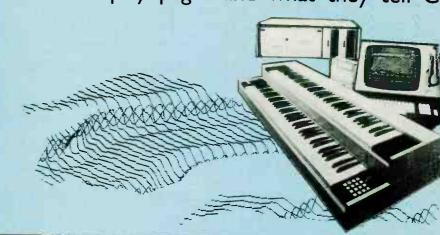
TEXTELLA INTED

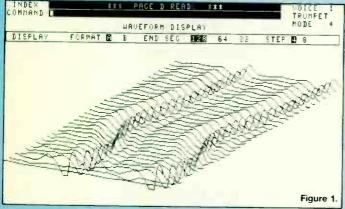
The second part of our insight into one of the world's most popular computer instruments looks at display pages and what they tell CMI

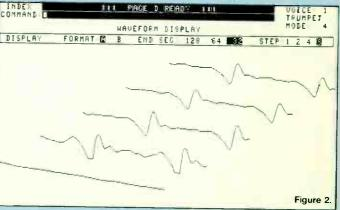
owners. Jim Grant

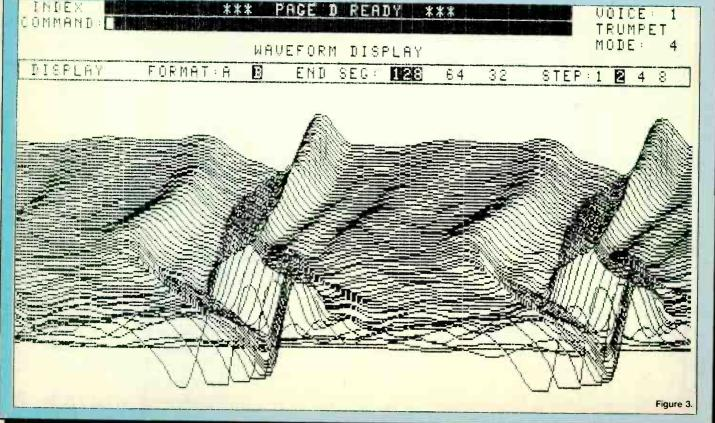
ast month we described the general software concept of the Fairlight and how much of its power lies in its ability to present its functions to the user as a group of related files called Pages. We saw that the CMI powered up with the Index Page (Page 1) and that sound and music files were managed by Page 2.

One of the problems associated with most sound-generating equipment is the way in which the sense sight is excluded from the process of sound formation. Most instruments operate on









the basis of the user twiddling the controls and stabbing the keyboard. Fair enough: of all our senses, the ears are by far the most acute. Yet if we consider all the electronic music equipment currently available, the most user-friendly instruments have graphic displays, perhaps in the form of panel legends and LEDs or liquid crystal display. Despite the fact that sight is a very poor qualitative sense, it can be of enormous psychological help in our field. Basically it boils down to: 'If I can see it, I can understand it.'

Page D

There's no doubt that the Fairlight's visual presentation is founded on this premise. Each display Page is graphic without being ostentatious, and Page D, the voice waveform display, is a prime example of this. Typing PD followed by a RETURN on the alphanumeric keyboard will result in a display of the type shown in Figure 1. To appreciate the significance of the display, we must delve a little deeper into the workings of the CMI.

Remember that voice information is held in 16K of RAM on each channel card. To simplify matters, the CMI divides the memory (and thus the waveform) into 128 sections called segments. Each segment consists of 128 bytes, so the waveform comprises 128 segments multiplied by 128 bytes to give 16384 bytes, ie. 16K. This saves the musician handling unwieldy computer numbers when dealing with the waveform RAM.

The display shown in Figure 1 is a psuedo-3D representation of the voice called TRUMPET. Each line from left to right is a segment, and the foremost segment represents the beginning of the sound. When a keyboard note is pressed, the CMI reads out the RAM information segment by segment from the front to the rear of the display.

There are two display formats, A and B, and a number of options within each type. Figure 1 is in format A, and segments 1 to 128 are shown in steps of 4. Figure 2 is again format A, with the end segment number 32 and steps of 8: therefore only five segments are shown. Format B gives an oscilloscope-type display, but with each segment slightly above the preceding one. Again, there are a number of display options. Figure 3 shows TRUMPET segments 1 to 128 in steps of 2, and Figure 4 segments 1 to 64 in steps of 8.

Although Page D is purely for display purposes and does not support any sound creation commands, it's still an invaluable aid. At its most basic level, it answers the questions 'where has the sound gone?' and 'is the waveform zero?'.

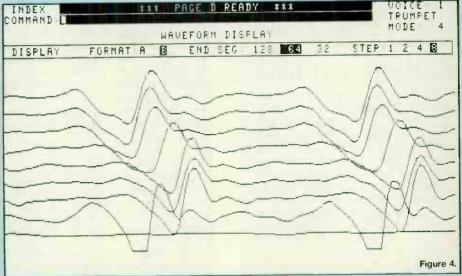
Page 3

Page 3 is another utility-type display Page. It deals with voice tunings, Chan-

nel allocation and keyboard maps.

Figure 5 shows a typical display with eight separate voices loaded into the CMI. Registers A to H are groups of one or more of the eight Channels and 'NPHONY' is the number of notes that can be played with the sound held in a Register. A quick look at Figure 5 reveals that there are eight active Registers, each holding the voice indicated. In this case, all eight Channel cards hold a

unique sound, and therefore the maximum number of notes that can be played on the keyboard with any single sound is one. This is indicated by the corresponding 'NPHONY'. If a single eight-note polyphonic voice is required, only Register A will be active and Channels 1 to 8 will be allocated to A. The active Registers are mirrored on Page 2 so that they can be loaded with sounds from disk. The Fairlight will flag an error



| L | | _ | _ | _ | | | | | | | | | | |
|---|---------|----|-----|---------------|----------|--------|---------------|------|----------|------|-------------|----------|---------|-----------|
| ſ | INDEX | 1 | | | * | ** | PAC | GE 3 | READY | *** | Erin | | | |
| ١ | COMMAND | | | | | | 110 | | | | - | | | |
| 1 | | | | | | | | | CONTRO | | | | | |
| 4 | REGISTE | R | NPH | YNO | | | NOICE | | MODE | 001 | SEMI | FINE | CHAN | INELS |
| 1 | A | | | 1 | 1 | 1 | BDD2 | | 4 | 1 | Ő. | 0 | 1 | |
| d | В | | | 1 | 2 | | STICE | | 4 | - 1 | 0 | -10 | 2 | |
| 1 | C | | | 1 | 3 | | BASSI | | 4 | 9 | 0 | 9 | 3 | |
| 1 | D | | | 1 | 4 | | STRM | | 4 | 9 | 4 | 25 25 | 4 | 5 |
| | Ε | | | 1 | 5 | | STRM CBELI | | 4 | 0 | 3 | 0 | - 12.10 | €. |
| | 1 | | | 1 | 7 | | TANN | LOUQ | 1 | 0 | é | 0 | 733 | 7. |
| | GH | | | 1 | 2 | | GANG | SA | 4 | ĭ | ā | ē | | 8 |
| П | | | | • | | | | | | | | | | |
| н | | - | | | or their | | KEYB | | CONTRO | | | | | |
| 3 | KBD | | | 400 90 | | PANU 0 | H ORR ON | 9 | ELECTION | | | STER | TUNING | |
| ı | 1 | A | A | Ĥ | R | A | A | 1 3 | MAST | E FI | | TCH | 128 | |
| | 2 | В | B | B | B | В | В | F 6 | SLAVE | | 50 | ALE: | 12/2.0 | 10 |
| | 3 | C | C | C | C | 0 | 0 | _ | | | | | V | |
| | 4 | D | D | D | D | D | D | | | | | | | |
| | 5 | Ε | E | Ε | É | Ε | Ε | | | | | | | |
| | 8 | F | F | F | F | F | F | | | | | | | |
| | 7 | C. | G | G | G | G | G | | | | | | | |
| | 8 | Н | Н | Н | н | Н | Н | | | | | | | Figure 5. |
| | 0 | П | п | - 11 | - ' ' | 11 | " | | | | | | | |

| INDEX COMMAND: 40 | | ** PAGE 3 | | | |
|----------------------|---------------------|----------------------------|------------------------------|---------------------------------|------------|
| REGISTER A B C D | NPHONY 1 1 1 2 1 3 | UOICE) SAXY) SNARE | CONTROL MODE OCT 4 1 4 0 4 0 | SEMI FINE 0 25 0 0 4 0 | CHANNELS 1 |
| D | 5 4 |) ORGAN | 4 0 | 0 0 | 45678 |
| IN D D | an a ar ar ar ar ar | | LECTION | MASTER TU PITCH: 12 | NING |
| 1 D 2 D | D D A D D D | | MASTER SLAVE | | 2/2.00 |
| 4 D 5 C | D D D | D D B B | | | |
| 6 F | F F F | F F | | | |
| 8 H | ннн | н н | | | Figure 6. |

message if you try to open another Register or increase the NPHONY bevond eight. A simple rule applies: the sum of the active Registers times their NPHONY must be less than or equal to

Figure 6 shows another example of the Register allocations. Here, another set of voices has been loaded, so the NPHONY and Registers are configured differently. Although the Register and NPHONY settings may seem a little confusing and limited, the exact configuration is determined entirely by the musician, and changes can be effected very quickly for evaluation.

Keyboards and Tuning

Any voice can be tuned in increments of plus or minus one hundredth of a semitone up to ±6 octaves with crystal accuracy. Scale allows the Western tempered tuning of 12th root of 2.00 to be changed to any other macro/micro tuning, eg. for quarter tones, you simply change Scale to 24th root of 2.00. Pitch is a master tuning control which can vary tuning of all the loaded voices by a quarter of a tone in 256 discrete steps, to bring the CMI in tune with other instruments if necessary.

The Keyboard Maps each consist of a keyboard number (1 to 6) followed by six letters indicating the Register assigned

to each octave. As the CMI is a musician's instrument, it supports two sixoctave keyboards called the Master and the Slave. Using the maps, it's possible to create eight different keyboard configurations by choosing which sounds will play on each octave within a keyboard. The Master and Slave can be linked (as shown in Figures 5 and 6) to any map by changing the Selection

The information presented in Page 3 is known as an Instrument file. The file can be saved on the user disk and is given the suffix NAME.IN. When this file is loaded it will pull the specified voices into the CMI, allocate the Registers automatically, adjust the tuning and spread the sounds across the keyboards. Instrument files are a usefully quick way of bringing the CMI up to a playable state with 'preset' voices and tuning.

Hardware

At the time the Fairlight was designed, the microprocessor was considered to be a medium- to slow-speed device. To increase the power of any computing system, designers have two basic choices.

One of these (the Synclavier approach) is to base the instrument around a discrete logic minicomputer, thus utilising the raw speed of logic chips. This is

quite an elegant solution since 'music by numbers' requires lots of number crunching, but the other choice, and one which is becoming increasingly popular, is computing concurrency. In a basic CMI system, there are four microprocessors of the 6800 family. Two of these are in peripherals, ie. one each in the music keyboard and the alphanumeric keyboard, and this means there can be several independent processes being executed concurrently.

The microprocessor in the alphanumeric scans the keys and passes the data to the music keyboard when requested. At the same time, the music keyboards are scanned for pressed notes, key velocities are calculated, and the control sliders and switches read.

At the right-hand end of the Master keyboard is a calculator-style keypad and alphanumeric display used for rapid loading of voices in a live situation. Music keyboard information has the highest priority of all data in the CMI. which responds instantly to the packets of data sent flying down the cables at 9600 Baud.

Well that about finishes off our description of the utility-type display Pages. In case you're wondering what the Mode setting on Page 3 is for, don't worry: all will be explained.

Next month, the controls on Page 7 and sampling on Page 8.



SUBSCRIBE NOW to the biggest selling UK music monthly with a world wide readership from Cambridge to Cape Town! With coverage of all the latest in instruments, amplification and accessories, plus interviews with the leading artists and performers of the day - can you afford to do without it? For 12 issues:

Airmail (Europe)......£23.50 (Would overseas subscribers including Eire please note that payment should be covered by bankers draft in pounds sterling.)

Subscriptions normally start with the current issue of E&MM. Please fill in the coupon below, and enclose it with your cheque (or bankers draft) to: Mail Order Dept, ELECTRONICS &

MUSIC MAKER, Alexander House, 1 Milton Road, Cambridge CB4 1UY. Please send me the next 12 issues of Electronics & Music Maker, I enclose a cheque/postal order for £15.50/£16.20/£23.50/£37.50,

made payable to Electronics & Music Maker.

Please print or type carefully:

Name.....

XRI SYSTEMS-MICON

MIDI SYSTEM CONTROLLER

FOR A 48K

ZX SPECTRUM

Features include:

- SEQUENCER 24,000 EVENTS (8 TRACKS OF 3000)
- EDITING music score displayed ability to insert and delete notes
- MIDI RECORD
- REPEAT BAR FACILITY
- MERGING
- SYNC 5 volt
- SAVE sequences can be dumped to tape
- COMPATIBLE with most makes of midi synth
- MULTIPLE SYNTHS can be controlled
- HARDWARE plugs into ZX Spectrum
- DX7/9 PROGRAM DUMP available as extra £16.99
- PRICE Interface and Software cheques and PO's payable to XRI Systems
- TRADE enquiries welcome
- ADDRESS Dept 1., 10 Sunnybank Road, Sutton Coldfield, West Midlands. Tel. 021-382 6048

Brentwood music centre

ENAMAKA

IN STOCK NOW!



DX7 PF15 CP7 PS55

SPECIAL OFFERS

New CE20 Ex-Demo CS40M £629.00 £599.00

Plus YAMAHA Guitars; MT44 Multitrack Accessories; Orchestral Instruments; and YAMAHA HI-FI

2 Ingrave Road, Brentwood, Essex Tel: (0277) 221210

(Just by the traffic lights at the east end of the High Street -3 minutes by car from the A12/M25 intersection.



Parking for collection of goods - please enquire).





P.E. ECHO-REVERB AND OTHER SUPERKITS FOR BETTER MUSIC AND EFFECTS

P.E. MONO-STEREO ECHO REVERB (SEP84) 200ms echo, lengthy reverb, multi-tracking kit as published - BLK box: SET 218 £55.66

| PANEL CONTROLLED SUPERKITS | CODE | STD BOX | BLK BOX |
|--|----------|------------------|---------|
| BASS BOOST Increases volume of lower octaves | SET 138B | €8.46 | £11.46 |
| BLOW BOX Voics operated VCF & VCA for fascinating effects | SET 214 | €24.33 | €28.33 |
| CHORUS UNIT A solo voice or instrument sounds like more! | SET 162 | £31.40 | £34.90 |
| COMPRESSOR Limits & levels maximum signal strength | SET 133 | £10.86 | £13.86 |
| DIGITAL TO ANALOGUE 8-bit binary to Lin & Log voltage | SET 176 | €23.96 | £26.96 |
| ENVELOPE SHAPER Note triggered ADSR unit with VCA | SET 174 | £17.15 | £20.65 |
| EQUALISER Vanable combinations of Low, Mid. Top & Notch | SET 217 | £22.33 | €25.83 |
| EQUALIS - R 10 Channels fully variable | SET 134 | £37.83 | £41.83 |
| FADER Voice operated with 5 response controls | SET 167 | £14.21 | £17.21 |
| FILTER For voice bandwidth enhancement over background | SET 142 | £9.23 | £12.23 |
| FLANGER: Fascinating music effects, plus phasing | SET 153 | €22.74 | £26.24 |
| FREQUENCY CHANGER Tunable note & waveform modifier | SET 172 | £34.46 | €37.96 |
| FREQUENCY DOUBLER Guitar octave raiser & tone changer | SET 98 | € 9.80 | £12.80 |
| FREQUENCY GENERATOR Multiwaveform, 0 4Hz-470KHz | SET 128 | £19.04 | £22.54 |
| UNKY WOBULO, Modulates a singing voice | SET 149 | £12.40 | £15.40 |
| FUZZ Smucth distortion, retains attack & decay | SET 91 | £10.57 | £13.57 |
| | SET 56 | £19.73 | €23.23 |
| GUITAR OVERDRIVE Heavy fuzz with selectable qualities | SET 222 | £19.73 £22.81 | £25.23 |
| GUITAR SUSTAIN Extends note decay time, with noise gate | | £22.87 | £36.37 |
| GUITAR TO SYNTH INTERFACE With voltage & trig outputs | SET 173 | | |
| HAND CLAPPER Auto & manual variable clap effects | SET 197 | £22.69 | €25.69 |
| HEADPHONE AMP 2 watts into phones or speaker, variable | SET 156M | £12.03 | £15.53 |
| HUM CUT Tunable mains hum cut filter | SET 141 | £11.26 | £14.26 |
| JABBERVOX Voice disguiser with reverb & tremolo | SET 150 | £23.84 | €27.34 |
| METRONCME With audio output & visual beat & downbeat | SET 143 | £13.81 | 18.812 |
| MIC PRE AMP Variable again & switched tone response MIXERS Several in patalogue | SET 147 | £7.13 | £10.13 |
| | SET 213 | £19.87 | €23.37 |
| MOCK STEREO Splits mono signal into stereo simulation | SET 189 | £57.14 | €61.14 |
| MULTIPROCESSOR Fing, Rvb, Faze, Fuzz, Wah, Trem, Vib | SET 177 | £16.98 | \$20.48 |
| MULTIWAVEFORM VCO Log voltage to frequency, switchable | | | £20.48 |
| MUSIC MODULO & variable tremolo & wah guitar effects | SET 196 | £18.79 | £16.41 |
| MUSICAL CALL SIGN: Programmed call sign generator | SET 121 | £12.91 | |
| NOISE GATE Reduces tape & system noise | SET 145 | €9.97 | £12.97 |
| PHASER Auto & manual rate & depth controls | SET 164 | £18.40 | €21.90 |
| POLYPROCESSOR Tremolo, Fuzz, 3 Wah modes | SET 188 | £35.40 | €38.90 |
| Pr)LYWAH Note triggered 3 filter wah-wah | SET 171 | £14.33 | £17.83 |
| REVERB (SIMPLE) Mono/stereo, variable depth & delay | SET 203 | €25.54 | €29.54 |
| RHYTHM GENERATOR Computer driven, 9 drum effects | SET 185 | £30.64 | £34.64 |
| RHYTHM GENERATOR 15 pre-programmed rhythms, 9 effects | SET 170 | £35.64 | £39.14 |
| | | | |

BLK BOX – steel & ali, black plastic finish. STD BOX – plain aiuminium, lipped lid.

DC BOX – rdbust diecast, SET codes include PCBs, parts, instructions, boxes, wire, solder Mere details & hts in catalogue – send SA. E. (Coverseas £1 or 5 IRC).

| RING MODULATOR: Enhances music harmonic modulation | SET 179 | £15.76 | £19.26 |
|---|----------------|--------|--------|
| ROBOVOX Versati e robot type voice modifier | SET 165 | €21.03 | €24.53 |
| ROGER CALL SIGN: Twin gongs, auto triggered | SET 126 | £11.38 | £14.38 |
| ROGER CALL SIGN: Single tone auto triggered | SET 127 | €9.04 | £12.04 |
| SIRENS. Auto triggered by sound or pulse | SET 199 | £19.93 | €23.43 |
| SIRENS: Manually controlled, constantly varying | SET 151 | £13.19 | £16.69 |
| SIRENS: Manually variable, incl gun & space type | SET 146 | €9.96 | £12.96 |
| SPEECH PROCESSOR: Clearer speech and level control | SET 10 | £9.68 | £12.68 |
| STORMS EFFECTS: Auto & manual wind, rain & surf effects | SET 154 | £15.86 | £19.36 |
| SWEEP GENERATOR, Auto sine wave 20Hz-15KHz, vanable | SET 169 | £16,41 | £19.91 |
| SYNTHESISER 2-oct push sw, variable ES, Freq. Shape, Span | SET 182 | €39.76 | - |
| TOM-TOM SYNTH: Sound triggered, multivariable | SET 190 | £15.05 | £18.05 |
| TONE CONTROL: Bass, mid, treble, gain & cut | SET 139 | £13.17 | £16.67 |
| TREBLE BOOST Increases volume of upper octaves | SET 138T | €8.13 | £11.13 |
| TREMOLO Panned twin output level modulation | SET 102 | €22.16 | €25.16 |
| TREMOLO: Mono variable rate & depth modulation | SET 136 | €9.71 | £12.71 |
| TUNING FORK 96 note audio/visual tuning aid | SET 46L | €29.38 | €32.88 |
| VOLTAGE CONTROLLED FILTER: 12dB, variable modes | SET 178 | £17.02 | €20.52 |
| VIBRATO Vanable rate & depth of freq. shift | SET 137 | €23.94 | €27.44 |
| VOCODAVOX: Modular vocoder, 7 chans, extendable | SET 1:52 | €64.31 | €68.31 |
| VODALEK: Robot type voice modulator | SET 155 | £12.44 | £15.44 |
| VOICE OP SWITCH: Vanable sensitivity & delay | SET 123L | £13.41 | £16.41 |
| WAH-WAH: Auto, manual & note triggered | SET 140 | £17.26 | €20.76 |
| WIND & RAIN: Manually variable effects | SET 28 | € 9.03 | £12.03 |
| WOBBLE-WAH: Oscillator controlled wah-wah, variable | SET 161 | £12.60 | £15.60 |
| MATCHED LINKING FOOT SWITCHED STAGE USE KITS | | DC BOX | |
| | | | |

LINKAFEX CHORUS Variable rate, depth, intensity, leedback LINKAFEX DELAY: Delay 10 ms-450ms, plus repeat, feedback LINKAFEX DISTORTION, Vanabel level & tone, v. smooth LINKAFEX EOUALISER Low, mid, top, north, width, 12dB LINKAFEX FLANGE Vanabie rate, depth, intensity feedback LINKAFEX MODULO: 8 tremets & wah effects LINKAFEX WOODULO: 8 tremets & wah effects LINKAFEX OVERDRIVE: 4 swirchable heavy fuzz effects LINKAFEX USTAINE XEVENDER not decay, plus noise gate LINKAFEX TONE CONTROL: Bass cut, gain, trebie cut, gain LINKAFEX THASER: Variable rate, depth, intensity, feedback LINKAFEX THASER: Variable rate, depth, intensity, feedback LINKAFEX THASER: Variable rate, depth, intensity, feedback LINKAFEX THOSE GATE: Auto quiescent noise damper

Add 15% VAT & £1 P&P to all orders (overseas details in cat)
Payment CWO, CHQ, PQ, ACCESS, VISA, or pre-arranged collection
Details correct at press £8OE. Despatch usually 10–14 days

PHONOSONICS, DEPT MM49, 8 FINUCANE DRIVE, ORPINGTON, KENT, BR5 4ED Tel: Orpington 37821 (STD 0689, London 66), Mon-Fri 10-7.



A short program that enables SCI's MIDI sequencer to be programmed in step-time. $Billy\ Cowie$

irst of all, a couple of amendments to the earlier Editing on the Model 64 article, published in E&MM June. A few errors crept in to the piece since it left me (Sorry – Ed), the most serious of which was the omission of Figures 2 and 3: these are reproduced below for anyone who's interested, though it should still have been possible to make the program work without them. There were also some syntax errors that should perhaps be cleared up to save further embarrassment – these are as follows. 'Refer to the patches' should read 'refer to the pitches'; 'A "D" dynamic' should be 'A "O" dynamic'; 'beginning at "D"' should be 'beginning at "O"'; and lastly 'Input "B"' should in fact read 'Input "3"'.

Now to this month's program.

The normal mode of operation of SCI's Commodore 64 Sequencer is in real-time. This means you play your sequence on a MIDI keyboard instrument (such as the Yamaha DX7) and the sequencer reproduces it exactly as you played it. You can of course speed the sequence up, overlay it with another and also correct it time-wise to a drum machine rhythm. However, other sequencers work in a different way, where the notes and rhythms are entered numerically in what is known as step-time. This technique has certain advantages over realtime composition: the music can be created by someone with no keyboard ability, sequences of great complexity and subtlety – which would be almost impossible to play manually - can be recorded without trouble, certain types of music that require extreme precision (modern dance music is one example) can be easily written, and lastly, the technique is usually faster and easier to correct. Of course, some musical forms, notably classical music, are not suited to step-time composition, depending as they do on nuances of performance. The musician must choose whichever method is suitable for his or her style of composition.

MIDI systems are ideally suited to steptime composition, and because the Model 64 sequencer is based around an accessible microprocessor, programs can be created which are not only user-friendly but also tailor-made to the requirements of the user. Thus, instead of being faced with a series of numbers to remember (as in some systems), the player can design software that is intelligent: one program may be designed for simple monophonic sequences and be extremely simple to use, while another might be more complex, to include polyphonic sequences with pitch bend, voice changes, and so on.

The sample program printed here is complex enough to give the user some idea of the possibilities available, but obviously concise enough to fit into a magazine article. It enables the production of fully polyphonic sequences with a considerable dynamic range, incorporating note durations from semiquaver to semibreve and also rests.

In the Editing article referred to above, we saw how it was possible to retrieve the stored information for an existing sequence, doctor it, and then return it to tape or disk so that it may be used in its new form. This time we must start from scratch and create a completely new data file that matches the normal ones. When it's fed into the sequencer, the machine will be unable to tell the 'counterfeit' file from a real one.

The data in the files is in two parts: a central core of information regarding the pitches, duration and dynamics of the notes (arranged in groups of eight numbers per note) and a surrounding shell of numbers that contains general information on the sequence, its length, name and formats.

Central Core

After the input of a new filename (n\$) and the length of the sequence, the program moves to a subroutine to get the hard information regarding the sequences (nos. 1000 to 1300). After a prompt to remind you of the codes, the sequences are fed in very easily. The note is put in first by its letter name (B, F C etc.) followed by its duration (C for crotchet, S for semiquaver etc.). Notes outside the octave range above middle C are prefixed by either H (for octave higher) or L (for octave lower) or any number of these: LLC is the bottom note of the DX7 while HHC is the top. A prefix of > (louder) or < (softer) or any number of these raises the dynamic level of that note. A prefix of # raises the note by a semitone and the prefix of a D before the duration value adds half again to the duration. An input could be A C (crotchet A, normal dynamic) or >>>H#F DS (a dotted semiquaver F sharp an octave above middle C and three steps louder than normal!). A rest may be fed in by inputting R followed by its duration in the normal way.

The music is fed in in a linear fashion, ie. the top melody line, then perhaps the bass line, then the individual harmony lines. At the end of each complete line, an X input draws a string of *** on the screen and the next line can then be started. In order to make the whole process clearer, as the notes are fed in they are printed with their duration on the screen in letters. After all the notes are fed in, the £ input tells the computer the sequence is complete and it moves on to the next stage in the process.

The program itself uses GET statements to obtain the information and converts the letters into the corresponding numbers. The pitch conversion is straightforward, and the



Interest Free Credit EARS AHEAD WITH Y LATEST PRODUCTS



TIM GENTLE MUSIC WELCOMES GERRY! RING HIM ON (0702) 713027 FOR ON THE SPOT GUITAR ADVICE AND REPAIRS

AND WE'RE PLEASED TO ANNOUNCE CONTINUED SUCCESS AT OUR NEW MILTON KEYNES SHOP!

Trak 205P Kits in white

black - blue Trak Power Toms £107

KUKU

Korg Poly 800 £460 New Poly 61M with Midi

£679 Korg Poly 6 £699 REVOX

£699 **B77** machines P99 machines £999

arshall

Marshall 100 watt m/v

Marshall 100w split chan + Reverb Marshall 1 × 10 12w combo

Marshall 1 × 10 20w £110 combo Marshall 1 × 1230w €146

combo Marshall 1 × 1250w €245 combo Marshall 12w bass combo £82

Marshall 30w bass combo £146

Marshall 60w bass combo Marshall 50w keyboard €244

Marshall 280w 4 × 12 £229 Marshall 400w 4 × 12 £258

Marshall 100w m/v head £195 Marshaii 100w head s/h

Marshall 50w head s/h Marshall 4 × 12 old s/h

€95 Marshall 4 × 12 s/h 200w £125

1420a London Road Leigh-on-Sea Essex. Tel. (0702)72926/76790 Tel. (0702) 713027



Yamaha DX7 £1299 Yamaha DX9 £799 Yamaha PF10 piano £765 Yamaha PF15 piano £945 Ring for prices on other Yamaha equipment

Main dealers for Essex & Beds

Teac 244 portastudios €595

Teac 234 4 track cassettes Teac 32 two track £735 Teac 34 four track £995 Teac 38 eight track £1699

Teac 244 Flightcases £69 Teac DX410 DBX £237 Teac DX213 DBX £210 Teac Model 2A mixer

£237 Teac Model 30 mixer£795 Teac MO9 4/2 mixer £162 Teac GE20 stereo £199 graphic

MPC 5 pad set up P M including pads, DSM modules, leads & £679 stands MPC Sync track MPC The Clap MPC The Tymp £33 £59 £50 MPC Synkit MPC Power pack £50 £17

MPC The Kit

IX3P POA

SH101 with hand grip POA POA HP70 Piano Juno 106 POA PG200 Programmer POA TR606 Drumatix POA POA TB303 Bassline

GR700 Guitar Synth POA GR707 Guitar Controller POA TR909 Rhythm

POA Composer MC202 Microcomposer POA POA Cube 60 Keyboard

POA Cube 60 Lead POA Cube 60 Bass POA Spirit 25 POA Cube 40 watt POA JC120 Combo POA JC50 Combo



MPC Percussion £499 Computer MPC Live pads. 6 pads with stage box, leads & stands MPC DSM with power £110 supply MPC DSM in pairs aclc £160 mounted

FENDER AMPLIFICATION

Sidekick 10 Lead Amp Sidekick 20 Lead Amp

£128

Sidekick 30 Lead Amp £151

Sidekick 30 Bass Amp £145

Sidekick 50 Bass Amp £210 Superchamp £207

Studio Lead H2 50w £290 Stage Lead H2 100w£322 Yale Reverb H2 50w £225 London Reverb 210 100w £471

Princeton Rev II £277 Harvard Rev II HD 18w

£160 Concert H2 £499 Montreux H2 100w £386

GUITARS

USA Elite Strat & trem

£499 USA Standard Strat £299 **US Vintage Strat** £499 USA Standard Tele £285 USA Vintage Tele £499 USA Standard P. Bass £299

USA Vintage P. Brass £449

USA Standard Jazz bass £355

USA Vintage Jazz bass

€525 Squire 57 Strat £212 Squire 62 Strat £219 Squire 57 Precision £203 Squire 62 Precision £210 Squire 52 Telecaster £188 Squire 62 Jazz bass £211

MAIL ORDER & **ENQUIRIES:**



£127

SHOWROOMS:

1420 London Road 78 High Street Leigh-on-Sea Essex.

Newport Pagnell Milton Keynes Tel. (0908) 613909

Software listing for step-time composition.

```
10 INPUT "NAME OF SEQ (7LETTERS) "; N$
15 INPUT "LENGTH OF SEQ IN CROTCHETS"; LL
20 GOSUB 1000
30 Q=38+A*8
40 DIM B(Q)
43 L=60
45 B(1)=L:B(2)=16:B(3)=144
70 FOR E=4 TO (A*8+3) STEP 8
80 B(E)=V(Z,2)
85 B(E+1) = V(Z,3)
87 B(E+2) = V(Z,4)
88 B(E+3)=V(Z,5)
89 B(E+4) = V(Z+1,2)
90 B(E+5)=V(Z+1,3)
92 B(E+6)=V(Z+1,4)
94 B(E+7)=V(Z+1,5)
96 Z=Z+2
100 NEXT
110 B(Q) = 23
120 B(Q-1)=LL
130 B(Q-2)=0
140 B(Q-3)=16
150 B(Q-4)=L
160 B(Q-5)=23
170 B(Q-6)=0
173 K= (Q-13)
175 FOR S=7 TO 1 STEP -1
177 D$=MID$(N$,S,1)
179 H=ASC (D$)
200 B(K)=H
202 K=K+1
205 NEXT
210 B(Q-14)=192:B(Q-15)=16:B(Q-16)=L
240 FOR W= (Q-31) TO (Q-17)
250 B(W)=0
260 NEXT
280 B(Q-32)=LL:B(Q-33)=23:B(Q-34)=255
400 FOR S=1 TO Q
410 PRINT B(S);
420 NEXT
430 OPEN 15,8,15
440 OPEN 5,8,5,"0:SEQN."+N$+",P,W"
450 FOR Z=1TO Q
460 PRINT#5, CHR$(B(Z));
470 NEXT
480 CLOSE 15,8,15
490 STOP
1000 DIM A(1000,5)
1003 Z=0
1004 PRINT # = SHARP, H=OCTAVE UP, L=OCTAVE DOWN, >=LOUDER, <=SOFTER, £=END, X=NEWLINE"
1005 E=23:F=0
1006 PRINT "A/B/C/D/E/F/G/=NOTE ABOVE MID C.,R=REST"
1007 PRINT "W=SEMIBREVE,M=MINIM,C=CROTCHET,Q=QUAVER,S=SEMIQUAVER,D=DOT"
1008 FOR V=1 TO 1000 STEP 2
1009 Y=0:D=75
1050 GET C$: IF C$ ="" THEN 1050
1080 IF C$="£" THEN GOTO 1320
1111 IF
       C$= "A" THEN X=69: GOTO1128
        C$= "B"THEN X=71:GOT01128
1113 IF C$="C"THEN X=60:GOTO1128
1114 IF C#="D"THEN X=62:GOTO1128
```

dynamics take a neutral 75 and add or subtract ten for every > or < before the note. Timing conversions are slightly more complex, because the computer must convert a duration into a start and stop time, which it does by summing from zero at the beginning of each new line. A fifth placing number (which is actually the first in the array) is used in the sort process. An interesting point is that no key pressed needs to be shifted (eg. the # sign is stood in for by 3, its lower case companion) thus making the input of information much faster.

The computer must now do a few sums, which may take up to 30 seconds (for a complex polyphonic sequence) to complete. What it's doing is sorting out the starts and stops of each note into their logical positions. If, say, a long note is held right through the sequence, its start-up command might be the first information the computer needs, while its stop time might be the last. A simple sort (1320 to 2000) does the trick, and we return to the beginning of the program.

Nos. 30 to 410 create an array (B) and fill it with the correct numbers. Of particular interest are 80 to 94, the numbers which we already input; 175 to 205, the name of the sequence; and 240 to 260, 15 noughts which are actually the spaces where the overdubs would go. Having completed the array, the computer first prints it onto the screen and then inputs it into a storage device (in this case a disk).

Once the new sequence is safely stored, the Sequential Circuits cartridge can be inserted (once again, switch off first) and the sequence loaded normally. The sequences may be overdubbed as with any normal realtime sequence.

Further refinements precluded by space here are an error command that enables the user to correct any mistakes while inputting the sequence, pitch controls, program changes, and so on. The easiest way to find out how to control these aspects is by running trial sequences on June's Edit program and examining the data.

COVENTRY MUSIC CENTRE

FOR THE BEST DEAL

MAIN AGENTS FOR: Roland

keyboards, amps, rack effects, rhythmn units, etc. extra special Jupiter 6, only £1,150









Plus loads to keep the guitarist happy. Always a large selection of accoustic and electric guitars (including lefthanded and fretless) by Washburn, Westone, Squire, Fender, ESP, Riverhead, Gordon Smith, Yamaha, Aria, Ibanez, Vox etc. and ampifiers by Marshall, Trace Elliott, Roland, Laney, Session, McGregor, Carlsbro, ER and loads of effects, strings and accessories.

3-5 WHITEFRIARS STREET, COVENTRY TEL: (0203) 58571

ACCESS-BARCLAYCARD-FINANCE ARRANGED-MAIL ORDER PARKING IN STREET - CLOSED ALL DAY THURSDAY

Computer

Music Studios

62 BLENHEIM CRESCENT, LONDON W11 1NZ

A COMPLETE RANGE OF MIDI SOFTWARE IS NOW AVAILABLE FOR THE SPECTRUM **COMMODORE** AND **APPLE II** COMPUTERS. SAE FOR DETAILS

A COMPLETE RANGE OF ALPHA SYNTAURI SOFTWARE UPDATES NOW AVAILABLE

LEMI MASTERCLOCK NOW AVAILABLE BEATS THE MINIDOCK HANDS DOWN

THE AMAZING GREENGATE DS3 FOUR VOICE APPLE SAMPLING SYSTEM NOW IN STOCK, PHONE FOR DETAILS.

GIVES YOU TOMORROW'S TECHNOLOGY TODAY!

TEL: 01-221-0192-



Not only Kenny bought the sensational **Drum Machine of Böhm:**

Brian Sharp Francis Lai **Tangerine Dream and** Marc Shakespeare

(on the DIY-Organ 2002 of Böhm)



Now available in Great-Britain £ 669

or £ 963 completed

More informations:

Swankit Instruments

11 Farm Close · Tel. 273 494238 Chantry Park BN5 9JE Henfield-West Sussex

Crestbeam LTD.

389 Aspiylane - Tel. 602292126 Nottingham NG8 5RR



Divi Electronic Organ Systems Minden (Head Office) - Kuhlenstraße 130 132 D-4950 Minden W Germany Tel (0571) 52031

```
C#="E"THEN X=64:GOTO1128
          IF C$="F"THEN X=65:GOTO1128
IF C$="G"THEN X=67:GOTO1128
 1110 IF Cs="G"THEN X=67:00T01128
1110 IF Cs="A" THEN PRINT Cs ;:GOT01136
1120 IF Cs="A" THEN Y=Y+1:PRINT Cs;
1121 IF Cs="H" THEN Y=Y+12:PRINT Cs;
1122 IF Cs="L"THEN Y=Y-12:PRINT Cs;
1123 IF Cs=","THEN D=D+10:PRINT">";
1124 IF Cs=","THEN D=D+10:PRINT"<";
 1128 PRINT CS,
  1129 X=X+Y+Z
  1130 A(V,1)=F#24-E+24
  1131 A(V, 2) =E
 1133 A(V,4)=X
 1136 K=1
  1137 GET LS: IF LS="" THEN 1137
1137 GET L**: T L**: "THEN 1137

1140 IF L**: "THEN F=F+4*K:PRINT"W": GOTO 1200

1141 IF L**: "THEN F=F+4*K:PRINT"M": GOTO 1200 #

1144 IF L**: "AND K=3/2 THEN F=F+1:E=E-12 : RRINT"C": GOTO 1200

1145 IF L**: "C THEN E=E-12*K: PRINT"C": GOTO 1200

1146 IF L**: "S THEN E=E-6*K: PRINT"S": GOTO 1200

1149 IF L**: "D THEN K=3/2: PRINT "D"; : GOTO 1137
 1160 GOTO 1137
1200 IF E(O THEN E = E+ 24:F=F+1
1230 IF C%= "R" THEN GOTO 1050
1250 A(V+1,1)=F*24-E+24
 1260 A(V+1.2)=E
 1270 A(V+1,3)=F
 1280 A(V+1,4)=x
 1290 A(V+1,5)=0
 1310 NEXT V
 1320 A=(V-1)/2
1390 W=1:DIM V(2#A,5)
 1400 Q=1
 1450 FOR Z=1TO 2#A
 1500 IF A(Q,1)>A(Z,1) THEN Q=Z
1535 NEXT Z
1540 FOR T =1TD 5
1545 V(W,T) =A(Q,T)
1548 NEXT T
1550 W≃W+1
1560 A(Q.1) = 900
1570 IF W(2#A+1 THEN GOTO 1400
2000 RETURN
```

135 17 144 23 0 69 31 23 2 69 0 11 2 68 23 11 3 68 0 255 22 4 0 0 0 0 0 0 0 0 0 0 0 0 0 0 0 0 135 17 192 78 85 82 84 83 69 84 0 23 135 17 0 4 23



Editing on the Model 64 Figures 2 and 3.

23 0 69 31 23 2 69 0 11 2 68 23 11 3 68 0

MIDLANDS MAIN DEALER

ALL THE NEW LATEST GOODIES FROM KORG ARRIVING DAILY *POLY 800*KPR77*POLY 6*MONO/POLY*

SEPTEMBER SUPER SAVERS

ALL POPULAR MODELS AVAILABLE AT ULTRA LOW PRICES INCLUDING THE NEW MT400V

READY

Super low prices to celebrate our appointment as TASCAM agents 244 225

arriving soon
234 PORTA 1
arriving soon
all accessories available

all accessories available

THE AMAZING NEW POLARIS
IS LAUNCHED
call in now for a demonstration
or ring for further details

SUPER SAVERS
limited stock at sensational low

prices. All new and guaranteed PROPHET 5 w/case

best known UK price PROPHET 600

best known UK price MXR DRUM COMPUTER

best known UK price KORG SAS 20 £490

free rom pack
YAMAHA CP7 £255
YAMAHA CP25 £785
KORG KMX 8 £179

KORG MM25 299
IBANEZ DM1000 £235
IBANEZ DM1100 £299
IBANEZ DM2000 £395

best known UK prices on all keyboards combos amps and pa system. Ring for details or send sae for catalogue.

WISHER

(Derby) Limited 77-79 Osmaston Road, Derby



0332-48156 Mail Order



INSTANT CREDIT UP TO £1,000

DIGISOUND

Ahead in the 80s – providing a service to all who are interested in electronic music

DIGISOUND 80 MODULAR SYNTHESISER — A professional quality synthesiser (kit form or ready built) that can grow into a fully micro-processor controlled, 16-voice polyphonic system. Over 20 different modules already available, including solid state reverberation unit, multifunction envelope generator and our new high performance Dual VCLFO.

I.C.s FROM CURTIS ELECTROMUSIC SPECIALTIES – We are the sole UK agents for the CEM series of integrated circuits dedicated to electronic music synthesis.

OTHER PRODUCTS – These include a novel parametric equaliser with fully controllable Q and projects to convert your micro into a storage oscilloscope or envelope generator.

Write or telephone for details and our latest price list



DIGISOUND LIMITED.

14/16 QUEEN STREET BLACKPOOL, LANCS. FY1 1PQ Tel: BLACKPOOL (0253) 28900





9 THE BROADWAY **BRIGHTON ROAD** WORTHING, SUSSEX **TEL. WOR. 202458**

Main Dealer

ALL ROLAND PRODUCTS IN STOCK JUNO 106 ★ JUPITER 6 ★ JX3P **NEW GR700 MIDI GUITAR SYNTHESIZER** JUPITER 8 * SH-101 MSQ700 ★ BOSS PEDALS YAMAHA DX7 DX9 PF15 PF10 ON DEMO NOW

SPECIAL ROLAND MC-202 MICROCOMPOSERS £399

£179 CARRIAGE PAID

ACCESS - BARCLAYCARD - INSTANT CREDIT

THE ROSE MORRIS MUSIC STORE

Following our move to new and larger premises at 11 Denmark St., WC2. Britain's Fastest Growing Musical Instrument Retail Store currently requires another 'EXPERT IN ALL THINGS MUSICAL' to join its sales

The successful applicant will be technically and creatively conversant with modern synthesisers and related electronic products, as well as having a reasonably broad knowledge of other musical instruments.

We envisage a keen, self motivated person of at least 22 years of age who has had some form of sales training and/or retail experience.

He or she must be capable of demonstrating, explaining and selling a wide range of products to an even wider spectrum of customers in a very busy and competitive retail environment.

This challenging position requires considerable expertise, long hours and sheer hard work. In return we can offer the best salary/commission package in the business, the security and backing of the UK's biggest and best established musical instruments distributor, a happy and satisfying work environment and very good future prospects in this rapidly expanding industry.

Think you can cope? If so then write to us giving details of what you think we ought to know and, together with a photograph of yourself, post to:

The Manager (Personnel) Rose Morris Music Store, 11 Denmark St., London WC2H 8LS. (no phone calls please) This is a new permanent position which is available

immediately to the right person.

CLEF ELECTRONIC MUSIC

The NEW CLEF DIGITAL C.M.S.

WHEN WE SAY 'PROGRAMMABLE' WE MEAN IT!

The new Clef Computer Music System is a FULLY programmable Digital Synthesizer. It's so programmable that you need a BBC Microcomputer to run it. Programmable waveforms on 32 independent oscillators. Programmable shape and keyboard touch response on 32 envelopes. Programmable stereo on each Osc/Env. Up to four different Osc/Env's per note. 5 Octave touch sensitive keyboard, real time polyphonic sequencing and massive potential for future software. In short, the Musical control you've always wanted at an affordable price. Just £475.00 inc. VAT!!! Complete with software disc.



BAND-BOX Programmable backing trio THREE PIECE BACKING BAND Generates the sounds of three instrumentalists to back Soloists & Cabaret Acts DRUMS+BASS+KEYBOADS Over 3,000 chord changes (60 scores) on 132 different chords 16 chord sounds RRP £499.00

Phone or write for full details **EXPERIMENTERS! PDSG.** P.S.U. & Keyboard available separately as promised in E&MM. Demonstrations by appointment at:



CLEF PRODUCTS (ELECTRONIC) LIMITED

(Dept E&MM/6/84) 44a Bramhall Lane South, Bramhall, Stockport, Cheshire SK7 1AH. 061-439 3297

Advertisers' Index

| 06 |
|-------------------------------|
| ABC Music |
| Argents |
| Audio Flec 83 |
| A A4 |
| Brontwood Music Centre 89 |
| Broadway Music |
| Cactus Drums |
| Carlsbro Sales |
| Cass London 16 |
| Cass London |
| Channel 8 |
| Chase Musicians |
| Circulec |
| Clef Products |
| Computer Music Studios |
| Courtney & Walker |
| Coventry Music |
| D. Drume |
| Digicaund 94 |
| Dr Bohm 54 |
| Eddio Moore 3/ |
| ESS 17 |
| Flash St. Electro Music 5 |
| Freedmans |
| Future Music 28/29/30/31 |
| Future Music |
| Gigsounds 35 Hammond UK 56 |
| Hammond UK |
| Hobbs Music 60 |
| Honky Tonk Music 20/21 |
| J. Hornby Skewes |
| JSG |
| Jones & Crossland |
| London Rock Shop |
| Maurice Placquet |
| Micro Mucical 00 |
| Mankov Dyginose 39 |
| Owford Sunth Co. 39 |
| PPG LIK |
| Phonosonics 89 |
| Powertran |
| Rockbottom |
| Roland UK |
| Rose Morris 48/49/95 |
| Simmons |
| Soho Soundhouse |
| Solasound 16 |
| Summerfields |
| Telecomms |
| Tim Gentle |
| Turbosound |
| Turnkey |
| UK Electronica 95 |
| Unisound 76 |
| Wishers 94 |
| XRI Systems |
| Yamaha 47 |
| Yamana |
| |

ASSIFIE

Rates for 1984: Lineage 34p per word (min. 12 words); Box No. 80p extra. Semi-Display: £1.00 extra. Display: £10.00 per single cm. column.

All lineage advertisements must be pre-paid. Closing date: 5th of month preceding publication. Advertisements are accepted subject to the terms and conditions printed on the advertisement rate card (available on request).

FOR SALE

JUNO 60 £500, Yamaha PF10 piano £550, both mint condition, home use only. Ware 69728.

SPECTRUM SYNTH Great sound, professionally built, only £175 for quick sale. Tel. Rochdale 50223.

EMS AKS synth, good condition, £500 onc. 01-221 7072.

CRUMAR STRATUS dual oscillator polysynth, v.g.c., bargain £289, leads +case. Tel. 01-946 2171.

TASCAM 244 PORTASTUDIO brand new, guaranteed £550 ono, plus extras. Tel 03224 36642.

ROLAND BASSLINE £120. ROLAND £50600 £90. EVANS EP100 analog echo £45. All home use only. Cwmbran 2267, Michael.

Michael.

CARLSBRO KEYBOARD 90 combo ungigged, £200.
Soundmaster SR88 drum machine, good condition £30. MXR graphic £20. – 0920 69007 (evenings).

JELLINGHAUS midi interface for Spectrum, new £110 ono.

O327 01128.

ROLAND BASSLINE £120. ROLAND CSQ600 £90. EVANS EP100 analog echo £45. All home use only. Cwmbran 2267

EMS AKS synth, good condition, £500 ono. 01-221 7072.

SERVICES

ENVIRONMENTAL CONSULTANT sounds to fit your space ENVIRONMENTAL CURSULTANT SOURCE TO IT YOUR SPACE hire fee: £50.00 per 3 hours. Contact Martin Howard Naylor, 34 Bassingham Road, Wembley, Middlesex HA0 4RL. FOR HIRE TEAC 244 Portastudio separately/complete package, Humberside/Yorkshire area. Delivery/collection possible. From £10 day. Tel. (04302) 2700.

JAPAN ELECTRONICS BUYERS GUIDE. Free POB 503, Strangare 9144 Tiv. PSQ104AB. Singapore 9144. Tlx: RS39194AB.

ATEWAY DTUDIO

Home of the Gateway Multi-Track Courses. We have lots of up to date Gear. Synthesizers, Drum Computers, Digital Effects etc., and the Engineers who know how to interface them Creatively Telephone To Book or Visit

01-223 8901



YES, we've got the latest gear you want from YAMAHA, ROLAND, SCI, KORG etc. like DX-7's. PF-15's, JUNO 106, Six-trac, Drumtraks, Poly-800 all on demonstration and available at the right prices! Plus INTERFACES for BBC B and CBM 64 Computers, all MIDIed up and ready for you to try. Call 01-863 1841 for Catalogues, Prices, and Advice.

ity mm

Phone 01-863 1841 for an invitation to our next Midi Synth Show

ORTH HARROW: Pinner Rd. 01-863 1841 TORQUAY: 65 Market St. 0803 25488 EXETER: Queen St. 0392 51846 PLYMOUTH: Drake Circus 0752 23011 TRURO: 16 Pydar St. 0872 71359 JERSEY: 8 Esplanade 0534 78901

MUSICI LABI SERVICE

Officially appointed

REVOX TEAC/TASCAM

Service Agents

A fast, efficient repair service with collection and delivery available

Contact Nikki Antoniou on

01-388 5392 72 Eversholt Street, London NW1 1BY

Loudspeaker Cabinet Fittings

From Adam Hall Supplies: Coverings & frets • flight case parts Celestion power speakers Rean jacks & fittings • P&N stands Send 30p PO/cheque for Illustrated catalogue

ADAM HALL SUPPLIES LTD Unit M. Carlton Court, Grainger Road. Southend-on-Sea Essex



CLASSIFIED ADS CLASSIFIED ADS RING SANDRA & 0223

INNER LONDON EDUCATION AUTHORITY

LONDON COLLEGE OF FURNITURE 41/71 Commercial Road London E1 1LA

LECTURER 1 -MUSICAL ELECTRONICS

The College's Department of Musical Instrument Technology has become a unique establishment in the field of instrument making, offering a range of advanced and non-advanced courses of study validated by BETEC, and the City and Guilds.

The Department has 18 full-time teaching staff, supported by visiting lecturers and well equipped workshops, laboratories and other facilities.

Candidates should be well qualified, have some educational experience and proven success in an aspect of the music industry.

Salary: On an incremental scale within the range of £5,649, £9,735 plus £987 Inner London Allowance.

Further details and application forms are available from The Clerk to the Governors at the College.

ILEA IS AN EQUAL OPPORTUNITIES EMPLOYER

CLASSIFIED ORDER FORM

Please insert the advertisement under the heading of

in the next issue of E&MM for.....insertions

l enclose Cheque/P.O. for £..... Cheques and Postal Orders should be made payable to: **ELECTRONICS & MUSIC MAKER**

| 1 | 2 | 3 | |
|----|----|----|--|
| 4 | 5 | 6 | |
| 7 | 8 | 9 | |
| 10 | 11 | 12 | |
| 13 | 14 | 15 | |
| 16 | 17 | 18 | |
| 19 | 20 | 21 | |
| 22 | 23 | 24 | |

ENTER EACH WORD OF YOUR CLASSIFIED LINEAGE IN EACH BLOCK. COST: 34p per word. Underline words required in bold (add 10p extra per word)

NAME ADDRESS TEL. NO. (DAY)

Send this form together with your cheque to: - E&MM CLASSIFIED, ALEXANDER HOUSE 1 MILTON RD., CAMBRIDGE CB4 1UY

THE FINE LINE

In the world of digital signal processors there is a fine line between processors that are "loaded" with features and those that are truly useful processing tools. Carefully designed signal processors have features and functions that are designed to work with each other logically and efficiently. This makes the digital processor easier to understand, to centrol, and ultimately to integrate into live musical situations.

It is this fine line that separates Ibanez digital signal processors from the competition. Each Ibanez digital processor, from the low-cost, full-function DM500 to the top-of-the-line DM2000, stands on its own as a strong, logical and useful processing system. And each is engineered to be the most cost effective processor in its class. So cross over that fine line to Ibanez digital signal processors—they're on your horizon.



DM1100 is the latest issue of Ibanez digital delay line, relative simple to operate. New setting of maximum delay time, 3,600 mms expands applications dramatically. Ibanez is fully committed to providing professional and amateur musi-

cians with the most powerful range of signal processors. Check out Ibanez and get the right and new tools for your job.



What do you want from an electronic drum kit?



We put this question to hundreds of drummers and got a unanimous reply: great sounds, total flexibility, visual appeal and a modest price tag.

So we armed the SDS 8 with the legendary Simmons

sound. We gave it separate channels for bass drum, snare drum, high, medium and low toms, each with an individually selectable factory pre-set sound and a highly versatile userprogrammable option.

We provided a remote footswitching

facility to change all channel pre-sets simultaneously, and incorporated a stereo mixer and individual audio outputs for

maximum flexibility.

We employed newly improved hexagonal drum pads, with softened playing surfaces, to allow unparalleled dynamic control and complete an electronic percussion system worthy of the name that revolutionised drums.

And the price tag? Well, perhaps we made just one compromise.

Simmons Electronics Limited