Build it for a fraction of the cost of commercial units! FOUR Circuit design features inside How the Universe began? An Alarming Clock design Audio Mixer project

1

91


91

1

and the second second

1

...NEWS....PROJECTS....MICROPROCESSORS....AUDIO..



Cabinet size 19.0"x15.7"x3.3"

ision not included in pric

The kit for this outstandingly practical design by John Adams published in a series of articles in Wireless World really is complete. Included in the PSICOMP 80 scientific computer kit is a professionally finished cabinet, fibre-glass double sided, plated-through-hole printed circuit board. 2 keyboards PCB mounted for ease of construction, IC sockets, high reliability metal oxide resistors, power supply using custom designed toroidal transformer. 2K Basic and 1K monitor in EPROMS and, of course, wire, nuts, bolts, etc.

KIT ALSO AVAILABLE AS SEPARATE PACKS for base carametric who with the spread facility precision of noised a presenting of the set in available as apparent pacts as (POI 116" vs. 125" (54.30. Historic Adv. 0. Himmaria in EPROMS (30.00. Threvide transfermer and power rapply components £17.50. Canned form region, and the states itself, restly basedbay fransfermer and power rapply components £17.50. Canned form region and computer including 0H0 SuperBoAND for whice It can be readily modified. Other packs listed in our FREE CATALOGUE.

#### **PSI COMP 80 Memory Expansion System**

Expansion up to 32K all inside the computer slown cabinet! By carefully thought out engineering a mother board with buffers and its own power supply (powered by the computer stransformer) enables up to 3 KK RAM or 8K ROM boards to be fitted neatly inside the computer cabinet. Connections to the mother board from the main board expansion contaits in mother and the paths. socket is made via a ribbon cable

Momer Board	Fibre glass double sided plated through hole P C 8 8 7" × 30" set of all components including all brackets fixing parts and ribbon cable with socket to connect to expansion plug E39.90
8K Static	Fibre glass double sided plated through hole
RAM board	PC8 5 6" x 4 8" £12.50
	Set of components including IC sockets plug
	and socket but excluding RAMs £11.20
	2114L RAM (16 required) £5.00
	Complete set of board components 16 RAMS
	£89.50
8K ROM board	Fibre glass double sided plated through hole PICIB 5.6'' x 4.8'' £12.40
	Set of components including IC sockets plug
	and socket but excluding ROMs £10.70
	2708 ROM (8 required) £6.00
	Complete set of board components 8 ROMs
	£68 50

PRICE STABILITY: Order with confide will honour all prices in this advertiseme

will honour all prices in this advertisement until January 315, 1981, if this month's advertisement is mentioned with your order. Errors and VAT rate changes excluded. EXPORT ORDERS: No VAT. Postage charged at actual cost plus £1 handling and

bocumentation. U.K. ORDERS. Subject to 15% surcharge for VAT. No charge is made for cantage or at current rate if changed.



COMP 80



Panel size 9.0" x 5.25" Depth 12.2"

#### **14 CHANNELS! NOISE GENERATOR!** LED PPM METERS! **SLEW RATE CONTROL!**

#### **2 OSCILLATORS! VOICED/UNVOICED DETECTOR!**

**COMPLETE KIT** 

NOW ONLY

£225 + VAT

## COMPLETE KIT ONLY £195 + VAT

Kit includes FREE foot control and test oscillator!

Like all our kits the t-i i V CODER really is complete — fully finished metal work, professional quality components (all resistors.2% metal oxide), nuts, bolts, etc. — even a 13A plugfKits also available as separate backs - See our Free Catalogue

OUR CATALOGUE IS FREE! WRITE OR PHONE NOW! **POWERTRAN ELECTRONICS** ANDOVER

PORTWAY INDUSTRIAL ESTATE ANDOVER, HANTS SP103NM ny price changes we 1981, if this month's

(STD 0264) 64455 SECURICOR DELIVERY: For this optional service (U.K. mainland only) add £2.50

SALES COUNTER: If you prefer to collect kit from the factory, call at Sales Counter. Coen 3a.m.=12 noon, 1=4.30 o.m. Monday-Thursday.

MANY MORE KITS ON PAGE 8



Pillar talk about hi-fi p.48

# The range grows bigger...better...

# New Profile Amplifiers - Two New Series



CHOOSE AN I.L.P MOSFET POWER AMP when it is advantageous to have a faster slew rate, lower distortion at higher frequencies, enhanced thermal stability, the ability to work with complex loads without difficulty and complete absence of cross-over distortion. I.L.P's

exclusive encapsulation technique within fully adequate heatsinks has been taken a stage further with specially developed computer-verified 'New Profile' extrusions. These ensure optimum operating efficiency from our new MOSFETS, and are easier to mount. Connection is via five pinson the underside. I. L. PMOSFETS ARE IDENTICAL IN PERFORMANCE TO THE COSTLIEST AMPLIPTIERS IN THIS EXCITING NEW CATEGORY BUT ARE ONLY AFRACTION OF PRICES CHARGED ELSEW HERE.

Model	Output Power RMS	Distor- tion Typical at 1KHz	Slew Rate	Rise Time	Signal/Noise Ratio DIN AUDIO	Price & VAT	- ILP POWER
M0S120	60W into 4-8Ω	0.005%	20V/µs	3µs	100d8	£25.88 +£3.88	AMPS ARE
M0S200	120W into 4-8Ω	0.005%	20V/µs	Зμв	100dB	£33.46 + £5.02	ENCAPSUL

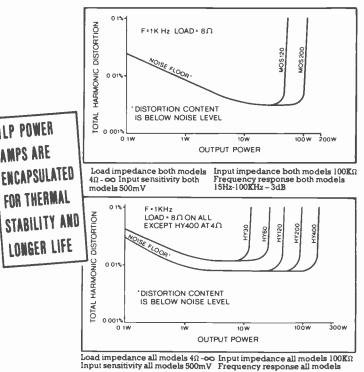
#### AAAAAAAAAAAAA



CHOOSE AN I.L.P BIPOLAR POWER AMP where power and price are first consideration while maintaining optimum performance with hi-fi quality and wide choice of models. From domestic hi-fi to disco and P.A., for instrument amplification, there is for the unexpressive and the discretion of the rest

an I.L. P Bipolar to fill the bill, and as withour new Mosfets, we have encapsulated Bipolars within our New Profile extrusions with their computer-verified thermal efficiency and improved mounting shoulders. Connections are simple, via five pins on the underside and with our newest pre-amps and power supply units, it becomes easier than ever to have a system layout housed the way you want it.

Model	Output Power RMS	Distor- tion Typical at 1KHz	Slew Rate	Rise Time	Signal/Noise Ratio DIN AUDIO	Price & VAT
HY30	15W into 4-8Ω	0.015%	15V/µs	5με	100dB	<b>£6.34</b> + 95p
HY60	30W into 4-8Ω	0.015%	15V/µs	5μs	100dB	£7.24 + £1.09
HY120	60₩ into 4-8Ω″	0.01%	15V/µs	5με	100dB	£ 15.20 + £ 2.28
HY200	120W into 4-8Ω	0.01%	15V/µs	5µs	100dB	£18,44 + £2.77
HY400	240W into 4Ω	0.01%	15V/µs	5µs	100dB	£27.68 + £4.15



#### 15Hz-50KHz-3dB

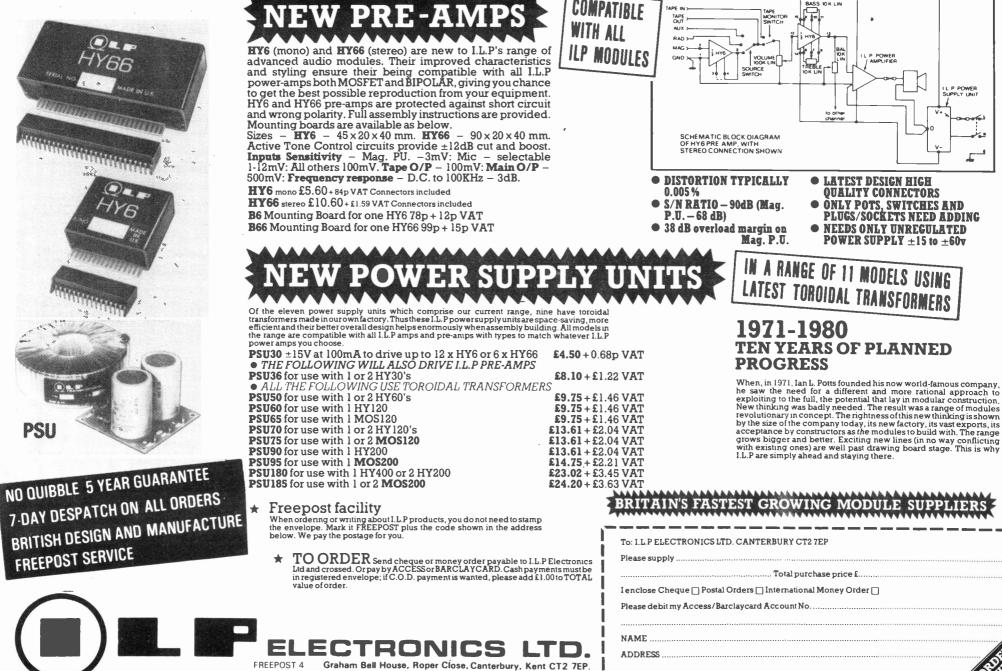


THE NEW PROFILE EXTRUSIONS The introduction of standard heatsink extrusion for all L.P. power amplifiers achieves many advantages:-Research shows they provide optimum thermal dissipation and stability. Slotted shoulders allow easy mounting; standardisation enables us to keep our prices competitive. Surfaces are matt black, anodised for lower thermal conductivity. Extrusions vary in size according to module number.



SIMPLY AHEAL SIMPLY AHEAL SIMPLY AHEAL SIMPLY AND STREET

HY60



BASS 10K LIN

L P POWER

SUPPLY UNI

Signature

PSU

10n         15n         22n         27n         5p;         33n         47n         68n         100n         7p;         150n         10p;         220n           330n         13p,         470n         17p;         680n         19p;         1 µ 22P;         1 µ 5 30p;         2 µ 2 3 4p.           TANTALUM BEAD CAPACITORS         POTENTIOMETERS: Rotary.         Carbon.         Tack         0.25W log & lin.         1 and         1 and         2 and         1 and         1 and         2 and         1 and         2 and         1 and         2 and         1 and         2 and         2 and         1 and         2 and         3 and         2 and         3 and	Acc	RANSISTOP           P         BC182           125         35           126         25           127         25           127         25           127         25           127         25           127         25           127         25           127         25           127         26           127         20           127         20           127         20           127         20           127         20           127         20           128         221           126         221           127         20           128         26213           129         75           2027         75           2027         75           2027         75           2027         75           2027         75           2027         75           2027         75           2028         60           2029         75           2029         78           204         20541	10         BF158         25           10         BF167         29           10         BF173         27           20         BF173         27           30         BF178         30           21         BF178         30           25         BF178         30           10         BF180         38           10         BF184         38           10         BF184         38           10         BF184         38           10         BF194         12           16         BF196         12           14         BF197         12           16         BF194         18           16         BF2244         29           16         BF257         32           34         BF2568         36           40         BF2564         36           15         BF2643         36           16         BF2448         29           16         BF2458         36           16         BF2567         32           34         BF2567         32           16         BF248         20 </th <th>NUE340         54           MJE371         70           MJE305         76           MJE3055         77           MPF102         66           MPF103         36           MPF104         38           MPF105         30           MPS405         24           MPS405         24           MPS405         25           MPS405         55           MPS406         00           MPS406         00           MPS406         00           MPS406</th> <th>TIP121         99           TIP122         99           TIP121         120           TIP125         90           TIP141         120           TIP145         120           TIP2555         90           TIS43         93           TIS44         45           TIS45         90           TIS45         90           TIS46         45           TIS46         91           ZIN301         13           ZIN302         18           ZIN303         16           ZIN303         16           ZIN303         16           ZIN303         16           ZIN303         16           ZIN303         16           ZIN303         18           ZIN303         18           ZIN530         18           ZIN550         25           ZIN550<th>2N2906 28 2N2907A 22 2N2907A 22 2N2907A 22 2N2926A 21 2N2926A 21 2N2926A 21 2N2926A 21 2N2926A 21 2N2926A 22 2N3926 24 2N3926 24 2N3926 24 2N3926 24 2N3926 10 2N3705 10 2N3705 10 2N3705 10 2N3706 10 2N3705 10 2N3707 10 2N3711 10 2N3711 10 2N3711 10 2N3711 10 2N3711 10 2N3711 10 2N3711 10 2N3711 10 2N3713 20 2N3820 45 2N3822 45 2N3824 65 2N3823 65 2N3825 15 2N3826 17 2N3905 17 2N4037 48 2N3905 17 2N4037 48 2N4037 48 2N4047 48 2N4047</th><th>2N5485 36 2N577 45 2N577 45 2N5879 190 2N5027 32 2N5388 150 2SD234 75 3N128 112 3N140 112 40311 60 40315 60 40315 60 40316 65 40317 60 40323 60 40323 60 40326 60 40326 40 40326 40 40326 40 40326 50 40347 90 40347 90 40347 90 40347 90 40347 90 40347 90 4035 50 40468 43 40361 50 40468 43 40468 43 40468 43 40468 43 40468 45 40467A 130 40468 45 40467A 130 40595 110 40595 110 40000 22595 100 40000 22595 100 40000 22595 100 40000 22595 100 40000 22595 100 40000 22595 100 40000 20595 100 40000 20595 100 40000 20595 100 40000 20595 10000000000000000000000000000000000</th></th>	NUE340         54           MJE371         70           MJE305         76           MJE3055         77           MPF102         66           MPF103         36           MPF104         38           MPF105         30           MPS405         24           MPS405         24           MPS405         25           MPS405         55           MPS406         00           MPS406         00           MPS406         00           MPS406	TIP121         99           TIP122         99           TIP121         120           TIP125         90           TIP141         120           TIP145         120           TIP2555         90           TIS43         93           TIS44         45           TIS45         90           TIS45         90           TIS46         45           TIS46         91           ZIN301         13           ZIN302         18           ZIN303         16           ZIN303         16           ZIN303         16           ZIN303         16           ZIN303         16           ZIN303         16           ZIN303         18           ZIN303         18           ZIN530         18           ZIN550         25           ZIN550 <th>2N2906 28 2N2907A 22 2N2907A 22 2N2907A 22 2N2926A 21 2N2926A 21 2N2926A 21 2N2926A 21 2N2926A 21 2N2926A 22 2N3926 24 2N3926 24 2N3926 24 2N3926 24 2N3926 10 2N3705 10 2N3705 10 2N3705 10 2N3706 10 2N3705 10 2N3707 10 2N3711 10 2N3711 10 2N3711 10 2N3711 10 2N3711 10 2N3711 10 2N3711 10 2N3711 10 2N3713 20 2N3820 45 2N3822 45 2N3824 65 2N3823 65 2N3825 15 2N3826 17 2N3905 17 2N4037 48 2N3905 17 2N4037 48 2N4037 48 2N4047 48 2N4047</th> <th>2N5485 36 2N577 45 2N577 45 2N5879 190 2N5027 32 2N5388 150 2SD234 75 3N128 112 3N140 112 40311 60 40315 60 40315 60 40316 65 40317 60 40323 60 40323 60 40326 60 40326 40 40326 40 40326 40 40326 50 40347 90 40347 90 40347 90 40347 90 40347 90 40347 90 4035 50 40468 43 40361 50 40468 43 40468 43 40468 43 40468 43 40468 45 40467A 130 40468 45 40467A 130 40595 110 40595 110 40000 22595 100 40000 22595 100 40000 22595 100 40000 22595 100 40000 22595 100 40000 22595 100 40000 20595 100 40000 20595 100 40000 20595 100 40000 20595 10000000000000000000000000000000000</th>	2N2906 28 2N2907A 22 2N2907A 22 2N2907A 22 2N2926A 21 2N2926A 21 2N2926A 21 2N2926A 21 2N2926A 21 2N2926A 22 2N3926 24 2N3926 24 2N3926 24 2N3926 24 2N3926 10 2N3705 10 2N3705 10 2N3705 10 2N3706 10 2N3705 10 2N3707 10 2N3711 10 2N3711 10 2N3711 10 2N3711 10 2N3711 10 2N3711 10 2N3711 10 2N3711 10 2N3713 20 2N3820 45 2N3822 45 2N3824 65 2N3823 65 2N3825 15 2N3826 17 2N3905 17 2N4037 48 2N3905 17 2N4037 48 2N4037 48 2N4047	2N5485 36 2N577 45 2N577 45 2N5879 190 2N5027 32 2N5388 150 2SD234 75 3N128 112 3N140 112 40311 60 40315 60 40315 60 40316 65 40317 60 40323 60 40323 60 40326 60 40326 40 40326 40 40326 40 40326 50 40347 90 40347 90 40347 90 40347 90 40347 90 40347 90 4035 50 40468 43 40361 50 40468 43 40468 43 40468 43 40468 43 40468 45 40467A 130 40468 45 40467A 130 40595 110 40595 110 40000 22595 100 40000 22595 100 40000 22595 100 40000 22595 100 40000 22595 100 40000 22595 100 40000 20595 100 40000 20595 100 40000 20595 100 40000 20595 10000000000000000000000000000000000
$ \begin{array}{c} \text{SV} 47\mu, 68, 100\ 25p, \text{SV} 100\ 20, \\ \text{SV} 47\mu, 68, 100\ 25p, \text{SV} 100\ 20, \\ \text{SV} 47\mu, 68, 100\ 25p, \text{SV} 100\ 20, \\ \text{SV} 47\mu, 68, 100\ 25p, \text{SV} 100\ 20, \\ \text{SV} 47\mu, 68, 100\ 25p, \text{SV} 100\ 20, \\ \text{SV} 47\mu, 69, 100\ 20, 000\ 0, 00\ 0\ 0, 00\ 0, 00\ 0, 00\ 0, 00\ 0, 00\ 0, 00\ 0, 00\ 0, 00\ 0, 00\ 0, 00\ 0, 00\ 0\ 0, 00\ 0, 00\ 0\ 0\ 0\ 0\ 0\ 0\ 0\ 0\ 0\ 0\ 0\ 0\$	6520         350         8C1           6522         650         BC1           6530         1350         BC1           6542         850         BC1           6544         1450         bc1           6545         1450         bc1           6592         2572         BC1           6690         700         BC1           6821         500         BC2           6852         485         BC3           6852         485         BC3           60804         499         BC1           80854         1195         BC1           801597         135         BC1           811596         135         BC1           8251         700         BC1           8253         1275         BC2           811597         1400         BC1           8253         1275         BC1           81597         1400         BC1           8195N         160         BC1           8197N         1500         BC1           8197N         1500         BC1           4X-5:1013         395         BC1	142         30         80124           143         30         80131           147         9         80132           1478         10         80133           1478         10         80133           1478         10         80133           148         9         80137           1492         10         80138           153         27         80139           154         27         80143           157         10         80148           158         10         80148           157         10         80148           158         10         80144           158         10         80144           158         10         80144           158         10         80144           158         10         80144           158         10         80144           158         10         80144           158         10         80246           170         15         80326           171         11         8043           172         11         8043           173         20	115         BFY51         23           48         BFY52         23           60         BFY53         32           61         BFY53         32           62         BFY55         32           64         BFY56         32           60         BFY56         32           60         BFY56         32           60         BFY56         32           60         BFY64         36           97         BBY39         40           40         BSX20         20           198         BSX26         34           175         BSX29         34           56         BSX78         46           BY050         100         BY050           85         BU105         170           85         BU206         200           76         E421         250           365         MB001         250           370         MJ490         170           3100         MJ2955         90           400         MJ2955         90	TIP29         38           TIP298         56           TIP290         56           TIP290         56           TIP290         56           TIP300         40           TIP308         50           TIP310         43           TIP3108         43           TIP314         45           TIP324         48           TIP332A         48           TIP334         78           TIP324         78           TIP335A         185           TIP336A         120           TIP336A         120           TIP336A         185           TIP336A         180           TIP336C         199           TIP414         60           TIP424         75	211307 65 211307 65 21131 300 211613 300 211613 300 2116718 2116718 2116718 2116728 2116745 2112745 21	2N4236 48 2N4264 24 2N4286 15 2N4289 18 2N4309 18 2N4314 68 2N4427 80 2N4427 80 2N4427 80 2N4427 80 2N4427 80 2N4427 80 2N4421 80 2N4421 80 2N4921 80 2N4921 80 2N4921 80 2N4921 80 2N4921 80 2N5102 125 2N5102 125 2N5172 45 2N5172 45 2N5180 45 2N519 75 2N5305 24 2N5458 36 2N5457 37 2N5477 37 2N5477 37 2N5477 37 2N5477 37 2N5477 37 2N547	2708 445p 271650 750p IM6402 (UART) 350p MM1702AQ 295p
3.40pf 10.80pf 25:190pf         30p         100.500pf 45p         400.1250pf 58p           GAS & SMOKE OETECTORS TGS 812 & 813 415p;         Socket 30p         Yes         Socket 30p           JACKSONS VARIABLE CAPACITORS TGS 812 & 813 415p;         Socket 30p         Yes         Socket 30p           JACKSONS VARIABLE CAPACITORS TGS 812 & 813 415p;         Socket 30p         Yes         Socket 30p           JACKSONS VARIABLE CAPACITORS TGS 812 & 813 415p;         Socket 30p         Yes         Socket 30p           JACKSONS VARIABLE CAPACITORS TGS 812 & 813 415p;         Socket 30p         Yes         Socket 30p           JOO 2008 / 16 350p         0.2 365pF 305p         Socket 30p         Socket 30p         Socket 30p           JACKSONS VARIABLE CAPACITORS TGS 30p         250p         Socket 30p         Socket 30p         Socket 30p           JOO 2008 / 16 350p         Socket 30p         Socket 30p         Socket 30p         Socket 30p           JOO 2038 / 16 350p         Socket 30p         Socket 30p         Socket 30p         Socket 30p           JOO 2038 / 16 30p         Socket 30p         Socket 30p         Socket 30p         Socket 30p           JOO 2038 / 16 30p         Socket 30p         Socket 30p         Socket 30p         Socket 30p           JOO 2030 / 10 / 15 01         Socket 30p	AY-5-23/76         BC1           AY-5-23/76         BC1           OMB123         195           AY-5-23/76         BC1           MC1448         90           MC1448         90           MC14411         1020           MC14411         1020           MC14411         1520           MC427-2         365           MK4027-3         365           MK4027-3         365           MK4027-3         365           MK4118-4         2099           MWS20ED         TBA           MWS20ED         TBA           MWS2165         CA300           MWS2166         CA302           MWS2167         365           MWS2168         CS302           SFF963644         1050           MS2216         1550           MS2216         1550           MS4027         325           SE0         CC71           MS4047         1063           SE0         CM71           SE0         CM72           SE0         CC77           SE0         CC72           SE0         CC72           SE0 <td>184         10         8         F115           28A         30         MC13           335         238         MC13           336         115         MC13           336         115         MC13           336         115         MC14           436         345         115         MC14           443         345         MC14         MC14           443         345         MC14         MC14           446         246         MC14         MC14           446         246         MC14         MC14           446         246         MC14         MC14           447         MC14         MC14         MC14           448         246         MC14         MC14           448         246         MC14         MC14           450         MC51         MC17         MC14           450         MC53         MC33         MC17           451         MC17         MC14         MC34           300         90         MC34         MC34           310         90         MC37         MC56           2161         150</td> <td>35         MJET80         130           JAP         260         8X or 8X11           DP         150         18A851           12PC         18A851         18A850           38         45         18A800           38         45         18A800           39         05         18A850           39         05         18A800           39         05         18A800           39         05         18A800           39         05         18A800           39         05         1743900           30         1747700         30           30         150         170A1024           300         152         170A1023           301         120         170A1024           302         120         170A1024           303         135         10A2030           315         10A2030         100152           303         120         1084CN           304         275         1082CP           2256         200         1004CN           325         XR2266         3982           326         XR2266         3982</td> <td>TIP1 20         Yet 7           250         7437           150         7438           150         7439           150         7430           150         7430           150         7440           150         7447           250         7443           250         7443           250         7445           250         7445           250         7445           250         7445           250         7445           310         7448           575         7450           320         7454           320         7454           320         7454           320         7454           320         7454           320         7454           320         7454           320         7454           320         7475           542         7480           90         7475           120         7482           2100         7483           350         7489           7400         1           12         7410     &lt;</td> <td>33         74188         2999           331         74180         135           557         74190         135           550         74191         135           550         74191         135           550         74191         135           560         74191         105           960         74195         198           74196         198         185           74197         190         198           74248         195         33           74248         195         3424           74248         195         34248           74248         195         34242           74248         195         34248           74248         120         120           50         74274         120           50         74278         270           99         74278         270           90         74283         150           92         74278         283           55         74285         385           56         74285         385           57         74285         385           57</td> <td>2N5459         36           74L00         68           74L00         68           74L00         69           74L30         50           74L75         145           74L75         145           74L73         325           74L747         300           74L73         325           74L73         325           74123         325           5132         138           5132         138           5132         138           5132         138           5132         326           5132         326           5132         138           5134         340           5138         210           5262         840           5281         540           5282         13           5021         135           5262         810           5273         15           5047         115           5047         12           503         13           1502         13           1502         13           1504         16     <td>LS76         45           LS78         60           LS83         105           LS85         30           LS86         33           LS81         105           LS81         105           LS91         125           LS93         105           LS91         126           LS93         105           LS93         105           LS93         105           LS93         105           LS93         105           LS93         105           LS12         40           LS114         40           LS123         75           LS124         100           LS125         45           LS132         90           LS132         90           LS134         120           LS135         90           LS145         120           LS145         120           LS155         96           LS164         170           LS165         96           LS164         185           LS165         96      LS164         175      L</td></td>	184         10         8         F115           28A         30         MC13           335         238         MC13           336         115         MC13           336         115         MC13           336         115         MC14           436         345         115         MC14           443         345         MC14         MC14           443         345         MC14         MC14           446         246         MC14         MC14           446         246         MC14         MC14           446         246         MC14         MC14           447         MC14         MC14         MC14           448         246         MC14         MC14           448         246         MC14         MC14           450         MC51         MC17         MC14           450         MC53         MC33         MC17           451         MC17         MC14         MC34           300         90         MC34         MC34           310         90         MC37         MC56           2161         150	35         MJET80         130           JAP         260         8X or 8X11           DP         150         18A851           12PC         18A851         18A850           38         45         18A800           38         45         18A800           39         05         18A850           39         05         18A800           39         05         18A800           39         05         18A800           39         05         18A800           39         05         1743900           30         1747700         30           30         150         170A1024           300         152         170A1023           301         120         170A1024           302         120         170A1024           303         135         10A2030           315         10A2030         100152           303         120         1084CN           304         275         1082CP           2256         200         1004CN           325         XR2266         3982           326         XR2266         3982	TIP1 20         Yet 7           250         7437           150         7438           150         7439           150         7430           150         7430           150         7440           150         7447           250         7443           250         7443           250         7445           250         7445           250         7445           250         7445           250         7445           310         7448           575         7450           320         7454           320         7454           320         7454           320         7454           320         7454           320         7454           320         7454           320         7454           320         7475           542         7480           90         7475           120         7482           2100         7483           350         7489           7400         1           12         7410     <	33         74188         2999           331         74180         135           557         74190         135           550         74191         135           550         74191         135           550         74191         135           560         74191         105           960         74195         198           74196         198         185           74197         190         198           74248         195         33           74248         195         3424           74248         195         34248           74248         195         34242           74248         195         34248           74248         120         120           50         74274         120           50         74278         270           99         74278         270           90         74283         150           92         74278         283           55         74285         385           56         74285         385           57         74285         385           57	2N5459         36           74L00         68           74L00         68           74L00         69           74L30         50           74L75         145           74L75         145           74L73         325           74L747         300           74L73         325           74L73         325           74123         325           5132         138           5132         138           5132         138           5132         138           5132         326           5132         326           5132         138           5134         340           5138         210           5262         840           5281         540           5282         13           5021         135           5262         810           5273         15           5047         115           5047         12           503         13           1502         13           1502         13           1504         16 <td>LS76         45           LS78         60           LS83         105           LS85         30           LS86         33           LS81         105           LS81         105           LS91         125           LS93         105           LS91         126           LS93         105           LS93         105           LS93         105           LS93         105           LS93         105           LS93         105           LS12         40           LS114         40           LS123         75           LS124         100           LS125         45           LS132         90           LS132         90           LS134         120           LS135         90           LS145         120           LS145         120           LS155         96           LS164         170           LS165         96           LS164         185           LS165         96      LS164         175      L</td>	LS76         45           LS78         60           LS83         105           LS85         30           LS86         33           LS81         105           LS81         105           LS91         125           LS93         105           LS91         126           LS93         105           LS93         105           LS93         105           LS93         105           LS93         105           LS93         105           LS12         40           LS114         40           LS123         75           LS124         100           LS125         45           LS132         90           LS132         90           LS134         120           LS135         90           LS145         120           LS145         120           LS155         96           LS164         170           LS165         96           LS164         185           LS165         96      LS164         175      L

ETI DECEMBER 1980

6

# WATFORD ELECTRONICS


#### **COMPUTER CORNER**

SUPERBOARD # Ready-built and tested     Only £150	Cassette wit
PSU 5V/3A (for above incl. RF Modulator) £25	Waters)
610 Expansion Board (8K RAM) expandable to 24K £150	<ul> <li>SOFTY.</li> <li>nects direct</li> <li>Kit</li> </ul>
CHALLANGER <sup>†</sup> P (Superboard cased with PSU) £188	Ready-built PSU for abo
Extra 4K RAM (8x2114) £18	UHF Mo UHF Modu
Plastic Case Black, fits UR101 Superboard.	
NASCOM IL etc £25	KEYPAL
SUPERPRINT 800.         80 column Hugh Performance Impact Printer.         Ideal for PET.         NASCOM,           UK101.         Superboard.         TRS80 etc.         only £325	● Full ASC
VIDEO GENILE based on TRS80. Utilises Z80. 12K level II Basic 16K RAM incl. Cassette Deck £290	● 10x C12 (P&P is ex Demo or w

ALC: N	<ul> <li>STRINGY FLOPPY. Combines econo Cassette with speed &amp; reliability of DISC (in wafers)</li> </ul>	omy of ncl. 20 £169
	SOFTY, Intelligent SPROM Programme nects directly to TV. Develop, copy, Burn Ef- Kit Ready-built and tested PSU for above (Built)	er Con- PROMS £99 £120 £20
	UHF Modulators 6MHz     UHF Modulators 8MHz	280p 450p
	• KEYPADS 4 x 4 matrix	350p
	Full ASCH coded 56 Key Keyboard Mod	756 £40

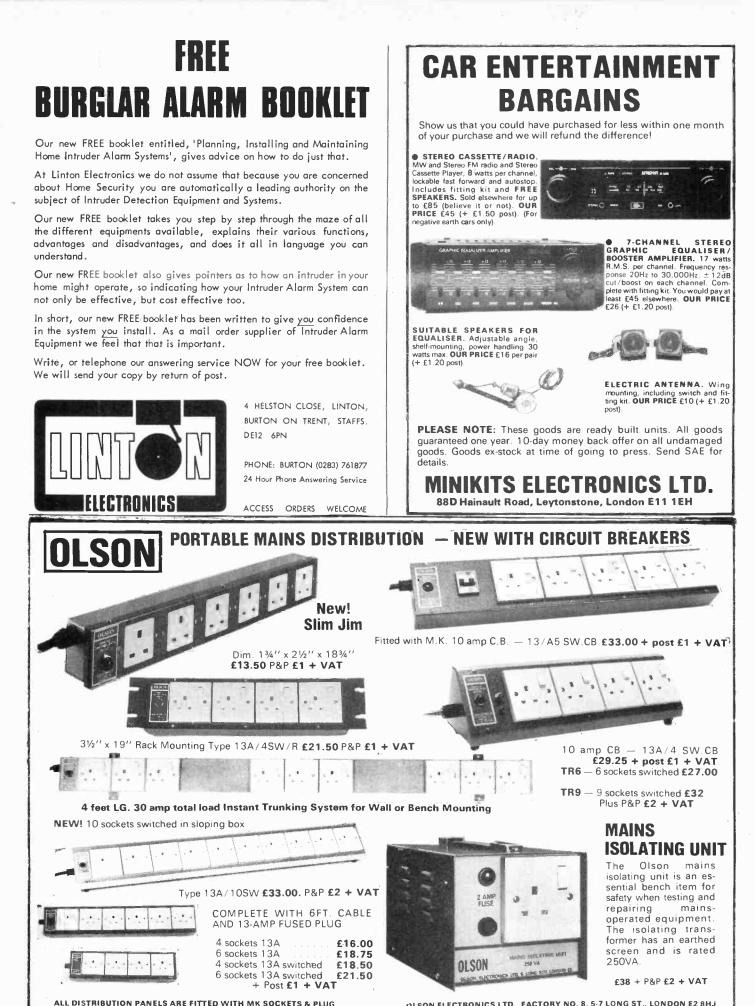
 10x C12 Cassettes in Rack £5.50 (P&P is extra on all items) Call in at our shop for Demo or write in for leaflets

SPST on / off 54 SPST biased 8 DPDT 6 tags 7	1, 1, 1, 1, 1, 1, 1, 1, 1, 1, 1, 1, 1, 1	IDE 250V:         14p           OPOT         14p           DPDT c/over         15p           A DPDT         13p           DSH Button         24p           DSH Button         24p           DSH Button         24p           DSH Button         13p           DSH Button         13p           USH Button         12p           RM Momentary         12p           UNIN Non Locking         ush to Make           USH Brak         25p           USH SWITCHES         15p           Way 85p, 6 way 5p;         8way 115p	able Stop S Wafers Mains Swit Break Befe way 3p/4 Spacer and <b>ROTARY</b> 1 pole/2 t way, 4 pol <b>ROTARY</b>	Make your own multiway Shafting Assembly Accor- tch DPST to tit ore Make Wafers 1 pole 4 way 4p/3 way 6p/2 w 4 Screen (Adjustable Stop) to 12 way 2p/2 to 6 wa te /2 to 3 way : Mans 250V AC: 4 Amp "D'CONNECTORS to Sockets Covers 95p 128p — 135p 155p 150p 198p 284p 170 290p 398p 185	nmodate up to 6 90p 40p /12 way 2p/6 yay 6p y, 3 pole/2 to 4 43p 52p (Cannon type)
CRYSTALS 100KHz 323 455KHz 383 1.008M 395 1.28MHz 323 1.008M 395 1.28MHz 323 1.8MHz 323 1.8MHz 323 1.8MHz 323 1.8MHz 323 1.8MHz 323 2.4575MHz 362 3.2768M 323 3.57954M 323 3.57954M 195 4.000MHz 323 4.032MHz 323 4.032MHz 323 4.032MHz 323 4.032MHz 323 4.032MHz 323 5.556M 323 5.556M 323 5.556M 323 5.556M 323 5.556M 323 5.556M 323 5.556M 323 1.00MHz 323 1	TRANSFO 6.0.6V, 9( 3VA: 0.6V 8VA: 6V- 12V: 3A, 1 20V- 3A 24VA: 6V 12V-3A 24VA: 6V 12V-2A, 1 20V-6A 50V-6A 12V-2A, 1 12V-2A, 1	RMERS (Mains Prim.           19V, 12-0-12V 100mA           19V, 12-0-12V 100mA           19V, 12-0-12V 100mA           19X, 12-0-12V 100mA           19X, 12-0-12V 100mA           13A, 45V-13A, 6V-25A           13A, 45V-13A, 6V-2V-2A, 15V           2V-5A, 15V-4A, 15V           2V-5A, 15V-4A, 15V           2V-1A, 15V-8A, 15V           2V-1A, 15V-8A, 15V-33           12V-4A, 12V-4A, 15           120V-4A, 12V-4A, 13           12V-4A, 12V-4A, 13           12V-4A, 12V-4A, 13           12V-4A, 12V-4A, 14           12V-12A, 30V-11, 24A, 30V-11, 24A, 20V-13, 24V-13, 20V-14A, 15           140V-1, 25A, 50V-14, 20V-24A, 15           140V-1, 25A, 50V-14, 20V-24A, 15           1445P, 7901           1445P, 7901           145P, 7901           145P, 7901           145P, 7911           145P, 7911	95p           2.4A, 12V, 3A           150p           2.4A, 12V, 3Z           1.2A 6V, 12A, 215p           1.2A 6V, 12A, 345p           345p           35p           360p           36p           20p           36p           300v.12A, 20v           30v.12A, 20v           30v.12A, 20v           30v.12A, 20v           30v.14A, 20v           30v.15A, 3	3x2x1"         P           3x2x1"         55           2%x5%x1%"         75           4x24x1%"         75           4x25%x11%"         100           4x25%x11%"         107           5x4x2"         107           5x4x2"         110           7x5x2%"         115           8x6x3"         185           10x7x3"         240           10x4%x3"         228	PANEL METERS F5D 60x46x 35mm 0-50µA 0-50µA 0-500µA 0-500µA 0-500A 0-500mA 0-28V 0-500mA 0-28V 0-500wA 0-28V 0-500µA 0-50µA 0-50µA 0-50µA 0-100µA 0-500µA 0-100µA 0-500µA 0-100µA 0-500µA 0-500µA
12MHz 3922 14.31818M 362 18.432M 323 20.0MHz 323 27.648M 323 38.6667M 323 38.6667M 323 39.6667M 323 48.0MHz 323 100.00MHz 323 100.00MHz 323 100.00MHz 323 100.00MHz 323 ETI Projects: Parts available for: Digital Test Meter, DM900, 60W Amplifier System. Send SAE plus 5p for list.	1A TO2 5V 780 12V 781 15V 781 18V 781 24V 782 100mA	20 Plastic Casing 5 60p 79 2 60p 79 5 60p 79 5 60p 79 4 60p 79 4 60p 79 4 60p 79 4 50p 79 4 50p 79 5 30p 79 1 30p 7	12 65p Sd 15 65p Gr 18 65p LD 55 65p B 10 55 65p B 10 55 65p B 12 65p LS 15 65p QP 12 65p LS 15 65p QP 15 65p QP 15 65p QP 15 65p QP 15 65p QP 15 00 15 000	uare LEOs, Red.         TIL:           uare LEOs, Red.         30           1271 Infra Red.         40           TL2DS Detector         90           TL32 Infra Red         65           TL32 Infra Red         05           TL32 Infra Red <t< td=""><td>egment Displays 307 675 312 3" CA 105 313 3" CC 105 321 5" CA 115 322 5" CC 115 904 3" CC 99</td></t<>	egment Displays 307 675 312 3" CA 105 313 3" CC 105 321 5" CA 115 322 5" CC 115 904 3" CC 99
LS245 350 LS247 135 LS248 135 LS248 135 LS253 135 LS253 135 LS258 135 LS258 125 LS258 120 LS259 180 LS276 180 LS276 180 LS276 180 LS276 180 LS276 180 LS279 88 LS280 250 LS279 80 LS283 90 LS298 215 LS298 215 LS298 215 LS298 215 LS298 215 LS298 215 LS202 175 LS302 175 LS302 175 LS324 200 LS324 200 LS325 315 LS346 115 LS347 115 LS347 115 LS347 115 LS348 110 LS352 115 LS346 65 LS366 65 LS366 65 LS366 65	4001 1 4002 2 4006 9 4007 2 4008 8 4009 4 4010 4 4011 2 4012 4 4013 4	$\begin{array}{cccccccccccccccccccccccccccccccccccc$	4053         80           4054         130           4055         138           4056         138           4056         138           4056         138           4057         2656           4059         579           4060         132           4061         122           4062         99           4063         122           40667         433           4067         24070           4070         3           4077         2           4075         2           4075         2           4076         9           4077         2           4077         2           4077         2           4077         2           4077         2           4077         2           4077         2           4077         2           4077         2           4077         2           4075         2           4082         2           4082         2           4085         9           4086	$\begin{array}{cccccccccccccccccccccccccccccccccccc$	$\begin{array}{c} 4521\\ 4522\\ 4522\\ 527\\ 150\\ 4526\\ 150\\ 4528\\ 120\\ 4528\\ 120\\ 4528\\ 120\\ 4528\\ 120\\ 4528\\ 120\\ 4528\\ 120\\ 4534\\ 165\\ 4534\\ 165\\ 4534\\ 165\\ 4534\\ 165\\ 4534\\ 175\\ 4544\\ 150\\ 4554\\ 175\\ 4544\\ 175\\ 4566\\ 190\\ 4556\\ 290\\ 4566\\ 295\\ 4566\\ 190\\ 4566\\ 295\\ 4566\\ 190\\ 4566\\ 295\\ 4566\\ 295\\ 4566\\ 295\\ 4566\\ 295\\ 4566\\ 295\\ 4566\\ 295\\ 4566\\ 295\\ 4566\\ 295\\ 4568\\ 100\\ 200\\ 100\\ 100\\ 100\\ 95\\ 100\\ 100\\ 100\\ 100\\ 100\\ 95\\ 100\\ 100\\ 100\\ 100\\ 100\\ 100\\ 100\\ 10$



- B EXP 300 The most widely sold breadboard in the UK;
- for the serious hobbyist. £5.75
- C EXP 600.6" centre channel makes this the Microprocessor Breadboard. £6.30
- D EXP 4B An extra 4 bus-bars in one unit. £2.30
- E EXP 325 Built in bus-bars accepts 8, 14, 16 and up to 22 pin ICS. £1.60
- F EXP 350 270 contact points, ideal for working with up to 3 x 14 pin DIPS. £3.15
- G PB6 Professional breadboard in easily assembled kit form. £9.20 (Not illustrated.)
- H PB 100 Kit form breadboard recommended for students and educational uses. £11.80 (Not illustrated.)

BREA	ADBOARD	pre-drilled 2. EXP 302 w scratchboar 3. EXP 303 w an EXP 300 4. EXP 304 w	PCB — £1.32 which includes three of workpads — £1.6 which includes three of solderless breadbo which includes four i	items. Three 50-sheet 88 items. Two matchboards a aard — £8,60. items. Two matchboards a
_	or Tel: (0799) 21682 with your card number and your order will be in the post immediately. A EXP 650 Qnty. Reqd. B EXP 300 Qnty. Reqd. £5.00 C EXP 600 Qnty. Reqd. D EXP 4B £3.50 C EXP 600 Qnty. Reqd. £3.50 C EXP 325 Qnty. Reqd. E EXP 325 Qnty. Reqd. G PB6 Qnty. Reqd. H PB 100 Qnty. Reqd. £11.73 Experimentor System			
	MORR	OW'S	TOOL	S TODA
	5	Ur Sa Te	nit 1, Shire H ffron Walden el: Saffron W	Hill Industrial Est n, Essex CB11 3A (alden (0799) 216
NAM	1E			
	RESS			
~~~				
	lose cheque/PO f	or £		
l enc or de No. or T	ebit my Barclayca el: (0799) 21682 immediately. A EXP 650	ard, Access, Amer	Exp. dat umber and your B EXP 300	e order will be in the
l enc or de No. or T	ebit my Barclayce el: (0799) 21682 immediately. A EXP 650 £5,00 C EXP 600	with your card n Qnty, Regd.	Exp. dat number and your B EXP 300 £7.76 D EXP 4B	e order will be in the Qn ty. Reqd.
l enc or de No or T	Ebit my Barclayce el: (0799) 21682 immediately. A EXP 650 £5.00 C EXP 600 £8.39 E EXP 325	ard, Access, Amer with your card n Qnty. Regd. Qnty. Regd.	Exp. dat umber and your B EXP 300 £7.76 D EXP 4B £3.50 F EXP 350	e order will be in the Qn ty . Reqd . Qn ty . Reqd .
l enc or de No or T	Ebit my Barclayce el: (0799) 21682 immediately. A EXP 650 £5.00 C EXP 600 £8.39 E EXP 325 £2.70 G PB6	ard, Access, Amer with your card n Qnty. Reqd. Qnty. Reqd. Qnty. Reqd.	Exp. dat umber and your B EXP 300 £7.76 D EXP 48 £3.50 F EXP 350 £4.48 H PB 100	e order will be in the Qnty. Reqd. Qnty. Reqd. Qnty. Reqd.
I enc or de No or T post	ebit my Barclaycz immediately. A EXP 650 £5.00 C EXP 660 £8.39 E EXP 325 £2.70 G PB6 £11.73	ard, Access, Amer with your card n Qnty. Reqd. Qnty. Reqd. Qnty. Reqd. Qnty. Reqd.	Exp. dat umber and your B EXP 300 £7.76 D EXP 48 £3.50 F EXP 350 £4.48 H PB 100	e order will be in the Qnty. Reqd. Qnty. Reqd. Qnty. Reqd.
I enc or de No or T post	ebit my Barclaycz immediately. A EXP 650 £5.00 C EXP 660 £8.39 E EXP 325 £2.70 G PB6 £11.73	ard, Access, Amer with your card n Qnty. Reqd. Qnty. Reqd. Qnty. Reqd. Qnty. Reqd.	Exp. dat umber and your B EXP 300 £7.76 D EXP 48 £3.50 F EXP 350 £4.48 H PB 100	e order will be in the Qnty. Reqd. Qnty. Reqd. Qnty. Reqd.
I enc or de No or T post	ebit my Barclayce el: (0799) 21682 immediately. A EXP 650 £5.00 C EXP 600 £8.39 E EXP 325 £2.70 G PB6 £11.73 Experimentor Sy 1 EXP 300 PC	ard, Access, Amer with your card n Qnty. Reqd. Qnty. Reqd. Qnty. Reqd. Qnty. Reqd. stem	Exp. dat The second se	e order will be in the Qnty. Reqd. Qnty. Reqd. Qnty. Reqd. Qnty. Reqd.



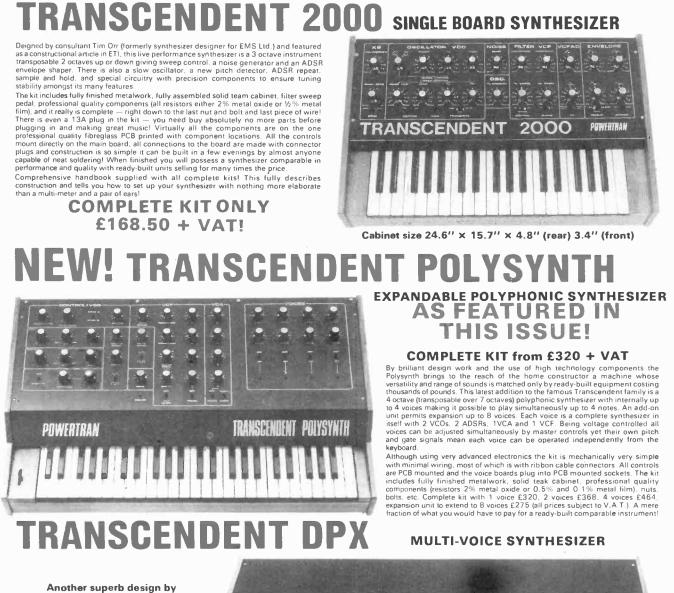
OLSON ELECTRONICS LTD., FACTORY NO. 8, 5-7 LONG ST., LONDON E2 8HJ TEL. 01-739 2343

**ETI DECEMBER 1980** 

8

Send for details of complete range





Another superb design by synthesizer expert Tim Orr published in Electronics Today International

COMPLETE KIT ONLY £299 + VAT!



#### Cabinet size 36.3" × 15.0" × 5.0" (rear) 3.3" (front)

The Transcendent DPX is a really versatile 5 octave keyboard instrument. These are two audio outputs which can be used simultaneously. On the first there is a beautiful harpsichord or reed sound—fully polyphonic, i e you can play chords with as many notes as you like. On the second output there is a wide range of different voices, still fully polyphonic. It can be as traightforward piano as a honky tonk piano or even a mixture of the two! Alternatively you can play strings over the whole range of the keyboard or brass over the whole range of the keyboard or brass over the whole range of the keyboard or brass over the whole range of the keyboard or brass over the whole range of the keyboard or brass over the whole range of the keyboard or brass sounds and livoices you can switch in circuitry to make the keyboard touch sensitive! The harder you press down a key the louder it sounds— just like an acoustic piano. The digitally controlled multiplexed system makes practical touch sensitivity with the complex dynamics law necessary for a high degree of realism. There is a master volume and tone control, a separate control for the brass sounds and also a vibrato circuit with variable depth control together with a variable delay control so that the vibrator comes in only after waiting a short time e list truck for even more realistic string sounds.

To add interest to the sounds and make them more natural there is a chorus / ensemble unit which is a complex phasing system using CCD (charge coupled device) analogue delay lines. The overall effect of this is similar to that of several acoustic instruments playing the same piece of music. The ensemble circuitry can be switched in with either strong or mild effects. As the system is based on digital circuitry digital data can be easily taken to and from a computer (for storing and playing back accompaniments with or without pitch or key change, computer composing, etc., etc.).

Although the DPX is an advanced design using a very large amount of circuitry, much of it very sophisticated, the kit is mechanically extremely simple with excellent access to all the circuit boards which interconnect with multiway connectors, just four of which are removed to separate the keyboard circuitry and the panel circuitry from the main circuitry in the cabinet. The kit includes fully finished metalwork, solid teak cabinet, professional quality components (all resistors 2% metal oxide), nuts, bolts, etc., even a 13A plug!



MANY MORE KITS ON PAGE 115. MORE KITS AND ORDERING INFORMATION ON INSIDE FRONT COVER

All projects on this page can be purchased as separate packs, e.g. PCBs, components sets, hardware sets, etc. See our free catalogue for full details and prices

# DIGEST

# Hi-Fi At Your Hip

Yup! It had to happen. Binatone have produced the cheap alternative to Sony's Stowaway portable cassette player. Called the HipFi, it will retail at £59.95. Backed by a nationwide advertising campaign, it has loads of facilities:- separate volume control for each channel, tone control, add-on headphones (optional extra), fast forward and rewind with cue and review, fold flat headphones for easy carrying and a direct talk line for communicating with the outside world. The three pencil alkaline batteries provide approximately eight hours playing time. See this month's Audiophile for further details.



# IMPORTANT NOTICE

Readers have recently confused Electronics Today Limited as being associated with the ownership of our magazine, Electronics Today International. Our magazine is owned by Modmags Limited, part of the Argus Press Holdings Limited Group of Companies. Electronics Today Limited advertises in our Magazine, as "Metac", but so as to prevent any further confusion we wish to make it clear that Electronics Today Limited is not owned or managed by any member of the Argus Press Holdings Limited Group of Companies.

# **Multi Purpose**

Further to our recent Digital Multimeter Survey, we have received details of Thurlby Electronics Ltd's new Model 1503 434 digit LCD Multimeter. It has an unusually long scale length of 32,768 counts (± 15 bits) and this enables it to monitor a 1 mV change in a 30 V power rail. Thirty measuring ranges are provided covering the five basic functions of DC and AC voltage, DC and AC current and resistance. Diode test and frequency measurement functions are also included. Maximum voltage input is 1200 V and current can be measured up to 10 A continuous, 25 A short term. The 1503 is an entirely British design and sells for £139. For further information contact Thurlby Electronics Ltd, Suite 1, Coach Mews, The Broadway, St Ives, Huntingdon, Cambs, PE17 4BN.





Whatever aspect of electronics you're into, make sure you're in London in November for this year's Breadboard exhibition. From CB to home computing,

# Jaws-OK Style

OK Machine & Tool's new 'AD' wire dispenser comes complete with its own teeth. It's a heavy duty cutting and stripping wire dispenser with precision ground steel cutters and die stamped stripping blade. The strip length can easily be adjusted from 9½-51 mm and the stripping blades can be changed to handle 24 or 30 AWG (0.5 or 0.25 mm) wire. 24 and 30 AWG dispensers are available with 15.2 and 30.5 m of wire respectively. Both offer a choice of insulation colour.

The transparent case nicely avoids that embarrassing situation when you sit down to do a job, pull out a length of wire and find that you're holding the last four inches of wire in your hand. You can see through OK's dispenser how much wire is left on the roll. Refill rolls are available and easily fitted.

For more information on the 'AD' cutting and stripping wire soldering to synthesisers demonstrations, special offers it's all at Breadboard 80.

The exhibition runs for five days — the doors open at 10.00 am on November 26th (watch the electronics Press for full details). Don't miss it.

dispenser contact OK Machine & Tool (UK) Ltd, Dutton Lane, Eastleigh, Hampshire SO5 4AA.



NEWS

7402         12p           7402         12p           7404         14p           7405         18p           7406         36p           7408         17p           7408         17p           7409         19p           7411         24p           7412         20p           7414         40p           7412         20p           7414         40p           7420         17p           7421         40p           7422         22p           7423         34p           7426         30p           7423         34p           7424         40p           7425         30p           7433         30p           7433         30p           7433         30p           7442         60p           7443         112p           7444         112p           7445         10p           7445         10p           7445         10p           7445         30p           7445         30p           7445         30p </th <th>order value arclaycard</th> <th></th> <th>93 SERIES         745 SE           9301         160p         74500           9302         175p         74504           9308         316p         74505           9310         275p         74504           9311         275p         74504           9311         165p         74520           9311         275p         74510           9312         165p         74530           9314         165p         74530           9321         225p         74337           9322         150p         74511           LINEAR ILC         Ath 10212         600p           Ath 10313         600p         Ath 3131           Ath 10313         600p         Ath 3131           Ath 10313         600p         Ath 3135           Ath 10313         600p         Ath 3135           Ath 3131         600p         Ath 3135           Ath 31315         600p         Ath 3136           Ath 3130E         90p         CA3008         225p           CA3086         225p         CA3090AO         3520           CA3160E         100p         CA3160E         100p           CA3188E<!--</th--><th>600         745114         1200           600         745124         3000           759         745132         250           750         745132         250           900         745174         2500           900         745174         2500           900         745174         2500           900         745174         2500           900         745174         2500           900         745174         2500           900         745174         2500           900         745174         2500           900         745174         2500           900         745174         2500           9120         745273         5000           743312         1200         745373           7430312         1500         7500           74100         1200         7550           74200         7550         700           74555         200         700           74566         1300         700           74566         1400         700           74705         74205         7440           744126         720</th><th>2102-21 21078 21174 21174 21174 21174 2114 2114 2114 2114 2114 2114 2114 2114 2114 2114 2114 2114 2114 2114 2114 2114 2114 2114 2114 2114 2114 2114 2114 2114 2114 2114 2114 2114 2114 2114 2114 2114 2114 2114 2114 2114 2114 2114 2114 2114 2114 2114 2114 2114 2114 2114 2114 2114 2114 2114 2114 2114 2114 2114 2114 2114 2114 2114 2114 2114 2114 2114 2114 2114 2114 2114 2114 2114 2114 2114 2114 2114 2114 2114 2114 2114 2114 2116 2107 2107 2107 2107 2107 2107 2107 2107 2107 2107 2107 2107 2107 2107 2107 2107 2107 2107 2107 2107 2107 2107 2107 2107 2107 2107 2107 2107 2107 2107 2107 2107 2107 2107 2107 2107 2107 2107 2107 2107 2107 2107 2107 2107 2107 2107 2107 2107 2107 2107 2107 2107 2107 2107 2107 2107 2107 2107 2107 2107 2107 2107 2107 2107 2107 2107 2107 2107 2107 2107 2107 2107 2107 2107 2107 2107 2107 2107 2107 2107 2107 2107 2107 2107 2107 2107 2107 2107 2107 2107 2107 2107 2107 2107 2107 2107 2107 2107 2107 2107 2107 2107 2107 2107 2107 2107 2107 2107 2107 2107 2107 2107 2107 2107 2107 2107 2107 2107 2107 2107 2107 2107 2107 2107 2107 2107 2107 2107 2107 2107 2107 2107 2107 2107 2107 2107 2107 2107 2107 2107 2107 2107 2107 2107 2107 2107 2107 2107 2107 2107 2107 2107 2107 2107 2107 2107 2107 2107 2107 2107 2107 2107 2107 2107 2107 2107 2107 2107 2107 2107 2107 2107 2107 2107 2107 2107 2107 2107 2107 2107 2107 2107 2107 2107 2107 2107 2107 2107 2107 2107 2107 2107 2107 2107 2107 2107 2107 2107 2107 2107 2107 2107 2107 2107 2107 2107 2107 2107 2107 2107 2107 2107 2107 2107 2107 2107 2107 2107 2107 2107 2107 2107 2107 2107 2107 2107 2107 2107 2107 2107 2107 2107 2107 2107 2107 2107 2107 2107 2107 2107 2107 2107 2107 2107 2107 2107 2107 2107 2107 2107 2107 2107 2107 2107 2107 2107</th><th>BFR41         2           BFR41         2           BFR47         3           BF750</th><th>Op         TIP54         160p           100p         TIP524         160p           100p         TIP122         130p           0p         TIP122         130p           0p         TIP122         130p           0p         TIP124         130p           0p         TIP124         130p           0p         TIP124         130p           0p         TIP124         130p           0p         TIP4055         78p           150p         ZTX500         13p           15p         ZTX500         13p           15p         ZTX502         18p           15p         ZTX502         18p           15p         ZTX502         13p           15p         ZN504         30p           0p         ZN163         30p           0p         ZN264         30p           0p         ZN264         30p           0p         ZN264         30p           0p         ZN2646         45p           0p         ZN2646         45p           0p         ZN2646         45p           0p         ZN2646         45p</th><th>2N3442     1400     44       2N3553     2400     44       2N3555     300     44       2N3565     300     44       2N3564     2500     44       2N3564     2500     44       2N3564     2500     44       2N3706.7     120     44       2N3706.7     140     44       2N3706.7     140     44       2N3802     7000     44       2N3802.7     7000     44       2N3802.7     7000     120       2N3802.7     180     00       2N4050.7     149     44       2N3802.4     180     00       2N4050.7     149     00       2N4050.7     149     00       2N4050.7     149     00       2N4125.6     279     00       2N4125.6     279     01       2N5179     900     17       2N5179     900     17       2N5087     2500     189       2N5087     2500     180       2N5087<th>A 50V 19p A 100V 20p A 400V 25p A 400V 25p A 400V 30p A 50V 30p A 50V 30p A 50V 30p A 50V 30p A 50V 30p A 50V 100p COLVERS BY TEXAS Prin 16p 24 ( prin 20p 20 ; prin 20p ;</th><th>ann 24p         ann 30p         24 pm 30p         24 pm 80p         28 pm 80p         80 pm 100p         RING         415p 425p         425p 420p         Sop         50p         NTS         180p         200p         85         500p         550p         180p         200p         425p         440p         50p         550p         550p         550p         550p         120p         120p         120p         1500p         6* PITCH         325p         160p         CL         325p         70p         350p         CL         325p         70p         350p         113p         re sponts         120p         113p         re sponts         30p         7p         7p         7p         7p</th></th></th>	order value arclaycard		93 SERIES         745 SE           9301         160p         74500           9302         175p         74504           9308         316p         74505           9310         275p         74504           9311         275p         74504           9311         165p         74520           9311         275p         74510           9312         165p         74530           9314         165p         74530           9321         225p         74337           9322         150p         74511           LINEAR ILC         Ath 10212         600p           Ath 10313         600p         Ath 3131           Ath 10313         600p         Ath 3131           Ath 10313         600p         Ath 3135           Ath 10313         600p         Ath 3135           Ath 3131         600p         Ath 3135           Ath 31315         600p         Ath 3136           Ath 3130E         90p         CA3008         225p           CA3086         225p         CA3090AO         3520           CA3160E         100p         CA3160E         100p           CA3188E </th <th>600         745114         1200           600         745124         3000           759         745132         250           750         745132         250           900         745174         2500           900         745174         2500           900         745174         2500           900         745174         2500           900         745174         2500           900         745174         2500           900         745174         2500           900         745174         2500           900         745174         2500           900         745174         2500           9120         745273         5000           743312         1200         745373           7430312         1500         7500           74100         1200         7550           74200         7550         700           74555         200         700           74566         1300         700           74566         1400         700           74705         74205         7440           744126         720</th> <th>2102-21 21078 21174 21174 21174 21174 2114 2114 2114 2114 2114 2114 2114 2114 2114 2114 2114 2114 2114 2114 2114 2114 2114 2114 2114 2114 2114 2114 2114 2114 2114 2114 2114 2114 2114 2114 2114 2114 2114 2114 2114 2114 2114 2114 2114 2114 2114 2114 2114 2114 2114 2114 2114 2114 2114 2114 2114 2114 2114 2114 2114 2114 2114 2114 2114 2114 2114 2114 2114 2114 2114 2114 2114 2114 2114 2114 2114 2114 2114 2114 2114 2114 2114 2116 2107 2107 2107 2107 2107 2107 2107 2107 2107 2107 2107 2107 2107 2107 2107 2107 2107 2107 2107 2107 2107 2107 2107 2107 2107 2107 2107 2107 2107 2107 2107 2107 2107 2107 2107 2107 2107 2107 2107 2107 2107 2107 2107 2107 2107 2107 2107 2107 2107 2107 2107 2107 2107 2107 2107 2107 2107 2107 2107 2107 2107 2107 2107 2107 2107 2107 2107 2107 2107 2107 2107 2107 2107 2107 2107 2107 2107 2107 2107 2107 2107 2107 2107 2107 2107 2107 2107 2107 2107 2107 2107 2107 2107 2107 2107 2107 2107 2107 2107 2107 2107 2107 2107 2107 2107 2107 2107 2107 2107 2107 2107 2107 2107 2107 2107 2107 2107 2107 2107 2107 2107 2107 2107 2107 2107 2107 2107 2107 2107 2107 2107 2107 2107 2107 2107 2107 2107 2107 2107 2107 2107 2107 2107 2107 2107 2107 2107 2107 2107 2107 2107 2107 2107 2107 2107 2107 2107 2107 2107 2107 2107 2107 2107 2107 2107 2107 2107 2107 2107 2107 2107 2107 2107 2107 2107 2107 2107 2107 2107 2107 2107 2107 2107 2107 2107 2107 2107 2107 2107 2107 2107 2107 2107 2107 2107 2107 2107 2107 2107 2107 2107 2107 2107 2107 2107 2107 2107 2107 2107 2107 2107 2107 2107 2107 2107 2107 2107 2107 2107 2107 2107 2107 2107 2107 2107 2107 2107 2107 2107 2107 2107 2107 2107 2107 2107 2107 2107 2107 2107 2107 2107 2107 2107 2107 2107 2107 2107 2107 2107 2107 2107 2107 2107 2107 2107 2107</th> <th>BFR41         2           BFR41         2           BFR47         3           BF750</th> <th>Op         TIP54         160p           100p         TIP524         160p           100p         TIP122         130p           0p         TIP122         130p           0p         TIP122         130p           0p         TIP124         130p           0p         TIP124         130p           0p         TIP124         130p           0p         TIP124         130p           0p         TIP4055         78p           150p         ZTX500         13p           15p         ZTX500         13p           15p         ZTX502         18p           15p         ZTX502         18p           15p         ZTX502         13p           15p         ZN504         30p           0p         ZN163         30p           0p         ZN264         30p           0p         ZN264         30p           0p         ZN264         30p           0p         ZN2646         45p           0p         ZN2646         45p           0p         ZN2646         45p           0p         ZN2646         45p</th> <th>2N3442     1400     44       2N3553     2400     44       2N3555     300     44       2N3565     300     44       2N3564     2500     44       2N3564     2500     44       2N3564     2500     44       2N3706.7     120     44       2N3706.7     140     44       2N3706.7     140     44       2N3802     7000     44       2N3802.7     7000     44       2N3802.7     7000     120       2N3802.7     180     00       2N4050.7     149     44       2N3802.4     180     00       2N4050.7     149     00       2N4050.7     149     00       2N4050.7     149     00       2N4125.6     279     00       2N4125.6     279     01       2N5179     900     17       2N5179     900     17       2N5087     2500     189       2N5087     2500     180       2N5087<th>A 50V 19p A 100V 20p A 400V 25p A 400V 25p A 400V 30p A 50V 30p A 50V 30p A 50V 30p A 50V 30p A 50V 30p A 50V 100p COLVERS BY TEXAS Prin 16p 24 ( prin 20p 20 ; prin 20p ;</th><th>ann 24p         ann 30p         24 pm 30p         24 pm 80p         28 pm 80p         80 pm 100p         RING         415p 425p         425p 420p         Sop         50p         NTS         180p         200p         85         500p         550p         180p         200p         425p         440p         50p         550p         550p         550p         550p         120p         120p         120p         1500p         6* PITCH         325p         160p         CL         325p         70p         350p         CL         325p         70p         350p         113p         re sponts         120p         113p         re sponts         30p         7p         7p         7p         7p</th></th>	600         745114         1200           600         745124         3000           759         745132         250           750         745132         250           900         745174         2500           900         745174         2500           900         745174         2500           900         745174         2500           900         745174         2500           900         745174         2500           900         745174         2500           900         745174         2500           900         745174         2500           900         745174         2500           9120         745273         5000           743312         1200         745373           7430312         1500         7500           74100         1200         7550           74200         7550         700           74555         200         700           74566         1300         700           74566         1400         700           74705         74205         7440           744126         720	2102-21 21078 21174 21174 21174 21174 2114 2114 2114 2114 2114 2114 2114 2114 2114 2114 2114 2114 2114 2114 2114 2114 2114 2114 2114 2114 2114 2114 2114 2114 2114 2114 2114 2114 2114 2114 2114 2114 2114 2114 2114 2114 2114 2114 2114 2114 2114 2114 2114 2114 2114 2114 2114 2114 2114 2114 2114 2114 2114 2114 2114 2114 2114 2114 2114 2114 2114 2114 2114 2114 2114 2114 2114 2114 2114 2114 2114 2114 2114 2114 2114 2114 2114 2116 2107 2107 2107 2107 2107 2107 2107 2107 2107 2107 2107 2107 2107 2107 2107 2107 2107 2107 2107 2107 2107 2107 2107 2107 2107 2107 2107 2107 2107 2107 2107 2107 2107 2107 2107 2107 2107 2107 2107 2107 2107 2107 2107 2107 2107 2107 2107 2107 2107 2107 2107 2107 2107 2107 2107 2107 2107 2107 2107 2107 2107 2107 2107 2107 2107 2107 2107 2107 2107 2107 2107 2107 2107 2107 2107 2107 2107 2107 2107 2107 2107 2107 2107 2107 2107 2107 2107 2107 2107 2107 2107 2107 2107 2107 2107 2107 2107 2107 2107 2107 2107 2107 2107 2107 2107 2107 2107 2107 2107 2107 2107 2107 2107 2107 2107 2107 2107 2107 2107 2107 2107 2107 2107 2107 2107 2107 2107 2107 2107 2107 2107 2107 2107 2107 2107 2107 2107 2107 2107 2107 2107 2107 2107 2107 2107 2107 2107 2107 2107 2107 2107 2107 2107 2107 2107 2107 2107 2107 2107 2107 2107 2107 2107 2107 2107 2107 2107 2107 2107 2107 2107 2107 2107 2107 2107 2107 2107 2107 2107 2107 2107 2107 2107 2107 2107 2107 2107 2107 2107 2107 2107 2107 2107 2107 2107 2107 2107 2107 2107 2107 2107 2107 2107 2107 2107 2107 2107 2107 2107 2107 2107 2107 2107 2107 2107 2107 2107 2107 2107 2107 2107 2107 2107 2107 2107 2107 2107 2107 2107 2107 2107 2107 2107 2107 2107 2107 2107 2107 2107 2107 2107 2107 2107 2107 2107 2107 2107 2107 2107 2107 2107 2107 2107 2107 2107 2107	BFR41         2           BFR41         2           BFR47         3           BF750	Op         TIP54         160p           100p         TIP524         160p           100p         TIP122         130p           0p         TIP122         130p           0p         TIP122         130p           0p         TIP124         130p           0p         TIP124         130p           0p         TIP124         130p           0p         TIP124         130p           0p         TIP4055         78p           150p         ZTX500         13p           15p         ZTX500         13p           15p         ZTX502         18p           15p         ZTX502         18p           15p         ZTX502         13p           15p         ZN504         30p           0p         ZN163         30p           0p         ZN264         30p           0p         ZN264         30p           0p         ZN264         30p           0p         ZN2646         45p           0p         ZN2646         45p           0p         ZN2646         45p           0p         ZN2646         45p	2N3442     1400     44       2N3553     2400     44       2N3555     300     44       2N3565     300     44       2N3564     2500     44       2N3564     2500     44       2N3564     2500     44       2N3706.7     120     44       2N3706.7     140     44       2N3706.7     140     44       2N3802     7000     44       2N3802.7     7000     44       2N3802.7     7000     120       2N3802.7     180     00       2N4050.7     149     44       2N3802.4     180     00       2N4050.7     149     00       2N4050.7     149     00       2N4050.7     149     00       2N4125.6     279     00       2N4125.6     279     01       2N5179     900     17       2N5179     900     17       2N5087     2500     189       2N5087     2500     180       2N5087 <th>A 50V 19p A 100V 20p A 400V 25p A 400V 25p A 400V 30p A 50V 30p A 50V 30p A 50V 30p A 50V 30p A 50V 30p A 50V 100p COLVERS BY TEXAS Prin 16p 24 ( prin 20p 20 ; prin 20p ;</th> <th>ann 24p         ann 30p         24 pm 30p         24 pm 80p         28 pm 80p         80 pm 100p         RING         415p 425p         425p 420p         Sop         50p         NTS         180p         200p         85         500p         550p         180p         200p         425p         440p         50p         550p         550p         550p         550p         120p         120p         120p         1500p         6* PITCH         325p         160p         CL         325p         70p         350p         CL         325p         70p         350p         113p         re sponts         120p         113p         re sponts         30p         7p         7p         7p         7p</th>	A 50V 19p A 100V 20p A 400V 25p A 400V 25p A 400V 30p A 50V 30p A 50V 30p A 50V 30p A 50V 30p A 50V 30p A 50V 100p COLVERS BY TEXAS Prin 16p 24 ( prin 20p 20 ; prin 20p ;	ann 24p         ann 30p         24 pm 30p         24 pm 80p         28 pm 80p         80 pm 100p         RING         415p 425p         425p 420p         Sop         50p         NTS         180p         200p         85         500p         550p         180p         200p         425p         440p         50p         550p         550p         550p         550p         120p         120p         120p         1500p         6* PITCH         325p         160p         CL         325p         70p         350p         CL         325p         70p         350p         113p         re sponts         120p         113p         re sponts         30p         7p         7p         7p         7p
-----------------------------------------------------------------------------------------------------------------------------------------------------------------------------------------------------------------------------------------------------------------------------------------------------------------------------------------------------------------------------------------------------------------------------------------------------------------------------------------------------------------------------------------------------------------------------------------------------------------------------------------------------------------------------------------------------------------------------------------------------------------------------------------------------------------------------------------------------------------------------------------------------------------------------------------------------------------------------------------------------------------------------------------------------------------------------------------------------------------------------------------------------------------------------------------------------------------------------------------------------------------------------------------------------------------------------------------------------------------------------------------------------------------------------------------------------------------------------------------------------------------------------------------------------------------------------------------------------------------------------------------------------------------------------------------------------------------------------------------------------------------------------------------------------------------------------------------------------------------------------------------------------------------------------------------------------------------------------------------------------------------------------------------------------------------------------------------------------------------------------------------------------------------------------------------------------------------------------------------------------------------------------------------------------------------------------------------------------------------------------------------------------------------------------------------------------------------------------------------------------------------------------------------------------------------------------------------------------------------------------------------------------------------------------------------------------------------------------------------------------------------------------------------------------------------------------------------------------------------------------------------------------------------------------------------------------------------------------------------------------------------------------------------------------------------------------------------------------------------------------------------------------------------------------------------------------------------------------------------------------------------------------------------------------------------------------------------------------------------------------------------------------------------------------------------------------------------------------------------------------------------------------------------------------------------------------------------------------------------------------------------------------------------------------------------------------------------------------------------------------------------------------------------------------------------------------------------------------------------------------------------------------------------------------------------------------------------------------------------------------------------------------------------------------------------------------------------------------------------------------------------------------------------------------------------------------------------------------------------------------------------------------------------------------------------------------------------------------------------------------------------------------------------------------------------------------------------------------------------------------------------------------------------------------------------------------------------------------------------------------------------------------------------------------------------------------------------------------------------------------------------------------------------------------------------------------------------------------------------------------------------------------------------------------------------------------------------------------------------------------------------------------------------------------------------------------------------------------------------------------------------------------------------------------------------------------------------------------------------------------------------------------------------------------------------------------------------------------------------------------------------------------------------------------------------------------------------------------------------------------------------------------------------------------------------------------------------------------------------------------------------------------------------------------------------------------------------------------------------------------------------------------------------------------------------------------------------------------------------------------------------------------------------------------------------------------------------------------------------------------------------------------------------------------------------------------------------------------------------------------------------------------------------------------------------------------------------------------------------------------------------------------------------------------------------------------------------------------------------------------------------------------------------------------------------------------------------------------------------------------------------------------------------------------------------------------------------------------------------------------------------------------------------------------------------------------------------------------------------------------------------------------------------------------------------------------------------------------------------------------------------------------------------------------------------------------------------------------------------------------------------------------------------------------------------------------------------------------------------------------------------------------------------------------------------------------------------------------------------------------------------------------------------------------------------------------------------------------------------------------------------------------------------------------------------------------------------------------------------------------------------------------------------------------------------------------------------------------------------------------------------------------------------------------------------------------------------------------------------------------------------------------------------------------------------------------------------------------------------------------------------------------------------------------------------------------------------------------------------------------------------------------------------------------------------------------------------------------------------------------------------------------------------------------------------------------------------------------------------------------------------------------------------------------------------------------------------------------------------------------------------------------------------------------------------------------------------------------------------------------------------------------------------------------------------------------------------------------------------------------------------------------------------------------------------------------------------------------------------------------------------------------------------------------------------------------------------------------------------------------------------------------------------------------------------------------------------------------------------------------------------------------------------------------------------------------------------------------------------------------------------------------------------------------------------------------------------------------------------------------------------------------------------------------------------------------------------------------------------------------------------------------------------------------------------------------------------------------------------------------------------------------------------------------------------------------------------------------------------------------------------------------------------------------------------------------------------------------------------------------------------------------------------------------------------------------------------------------------------------------------------------------------------------------------------------------------------------------------------------------------------------------------------------------------------------------------------------------------------------------------------------------------------------------------------------------------------------------------------------------------------------------------------------------------------------------------------------------------------------------------------------------------------------------------------------------------------------------------------------------------------------------------------------------------------------------------------------------------------------------------------------------------------------------------------------------------------------------------------------------------------------------------------------------------------------------------------------------------------------------------------------------------------------------------------------------------------------------------------------------------------------------------------------------------------------------------------------------------------------------------------------------------------------------------------------------------------------------------------------------------------------------------------------------------------------------------------------------------------------------------------------------------------------------------------------------------------------------------------------------------------------------------------------------------------------------------------------------------------------------------------------------------------------------------------------------------------------------------------------------------------------------------------------------------------------------------------------------------------------------------------------------------------------------------------------------------------------------------------------------------------------------------------------------------------------------------------------------------------------------------------------------------------------------------------------------------------------------------------------------------------------------------------------------------------------------------------------------------------------------------------------------------------------------------------------------------------------------------	---------------------------	--	---------------------------------------------------------------------------------------------------------------------------------------------------------------------------------------------------------------------------------------------------------------------------------------------------------------------------------------------------------------------------------------------------------------------------------------------------------------------------------------------------------------------------------------------------------------------------------------------------------------------------------------------------------------------------------------------------------------------------------------------------------------------------------------------------------------------------------------------------------------------------------------------------------------------------------------------------------------------------------------------------------------------------------------------------------------------------------------------------------------------------------------------------------------------------------------------------------------------------------------------------------------------------------------------------------------------------------------------------------------------------------------------------------------------------------------------------------------------------------------------------------------------------------------------------------------------------------------------------------------------------------------------------------------------------------------------------------------------------------------------------------------------------------------------------------------------------------------------------------------------------------------------------------------------------------------------------------------------------------------------------------------------------------------------------------------------------------------------------------------------------------------------------------------------------------------------------------------------------------------------------------------------------------------------------------------------------------------------------------------------------------------------------------------------------------------------------------------------------------------------------------------------------------------------------------------------------------------------------------------------------------------------------------------------------------------------------------------------------------------------------------------------------------------------------------------------------------------------------------------------------------------------------------------------------------------------------------------------------------------------------------------------------------------------------------------------------------------------------------------------------------------------------------------------------------------------------------------------------------------------------------------------------------------------------------------------------------------------------------------------------------------------------------------------------------------------------------------------------------------------------------------------------------------------------------------------------------------------------------------------------------------------------------------------------------------------------------------------------------------------------------------------------------------------------------------------------------------------------------------------------------------------------------------------------------------------------------------------------------------------------------------------------------------------------------------------------------------------------------------------------------------------------------------------------------------------------------------------------------------------------------------------------------------------------------------------------------------------------------------------------------------------------------------------------------------------------------------------------------------------------------------------------------------------------------------------------------------------------------------------------------------------------------------------------------------------------------------------------------------------------------------------------------------------------------------------------------------------------------------------------------------------------------------------------------------------------------------------------------------------------------------------------------------------------------------------------------------------------------------------------------------------------------------------------------------------------------------------------------------------------------------------------------------------------------------------------------------------------------------------------------------------------------------------------------------------------------------------------------------------------------------------------------------------------------------------------------------------------------------------------------------------------------------------------------------------------------------------------------------------------------------------------------------------------------------------------------------------------------------------------------------------------------------------------------------------------------------------------------------------------------------------------------------------------------------------------------------------------------------------------------------------------------------------------------------------------------------------------------------------------------------------------------------------------------------------------------------------------------------------------------------------------------------------------------------------------------------------------------------------------------------------------------------------------------------------------------------------------------------------------------------------------------------------------------------------------------------------------------------------------------------------------------------------------------------------------------------------------------------------------------------------------------------------------------------------------------------------------------------------------------------------------------------------------------------------------------------------------------------------------------------------------------------------------------------------------------------------------------------------------------------------------------------------------------------------------------------------------------------------------------------------------------------------------------------------------------------------------------------------------------------------------------------------------------------------------------------------------------------------------------------------------------------------------------------------------------------------------------------------------------------------------------------------------------------------------------------------------------------------------------------------------------------------------------------------------------------------------------------------------------------------------------------------------------------------------------------------------------------------------------------------------------------------------------------------------------------------------------------------------------------------------------------------------------------------------------------------------------------------------------------------------------------------------------------------------------------------------------------------------------------------------------------------------------------------------------------------------------------------------------------------------------------------------------------------------------------------------------------------------------------------------------------------------------------------------------------------------------------------------------------------------------------------------------------------------------------------------------------------------------------------------------------------------------------------------------------------------------------------------------------------------------------------------------------------------------------------------------------------------------------------------------------------------------------------------------------------------------------------------------------------------------------------------------------------------------------------------------------------------------------------------------------------------------------------------------------------------------------------------------------------------------------------------------------------------------------------------------------------------------------------------------------------------------------------------------------------------------------------------------------------------------------------------------------------------------------------------------------------------------------------------------------------------------------------------------------------------------------------------------------------------------------------------------------------------------------------------------------------------------------------------------------------------------------------------------------------------------------------------------------------------------------------------------------------------------------------------------------------------------------------------------------------------------------------------------------------------------------------------------------------------------------------------------------------------------------------------------------------------------------------------------------------------------------------------------------------------------------------------------------------------------------------------------------------------------------------------------------------------------------------------------------------------------------------------------------------------------------------------------------------------------------------------------------------------------------------------------------------------------------------------------------------------------------------------------------------------------------------------------------------------------------------------------------------------------------------------------------------------	--------------------------------------------------------------------------------------------------------------------------------------------------------------------------------------------------------------------------------------------------------------------------------------------------------------------------------------------------------------------------------------------------------------------------------------------------------------------------------------------------------------------------------------------------------------------------------------------------------------------------------------------------------------------------------------------------------------------------------------------------------------------------------------------------------------------------------------------------------------------------------------------------------------------------------------------------------------------------------------------------------------------------	--------------------------------------------------------------------------------------------------------------------------------------------------------------------------------------------------------------------------------------------------------------------------------------------------------------------------------------------------------------------------------------------------------------------------------------------------------------------------------------------------------------------------------------------------------------------------------------------------------------------------------------------------------------------------------------------------------------------------------------------------------------------------------------------------------------------------------------------------------------------------------------------------------------------------------------------------------------------------------------------------------------------------------------------------------------------------------------------------------------------------------------------------------------------------------------------------------------------------------------------------------------------------------------------------------------------------------------------------------------------------------------------------------------------------------------------------------------------------------------------------------------------------------------------------------------------------------------------------------------------------------------------------------------------------------------------------------------------------------------------------------------------------------------------------------------------------------------------------------------------------------------------------------------------------------------------------------------------------------------------------------------------------------------------------------------------------------------------------------------------------------------------------------------------------------------------------------------------------------------------------------------------------------------------------------------------------------------------------------------------------------------------------------------------------------------------------------------------------------------------------------------------------------------------------------------------------------------------------------------------------------------------------------------------------------------------------------------------------------------------------------------------------------------------------------------------------------------	-------------------------------------------------------------------------------------------------------------------------------------------------------------------------------------------------------------------------------------------------------------------------------------------------------------------------------------------------------------------------------------------------------------------------------------------------------------------------------------------------------------------------------------------------------------------------------------------------------------------------------------------------------------------------------------------------------------------------------------------------------------------------------------------------------------------------------------------------------------------------------------------------	------------------------------------------------------------------------------------------------------------------------------------------------------------------------------------------------------------------------------------------------------------------------------------------------------------------------------------------------------------------------------------------------------------------------------------------------------------------------------------------------------------------------------------------------------------------------------------------------------------------------------------------------------------------------------------------------------------------------------------------------------------------------------------------------------------------------------------------------------------------------------------------------------------------------------------------------------------------------------------------------------	-------------------------------------------------------------------------------------------------------------------------------------------------------------------------------------------------------------------------------------------------------------------------------------------------------------------------------------------------------------------------------------------------------------------------------------------------------------------------------------------------------------------------------------------------------------------------------------------------------------------------------------------------------------------------------------------------------------------------------------------------------------------------------------------------------------------------------------------------------------------------------------------------------------------------------------------------------------------------------------------------------------------------------------------------------------------------------------------------------------------------------------------------------------------------------------------------------------------------------------------------------------------------------------------------------------------------------------------------------------------------------------------------------------------------------------------------------------------------------------------------------------------------------------------------------------------------------------------------------------------------------------------------------------------------------------------------------------------------------------------------------------------------------------------------------------------------------------------------------------------------------------------------------------------------------------------------------------------------------------------------------------------------------------------------------------------------------------------------------------------------------------------------------------------------------------------------------------------------------------------------------------------------------------------------------------------------------------------------------------------------------------------------------------------------------------------------------------------------------------------------------------------------------------------------------------------------------------------------------------------------------------------------------------------------------------------------------------------------------------------------------------------------------------------------------------------------------------------------------------------------------------------------------------------------------------------------------------------------------------------------------------------------------------------------------------------------------------------------------------------------------------------------------------------------------------------------------------------------------------------------------------------------------------------------------------------------------------------------------------------------------------------------------------------------------------------------------------------------------------------------------------------------------------------------------------------------------------------------------------------------------------------------------------------------------------------------------------------------------------------------------------------------------------------------------------------------------------------------------------------------------------------------------------------------------------------------------------------------------------------------------------------------------------------------------------------------------------------------------------------------------------------------------------------------------------------------------------------------------------------------	----------------------------------------------------------------------------------------------------------------------------------------------------------------------------------------------------------------------------------------------------------------------------------------------------------------------------------------------------------------------------------------------------------------------------------------------------------------------------------------------------------------------------------------------------------------------------------------------------------------------------------------------------------------------------------------------------------------------------------------------------------------------------------------------------------------------------------------------------------------------------------------------------------------------------------------------------------------------------------------------------------------------------------------------------------------------------------------------------------------------------------------------------------------------------------------------------------------------------------------------------------------------------------------------------------------------------------------------------------------------------------------------------------------------------------------------------------------------------------------------------------------------------------------------------------------------------------------------------------------------------------------------------------------------------------------------------------------------------------------------------------------------------------------------------------------------------------------------------------------------------------------------------------------------------------------------------------------------------------------------------------------------------------------------------------------------------------------------------------------------------------------------------------------------------------------------------------------------------------------------------------------------------------------------------------------------------------------------------------------------------------------------------------------------------------------------------	---------------------------------------------------------------------------------------------------------------------------------------------------------------------------------------------------------------------------------------------------------------------------------------------------------------------------------------------------------------------------------------------------------------------------------------------------------------------------------------------------------------------------------------------------------------------------------------------------------------------------------------------------------------------------------------------------------------

**NEWS:** Digest

# **Piece Work**

With the two latest additions to the successful Chess Challenger series of games, the Challenger is moving away from the concept of a chess board with a computer tacked onto the side, towards the truly electronic board. If you're wary of computers and keyboards, you may have been put off buying a chess machine up to now because of the business of entering your move on the keypad. The Sensory 8 gets round that by featuring a touch-sensitive playing surface, by means of which the computer can 'see' the pieces and automatically enter each move. A light on each square shows the 'from' and 'to' positions. Eight levels of play can be selected and skill level can even be changed in mid-move. All the usual Chess Challenger features (position verification, problem-solving, etc.) are featured.

Following on from the Voice Chess Challenger, you can now also buy a Voice Sensory Chess Challenger. In addition to all the Sensory 8's features, it speaks its own moves, repeats yours, calls out captures and rattles off all the board positions on command. If this dedicated dalek's voice gets a bit too much you can switch it off (unlike human opponents).

The voice version also has a built-in chess clock showing the time left for you or the computer and the elapsed time for the game. You can buy a plug-in printer to provide a copy of every move in the game. Sensory 8 sells for £129.95 and Voice Sensory for

#### £279.95.

Aimed at chess players with itchy feet, Ingersoll Electronics have introduced the Chess Traveller, featuring eight levels of play. The pieces push into holes on the board (with spare holes for taken pieces) and can be covered by a perspex top at half time or between games. Through the keyboard you can select skill level, verify board positions, solve problems and set up specific openings. Power is from mains or batteries. Chess Traveller retails at around £50.

## Oops

# Space Invasion Game

In the Space Invasion Game main circuit diagram (November 1980, p.66/67) pin 12 of IC11b is shown connected to earth. It should be connected to pin 34 of the CPU, IC15. All new boards supplied by Tangerine Computers will have this modification, so check your board before making any changes. On the same diagram, the ICs are identified in two ways. Our own IC1, IC2, etc. notation identifies the components as they appear on the Parts List. The circled legends (A1, A2, B1, H4, etc.) are the positions of the ICs shown on the PCB supplied by Tangerine Computers.

IC20 pins 20 and 21 should be swapped over. The label adjacent to IC7c was ringed in error — it is diode D2 not position D2.

## Cassette Interface

In the component overlay of the Cassette Interface project (October 1980 p.65 Fig.5) the junction of R4-R5-R6-C4 is shown connected to pin 1 of IC6. Instead it should be connected to pin 2 of IC6. The circuit diagram is correct but the foil pattern on p.109 is incorrect. Simply break the track connecting the above components to pin 1 and solder a new link across to pin 2. The Buylines information omitted from this project was included in Digest in the November issue.

## Radio Control

In the Radio Control Buylines section (October 1980) the prices quoted for the transmitter and receiver do not include PCBs, receiver case or SLM three-pin gold-plated servo connector block. Prices including these items are £8.57 for the transmitter kit and £14.26 for the receiver kit (including VAT) from Ambit International.

The Inch War Length may not be everything, but

JVC want to know how important it is to video tape recorder owners. They are shortly to test market four hour VHS tapes in the UK. As it is a test exercise, the new E240 tapes will be in very short supply until the experiment is complete and demand is established. JVC expect the demand to come from owners of their new HR7700 recorder, with which every absentee landlord worth his salt can tape up to eight programmes from different channels in a fortnight.

So, if you like the idea of four hour VHS tapes, seek out the elusive JVC test retail outlets and form an orderly queue with piggy banks at the ready.



**Could you be a Project Engineer for ETIP** — the person who fills this position will be able to design and build up projects to the standard of finish ETI readers are used to seeing in their magazine. This calls for someone with a good knowledge of circuit design and with the patience to carry the design through to a finished state. Existing staff are available to assist in all aspects of design work. The easiest part of the job will be writing up the project once it is completed. None of the present ETI technical staff were journalists previous to joining, and no-one has found the writing a difficult task.

We have no preconceived notions of age required. Applications should reach us as soon as possible with C.V.

> Apply in writing to: The Editor, Electronics Today International 145 Charing Cross Road, London WC2H 0EE

# **Boffin Badge**

The following is not to be mistaken for an ETI special offer. Address all your orders clearly to the Physics Dept. at Imperial College.

> The Physics Dept. Imperial College

Dear Sir.

to frequently. you simply enter it into

2. X 3. 18.

the computer memory and

recall it by pressing one of the six

preset' buttons. And that's not

all! Other features include dual

PLL synthesiser circuit for stable

reception, auto-scan tuning, manual tuning, preset tuning, liquid crystal multi display,

electronic 90 minute sleep timer and powerful 6 W output. The

ICF-2001 sells for a mere £150. For

further information contact Sony

(UK) Ltd, Pyrene House, Sunbury Cross, Sunbury on Thames, Middlesex, TW16 7AT.

**LIRASONIC** 

RANGING

199133466

1.15 3.28

Sound

Designing

system used in Polaroid's SX-70

sonar focusing cameras since 1978

is now available separately as a

designer's kit. Polaroid can supply

an attractive kit containing two

sonar transducers, the necessary

circuitry to convert time into distance, two 6V Polapulse batteries, a LED readout and a technical manual. Both of the

transducers emit and receive four-

already been used in the unlikeliest of places. When Gossamer Albatross crossed the

Channel by pedal power, it had to

be flown at a precise height above

the brine. However, none of the

commercially available altimeters

give accurate readings below about 20 m. Gossamer wave-

hopping was achieved using a

Applications? The system has

frequency ultrasonic signals.

This is an unsolicited Press Release to inform you of my latest, and rather wacky, entrepreneurial venture.

Available within the next fortnight, bona fide physicists will be able to have their very own badges with the legend: 'I am A. S. Lipson'

The wearing of the above artefact will, of course, raise the proud owner to the very pinnacle of his subject. It is sure to become the fashionable attire for discerning readers of this publication, so be advised -order today.

Yours faithfully

The Mysterious Physicist

P.S. Discounts are naturally available on large orders.



custom-built altimeter incorporating the Polaroid system.

be useful to a pilot of any aircraft manoeuvring in limited air space close to the ground or to a driver who doesn't have all-round vision from his cab. In fact, any situation where a measurement of distance has to be converted into an alarm signal or a control signal could put the Polaroid kit to good use. Several medical applications automatic focusing glasses (especially for cataract patients), sonar cane for the blind, obstacle warnings for wheelchair-users, etc.

For more information on the Polaroid Ultrasonic Ranging System Designer's Kit, contact Polaroid (UK) Ltd, Ashley Road, St Albans, Hertfordshire.



# The ultrasonic rangefinding

Ultrasonic rangefinding could

spring to mind immediately

ETI DECEMBER 1980

# Airwaves

Sony technologists have recently developed what they consider to be "the most advanced portable communications receiver in the world." The ICF-2001 receiver is no bigger than a hard-cover book has the capability of and capturing English-language shortwave programmes from Australia to Finland, foreign language

# **Royal Award**

On September 11th this year HRH the Prince of Wales launched a new award - a challenge to industry and people with new ideas. The Prince of Wales Award for Industrial Innovation will be presented in June 1982 following a competition promoted and organised by the BBC programme 'Tomorrow's World'. The aim is to encourage people with innovative ideas to get them accepted by an industrial backer, eventually to have their ideas taken into production. The first step will be to invite people to send their ideas to 'Tomorrow's World' for scrutiny. The competition is open to institutions and individuals

services from all four corners of the earth, ship-to-shore, amateur and Citizens Band as well as standard medium-wave, longwave and FM broadcasting. It has a built-in minicomputer instead of a tuning dial, so instead of searching for the frequency of your favourite (or a new) station, with this model you simply punch in the frequency you require on a pocket calculator style keyboard, or instruct it to scan wave bands and stop automatically each time it reaches an 'on air' transmission. If it's a station you want to listen

alike. The closing date for this first stage is December 31st 1980. Certificates will be presented to the winners (who will be expected to have found a commercial backer to qualify) at the end of the current series of programmes. During the following twelve months those ideas will be developed and by June 1982 the judges will decide who has made the most promising, enterprising and exciting commercial develop-ment. The winner will be awarded the Prince of Wales Award for Industrial Innovation and Production for that year. For further details contact: Unit Manager, 'Tomorrow's World', BBC TV, London, W12 8QT.

# Project 80

The number of inquiries we receive on the Project 80 modular synthesiser seems to be inversely proportional to the number of shopping days left to Christmas. Is it going to finish in the December edition? Will it be miraculously transformed into Project 81 as from the January 1981 edition? Are we going to continue to support it?

Well, it won't be finished in this issue and it won't be transformed into Project 81, but we certainly are

# Pocket Box

A new pocket-sized, hand-held case is now available from Vero Electronics. With a  $20 \times 50$  mm cut-out for a display or

switch

going to continue supporting this very, very popular series. We are going to bring together in one magazine all the Project 80 articles published to date (with new additions or amendments, where necessary) together with three new modules, the keyboard design, the keyboard controller, setting up procedures and a brand new section on module and whole-system applications written by the system designer, Charles Blakey.


Watch out for the Project 80 handbook on the bookstalls in January.

panel and an integral battery compartment (PP3), it's ideal for remote control handsets and hand-held instruments. The top section will take a 71 x 107 mm PCB and the bottom section has room for a 56 x 105 mm board. The two sections snap together and are secured by four screws. More information is available from Vero Electronics, Industrial Estate, Chandler's Ford, Eastleigh, Hampshire SO5 3ZR.





Look out for the January issue on sale December 5th



# DIGITAL TACHO/OVER-REV INDICATOR


Keep track of your revs with the ETI Digital Tacho and Over-Rev Indicator. Watch the revs climb the LEDs in two ranges up to a maximum of 10,000 RPM. Set the rev limit of your choice. When you exceed it, the display flashes and continues to give a true read-out — suitable for most makes of cars with four, six or eight cylinders.

# FM TUNER

This attractive FM Tuner, built around the 7254 tuner module from Ambit, has been designed to match the popular Audiophile 4000 Amplifier. It offers switch selectable muting, AFC and mono/stereo. The 200 mV output can be fed directly to the input of any stereo audio preamplifier. Tuning is selected by switch or by a conventional rotary control. The design also incorporates a search and lock facility to find strong FM broadcasts in the 87.5 to 104.5 MHz band.

And that's not all — the unit is fitted with a 20-LED tuning indicator, a 10-LED signal strength meter and there's provision

for an optional 10-LED stereo audio level indicator.



# **MULTI-OPTION SIREN**

You can build a circuit that sounds like Kojak on his way to the lollipop store; you can knock up a little black box to make a few sci-fi sound effects; you can probably even find a device to imitate a trimphone. But our Multi-Option Siren does it all. This versatile box of tricks gives you full control of tone, vibrato and shape modulation and vibrato depth and rate. That little lot offers almost limitless combinations of sounds. As if that wasn't enough, you can also select ramp or pulse output.

# PULSE GENERATOR

Our battery operated delay/tone burst generator is an accurate and reliable piece of test gear, offering tone burst, pulse positive and pulse negative outputs. It features three clock generator ranges, six pulse delay ranges (from nanoseconds to milliseconds), six pulse width ranges (also from nanoseconds to milliseconds) and three tone ranges covering 1 Hz to 1 MHz in decade steps.

# ELECTRONICS IN PHOTOGRAPHY

Microminiature electronic circuits and microprocessors — they've found their way into most aspects of work and play. Photography is no exception. Next month we look at what has happened to the humble 35 mm camera. You'll be amazed at what the manufacturers can pack into its compact frame.

# GENERAL PURPOSE TIMER

Whether you want to time an egg or find out how long it takes to read ETI from cover to cover, our General Purpose Timer can solve your problem. There are two ranges — 1 to 10 minutes and 10 to 100 minutes. The relay output will handle up to 10 A. With the flick of a switch you can select timed make or timed break, with a neon indication of the output state — an economical project with a whole host of applications around the home and workshop.

Articles described here are in an advanced state of preparation. However, circumstances may dictate changes to the final contents.

Image: Point of the p	E12 in Ohma. 1 227A Carbon Film VeV 227B Metal Film VeV	STORS 10, 12, 15, 18, 22, 27, 3 W5% 9x3mm 250v 10R 2% 10x3mm 350v 10R y resistors stalm gty	-1 MEG 12			)A ectrosil elwyn		
CAPACITORS         ELECTROLYTIC TOL - 10*s + 50% IN MFDS ALL 5mm PCM         T         BRIDGES           AXIAL TUBULAR	SCRs 228 BT106 700 229 C1060 400 230 TK1060 400	0 2,4 .8	.2	90p 40p 30p	231 214444 232 216061 233 216062	600 5 60 .25 100 .25	2.5 1.2 1.2	50 . 90p .35 15p .35 20p
25         22         13         16         3p         30         22         19         x         17         15         35         47/63v         11         x         3p         42         w005         18p         26         33         13         x         6         3p         42         w005         18p         27         47         13         x         14         16         3p         42         w005         18p         27         47         13         x         8         44         w002         20p         27         47         13         x         8         43         w02         20p         28         38         47         37         22/35k         13         x         8         44         w04         24p	TRANSIS all at 6p e	each 🕛			all at 1	9p each	P	
BY ELNA MULLARD 40 220/35v 17 x 10 7p By 61 ME RUBYCOM, PLESSEY SPRAGUE 41 470/6v3* 20 x 10 9p	Case 234 BC134 T011 235 BC147 SDT	VC 0 8 ED L 106 45 N 125 45 N	mÅ mW 200 200 200 350	FT Min MHz 200 150	309 2N696 310 2N698	VC Case EO TOS 40 TOS 60	0 IC Mac L mA N 500 N 500	P Tot FT Min mW MHz 600 40 800 40
I         CAPACITORS         POLYESTER PLUG IN RECT BOX STYLE           E         TOL 10% IN INFOS BY EVOX MULL PLESSEY ROEDSTERN SIEWENS         PCM           PCM         PCM         59 1/100         15         20p	236 BC148 S0T 237 BC149 S0T 238 BC157A S0T 239 BC158A S0T 240 BC159A S0T	725 30 N 725 30 N 725 45 P 725 30 P	200 350 200 350 200 350 200 350 200 350	150 150 130 100	311 2N930 312 2N1613 313 2N1711 314 2N1890	T018 45 T05 50 T05 50 T05 60	N 30 N 600 N 600 N 600	300 30 800 80 800 76 800 60
45 001/400v 10 2p 52 047/100v 10 3p 60 1.5/100 22 20p 46 0022/400v 10 2p 53 066/100v 10 3p 61 2.2/100 22 25p 47 0033/400v 10 2p 54 1/250v 10 5p 62 3.3/100 22 50p 4 047/400v 10 2p 54 2.2/250v 15 5p 63 4.7/100 27 50p	240 BC159A S0T 241 BC171B T09 242 BC172B T09 243 BC182A T09 244 BC183A T09	92 45 N 92 25 N 82 50 N	200 350 200 300 200 300 200 300 200 300 200 300	100 100 100 150 150	315 2N2218 316 2N2219 317 2N2221 318 2N2222 319 2N2905	T05 30 T05 30 T018 30 T018 30 T018 30 T05 40	N 800 N 800 N 800 N 800 P 600	800 250 800 250 500 250 500 250 600 200
49 0//250v 10 3p 56 33/100v+ 15 7p ∠0 022/250v 10 3p 57 47/250v 22 10p +66 Atso in Actial Sepp/lea Type 51 033/100v 10 3p 56 58/100v 15 15p KC1853 17p	245 BC184 T09 246 BC2128 T09 247 BC2138 T09 248 BC2148 T09	92 30 N 92 50 P 92 30 P 92 30 P	200 300 200 300 200 300 -200 300	150 200 200 200	320 2N2906 321 2N2907 322 2N3011 323 2N3053	T018 40 T018 40 T018 12 T05 40	P 600 P 600 N 200 N 700	400 200 400 200 360 400 1W 100
CAPACITORS         TANT BEAD 20%         Seame PCM         DISPLAYS         LED 7         SEGMENT           65         2,2/20v         10p         66         4,7/25v         15p         67         MSDIBLE Warmeric         65p	249 6C237A T09 250 8C337 T09 251 8C447 T09 252 8F393 T09 253 TIS90 T09	92 45 N 92 80 N 92 300 N	100 625 800 525 200 625 500 525 800 525	150 60 100 50	324 2N3638 325 2N3947 326 2N5550	T0105 25 T018 40 T092 140	P 500 N 200 N 600	300 100 360 300 310 100
DIDDES         BY ITT, MULL, SESCOSEM, TEXAS, ETC. ALL CODED           68 AA119         35mA 45w         8p         76         BY255         3A 1300V         10p         84         144004         1A         500V         3p           68 BA12         UDma 35w         2p         77         0A47         36mA 30V         8p         85         1H4148         75mA         75v         1p	254 TIS91 T09 255 2N3702 T09 256 2N3704 T09 257 2N3706 T09	92 40 P 92 25 P 92 30 N	800 625 800 625 200 360 800 360 800 525	100 100 100 100 100	327 AC153K 328 ACY18	9p each	P 2A P 500	1W 1 260 1
D BAT13 TOMA 50V 2012 78 0430 10mA 30V 1000 86 144151 150mA 75V 440 71 BAX15 200mA150V 420 79 0431 50mA 15V 150 87 145404 34 400V 1000 72 BAY13 15mA 50V 420 80 04200 80mA 50 6c 88 145407 34 800V 1220 73 B126 1A 550V 100 B 81 145407 29 89 15923 200mA 200V 660	258 2113711 109 all at 9p e	92 30 N	30 360	100	329 ACY22 330 AF139 331 B0115 332 B0116 333 B0131	T05 15 T072 15 T039 180 T03 60 T0126 45	P 500 P 10 N 150 N 3A N 3A	260 I 60 275 5W 80 10W 11W 60
74         8127         24/250v         15p         82         14916         75m A 100v         2p           75         81206         400mA350v         20p         83         144002         1A 100v         2p           LEDS         zmm Til 209C           an cell 1/m         91         BED 9m         92         YFil 15m	259 BC107 T01 260 BC1078 T0 261 BC108 T01	18 45 N 18 45 N	100 300 100 300 100 300	150 150 150	334 80132 335 80176 336 80232 337 80236	T0126 45 T0126 45 T0126 300 T0126 60	N 3A P 3A P 3A N 150 P 2A	11W 60 30W 3 11W 10 25W 3
DIODES ZENER BY MOTOROLA, MULLARO, SESCOSEM BZX79/BZYBBC 400mW 5"	262 BC108B T01 263 BC109 T01 264 BC109C T0 265 BC177 T0	118 20 N 118 20 N 118 20 N 118 45 P	100 300 100 300 100 300 100 300 150 300	150 150 150 130	338 80238 339 8F459 340 8SX29 341 0C45	T0126 100 T0126 300 T018 12 	N 2A N 100 P 200 P 10	25W 3 6W 40 360 83 4
ITEM 93 94 95 96 97 98 99 100 101	266 BC178 TO 267 BC261A TO 268 BC477 TO 260 BC478 TO 270 BC479 TO	018 45 P 118 80 P 118 50 P	150 300 100 300 150 360 150 360 150 360	100 100 100 100 100	342 TIP41A 343 TIP42A 344 TIP3055 345 2N3019 346 2N5320	T0220 60 T0220 60 T0P3 70 T03 80 T039 75	N 6A P 6A N 15A N 1A N 2A	65W 3 65W 3 90W 3 800 100 1W 50
82X61/85C 1W3 5*. 6V8 9V1 10 12 16 18 20 22 24 **	271 BCY70 TO 272 BCY71 TO 273 BCY72 TO 274 20706 TO	018 40 P 018 45 P 018 25 P 018 15 N	200 350 200 350 200 350 200 300	250 300 200 200	347 205322	<sup>1039</sup> 75 9p each	P 2A	199 - 30 197 - 50
E M 111 301 (8) 112 380 (14) 113 555 (8) 114 709 (8) 115 723 (14) 116 741 (8) 117 CA3130 (8) 30p 50p 25p 40p 30p 20p 70p	275 2N3903 T0 276 2N3904 T0 277 2N3905 T0	092 40 N 092 40 N 092 40 P 092 40 P	200         310           200         310           200         310           200         310           200         310	250 250 200 250	348 ACY17 349 AD161 350 AD162 351 ASY27	T05 32 S055 20 S055 20 T05 15	P 500 N 1A P 1A P 200	260 I 4W I 6W I 150 6
OUALS 118 556 (14) and 119 747 (14) OUAUS 120 324 (14) 000 000 000 000 000 000 000 000 000 0	all at 19p				352 BCY33 353 B0112 354 TIP47 355 TIP110	T05 25 T03 60 T0220 250 60	P 100 N 12A N 1A N 2A	250 .25 20W 3 40W 10 50W -
ICS CHOS MADIA NATIONAL ICS TTL FOND INTIONAL ICS	279 AC107 280 AC127 TO 281 AC128 TO 282 AC1418 TO 283 AC142 TO	D1 16 P D1 15 N	10 80 500 340 14 267 1A2 1W 1A2 720	1.5	356 TIP115 357 TIP2955 358 201304 359 201305 360 201308	60 60 T05 20 T05 20 T05 15	P 2A P 15A N 300 P 300 N 300	50W — 90W 3 150 4 150 4 150 12
E 40 N BUFF RCA AND TEXAS 74 N SIGNETICS E 74LS-N M 16p 15p 49p 90p 40p 70p 90p E 13p 23y 13p 23p 46p 92p 208 00 121 00 145 27 M160 00 184 40 209 01	284 AC153 TO 285 AC176 TO 286 AC187 TO 287 AC188 TO	D1A 18 P D1 20 N D1 15 N D1 15 P	2A EW 1A IW 2A IW 2A IW	1.5 1	361 2N1309 362 2N3054 363 2N3055 364 2N3440	T05 15 T05 15 T066 60 T03 60 T05 250	N 300 N 4A N 15A N 1A	150 12 150 12 25W .75 115W .2 1W 15
122 01         146         28         161 01         185         41         210 02           123 02         147         29         162 02         166         42         211 03           124 05         148 30         9         163 03         187         45         212 04           125 07         149         35         164 04         188         46         213 08	288 80140 TO 289 80141 TO 290 80142 TO 291 80143 TO	039 40 N 039 60 N 039 60 N 039 60 P	1A 3W7 1A 3W7 1A 800 1A 800	50 50 40 100		9p each 105 25	P 100	
126         08         150         41         165 05         189         47         214 10           127         09         151.         42         166 06         190         48         215 15           128         10         15242         166 06         191 50         216 27         167 214           128         11         15344         168 08         191 50         216 27         216 77           129         11         15344         168 08         192 51         217 51         217 51	293 BC461 TC 294 B0135 TO 295 B0136 TO	039 80 N 039 60 P 0126 45 N 0126 45 P 039 250 M	1A 850 2A 1W 1A 12W 1A 12W 1A 12W 100 800	60 50 50 50 50	367 BCY39 368 B0Y55 369 BSW67	T039 60 T03 60 T039 120	P 230 N 157 N 1A	410 .45 115W 10 800 40
Join L2         Join L2 <t< td=""><td>297 BF337 T0 298 BFX29 T0 299 BFX85 T0 300 BFY50 T0</td><td>039 225 N 05 60 P 0<b>39 60</b> N 05 35 N</td><td>100 800 500 600 1A 800 1A 800</td><td>80 100 50 •60</td><td>370 BSW68 371 BU126 372 BU208 373 BUYB7</td><td>T039 150 T03 300 T03 700 T03 150</td><td>N 1A N 6A N 7.5 N 7A</td><td>62W 45</td></t<>	297 BF337 T0 298 BFX29 T0 299 BFX85 T0 300 BFY50 T0	039 225 N 05 60 P 0 <b>39 60</b> N 05 35 N	100 800 500 600 1A 800 1A 800	80 100 50 •60	370 BSW68 371 BU126 372 BU208 373 BUYB7	T039 150 T03 300 T03 700 T03 150	N 1A N 6A N 7.5 N 7A	62W 45
135         17         ALS0         174         16         194         73         221         0.4           136         18         154         MRC10287.1         299         175         17         199         H74.1 High Speed version only         222         0.6           137         19         194.74.1 High Speed version only         222         0.6         222         0.6           137         19         174.2         10         7.6         20         7.6         20         7.6         20.2         0.6         223         10         223         10         223         10         223         10         23.2         10         23.2         10         23.2         10         23.2         10         23.2         10         23.2         10         23.2         10         23.2         10         23.2         10         23.2         10         23.2         10         23.2         10         23.2         10         23.2         10         23.2         10         23.2         10         23.2         10         23.2         10         23.2         10         23.2         10         23.2         10         23.2         10         23.2         10	301 BFY51 TC 302 BFY52 TC 303 BSX20 TC 304 0C71 -	05 30 H 05 20 N 018 IS N 20 P	1A 800 1A 800 500 360 10 125	50 50 500 .3	374 0C28 375 2N3442 376 2N6385 377 BU102	T03 60 T03 140 T03 B0	P 8A N 10/ N 10/ N 7A	30W .2 117W .5 100W 20
139         21           140         22           141         23           142         24           DELIVEDIES         180           181         32           205         93           224         141           142         24	1 30/ HE31A V		125 125 1A 30W 3A 40W 3A 40W	.1 3 3 3	377 BU102 378 BU113 379 2N3773 380 2N4358	T03 150 T03 - T03 140 T03 240	N 7A N 107 N 307 P 100	63W 3
143         25         DELIVERIED         182         37         206         151         225         16 PN         7p           144         0         0         183         38         207         157         226         24 PN         27p           ORDER FORM         CUT ALDIG DOTTED LINE AND FOLD         0         0         0         0         0         0         0         0         0         0         0         0         0         0         0         0         0         0         0         0         0         0         0         0         0         0         0         0         0         0         0         0         0         0         0         0         0         0         0         0         0         0         0         0         0         0         0         0         0         0         0         0         0         0         0         0         0         0         0         0         0         0         0         0         0         0         0         0         0         0         0         0         0         0         0         0         0         0         0 <td>FETS 381 2N5457 12p 382 2N5459 12p</td> <td></td> <td>36p 12p</td> <td>TRIDDES 305 MCR1 306 20499</td> <td>36p</td> <td>UJTs 387 2N2646 6 388 2N2647 7</td> <td></td> <td>ROM 89 2716 £9 450ns</td>	FETS 381 2N5457 12p 382 2N5459 12p		36p 12p	TRIDDES 305 MCR1 306 20499	36p	UJTs 387 2N2646 6 388 2N2647 7		ROM 89 2716 £9 450ns
	÷ — — -	Qtys.	-	Stock				
NAME					— C			INTS
0						TD.	IEW	
8					ILF	SEX		
s						1-554 1834 1-445 6645		
Immediate despatch except Item 389 2 weeks.								R
Pay CASH WITH ORDER. Carriage is free. VAT 15% extra UK. Only on Total Order.						CHAR		
TAT 15% EXILA UK. UIIY UIT TUTAT UTUCT.			-	_	_	-	_	-

ETI DECEMBER 1980

PROJECT

# FOUR INPUT MIXER



Four into one will go with this mini-mixer. Why not build one for your band today? Design and development by John Fitzgerald.

f you are in a band and your PA has a range of inputs you may wonder why you need a mixer. Well one of the advantages is that when your bass player thinks he is not loud enough to be heard over the rest of you, it's up to someone else to turn him up! Otherwise, you can so easily get that snowball effect where one musician turns up the volume only to be followed by all the rest and so on until every sentient being within earshot suffers premature deafness(pardon?).

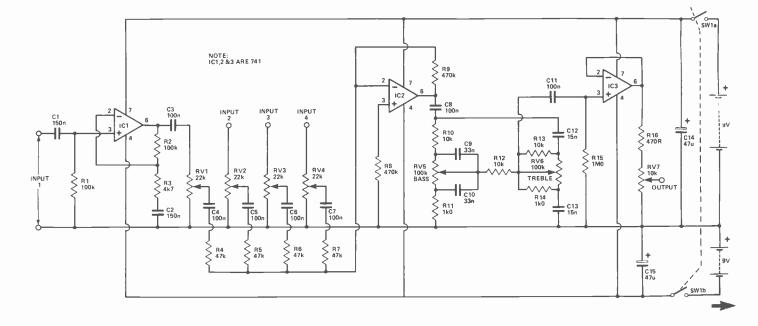
Many bands these days seem to have started on nothing and are maintained on a shoe string. If yours falls into this category, then this is the project for you. No-one is going to claim it's hi-fi but it is cheap. Using 741 op-amps will produce plenty of power versus cost.

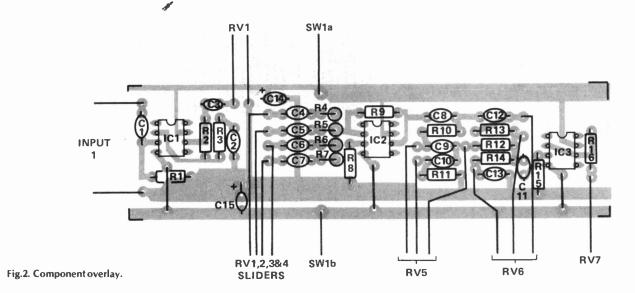
#### <u>HOW IT WORKS.</u>

The heart of the circuit is IC2, an op-amp connected as a conventional 'virtual earth' summing amplifier. This stage mixes the input signals and also has a gain of 10 to compensate for the insertion loss of the passive tone control network. There are three high level inputs and one low level which is input to IC1. This stage provides non-inverting amplification with a gain of about 20. Independent volume controls are provided for each input and the signals are mixed in IC2 before being passed to the tone control network. This provides a 40 dB range of control with an insertion loss at midband of - 20 dB.


This output from the tone control is AC coupled to unity-gain voltage follower IC3. AC coupling avoids the problem of wiper 'track noise', which would result from the irregular capacitor charge and discharge currents. R16 is inserted in the output of IC3 to isolate the op-amp from the large capacitive load presented by a long length of screened cable. Potentiometer RV7 provides overall volume control and capacitors C14 and C15 decouple the power supply lines. Two 9 V batteries provide power for the unit and current consumption will be just a few milliamps.


Fig.1. Circuit diagram.





#### PARTS LIST \_






## Construction

We built our unit into a small plastic case and mounted all the pots on the aluminium top cover, making the required connections with screened cable. Take care not to produce an 'earth loop' when connecting up. The remaining components can be mounted on our PCB; only three wire links are required to supply the op-amps' negative supply. We used polycarbonate capacitors mostly, taking advantage of their small size and good characteristics, though polyester types can be substituted. There are no special precautions to take. Just make sure you put the ICs in the right way up and get the polarity of the two tantalum capacitors right.

Remember, if you ever reverse-bias a tantalum cap by more than about 3 V it's dead certain that you'll have blown it up and it'll no longer be a capacitor; more a low-value resistor with the inevitable effect on circuit operation. No problems with this project, though. Simply build it, fix it and mix it!

#### **BUYLINES**

All the components for this project should be readily available. In case of difficulty, the polycarbonate capacitors are available from Watford Electronics or Electrovalue.



The PCB (above) tucks neatly away at one end of the case. Make sure the case is deep enough to allow clearance of the batteries and potentiometer bodies. Front panel control layout (left).

ETI



**Projects for heginners** 

## Fitzroy House, Market Place, Swaffham, Norfolk, PE37 7QH.

TEL:(0760) 21627 TELEX: 817912 VAT Reg: 324 5604 75

#### **PROJECT PACKS**

Projects for beginners	
Clap switch (79026) Responds from a hand clap to switch on an electrical appliance Simple Sound effects (79077) Strange noises from a very simple circuit, loudspeaker included. Pools predictor (79053) An analogue computer that may win you a fortune. Talk Funny (80052) A ring modulator circuit that produces very strange results when fed with a human voice. Pest Pester (80130) An electronic insect repellant. Steam train sound effects (80019) Simulates the sound of steam and whistle. Electronic Nuisance(80016) Makes an annoying noise, but only in the dark! Cackling Egg timer (9985) An egg timer with a difference, it clucks like a hen.	£6.60 £5.70 £8.15 £9.60 £2.35 £6.50 £3.85 £7.20
New projects	
Melody Maker (80502) An electronic musical box that can play 27 tunes with organ or piano-like quality. LCD Counter (80117) Simple to construct frequency display for AM and FM bands. Linear Thermometer (80127) Simple but effective meter reading thermometer using a diode as sensor. Precision Power Unit (80514) Produces accurate reference voltages at presetable current limits up to 2 Amps. Programmable Slide Fader (81002) Mixes audio signals on tape with operation of two slide projectors.	£23.50 £41.20 £13.45 £48.65 £46.50
Audio projects	
Top-preamp (80031) Mini, all IC preamplifier for use with most power amplifiers. Topamp (80031) Hybrid audio power amplifier uses Philips modules for high fidelity performance. Two power levels OM931 (output 30 Watt OM961 (output 60 Watt	
Stentor (79070) A high power portable amplifier for PA use. Assistentor (79071) A preamplifier designed for Stentor which can also be used as a speech compressor for radio transmission. Parametric Equalizer (9897) A modular system of construction to suit your equalisation requirements Filter section (9897-1) Tone section (9897-2)	£30.00 £7.00 £6.45 £5.20
Elektornado (9897) A single board design that can be used as either a single 100 Watt amplifier or two 50 Watt amplifiers. UAA180 LED meter (9817) A two channel voltage display unit. Peak Programme Meter (9860) To be used with UAA180 LED meter to give PPM display. Audio Analyser (9932) An analyser that can pin point the deficiences in an audio chain. Stereo dynamic Preamp (80532) A low noise high quality disc preamplifier. STAMP (80543) Super tiny amplifier with up to 1 Watt output. Consonant (9945) A high quality audio control amplifier. Preconsonant (9954) A preamplifier for the disc input of the Consonant. Luminant (9949) A two channel LED display designed to show output levels in the Consonant system.	£19.50 £13.00 £3.70 £14.80 £5.20 £3.75 £34.65 £5.75 £20.70
Car projects	
Car Battery Charger (79517) Reliable and safe charger for all types of lead-acid batteries. Transistor Ignition (80082) The most significant advantages of other systems combined in one. Dipstick Probe (80102) Direct warning of high oil temperature. State long or short dipstick required. Intelligent Wiper Delay (80086) Can be set to produce delayed wipes at any predetermined interval. Battery Protection (80109) Automatically switches off the head lamps of a parked car. Battery Voltage Indicator (80101) LEDs indicate the condition of your battery. Active Car Aerial (80018) Improves the sensitivity of AM and FM radio reception in your car.	£21.70 £20.45 £11.25 £15.85 £5.15 £6.85 £13.85
Music projects	
Chorosynth (80060) A cheap mini synthesizer. Send for details. Elektor Vocoder (80060) The first Vocoder designed to be built in kit form. 10 Channel modular construction. Analogue Reverberation Unit (9973) Uses a SAD1024 which can produce a delay up to 100mS. Guitar Preamp (77020) With three tone controls.	£57.90 £162.50 £27.70 £6.50
Projects for the home	
Touch Dimmer (78065) Room lighting controlled by a single touch. Ioniser (9823) Produces a high concentration of negative ions. Loudspeaking telephone amplifier (9987) Amplifies without direct connection. Proximity Detector (9974) Detects by electric field change movement in a room.	£6.80 £9.55 £11.50 £9.80

Our Project Packs include the electronic components, the PCB, sockets and solder together with assembly instructions. Cases, knobs etc can be supplied as extra items if required. This is only part of our wide range of projects. See our catalogue for details of other projects that we can supply. You can also ring our number between 12.30 p.m. and 1.30 p.m. any weekday for a recorded announcement of any new items we have available. Send 40p for catalogue

#### HOW TO ORDER

Send a cheque or postal order to DORAM ELECTRONICS LTD or write or ring with your Access account number. All our prices include VAT. Overseas customers please deduct 15%. Please add 40p to your order for postage and packing. An answering service is available to take your orders outside our normal office hours. Mail Order service only.

Access	
Buy it with Access	

Access	NAME
with Access	·

a de boer company

# s first com

the stress of the second se outen. And the response from kit entre leasts has been tremendous

Physician and white the submit is a sub-

To help you appreciate its value, the process shown above with and with buil VAT; This is so you can compare the ZX80 with competitive au that don't appear with inclusive prices

#### 'Excellent value' indeed?

Formst 279 23 roc warns yalf and onto you defined thir of you nead to built a mission multer at home. FCD with to be ket for gl/Cs roaseStaads for cirect contaction to be casselle recorder and television (black and white or colour); even thing!

Net the ZX80 really us complete cowertui full-facility computer, matching or surbassing other personal computers at several times the price:

The ZX80 is programmed in BASIC, the ild smost popt lartemputer language for beclimers and experts alike

The 2X80 is pleasing in small howing to a straight for a straight of the strai ranned a fely prover what is good uppively ve Minute in the other to a minute the second s

#### Your ZX80 kit contains ....

- Red rived circuit board, with 10 so kets or HICS
- Complete components set including all uning supplers.
- New jugged Sinclau keyboard, touch
- GENSON, WHE EVEN ALL THE CONTRACT
- Feeley inculded case
- The AV mobile of case
   Less hand object to connectice to the second second

**Optional** extrás

- Mains adaptor of 600 roA at 9 V DC nominal umraulated (analiaula an atately - see coupon)
- Additional memor / expansion be area RAM chips also available - see coupop)

And hat 9 YOC TOTING UNITED LAND aduntor Available field Sinclar & designed the of

## The unique and velocitie components of the Disclar Z 500

dental

MAP 230 33.31

bleakdown par 20 and man Has 269.52

estand action HEE

HIDSINCHU ZX80 IS PG Del INDPher Oute and the Andrew Stream of the Stream of

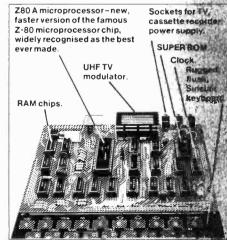
- A second and a second a sec in any amovaria interviewity to

- in the local answert (c) in the local answe
- Holl mean upon unopples with 22 standard
- Lab am reverse under

#### Fewer chips, compact design, volume production more power per pound!

The ZX80 owes its remarkable low price to its remarkable design: the whole system is packed on to fewer, newer, more powerful and advanced LSI chips. A single SUPER POM for instance, contains the BASIC interpreter, the character set, operating system. and monitor. And the ZX80's 1K byte RAM is roughly equivalent to 4K bytes in a convent tional computer - typically storing 100 lines of BASIC. (Key words occupy only a single by

The display shows 32 characters by 24 And Benchmark tests show that the 2×30 is faster than all other personal computers. No other personal computer offers this unique combination of high capability and low price.







ALLE ALLE ALLE ALLE ALLE

# ZX80 software now available!

See advertisements in Personal Computer World, Electronics Today International, and other journals.

New dedicated software – developed independently of Science of Cambridge – reflects the enormous interest in the ZX80. More software available soon – from leading consultancies and software houses.

# The Sinclair teach-yourself BASIC manual.

If the specifications of the Sinclair ZX80 mean little to you - don't worry. They're all explained in the specially-written 128-page book free with every kit! The book makes learning easy, exciting and enjoyable, and represents a complete course in BASIC programming-from first principles to complex programs (Available separately-purchase price refunded if you buy a ZX80 later.) A hardware manual is also included with every kit

#### The Sinclair ZX80. Kit: £79.95. Assembled: £99.95. Complete!

The ZX80 kit costs a mere £79.95 Can't wait to have a ZX80 up and running? No problem! It's also available, ready assembled and complete with mains adaptor, for only £99 95.

Demand for the ZX80 is very high-use the coupon to order today for the earliest possible delivery. All orders will be despatched in strict rotation. We'll acknowledge each order by return, and tell you exactly when your ZX80 will be delivered. If you choose not to wait, you can cancel your order immediately, and your money will be refunded at once. Again, of course, you may return your ZX80 as received within 14 days for a full refund. We want you to be satisfied beyond all doubt – and we have no doubt that you will be

Science of Cambridge Ltd 6 Kings Parade, Cambridge, Cambs, CB2 1SN. Tel·0223 311488 ETI DECEMBER 1980 ORDER **To: Science of Cambridge Ltd, 6 Kings Parade, Cambridge, Cambs., CB2 ISN.** FORM Remember: all prices shown include VAT. postage and packing. No hidden extras. Please send me

Quantity	Item	Item price £	Total £
	Sinclair ZX80 Personal Computer kit(s) Price includes ZX80 BASIC manual, excludes mains adaptor	£79.95	
	Ready-assembled Sinclair ZX80 Personal Computer(s) Price includes ZX80 BASIC manual and mains adaptor	£99.95	
	Mains Adaptor(s) (600 mA at 9 V DC nominal unregulated)	8.95	
	Memory Expansion Board(s) (each one takes up to 3K bytes)	12.00	
	RAM Memory chips-standard 1K bytes capacity	16.00	<u>ئ</u>
	Sinclair ZX80 Manual(s) (manual free with every ZX80 kit or ready-made computer)	5.00	
NB Your Sin	clair ZX80 may quality as a business expense	TOTAL	3
l enclose a	cheque/postal order payable to Science of Cambridg	e Ltd for £	

I enclose a cheque/postal order payable to Science of Cambridge Ltd for £\_ Please print Name\_Mr/Mrs/Miss\_\_\_\_\_\_\_

Address

ETI/12/80

# BANDPASS AND BEYOND

Here's some more from Mr. Orr. Our circuit specialist looks at the development of bandpass design, switched capacitor techniques and some new ICs.

any machines such as spectrum analysers and vocoders use analysing filter banks, these are often quarter octave devices extending over six octaves. If quarter octave filtering is to be successful then the bandpass filter responses must be very sharp, having almost flat tops and a fast roll-off slope at either side. A poor slope would mean that the filter bank would not be able to resolve incoming signals; for example a sinewave might give a high output in several of the channels. Also, a very peaky response would give large interfilter 'dips' in the overall response (Fig.1). An approximation to the square ideal response can be obtained by using multiple tuned filters. The response of a single pole bandpass filter is shown in Fig.2.

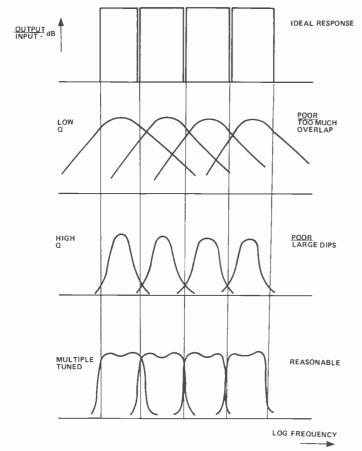


Fig.1. Various responses of an analysing filter bank.

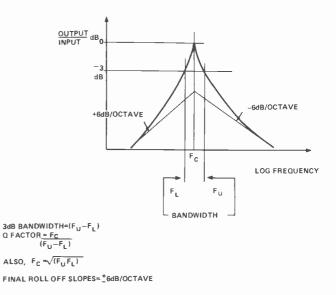


Fig.2. Single pole bandpass response.

# **By Design**

When designing bandpass filters it is important to decide what type of filters to use. Figure 3 shows two bandpass responses. Response A is a peaky filter, whereas B has a flat top to it, but still has the same roll off as A. One sensible design solution would be to use bandpass filters for A, and a highpass/ lowpass structure for B. A rule of thumb for making this decision is to calculate the fractional bandwidth:-

$$\frac{F_U - F_I}{F_U \times F_L}$$

If this is greater than unity then use lowpass/highpass filters, if it is less than unity use multiple tuned bandpass filters. Some standard bandpass filter designs are shown in Fig.4. The multiple feedback circuit requires only one op-amp, but is limited to low Q operation (less than 5) and the centre frequency and Q are interactive.

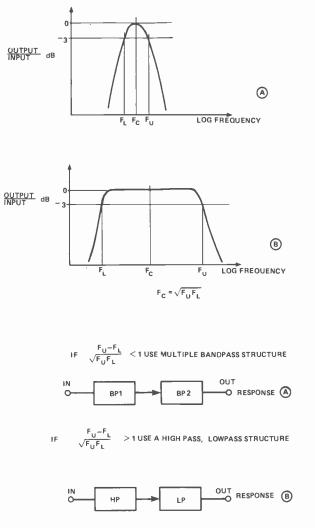


Fig.3. Two bandpass responses and how to realise them.

The state variable design can produce high Q factors of the order of several hundred. Tuning is performed by changing the R and/or C components. The Q factor is independently variable and is invariant with changes in frequency.

The biquadratic design is similar to the state variable filter. Tuning is performed by changing the R and/or C components and the Q factor is determined by the ratio of Rq to R. As it is tuned to operate at higher frequencies the Q factor will increase linearly in proportion to that frequency.

A voltage controlled biquadratic filter is shown in Fig.5. This employs the relatively new CA3280, which is a dual improved performance version of the CA3080. As the Q factor is a function of frequency, the useful operating range is about 20 to 1.

A simple analysing octave filter bank is shown in Fig.6. This is implemented using double tuned filters with Q factors of five. The component values for two channels are shown in the table of Fig.6a. Note that some compromises will have to be made in order to implement the design using low cost E24 resistors. For example, a 255k resistor could be made using two 510k resistors in parallel. The filter bank is converted into a spectrum analyser by adding an envelope follower to each channel and then multiplexing the envelope voltages into an XY display(Fig.6c).

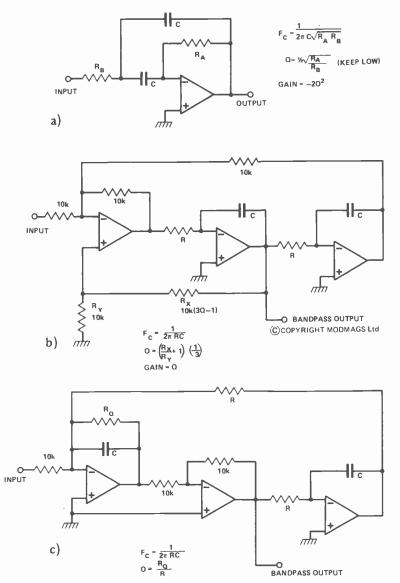


Fig.4. Standard bandpass filter designs. a) Multiple feedback. b) State variable. c) Biquadratic.

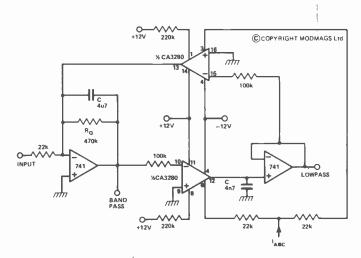


Fig.5. A voltage-controlled biquadratic filter. Note that the CA3280 has two + 12 V supplies (pins 14 and 11) but only one - 12 V supply (pin 4). (We don't know why either.)

#### **ETI DECEMBER 1980**

25

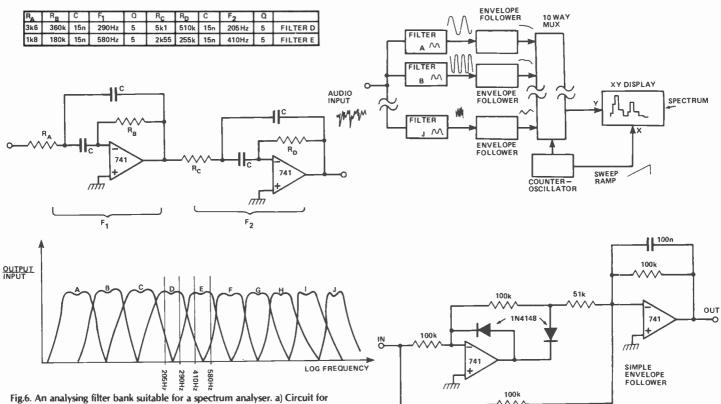
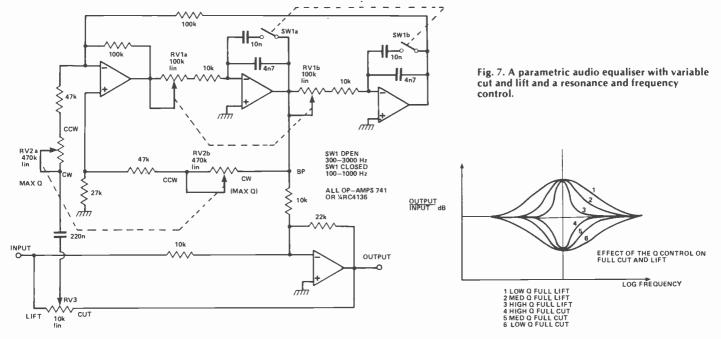


Fig.6. An analysing filter bank suitable for a spectrum analyser. a) Circuit for each of the ten filter stages (A to J), and component values for two of the stages. b) Graph of the ten filter responses. c) Block diagram of the spectrum analyser and a suitable circuit for the envelope follower.

## **Other Design Applications**

Figure 7 shows a design for a parametric audio equalizer. This device has variable cut and lift and a resonance and frequency control. The resonance control is arranged such that as the Q increases, the input signal is attenuated (RV2a), thus maintaining the same overall gain at resonance, independent of the Q setting. The filter is a state variable design which is situated in the feedback/feedforward loop of an op-amp. Thus RV3 controls whether overall response is a bandpass cut or lift. The resonant frequency is tuned by RV1 and SW1 is used to switch frequency ranges. The Q factor is set by RV2.

The TCA580N (Signetics) is an IC that can be used to simulate an inductance and in doing so may be used to synthesize many conventional LCR filter circuits (Fig.8). The device has a pair of floating input terminals which generate the impression of being an inductor. This inductor is programmed by three passive components,  $Rc_1$ ,  $Rc_2$ ,  $C_2$ . By connecting a capacitor ( $C_1$ ) across the input terminals, a parallel resonant circuit( $C_1L$ ) is produced.



# **TEATURE:** Bandpass And Beyond

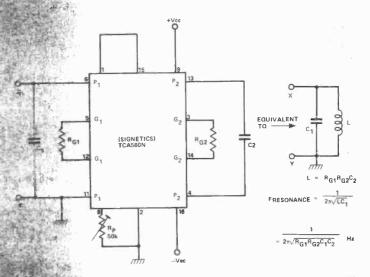
# Moving Story?

The SSM2040 is a four section mobile filter that can be exponentially voltage controlled over a 10000 to 1 frequency range. The device contains an exponential function generator that controls four variable transconductance amplifiers each having their own output buffers. The IC may be used for electronic music synthesis, musical effects, tracking filters and many other applications where filter mobility is needed.

A four pole lowpass filter for electronic music is thewn in Fig.9. Each stage is a single pole mobile lowpass filter, four of these filters are connected up in cascade and fed into an output amplifier. A resonance feedback route is provided so that the Q factor may be manually controlled. The voltage control of frequency is set to -1 V/octave.

By modifying the external components, the device can be transformed into an all pass filter, (Fig 10). This filter has a taramplitude response and a phase shift that changes a tara function of frequency. As the SACOMPARE to the filter whole filter has a vanishe 720° phase shift that changes a output is mixed with the original sumal work that the phase between the original and phase shift ed all phase 100 and

As the phase shift is slowly in usual ed up and down in the quency, the notches also move producing the characteristic phasing sound.



A monolithic gyrator using the TCA580N.

+Vcc TO -Vcc
SUPPLY CURRENT0.8mA
Q FACTOR(200Hz)500 TO 5000
MAXIMUM
SIMULATED INDUCTANCE1mH
INDUCTANCE
FREQUENCY RANGEDC TO 10kHz
RANGEDC TO 10kHz

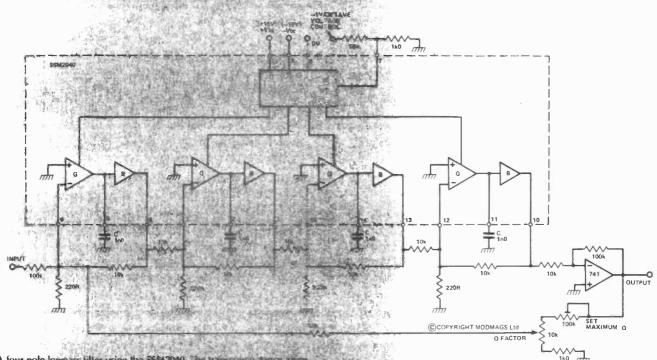


Fig.9. A four pole lowpass liker using the 55/12040. The transcored stands are labelled G and their output butters B.

#### Monomania

Monolithic filters are becoming more and non-common One such device that lends itself to integration is the transversal filter. Fig.11a. This device can preduce a steep offers slope, a high out-of-band attenuation and rost significant wa linear phase response. The transversal differs the ficant wa analogue delay line. The input signal is campled and this simple moves down along a bucket onglots delay line. Each bucket has a separate or put so that the signal may monitored at each stage via a weighting tests of loss possible to weight the resistors such that they draw out the impute

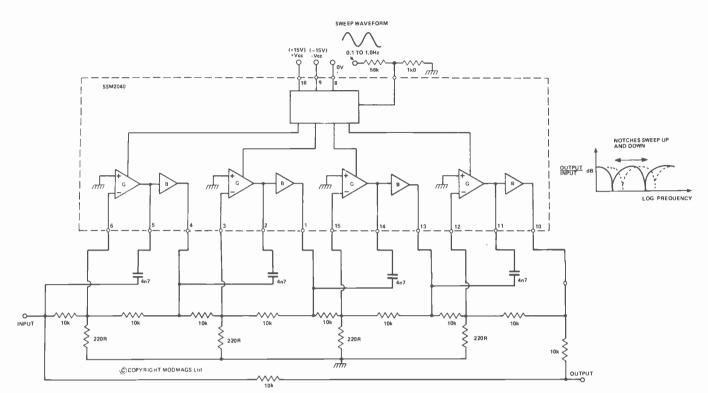
#### response of the required filter performance.

When fed with an input signal that is being shifted down a delay line, this impulse response results in it being converted into a frequency response. The filter frequency is directly linked to the clock frequency, and thus it is impossible to make the transversal filter mobile.

It is necessary, as with all sampled data systems, to proceed the device with an antialiasing filter and to recover the signal. There are now several transversal filters available, they are still relatively expensive and are best used only where linear phase response is of prime importance.

#### ETI DECEMBER 1980

27



٧2

Ó

Ĩ,

0

SWITCHING PERFORMED WITH MOSFETS

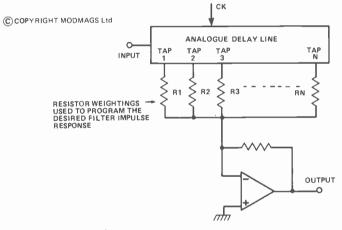
b)

c)

R=T/C<sub>1</sub>

EQUIVALENT RESISTOR







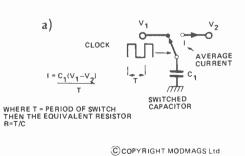
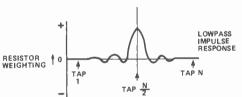

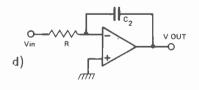




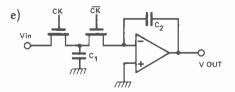
Fig.12. Switched capacitor filters. a) Basic circuit. b) The equivalent resistor. c) Practical design using MOSFETs. d) Conventional integrator. e) Replacing R with a switched capacitor enables a filter to be easily produced in IC form.











SWITCHED CAPACITOR

# FEATURE: Bandpass And Beyond

#### **Recent** Monos

A more recent monolithic device is the switched capacitor filter, which can be used to implement many standard lowpass and bandpass filter structures, Fig.12. The problem with producing monolithic recursive filters is that stable high tolerance components such as resistors and capacitors are very difficult to make, and the filter performance depends heavily upon these tolerances. However, it is possible to simulate resistors with switched capacitor techniques. With the switch as shown in Fig.12a  $C_1$  is charged up to  $\mathsf{V}_1.$  When the switch is thrown to its other position the capacitor is discharged into V<sub>2</sub>. By continually switching the switch, a current I can be made to pass from  $V_1$  to  $V_2$ . This simulates a resistance R (where R equals the period of the switch divided by  $C_1$ ). The switching is performed by two MOSFETs (Fig.12c) driven by antiphase clock signals. The simulated resistor can be used to construct an integrator (Figs.12d,e) which can then be used to build up conventional filter structures. For example a state variable filter would have a resonant frequency Fc. where

$$F_{c} = \frac{1}{2\pi RC_{2}}$$

but 
$$R = \frac{T}{C_1}$$

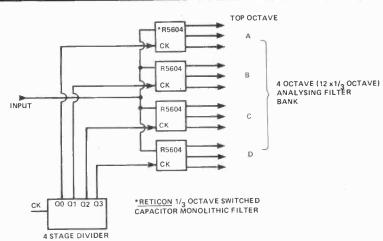


Fig.13. Switched capacitor filter bank using the R5604 from Reticon.

therefore 
$$F_c = \frac{C_1}{2\pi C_2 T}$$

Note that  $F_c$  is linearly proportional to 1/T, which is the clock frequency.

Reticon make a switched capacitor bandpass filter which contains three filters at one-third octave spacing, thus making filterbank design relatively simple (Fig.13). Maybe in a few years time it will be possible to purchase a wide range of low cost monolithic filters. If that day comes, you won't need to learn how to design active filters!







# MUSICAL ALARM CLOCK

This unique battery-powered alarm clock has all the usual facilities, but in addition it makes a tick-tock sound and plays a random selection of eight tunes under the alarm condition



Design by Ray Marston. Development by Steve Ramsahadeo.

This ETI alarm clock project has a number of unique features. First, the clock is based on a ready-built CM172 module that has a large liquid crystal readout and will give a year or two of continuous running from a single 1V5 cell. The module can be easily programmed for 'time set' and 'alarm set', remembers the 'alarm set' time indefinitely, has ten minute snooze facility, two alarm output terminals and a built-in backlight. The CM172 module forms the basis of the whole project.

The second feature of our clock is that we've provided it with a unique tick-tock sound generator circuit, so that the clock looks electronic but *sounds* like a mechanical device and can easily be located in a darkened room. The tick rate and volume are presettable, to suit individual tastes. The ticktock circuit typically consumes a mere 9 uA of current and gives a couple of years of continuous running from a standard battery.

Finally, we've fitted our clock with a special and modestly priced microcomputer chip that, in conjunction with a handful of other components, generates a random selection of eight well known tunes under the alarm condition. The tempo, tone and volume of the tunes are variable via preset pots. The microcomputer chip is actually capable of generating a total of 24 different tunes in three selectable groups of eight tunes each(see Table 1).

In our circuit any one of the three groups can be manually selected via a switch. Electronic circuitry then randomly selects and plays complete tunes from that group, automatically inserting a random pause of up to several seconds between the end of one tune and the start of the next when the circuitry is active.

The tune-generator circuitry consumes virtually zero standby current, turns on automatically under the alarm condition, can be temporarily cancelled (for ten minutes) by a snooze button or can be disabled by either of two off switches. It can also be independently played at any time using the tune test switch. We've also provided the circuit with a switch that gives you the option of selecting either the musical alarm or a more conventional pulsed tone alarm signal.

The complete alarm clock project uses a total of three batteries, there being a 1V5 cell for the actual clock module and two 9 V (PP3) batteries for the rest of the electronics. The 1V5 cell can be expected to give one or two years of continuous running. The two 9 V batteries should last about a year under normal usage conditions. The clock is fitted with a special switch-enable slide switch, which ensures that important functions and time settings cannot be inadvertently operated or changed by accidental switch operation at night or when the clock is packed away in a suitcase, etc.

# Construction

Construction of the electronics of this project should present few problems. The basic CM172 clock module circuitry is quite independent of the alarm/tick-tock circuitry, so these two major units can be built and tested separately.

Start the construction by tackling the major mechanical problems. If you intend to use the same case as our prototype note that the front panel will need to be split into two and the upper and lower centre-front lips of the case will have to be cut away to accurately accommodate the clock bezel (a separate item, not supplied with the basic CM172 module). The bezel is then used to secure the module to the front panel.

Next, fit all the switches associated with the clock module (PB1, 2, 3, 4 and SW1, 2, 3) to the case and make the interconnections to the clock module solder pads as indicated in the circuit diagram, using a fine-tipped soldering iron. Now connect B1 (1V5) to the module (taking great care to fit it in the correct polarity) and give the clock a functional test as follows.

Turn SW1 on, press SW2 to TIME SET and use PB1 to set MINS and PB2 to set HOURS (when setting HOURS, check that the correct AM or PM indication is given at the left of the display). Similarly, use SW2-PB1-PB2 to select the ALARM SET time, taking care to get the correct AM or PM indication. The alarm facility can be activated by turning SW3 on, in which case a treble clef musical sign will appear at the right of the display. PB4 operates a built-in backlight, for night viewing, and is intended for intermittent operation only.

# Alarm/Tick-Tock Circuit

Proceed now to the construction of the alarm/tick-tock circuitry on the large PCB. Note that all ICs should be fitted in suitable sockets. The usual care should be taken to ensure that all semiconductor devices and electrolytics are fitted with the correct polarity. When construction is complete, temporarily fit speaker LS1 in place, together with SW4 and SW6. Connect B2 (9 V) in place, with its negative terminal to —ve and its positive to point A. Check that the tick-tock sound is generated and that its rate and volume are variable via presets PR4 and PR5 respectively.

Now connect B3 (9 V) in place, with its negative terminal to point A and its positive to + ve. Close tune test switch SW6 and check that the circuit randomly generates a selection of tunes, with the tempo, tone and volume variable via presets PR1, PR2 and PR3 respectively. The structure of the circuit is such that the musical alarm randomly runs through a selection of eight tunes, with an undefined pause between each tune. A total of three selections (24 tunes) are available and can be chosen by SW4(see Table 1).

When you are satisfied that the circuitry is functioning correctly, remove all batteries (including B1), fit the speaker and switches SW4, 5 and 6 permanently in place in the case and complete the interwiring, taking special care over the connections between SW5 and the CM172 clock module. Finally, refit all batteries and give the musical alarm clock a functional check as follows.

# 


Fig.1. The back panel of the Musical Alarm Clock, showing the special switch-enable slide switch. This ensures that functions and time settings cannot be inadvertently changed.

time is reached, the alarm should be generated. The alarm will be musical with SW5 in the TUNE position or will be a pulsedtone signal with SW5 in the TONE position.

Once the alarm has activated, it will continue to sound for about 12 minutes and then automatically turn off. If the snooze button is pressed when the alarm is activated, the alarm will immediately turn off and then automatically activate again after ten minutes. If SW3 is turned permanently off once the alarm has activated, the alarm will immediately turn off and remain off. If SW3 is momentarily turned off and then on again once the alarm has activated, the alarm will immediately turn off but will re-activate when the set alarm time is reached the following day.

# **Final Testing**

Set the correct (real) time and the alarm time with SW2 and PB1-PB2, with the alarm time a minute or two away from real time. Turn the alarm function on via SW3. When the alarm



ις ου	TPUTS	TUNES
K1	R <sub>0</sub> R1 R2 R3 R4 R5 R6 R7	Greensleeves God Save the Queen Rule Britannia Land of Hope and Glory Sailors' Hornpipe Westminster Chimes Oranges and Lemons Oh Come All Ye Faithful
К2	R <sub>0</sub> R <sub>1</sub> R <sub>2</sub> R <sub>4</sub> R <sub>5</sub> R <sub>6</sub> R <sub>7</sub>	Cook House Door The Stars and Stripes Beethoven's Ode to Joy (9th) William Tell Overture Red Flag / Maryland / Tannenbaum Great Gate of Kiev Twinkle Twinkle Little Star Soldiers' Chorus (Faust)
К4	R 0 R 1 R 2 R 3 R 4 R 5 R 6 R 7	Fate Knocking (Beethoven) The Marseillaise Deutschland Uber Alles Toccata in D Minor (Bach) The Lorelei Wedding March (Mendelssohn) Colonel Bogie Mozart

Table 1. Tune repertoire of the musical alarm clock.

Fig.2 (Right): Circuit diagram for the ETI Musical Alarm Clock, shown alarm and tick-tock circuitry.

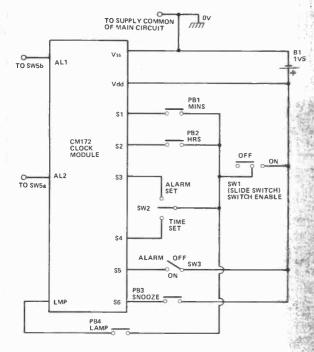


Fig.3 (Above): Connections of the basic clock module for the Musical Alarm Clock

#### HOW IT WORKS

1.Ch

The basic CM172 clock module is a ready-built, LCD-readout and forms the heart of our project. The module is powered by a \$15 mell Note that we've wired an enable slide-switch in series with the set and time-set switches/buttons and with the back-light lamp button to guard against inadvertent operation of these mechanisms.

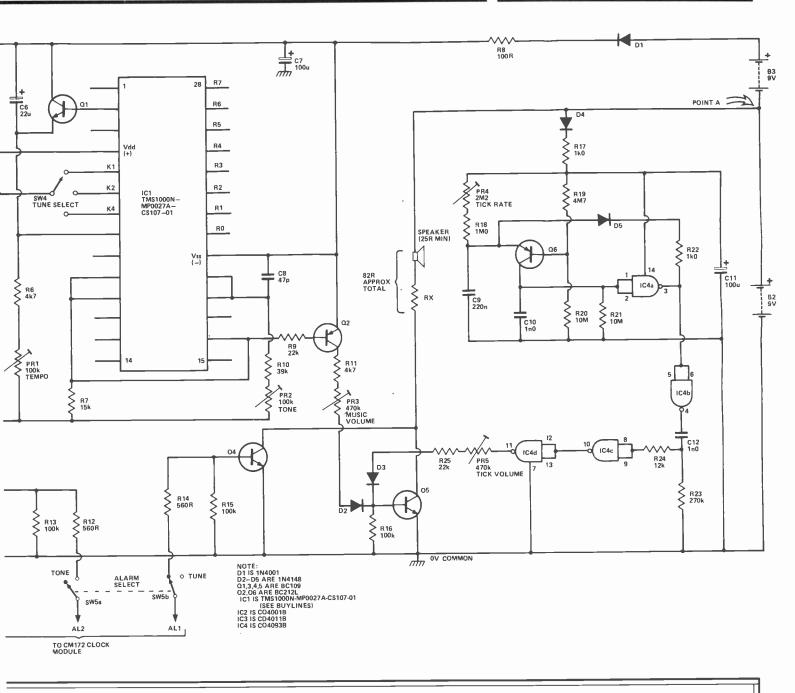
The CM172 module has two alarm-out terminals. In our particular application, a pulsed 1024 Hz tone (1 S on, 1 S off) is available at the AL1 output and a simple high potential is available at the ACL output under the alarm condition. These outputs are available for a maximum of 12 minutes under the alarm condition; once activated, they can be temporarily cancelled (for ten minutes) by briefly closing snooze bet ton PB3 or can be fully cancelled by momentarily or permanently turning SW3 off.

The CM172 circuit can be used as a stand-alone project, **is opera** tion being quite independent of the tick-tock and musical-along cir cuits used in the remainder of our alarm clock project.

The tick-tock circuitry is powered from a 9 V supply (#2) and it designed around Q6-IC4 and Q5. A prime consideration in the design of this circuit is that of very low mean current consumption. The own

plete the utility condumes a mere 9 uA of so. Out of the arm mired as a merial astable circuit, powered from me B=R1V and C1, if the start of each astable cycle, C9 is in the B=R1V and C1, if the start of each astable cycle, C9 is in the B=R1V and C1, if the start of each astable cycle, C9 is in the B=R1V and C1, if the start of each astable cycle, C9 is in the B=R1V and C1, if the start of each astable cycle, C9 is in the B=R1V and C1, if the start of each astable cycle, C9 is in the B=R1V and C1, if the start of each astable cycle, C9 is in the B=R1V and C1, if the start of IC as (a Schmitt gate) low, at which plated and start the cycle merrepeats at infinite. The anomal bill this in aged via D5 and K22 and the operating cycle is couple b. The cycle merrepeats at infinite. The anomal bill this is about 200 uA by RC1c and IC4d and is fed to the anomalies of via the P25 volume control and gate diode D3. Interacting the merrepeats at merrepeats at infinite. It is the the anomalies of the antice of the inductive nature) to ring it is the the anomalies of the antice of the called a tick-tick is the the merrepeats of the inductive nature) to ring it is the the merrepeats of the start of the called a tick-tick is the the merrepeats of the start of the called at the the is the the merrepeats of the start of the called at its check is the the merrepeats of the start of the called at the the is the the merrepeats of the start of the called at the the is the the merrepeats of the start of the start of the called at the the is the the merrepeats of the start of the called at the the is the the the merrepeats of the start of the start of the called at the the is the the the the design should mind coversify be called at the the the is the the the the the design should mind coversify be called at the the the is the the the the design should mind coversify be called at the the the is the the the the the design should mind the the the the the the the the the is the the the the the the the the th

# **PROJECT: Musical Alarm Clock**



be selected by connecting the appropriate one of the  $R_{\sigma}R_{\gamma}$  terminals to the appropriate one of the K1, K2 or K4 terminals. Once a tune has been selected, it is made available in digitised analogue form across R7. The tune tempo is varied by PR1, the tone by PR2. The tune generator can be turned on by driving Q3 on or by closing SW6. In our application, the digitised analogue output of the tune generator is fed to the speaker via Q2-PR3 and via Q5 and gate diode D2.

The most unusual feature of our circuit is the method of tune selection and to understand this you need to know how IC1 actually works. IC1 normally selects tunes by sequentially scanning the  $R_0 R_7$  pins to see if a connection exists between any of these terminals and any of the K pins, it being the time-coincidence of the feedback pulse to a K pin that causes actual selection. The scan frame is 10 mS, the scan rate is 450 uS and the scan pulse width is 33 uS.

In principle, therefore, it is possible to select a tune by simply feeding a narrow positive pulse to the appropriate K terminal, ignoring the R pins completely. If this pulse is frame-locked and time delayed, any required tune can be selected. If the pulse is not frame-locked, tunes will be selected at random from the available repertoire. Our circuit uses this latter principle to implement random tune selection. In our circuit IC2a and IC2b are wired as a slow (several seconds)

astable. The output of this astable is converted to a periodic pulse (width about 100 mS) via C3-R3 and IC2c-IC2d and is used to gate a second astable comprising IC3a-IC3b. This astable has a period of about 3 mS and its output is converted to a 0.5 mS pulse via C5-R5 and IC3c-IC3d and fed to one of the K terminals of IC1 via SW4. The K signal thus comprises an occasional (once every few seconds) burst of 0.5 mS pulses with a 3 mS rate and causes successive tunes to be effectively selected at random.

Note that C2 and R2 are used in our circuit to ensure that the very first tune that is selected under the alarm condition is almost invariably the same, with the subsequent tunes being selected at random.

With SW5 in the tone position, the AL2 output of the clock module has no effect on our music generator circuit and the AL1 pulsed-tone signal of the clock module is fed to the speaker via Q4. When SW5 is in the tune position the AL1 output has no effect and the AL2 output is used to drive on Q3 via R12 and so activate the musical alarm circuit.

# PROJECT: Musical Alarm Clock

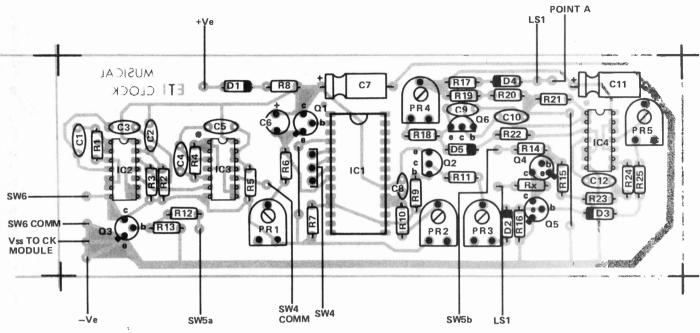


Fig.4 Component overlay for ETI Musical Alarm Clock.

#### PARTS LIST \_\_\_\_\_


Resistors All V	4W 5%	C2,3	100n polycarbonate	
R1,20,21	10M	C4,5	10n polycarbonate	
R2,3,18	1M0	C6	22u 25 V electrolytic PCB type	
R4	220k	C7,11	100u 25 V electrolytic axial	
R5	82k	C8	47p ceramic	
R6,11	4k7	C9	220n polycarbonate	
R7	15k	C10,12	1n0 polycarbonate	
R8	100R			
R9,25	22k	Semiconduct	Semiconductors	
R10	39k	IC1	TMS1000N — MP0027A	
R12,14	560R	IC2	4001B	
R13,15,16	100k	IC3	4011B	
R17,22	1k0	1C4	4093B	
R19	4M7	Q1,3,4,5	BC109	
R23	270k	Q2,6	BC212L	
R24	12k	D1	1N4001	
Rx	(see circuit diagram)	D2-D5	1N4148	
		CM172	clock module	
Potentiometer	S			
PR1,2	100k miniature horizontal preset	Miscellaneou	Miscellaneous	
PR3,5	470k miniature horizontal preset	PB1,2,3,4 miniature push buttons; SW1,6 miniature slide switch; SW2		
PR4	2M2 miniature horizontal preset	DPDT Centre off biased toggle; SW3 SPST miniature toggle; SW4 three		
		position slide	e switch, SW5 DPDT miniature toggle; Vero case (order	
Capacitors			134) plus tilt stand (202-21300G), PCB, Loudspeaker (see	
CI	330n polycarbonate	circuit diagram), Bezel.		

#### **BUYLINES**.

The clock module (CM172) and bezel is available from Ambit International. Most other components (except IC1) should be readily available from major stockists. Ambit International, 200 North Service Road, Brentwood, Essex.

IC1 is a special pre-programmed micro-computer chip and is exclusively available from Chromatronics, River Way, Harlow, Essex, under the designation TMS1000N — MP0027A. The chip costs about  $\pounds 5$ .

The photograph (right) shows the layout of our clock. Note the inclusion of three batteries.





# MICROBASICS

This month Microbasics looks at the Ins and Outs of interfacing with computers and the special chips used. Henry Budgett explains the initials and the innards.

We have now reached the stage where we have a perfectly useable microcomputer system, except for one small point. We can neither communicate with it nor it with us! The electronic circuits that control these communications with the outside world are called interfaces and may, in general terms, be regarded as being one of three types; parallel, serial or system.


In this part of the series I shall deal with each in turn, leading up to the final part of the series on hardware aspects of microcomputers. Further episodes will deal with the complete system rather than the fundamentals.

# **Byte Sized Pieces**

Parallel interfaces are generally used for local communication. They are extremely useful for transferring large amounts of data over reasonably short distances at high speed. Each transfer consists of a complete byte of data (hence the term parallel) and the interface must therefore consist of at least nine connections (the ninth being an earth or ground plane). In most cases there are more connections. These are controls which ensure that the data is sent only when needed and not sent when the receiving device isn't ready. This controlled transfer of data is known as 'handshaking' and varies in complexity from a simple strobe line, as is commonly found with ASCII keyboards, to a full-blown, defined standard such as the BS4421 interface, seldom seen nowadays outside specific institutions.

# Versatile Interface

In implementing a parallel interface on a micro one generally uses a device such as a PIA (Programmable Interface Adaptor) or its close relative the VIA (Versatile Interface Adaptor). These come in a wide variety of guises but are essentially the same. The device contains a number of registers which can be directly accessed as memory locations by the programmer. Into these one may load information which will control the way the device behaves. A block diagram of a typical device is



The NASCOM 2 is well equipped with I/O. Both the PIO (a PIA relative) and the UART can be seen centre left.

shown in Fig. 1. Basically it consists of two 'ports' (a fairly obvious comparison) which may be set to operate as either inputs or as outputs. This behaviour is determined by the information set into the DDR (Data Direction Register). A logic '1' will select output and a logic '0' will select input.

To control the handshake there are usually two control lines provided per port. Each may be programmed to operate in a variety of modes, but a typical set-up is to have one line operating as a strobe. This signal is generated internally by the device and signals the data acceptor (that's the thing at the other end of the wire) that the data present on the lines at that instant is 'valid'. When the acceptor has taken the data off the lines it then signals back on the other control line that it has done so. This is the 'handshake'.

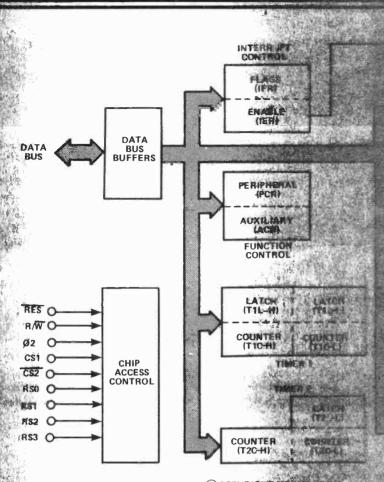
The programmer can monitor all these goings on by looking at the various registers within the device (they appear to be memory locations) and inspecting the various data patterns. The job is thus made very easy for the programmer and the computer designer, unlike the days of minis.

Prior to the development of these devices, I/O, the ubiquitous acronym for Input and Output, was a complicated job involving logic to decode the various address and control busses and using the mildly complicated system of interrupts to find out which device needed to be serviced. Interrupts come outside the sphere of a hardware-based series because they are mainly dealt with in software.

# **Bits Of Information**

The second interfacing method is serial connection. This, in theory if not in general practice, requires only two wires — one signal and one earth. A typical example of the species is the RS 232C interface, defined by the international telecommunications body CCITT. This (and most other examples) is driven from another fiendishly clever device acronymically known as a UART or Universal Asynchronous Receiver Transmitter.

In many of the modern devices this appears, like its parallel relative, as so much memory to the programmer and all the functions may be pre-defined in software



COPYRIGHT MODULACE

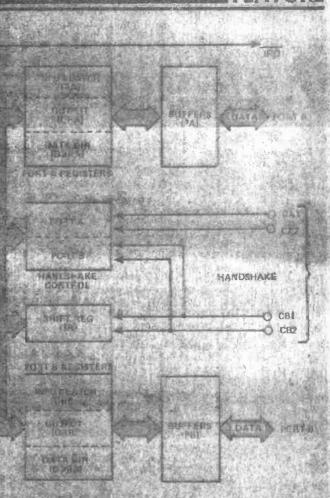
Fig.7 A typical VIA device, the 6522, showing the version of the control registers and handshaking lines.

a state and		Contract of the second s
CONNECTOR	FUNCTION	OF SIGNAL
1 2 3 4 5 6 7 8 9 10 11 12 13 14 15 16 16 17 18	PROTECTIVE GROUND TRANSMITTED DATA REQUEST TO SEND READY FOR SENDING DATA SET READY SIGNAL COMMON CARRIER DETECT	DATA SOURCE + COLETON ACCEPTON+ 40 UPTO ACCEPTON+ 40 UPTO ACCEPTON+ 40 UPTO ACCEPTON+ 40 UPTO ACCEPTON+ 60 UPTO
19 20 21 22 23 24 25	DATA TERMINAL READY	SOURCE - ACCELTOR
Table 1 The V	24 signal interconnection scheme	. The source can be a

Table 1 The V24 signal interconnection scheme. The source can be a VDU (for example) and the acceptor a modem or even the here computer.

sather than hardware. A typical device is shown in Fig. Serial transmission has to follow a definite pattern protocol, its version of handshaking. A typical series would be to transmit logic '1' until ready to go, there single 'start' bit of logic '0' followed by the data are associated parity bit and then to terminate with the of logic '1'. This pattern is shown in Fig. 3.

#### ETI DECEMBER 1980



ATURI

The area of environments in the data The area of environments in the data permanent area of the area of the area of the transpearent in data is actually sampled at the end of the second of the area of the area of the second transpearent is a classical entails sampled at the end of the second of the second of the second of the second permanent is a classical entails of the second of th

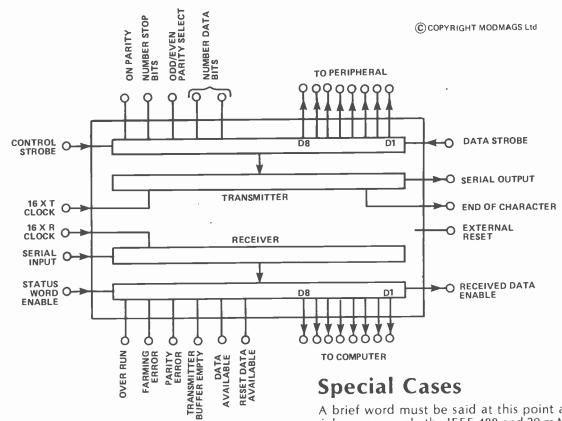
the mousi population as impletes this filled in the mousi population as impletes this filled of the mousi and the perior matches the mousi manual of the perior matches the mousi manual of the mousi of the V24 and the mousi manual of the mousi of the V24 and the mousi manual of the mousi of the V24 and the mousi manual of the mousi of the V24 and the mousi manual of the mousi of the V24 and the mousi manual of the mousi of the V24 and the mousi manual of the mousi of the V24 and the mousi manual of the mousi of the mousi of the the mousi manual of the mousi of the mousi of the the mousi manual of the mousi of the mousi of the the mousi manual of the mousi of the mousi of the the mousi manual of the mousi of the mousi of the the mousi of the the mousi of the the mousi of the mousi of the the other end, which reter we substant of meaningful data.

# estems On The Move

是在 在 为关于 为 上 计

The second interface is generally called the bus the a positive of each of all the necessary data, the processory data includes operate not only the man time board but all the memory and peopheral devices to well

# **FEATURE:** Microbasics



A brief word must be said at this point about some special cases, namely the IEEE-488 and 20 mA interfaces. The IEEE-488 or General Purpose Interface Bus came to the micro world in a rather mutilated form as the Commodore PET. Designed originally as a high speed data highway it allows multiple talkers (sources) and listeners (acceptors) to communicate along a single eight bit data bus. The bus is controlled by a number of signals and can be accessed by any of the devices. The original useage was in the laboratory where various recording instruments were connected to a single event recorder or data logger. In the case of the PET version, the pruning has resulted in one or two headaches among hardware designers, but it can be genuinely useful.

The original serial interfaces were designed around the teleprinter and teletype devices that are mainly built from solenoids. The device which controls these solenoids is very similar to the uniselectors found in old fashioned telephone exchanges and this is a current driven device. The 20 mA interface is built around a closed loop current source where the drive of 20 mA is turned on or off by a transistor which is in turn controlled by an external voltage. This allowed the interface to be electrically separated from the device, a considerable benefit as the back EMF generated by the coil of the uniselector could fry modern ICs and transistors to a turn if it escaped into the bowels of the computer.

In next month's episode we will be investigating the way in which all this magical, but rather dumb, hardware is kept together. The ingredient is, of course, that tenuous link of binary digits — software.

#### **Post Haste**

An excellent book has thudded onto my desk this month that is directly relevant to the hardware side of the series. Called 'The use of Microprocessors' by M Aumiaux and published by John Wiley & Sons it costs £12.00 in hardback and is highly recommended reading. The ISBN is 0 471 27689 8. **ETI** 

Fig.2 Block diagram of a typical UART.

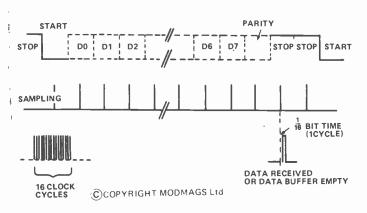


Fig.3 Timing diagram of a serial transmission.

Names such as S100, Eurobus, NASBUS, E78 and many more spring to mind, revealing that the world probably has rather more of them than is really necessary! By rights the system bus should be rigidly defined in both its operation and useage. One of the main reasons that the S100 had a bad name until the IEEE (Institute of Electronic and Electrical Engineers, of course!) got hold of it was its flexibility. This rigid defining process unfortunately takes time. We have now been waiting about three years for the E78, but perhaps even that will be slightly out of date when it arrives. If you are interested in the E78, they have produced a rather nice document, which should be available from The Secretary, E78 Committee, Avante House, 9 Bridge Street, Pinner, Middlesex HA5 3HR.

# HARDWARE ..... SOFTWARE .... AT HOME .... IN BUSINESS

DECEMBER 1980

ON SA

NEWSAGENT 14th NOVEMBER

ISSN 0142-7210

60p

# **CELLS AND SERPENTS**

A superb new role playing game, written in BASIC for implementation on most popular computers with 8K of memory. The basic framework can be expanded almost to the limits of your imagination, and the amount of memory in your machine. Battle to the death with all the evil little nasties that lurk within the coded game cells.

FOR THE BUSINESS

OF MICROCOMPUTING

# MORE ON MACHINE CODE

Could this be CT's ultimate book review? We take a leaf or two out of a new publication that we think is an ideal introduction to the world of personal computing.

# **BASIC STOCKMARKET**

Remember back in June we published a Stockmarket game? Well, we have been inundated with versions in a variety of high-level languages. This month we present the best of those submissions programmed on an RML 380Z.

# **GRAPHICS PART TWO**

In our continuing series of the use of graphics we turn to moving things under cursor control. Not only is it educational, it's fun as well!

# **ZX80 TIPS**

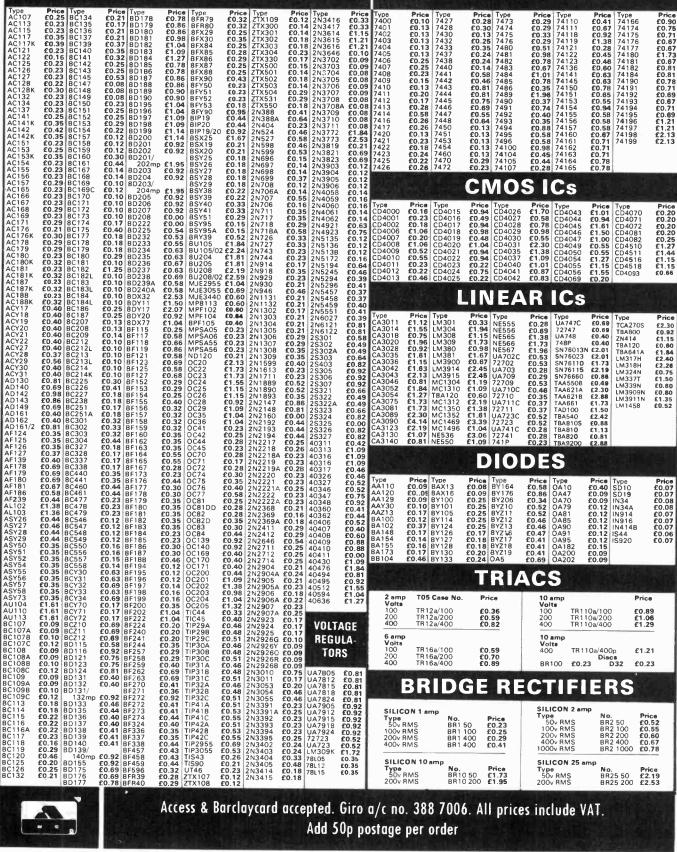
Ideas are coming in thick and fast on ways to upgrade this popular machine. We print some of the best received so far.

Articles described here are in an advanced state of preparation. However, circumstances may dictate changes to the final contents.

# SEMICONDUCTORS

# TRANSISTORS





Send your orders to:— DEPT ETI 12, PO BOX 6, WARE, HERTS. Tel 0920-3182 Visit our NEW shop: 3 BALDOCK ST., WARE HERTS. Telex: 817861

NEW INCREASED RANGE-ALL IST QUALITY

#### **BOOKS BY BABANI**

#### **OPTOELECTRONICS**

#### **AUDIO LEADS**

BOOK	NO DESCRIPTION	£р
8P6	Engineers & Machinists Ref. Tables	0.75
BP14	2nd Book Transistor Equivs & Subs	1.10
BP24	52 Projects Using IC741 (or equiv)	0.95
8P26	Radio Antenna Book Long Distance Reception	
8P 2 7	& Transmission Giant Chart of Radio Electronic Semi-conductor	1.00
DF 21	& Logic Symbols	0.60
BP32	Build Metal & Treasure Locators	1.00
8P34	Practical Repair & Renovation of Colour TVs	1.25
BP 35	Handbook of IC Audio Preamplifier	1.25
BP36	50 Cipts use Germ / Sil / Zener Diodes	0.75
BP37	50 Projects using Relays / SCRs / Triacs	1.25
BP39	50 Field Effect Trans Projecta	1.25
BP40	Digital IC Equivs & Pin Connection	2.50
BP41	Linear IC Equivs & Pin Connection	2.75
BP43	How to make Walkie Talkies	1.50
BP44	ICC555 Projects (Revised & Enlarged Edition)	1.75
BP45	Projects on Opto-electronics	1.25
BP46	Radio Circuits using ICs	1.35
BP47	Mobile Discotheque Handbook	1.35
8P48	Electronics Projects for Beginners	1.35
BP49	Popular Electronic Projects	1.45
BP50	IC LM3900 Projects	1.35
BP51	Electronic Music & Creative Tape Recording	1.25
BP 5 2	Long Distance Television Reception (TV-DX)	1.95
0052	For the Enthusiast	
8P53 8P55	Practical Electronic Calculations & Formulae Radio Stations Guide	2.25
BP55 BP56	Electronic Security Devices	1.45
BP50 BP57	How to Build Your Own Solid State Oscilloscope	1.50
BP58	50 Circuits using 7400 Series ICs	1.35
BP59	Second Book of CMOS IC Projects	1.50
8P60	Practical Construction of Pre-amps / Tone	1.00
0.00	Controls / Filters & Attn	1.45
BP61	Beginners Guide to Digital Techniques	0.95
BP62	Elements of Electronics - Book I	2.25
BP63	Elements of Electronics - Book II	2.25
BP64	Elements of Electronics - Book III	2.25
BP65	Single IC Projects	1.50
BP66	Beginners Guide to Microprocessors & Computing	1.75
BP67	Counter driver & numeral Display projects	1.75
BP68	Choosing & Using your Hi-Fi	1.65
BP69	Electronic Games	1.75
BP70	Transistor Radio Fault-Finding Chart	0.50
BP160	Coil Design & Construction Manual	0.75
BP202	Handbook of Integrated Circuits Equivs & Substitutes	1.00
BP211	First Book of Diode Characteristics &	
	Equivalents & Substitutes	1.25
8P213		1.00
BP215	Shortwave Circuits & Gear for Experimenters & Radio Har	
BP221	29 Tested Testes Reviews	0.85
	28 Tested Transistor Projects 50 CMOS IC Projects	0.95
BP226		1.20
	Build Advanced Short wave receivers Beginners Guide to Building Electronic Projects	1.25
RCC	Resistor Colour Code Disc	0.20
nct	nessivi colour code disc	0.20

#### BRACKETS

unting, PCB, panels et cetera 
 Hight-angle mounting brackets local for mouthing, Fr.D. panels et cetera into boxes and cases

 185WG - Mild steal - short face has slotted hole 6 5cm x 3 7cm long face has 3 7cm dam, hole 0/N0 1726 Height 15cm, length 15cm, width 10cm

 0/N0 1727 Height 25cm, length 15cm, width 10cm

#### SWITCHES

and the second			
Description DPDT miniature slide DPDT standard slide Toggle switch SPST 1½ amp 2 Toggle switch DPDT 1 amp 250 Rotary on-off mains switch Push switch — Push to make Push switch — Push to break	19 50V ac 19 0V ac 19 19	o. 973 974 976 976 976 977 977 977 978	Price £0.16 £0.17 £0.38 £0.48 £0.58 £0.16 £0.21
ROCKER SWITCH A range of rocker switches SPST — moulded in high insulation material available in a choice of colours ideal for small apparatus	Colour RED BLACK WHITE BLUE YELLOW LUMINOL		Price £0.35 £0.35 £0.35 £0.35 £0.35 £0.35 £0.35
Description Miniature SPST toggle 2 amp 2 Miniature SPST toggle 2 amp 2 Miniature DPDT toggle 2 amp 2 Miniature DPDT toggle centre c 250V ac Push button SPST 2 amp 250V Push-button SPST 2 amp 250V Push-button OPOT 2 amp 250V	250V ac 11 250V ac 11 250V ac 11 250V ac 11 off 2 amp 11 / ac 11 / ac 11 V ac 11	o. 959 969 960 961 962 963 964	Price £0.81 £0.86 £0.92 £1.09 £1.04 £1.09 £1.38
MIDGET WAFER SWITCHE Single bank wafer type — suita 150V dc in non reactive loa switches have a spindle 0.25 in	able for switt ds make-be	fore-break contact	
Description           1 pole         12 way           2 pole         6 way           3 pole         4 way           4 pole         3 way	1 1 1	ko. 965 966 967 968	Price £0.55 £0.55 £0.55 £0.55
MICRO SWITCHES Plastic button gives simple 1 po		No.	Price
over action Rating 10 amp 250	JV ac	1970	£0.29

	¥O.	Price	DA WAS	mens = n	ar cadmium p
1	965	£0.55	in multipl	es of 50	
1	966	£0.55	Туре	No.	Price
1	967	£0.55	08A	859	£0.16
1	968	£0.55	28A	860	£0.14
			SOLDER	TAGS - H	lot brined sup
	No.	Price	Type	No.	Price
ie change		1	OBA	851	£0.46
V ac	1970	£0.29	2BA	852	£0.32

LEUS (antrused)		14 M I I I I I I I I I I I I I I I I I I		
O/No. Type 1501 ARL209 (TIL209) 1502 MIL3232 (TIL211) 1503 MIL3333 (OPL212A) 1504 ARL4850 (FLV117) 1506 MIL5251 (TIL222) 1506 MIL5351 (MV5353) 1509 FLV111	Size 3mm (-125) 3mm (-125) 3mm (-125) 5mm (-2) 5mm (-2) 5mm (-2) 5mm (-2)	GREEN YELLDW RED GREEN	Price £0.12 £0.22 £0.22 £0.12 £0.22 £0.22 £0.22 £0.13	
SUPER 'HI BRITE' TYPE		10. 1001		
1521 MIL32 1522 MIL52 1514 ORP12 Light depende 1520 OCP71 Photo transist	int resistor	RED	£0-12 £0-12 £0-63 £0-40	
LED CLIPS				
1508/125 pack of 5 125 cl 1508/2 pack of 5 2 clips			£0-17 £0-21	
DISPLAYS DI703 7 segment D P left (3) RED Single Digit DI707 7 segment D P left (3) RED Single Digit DI527 7 segment D P left (5) RED Two-Digit Reflector DI727 7 segment D P right ( RED Two-Digit Light Pipe DI747 7 segment D P left (6 RED Single Digit Light Pipe	D/f 0" height} 0" height) 0/f 510" height) 0/f 30" height}	NO. 1512	£0.85 Anode £0.92 Anode £2.08 Anode £2.07 Anode	
OPTO-ISOLATORS Isolation Breakdown-Voltage 1500-continuous fwd. current 100 mA				

mA CIL74 SIngle Channel 6 pin DIP standard type-optically coupled pair with infra-red LED Emitter and NPN Silicon Photo Tran-sistor CIL074 Multi-Channel 8 pin DIP Two Isolated Channels O/NO. 1498 CIL074 Multi-Channel 16 pin DIP Four Isolated Channels O/NO. 1499 £2.69

MELL II (TILB1) NPN LIGHT DETECTOR Silicon Photo Darlington Amplifier-VC80 30V VECO 10V 1c 100mA Ptot 300mW IL Min. 0-5 Typ 2mA 10 100mA nA O/NO. 1495 **£0-29** 

#### **WIRE CONNECTORS**

Entirely new range of connectors for Discrete wire. Uniquely designed Wirepositis soldered to the P.C. Board. A pre-stripped wire is inserted into the connector and easily locked by pressing the housing down. The wire is alternatively removed by lifting the housing. Tin alloy plated contacts ensure good as gold performance.

Housi	ng consists of Thermo plastic polyster	
1728	Single connector in	
	red/black or white	E0.12 inc VAT
1729	Threeway connector	
	black ONLY	£0.23 inc VAT
1730	Fourway conflector	
	black ONLY	£0.28 inc. VAT

#### **FUSE HOLDERS AND FUSES**

Description 20mm X 5mi 1 ¼im X ¼im c 1 ¼im car inli Panel mount Panel mount	m chassis n chassis mou ne type ing 20mm			No. 506 507 508 509 510			Price £0.18 £0.14 £0.18 £0.23 £0.37
QUICK BLO Type No 150mA 61 250mA 61 550mA 61 800mA 61	1 7p 2 6p 3 6p 4 8p	<b>Type</b> 1A 1 5A 2A 2 5A	No. 615 616 617 618	6p 7p 6p 7p	<b>Түре</b> ЗА 4А 5А	No. 619 620 621	ճր 10-ր ճր
ANTI-SUR Type 100mA 250mA 500mA	No. 622 623 624	Type 1A 2A 1 6A	No. 625 626 627 H 8p ee		7 yr 2 5 3 1 5 A	A	No. 628 629 630
QUICK-BLO Type 250mA	No. 631	Type 500m/	No. 4 632 H 8p ear	,		)mA	<b>No</b> . 634
<b>Түрө</b> 1А 2А	No. 635 637	Туре 2 5А 3А Ал	No. 638 639	3	τγ 44 54	94	No. 641 642
	NU	ŢS /	and the second		LTS	3	
BA BOLTS cheese head				)	plated	screw	s slotted

Type	NO.	PT1C8	1 1 1 1 1	PEO.	1110
1in OBA	839	£1.38	1/2+n 4BA	B46	£0.37
1/2in OBA	840	£0.86	Vain 4BA	847	£0.29
1 in 28A	842	£0.75	1in 68A	848	£0,46
Van 2BA	843	£0.52	Vain 6BA	849	£0.24
Vain 2BA	844	£0.60	Vain 6BA	850	£0.29
1 in 48A	845	£0.51			
BA NUTS	- packs p	f cadmium p	plated full nuts	in multiples	of 50
Type	No.	Price	Туре	No.	Price
OBA	855	£0.83	4BA	857	£0.35
2BA	856	£0.55	68A	85B	£0.28
BA WASI	HERS - #	at cadmium	plated plain sta	amped wash	ers supplied
in multiple	s of 50				
Туре	No.	Price	Type	No.	Price
08A	859	£0.16	4BA	861	£0.14
28A	860	£0.14	6BA	862	£0.14
SOLDER	TAGS	for brined su	pplied in multi	ples of 50	
Type	No.	Price	Туре	No.	Price
OBA	851	£0.46	48A	853	£0.25
2BA	852	£0.32	68A	854	£0.25

No. 107 113	Type FM indoor Ribbon Aerial 3 5mm Jack plug to 3 5mm Jack plug. Length 1 5m	Price £0.69 £0.86
114	5 pin DIN plug to 3 5mm Jack connected to pins 3 & 5 Length 1 5m 5 pin OIN plug to 3 5mm Jack connected to pins	£0.98
116	5 pin UNI plug to 5 5mm Jack connected to plus 1 & 4 Length 1 5m Car aerial extension Screened insulated lead	£0.98
117	Fitted plug and socket AC mains connecting lead for cassette recorders	E1.44
118	and radios 2 metres 5 pin DIN phono plug to stereo headphone	£0.78
119	Jack socket 2 + 2 pin DIN plugs to stereo Jack socket with	£1.21
120	attenuation network for stereo headphones Length 0.2m Car stereo connector. Variable geometry plug to fit most car cassettes 8-track cartridge and	£1.04
123	combination units. Supplied with inlined fuse power lead and instructions. 6.6m Coded Guitar Lead Mono Jack plug to Mono	£0.69
124	Jack plug Black 3 pm DIN plug to 3 pm DIN plug Length 1.5m	£1.73 £0.86
125	5 pin DIN plug to 5 pin DIN plug Length 1.5m	£0.86
125	5 pin DIN plug to Tinned open end Length 1 5m	£0.86
127	5 pin DIN plug to 4 Phono Plugs	
127	All colour coded Length 1 5m	£1.50
128	5 pin DIN plug to 5 pin DIN socket Length 1 5m	£0.92
129	5 pin DIN plug to 5 pin DIN plug mirror image	20.52
12.0	Length 1 5m	£1.21
130	2 pin DIN plug to 2 pin DIN inline socket	
	Length 5m	£0.78
131	5 pin DIN plug to 3 pin DIN plug 1 & 4 and 3 & 5	
	Length 1 5m	£0.95
132	2 pin DIN plug to 2 pin DIN socket Length 10m	£1.13
133	5 pin DIN plug to 2 Phono plugs	
	Connected pins 3 & 5 Length 1 5m	£0.86
134	5 pin DIN plug to 2 Phono sockets	
	Connected pins 3 & 5 Length 23cm	£0.78
135	5 pin DIN socket to 2, Phono plugs	
	Connected pins 3 & 5 Length 23cm	£0.78
136	Coded stereo headphone extension lead	
	Black Length 6m	£2.01
178	AC mains lead for calculators, etc.	£0.52

#### TRANSFORMERS

No. 2021 2022 2023 MINIATU with two in No. 2024 2025	JRE MAINS ndependents Type MT280- MT150-	Primary 2401 econdary win 0-6V 0-6V RI 0-12V 0 12V	100mA 75mA 2V 100mA V dings WS	Price £1.04 £1.04 £1.29 Price £1.84 £1.84
1 AMP M	AINS Prima	ry 240V		
No. 2026 2027 2028 2029 2030 STANDA Multetapp and 2 amp	Seconda 6V-0-6V 9V-0-9V 12V-0-12 15V-0-15 30V-0-30 ED MAINS ped secondary p current ratin available by c	Primary 240 mains transling g Secondary		P & P 45p P & P 45p P & F 55p P & P 66p P & P 86p 0 33 40 50V 17 19 25 31 P & P 86p P & P 86p P & P 1
2035	240V P 2A Seco	nmary 0-55V Indary	@ £7.30	P&P 1.1
	CAS	ES AN	D BOXES	S
		<ol> <li>In two sec tom front and</li> </ol>	tions vinyl cover Iback	ed top and sides
No. 155 156 157 158	Length Bin. 11in. Gin. 9in.	Width 5½in. 6in. 4%in. 5%in.	Height 2in. 3in. 1%in. 2½in.	Price £2.01 £3.10 £1.93 £2.59

#### ALUMINIUM BOXES. Made from bright all folded construction, each box complete with ½-inch deep lid and screws.

No.	L	ength	Wid	th	Height	Price	
159	5	1/4 m.	2%i	n,	1½in.	£0.98	
160	4	in	4in.		1 ½ in.	60.98	
161	4	in.	21/41	n	1 ½ in.	£0.98	
162	5	Win.	4in.		1½in.	£1.10	
163	4	in.	21/21	n,	2in.	£0.98	
164	2	in.	2in.		1 in.	£0.67	
165	7	in.	5in.		2 ½ in.	£1.54	
166	8	in.	6in.		3in.	£1.98	
167	6	in.	4in.		2in.	£1.32	
SLOP	alum					i base and	
169	2 1/sin	5%in.	2%in.	12in.	31/2 in.	8in.	£8.21
168	2%in.		4in.	16in.	41/2in.	11in.	£5.45

Terms cash with order. Cheques/Postal Orders made payable to Bi-Pak at above address

BARCLAYCARD

VISA

# **SPACE INVASION SOUND EFFECTS**

Your first space invasion is but a moment away. We conclude our **Invasion Game project** with constructional details of the control and sound effects board. **Design and development by** Steve Ramsahadeo.

ast month we dealt with the main board and power supply, but before you can start repelling invaders you need a handful of controls. Our control board incorporates a sound effects generator - a must for this game.

There are four sounds in all — heartbeat, fire, saucer and explosion. The explosion is not produced by the sound board. It's taken care of by the software. When you press the start button (S on the front panel) the aliens start to advance across and

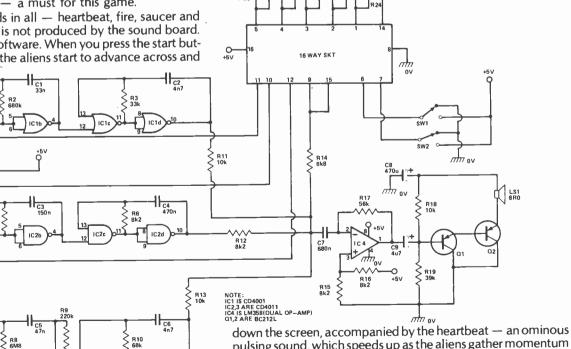
R5 1M0

IC2a

\$ R4

mov

Fig.1. Circuit diagram of the control board.



IC3d

IC3

SPACE INVADE

LEFT

PB4 PB3

HOLD

RIGHT START

pulsing sound, which speeds up as the aliens gather momentum towards you. The universe can only be saved for humanity and Nicholas

Parsons if you fight back and destroy the invaders. When you fire, the sound generator bursts into life again to let everyone know that you mean business.

#### ETI DECEMBER 1980.

#### BUYLINES

Tangerine Computers Ltd can supply the ETI Space Invasion project built for £99.85 all inclusive (£80.85 in kit form). The sound generator and keypad section is available built for £20.25 all inclusive (or £15.38 in kit form).

If you want to shop around for your own components, you can get the main PCB for £21.15 and the sound generator board for £5.60. The ROM is available for £17.75. Prices are all inclusive. Tangerine Computers Ltd, Forehill, Ely, Cambridgshire.

We built the project in a new plastic desk-top, sloping front case from Vero measuring 228x216x76mm (industrial order code 65-5033K). Vero Electronics Ltd, Industrial Estate, Chandler's Ford, Hampshire SO5 3ZR.

#### HOW IT WORKS.

Logic instructions are transferred to and from the main board via a 16 way socket. Instructions go to IC27 on the main board via pins1-7 and 14 and return from IC26, main board via pins 9, 10, 11, 12. For example, when the fire button (PB5) is pressed, the main board detects this and gates pin 1 of IC1a low (logic 0) via pin 11 of the socket. IC1 is wired as a dual gated NOR astable and generates a pulsed tone signal to give the 'fire' sound.

IC2 and IC3 generate the heartbeat and saucer sounds in a similar way except that these are gated on by a high (logic 1) at the respective socket pins (12 and 10), and so NAND astables are required.

The hit sound is programmed into the software and is made available at pin 9 of the 16 way socket.

IC4 acts as a summing amplifier, combining at pin 2 the outputs of the three oscillators and the hit sound (via C7). R11-14 and R17 determine the relative gain of each of the sounds. The output of IC4 is then amplified by transistors Q1 and Q2. You can gamble on boosting your score to an all-time record by ignoring the aliens for the moment and firing at a flying saucer, which zooms across the top of the screen every now and then. The appearance of the saucer is heralded by its very own unmistakable sonic trademark (in other words — the racket *it* makes is different from the others). Keep banging away at the aliens or divert your attack to the flying saucer? It's your decision.

# Construction

The unit is assembled on one PCB with a separate power supply. Construction is straightforward provided that care is taken and attention paid to the orientation of all polarised components.


Begin by inserting all wire links and Veropins followed by the IC sockets, resistors, diodes, capacitors and transistors. The ICs should be inserted last, after all the wiring to the hardware components has been completed.

The PCB fits neatly in the top left-hand corner of the specified Verocase as shown in the accompanying photographs.

A 200 mm length of 16 way Speedbloc ribbon cable using DIL (dual-in-line) connectors at each end will have to be made up. This cable will link the main board and sound board, completing the logic and power supply connections.

The pushbuttons (PB1-6) and difficulty switches (SW1,2, mounted at the rear of the case along with the mains switch) can now be wired up.

Finally, the loudspeaker is mounted at the top of the case, a few drops of Super-glue being enough to fix it firmly into place. After checking all is well, prepare for battle!



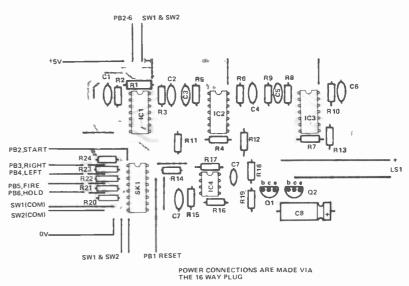


Fig.2. Component overlay.

#### PARTS LIST

Resistors all ¼ W 5%	
R1,4,7,11,13,18	10k
R2	680k
R3	33k
R6,12,15,16	8k2
R8	6M8
R9	220k
R10	68k
R14	6k8
R17	56k
R19	39k
R20 - 24	1k0
Capacitors	
C1	33n polycarbonate
C2, 6	4n7 polycarbonate
C3	150n polycarbonate
C4	470n polycarbonate
C5	47n polycarbonate
C7	680n polycarbonate
C8	470u 25 V electrolytic
C9	4u7 16 V tantalum
Semiconductors	
IC1	CD4001
IC2,3	CD4011
1C4	LM358
01,2	BC212L
Miscellaneous	
SW1,2	SPDT miniature toggle
PB1-6	momentary push buttons
LS1	2" diameter speaker
	sulation Displacement Connector)
РСВ	
Vero case	

#### ETI DECEMBER 1980

ETI

# RA

The premier mail order house specialising in quality products and superior after-sales care.

# **SEIKO QUARTZ** LCD MEMORY-BANK CALENDAR WATCH

# SPECIAL PRICE ONLY £49.95

plus 85p p&p. Usually £89 or over.

- Displays hour, minute, second, month, day of the week and date in 12 hour indication – or 24 hour at the touch of a button.
- Button touch also displays month and year and dates for a designated month with Sunday dates flashing.
- Stores dates in memory up to 11 ahead, flashes 'MEMO' on designated dates.
- Illuminated time and calendar display.
- Display flashes when battery nears life end.
- Stainless steel case and wrist strap (adjustable).

In presentation case with instructions.

#### **A LIFETIME** WATCH AT A **BARGAIN-OF-A-**LIFETIME PRICE

Full refund if not completely satisfied.

Mitrad, 68-70 High Street, Kettering, Northants. Tel: 0536 522024

This is a representative selection from
the collection of guaranteed leading
make and own brand watches offered
through Mitrad's 7 day distribution
system and backed by Mitrad's own
service organisation. /
For complete product range, ring /
or write for catalogue.
Trade price list available for / N
bulk orders.



Aitrad Registered in England No. 2554356.

Name

Address.

ETI



**MD609** Gentleman's **super slim** flag date alarm. Only 4mm case thickness. Continuous display of hours, minutes, seconds and day; optional display of date, month, year. 24 hour alarm, alarm mode indication. Back light. Infinitely adjustable stainless steel strap. Very latest technology. **£10.95 + 85p p&p** 

MD610 Gentleman's dual time melody alarm chrono. Only 5mm case thickness. Continuous display of hours, minutes, seconds plus date and mode indications. 'Running horse' chrono to <sup>1</sup>/10 sec, 12 hour alarm plays 30 seconds of 'Yellow Rose of Texas'. Infinitely adjustable stainless steel strap. £16.95 + 85p p&p **MD605** Ladies musical alarm chrono. Continuous display of hours, minutes, seconds; optional display of day, date, month. Auto calendar. Chronograph with lap timing facilities, to 1/10 sec. 24 hour alarm plays 30 seconds of Beethoven's 'Fur Elise'. Back light. Infinitely adjustable stainless steel strap. **£11.95** + **85p p&p** 

MD606 Ladies five function fashion LCD watch with 3 year battery. Continuous display of hours and minutes, with month/date and date/ seconds available. Auto calendar. Only 6mm case thickness. Back light. Infinitely adjustable stainless steel strap. £9.95 + 85p p&p MD607 Ladies slim 'sugar coated' dress watch. Continuous display of hours and minutes; optional display of month and date. Auto calendar. Back light. Integral watch and strap. In gold or silver finish. £9.95 + 85p p&p

**MD608** Gentleman's musical alarm chrono. Continuous display of hours, minutes, seconds, plus day indication. Also month and date. Chronograph with lap timing facilities, to <sup>1</sup>/10 sec. 24 hour alarm plays 30 seconds of Beethoven's 'Fur Elise' or can be set to awaken to a single note. Back light. Infinitely adjustable stainless steel strap. £15.50 + 85p p&p

# AUDIOPHILE

Ron Harris lends an ear to a trio of record decks, from budget to top-of-the-range, and dons headphones to try the latest hipmounted hi-fi.

This month has seen the launch of the first (of the many) Stowaway imitators — the Binatone "HipFi". (At least it's a better name.) I haven't had a chance to directly compare the two machines yet, but if the demonstration they put on at the press launch is anything to go by, Sony should be flattered but not worried.

The Hipfi sells at £59.95, as against £95 for the Stowaway and, at the launch anyway, the price differential was audibly apparent.

To say it was unimpressive is being polite. To say it sounded rotten is accurate. Impolite, but accurate.

There was a great deal of noise present in the sound, as though the treble was being boosted somewhere along the line, without the programme content at these frequencies to justify it. The headphones in use were comfortable enough, and folded flat for storage.

Overall, though, the sound was very undistinguished — rather like playing a decent cassette with the Dolby switched "out" on an encoded tape. HipFi, like Stowaway, has no Dolby — maybe Binatone were using encoded demo tapes without realising it? Most odd.

# **Tales Of Three Decks**

Ever mindful of the call to consider budget audio more seriously within these pages, Audiophile this month takes a look at both ends of the Dual range of record decks.

The new CS505 has set a rumour rebounding around the halls that it is worthy of a high rank. Consideration was thus made with due interest and deference.

The 731Q is Dual's present top-of-the-range direct drive deck, with which the user is supplied a version of the Ortofon LM30 pickup — last seen in Audiophile hidden within an integral arm.

Just for good measure, Sony supplied me with a PSX 75 manifestation of their art, fitted with the new XL-44 moving coil pickup. Since this and the 731Q are direct competitors I thought the comparison might prove entertaining. The Dual has a slight edge in price, though, as the XL-44 is vended separately and will cost around £45 in most emporiums. It has been designed with the aim of bringing the virtues of the XL-55 Pro into more peoples' lives, by lowering the cost significantly.



# C5505 — Table For All Budgets

This design is apparently meant to provide competition for such as Sansui's 222 and JVC's QLA5R decks. In order to reach a comparable price (approx £70) Dual have opted not to supply a fitted cartridge — the first time for them and a welcome development.

Features include a pitch control — unusual for a belt drive such as this — four point suspension for the whole turntable/arm assembly and a claimed ability to track high quality cartridges. Dual make great play of the arm fitted to the CS505 and on appearance it is a claim hard to justify. As you can see from the photo, it looks rather ordinary — old fashioned even.

Overall the deck is well constructed and is in stark contrast to many 'flash' oriental offerings. After seeing it around for a few weeks though, 1 *still* think it looks old fashioned!

Cartridge fitting is not easy by any means, but then without removable headshells or arms it never is. Dual's system of using a sub-carrier, to which the pickup is attached and which is clicked into place by the finger lift is ingenious and works well.

I fitted the Empire 400TC cartridge initially, as I felt this representative of the units that a 505 would be expected to earn its living carrying around an LP groove. Arm friction was commendably low.

# **Resulting Results**

For a deck at this price the CS505 came through the bench test well and barring accidents, or grievous bodily harm, it is unlikely to intrude audibly to any significant extent.

After a week or so of supplication I managed to insinuate the 505 into a system next to the Sansui 222 the great competitor. The owner of said deck was not keen at first — methinks he feared the voice of comparison.



Above: the Dual CS505 hi-fi record deck. A good clean sound quality was obtained in play.

After an evening's listening to the decks — using the Empire 400 — it transpired that both of us preferred the sound of the Dual. It came across more convincingly, with a much better mid range. Without trying a number of different cartridges, there is no ultimate way this can be taken to prove the Dual a better deck than the Sansui. It does seem, though, that the CS505 can be taken as a serious contender at least. Sound quality is undeniably good, being less muddled than most decks at the price.


# **Finishing Touches**

Comparisons such as this allow some standard to be drawn, against which a number of people will be able to reference the facts. Physically the Dual is probably not as nice to use as the Sansui, but I would not expect this to deter many people. The final arbitor should be the sound quality and on that score the CS505 is a good product.

# **Baby Bio (Tracer) Growth**

Biotracers are back and there are likely to be more of them this time. Last year Sony had a deck on the market with an electronic arm, in which all movement was sensed and controlled using linear motors. It cost around £600 and apparently sold "reasonably well".

The idea was obviously too good to waste on the idle rich and since then a horde of little Japanese genii has been beavering away to bring the marvels of bionic record playing to a wider audience. The result is the  $\pounds270$ PSX 75.



Sony PSX-75 bionic record deck. Note the pillar in the background and the prisms set into the turntable mat. These control record size indication.


The PSX 75 sells as a mid-price (eh?) general purpose record deck, which has full electronic control of the arm. Photoelectric cells are used with small prisms (mounted inside the turntable mat!) to sense record size and there is push button movement control over the arm from outside the dust cover. Quartz-locked speed — naturally — and a 'dial-on' tracking weight control are also present. This means you can set the value while the deck is actually playing a test record. Neat, that.

What I do not like, however, is the lack of a separate bias control. Twiddling the tracking force automatically selects a value for bias and this cannot be altered. I found this meant I was having to set up cartridges to higher forces than were usually needed to obtain secure tracking. Not a vital issue, maybe, but an unnecessary hindrance.


# **Traces of Trackers**

Rather than using up half the words in the Oxford Dictionary trying to describe the Biotracer principle, deflect your eyes onto the drawing for details. Incidentally, you too can have your very own copy of this artwork. All you have to do is buy a PSX 75. The diagram comes stuck on the dust cover as transparent film!

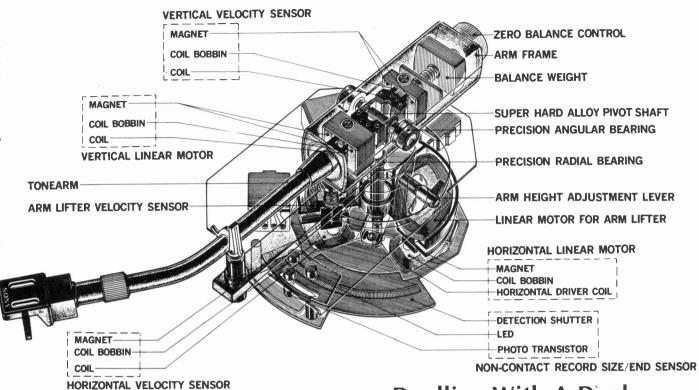
There is no setting up to do with this deck, save that required by the pickup. Arm height is adjustable too, so that vertical tracking angle can be optimised — even the arm rest moves up and down in time with the pillar!



Above: the XL-44 moving coil cartridge. It comes as part of its own headshell.



Above: the mighty linear-motor driven Biotracer pickup arm. On the next page you will find an exploded diagram to explain the clever bits!



Above: the ultimate in complexity? Note the use of two linear motors along each movement axis.

Sony supplied the deck with that XL-44 moving coil cartridge, their new baby. I tried it out with a number of head-amps, including the HA55 which Sony themselves make and recommend, obtaining similar results each time.

Disappointing I'm afraid. I liked the old XL-55 Pro, but I couldn't get on with the XL-44 at all. I found it dull, lacking in detail and with nothing to really justify the exchange of fifty pound notes. Surprising that, considering the pedigree, but it was always a relief to return to my reference pickup, a Coral MC81 (which sells around the same price incidentally) for the extra detail and life.

# **Loading Arms**

The PSX 75 itself is an excellent performer, however. I tried a variety of top flight cartridges, including the Coral, and was returned good results with them all. That arm, bionic or not, has a fairly high mass and very high compliance units, ie Goldring G900 IGC, are best left alone. Moving coils work very well, so the loss is not an horrendous one. If you still harbour any lingering wisps of mistrust about auto-play decks, take a walk into a dealers and have a play with this one.

Despite the little prisms, 1'd still recommend anyone who buys a PSX 75 to change the mat and play singles by use of the arm transport controls. Both the Metrocare mat and a GA Soundisc improved the mid-range performance of the deck, with the Soundisc cleaning up the bass considerably, too.

Overall, then, the deck is a good product, well suited to its intended market and sensibly priced. The finish is immaculate as one would expect, with the controls working well at all times.

# Duelling With A Dual

As a direct competitor with the Sony, the Dual 731Q could not be more of a contrast. The arm is the exact opposite of the Biotracer. Dual have gone for refining the simplest method possible and concentrated upon resonance suppression. As you can see from the diagram, the counter weight is a complex affair and there is provision to 'tune' the arm/cartridge resonance for individual pickups, to give best bass performance.

Like all Dual decks (except the CS505) the 731Q arrives with resident cartridge — in this case an Ortofon. I reviewed the LM30 in Audiophile only recently (June 80 issue) and would refer Seekers Of The Tiniest Detail thence. Suffice it to say here, that this is a low mass, high compliance design, capable of excellent sound quality.

The 731Q has quartz speed lock and pitch control, just to be different. Here, however, the pitch lock is not disengaged if you alter the speed from nominal. Now you can have accurate 32 RPM, if the mood takes you. Why anyone would want a deck that ran at the wrong



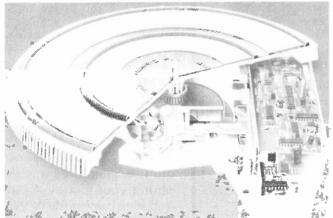
Above: the 731Q top-line Dual. Quartz of course.

speed accurately is quite beyond me. Maybe the orchestra were a little slow one day? Speed 'em up lads! It's all quartz-locked!


Very silly.

Once again, here is an expensive record deck with a mat fitted to it that would be better employed under a plant pot. In this case it is *really* bad and Dual should sell off their stocks, as floppy frisbees or something, quick,





Above: being a bit fond of cut-away photos, Dual supplied this shot of the 731Q circuitry. More complex than a belt of rubber is it not?



Above: even the counter-weights are complex these days. This shows the Dual's ability to mass-tune the resonance of the pick-up arm and cartridge assembly. Dead clever these continentals.

and look to something more substantial. The difference in the sound of the 731Q with a good sensible mat fitted was astounding.

With a Spectra or Metrocare in place the Dual/Ortofon is a fine combination and good value for money — as purchased, however, it simply does not allow the LM30 to do its stuff. Come on Dual, give yourselves a chance!

### **Comparative Studies**

I suppose having mentioned the competitive links between the two decks, the question which remains to be answered is which of the two, Sony or Dual actually represents better value for all that money. The nice thing here, for me, is that the two products are so totally different in their approach to a common end that sidestepping a final choice is easy!

The Sony offers a better finish, better ergonomics and leaves the choice (and the cost) of pickup to the user. The Dual offers a very high quality cartridge as part of the package, at a lower price overall, and a very good arm which is tunable for a range of cartridges. Trouble is, having supplied you with a pickup in the first place, chances are you're never gonna use the facility to its fullest extent.

If you like the sound of the Ortofon LM30, then the Dual 731Q will probably be for you. Anyone who doesn't is stuck with it, it seems. Including a cartridge in a deal with a turntable invariably means you're selling the sound of the cartridge rather than the deck. Dual must be happy with the idea at least.

If for no other reason than that, I'd tend to prefer the Sony and go my own way with pickups. Either way you're going to need a new turntable mat and a fairly big shelf to take the deck, as neither of them is exactly compact.

At the price it is worth noting that  $\pounds 210$  would buy you a TD160S and SME Series IIIS — a combination which would sound better than either, albeit at the cost of considerably more trouble to set-up, adjust and use.

# **Trailing Off**

Next month we're giving the once-over to the two Pioneer cassette decks, namely the CT-200, which is the new low price metal deck and the CTF-1250, the not-sonew, not-so-low-price flagship design.

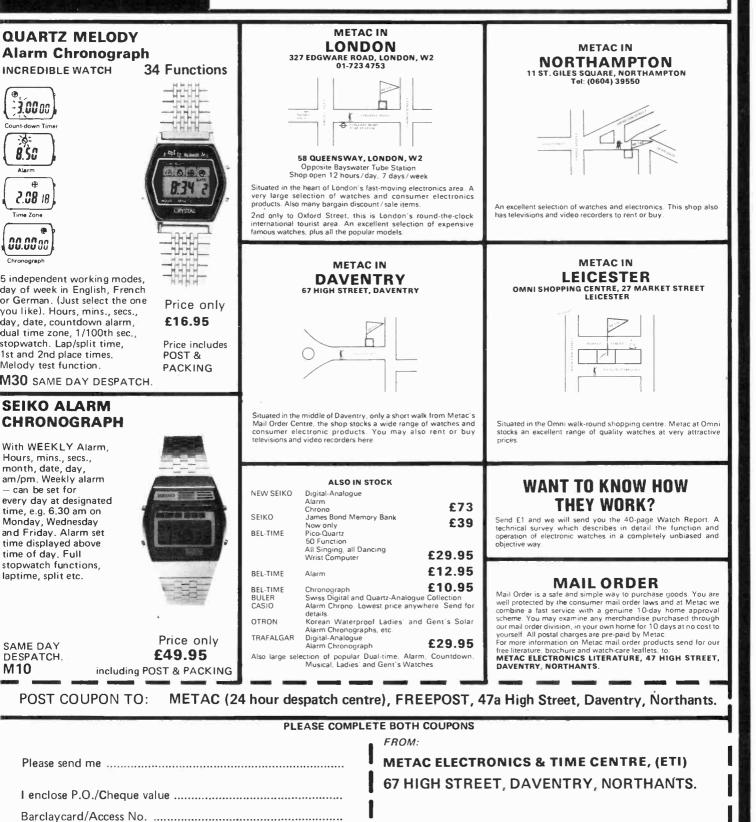
	DUAL C\$505	SONY PSX 75	DUAL C\$731Q	
	<u>+</u> 0.05%	±0.035%	±0.025%	(ALL DIN)
SIGNAL-TO- NOISE RATIO:	69 dB	79 dB	75 dB	(ALL DIN B)
START-UP TIME (to 33 <sup>1</sup> / <sub>3</sub> ):		1½ S	2 S	
SUSPENSION:	4 point – spring		4 point – spring	
TRACKING ERROR:	0.16°/cm	+ 2, - 1°	0.16°/cm	
TRACKING WEIGHT RANGE:	0-3 g	0-3 g	0-2 g	
CARTRIDGE			0	
RANGE: APPROX.	2 g-10 g	1 g-15 g	2 g-9 g	
PRICE:	£70	£270	£240 (inc.	cartridge) <b>ET</b>



#### NEW 24 HOUR DESPATCH SERVICE

METAC have opened a new even faster Mail Order and Service Centre at DAVENTRY. Orders received before 3.30 p.m. will be despatched same day.

# VISIT OUR ELECTRONIC TIME CENTRES AND SEE ONE OF THE MOST IMPRESSIVE QUARTZ WATCH RANGES IN BRITAIN



POST, PACKING AND VAT INCLUDED IN PRICE

Name .....

Address .....

Name

Address .....

#### AND THERE'S MORE WHERE THIS CAME FR Μ

It's a long time since one of our adverts was presented in 'list' form - but simply because we do not try to squeeze this lot in every time doesn't mean that it's not available. Our new style price list (now some 40 pages long) includes all this and more, including quantity prices and a brief description. The kits, modules and specialized RF components - such as TOKO coils, filters etc. are covered in the general price list so send now for a free copy (with an SAE please). Part 4 of the catalogue is due out now (incorporating a revised version of pt.1).

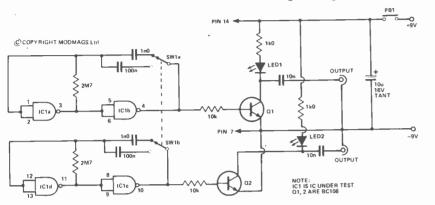
LINEAR ICs NUMER TRAL20S 1.00 L200 1.95 U2378 1.28 U2478 1.28 U2578 1.28 U2578 1.28 U2678 1.28 U2678 1.28 U2678 1.28 U301H 0.67 LM301H 0.96 LM308H 0.96 LM308H 0.96 LM308H 0.96 LM308H 0.96 LM308H 0.96 LM374N 1.86 LF351N 0.38 LF351N 0.38 LF351N 0.76 LM374N 3.75 LM380N-14 1.00 LM380N-8 1.00 LM380N-8 1.00 LM380N-8 1.00 NE555N 0.50 NE565N 1.60 NE555N 0.50 NE566N 1.60 NE555N 0.50 NE566N 1.60 NE556N 1.60 NE556N 1.60 NE556N 1.60 NE556N 1.60 NE556N 1.60 NE556N 1.60 NE568N 1.60 NE556N 1.60 NE556N 1.60 NE556N 1.60 NE556N 1.60 NE556N 1.60 NE556N 1.60 NE5651 1.81 UA709FC 0.55 UA710FC 0.59 UA7110F 0.64 UA710FC 0.59 UA741CN 0.70 UA748CN 0.70 UA748CN 0.70 UA748CN 0.70 UA748CN 0.70 UA748CN 0.70 UA748CN 0.70 UA748CN 0.70 UA748CN 0.75 TCA940E 1.80 TTA1028 2.11 TTA1054 1.45 TTA1054 1.45	ALC         LISTINGS           KB4413         1.95           KB4417         1.80           TDA4200         2.25           KB4417         1.80           TDA4200         2.25           KB4420         2.25           KB4420         2.90           KB4421         1.65           KB4431         1.95           KB4432         1.95           KB4433         1.52           KB4431         1.75           KB4432         2.23           KB4433         1.25           KB4438         1.29           KB4438         1.29           KB4438         1.29           KB4448         1.65           NES044N         2.26           NES532N         1.85           S16670         2.03           S16630         2.75           S16640         2.75           S16600         3.20           S1640         2.75           S16600         2.03           S1640         2.75           S16600         2.03           S1640         2.75           S16600         2.03           S1640<	TTL N and LSN           7400N         0.13           74LS01         0.20           74UN         0.13           74LS01         0.20           74UN         0.13           74LS01         0.20           74UN         0.14           74LS02         0.20           7403N         0.14           74LS03         0.20           7404N         0.14           74LS03         0.20           7404N         0.14           74LS03         0.20           7404N         0.14           74LS04         0.24           7409N         0.17           74LS05         0.26           7407N         0.38           7408N         0.17           74LS05         0.24           740N         0.15           74LS1         0.24           741N         0.30           741N         0.30           741X         0.17           74LS21         0.24           741N         0.30           741N         0.30           741N         0.30           741X         0.27	744 3N         1.15           7444N         1.12           7444N         1.12           7444N         0.94           74L547         0.89           7448N         0.56           74L549         0.99           7451N         0.17           74L539         0.24           7453N         0.17           74555         0.24           7453N         0.17           74L549         0.24           7453N         0.17           74L555         0.24           7400         0.28           7472N         0.24           7453N         0.12           74L563         1.24           74T0N         0.28           7473N         0.32           741574         0.38           7470N         0.28           7473N         0.32           741576         0.38           7476N         0.37           741576         0.38           7420N         0.38           7442N         0.69           7485N         0.99           741585         0.99           741585         0.99<	74LS112 0.38 74LS114 0.38 74LS14 0.38 74LS14 0.38 74LS14 0.38 7412N 0.42 7412ZN 0.42 7412ZN 0.42 7412SN 0.42 74LS12 0.44 7412SN 0.73 74LS12 0.44 74LS12 0.45 74LS13 0.40 74LS14 1.19 74LS14 1.19 74LS14 0.45 74LS15 0.54 74LS15 0.54 74LS15 0.54 74LS15 0.64 74LS15 0.60 74LS16 0.78 74LS16 0.40 74LS16 0.40 74LS1	74LS169 2.00 74L70N 2.30 74LS170 2.00 74LS172 1.00 74LS175 0.87 74LS175 0.87 74LS175 1.00 74L75N 0.75 74LS181 3.50 74LS181 3.50 74LS181 3.50 74LS181 3.50 74LS181 2.10 74LS183 2.10 74LS183 2.10 74LS192 1.80 74LS192 1.80 74LS192 1.80 74LS192 1.80 74LS195 1.10 74LS197 1.10 74LS197 1.10 74LS197 1.10 74LS197 1.10 74LS261 1.53 74LS261 1.53 74LS263 1.20 74LS263 1.40 74LS374 1.80 74LS374 1.80 74LS373 1.30 74LS373 1.30 74LS373 1.30 74LS373 1.30 74LS373 1.30 74LS373 1.40	VARICAP TUNING DIODES BA102 0.30 BA121 0.30 ITT210 0.30 BB2040 0.36 BB1050 0.36 BB109 0.27 MM125 1.05 BB212 1.95 KV1210 2.45 KV1221 0.35 KV1225 2.75 KV1225 2.75 KV1225 2.75 KV1225 2.75 SWITCHING AND PIN DIODES SHOTTKY DIODES SHOTTKY DIODES SHOTTKY DIODES SIGNAL DIODES 8 RECTIFIENS INA148 0.06 INA001 0.06 INA001 0.05 SIGNAL DIODES 8 RECTIFIENS INA148 0.07 AA112 0.25 BRIDCES: IA4148 0.07 AA12 0.25 BRIDCES: IA4000 0.35 6A/200V 0.35 6A/200V 0.35 6A/200V 0.35 CA200V 0.35 CA	258672A 0.14 258666A 0.30 258664A 0.40 258664A 0.40 2586760 0.45 258720 0.45 258720 0.45 258720 0.45 258727 0.19 25A1084 0.20 25A1084 0.20 258723 2.34 258723 2.34 257523 2.34 258723 2.34	CAPACITORS All 5mm or less spacing CERVATIC 50V 2PZ, 3P3, 4P7, 618 6PZ, 10P, 15P, 18P, 0.04 22P, 22P, 33P, 47P 56P, 68P, 82P, 100P . 0.05 150P, 220P, 270P 330P, 390P, 470P 0.05 150P, 220P, 270P 330P, 390P, 470P 0.05 150P, 220P, 270P 330P, 390P, 470P 0.05 10N, 22N, 47N 0.06 10N, 100N, 22N, 47N 0.05 10N, 22N, 47N 0.16 FEEDTHRU 1NU SOLDER IN 0.09 POLYESTER (SIPMENS) 10mm LEAD SPACING 10N, 15N, 22N, 33N 0.06 10N, 15N, 22N, 33N 0.06 10N, 15N, 22N, 33N 0.06 22N, 470N 0.22 10F 0.29 POLYESTER (GENERAL) 10mm LEAD SPACING 10N, 15N, 22N, 33N 0.06 22N, 0.11 20mm LEAD SPACING 10N, 15N, 22N, 33N 0.08 100N 0.09 20mm LEAD SPACING 10N, 15P, 22N, 33N 0.08 100N 0.09 20mm LEAD SPACING 22N, 470N 0.17 POLYSTYRENE 10P, 15P, 18P, 22P, 27P, 47P, 56P, 68P 0.08 100P, 180P, 220P, 0.09 470P, 680P, 820P 0.10 1N, 102, 1NS, 1NB. 0.11 2N2, 2NZ, 3NZ, 3NZ, 3NZ, 0.12 4NZ, 5NK, 5NB, 10N 0.13
TDA1072 2.69 TDA1074A 5.04 TDA1074A 5.04 TDA1083 1.95 TTA1090 3.05 HA1137 1.20 HA1197 1.00 TDA1220 1.40 LM1307 1.55 MC1310P 1.90 MC1300 1.20 HA1370 1.20 HA1370 1.90 HA1370 1.90 HA1370 1.90 HA1370 1.90 SL1612P 1.60 SL1612P 1.60 SL1612P 1.60 SL1612P 1.77	LN1242 19.00 MSL2318 3.84 MSV523 11.30 MSV5525 7.85 MSV5527 7.85 MSV5527 9.75 MSV5527 9.75 MSV5527 9.75 ICM7106CP 9.55 ICM72168 19.25 ICM72168 19.25 ICM7217A 9.50 SP8647 6.00 PSV90C 6.00 HD10551 2.45 HD4015 4.45 HD2009 6.00 HD10551 2.45 HD4015 4.45 HD2009 6.00 HD10551 2.45 HD4015 4.45 HD2009 6.00 HD2039 6.00 HD2035 4001 0.17 4002 0.23 4001 0.55 4011 0.55 4012 0.55	74(5:40)         0.24           7441N         0.70           7442N         0.85           4044         0.80           4044         0.80           4047         0.99           4049         0.52           4050         0.55           4051         0.65           4063         1.09           4070         0.20           4071         0.20           4072         0.20           4073         0.20           4076         0.20           4077         0.20           4078         0.20           4078         0.20           4078         0.20           4093         0.78           4175         0.95           4503         0.69	74109N 0.63 74110N 0.54 74110N 0.54 74110N 0.54 74111N 0.68 78series 0.95 79series 1.00 78mseries 0.65 78Laeries 0.75 78Laeries 0.65 78Laeries 0.75 1412 0.75 785553N 1.25 LA317MP 1.48 MICROMARKET 8080A/2 7.50 8221 2.30 8214 3.50 8251 6.25 8255 5.40 6800P 7.50 6810 5.95 6822 4.85 MC2708 7.50 2114 6.50 4027 5.78 2102 1.70 2112 3.40	74165N 1.05 7415165 1.04 7415105 1.04 74157N 2.50 CRYSTAL FIL 10.7MHZ 2 P 10M15A 15K 10.7MHZ 8 P 10M4B1 15KH H4402 7.24 10M4B1 15KH H4402 7.24 KH F FIRST FI B34F8A 34.5 RADIO CONTR B34F8A 34.5 RADIO CONTR H TX:- 3rd OT 30PF PM	HZ BW 2.49 DLE TYPES: Z BW 14.50 Z BW 14.50 HZ BW 15.50 HZ SSB 17.20 DLE TYPES: HZ SSB 17.20 DLE TYPES: HZ SSB 17.20 HZ SS	0.33 s 0.55	BF194 0.18 BF195 0.18 BF224 0.22 BF224 0.22 BF224 0.28 BF224 0.28 BF274 0.18 BF440 0.21 BF362 0.49 BF362 0.49 BF395 0.18 BF479 0.66 BF6795 0.55 BFR91 1.33 BFW92 0.60 BFT95 0.99 BFY90 0.90 40238 0.85 <b>RF POWER</b> DEVICES VN66AF 0.95 2N3866 0.85 SMALL SIGNAL <b>RF FET/MOSFET</b> BF255 0.28 25K158 0.36 J310 0.65 40823 0.65 40824 0.65 40824 0.65 40824 0.65 40824 0.65 40824 0.65 40824 0.65 4085	TANTALUM BEAD CAPS           16v: 0.22,0.33,           0.68,1.00.18           16v: 2.2,4.7,10.0.19           6v3: 22,4.7,10.0.30           10v: 22,1000.35           ALUMIN ELECTROLYTICS           RADIAL (VERT. MOUNT)           (uF/voltage)           1/63,2.2/50,4.7/35           10/16,15/16,22/10           33/6.30.08           22/16,33/10,           47/100.09           10/63,22/50,33/50,           47/16,100/150.10           47/63,100/25,220/16           47/63,200/160.10           47/63,200/160.10           1000/15,470/630.23           1000/16,470/630.23           1000/703.00           AXLL (HORIZ. MOUNT)           1/25,4.7/16,6.4/25           10/160.08           1000/703.00           AXLL (HORIZ. MOUNT)           1/25,100/160.10           100250.31           1000/500.38           1000/16,470/630.25           200/16,100/250.36           1000/703.00           AXL (HORIZ. MOUNT)           1/25,100/160.10           1000/250.36           1000/500.58           RESISTORS
	4029 1.00 4030 0.58 4035 1.20 4040 0.83 4042 0.85 PRICES EXCLUDE Postage 35p per orc	ler. CWO please.	(*UK only)	10.7MHz 11.52MHz 100MHz TERNATION	3.00 SRA3 2.50 3.00 CWO PL Goods ar to chang	EASE Commercial M. te offered subject to avie e - so please phone and	ailability, prices subj check if in doubt.	

TELEPHONE (STD 0277) 230909 TELEX 995194 AMBIT G POSTCODE CM14 4SG

# **TECH TIPS**

#### **CMOS** Tester C. Jordan, Sompting

This circuit was designed to test 4001 and 4011 devices which were suspected of being damaged due to static from



careless handling. Two gates on each side of the 14 pin DIL package are tested independently. Each pair is connected as an astable, the timing capacitor being switched to allow the device to oscillate at two different frequencies.

The output of the astable is fed to a transistor which acts as a buffer, driving the LED and providing an audio output to a crystal earpiece. PB1 should be a push-to-make type, so that it is impossible to insert or remove a device with the power on. Although intended to test 4001 and 4011 devices, it will also quite happily test 4030, 4071, 4077, 4081 and 4093.

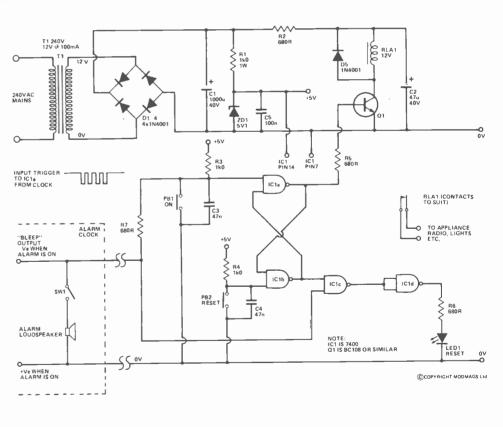
#### **Digital Clock Switch** R.D. Pearson, Sheffield

his circuit was designed for a digital alarm clock such as the Hanimex alarm clock sold by ETI's marketplace. It will switch an appliance such as a light or radio on or off manually using pushbutton switches and will also switch the appliance on when a negative output from an alarm clock triggers it.

1C1a,b form a flip-flop driving the relay via O1 or an LED via IC1c,d. Input triggers are provided by PB1 and PB2 which are suppressed by R3, C3 and R4. C4 to prevent erratic operation from mains transients and interference.

The ON input trigger to IC1a is driven by a negative pulse from a digital alarm clock. The easiest place to find this is on the loudspeaker of the clock using a multimeter or 'scope across the speaker terminals when the alarm is bleeping. The negative output is connected to the trigger input and the positive output to 0V

IC1c,d provide a flashing LED indication that the alarm is on. If desired, switch SW1 may be connected in series with the loudspeaker.



Tech-Tips is an ideas forum and is not aimed at the beginner. We regret we cannot answer queries on these items. ETI is prepared to consider circuits or ideas submitted by readers for this page. All items used will be paid for. Drawings should be as clear as possible and the text should preferably be typed. Circuits must not be subject to copyright. Items for consideration should be sent to ETI TECH-TIPS, Electronics Today International, 145 Charing Cross Road, London WC2H 0EE.

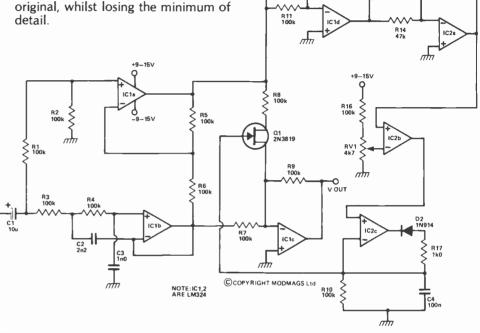
# **Noise Limiter**

#### J.P. Macaulay, Crawley

I his design depends on the masking effect of high frequency signals on the noise. IC1b, R3, R4, C1 and C2 form a second order filter with a turnover frequency of 1 kHz. Differential amplifier IC1a subtracts the bass-only output at the output of IC1b from the full range input signal to leave treble and noise. This signal is full wave precision rectified by IC1d and IC2a and the resulting DC applied to the non-inverting input of IC2b. The inverting input samples a DC voltage from the slider of RV1, which forms a voltage divider with R16.

IC2b is used without feedback and thus acts as a comparator. When RV1 is properly adjusted, a positive-going pulse appears at the output each time the treble component of the input signal exceeds the noise level.

This pulse is fed into IC2c which, with the associated components, forms a negative peak detecting and hold circuit. This in turn is fed into the gate of Q1, which is used as a variable resistance in the feedback loop of IC1c. This last op amp is operated as a simple audio mixer which recombines the bass and treble components of the input signal. Thus the treble part of the signal is used to switch itself through only when this part of the signal is greater than the ambient noise level. The result is a signal which sounds considerably better than the original, whilst losing the minimum of detail.



# Telephone Warning Buzzer

#### D. Tate, Melksham

This circuit uses the LM339, a quad comparator with open collector outputs. IC1a has a cheap magnetic telephone pick-up coil (of the type supplied by Maplin which can stick to the side of a telephone using the built-in sucker) attached across its inputs. The positive input is also tied to half supply voltage using a low current resistor chain. R4 provides some feedback hysteresis. When no input signal is present, the output is dependent on the particular device in use, so it is decoupled from IC1b, whose output is then pulled high by R7. Thus comparator IC1c holds the transistor switched off.

When a signal is present, ie the telephone rings, IC1a oscillates, the positive edges being passed to IC1b whose output goes low, discharging C3. The time constant of R7/C3 ensures that the input to IC1c is held low while the telephone is ringing. Thus the transistor (any low current PNP type) is switched on and the buzzer sounds. The piezo-

electric device used in the prototypes was a 6 V, 15 mA type supplied by Maplin.

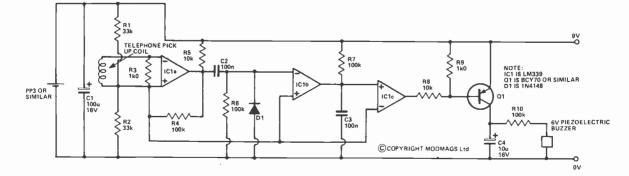
R 15 100k

R12 100k

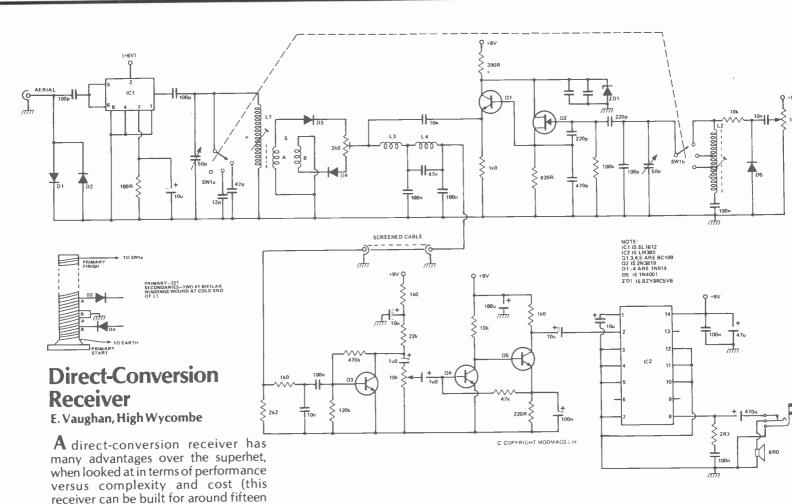
R13 100k

D1 1N914

Several of these have been built and a problem from electrical noise was apparent in one example. When the buzzer operated, it injected noise back into the battery supply so that the circuit would not stop buzzing. This was eliminated by using the low pass filter C4/R10. Further, R3 was required in one example to reduce input sensitivity. The circuit consumes about 1 mA in the off state and has the advantage over certain other designs in that it requires no setting up.



# FEATURE: Tech Tips



CW, AM can be resolved by tuning to zero beat. The circuit employs varicap tuning.

Using a wire aerial 66 feet long, separated at 33 feet by an insulator and fed with 75R coax, it is possible to pick up stations from all over Europe, North and South America and Africa. When correctly set up, this receiver should switch-tune to the 14 MHz, 21 MHz and 28 MHz amateur bands.

L1,2 are wound on  $\frac{3}{4}$  inch diameter slug tuned formers using 36 SWG wire. Winding details of L1 are shown in the diagram. L2 is 25 turns tapped at 9 and 14 turns. L3 is1 mH and L4 10 mH.

#### Automatic Nicad Charger M.G. Baker, Port Elizabeth

This circuit will charge up to eight 1V25 Nicad cells at a constant current of up to 100 mA. When the battery

pounds or less). The SL1612 is an RF

amplifier providing premixer gain. D1,2

protect the IC. The mixer is a balanced

type, driving an M-derived single sec-

tion lowpass filter with a cut-off fre-

quency of 3 kHz. The oscillator is a Col-

pitts type followed by a buffer stage to

prevent pulling of the oscillator when

tuning. Although mainly for SSB and

voltage reaches a preset level, the charger trips and charging ceases. The voltage of a Nicad cell increases

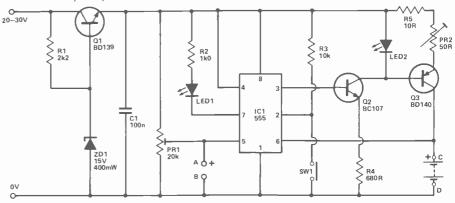
as it is charged and reaches a value of approximately 1V45 when fully charged. A battery of eight cells would, therefore, be fully charged when its voltage is 11V6. The recommended charging current of a Nicad cell is usually 10% of its mAh rating ie 50 mA for a 500 mAh battery.

To set up the circuit, connect a voltmeter across terminals A and B PR1 is adjusted to the desired trip voltage eg

11V6 for eight cells. A milliammeter is then connected between terminals C and D. Reset button SW1 must be momentarily depressed and the required charging current is adjusted by PR2.

The battery may now be connected

between terminals C and D. When SW1 is depressed, LED 2 comes on indicating the battery is charging. When the battery voltage exceeds the preset trip voltage, the charging current drops to zero and LED 1 comes on indicating the battery is fully charged.



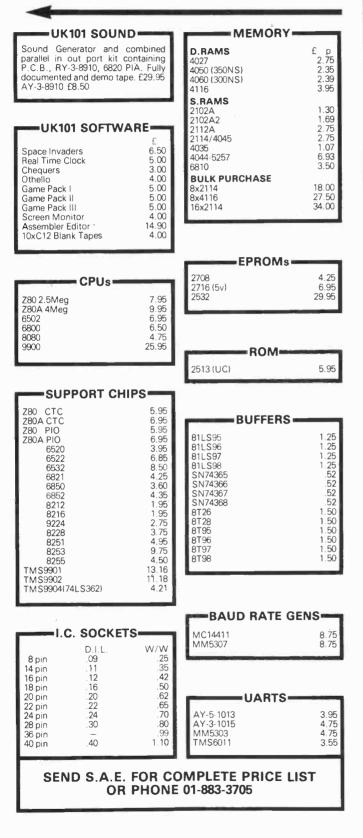
# GAROMASONIG electronics

48 JUNCTION ROAD, ARCHWAY, LONDON N19 5RD — 50 yards from Archway Station & 9 Bus Routes TELEPHONE: 01-883 3705 / 01-883 2289



# NEW SHOP & SHOWROOM NOW OPEN

Telephone 01-883 3705/01-883 2289



# **GAMES COMPUTERS**

Database Games Computer Full range of cartridges including 'SPACE WARFARE',	£71.88
the new cartridge in the range from	212.30
Colour Cartridge	231.00
Colour Cartridges from	£9.70
Door Tunes	£10.90
Colour stars 6 Function	£10.50
Supersports 6 Function (B/W)	£8.50

#### MICRO LEISURE HOBBY MODULE (home programmer)


The hobby module enables you to programme your own games computer in *COLOUR*. This unit fits directly into the existing cartridge slot of your 'Database Home Computer' and enables you to write your own computer/games programmes using machine code.

It incorporates its own 2K monitor and user ram with six I/O Lines. Cassette interface included to store user programme. Versions will also be available for **Teleng Rowtron/Radofin/Interton games** using the same system.

This system is capable of 3¾K user ram.	
Price <sup>3</sup> / <sub>4</sub> K user ram version	£38.67
1 <sup>3</sup> / <sub>4</sub> K user ram version	£44.43
All prices in this advertisement include V.A.T. and Delivery.	

For further details of full range send s.a.e. to:

BRAINTREE MICRO LEISURE LTD. 92 Manor Street, Braintree, Essex Tel: 03763 28196



# MUSICAL DOORBELL



An inexpensive programmable doorbell project for your home. This instrument will play any nine - step melody of your choice. Design by Ray Marston. Development by Steve Ramsahadeo.

Modern doorbells come in two basic types, the simple electrical 'ding-dong' (chime) or the sophisticated microprocessor-controlled multi-tune (Rule Brittania, etc) types. In either case you pay your money and have to accept the sounds that the manufacturers have pre-programmed into your particular device. If you ever get tired of your bell's limited range of sounds, you have little option but to buy a new unit.

We have decided to overcome this by designing a musical doorbell project that the owner can self-program to play any desired (but brief) melody. The essence of our project is that it is simple; it is devoid of hard-to-get micros, PROMs, doublesided PCBs, etc, yet gives an entertaining performance.

Our doorbell is designed to play a nine step melody made up of a selection of five basic notes or tones. The melody lasts for 2-3 S. If the bell-button is briefly operated, the complete melody plays once only; if the bell-button is held closed, the melody repeats continuously. The unit is designed so that the owner can select or 'program' his own melody by hard wiring the interconnections between various pins on the unit's PCB. The nine step, five note choice enables any one of a selection of almost two million (5°) different melodies to be programmed into the unit!

A feature of our doorbell is that it incorporates a bistable electronic switch that connects power to the unit in such a way that it consumes virtually zero power when in the 'standby' mode. Whenever the bell-button is pressed, the bistable connects power to the unit for the duration of the tune play and then automatically disconnects the power when the melody is complete; this facility ensures long battery life.

### Construction

Construction of this unit should present very few problems, if the overlay is followed with care. Note that IC1 and IC3 are CMOS devices and are best mounted in suitable sockets. Also note that an insulated link is connected between pin 3 of IC2 and pin 14 of IC3 on the underside of the board and that Veropins are used to facilitate top-side connections on the PCB.

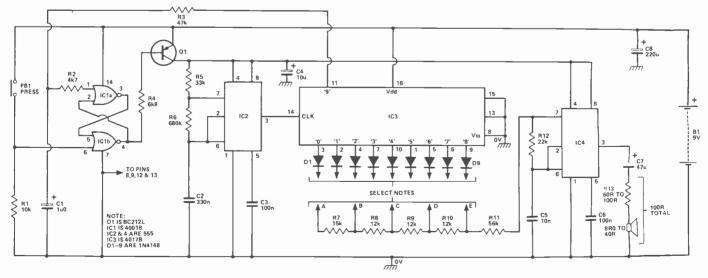



Fig. 1. Circuit diagram of the Musical Doorbell. The connections you make between diodes D1-D9 and the points A-E determine the tune that is played.

### PROJECT



Everything fits in the case except the pushbutton; the wire to this can be seen leaving the Verobox.

When construction of the PCB is complete, connect up a suitable speaker, battery and push-button switch and prepare to give the unit a functional check. When selecting a speaker, note that output volume is proportional to speaker impedance and that a high impedance unit will give the loudest results.

When you are ready to try out the unit, connect a flying lead from D1 to one of the A - E note-select points and press PB1 to test the first note in the sequence. You can then wire in the D2 to D9 note-selection connections, one at a time, to establish the rest of the sequence, testing the unit at each step in the wiring sequence.

Once you've finished 'programming' your unit you can fit the PCB, battery and speaker into a suitable box, hang the unit on your front door and finally connect it up to a suitable pushbutton switch.

#### **\_HOW IT WORKS**

The circuit comprises a bistable (IC1) and a transistor power switch (Q1), two 555 astable multivibrators (IC2 and IC4) and a 4017 decade counter/divider (IC3). The bistable (IC1) is designed around two gates of a CMOS 4001B and controls the base bias of Q1, which in turn controls the positive power supply connections to IC2 and IC4, the two 555 chips.

Normally, the output (pin 4) of the bistable is high, so Q1 receives no base drive and is cut off. Under this condition, IC2 and IC4 consume no power: IC1 and IC3, being CMOS devices, also draw negligible power under this condition. The entire circuit, in fact, consumes a typical 'standby' current of only a microamp or so.

The circuit is activated by briefly pressing PB1, thereby causing the IC1 bistable to change state and connect power to the IC2 and IC4 astables via Q1. IC2 is wired as a low frequency astable (a few Hertz) and delivers clock pulses to IC3. IC3 is a 4017B decade counter/ divider; it has ten decoded outputs, which sequentially go high on the arrival of successive new clock pulses, only one output heing high at any given time. In our application, the first nine decoded outputs are used to sequentially select (via D1 to D9) timing resistors in a second astable, the IC4 tone generator, which drives a speaker via C7.

The first nine clock pulses from IC2 thus cause nine tones to be sequentially selected via the R7-11 resistor network. On the arrival of the tenth clock pulse, pin 11 of IC3 goes high and resets the IC1 bistable via R3 and C1, thereby cutting off Q1 and removing power from IC2 and IC4, thus completing the operating cycle.

The action of the IC1 bistable is such that, if PB1 is briefly pressed, the instrument plays a single sequence of nine notes (total duration is 2-3 S) and then automatically switches off. If PB1 is held closed, however, the sequence continuously repeats. Note that the owner can set up any tone sequence that he wishes by suitably interconnecting the diode outputs of IC3 to the 'A' to 'E' selection pins on the R7-11 note-selection chain.

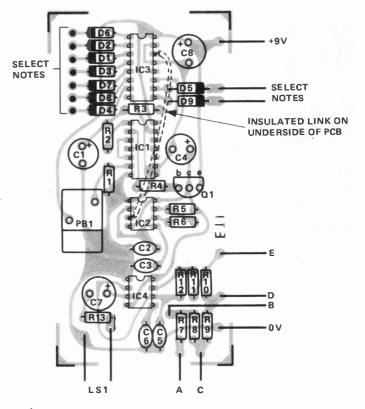


Fig. 2. Component overlay.

	Resistors All	¼W, 5%
	R1	10k
Į.	R2	4k7
1	R3	47k
	R4	6k8
	R5	33k
	R6	680k
ł	R7	15k
	R8,9,10	12k
	R11	56k
l	R12	22k
	R13	100R
1	Capacitors	
	C1	1u0 63 V electrolytic PCB type
	C2	330n polycarbonate
1	C3,6	100n polycarbonate
	C4	10u 63 V electrolytic PCB type
	C5	10n polycarbonate
	C7	47u 25 V electrolytic PCB type
1	C8	220u 25 V electrolytic PCB type
	Semiconducte	prs
1	IC1	4001B
	IC2,4	555
	IC3	4017
	Q1	BC212L
	D1-9	1N4148
	Miscellaneou	s
	LS1	Any 8R0 to 40R speaker: see text
	PB1	momentary action
	B1	PP3
	Case	

PARTS LIST

#### \_BUYLINES\_

All components used in this project are common types, readily available from many of our advertisers.

# Make sure of your Heathkit catalogue... write now.

HEATHKIT

Keep up to date with the world's finest

electronic kits—with the Heathkit catalogue. 48 product packed pages contain photographs and specifications of the widest possible range of kits. Everything from doorbells to digital clocks, multimeters to microcomputers.

Heathkit make it easy to build, easy on your pocket, and as with 13 million Heathkit builders over 34 years, your success is guaranteed.

Make sure of your copy of the Heathkit catalogue. Send the coupon today, plus 25p in stamps and beat the demand.

To: Heath Electronics (U.K.) Limited, Dept ( ET12), Bristol Road, Gloucester, GL2 6EE.

Please send me a copy of the Heathkit catalogue. I enclose 25p in stamps.

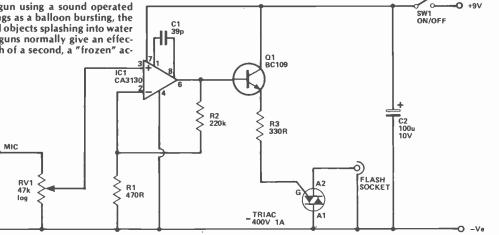
Name\_\_\_





# Sound Triggered Flash Unit

**B** y triggering an electronic flashgun using a sound operated switch, photographs of such things as a balloon bursting, the cork leaving a champagne bottle and objects splashing into water can be taken. Since electronic flashguns normally give an effective shutter speed of around a 1000th of a second, a "frozen" action photograph is obtained.



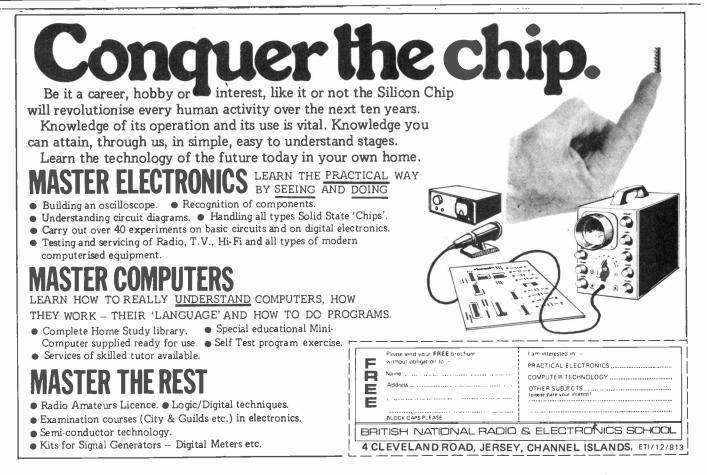
The photograph must be taken under fairly dark conditions so that the ambient light does not give an exposure if the camera's shutter is set to "B" and opened.

The circuit is based on operational amplifier IC1 which is used in the non-inverting amplifier mode. R1,2 are a negative feedback network which set the gain of the unit at about 500. RV1 (sensitivity) biases the non-inverting input to the negative supply rail. Ideally the input should be fed from a crystal or high impedance dynamic microphone, but the unit will work quite well using a low impedance dynamic microphone or even a high impedance speaker as the signal source.

Q1 is used as a discrete emitter follower output stage which provides the relatively high trigger current required by the triac. R3 is a current limiting resistor. Under quiescent conditions the output of IC1 will be at virtually negative supply potential, and the triac, therefore, receives no gate current. When a signal is received by the microphone, positive going signals are amplified by IC1 to give an output that is a few volts positive. The triac then receives a strong gate bias, causing it to trigger and give a low resistance across its A1 and A2 terminals. These terminals connect to the flashlead via a suitable socket (or flash extension lead with the unwanted plug removed) and the flashgun is, therefore, fired. The circuit operates almost instantly, giving very little delay between the commencement of the sound and the flashgun being triggered. Sometimes more interesting photographs can be obtained by introducing a small delay.

This can be achieved by moving the microphone a metre or two away from the object(s) being photographed.

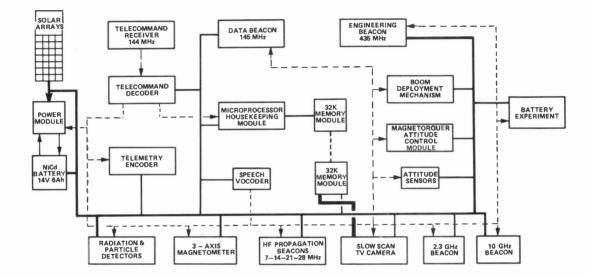
The current consumption of the unit is approximately 4 mA. It is advisable not to advance RV1 much more than is absolutely necessary in order to give reliable triggering, as frequent spurious operations of the unit could otherwise result.



and the second sec					-	-		_	_		32° -	e. 19		-
	Add VAT	lo all price	s at 15%	s etc payabl except wh Export: ND	ere stated	otherwise	. Post etc	: (UK 35p		AVCARD	QUAR	TZ	VEROBOAF 0.1" Pitch with strips	
(Dept T12E) 92 New Chester Road, New Ferry Wirrel, Merseyside L62 5AG	£2.50 els (Polys. u	awhere. Ac niversities,	cess, Ba govt de	rclaycard, V pts, etc can	isa, teleph	ened erde	rs accepte	od.			32.768KHz (Walch) 60 KHz	£3.23 £9.95	2½"×1" [pack of 2½"×3%" 2½"×5"	53p 62p
	CM	on account		prices for A	mateur Us rices avail	ers and Ex	port. Note	: industria	l users	quantity	T00.0 KHz 200.0 KHz 204.8 KHz	£3.62 £3.92 £3.92	2½"×17" 3%"×3%" 3%"×5"	£1.86 62p 69p
UV EPROM ERASERS	4000 4001	180	4042 4043	80p 90p	4095 4096	£1.97 £1.97	4410 4411	£8,55 £10,72	4531 4532	£1.45 £1.30	262.144 KHz 307.2 KHz 312.5 KHz 455.0 KHz	£3.92 £3.92 £3.92 £4.95	3%"×17" 4.7"×17.9" 0.1" Plainbe	
UV 140, UV 141	4002 4006 4007	25p 25p 95p 18p	4044 4045 4046	90p £2.63 £1.10	4097 4098 4099	£5.98 £1.92 £2.00	4415¥ 4422	£14.93 £5.24 £5.66	4534 4536 4537L 4538	£5.60 £3.69 £26.10 £1.20	1.000 MHz 1.008 MHz 1.280 MHz	£3.62 £3.92 £3.92	(no strips 3%"×2½" 3%"×5" 3%"×17,0"	38p 59p 101,56
	4008 4009 4010 4011	80p 40p 50p 25p	4047 4048 4049 4050	£1/71 77p 45p 49p	40100 40101 40102 40103	£1.92 £1.69 £3.67 £3.67	4433 4435V 4450 4451	£12.30 £5.40 £3.81 £3.81	4539 4541 4543	97p £1.19 £1.80	1.6 MHz 1.8 MHz 1.8432 MHz	£4.25 £4.25 £3.62	Terminal pins £1 V-Q DIP board DIP breadboard	
	4011 4012 4013 4014	25p 18p 50p 84p 84p	4050 4051 4052 4053	49p 80p 80p 80p	40103 40105 40105	£1.85 £1.85 92p	4461 4462 4490FP	£3.93 £4.41 £4.20	4549 4552 4553	£4.38 £14,85 £4.50	2.000 MHz 2.097152 MHz 2.4576 MHz	£3.62 £3.23 £3.62	Spel face cutter Pin insertion tool	93p €1.28
	4015 4015 4016 4017	84p 45p 80p	4054 4055 4056	£2.18 £2.55 £2.55	40107 40108 40109	£1.28 £7.54 £1.28	4490VP 4500 4501	£3.14 £6.95 29p	4554 4555 4556	£1.38 78p 72p	2.500 MHz 2.56250 MHz 3.000 MHz 3.2768 MHz	£3.92 £3.62 £3.62	SOLDERCON 100 Sop 10	PINS 00 £3.95
	4018 4019 4020	89p 45p 99p	4059 4060 40621	£9.23 £2.10 £10.00	40110 40114 40150	£3.00 £1.77 £1.54	4502 4503 4505	£1.20 70p £5.71	4557 4558 4559	£3.86 £1.25 £4.38	3.579545 MHz 3.93216 MHz 4.000 MHz	£3.23 £1.95 £3.92 £2.90	DIL SOCKE 8/14/16 pin	
Two easy to use units designed for both the professional and amateur UV-prom user	4021 4022 4023	£1.10 £1.00 27p	4063 4066 4067	£1.90 55p £7.21	40161 40162 40153 40174	E1.54 E1.54 E1.54	4506 4507 4508 4510	50p 55p £2.90	4560 4551 4562 4566	£2.50 81p £5.60 £1.59	4.032 MHz 4.096 MHz 4.194304 MHz	£3.23 £3.23 £3.23	18/20/22 min	12p/13p 20p/25p
Features • Can erase up to 14 proms.	4024 4025 4026 4027	78p 27p £3.25 50p	4068 4069 4070 4071	27p 27p 30p 25p	40181 40181 40182	£1.54 £5.03 £1.90 £2.41	4511 4512 4514	99p £1.50 80p £2.65	4568 4569 4572	£2.38 £2.50 40p	4.433619 MHz 4.608 MHz 4.800 MHz	£1.25 £3.23 £3.23	30p/4 24 pin Textooi la zaro insertien loro	
<ul> <li>Special short wave ultraviolet tube.</li> <li>Erase time variable between 5 and 50 minutes in 5 minute steps (preventing over exposure which may shorten prom life).</li> </ul>	4028 4029 4030	84p 99p 74p	4072 4073 4075	25p 25p 25p 25p £1.07	40193 40194 40208	£2.41 £3,27 £7,54	4515 4516 4517	£3.00 £1.10 £4.46	4580 4581 4582	£4.77 £2.62 £1.14	4.9152 MHz 5.000 MHz 5.0688 MHz	£3.23 £3.23 £3.23	EDGE CONNECT	DRS
<ul> <li>Sliding tray carries proms on conductive foam.</li> <li>Safety interlock switch prevents the timing circuit from operating and switching on the tube with the tray open.</li> </ul>	4031 4032 4033	£4.31 £1.31 £2.63	4076 4077 4078	29p 29p	40257 4160 4161	€2.31 98p 98p	4518 4519 4520	£1.00 80p £1.00	4583 4584 4585	90p 90p £1.27	5.120 MHz 5.185 MHz 6.000 MHz 6.144 MHz	£3.23 £3.23 £3.23 £3.23	43 way, 0.1" ph wrag, polarizing s Single sided (1×4 Double sided (2×4	lot pin 37 12] £3.11
<ul> <li>"Mains On" and "Tube On" indicators.</li> <li>Smart textured case.</li> </ul>	4034 4035 4037	£2.00 £1.10 £1.99	4081 4082 4085 4085	27p 27p £1.35 £1.35	4162 4163 4174 4175	98p 98p 90p	4521 4522 4526 4527	£2.50 £1.11 £1.08 £1.50	4597 4598 4599 4700	£2.44 £2.98 £6.95 £1.75	6.400 MHz 6.55360 MHz 7.000 MHz	£3.23 £3.23 £3.23	TIMER IC	
<ul> <li>Complete instructions supplied. Supplied complete with mains plug and flex</li> <li>Model UV141. Price £77.70</li> </ul>	4038 4039 4040 4041	£1.20 £2.78 £1.00 £1.59	4089 4093 4094	£2.91 80p £2.50	4175 4194 4408 4409	£1.15 £1.16 £9.37 £9.37	4527 4528 4529 4530	£1.50 £1.20 £1.30 70p			7.168 MHz 7.680 MHz 7.86432 MHz	£3.23 £3.23 £3.23		9p/49p
Also available without timer as	740		74076	57p	740163	£1.15	740903	57p	740925	£5.01	8.000 MHz 8.08333 MHz 8.388608 MHz 8.867237 MHz	£3.23 £3.62 £3.23 £3.23	(All Mini di CA 3130E CA 3140E	
Model UV140: Price £61.20	74000	28p 28p	74C83 74C85 74C85	£1.34 £1.34 67p	74C164 74C165 74C173	£1.08 £1.08 93p	74C904 74C905 74C906	57) £7.53 57p	74C926 74C927 74C928	£5.01 £5.01 £5.01	9.375 MHz 9.800 MHz 10.000 MHz	£3.92 £3.92 £3.23	UA 741 (Texas)	22p
Tex Microsystems	74C02 74C04 74C08 74C10	28p 28p 28p 28p	74C89 74C90 74C93 74C95	£4.62 89p 89p £1.08	74C174 74C175 74C192 74C193	93p 93p £1.15 £1.15	74C907 74C908 74C909 74C910	57p £1.00 £1.69 £7.45	74C929 74C930	£17.90 £17.90	10.245 MHz 10.700 MHz 10.92 MHz	£3.23 £3.23 £3.92	LED 01SPL/ DL-704E DL-727E/728E DL-747E/750E	99p £2.00 £1.80
"EPROMPT" UV ERASER	74C14 74C20 74C30	90p 28p 28p	74C107 74C107 74C150 74C151	£1.08 £1.27 £3.81 £2.55	74C195 74C200 74C221	£1.08 £7.46 £1.41	74C910 74C911 74C912 - 74C914	£7.39 £7.39 £1.46	80C95 80C96 80C97 80C98	85p 92p 85p 92p	11.000 MHz 12.000 MHz 14.0 MHz 14.31818 MHz	£3.92 £3.92 £3.92 £3.23	FNQ 500/560	£1.20
	74C32 74C42 74C48	28p 95p £1.43	74C154 74C157 74C160	£3.81 £2.29 £1,49	74C245 74C373 74C374	£2.98 £1.79 £1.79	74C915 74C918 74C921	£1.15 £1.10 £17.07	82C19 88C29 88C30	£6.20 £2.90 £2.90	14.310+6 MHz 16.000 MHz 18.000 MHz 18.432 MHz	£3.23 £3.23 £3.23	DISPLA 4 × 0.5" Digits 40	Y
	74C73 74C74	57p 59p	74C161 74C162 74LS55	£1.15 £1.15 30p	74C901 74C902 74LS151	57p 79p 96p	74C922 74C923 74LS244	£3.78 £3.86 £1.70	74LS374	£1.95	20.000 MHz 20.1134 MHz 24.0 MHz	£3.62 £3.23 £3.92	CLOCK CH	11PS £2.60
	74LS00 74LS01	14p 14p	74LS63 74LS73 74LS74	£1.50 46p 41p	74LS153 74LS154 74LS155	76p £1.70 96p	74LS245 74LS247 74LS248	£3.50 £1.90 £1.90	74LS375 74LS377 74LS378	£1.60 £2.12 £1.84	26.690 MHz 27.0 MHz 27.145 MHz 27.648 MHz	£2.10 £3.92 £2.10 £3.92	MK 50253 MK 50366	£5.50 £6.50
A low cost alternative to the above erasers (UV $140/141$ ) claimed by the manufacturer to erase	74LS02 74LS03 74LS04	16p 16p 16p	74LS75 74LS76 74LS78	48p 40p 40p	74LS156 74LS157 74LS158	96p 76p 96p	74LS249 74LS251 74LS253	£1.90 £1.34 £1.42	74LS379 74LS384 74LS386	£2.15 86p 86p	38.6666 MHz 48.000 MHz 100.000 MHz	£3.23 £3.23 £3.23	SIX DECA COUNTE MK 50395/6/7	RS
up to 32 chips in 15-30 mins. This is the cheapest eraser we have seen. The unit has no timer, power	74LS05 74LS08 74LS09 74LS10	20p 22p 22p 20p	74LS83 74LS85 74LS86 74LS86 74LS90	£1.15 £1.18 43p 60p	74LS160 74LS161 74LS162 74LS163	£1.28 98p £1.38 £1.18	74LS257 74LS258 74LS259 74LS259	£1.10 £1.46 £1.60 £4.50	74L' 390 74LS393 74LS395 74LS395	£2.30 £2.30 £2.18 £2.15	116.000 MHz	£3.23	MK 50398/9 MK 50398/9	£9.90 £7.50
switch or safety interlock switch. The user places up to 32 chips into loose conducting foam in the	74LS11 74LS12 74LS13	22p 23p 38p	74LS91 74LS92 74LS93	£1.04 89p 89p	74LS164 74LS165 74LS166	£1.14 75p £2.26	74LS266 74LS273 74LS275	52p £2.44 £2.50	74L\$398 74L\$399 74L\$445	£2.76 £2.30 £1.50		SWI	TCH E PSUs	•
erasure tray (16 along the base, 8 on each side). The chips are held in place by the UV tube which	74LS14 74LS15 74LS20	75p 30p 20p	74L\$95 74L\$96 74L\$10 74L\$10		74LS170 74LS173 74LS174	£2.88 £1.05 £1.06	74LS279 74LS283 74LS290	66p £1,92 £1.28	74LS447 74LS490 74LS668	£1.44 £1.80 £1.82			. 1 303	
sits in the tray. (Unlike the UV 140/141, no special precautions have been taken to prevent the	74LS26 74LS27 74LS28	48p 28p 48p	74LS11 74LS11 74LS11 74LS11	3 50p	74LS175 74LS181 74LS183 74LS183 74LS190	£1.10 £3.98 £2.98 £1.40	74LS293 74LS295 74LS298 74LS324	£1.28 £1.85 £1.68 £2.40	74LS669 74LS670	£1.02 £2.48	100	1		
seepage of UV light, but the manufacturers state that "Incident light from this device is quite safe at distances checked".	74LS30 74LS32 74LS33	22p 27p 39p	74LS123 74LS123 74LS124	2 70p 3 70p 1 £1,80	74LS191 74LS192 74LS193	£1.40 £1.30 £1.30	74LS325 74LS326 74LS327	£2.90 £2.94 £2.86			1		9	
distances above 12 inches''.) (Dimensions - 325×64×38mm)	74LS37 74LS38 74LS40	39p 39p 28p	74LS12 74LS12 74LS13	5 60p ? 95p	74LS194 74LS195 74LS196	£1.66 £1.36 £1.00	74LS347 74LS348 74LS352	£1.48 £1.86 £2.28				THEFT		
EPROMPT ERASER: Price £33.00	74LS42 74LS47 74LS48 74LS48 74LS49	98p 90p £1.20 £1.20	74LS130 74LS130 74LS130 74LS140	8 85p 85p	74LS197 74LS221 74LS240 74LS241	£1.40 96p £2.36 £2.32	74L\$353 74L\$365 74L\$366 74L\$366 74L\$367	£2.28 65p 65p 65p		1	AC 5221S 5V/10/ AC 9221S 5V/5A, AC 5421S 5V/20/ AC 5421S 5V/20/	12V/1A -12		£69.90 £86.80 £99.20 £126.50
	74LS51 74LS54	24p 28p	74LS14 74LS14	2 £1.70 E1.73	74LS242 74LS243	£2.32 £2.32	74L\$358 74L\$373	66p £1.80		_				
MICROPROCESSORS				UV EF 5204 (512 x 8 2708 1K x 8 2716/2516 2M	·	£11.50 £3.95	CH MCM I MK 23		DER	D 9.75 5.29	DATA	are subje see Term	this section all da c1 to 0% VAT. Fo s' at top of page.	ata DOOKS Ir postage
	1			.2532 4K x 8   PROMWASHIN	(5v) G each Prom	£6.95 £37.00	R0-3-3	2513 (5v Up) 578 CAB/BW	ercase) E F El-		113 page Electro (North Tynesid c650 page COSMI c31 page 'A Guide	e Librarles) OS Oatabook (I	RCA	£1,50 £4.95
COMPUTER BOARDS 114 x 203 mm fbreglass. by be added to the range for this 8154 R by be added to the range for this 8154 R		11/0 £10 £9.40		5204/2708	50p (+30		ZMON	FIRM V for Z80 (1 )	(2708) £1	4.95	Or. Drory (Ken c20 page 'A Guidi c24 page NIBL Re	nliron) e to Kitbug' (K eference Guide	emitron)	£3,75 75p £3.45
Buttered SC/MP CPU £9.40 fibreglass with gold plated edge SC/MP Protoboard £9.40 connector). 780 CPU card £9.40 102 kinemet included innut board	6502			ming Servic £15.00 each not include	ce: £7.50/ 1 prom.(Pri prom. we	É7.50/ ce does accept		ny BASIC lor BL lor SC/M	£1 P (4 x 2708	9.95	Data for 4116 (M c6 page data for 16-page data for	ostek) Mk 4118 IMS 8154 fISP	-8A/650) (National)	50p 25p 50p
V0U ¼* set         €8.90         E9.40         6500           V0U 6* of         €8.90         0P2.8 line relay output loard         6520 PlA           V0U 6* three         €9.40         6522		£7.95 £6.22 £7.95		handwritten/t must be hexa PROM WASH	yped source decimal) ING SERVIC	code -		BL-MM for S prious, for S	C/MP (4 x 2 E4	708) 9.95	20-page data for c100 page CDP 1 c45 page Fixed P COSMAC	802 MPU User	ional) Manuat (RCA) illimettic Routines for	50p £4.50 £4.50
EPROM Programmer         \$10 RS232 serial interface board           [2708]         E9.40         E9.40           4k PROM board [5204]         MXD2 16K dynamic ram board         COSMAC CC		£6.50			ich prom		(Desc	riptive loaf 2. Ref SW4.	E1 et availabl 5)	4.95 e on	c31 page Floating COSMAC (listin c43 page COSMA	igs excluded)		£4.50 75p
<u>         69.40         80 PRIM board [2708]         28.4         28.4         28.4         28.4         28.4         28.4         28.4         28.4         28.0         28.1         28.0         28.1         28.2         28.2         28.2         28.2         28.2         28.2         28.2         28.2         28.2         28.2         28.2         28.2         28.2         28.2         28.2         28.2         28.2         28.2         28.2         28.2         28.2         28.2         28.2         28.2         28.2         28.2         28.2         28.2         28.2         28.2         28.2         28.2         28.2         28.2         28.2         28.2         28.2         28.2         28.2         28.2         28.2         28.2         28.2         28.2         28.2         28.2         28.2         28.2         28.2         28.2         28.2         28.2         28.2         28.2         28.2         28.2         28.2         28.2         28.2         28.2         28.2         28.2         28.2         28.2         28.2         28.2         28.2         28.2         28.2         28.2         28.2         28.2         28.2         28.2         28.2         28.2         28.2         28.2         28.2         28.2         28.2         28.2         28.2         28.2         28.2         28.2         28.2         28.2         28.2         28.2         28.2         28.2         28.2         28.2         28.2         28.2         28.2         28.2         28.2         28.2         28.2         28.2         28.2         28.2         28.2         28.2         28.2         28.2         28.2         28.2         28.2         28.2         28.2         28.2         28.2         28.2         28.2         28.2         28.2         28.2         28.2         28.2         28.2         28.2         28.2         28.2         28.2         28.2         28.2         28.2         28.2         28.2         28.2         28.2         28.2         28.2         28.2         28.2         28.2         28.2         28.2        </u>		£10.85 £7.25		UV PR UV140 UV141 EPROMPT		R E61.20 E77.70 E33.00	1K EF 1½K ET(BL	ektor Junior ELBUG (3×1 JG 1 (1×520	1x2708}€1 i204} €3 i4) €1	5.00 4.95	c15 page CDP 18 c70 page Unders 1 page COSMOS I	02 Instruction landing CMOS Pocket Selection	Summary (RCA) on Guide (RCA)	25p £1.50 25p
2k         £9.40         Z80-CTC (2*)MHz]         £5.80         STATHC           8k         RAM board (2114s) Ik-         Z80-P10 (2*)MHz]         £6.10         STATHC           8k         R54.00         R44 (2114s) Ik-         Z80-P10 (2*)MHz]         £6.10         STATHC           8k         R44 (2114s) Ik-         Z80-P10 (2*)MHz]         £6.10         STATHC         2101-256		£2.25			TERFACE	£33.00	SCMP	JG 2 (1 × 520 9/KB (1 × 52	04) €1	4.95 4.95	Please check		z80 data Pack befor	75p
Tape interface         E8.90         any of the above 3 chips.         2111-256           Keyboard interface         E8.90         2112-256         2112-256           PSU 5v. + 12v 12v board         6800         2112-256	x 4 x 4	£1.20 £1.95 £2.25 £2.25		75491 LEO dr 75492 ZN425	iver	50p 92p £3.95		MODUL	UHF Ch.3	6		all the data w	e can obtain on the Z Z80 Programming N	
E8.90         5800 MPU         E5.55         2:11:43:4425           PSU 5v 12v board 65.50         5802 MPU         E9.55         B::21:142         14:14           1SBUS 1.11 3 slot back.         5809         E1.95         B::21:142         14:14           baard         E11.50         58101125         X: 88AMI         E3.25         41:18=1K	x 4	£17.84 £5.50 £8.95		8T25/8T28 IL74	ntrolier: Ua	£2.64 48p	Vi UF Mo	slon Modula W1231 UHF odulalor wid	tor £2.5 Ch.36 Visto le bandwidt	iO on th	Depending on sheets, photo of both. The v	our own supp copies or boun veight of the s	lier, the data is eithe id volumes, or a comb et of data is about 1'	r loose ination 2 kilos.
13"×14" aprox. Epoxy 68A10 [128 × 61AM] L3.25 68A10 [128 × 61AM] L3.75 68A30 [128 × 61AM] C3.75 6820, 5821 PA C3.96 6845 [22 20]	OYNAMIC			Thompson CSI AY-5-1013 UA AY-5-1013A	F SF.1963648	£11.50 £4.00 £4.70	78	r computers 05 05 112	elc.) £4.7 75 £1.0 97	ր 8	and some info and systems i	ormalion on of is often includ	iker processors, mei ed.	mories.
Further details on request         0043 6850 ACLA         £4.85 £4.85         MK 416 MK 486           MC6880         £2.64         MK 4816	16K 25DnS 2K x 8	£2.75 £30.52		AY-3-1014A AY-3-1015		€5.60 £5.60	79	112 112 1H05	£1.0 £5.6	8	c 175 page Home Guide by Miller	Computers: Be r and Sippl (Di	ginners glossary and Hithium)	£4.95

# ASTROLOGUE

Satellites in Surrey and spying on storms. Ian Graham has news of a British spacecraft and the latest addition to the World Weather Watch network.



Just over a year ago scientists and engineers began building Britain's first amateur satellite – UOSAT. It isn't a British copy of its American predecessors (the OSCAR series), whose function was to improve long distance VHF and UHF communications. UOSAT has much broader and far-reaching mission objectives – to allow radio amateurs and amateur scientists to study the electromagnetic propagation properties of the atmosphere from HF to microwave frequencies, stimulate active participation in space science (particularly in schools, colleges and universities), establish sources of hardware for the AMSAT programme and pave the way for future amateur spacecraft, possibly operating at new frequencies. That's an ambitious list of objectives.

The project is supported by British industry and research organisations, AMSAT, RSGB (Radio Society of Great Britain) and the University of Surrey, where the spacecraft is being built. A great deal of the design work is complete and systems testing is under way.

# On Board

The Propagation Studies Experiment will carry beacons transmitting from 7 MHz up to over 10 GHz, particle radiation counters and a magnetometer. The Education Experiments comprise an Earth-pointing slowscan TV camera and a synthesised voice telemetry system. The payload will also include two Future

ETI DECEMBER 1980

Fig.1 System diagram of the UK amateur scientific spacecraft — UOSAT.

Systems Experiments — a two axis, Earth-pointing, gravity gradient spacecraft stabilisation system and an on-board microcomputer to investigate image processing, telemetry/command management and data store/dissemination.

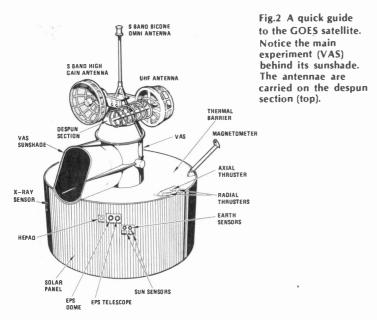
Even when the Space Shuttle is operational, a satellite launch will be an expensive operation in terms of a project such as UOSAT. Fortunately, NASA have agreed to launch UOSAT free of charge as a piggy-back 'passenger' with the Solar Mesosphere Explorer (SME). SME is due to be placed in a circular polar orbit in September 1981 by a Delta 2301 launcher. UOSAT will be placed in a 530 km Sun-synchronous orbit.

Although Astrologue is naturally largely devoted to the multi-million dollar/pound/rouble headline-grabbing space shots it makes a pleasant change to hear of projects like UOSAT. If your university or business is managing or contributing to a space programme in any way, I'd like to hear about it.

### One Small Launch . . .

GOES-D, the latest American weather satellite, is now safely in a slightly elliptical orbit about 40,000 km above the equator following a successful launch from Cape Canaveral on September 9th. Over the next few weeks GOES-D's engines will be used to circularise the orbit at 35,600 km. During its planned lifetime of seven years, Geostationary Operational Environmental Satellite D will, like its predecessors, gather and transmit information on weather conditions over Canada, the United States and South America and a large area of the Atlantic.

Although GOES-D is concerned with American weather, the GOES satellites are part of a worldwide system — the World Weather Watch (WWW) project. Europe has contributed its Meteosat series to WWW, which, as the name suggests, maintains a global weather monitoring service.



# ... But A VAS Difference

The Hughes Aircraft Company are building three of the spacecraft (GOES-D, E and F), the main instrument of which is a visible and infra-red spin-scan radiometer (VISS) atmospheric sounder. The whole instrument is called a VAS for short (thank goodness). The VAS will look down on the atmosphere and gather information on temperature and moisture at different altitudes.

It doesn't sound very exciting, but in fact the onset of very severe weather conditions is characterised by the

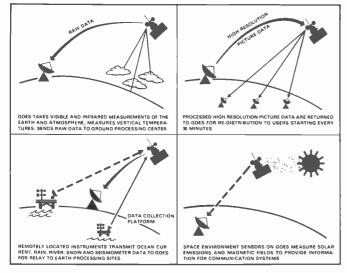


Fig.3 On the GOES data trail, complete with American spelling.



GOES-D has now been redesignated GOES-4. It's the first satellite to be put in orbit as a joint operational and research mission of the National Oceanic and Atmosphere Administration (NOAA) and NASA. This is the first picture to be received from GOES-4, transmitted on September 24th. South America is clearly visible on the right. The remnants of Hurricane Hermine are still swirling over Southern Mexico and Honduras. Storms which begin far out into the Pacific Ocean (two can be seen here) can be tracked, giving ample time to warn major population centres.

development of higher and higher cloud tops. Up to now the instruments used could not look down through the highest clouds and watch cloud building at lower altitudes.

# **On The Data Trail**

The information collected by VAS is processed and transmitted to the Wallops Island (Virginia) receiving station, where it is further processed and sent back up to the satellite for relay to US users.

The satellite also carries instruments to detect solar protons and electrons, alpha particles, X-rays and magnetic fields — information useful in telecommunications and power distribution.

# The Hardware

GOES-D weighs in at a shade under 400 kg (orbital weight). It's basically a cylinder covered with solar cells and surmounted by antennae (overall height 12 ft, by 7 ft in diameter). The main body spins at 100 RPM, but the antennae are held stationary with respect to Earth.

The spinning motion is used to photograph the Earth. A frame is exposed each time the craft spins round. After each spin, a scanning mirror in the camera turns slightly, so that the camera gradually scans from pole to pole. It takes around 1800 steps to produce a full image of the Earth in 18 minutes.

During the recent eruption at Mt St Helen's a GOES satellite tracked the cloud of volcanic ash across the US.

	Birmingham B19 1BR		CLUSIVE PRICE	- 1400			
ALL PRICES IN PENCE EACH UN	21-233-240	0 <b>2</b> 4 HR F	HONE ANSWEI	RING SERVICE			
C+MOS         (BJFFERED)           HEF4001         22         HEF404           HEF4001         22         HEF404           HEF402         21         HEF404           HEF4001         22         HEF404           HEF4002         112         HEF404           HEF4003         121         HEF404           HEF4011         22         HEF403           HEF4013         22         HEF4031           HEF4013         22         HEF4031           HEF4013         57         HEF4037           HEF4016         100         HEF4047           HEF4017         100         HEF4047           HEF4018         100         HEF4047           HEF4029         112         HEF4047           HEF4020         112         HEF4047           HEF4021         100         HEF4047           HEF4022         101         HEF4047           HEF4023         112         HEF4047           HEF4024         79         HEF4047           HEF4025         21         HEF4047           HEF4026         112         HEF4047           HEF4027         113         HEF4047	105         HEF4512         138           133         HEF4517         478           134         HEF4517         478           137         HEF4517         478           137         HEF4517         478           137         HEF4517         478           137         HEF4517         478           138         HEF4520         119           97         HEF4521         123           90         HEF4528         124           127         HEF4531         138           128         HEF4543         138           121         HEF45476         138           122         HEF4310         149           139         HEF40106         78           130         HEF40106         149           130         HEF40106         149           149         HEF40106         149           149         HEF40106         149           149         LM30BDAK1119         149           131         HEF40106         149           149         LM37812CU         78           140         HA1812CU         78           141312CU         78	LINEAR CA3046 84 CA3096 77 CA3096 97 CA3096 77 64 CA3096 79 64 CA3096 79 64 CA3096 79 64 CA3096 79 104 CA3096 20 104 CA3096 20 104 CA3096 20 104 CA309 106 104 CA309 106 CA309 106 104 CA309 106 CA309 106 CA3	SEMICONDUCT IN914 5 IN4001 5 IN4002 5 IN4002 5 IN4002 7 IN4148 4 IN5402 15 ZN2368 21 ZN2368 21 ZN2368 21 ZN2368 21 ZN2368 13 ZN1053 19 ZN1053 19 ZN1052 29 ZN1054 59 ZN1056 20 ZN1056 20 ZN1056 20 ZN1056 18 ZN1056 18 EC109 14 EC108 14 EC109 14 EC108 19 EC148 10 EC148 10 EC148 10 EC148 10 EC148 10 EC148 10 EC156 10 EC17 17	ORS 8C1821 12 8C184 12 8C194 12 8C2174 12 8C2174 12 8C2174 12 8C2174 13 8C244 11 8C244 11 8C244 13 8C547 13 8C548 11 8C548 11 8C548 11 8C548 15 8C57 15 8C57 13 8C538 15 8C57 13 8C538 15 8C57 13 8C538 15 8C57 13 8C538 15 8C537 15 8			
CAPACITORS           Electrolytic Axial         Order Code           -0% to 450% Tol.         Cap 018 + µF           9         25         9           1.0         9         9           2.2         9         9           3.3         9         4,7           6.8         9         10           15         8         9           47         8         11           33         8         9           47         8         11           100         9         10           100         9         13           100         9         13           100         9         13           100         9         13           100         9         10           100         9         13           100         9         10           100         13         20         30           100         13         20         39           47         10         30         30         40           120         13         20         39         45	Polyester Redial Leads           Disped Type, C280/352 Style           Moulded Type, 10.2mm Pitch           μ#           .001           7           .0015           7           .0026           7           .003           6           .0046           .003           6           .003           6           .0068           6           .012           .023           .0668           .047           6           .047           6           .058           .058           .047           6           .058           .058           .058           .058           .1L. Sockets	2 9 11 3 11 7 14	Electrolytic Radial           -10% to +90% Tot.           μF         V         10         16           .68         1.5         2.2         3           4.7         6.8         10         7           15         7         2.2         7         8           3.3         8         9         9         9         150         9	Leeds Order Code Cee 034 + uF 25 26 40 50 63 7 7 7 8 8 9 8 9 8 9 11 11 11			
680         21         30         39         54           1000         26         30         59         1500         36         39         2200         42         1         1         1         1         1         1         1         1         1         1         1         1         1         1         1         1         1         1         1         1         1         1         1         1         1         1         1         1         1         1         1         1         1         1         1         1         1         1         1         1         1         1         1         1         1         1         1         1         1         1         1         1         1         1         1         1         1         1         1         1         1         1         1         1         1         1         1         1         1         1         1         1         1         1         1         1         1         1         1         1         1         1         1         1         1         1         1         1         1         1         1	8 Pin Low Profile Socket Tin 14 Pin Low Profile Socket Tin 16 Pin Low Profile Socket Tin	ts Slow Drying 89					
Carbon Film, Fixed 0.29W, E24 Values IRO-10M, 5% T 00/100 MW 0.5W, E12 Values IRO-4M7, 10% T Metal Film, Fixed 0.5W, E34 Values, SR1-IM, 2% Tol. 2.5W, E12 Values, 10R-27K, 5% To Metal Glaze, Fixed	0.25W, E24 Values, RO-10M, 5%, Tol.         2 esch. Rei RDX, 0         01W, E3 Values, 100R-14M, Lin. Horizontal Mount 8         Min Prest 1           0.05W, E12 Values, IRO-4M7, 10%, Tol.         3 esch. Rei RDX, Values, 100R-4M7, Lin. Vertical Mount 10         Steleton Prest 3, Standard         Steleton Prest 3, Standard           0.5W, E12 Values, IRO-4M7, 10%, Tol.         3 esch. Rei RDX, Values, 100R-4M7, Lin. Vertical Mount 11         Std. Prest 1, Values, 100R-4M7, Lin. Vertical Mount 11         Std. Prest 1, Values, 100R-4M7, Lin. Horizontal Mount 11         Std. Prest 1, Values, 100R-4M7, Lin. Horizontal Mount 11         Std. Prest 1, Values, 100R-4M7, Lin. Horizontal Mount 11         Std. Prest 1, Values, 100R-4M7, Lin. Horizontal Mount 11         Std. Prest 1, Values, 100R-4M7, Lin. Horizontal Mount 11         Std. Prest 1, Values, 100R-4M7, Lin. Horizontal Mount 11         Std. Prest 1, Values, 100R-4M7, Lin. Horizontal Mount 11         Std. Prest 1, Values, 100R-4M7, Lin. Horizontal Mount 11         Std. Prest 1, Value, 100R-4M7, Lin. Horizontal Mount 11         Std. Prest 1, Value, 100R-4M7, Lin. Horizontal Mount 11         Std. Prest 1, Value, 100R-4M7, Lin. Horizontal Mount 11         Std. Prest 1, Value, 100R-4M7, Lin. Horizontal Mount 11         Std. Prest 1, Value, 100R-4M7, Lin. Horizontal Mount 11         Std. Prest 1, Value, 100R-4M7, Lin. Horizontal Mount 11         Std. Prest 1, Value, 100R-4M7, Lin. Horizontal Mount 11         Std. Prest 1, Value, 100R-4M7, Lin. Horizontal Mount 11         Std. Prest 1, Value, 100R-4M7, Lin. Horizontal Mount 11         Std. Prest 1, Value, 100R-4M7, Lin. Horizontal Mount 11         Std. Prest 1, Value, 100R-4M7, Lin. Horizontal Mount 11						
MAINS TRANSFORMERS         Order Code           Scondaries may be connected in series or persitie to give wide voltage range         Plastic Boxes – Boss Industrial Mouldings           Primaries 0.20, 240V         BVA – Clamp Type Construction         235 sech           Approx 15% Regulation F C 54, H36, W35         Cale Bit 10 give wide voltage range         Order Code           0.4 5V, 0.45 V         Sy Secondaries         Trans 6VA           0.4 5V, 0.45 V         Sy Secondaries         Trans 6VA           0.5V, 0.15V         0.12V, 0.12V         Cale Bit M2000 GR           0.12V, 0.12V         0.12V, 0.12V         Order Code           20VA - Clamp Type Construction         360 each         L15 W8 D29         12         Cale Bit M2000 GR           20VA - Clamp Type Construction         360 each         L111 W8 D33         200         Cale Bit M4000 GR           20VA - Clamp Type Construction         360 each         L111 W8 D33         200         Cale Bit M4000 GR           0.17V, 0.12V         0.115V, 0.15V         0.112V, 0.12V         Order Code         Diecest Boxee         Diecest Boxee           0.115V, 0.15V         0.117V D42         120         Cale BitM4000 GR         Cale BitM4000 GR           0.116V, 0.12V         0.118V M80 D31         124         Cale BitM4000 GR           0.117							
Variowine Kr. (1 Gen, 2write, 25comb)       454 /Kr. (1 2002) 1340       SP       Minitature Push – C.S. K.         Variowine China (28)       109 /Peck       2002) 1340       SP       Push To Make, Momentary 52       52       SW 8533         GMT ELECTRONICS PROJECTS       KIT       BUILT UP         FREE-STANDING COMPLETE TELETEXT UNIT – FULL SPEC       £199–90       £275–00         TELETEXT DECODER BOARD + REMOTE HAND CONTROL       £135–90       £160–00         TELETEXT COMPATIBLE TUNER AND P.S.U.       £ 46–90       £ 57–00         TELETEXT COMPATIBLE PAL ENCODER + MODULATOR       £ 22–90       £ 35–00         F.E.T.OUTPUT 100W MONO POWER AMPLIFIER MODULE       £ 27–50       £ 35–00         X-BAND DOPPLER RADAR ALARM MODULE – MARK II       £ 35–90       £ 44–00         ONE AMP P.S.U. MODULE (SPECIFY 5 OR 12 VOLTS)       £ 7–50       £ 10–00         SIMULATED INERTIA MODEL TRAIN CONTROLLER       £ 22–50       £ 35–00         SIMULATED INERTIA SLOT RACER CONTROLLER       £ 27–50       £ 40–00         ONE AMP P.S.U. MODULE (SPECIFY 5 OR 12 VOLTS)       £ 7–50       £ 10–00         SIMULATED INERTIA SLOT RACER CONTROLLER       £ 27–50       £ 40–00         MODEL TRAIN STEAM SOUND SIMULATOR MODULE       £ N/A       £ 5–00							



We use advanced winding technology to make our toroidal transformers. They have only half the weight and height of their laminated equivalents and are appreciably more efficient. Our toroidals cost virtually the same as the older types which they are rapidly replacing. Induced hum is reduced by a factor of ten. Supplied with rigid mounting kit with centre bolt, steel and neoprene washers.

<b>30va</b> 70mm dia. × 30mm Weight 0.45 Kg (+£1.00 p.j	<b>£4.71</b> 5. + 0.86 VAT)	160va Weight 1.8Kg (+£1.40p.p. + £1.54 VAT)
	S CURRENT 2.50 1.66 1.25 1.00 0.83 0.68 0.60 0.50	TTPE         SECONDARY RMS VOLTS         SECONDARY RMS CURRENT           5X012         5 + 12         6 - 66           5X013         15 + 16         5 - 33           5X014         18 + 18         4 - 44           5X015         22 + 22         3 - 63           5X016         25 + 25         3 - 20           5X017         30 + 30         2 - 66           5X028         110         1 - 45           5X029         220         0.7.72
2X010 6+6	<b>£5.19</b> 5. + 0.94 VAT) 4.16 2.77	5X030 240 0.66
2X011 9+9 2X012 12+12 2X013 15+15 2X014 18+18 2X015 22+22 2X016 25+25 2X017 30+30 2X028 110 2X029 220 2X030 240		$\begin{array}{c ccccccccccccccccccccccccccccccccccc$
80va Weight 1 Kg (+£1.20 p.p	+£1.04 VAT)	<b>300vi</b> Weight 2.6 Kg <b>£12.27</b>
3X010         6+6           3X011         9+9           3X012         12+12           3X013         15+15           3X014         18+18           3X015         22+22           3X016         25+25           3X017         30+30           3X028         110           3X030         240	6.64 4 44 3.33 2 66 2.22 1.81 1.60 1.33 0.72 0.36 0.33	TX016         25 + 25         6 00           7X017         30 + 30         5 00           7X018         35 + 35         4 28           7X026         40 + 40         3.75           7X025         45 + 45         3.33           7X028         110         2.72           7X029         220         1.36           7X030         240         1.25
120vi 90mm dia. × 40mm		500va Weight 4 Kg (£1.70 p.p. + £2.71 VAT)
$\begin{array}{cccccccccccccccccccccccccccccccccccc$	6.66 5.00 4.00 3.33 2.72 2.40 2.00 1.09 0.54	8X017         30 + 30         8.33           6X018         35 + 35         7.14           6X026         40 + 40         6.25           6X025         45 + 45         5.55           6X023         50 + 50         5.00           6X028         110         4.54           6X029         220         2.27           8X030         240         2.08           • I.L.P. TOROIDAL TRANSFORMERS         ARE GUARANTEED FOR 5 YEARS

#### **CHOICE OF 3 PRIMARY INPUTS**

I.L.P. Toroidal Transformers are available in choice of 110V, 220V, 240V, coded as follows: (Secondaries can be connected in series or parallel)

For 110V Primary insert 0 in place of "X" in type number For 220V Primary (Europe) insert 1 in place of "X" in type number. For 240V Primary (U.K.) insert 2 in place of "X" in type number.

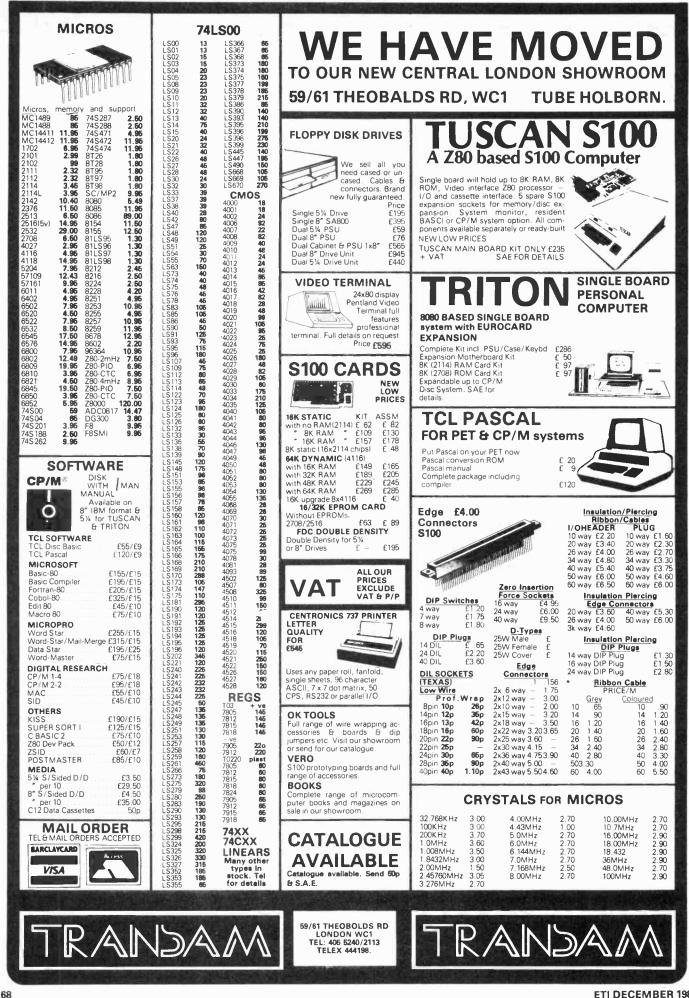
- Example 120VA 240V 15+15V. 4A = 42013.

# \* CUSTOMER DESIGN ENQUIRIES INVITED QUANTITY PRICE LIST AVAILABLE.

FREEPOST facility. (U.K. only).

Simply address envelope to FREEPOST to address below. NO STAMP REQUIRED.





# **THE BIG BANG THEORY**

Over billions of years gas clouds condensed into stars and planets. The primeval soup bubbled. Self-replicating organisms writhed. Fish struggled onto the land and took their first breath of air (dramatic stuff). The result of it all — A.S. Lipson. Here, he discusses how it all began.

ne of the many questions that has intrigued man since he first learned to speak is that of the origin of the universe. How did it all begin? Where did our world come from and what caused its existence? Scientists, being only human, (or so we are told) have not been immune to this type of curiosity — even Isaac Newton hypothesized about the origins of the stars. However, it is only fairly recently (during the second half of this century) that any research on this topic has been viewed as 'respectable', or fit material for a serious investigation. During this time, two main opposing theories as to the origin of the universe have developed; the Steady-state theory and the Big Bang theory. It is the latter which tends to be generally accepted these days, as we shall see later. But first we'll need to look at some of the background information.....

# The Red Shift Mystery...

It was found during the 19th century that when light from the Sun was passed through a narrow slit and then split into a spectrum by a prism, the spectrum showed hundreds of tiny dark lines across it. The reason for this was not known until the advent of quantum mechanics this century, but it was noted that the lines always occurred in the same positions in the spectrum, corresponding to set frequencies or wavelengths of the light. In 1868, it was found by Sir William Huggins that not only were all the same lines found in the spectra of stars, but in some stars, the lines were shifted very slightly from their positions in the solar spectrum. Sometimes the shift was towards shorter wavelengths; the blue end of the spectrum, and sometimes to longer wavelengths; the red end of the spectrum. With a disappointing lack of originality these two changes became known as the blue shift and the red shift, respectively. In order to explain the shifts, Huggins used an analogy with sound. When you are standing still, and are suddenly passed by a fast moving car (of course Huggins, working in 1868, did not explain it in terms of cars, but anyway. which is emitting some sound, you may have noticed that as the car passes you the pitch of the sound drops. (Producing the eeeee-owwww sound beloved of motor sport enthusiasts.)

This change in pitch, or frequency of the sound waves is caused by the relative velocity between the car and yourself. It follows that light, which is also a wave, is affected in the same way by relative motion between the object emitting it and the object receiving it. In fact, the light from a star moving away from us at great speed is shifted slightly to the red end of the spectrum, and a star moving towards us has its light shifted very slightly to the blue end of the spectrum. This explains the red and blue shifts. Now, it so happens that the wavelength of the dark lines in a spectrum is one of those quantities which physicists find relatively easy to measure with extreme accuracy. By doing this, and comparing the wavelengths of dark lines in the spectra of stars to the wavelengths of the same lines in the spectrum of the Sun, it is possible to calculate fairly precisely just how fast a star is moving towards or away from the Earth.

# In The Beginning . . .

Things really began to get interesting, though, when astronomers looked at the shifts in the spectra of other galaxies. They discovered that the distant galaxies appear to be moving away from our own galaxy — the Milky Way. There are one or two exceptions; for instance, the Andromeda Nebula, the closest large galaxy to our own, appears to be moving towards us at about 300 kilometres per second. In general, however, the other galaxies seem to be moving away. In fact it appears that almost every galaxy we can see is rushing away from every other galaxy. This can be simply expressed by saying that 'the universe is expanding'. As a general rule, distant galaxies show a distinct red shift in their spectra and the further away the galaxy, the greater the red shift tends to be, indicating that the further away a galaxy is, the faster it is likely to be travelling away from us.

It began to look as though a long time in the past, all the galaxies were squashed up together and then a massive explosion sent them flying apart. This is the bare bones of what became known as the Big Bang theory and various calculations have shown that if this is indeed what happened, then the 'beginning' — the creation of the universe — took place about 10-20 billion years ago.

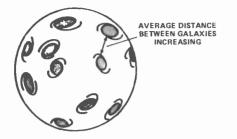


Fig.1 If you visualise our three-dimensional universe as being on the twodimensional surface of an expanding balloon, you can see that, although the galaxies are getting further away from each other, the centre of expansion is not on the surface.

### **Before Genesis**

Some cosmologists, however, were somewhat unhappy with this explanation of the expansion of the universe. It involves a 'beginning' and therefore raises the awkward question of what was 'before'. In fact, it was reasoned, it would be much more satisfying philosophically if a theory could be found which did not involve a 'beginning' for the universe, (this idea, that a theory ought to be philosophically satisfying, is not quite as silly as might be thought. Time and again in physics, the theory which feels best has been the correct one). In the late forties Hoyle, Bondi and Gold proposed the Steady-state theory. This takes care of the expansion of the universe in a most ingenious manner; although the various galaxies are receding from each other all the time, new matter is continuously being created to 'fill up the gaps'. As more matter is created, it collapses by gravitational attraction to form new galaxies. Thus there is no need in this theory for there ever to have been a beginning — the universe is as it is simply because it has always been the same. According to the Steady-state theory, there never was a beginning to the universe, and presumably there will never be an end - it will just keep expanding, old galaxies dying, new ones forming. This theory does have a certain 'neatness' about it that is rather satisfying.

As a first impression it might seem that it would be impossible to tell which of the two main theories — Big Bang or Steady-state — is correct. The only real difference to the universe now would be that, if the Steady-state theory is correct, the rate of expansion would be constant, whereas if the Big Bang theory is correct, the expansion would be slowing down somewhat, as gravitational attraction attempts to pull the galaxies back together again. This slowing-down, however, is far too slight for us to be able to measure. So how can we decide which theory is correct?

Well, for a start, there are one or two things which can only be explained in terms of the Big Bang theory. One of these is the abundance of the element helium in the universe there is far too much of the stuff around for it to be explained in terms of the Steady-state theory (exactly why doesn't really concern us here). Another is the 'three degree Kelvin microwave background' - which we will consider later. Finally, there is this; according to the Steady-state theory, the universe has always been much the same as it is now, whereas according to the Big Bang theory, it has only evolved to its present state slowly, and it was different in the past. If only we had some way of looking at the past of the universe, we could compare it with the present. If the two were largely similar, we could conclude that the Steady-state theory is roughly correct. If, however, there was a noticeable difference in, say, the structures of galaxies then and now, we might conclude that

the Big Bang theory is correct. But we can't look at the past. Or can we? When we look at the stars, we do not see them as they are, but as they were when they emitted the light we see. Light takes only about eight minutes to reach us from the Sun, but nearly four and a half years from even the closest star. When we look at the more distant galaxies, we see them as they were many millions of years ago. Evidence is not 100% conclusive (it rarely is in cosmology) but weighing the facts one against the other, it seems it is the concept of the 'Big Bang' that is correct.

# The Microwave Background

Now it is time, then, to elaborate a little on the Big Bang theory. A common misconception is that this theory states that about 15 billion years ago, a massive explosion occurred at one point in space, throwing out matter which eventually condensed into stars, galaxies, planets and (finally) us. In fact, this is not correct. The explosion is not imagined to have occurred at one particular point in space. It took place at every point in space, occupying the entire universe. It makes no sense, then, to ask "Where was the explosion?" The best way of understanding this is to imagine our universe as being on the two-dimensional surface of a balloon, which is being inflated. It makes no sense to ask where on the surface of the balloon is the centre of expansion; every point is just as much the centre as any other.

We will now see what it is thought the precise beginning of the universe was like. Nobody actually knows what the universe was like during the first few fractions of a second; our knowledge only starts after this. After the first tenth of a second or so, the vast and intense quantities of energy that had just sprung into existence with the universe were making the temperature of the universe an incredible 30 billion degrees on the Kelvin scale (at temperatures as high as this, the Kelvin and Centigrade scales are virtually identical). Apart from the pure energy in the form of photons, a lot of electrons and positrons were in existence, together with equally large numbers of particles called neutrinos. In addition, there was a slight contamination of heavier particles, like protons and neutrons. After a second or so, the temperature had dropped to only ten billion degrees or so and this was still far too hot for protons and neutrons to form atomic nuclei. This process didn't begin until three or four minutes after the beginning,

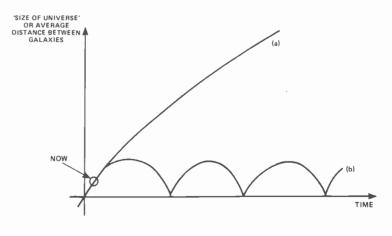


Fig.2 Will the universe keep expanding (a) or will the gravitational attraction be strong enough to make it collapse again, only to start another expansion (b)?

when the temperature had dropped to a mere (....a mere...!!!...) 900 million degrees. Even though nuclei had been able to form, there was still far too much energy for electrons to be able to join up with the nuclei to form stable atoms. It took nearly three quarters of a million years for that to occur and by that time, most of the original electrons and positrons had vanished. (When an electron meets a positron, the two disappear, giving off energy. This is what is thought to have happened, leaving just a few particles behind.) Gradually, gravity clumped the atoms together, and then clumped the clumps, to form stars and galaxies. Eventually, life developed: but that happened much later.

# **Cold Radiators**

So how can we test this theory? Well, if it is correct, there should still be some radiation hanging around from this beginning. The appropriate calculations have been performed, and it turns out that the radiation ought to be roughly equivalent to that emitted by a perfect radiator at a temperature of about three degrees Kelvin (minus 270° Centigrade). This doesn't seem to be a lot, (things *that* cold don't radiate much heat) but despite this it is measurable. In the mid-sixties, Penzias and Wilson measured this 'three degrees Kelvin radiation background', more or less by accident. At first they blamed poor readings on their equipment and on a pair of pigeons which had nested inside the horn-shaped antenna they were using!

That's it then. It looks very much as though the Big Bang theory is in fact the correct explanation of the origin of the universe. There are still unanswered questions, however.

# What's on Next?

We've seen an explanation of how the universe began, but how will it end? Will it just keep expanding, getting larger and larger and cooler and cooler, or will gravitational attraction pull the galaxies back together again, the expansion of the universe slowing and eventually stopping, then 'going into reverse'? This depends on exactly how much matter there is in the universe. If there is enough, then the gravitational pull will be strong enough to make the universe collapse back in again. If not, then the expansion will continue. In the former case, the universe is said to be 'closed', and in the latter case, 'open'. Either way, the human race will certainly be long extinct before it happens. So we may never know which is the case. Some evidence seems to indicate that the universe is closed; some that it is open. Until fairly recently, it seemed that the universe was probably closed. However, it is now thought possible that the sub-atomic particles known as neutrinos might have mass, contrary to what has been thought for many years. There are so many neutrinos in the universe that, if this is the case, it might be enough to make the difference between an open and a closed universe.

We will finish with one more fascinating possibility. It has been suggested that, if the universe does collapse back on itself, it would first return to its original state of intense heat, and then possibly explode outwards again, beginning the whole thing all over again. We can imagine the universe forever exploding outwards, contracting again, exploding, contracting.... Perhaps the universe we live in is formed from the remnants of the cycle before.... Sadly we shall never know....



World famous for quality, reliability and value for money. 20,000,000 customers can't be wrong!

30 511 10:0850

AA82 Digital

Display

Now Casio, the new technological leaders, take a giant step forward in time with

# THE ULTIMATE WATCHES

#### You have to hand it to Casio for the best of both worlds! LCD ANALOGUE/DIGITAL ALARM CHRONOGRAPHS

# with around 40 functions

- LCD Analogue. Independent display of hours and minutes with synchronous digital econds can be used as a dual time
- seconds, can be used as a dual time. Digital. Independent display of hours, minutes, synchronous seconds, day and date. Auto calendar, Four year calendar is set for 28 days in February. Professional Stopwatch. Measures net, lap and 1st and 2nd place times in units 1/100 second to 12 hours. A signal confirms start/stop operation and sounds at 10 minute intervals
- intervals. Daily remainder alarm. Sounds at the pre-set time with a carousel type display for 30 seconds. "Alarm on" symbol. Countdown Alarm. Measures normal and net times from 1 minute to 60 minutes. 30 seconds alarm with amazing "Star Burst" display. 10 minute signal. Start/stop signal. Time Signal. Every half-hour on the half-hour. Every hour on the hour. Two tones.
- Tone control. Tone pick can be varied in 10 steps.
   Lithium battery. Approx. 18 months life using alarm for 90 seconds and nightlight for 3 seconds daily. ± 15 secs/ month accuracy. "Merry-go-round" demonstration display. Water resistant case. 8.65mm thick. Mineral glass. Matching stainless steel bracelet.

AAR1 chrome case is / s bracelet (£34,95) AA82 stainless steel case and bracelet AA81G cold plated front, s/s back

£29.95 £39.95 £49.95

#### Tune in to Casio, 12 melodies will alarm you - the price won't! **12 MELODY ALARM CHRONOGRAPHS** with countdown alarm and four date memories.

Sũ

AA81 Analogue

Display

5-20

10:5850

W100

£19.95

- ē
- .
- •
- .
- Time display. Hours, minutes, seconds, am-pm, 12 or 24 hour format. Calendar. Day, date and month auto 4 years calendar. Daily Alarm. 7 melodies, one for each day of the week, including "American Patrol." Hourty time signal. With "Big Ben" type tune. When date memories are set, the chosen melody is played instead of the time signal. Easily switched on or off. Date memory. Select "Trinklied" or "Wedding March" to to be played instead of hourly chimes on the set day. Press the caldendar button for additional renditions. Birthday memory. "Happy Birthday" is played instead of hourly chimes, or when the calendar button is pushed. The message "Happy" is also displayed. Christmas Memory. On December 25th "Jingle Bells" is played instead of the hourly chimes, or when the calendar button is selected. Countdown alarm. From 1 second to 1 hour. At zero a chime sounds for 10 seconds and the count ontinues positively for 1 hour. •
- the count continues positively for 1 hour. Stopwatch, Net, lap and 1st & 2nd place times from 1/10 second to 1 hour. A signal • confirms start / stop operation A signal sounds at 1 minute intervals. Picturesque moving display of notes played. One touch melody demonstration. Built-in speaker. Back-light. 2 year battery. Mineral glass, Water resistant case. M-12 Resin case and strap. s/s trim. M-1200 All s/s 9.0mm thick case.

#### **AROUND 40 FUNCTIONS**

a 222

\$-30

5853 10

W150C

£25.95

**100 METRE** 

WATER

RESISTANT



#### **NEPTUNE WOULD GIVE HIS LEFT ARM FOR ONE!**

#### Get in the swim with Casio - 300 feet down! **100 METRE WATER-RESISTANT ALARM CHRONOS** with countdown alarm timer

- Control of the second secon •
- •
- 10 minute signals
- 10 minute signal. Sounds every half hour on the half hour, and every hour on the hour. (Two tones.) The time signal, with symbol can be swithed on or off.
  Lithium battery. Approx. 5 years life, using alarm for 100 secs and nightlight for 3 seconds per day, ± 15 sconds per month accuracy. Mineral glass.
  100 METRE WATER RESISTANT CASES. W-100, Resin case 9.65 thick, resin strap.
- W-150C. S/s case, resin strap. W-150B All stainless steel.

#### See also A250 on opposite page

Send 25p for our illustrated catalogue

Price includes VAT and P&P. Send Dept. ETI, FREEPOST, 164-167 East Road, Cambridge CB1 1DB. Tel: 0223 312866 your company order, cheque, P.O. or phone your ACCESS or BARCLAY-CARD number to:

0:0998

W150B

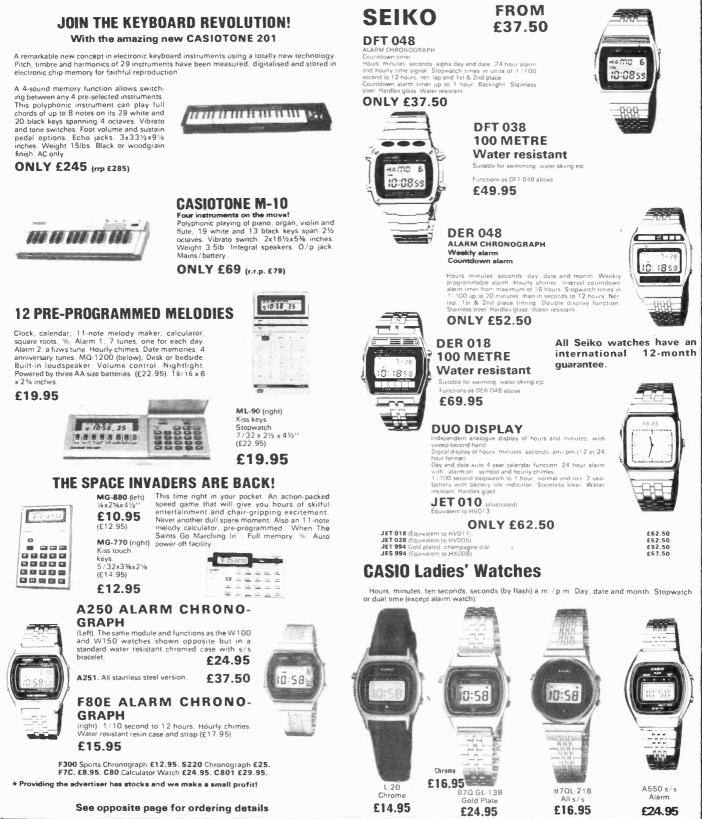
£32.50

# **GUARANTEED LOWEST PRICES – GUARANTEED QUALITY**

We promise to BEAT any lower advertised price by an extra 21/2% — Just send details and your remittance for the lower

amount\*


Casio and Seiko watches are **water resistant** and won't drown in the rain. They do not eat expensive batteries. The **quality cases** won't wear your cuffs away, nor will plating wear off in a few months. Unlike the usual plastic type, the **mineral glass** face will not easily scratch or mar. The **high quality modules** have a failure rate of around 1% or less — not 25% or more. They are **guaranteed** accurate and functions do not interact. Spares and servicing are available **after** the guarantee expires, from UK service departments.



# BENCH AMPLIFIER

Yet another useful piece of test gear from ETI.

This time it's an inexpensive but good quality bench amplifier for use with an external speaker. Design by Ray Marston. Development by Steve Ramsahadeo.



Bench amplifiers are fairly simple pieces of workshop test gear which are useful for testing the functional performances of tuners, signal sources and speaker assemblies, etc. They also act as useful standby power amplifiers when not being used in the 'test gear' mode.

Our bench amplifier has been designed with low cost and good functional performance in mind. The unit has a highimpedance (10 M) input stage which is accessed via a pair of panel-mounted terminal sockets. The unit is mains powered and can deliver approximately 4 W into an 8R0 speaker. The bench amplifier is designed to be used with external speakers, which are connected to the instrument via a second set of panel-mounted terminal sockets.

The amplifier works best when used with external 8R0 speakers, but can in fact be used with any speaker impedances in the 4R0 to 16R range. Fidelity is reasonably good, with distortion typically being less than 0.1% at 1 W at 1 kHz. The frequency response is virtually flat to 200 kHz.

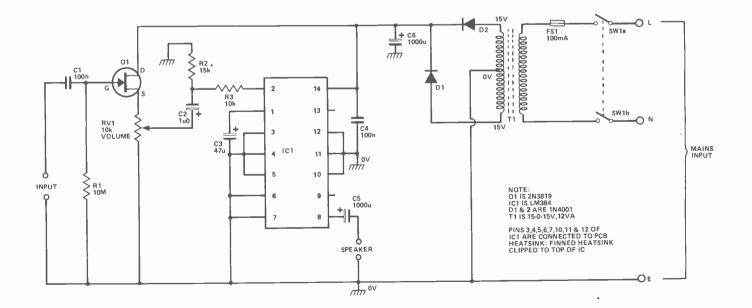



Fig. 1. Complete circuit diagram for the ETI Bench Amplifier.



This photograph shows everything fitted, wired up and ready to go. Volume and output sockets are on the front panel, input sockets are on the back. Note the heatsink on the IC.

# Construction

The circuit is very simple, so construction should present few problems. IC1 should be soldered directly to the PCB, without the use of a socket. This IC uses a modest area of PCB foil as a partial heat sink and has additional sinking provided by a finned clip-on heat sink (see Buylines). The PCB should be provided with ten Veropin terminals, to facilitate connections to T1, RV1 and the input and output terminals.

When PCB construction is complete, fit it into a suitable cabinet (we used a Verobox on our prototype) and make the inter-connections to T1, RV1 and the input and output terminals. On our prototype we omitted FS1 and SW1 from the actual unit, since these facilities are already provided by the fused mains plug and the switched power socket of our bench installation. We fitted volume control RV1 and the speaker terminals to the unit's front panel and fitted the input terminals to the rear. Note that holes should be drilled in the sides (or top) of the completed cabinet, to aid heat dissipation.

When construction is complete, fit a suitable speaker (ideally 8R0) in place, connect a suitable input signal and switch the unit on. Check that good quality reproduction is obtained (the unit will drive roughly 4 W into an 8R0 speaker) and that the volume can be varied via RV1. The unit is then complete.

## HOW IT WORKS.

There really is not a great deal we can say here, as the circuit is so simple. Q1 is a high-impedance FET (field effect transistor) and is used as a unity-gain buffer amplifier. Its output is fed to the input of IC1 via RV1, the volume control.

IC1 is a 5 W power amplifier (actually an up-rated version of the LM380 2 W IC), with an integral heat sink that is coupled to the three centre pins on either side of the IC package. The output of the power amplifier is passed to an external speaker via C5 and the whole shebang is mains powered via T1-D1-D2 and C6.

The output of the IC is (according to the manufacturers) short circuit proof and can work into any speakers with impedances in the 4R0 to 16R range. In practice, the circuit works best with 8R0 speakers. To ensure adequate power handling capability, our IC is soldered to a PCB heat sink and is also fitted with a finned clip-on heat sink.

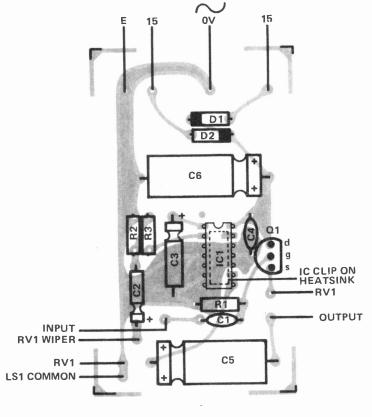


Fig. 2. Component overlay of the Bench Amp.

#### PARTS LIST

R1	10M
R2	15k
R3	10k
Potentiometer	
RV1	10k logarithmic
Capacitors	
C1, 4	100n polyester
C2	1u063 V axial electrolytic
C3	47u 25 V axial electrolytic
C5, 6	1000u 25 V axial electrolytic
Semiconductors	
Q1	2N3189
IC1	LM384
D1, 2	1N4001
Miscellaneous	

### BUYLINES

All components used in the ETI Bench Amplifier should be readily available from major stockists. The clip-on heat sink can be obtained from Watford Electronics.



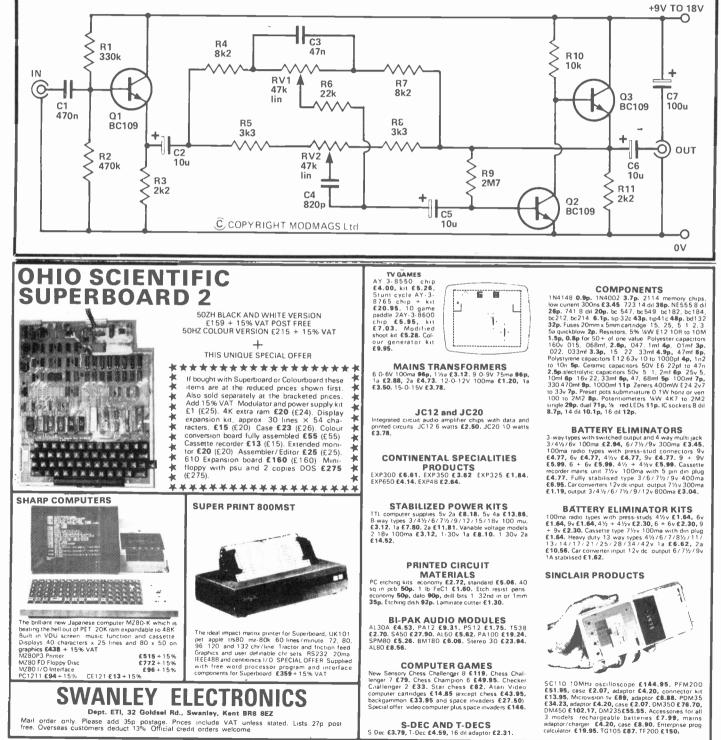
# **Active Tone Controls**


This tone control circuit is easy to incorporate in a stereo amplifier, disco unit, or whatever, as it has a high input impedance (over 100k), a nominal voltage gain of unity and a low output impedance. The usual bass and treble controls are included in the unit, with about 12 dB of boost and cut being available at 100 Hz and 10 kHz. The noise and distortion produced by the circuit are both extremely low due to the large amount of negative feedback used and the unit can handle output signal levels of several volts RMS without clipping.

Q1 is used in a straightforward emitter follower buffer stage that gives the unit a high input impedance. C2 couples the output of Q1 into the

tone control circuitry. This is an active circuit which provides frequencyselective negative feedback over an amplifier. The amplifier uses Q2 as a conventional common emitter stage direct-coupled to emitter follower output transistor Q3. The latter gives the unit a low output impedance.

The tone control networks are slightly simpler than the usual "Baxandall" configuration, but give a perfectly acceptable level of performance. RV1 controls the bass while RV2 is the treble control. Feedback is at a maximum with the sliders of the potentiometers to the right and at a minimum with the sliders set fully to the left. Of course, the gain of the circuit is inversely proportional to the level of feedback. Maximum feedback therefore corresponds to maximum cut and not to full boost. The current consumption of the circuit is a little under 1 mA per supply volt.





# DESIGNER'S NOTEBOOK

This month Ray Marston takes an in-depth look at the VCO section of that ubiquitous CMOS chip, the 4046B phase-locked loop.

The 4046B CMOS chip is probably one of the most versatile and least-used of all the ICs in the CMOS range. The device glories in (or suffers from) the descriptive title of 'micropower phase-locked loop' and there is a widespread misconception amongst many electronics amateurs and professionals that the device can only be used in PLL-type applications. In fact nothing could be further from the truth.

# **The Inside Story**

The 4046B actually contains a pair of phase- comparators, a zener diode and one VCO or voltage-controlled oscillator. All of these sections are independently accessible via the IC pinouts. The VCO section of the device is probably the most versatile and cost-effective voltage-controlled oscillator on the market. It produces a well-shaped symmetrical square wave output, has a top-end frequency limit in excess of 1 MHz, can be voltage-scanned through a 1,000,000:1 range (1 Hz to 1 MHz) when used with a single timing resistor or through any range from 1:1 to infinity (0 Hz to 1 MHz) when used with a pair of timing resistors.

If that were not enough, the voltage-controlled oscillator can also be independently gated on and off via an INHIBIT terminal, can be operated from any supply in the range 3-18 V and can, when used in conjunction with one of the 4046B's phase comparators, produce a two phase output. The linearity of the VCO is typically a healthy 1% or so.

# **Basic 4046B VCO Circuits**

Figure 1 shows the internal block diagram and the pinouts of the 4046B phase-locked loop IC. The device contains two types of phase comparator, a VCO and a zener diode. In practical PLL applications, the VCO and one or other of the comparators are interconnected to form a 'loop', which causes the VCO to lock the the mean frequency of an input signal connected to pin 14.

For our present purposes the most important element of the IC is the VCO, or voltage controlled oscillator. The operating frequency of the oscillator is governed by the value of a capacitor connected between pins 6 and 7 (minimum value 50 pF), by the value of a resistor wired between pin 11 and ground (minimum value 10k) and by the voltage applied to VCO-input pin 9 (any value up to the supply voltage in use).

Figure 2 shows the simplest possible way of using the VCO section. Here, the pin 9 'voltage control' input is tied permanently high and the circuit acts as a basic square wave oscillator, with its frequency variable over a 10:1 range by RV1. Note at this point that the VCO output (pin 4) is tied directly to the pin 3 phase comparator input. If pin 3 is allowed to float, the comparators tend to self-oscillate at about 20 MHz and superimpose an HF signal on the top part of the VCO output waveform.

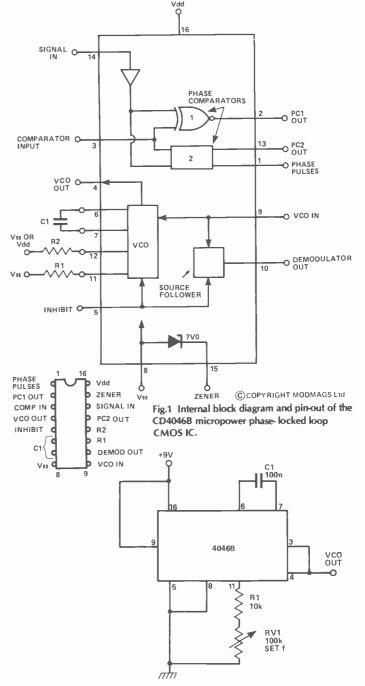
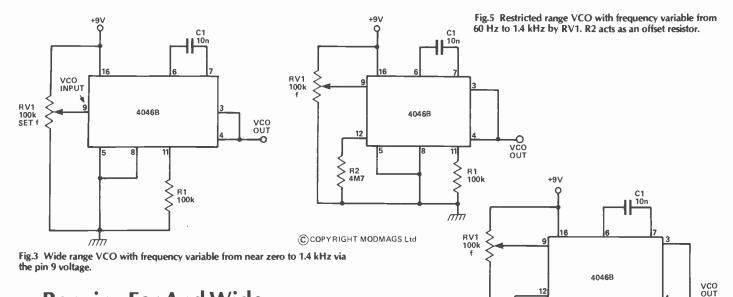


Fig.2 Simple variable-frequency (200 Hz to 2 kHz) square wave generator.



# **Ranging Far And Wide**

Figure 3 shows how to connect the 4046B as a genuine wide-range VCO. Here, R1-C1 determine the top (maximum) frequency that can be obtained and RV1 controls the actual frequency via the pin 9 voltage. The frequency falls to near-zero (a few cycles per minute) with pin 9 at 0 V. The effective control range of pin 9 varies from roughly 1 V below the supply value to 1 V above zero, ie RV1 has a 'dead' control area of several hundred millivolts at either end of its range.

Figure 4 shows how these 'dead' areas can be eliminated by wiring a silicon diode in series with each end of RV1. The circuit also shows how the minimum operating frequency can be reduced to absolute zero by wiring a high value resistor (R2) between pins 12 and 16. Note here that, when the frequency is reduced to zero, the VCO output randomly settles in either the logic 0 or logic 1 state.

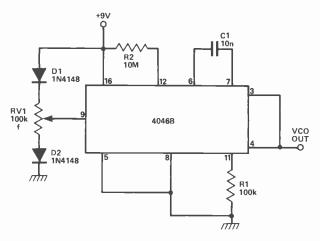


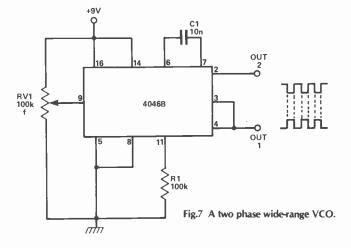
Fig.4 Wide range VCO with frequency variable down to absolute zero.

Figure 5 shows how the pin 12 resistor can alternatively be used to determine the minimum operating frequency of a restricted-range VCO. Here,  $f_{min}$  is determined by R2-C1 and  $f_{max}$  is determined by C1 and the parallel resistance of R1-R2.

Figure 6 shows an alternative version of the restricted-range VCO, in which  $f_{max}$  is controlled by R1-C1 and  $f_{min}$  is determined by C1 and the series combination of R1 and R2. Note that, by suitable choice of the R1 and R2 values, the restricted-range VCO can be made to span any range from 1:1 to near-infinity.

Fig.6 An alternative restricted range VCO, in which  $f_{mex}$  is controlled by R1-C1 and  $f_{min}$  by (R1 + R2)-C1.

R1 100k



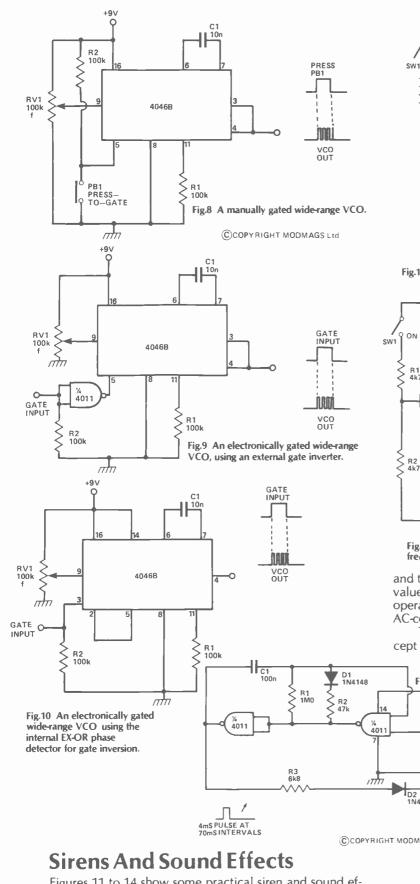
R2 4M7

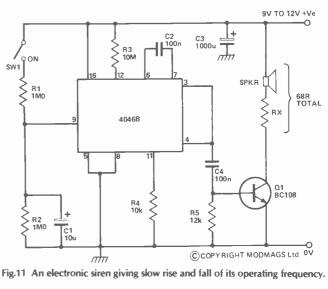
nh

# **Square Pear**

The VCO can be made to generate a pair of anti-phase square wave outputs by connecting its output to the phase-comparator input, taking the signal input (pin 14) high and taking the anti-phase output from pin 2. Figure 7 shows the connections. Note that this circuit makes use of the IC's built-in EX-OR gate (phase comparator 1).

The VCO section of the 4046B can be disabled by taking pin 5 of the package high (to logic level 1). This feature enables the VCO to be gated on and off by external signals. Figure 8 shows how the VCO can be manually gated via a push button connected directly to pin 5, while Fig.9 shows how the circuit can be gated electronically by an external gate inverter. Alternatively, if the two phase output facility is not required, the internal EX-OR phase detector can be used to provide gate inversion, as shown in Fig.10. Note in this latter case that pin 4 is not connected to pin 3.





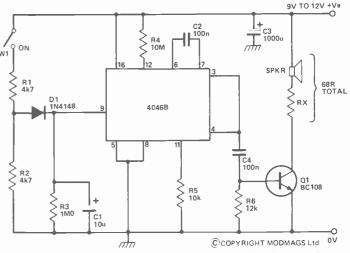
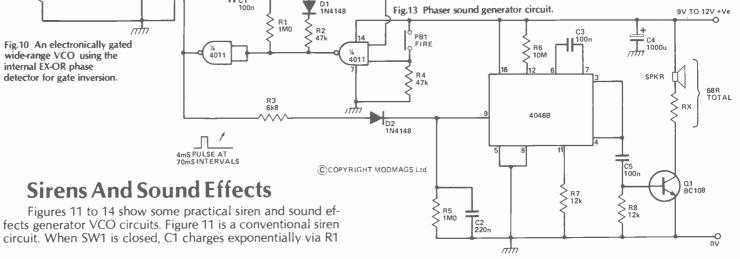


Fig.12 This quick-start siren gives a rapid rise and slow fall of its operating frequency.

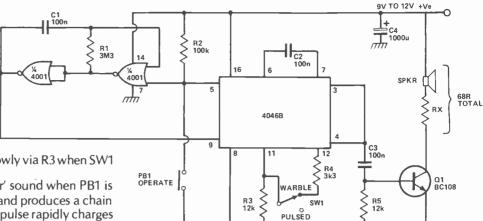
and the VCO frequency rises slowly from zero to a maximum value. When SW1 is opened, C1 discharges via R2 and the operating frequency slowly decays to zero. The VCO output is AC-coupled to the speaker via C4 and Q1.

The Fig.12 quick-start siren is similar to the above, except that C1 charges rapidly to half-supply volts via R1-R2 and



# FEATURE: Designer's Notebook

Fig.14 Combined pulsed tone/warble tone alarm generator. The high tone is determined by R3, the low tone by (R3 + R4).



nto 1

D1 when SW1 is closed and discharges slowly via R3 when SW1 is opened.

The Fig.13 circuit produces a 'phaser' sound when PB1 is closed. The 4011 astable is gated by PB1 and produces a chain of 4 mS pulses at intervals of 70 mS. Each pulse rapidly charges C2 via R3 and D2, to produce a high tone that then decays rapidly as C2 discharges via R5, only to be repeated again on the arrival of the next pulse.

The Figure 14 circuit generates either a pulsed tone or a warble tone signal (depending on the setting of SW1) when PB1 is closed. PB1 is used both to enable pin 5 of the 4046B and to

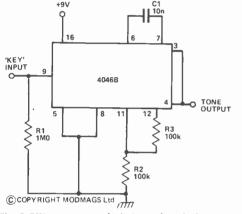


Fig.15 FSK generator - logic 0=1.2 kHz, logic 1=2.4 kHz.

gate on the 4001 astable, which then applies a rectangular (alternatively fully-high and fully-low) waveform to pin 9. In the pulsed mode the VCO generates zero frequency when pin 9 is low. In the warble mode it generates a tone that is 20% down on the high tone when pin 9 is low.

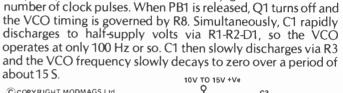
# **Miscellaneous VCO Circuits**

Figures 15 to 19 show a miscellany of 4046B VCO circuits. The Fig.15 circuit is that of a FSK generator which produces a 2.4 kHz tone when a logic 1 signal is applied to pin 9 and a 1.2 kHz tone when a logic 0 signal is applied. The high tone is controlled by R2 and the low tone by R2 and R3.

Figure 16 is a 220 kHz FM generator. The internal zener of the 4046B (pin 15) is used to provide a stable 7V0 supply to the x20 3140 inverting amplifier, which is quiescently biased at 3V5 by the R2-R3 potential divider. The pin 9 VCO signal is thus a mean 3V5 potential amplitude modulated by an amplified version of the AF input signal, which thus frequency-modulates the output of the VCO.

# **Running Down**

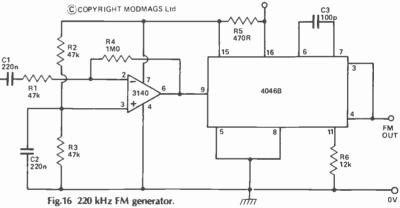
The Fig.17 circuit is that of a run-down clock generator of the type used in dice and roulette games. When PB1 is pressed, C1 charges to a high voltage via D2. Simultaneously, Q1 is biased on via D3-D4 and effectively connects R6 between pin 11 and ground. Under this condition, the VCO operates a high



frequency (tens of kHz) and effectively generates a random

COPYRIGHT MODMAGS Ltd

0V



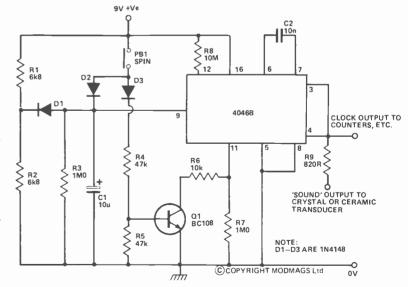


Fig.17 Run-down clock/sound generator for use in dice/roulette games. The circuit is suitable for use with edge-sensitive clock circuits only. The output can be used to directly clock most types of counter and can be fed, via R9, to crystal or ceramic transducers to directly produce 'run down' sounds. When the run-down is complete this circuit may settle in either logic 0 or 1, so it cannot safely be used to clock level-sensitive circuitry. Unique in concept - the home computer that grows as you do! The Acorn Aton A/I \_\_\_



## The standard ATOM kit includes:

● Full sized QWERTY keyboard ● Rugged polystyrene case ● Fibreglass PCB ● 2K ŔAM ● 8K ROM ● 23 integrated circuits Full assembly instructions including tests for fault-finding. (Once built, connect it to any domestic TV and power source) • Power requirement: 8V at 800 M A. ATOM power unit available.

See coupon. PLUS FREE MANUAL written in two sections - teach yourself BASIC and machine code for those with no knowledge of computers, and a reference section giving a complete description of the ATOM's facilities. All sections are fully illustrated with example programs.



#### The ATOM concept

Adding chips into sockets on the PCB allows you to progress in affordable steps to large-scale expansion. You can see from the specifications that the RAM can be increased to 12K allowing high resolution (256 x 192) graphics. Two further ROM chips, e.g. maths functions, can be added directly to the board giving a 16K capacity. In addition to 5 1/O lines partly used by the cassette interface, an optional VIA device can provide varied 1/O and timer functions and via a buffer device allow direct printer drive. An optional module provides red, green and blue signals for colour. An in-board connector strip takes the ATOM communications loop interface. Any number of ATOMs may be linked to each other - or to a master system with mass storage/

The ATOM – a definitive personal computer. Simple-to-build, simple-to-operate. But a really Spowerful full facility computer. And designed on an > expandable basis. You can buy a superb expanded package now-tailored to your needs. Or, you can <sup>\*</sup>buy just the standard Atom kit, and, as you grow in confidence and knowledge, add more chips. No need to replace your equipment. No need to worry that your investment will be overtaken by new technology. As you need more power, more facilities, you can add them! The picture shown demonstrates mixed graphics and characters in three shades of grey provided by the Standard Atom

**20** An outstanding personal

hard copy facility. Interface with other ACORN cards is simplicity Itself. Any one ACORN card may be fitted internally. So you can see there are a vast number of modular options and additions available, expanding with your ability and your budget. The ATOM hardware includes:

Memory from 2K to 12K RAM on board (up to 35K in case) ● 8K to 16K ROM (two 4K additions) ● 6502 processor ● Video Display allows high resolution (256 x 192) graphics and red. green and blue output ●Cassette Interface – CUTS 300 baud • Loudspeaker allows tone generation of any frequency

●Channel 36 UHF Modulator Output ●Bus output includes internal connections for Acorn Eurocard.

#### The ATOM software includes:

● 32-bit arithmetic (±2,000,000,000) ● High speed execution ● 43 standard/extended BASIC commands ● Variable length strings (up to 256 characters) 

 String manipulation functions ●27 32 bit integer variables ●27 additional arrays ●random number function ●PUT and GET byte ●WAIT command for



timing ● DO-UNTIL construction ● Logical operators (AND, OR, EX-OR) ● LINK to machine-code routines 
PLOT DRAW and MOVE.

# 4a Market Hill. CAMBRIDGE CB2 3NJ

Assers Computer Ltd. As Market Hill CAMPPIDCE CB2 3NL


Your ACORN ATOM may qualify as a business expense. To order complete the coupon below and post to Acorn Computer for delivery within 28 days. Return as received within 14 days for full money refund if not completely satisfied. All components are guaranteed with full service/repair facility available.

- 12	
1	Please send me the following items:
-	

	Please send me the folio	owing items.			To: Acorn Computer Ltd., 4a Market Hill, C	AWBRIDGE CB2 SNJ				
	Quantity	ltem	ltem price inc. VAT+p&p	TOTALS	I enclose cheque/postal order for $\pounds$					
1	ATOM KIT 8K + 2k	(MIN)	@±14000		Please debit my Access/Barclaycard No.					
ATOM ASS 8K + 2K (MIN) ATOM KIT 12 + 12K (MAX)			@£17450							
			@ £255.00		Signature					
	ATOM ASS 12 + 12K (MAX) 1K RAM SETS		@ £28950		Name (Please print)	•				
			@ £1122		Name (nease print)					
	4K FLOATING POI	IT ROM	@ £2330		Address	Access				
	PRINTER DRIVE	6522 VIA	@ £1035							
÷	FRINTER DRIVE	Buffer (LS 244)	@ £317			BARCLAYCARD +				
	MAINS POWER SU	PPLY (1.5 amps)	@ £10 <u>20</u>		Telephone No.	VISA				
İ			TOTAL		Registered No. 1403810, VAT No: 215 400 220	ETI/11/80				



COMPUTERS AUDIO RADIO MUSIC LOGIC TEST GEAR CB GAMES KITS





# It's all at Breadboard '80

This is **the** exhibition for the electronics enthusiast. From November 26 -30 there is only one place in the universe for the electronics enthusiast to be — Breadboard '80, at the Royal Horticultural Hall in London. The majority of leading companies will be exhibiting, including all the top monthly magazines in the field. There will be demonstrations on most stands and many feature special offers that are EXCLUSIVE to Breadboard!

All aspects of this fascinating field are catered for, from CB to home computing, so whether you want to buy a soldering iron or a synthesiser — or just keep up to date with your hobby — don't miss Breadboard '80.



26th Nov — WEDNESDAY — 10am-6pm 27th Nov — THURSDAY — 10am-8pm 28th Nov — FRIDAY — 10am-6pm 29th Nov — SATURDAY — 10am-6pm

30th Nov - SUNDAY - 10am-4pm







# The Transcendent Polysynth is no ordinary synthesiser — it's a family of them. Each of its voices is a complete synthesiser in itself with two VCOs, two ADSRs, a VCA and a VCF in addition to all the usual synthesiser functions. Design and development by Tim Orr.

The Polysynth is a four octave polyphonic music synthesiser. The standard unit has four voices making it possible to play up to four notes simultaneously. Each voice is a complete synthesiser in itself, having two VCOs, two ADSRs, one VCA and one VCF. The voices are totally voltage controlled which enables them to be ganged up in a bus system. So when the master sustain level is adjusted, the sustain level on all voices is set to the same value. However, by providing independent pitch and gate signals, it is possible to control each voice from the keyboard and yet have a common control over the other parameters. The machine can be expanded (with an extra mother board (PS4), four voice boards (PS7) and a panel board (PS6)) to a system with eight independent voices.

The design has minimal wiring (Fig.1), most of which is made with preformed ribbon cable links. Also, the four voice boards, which require nearly 50 signals each, plug into a Molex connector bus system.

All the common controls, such as ADSR parameters, modulation oscillators, volume and noise level are located on the left hand panel board (PS5).

The right hand board (PS6) handles the individual parameters of oscillator tuning and the voice on/off control. Both the panel boards deliver their signals to the mother board (PS4) which then distributes them to the voice slots. Pitch and gate parameters are independently fed to the voices, these signals being generated by PS1, 2 and 3.

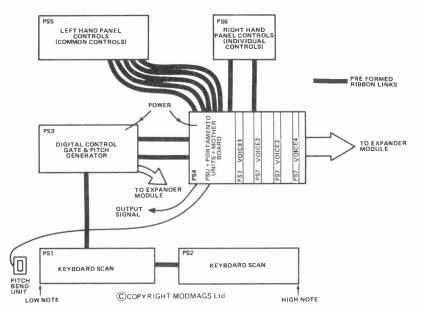
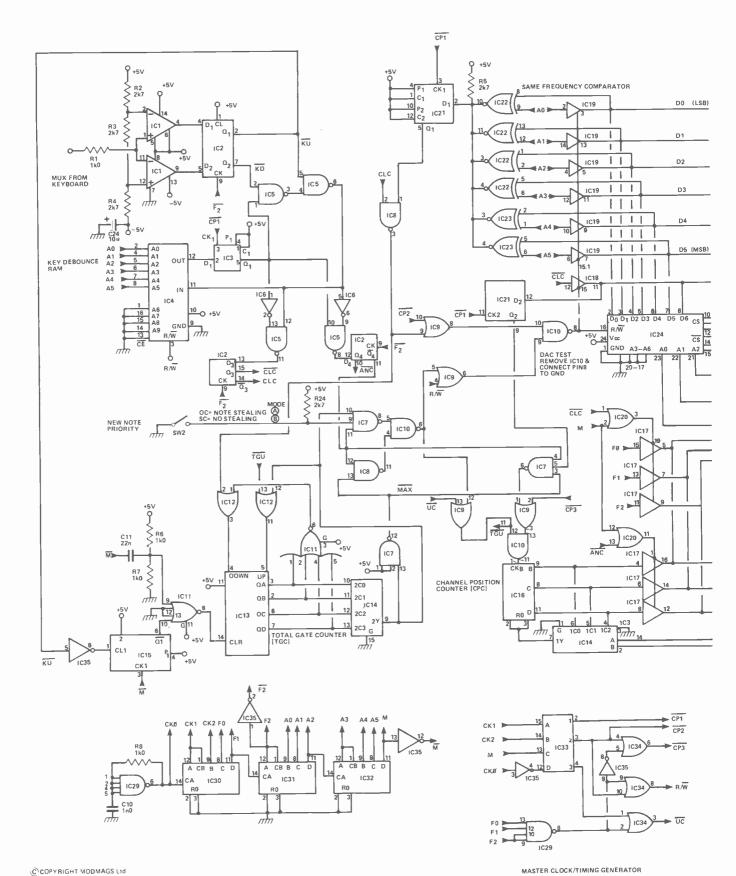


Fig.1 Board-to-board connections. The voice boards (PS7) simply plug into the mother board (PS4) using Molex connectors.

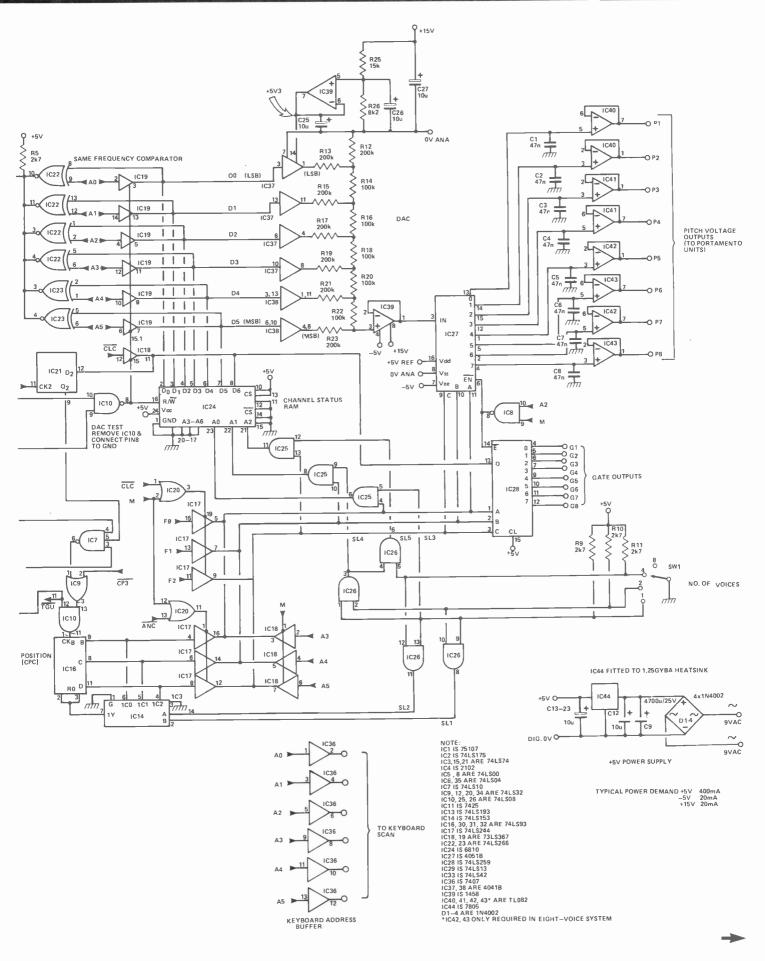


Fig.2 Circuit diagram of PS3, the digital board. In this and other diagrams there is a central overlap to make things easier to follow.



COPYRIGHT MODMAGS Ltd

# PROJECT: Polysynth



-----

# HOW IT WORKS : DIGITAL CONTROL PS1, 2, 3.

The synthesiser decides which notes are being played by digitally scanning the keyboard and analysing the received data. A high frequency oscillator (Fig.2, IC29 pin 6) generates the master timing for the system, which is then divided down by a 12 stage divider (IC30,31,32). The signals generated by this section are used to construct various timing waveforms. A0 to A5 are sent to the keyboard scan circuitry, PS1,2 (Fig.4). This is a 49-way multiplexer. The six bit code can address 64 locations, but as the keyboard only has 49 notes the other 15 locations remain unused. The bottom part of the code (A0,1,2) addresses each eight bit multiplexer whist the top three bits (A3,4,5) are decoded by IC8. The outputs of IC8 then enable each of the seven multiplexers in turn so that a complete keyboard is produced. When a note is unpressed it generates -5 V and when it is between contacts it is an open circuit.

Figure 5 shows a typical keyboard scan output. The unused top 15 addresses have been arranged to generate a key unpressed signal. A power clear circuit has been included to clear the system when the machine is powered up.

The keyboard output is fed to a voltage comparator, IC1, Fig.2. In-

tegrated circuits IC1,2,3,4,5 form a circuit block that decides when to assign a new channel to a voice (ANC) or to clear an existing one (CLC). The problem of channel assignment is very complex.

The synthesiser has only four voices, so the question to be answered is 'what should happen if more than four keys are pressed at once? Should the system ignore the extra keys or should it reassign voices to the extra notes? If reassignment (referred to as note stealing) is to be used, then which notes should be taken, the first or last note played, or the highest or lowest in pitch?

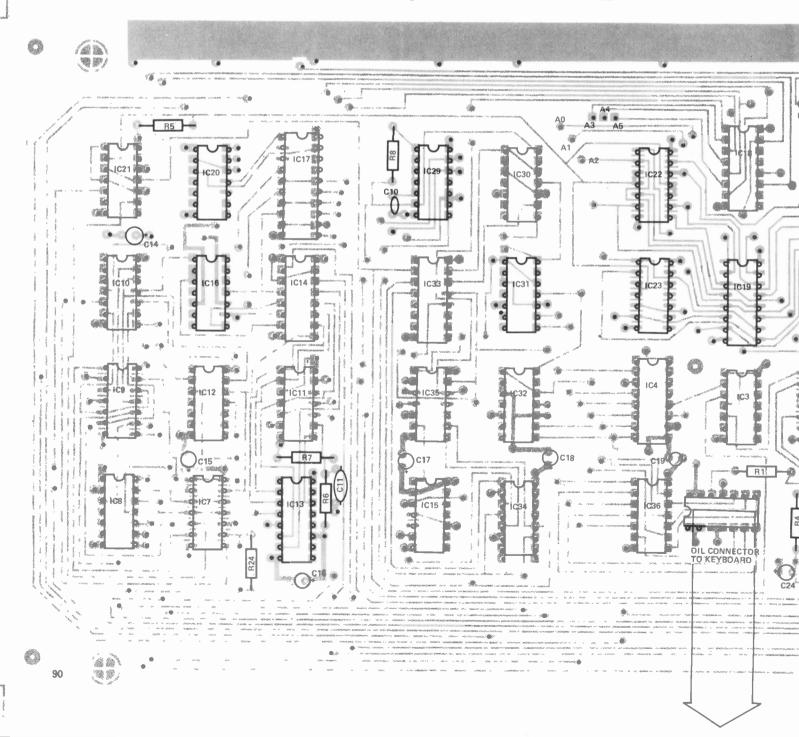
There is no 'correct' solution other than a voice per note.

Two modes of operation have been provided. Mode A permits note stealing, where the oldest channels are reassigned to new notes, when the selected number of notes is exceeded on the keyboard. Mode B does not allow more than the selected number of notes to be assigned. Extra notes are ignored.

The digital electronics is best considered as consisting of a series of modules.

The 'Total Gate Counter' is used to keep count of the number of channels in use at any point in time.

Fig.3 Component overlay of the master clock/timing generator. Dots indicate through-board connections on the double-sided PCB.



# HOW IT WORKS : DIGITAL CONTROL PS1, 2, 3.

The 'Channel Position Counter' decides which will be the next channel to be assigned. In mode B, if a channel is already in use, then it will skip it and continue on until it finds a free one. In mode A, the channel position counter indicates the oldest channel which will then be reassigned if no free channel is available.

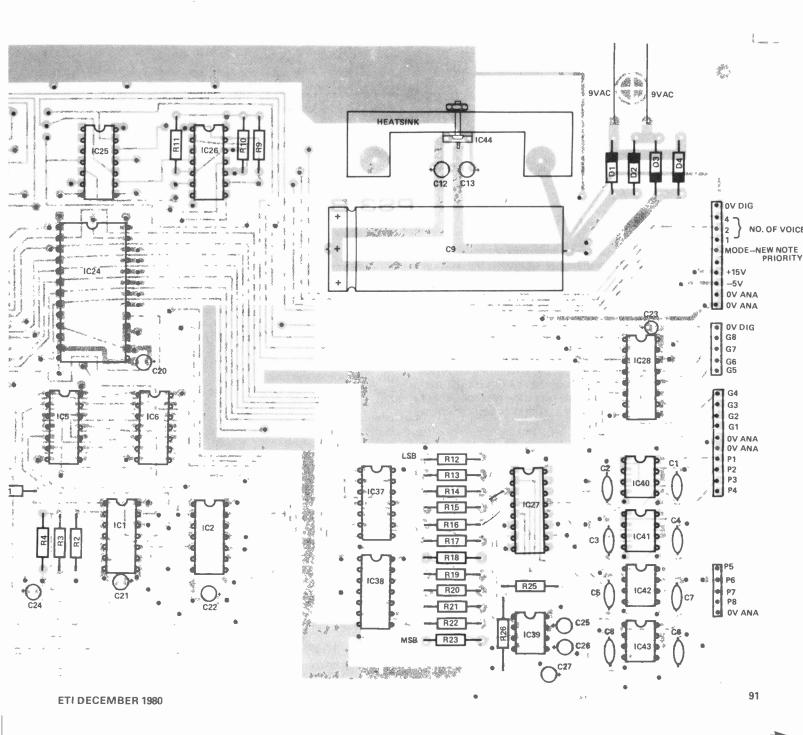
The 'Channel Status RAM' stores the pitch and gate parameters, the number of parameters stored being determined by the selector switch SW1. Data bits D0 to D5 generate pitch and bit D6 is the gate signal. The 'Same Frequency Comparator' comes into operation when a note is released. When this occurs, the circuit removes the gate signal from the respective memory location but rewrites the pitch data which would otherwise be cleared!

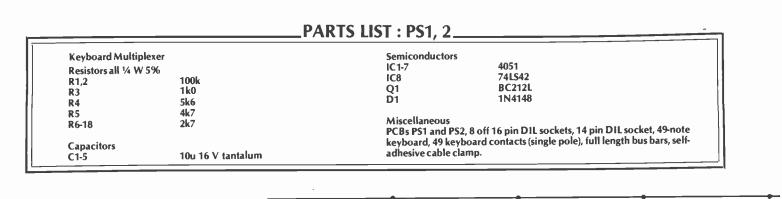
The electronics in Fig.2 generate gate and pitch signals which are fed to the synthesiser voices. Some typical waveforms are shown in Fig.9 for a four note selection. Each note pressed generates a gate and pitch signal and assigns a voice channel. When a note is released the gate signal is lost, but the pitch value remains until the channel is reassigned. The gate signals are distributed via an eight way addressable latch, IC28. The pitch signals are distributed via an eight way multiplexer driving

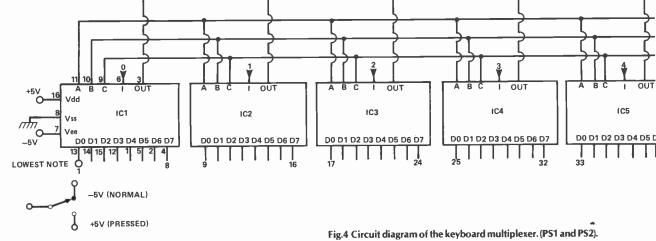
eight sample and hold units (IC27,40,41,42,43). In a four voice system IC42,43 are omitted.

The pitch data is generated by a precision DAC (IC37,38,39). This converts the six bit code into an analogue voltage using an R/2R network. A typical DAC error is shown in Fig.11. When the MSB of the code

A typical DAC error is shown in Fig.11. When the MSB of the code changes from 0 to 1 the step size is too small, which results in an error for all codes where the MSB is 1. Generally the worst errors are generated at the changeover point of the high bits of the code, Fig.12. The synthesiser is exceptionally sensitive to errors of this nature and so the DAC must be accurate to ten bits even though it is only converting six bits. A ten bit accuracy will give a worst error of 1 part in 32 (3% of a semitone) per step, which is only likely to occur when bits D5 and/or D4 change state. To obtain this performance 0.1% tolerance, 25 ppm<sup>1</sup>°C metal film 100k and 200k resistors are used. For superior performance the resistors can be matched for a 2 to 1 ratio using the best matched pairs at the MSB end of the DAC. Using this technique worst step errors of about 1.5% can be obtained. The DAC is powered from a + 5V3 reference voltage, which results in a + 1V/octave output.







# **Testing the DAC**

Set the number of voices to one and measure pitch voltage one. Use note C to generate octaves. The voltage should be 1 V  $\pm$  2% per octave. If possible measure the voltage for each note of the keyboard, using a 4½ digit DMM. The semitone step change should be 83.3 mV  $\pm$  3%. Repeat for pitch outputs two, three, four. If you are unable to do this you can rely upon a musical ear when driving the voice modules!

Another test is to remove IC10 and link pin locations 7 and 8 with a piece of wire. The DAC (IC39, pin 1) will then draw out a full range ramp (64 steps) which must have NO VISIBLE step errors. Be careful when inserting the precision resistors. Don't bend them too close to their body and don't overheat them when soldering them in.

# **Keyboard Construction**

Bend the end wire on the contact blocks as shown in Fig.13. Thread the 49 contact blocks onto the two bus bars, making certain that the contact wire is between the two bars. Use a clean cloth for handling them to avoid grease contamination.

Glue the blocks into position on PS1 and 2 and then solder the bent wire ends into position. When the assembly is mounted on the keyboard adjust each wire contact so that there is a 1 mm clearance between it and the plunger.

# **The Mother Board**

The mother board distributes the common and independent synthesiser parameters from the panel boards to the individual voices, which plug into the 50-way voice slots. It also

houses the power supply, LED drivers, portamento circuits and output volume control.

# **Power Supply**

The power supply produces  $\pm 15$  V and -5 V. The positive rail is generated by a precision voltage regulator (IC1, Q4, Fig.7) which is mirrored by IC2,Q2,Q3 to produce the negative rail. The positive rail should be set to +15 V ( $\pm 10$  mV) by adjusting PR1, with no voices plugged in. Check that the negative rail is -15 V  $\pm 75$  mV and that the -5 V rail is -5 V  $\pm 200$  mV. Now plug in the voices and recheck the supply rails. Allow the unit to 'burn in' for 24 hours and then readjust the positive rail to +15 V if necessary. Lock PR1 into position with a small blob of nail varnish. All the oscillator frequencies and pitch spreads depend on the power supply being stable and so if PR1 is altered then the tuning of the whole machine will be lost!

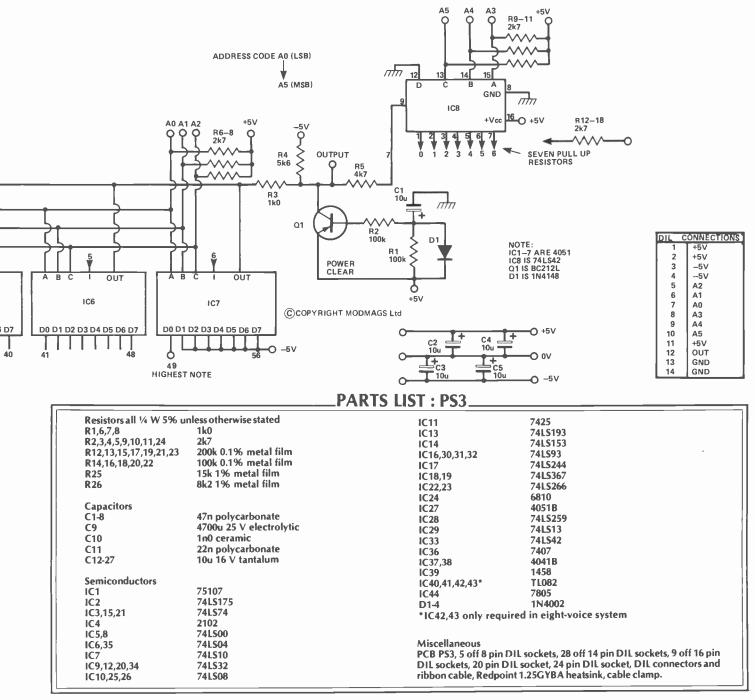
# **LED Drivers**

The LED drivers (IC4, IC5 Fig.8) buffer the TTL gate signals from PS3 to the voice LEDs on PS6. These LEDs can be used to test the digital control section. Set the 'Nos. of voices switch' to four. A new LED will come on, in sequence, as notes on the keyboard are held down. The LEDs will go off when the respective notes are released. Repeatedly tap a single note. This will cause an illuminated LED to cycle around the four voices. If you tap two or three notes, then two or three LEDs respectively will cycle around. Now switch to two voices.

Voices 1 and 3 turn on and off together and so do voices 2 and 4.

Switch to one voice. Now all the LEDs will act in unison. Next switch to eight voices and repeatedly tap a note. The four

# PROJECT: Polysynth



LEDs will come on in sequence and then there will be a four note gap whilst the unit addresses the other four voices that live in the expander module.

Now the mode selection. Select four voices and mode A. Play and hold down a four note chord with the left hand. Now press four notes at once with the right hand, and then release the right hand. The LEDs will go out, indicating that the right hand 'stole' the four voices and then released them, in doing so turning them off. Repeat this procedure in Mode B. The LEDs will remain on.

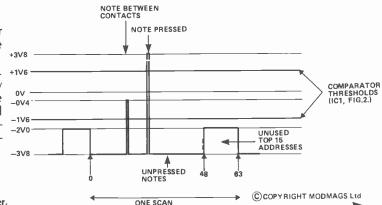

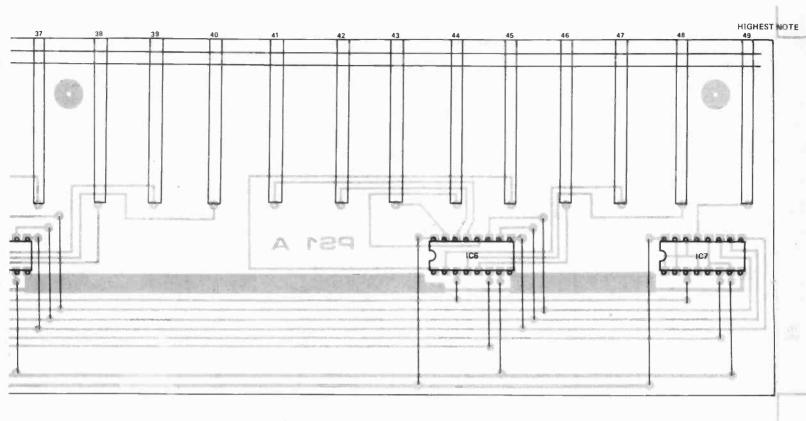


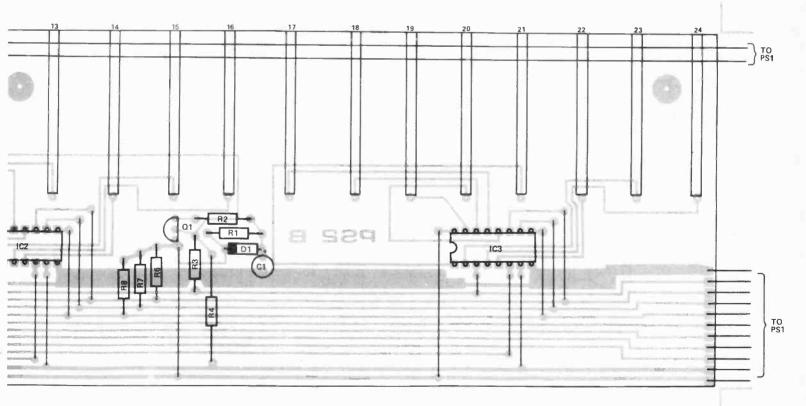
Fig.5 Output of keyboard multiplexer.

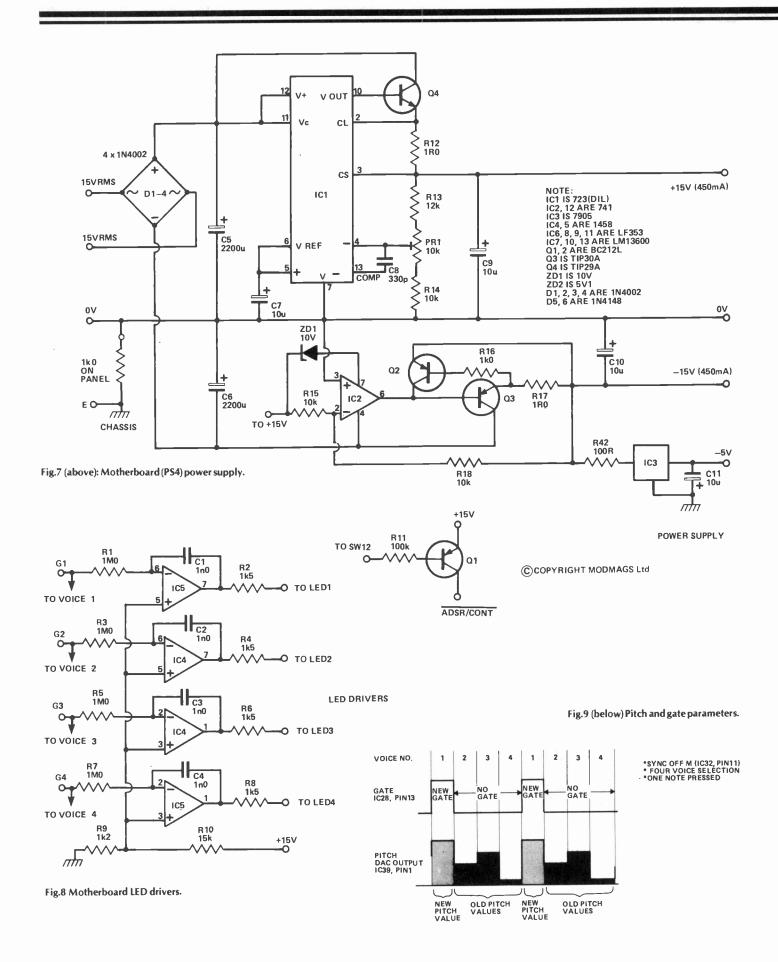


# PROJECT: Polysynth

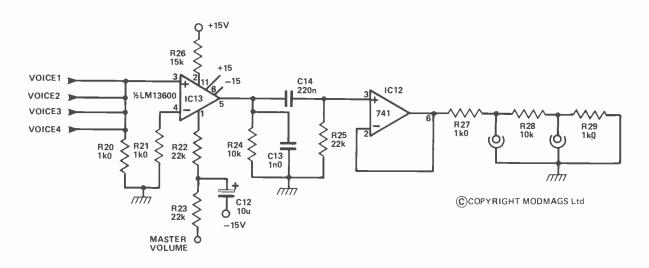


(1) 中国 (1) 中国





.



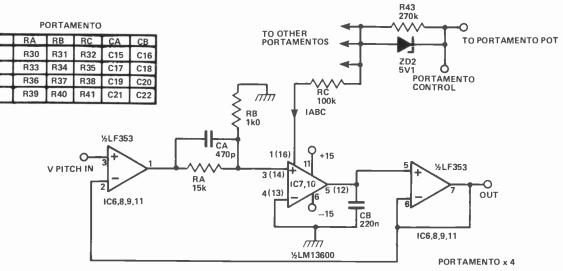
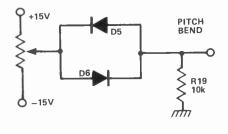


Fig.10 Motherboard portamento, master volume and pitch bend controls.

3

## BUYLINES

	Powertran Electronics can supply a complete kit of parts for each op- tion of the Transcendent Polysynth.
[	1 voice £320
	2 voices £368
	4 voices £464
	4 voice expansion kit £275
	All prices are exclusive of VAT. Powertran Electronics, Portway In-
	dustrial Estate, Andover, Hants SP10 3NM.



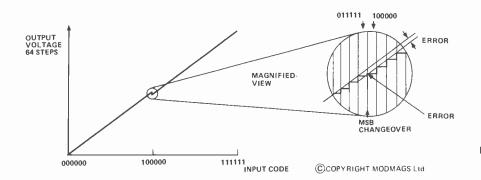


Fig.11 (left) Typical DAC error.

# Project: Polysynth

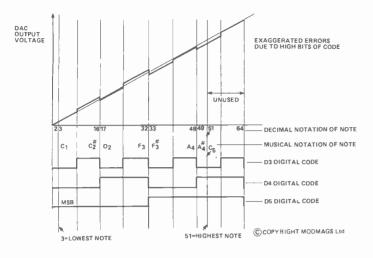


Fig.12 Points of worst error in the DAC

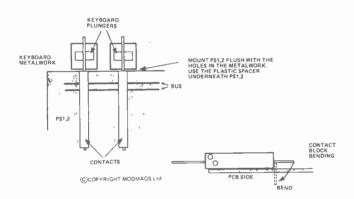




Fig.13 Mechanical assembly of keyboard plungers.



The power supply is mounted on the rear panel.



The top panel can be raised to show control board PS5 and PS6.

000

ADJUST FOR 1mm CLEARANCE WITH KEY NOT PRESSED USING LONG NOSED PLIERS.

Fig.14 Adjustment of 1mm gap above keyboard plunger.

COPYRIGHT MODMAGS Ltd

Next month we conclude the Polysynth project with details of the control and voice boards. (PS5, 6 and 7).

ETI

# **CAMBRIDGE LEARNING**

# SELF-INSTRUCTION COURSES

It's faster and more thorough than classroom learning: you pace yourself and answer questions on each new aspect as you go. This gives rare san fraction - you know that you are really learning and without mindless drudgery. With a good self-instruction course you became your own best teacher.

Understand Digital electronics will play an increasing part in your life. Calculators and digital electronics will play an increasing part in your life. Calculators and digital watches mushroomed in the 1970's soon we will have digital car instrumentation cash cards, TV messages from friends and electronic mad. After completing these books you will have broadened your career prospects and increased your knowledge of the fast-changing world around you.

around you.

## DIGITAL COMPUTER LOGIC AND ELECTRONICS £7.00 This course is designed as an S#1 28

introduction to digital electronics and is written at a pace that suit thering burger and beginner. No mathematical electronic knowledge is assumed other than the use of simple arithmetic and decimals, and no electronic knowledge is expected at all. The course moves painstakingly through all the basic concepts of digital electronics in a simple and concise fashion; questions and answers on every page make sure that the points are understood.



Everyone can learn from it students, engineers, hobbvists.

Everyone can learn from it students, engineers, nobbylsts, housewives, scientists, its four A4 volumes conversion between number systems: conversion of fractions, octal decimal remeer systems; conversion between number systems; conversion of fractions; octal decimal conversion fables. Book 2 AND, OR gates; inverters; NOR and NAND gates; thigh tables; introduction to Boolean algebra. Book 3 Positive ECL; De Morgan, Lawe, designing logic sincurts white NOR gates; dual-input rates

gates. Book 4 Introduction to pulse drivery circuits: R-S and J K flip floods, binary counters, shift

DESIGN OF DIGITAL SYSTEMS £12.50 This course takes the reader to real proficiency. Written in a similar question and answer style no Digital Computer Logic and Electronics, His question and answer style to Oigital Computer Logic and Electronics, Mils course moves at a much factor page and goes into the subject in greaters depth. Ideally suited for scientials or about digital electronics, its site Mil volumes lead step by site Through to memories, counters and Boosen algoriths to memories, counters fan entropy in understanding of page into the conjuter design. Book 1 Octal, hexegecimal and blank blank with the conversion between number systems; representation of negative numbers. Stateme, binary multiplication and division.
Book 2 OR and AND functors; logic page how subtractions; karage into the subtractors and blank 


Flow Charts and Algorithms are the essential logical procedures used in all computer programming and mastering them is the key to success here as well as being a priceless tool in all administrative areas presenting safety regulations, government legislation, office procedures etc.

THE ALGORITHM WRITER'S GUIDE £4.00 explains how to define questions," out them. In the best order and draw the flow chart, with numberous examples

GUARANTEE No risk to you . If you are not completely seturited you makes will be retunded upon return of the books in good apricition.

# CAMBRIDGE LEARNING LIMITED, UNIT RIVERMILL SITE, FREEPOST, OT: UVES, HUNTIGOON, CAMBS., PE17, 4BR, ENGLAND TELEPHONE: 81: 1/ES (0480) 674-5

All prices include wolldwice possige termal is and please ask for prepayment invoice). Please allow 28 days for delivery in U.K.

And Alto have

# Microcomputers are coming - ride the wave! Learn to program.

Millions of jobs are threatened but millions more will be created. Learn BASIC - the language of the small computer and the most easy-to-learn computer language in widespread use. Teach yourself with a course which takes you from complete ignorance step-by-step to real proficiency with a unique style of graded hints. In 60 straightforward lessons you will learn the five essentials of programming: problem definition, flowcharting, coding the program debugging, clear documentation. Harder problems are provided with a series of hints so you



never sit glassy-eyed with your mind a blank. You soon learn to tackle really tough tasks such as programs for graphs, cost estimates, compound interest and computer games.

### COMPUTER PROGRAMMING IN BASIC £9.00

Book 1 Computers and what they do well, READ, DATA, PRINT, powers, brackets, variable names; LET; errors; coding simple programs: Book 2 High and low level languages; flowcharting; functions; REM and Decumentarion; INPUT, IF....THEN, GO TO; limitations of computers; problem definition; Book 3 Compilers and interpreters; loops; FOR....NEXT, RESTORE; debugging; silves; bubble sorting; TAB.

Book 4 Advanced BASIC; subfourtines; string variables; files; complex programming; examples; glossary

## THE BASIC HANDBOOK £11.50

This best-selling American fitle usefully supplements our BASIC course with an alphabetical guide to the many variations that occur in BASIC terminology. The dozens of BASIC 'dialects' in use today mean programmers often need to translate instructions so that they can be RUN on their system. The BASIC Handbook is clear, easy to use and should save hours of your time and computer time. A must for all users of BASIC throughout the world.

### A.N.S. COBOL £5,90

The indispensable guide to the world's No. 1 business language. After 25 hours with this course, one beginner took a consulting job, documenting oil company programs and did invaluable work from the first day. Need we say more?

# ORDER FORM

Please send me the following books:-
Digital Computer Logic & Electronics @ £7.00
Design of Digital Systems @ £12.50
Algorithm Writer's Guide @ £4.00
Computer Programming in BASIC @ 29.00
ANS COBOL @ £5.90
Your Booklist (Free)
I enclose a *cheque/PO payable to Cambridge Learning Ltd.
for £(*delete where applicable)
Please charge my:

\*Access/American Express/Barclaycard/Qiners Club/Eurocard/View Masterchange/Trustcard

## Credit Card No.

Sec. Some Signature Telephone orders from credit card holders accepted on 0400 67445 (Ansafone). Overseas customers (incl. Eire) should series a bank draft in sterling drawn on a London bank, or quote credit card number. Name

Address

Cambridge Learning Limited, Unit 17, Rivermall Site FREEPOST, St. Ives, Huntingdon, Cambs PE17 48R, England (Registered in England, No: 1328762)

-----



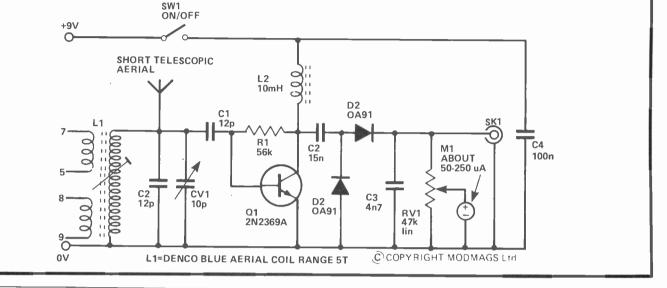
27 MHz Radio Control Monitor

A radio control monitor such as that described here is invaluable when setting up a radio control transmitter. This circuit has good sensitivity and it is unnecessary to have the monitor in very close proximity to the transmitter in order to obtain a signal of adequate strength even when it is used with a low power transmitter.

The signal picked up by the telescopic aerial is coupled directly into the tuned circuit. The core of L1 is adjusted so that CV1 is able to tune the monitor to any frequency within the 27 MHz radio control band. The setting of this core is not too critical, since the unit covers somewhat more than the entire band.

Q1 is used as a common emitter amplifier with L2 as its collector load and R1 to provide base biasing. C1 couples the signal in the tuned circuit to the input of the amplifier. The value of C1 is chosen to give optimum signal transfer. The high impedance signal in the tuned circuit is matched to the low input impedance of Q1 by a sort of capacitive divider action (the input capacitance of Q1 forming the other section of the capacitive divider).

C2 couples the output of Q1 to a straightforward rectifier and smoothing circuit. This produces a positive bias voltage which is roughly proportional to the strength of the received signal. This bias voltage is used to drive M1, which gives a comparative indication of received signal strengths. An inexpensive meter is perfectly suitable for use in the unit due to the arbitrary scaling. RV1 can be used to reduce the sensitivity of the unit, if necessary. The modulation signal of the transmitter (if it is an AM type) can be monitored using a crystal earphone connected to SK1. Current consumption is approximately 10 mA.





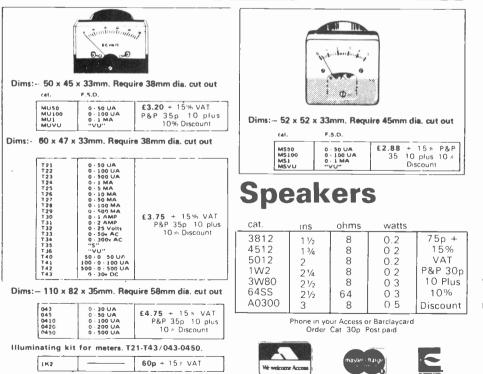
# **Target Electronics**

16 Cherry Lane, Bristol BS1 3NG Telephone: 0272 421196



Official orders welcomed, Gvt. / Educational Dept., etc.

## **Panel Meters**




## MULTI-TESTER 50000 OHMS/VOLT

# WITH RANGE DOUBLER



DC-Volts	0-125-250 mV 0-1.25-2 5-5-10. -25-50-125-250 -500-1000 Volts
AC-Volts	0-5-10-25-50125-250-500 1000 Volts.
DC-Current	0-2 5-5-25-50 -250-500 mA 0-5-10A
Resistance	0-2Κ-20Κ-200ΚΩ 0-2Μ-20ΜΩ
Size	H170 x W124 x D50uv.
	KRT 5001 <b>E14</b> + VAT <sup>P&amp;P 75p</sup>





6 plano type keys

NEW RANGE QUALITY POWER LOUDSPEAKERS (15", 12" and 8"). These loudspeakers are ideal for both hi-fi and disco applications. Both the 12" and 15" units have heavy duty die-cast chassis and aluminium centre domes. All three units have being engager comes and are futted with have white speaker cones and are fitted with attractive cast aluminium (ground finish) fixing escutcheons. Specification and Price.

15" 100 watt. Impedance 80hm 50 oz. magnet. 2" aluminium voice coil. Resonant Frequency 20Hz. Frequency Res-ponse to 2 SKHz. Sensitivity 9748. Price **£32 each.** £2.00 Packing and Carriage mach

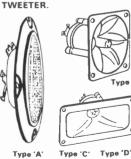
12" 100 watt. Impedance 8 ohm 50 oz magnet 2" Resonant Frequency 25Hz. Frequency Response to 4KHz. £23.70 each. £2.00 Packing and Carriage each. 4KHz. Sensitivity 95dB. Price

8" 50 watt. Impedance 8 ohm. 20 oz. magnet 1" aluminium voice coil Resonant Frequency 40Hz. Frequency Response to 6KHz Sensitivity 92dB Price £8.90 eech. £1.00 Packing and Carriage each.

#### PIEZO ELECTRIC TWEETERS - MOTOROLA

Join the Piezo revolution. The low dynamic mass (no voice coil) of a Piezo Juil the Flezo revolution. The low dynamic mass (no voice coil) of a Plezo tweeter produces an improved transient response with a lower distortion level than ordinary dynamic tweeters. As a crossover is not required these units can be added to existing speaker systems of up to 100 watts (more if 2 put in series). FREE EXPLANATORY LEAFLETS SUPPLIED WITH EACH TWEETER

18




Type 'A' 3in round with removable wire mesh. Ideal for bookshelf hi-fi speakers. Price (Type 'A') £3.60 each; Type 'B' 3½in super horn. For general purpose speakers disco and PA systems, etc. Price £4.60 each. Type 'C' 2in x 5in wide dispersion

horn. For hi-fi systems and quality disco etc. Price £6.20 each.

Type 'D' 2in x 6in wide dispersion horn Frequency response extending down to mid-range (2000 c/s) suitable for hi-fi systems and quality disco. Price £9 each.

Post and Packing, all types, 15p each (or SAE for Piezo leaflets).



GEC AM/FM STEREO TUNER AMPLIFIER CHASSIS. Originally designed for installation into a music centre. Supplied as two separate built and tested units which are easily wired together. Note: Circuit diagram and interconnecting wiring diagrams supinterconnecting wiring, diagrams sup-plied. Rotary Controls: Tuning, on/off volume, balance, treble, bass. Push-button controls: Mono, Tape, Disc., AFC, FM (VHF), LW, MW, SW. Power Output: 7 watts RMS per channel, at better than 2% THD into 8 ohms. 10 watts speech and music. Frequency Descence, 60Hz 20LHz within ± 24P Response: 60Hz-20kHz within ± 3dB

**B.K. ELECTRONICS** 

**A SOUND CHOICE** 

**\* PROMPT DELIVERY \* PRICES INCLUDE V.A.T. \* AMPLE STOCKS** 



**DE-SOLDERING PUMP** 



Tape Sensitivity: Output -

typically Tape Sensitivity: Output – typically 150 mV. Input – 300 mV for rated output. Disc Sensitivity: 100mV (cer-amic cartridge). Radio: FM (VHF), 87.5MHz – 108MHz. Long wave 145kHz – 108kHz. Medium wave. 520kHz — 1620kHz. Short wave. 5.8MHz — 16MHz. **Size:** Tuner — 2¾in x 15in x 7½ in approx. Power amplifier - 2in x 7½in x 4½in approx. 240V AC operation. Supplied complete with fuses, knobs and pushbuttons, and LED stereo beacon indicator Price £21.50 plus £2.50 postage and packing.

JVC TURNTABLE. JVC Turntable supplied complete with an Audio Technica AT10 stereo magnetic cartridge. \* 'S' shaped tone arm.

- \* Belt driven. \* Full size 12in platter.
- \* Precision calibrated counterbalance weight (0-3 grms.)
- \* Anti-skate (bias) device. Nylon thread weight.
- \* Damped cueing lever
- \* 240V AC operation, (50Hz). \* Cut-out template supplied.
- Size 1234in x 1534in (approx).

Price £28.50 plus £2.50 postage and packing.

This de-soldering pump made to a very exacting specification is ideal for the removal of small components from printed circuit boards, etc. Comes complete with spare PTFE tip. £5.30 post free.

#### FIRE ALARM CENTRAL CONTROL UNIT (S.T.C.) **Ideal for Fire or Burglar Alarm Systems**

- \* Responds to normaily open or closed
- Responds to normality open of closed switches (or smoke detectors etc.)
   Complete with an internal EXIDE lead acid accumulator (dry charged) as a back-up for mains failure. This is tickle charged
   6v-2 amp output for Fire/Burglar alarm,
- etc
- \* Re-set button for silencing Fire/Burglai
- \* Internal buzzer which sounds if re-set button
- if pressed until initiating switch is cleared.
- \* Wall mounting, complete with red case, approx 11" x 7%" x 4" \* 240v AC operation. **Price £18.50** + £3 postage and packing.

#### LOUDSPEAKER

High quality full range 8" loudspeaker 15 watts RMS. 80HM. Rolled surround with aluminium centre dome Price £3.75 each + 75p Postage and Packing each.



\* SAE for current lists. \* Official orders welcome. \* All prices include VAT. \* Mail order only. \* All items packed (where applicable) in special energy absorbing PU foam. Callers welcome by prior appointment, please phone 0702-527572. VISA

**ETI DECEMBER 1980** 

aluminium

STEREO CASSETTE TAPE DECK ASSEMBLY. Comprising of a top panel assembly and tape mechanism coupled to a record/play back printed board assem-bly. Supplied as one complete unit for horizontal installation into cabinet or console of own choice. Brand new, ready built and tested. Features: Pause, con-trol, auto stop, 3 digit tape counter, illuminated twin VU meters with in-dividual record, level controls, secondary

inputs for twin microphones. Input Sen-sitivity: 6 MV (with level control set at max). Input Impedance: 47 kOhms Output Level: To both left and right hand channels 150 MV. Output Impedance: < 10k. Signal to noise ratio: 45 dB nominal. Power Supply Requirements:

12V AC at 300M/A. Connections: All

connections to the unit are via a wander

lead terminated with a nine pin plug (socket provided). **Dimensions:** Top panel  $-11\frac{1}{2}$  in x 6½in. Mechanism fits through a cut out 5½in x 10½in. Clear-

ance required under top panel 21/4 in.

Supplied complete with circuit diagram etc. **Price £30.50** plus £2.50 postage

Suitable mains 12-volt

and packing. Suit transformer, £3.00.

# **CULATORS** SCIENTIFIC

# \* SPECIAL OFFER TEXAS T159 together with PC100C (Complete as manufacturer's specifications) £305.00 TEXAS / HP Accessories available \*TEXAS T159 (Card prog 960 prog steps of 100 mem) \*TEXAS T158 (Key prog 480 steps of 60 mem) \*TEXAS PC100C (Printing Unit for T158/159) \*TEXAS T157 (Key Prog 8 mem. 150 Keystrokes / 50 Prog Steps) £156.50 £58.00 £165.00 £25.00 For your Texas T158/59 Calculator ELECTRICAL ENG. MODULE LEISURE (GAMES) MODULE NOW AVAILABLE eTEXAS TI PROGRAMMER (Hexadecimal Oct) \*TEXAS T151 / iii (10 mem 32 Prog Steps Stat / Sci) TEXAS T150 LCD (Sci / Stat. 2 Con Mems) TEXAS T125 LCD (Sci / Stats) TEXAS T125 LCD (Sci / Steps-Coa Mem +80 Prog List Applications book) £46.50 £28.50 £23.00 £17.00 £25.00 Makes more of your Texas T155/59 Calculator MATHS /UTILITIES MODULE If you write your own programs this library is for youl Most programs in-his library are designed to be used either on their own or as subroutines of your programs. Applications range from utility programs such as printer formatting and large-scale plotting to advanced mathematical routines. Module includes: Prompter, Alpha Messages. Printer Formatting, Superplotter. Sorting. Data Arrays. Data Packing, Prime Factors. Hyperbolic Functions. Gamma / Factorial. Random Numbers. Moreal Distribution. Interspletion. Roots of a Function. Minimax. Romberg Integration. Differential Equations. Discrets Fourier Series. Calculator Stetus. Variable Arithmetic. Module Check. VECKATISG with Maths / Utilities 258.00 (188.00) \*TEXAS T158 with Maths/Utilities \*TEXAS T158 with Maths/Utilities \*TEXAS T158 with Applied Statistics \*TEXAS T158 with Applied Statistics

£88.00 £186.50 £78.00 £325.00

AUTUMN SALE \*TEXAS T159 Calculator (complete as manufacturer's spec. master module, charger, etc). PLUS statistics module and extra set of 40 Blank Prog. Cards with wallet, etc. Only £180

★TEXAS T158C (complete plus Applied Stats. Module) ★TEXAS T158C + PC100C	£72.00 £92.00 £228.00
+HP33E (8 mem. Pro Sci/Sta) +HP33C (as above but con. mem) +HP32E (Advanced Sci with Statistics)	£60.50
HP34C (Sci Prog 20 Mem) HP67A (K Prog 224 Steps 26 Mem)	£83.0
HP97A (Fully prog with Printer)	6384 3
IP41C (the newest calculator from HP)	£167.4
IP41C Card Reeder/Printer etc. Modules ASIO FX501P (Sci. LCD Prog. 128 Steps 11 Mem)	Now in stop
ASIO FX502P (Sd. LCD Prog 258 Sps. 22 Mem)	£47.5 £65.0

NOW IT'S YOU AGAINST 'COMPUTERS

CHESS CHALLENGER "7" (7 Levels of game). CHESS CHALLENGER "001CE" /10 Levels — beginner to Master Plus) The strongest this series — buice as feat as the other challengers. A microprocessor with 128,000 to 15 of read only Mem. Over 8000 bits of Random Access Mem. Teaches optiming & and gam Plays against itself. Solves book problems etc. — and in addition 11 SPEAKS. Complete v playboard, hand caved men with magnetized base plus Deluse carry case SARGON. The most advanced chess game yet with add on module availability for others (Our price inc. FREE rechargeable battery pack) Super System 3 (as recommended by ETI)	0,000 bits solutions. vith Deluxe £170.00
SENSORY CHALLENGER 8. The latest Chess Computer from America now in stock SENSORY CHALLENGER 'VOICE'. The updated and more sophisticated version of t Voice Challenger	P.O.A. the popular P.O.A.
ATARI TV GAMES £95.00 inc. VAT. Philips G7000 £97,50 inc VAT	
LEARNING AIDS	
TEXAS DATAMAN (Number Games-Table learning etc. 5 / 10 yrs) TEXAS SPELLING B (Spelling Games ideal 5 / 10 years)	£18.00 £22.50
TEXAS SPEAK AND SPELL (for older children 8 / 13 years)	£39.95
IDEAL FOR STUDENTS ALL WITH LCD DISPLAY	
TEXAS T120 (Jun Sci + Con Mem)	£13.00
TEXAS T135 (Sci / Stat C Mem) TEXAS T138 (Sci / Con Mem-Pola Rec Cony Dec Deg conv / Deg Min Sec)	£17.00 £19.95
	219.00
GOODS FULLY GUARANTEED PRICES EXCLUDE VAT (ADD 15%) Company / Hospital and Government orders accepted by phone	
Barclaycard / Visa / Access accepted by phone	
Export orders welcome. Air Freight / Air Post Delivery, Quotations on request	
TEL. 01-455 9823	
MOUNTAINDENE	
22 Courses Ct. Land. 500	
22 Cowper St., London, EC2	

Panel Meters, Bridge Rectifiers, Power Supply Units Multimeters - Semi Conductors - Timers - Safebloc										
Minimum	& Sub	Miniature		AND A	and the second second	-	50 VOLT			
		Milli		Price			Sec: 0-19	-25-33-4 Ref.	10-50V Price	
Volts		amps	No.	£	P&P		Amps	No.	£	P& P
3-0-3		200		2.60	.70		05	102 103	3.60	.90
0.6, 0.6 9-0-9		1A 1A 100		3.00	75		20	103	4.60 7.30	1.05 1.20
0.9.0.9		330 330		2.30	.70		30	105	8.60	1.20
0-8-9, 0-8-	9	500 500			.75		40	106	10.85	1.30
0-8-9, 0-8-		1A 1A		3.85	.75		6.0	107	15.10	1.50
0-15, 0-15		200 200		2.15	.70		8 0 10.0	118 119	20.20 24.10	1.70 2.20
0-20.0-20		300 300 700(DC)	214	2.75	.90		60 VOLT			2.20
0-15-20, 0				4.60			Sec 0-24			
0-15-27,0					85			Ref.	Price	
0-15-27, 0			204	6.10	1.05	E .	Amps 0.5	No. 124	£ 3.85	P& P .90
12 AND/							10	126	5.60	1.05
Pri 220-2		5					20	127	7.55	1.20
	Amps	0.4	Price				30	125	11.10	1.30
	24V 0.25	Ref.	£ 2.30		kP 75		4.0 5.0	123 40	12.35 14.15	1.50 1.60
	0.25	213	2.75		90	l I	6.0	120	17.60	1.60
	1	71	3.25		90	I I			RMERS	
	2 3	18	4.05		85 95	Ł.			ped 0-115-21	0-240V
	3	70 108	5.60		95 20		VA	Ref.	Price	
	5	72	8.25		20		(Watts)	No.	£	P&P
	6	116	8.85		20		20 75	113 64	2.65 4.10	.90 .90
	8		10.85		30 50		150	4	5.60	1.05
	10 15		13.85 16.85		50 50		Input/O			
	30		33.35		80		0-115-21			
30 VOLT	(Pri 22	0-240V					300 500	53 67	10.10 10.85	1.20 1.50
Sec 0-12							1000	84	18.60	1 60
	Ref.	Pric	.0						/3000VA	
Amps	No.	£	_	P&F			MAINS Screener		NG (Centre	Tapped &
05	112 79	2.8		.90			Pri 120/		Sec 1	20/240V
2.0	/9	5.6		.90			VA	Ref.	Price	
3.0	20	6.3		1.20			(Watts)	No.	£ 6.60	P&P
4.0	21	6.6		1.20	)		60 100	149 150	7.60	1 05 1.30
5.0	51	9.6 11.1		1.20			200	151	11.10	1.30
6.0 8 0	117 88	14.3		1 20			250	152	13.30	1.50
10.0	89	16.6		1.50			350	153	16.30 37.10	1.60 3.20
	-				-	⊢	1000	156	37.10	3.20
		dd VAT at							7a Williar	n Street
Baro		and Acces available	is taci	ties			BAY		Herne Bay	y, Kent
-		availe UIC			1				Herne Bay	

TRANSFORMERS

Trade and Education Welcome

Herne Bay 64586

# TELEVISION SOUND IS GOOD!

Yes it's true-but you'll need to listen through a Minim Television Sound Tuner to be convinced. Music, wildlife, even the news suddenly comes to life when you can hear all the detail that you expect from High Fidelity equipment.

Connect the Minim Television Sound Tuner to the amplifier or music centre or listen directly on headphones so as not to disturb others.


Further information will only cost you 12p - stamp out poor television sound!

Name

Address

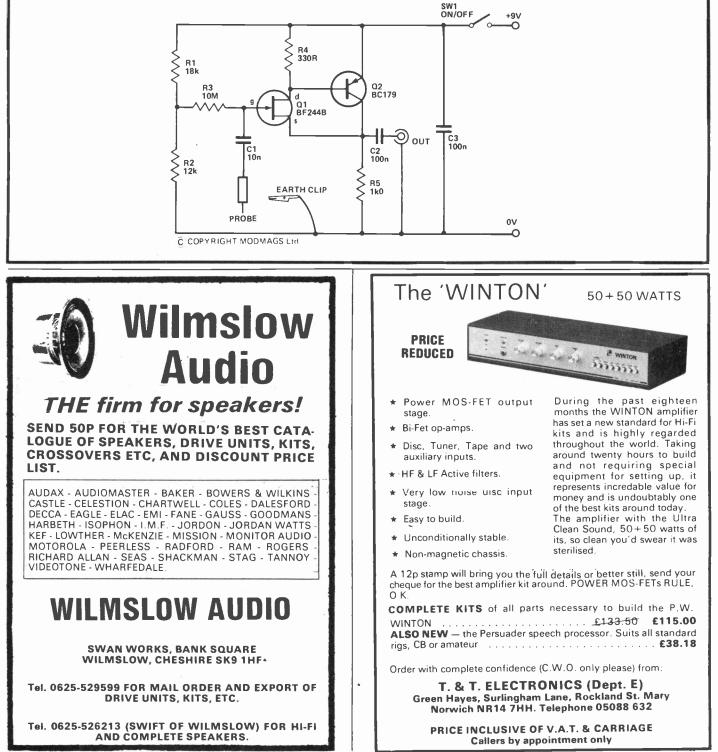
ETI2 Minim Audio Limited, Lent Rise Road, Burnham, Slough SL1 7NY. Tel: Burnham 63724

**Minim Audio** make a note of our name!



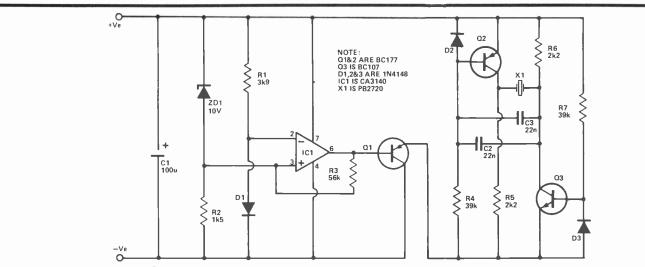
# Active 'Scope Probe

Most oscilloscope probes that provide a tenfold boost in input impedance (usually from 1M0 to 10M) are passive devices and consequently give a corresponding tenfold reduction in voltage gain. This active probe circuit gives an input impedance of approximately 10M shunted by only about 5 to 10pF and has a voltage gain of almost exactly unity. It will not have any significant effect on the bandwidth of the equipment when used with an oscilloscope whose bandwidth is 10 MHz or less and which is AC coupled (the probe is mainly intended for use when investigating high impedance audio or RF signals). Signal levels of up to about 3 V RMS can be handled without clipping, or about 6 V RMS if the supply voltage is raised to 18 V. The obvious choice for a circuit of this type would at first seem to be a FET used in the source follower mode as this can provide a high input impedance, low input capacitance, low output impedance and nominally unity voltage gain. The problem with such a circuit is that the true voltage gain is only about 0.9 to 0.95, which would obviously have an adverse effect on the accuracy of any form of calibration fitted to the 'scope. Therefore, the circuit finally devised uses Q1 as a common source amplifier, which directly drives common emitter amplier Q2. There is a 100% negative feedback loop from the collector of Q2 to the source of Q1 and this gives the circuit almost precisely unity voltage gain. This arrangement retains the attributes of a source follower stage and gives good results in other respects as well. Gate biasing for Q1 is provided by R1-3 while DC blocking at the input and output is provided by C1 and C2 respectively. Current consumption of the unit is about 5 mA.



**ETI DECEMBER 1980** 






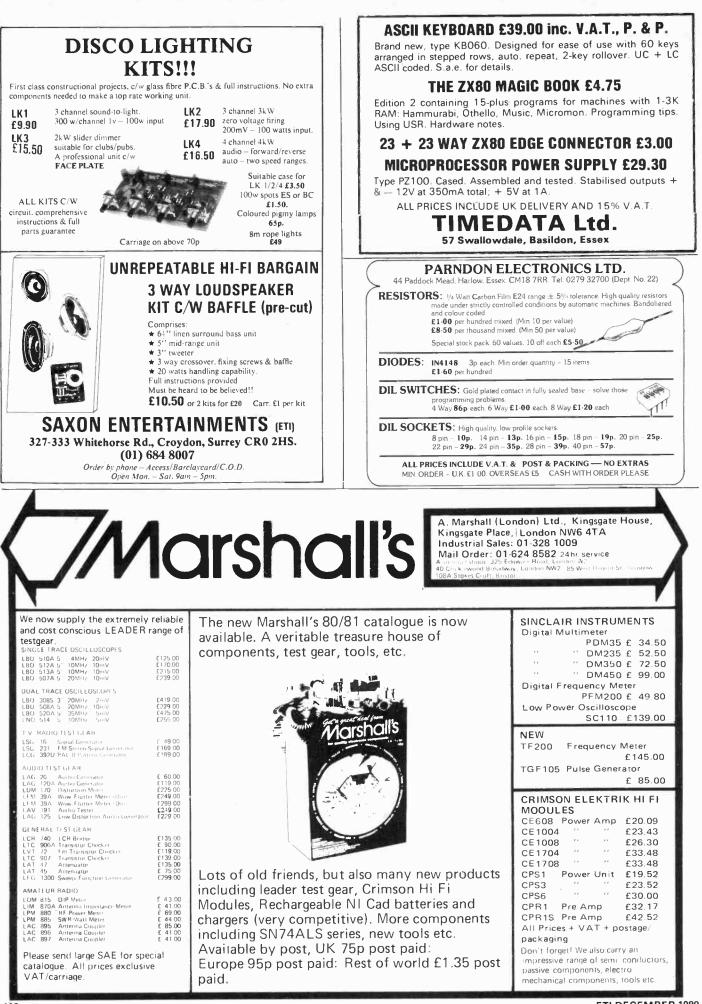
# **Car Battery Alarm**

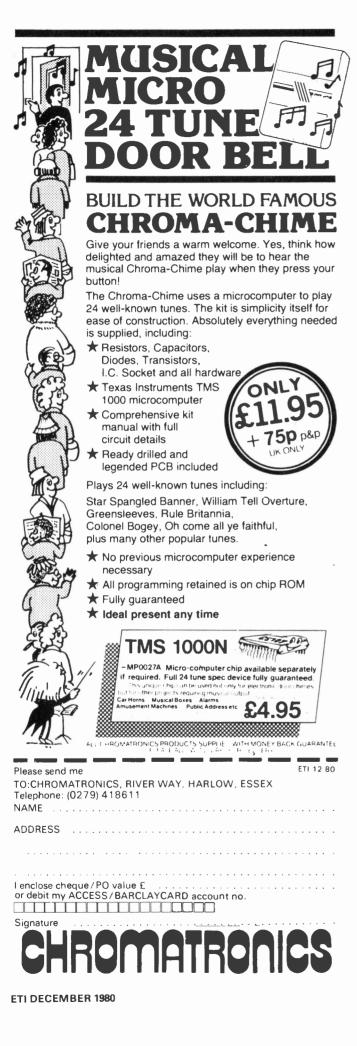
This circuit is intended for use with a 12 V car or boat battery and sounds an alarm if the battery voltage drops below about 10 V. An audible alarm is used in preference to the more usual indicator light because an audible signal is far less likely to be missed.

IC1 and its associated circuitry form a voltage detector circuit; IC1 is used here as a voltage comparator rather than an operational amplifier. R1 and D1 provide a stabilised potential of about 0V7 to the inverting input of IC1. The voltage supplied to the non-inverting input is equal to the supply voltage minus the nominal 10 V dropped through zener diode ZD1. Thus the potential at the non-inverting input will normally be about 2 V or more and since this is higher than the voltage fed to the other input the output assumes the high state. Therefore Q1, an emitter follower buffer stage, becomes cut off and no power is fed to the audio alarm circuit at its output. If the supply voltage falls below about 10V7, then the voltage fed to the non-inverting input falls below the reference level at the other input and IC1's output goes low. Q1 is then switched on and power is connected to the alarm circuit fed from its output. Due to imperfections in the performance of practical zener diodes, the actual voltage at which the alarm is triggered is a little lower than the theoretical one and is typically a fraction over 10 V (or 11 V if preferred, by using an 11 V component in the ZD1 position). R3 is used to introduce a small amount of positive feedback which ensures that the unit switches cleanly from one state to the other and prevents erratic operation.

The alarm generator circuit uses Q2 and Q3 as an astable multivibrator and these drive ceramic resonator X1 with the anti-phase signals at their collectors. This gives the necessary large voltage swing to X1 and produces a reasonably loud output at about 2kHz or so.









It's work-bench size for keeping alongside your favourite journal for instant reference to stock and technical data.



With more to choose from than ever - all the items you have learned to depend on being obtainable from Electrovalue PLUS MANY NEW ONES to bring Catalogue '81 bang up to date. The V.A.T. inclusive price list that goes with it will hold for at least 4 months before the next one is issued.

Yes - you will enjoy dealing with Electrovalue - prices are keen - service is tops.

Write, phone or call if you haven't yet got Catalogue '81 - and you will receive yours by return. (We pay postage).



by return. (We pay postage). AND YOU GET BONUS DISCOUNTS AND FREE U.K. POSTAGE TOO, WHEN YOU

BUY FROM ELECTROVALUE. ELECTROVALUE LTD. (Dept. ETI). 28 St. Judes Road, Englefield Green, Egham. Surrey TW20 OHB. Telephone: (STD 0784) (London 87) 33603 Telex: 264475.

	lease send me my FREE COPY OF ELECTROVALUE ATALOGUE '81.
N	lame
A	ddress
- 	



minimum £10.00. Export and trade enquiries welcome. Orders despatched same day where possible. Access and Barclaycard Visa welcome.

0.15°DS 0.156DS

56 way

36 way

All connectors easily cut to size 1000's of other connectors ex stock

£3.25 £2.00

5kls £ 6.75+pp £1.80 2.5kls £ 4.75+pp £1.25

10kls £11.75+pp £2.25 20kls £19.99+pp £4.75 How to order: Make cheques etc payable to ETI Book Service: Physical Instantian and the service Sales Office, 145 Charing Cross Road, London & C. AB physical helicity Physical Service Physical

1.21

N Beach

1.16

#### BEGINNERS=

Beginners Guide to Electronics Squires £4.25 Beginners Guide to Transistors Reddihough £4.25 Beginners Guide to Integrated Circuits Sinclair £4.25 Understanding Electronic Circuits Sinclair £5.10 Understanding Electronic Components Sinclair £5.10 Beginners Guide to Radio King £4.25 Beginners Guide to Audio Sinclair £4.25 Understanding Electronics, Warring £4.90

#### COOKBOOKS:

TV Typewriters Cookbook £7.75 CMOS Cookbook £8.20 Active Filters £11.30 IC Timer Cookbook £7.65 IC Op-Amp Cookbook £10.00 Video Cookbook £6.50 TTL Cookbook £7.55 The Basic Cook £4.00 inc. p/p IC Converter Cookbook £9.50 Master IC Cookbook Hallmark £7.45

#### APPLICATIONS=

Fire and Theft Security Systems B. Weis £2.15

How To Build Electronic Kits Capel £3.25 110 Electronic Alarm Projects R. M. Marston £4.95

110 Semiconductor Projects for the Home Constructor B. M

110 Integrated Circuit Projects for the Home Constructor R M Marston £4.95

110 Thyristor Projects Using SCRs R. M. Marston **14.35** 110 Wave Form Generator Projects R. M. Marston **14.35** 

#### COMPUTING & MICROPROCESSORS

What is a Microprocessor? 2 cassette tapes plus a 72 page book £10.00 Beginners Guide to Computers and Microprocessors with Projects C. Adams £6.05

Basic Computer Games Ahl £6.05

Basic for Home Computers A self-teaching guide B. Albrecht £6.40 Illustrating Basic D. Alcock 42.5 Troubleshooting to Microprocessors and Digital Logis Goodman

£5.90

25.90 Z-80 Microcomputer Handbook W. Barden £7.75 How to Program Microcomputers W. Barden £7.25 Introduction to Microcomputers and Microprocessors A. Encort Microprocessors in Instruments and Control R. J. Bibber £1.10 Microprocessors in Control R. J. Bibber £1.10 A 20.50

Microprocessors in Instruments and Control R. J. Bibbar 61 Basic Basic J. S. Coan £7.40 Advanced Basic J. S. Coan £6.40 Getting Acquainted with Microprocessors L. Frenzel £7.23 Beginners Guide to Microprocessors C. M. Gilmore £4.00 1001 Things to do with Your Personal Computer Sawusch Beginning Basic R. E. Gosling £4.75 Microprocessor Programming for Computer Hobbyists 11. Computer 77 15

£7.15

Miniprocessors from Calculators to Computers Heiserman Calculators Microcomputers, Microprocessors, Hardware, Software and Applications J. L. Hilburn £17.40

Basic Programming J. G. Kemeny £8,20 Microprocessor Systems Design E. Klingman £17.65 Intro to Microprocessors Leventhal £11.00

Microprocessors – Technology, Architecture & Applications R. 6 McGlynn £11.30

McGuynn E11.30 Interactive Computing with Basic Monro £4.35 Basic with Style P. Nagin £4.50 Software Design for Microcomputers Ogdin £8.85 Microcomputer Design Ogdin £7.45 Microcomputer Base Design Peatman £6.10 Hands on Basic with a PET Peckham £10.50 Consider Microcomputer Base Design Peatman £6.10

Complete Microcomputer Systems Handbook £8.75 6800 Software Gourmet Guide and Cookbook Scelbi £9.20 8080 Software Gourmet Guide and Cookbook £9.20

The 8080A Bugbook: Microcomputer Interfacing & Programming P. H. Rony £8.35

P. H. Rony £8.35 8080/8085 Software Design Titus £7.60 57 Practical Programs & Games in Basic Tracton £6.55 How to Design, Build and Program Your own Working Computer System £7.10

Your Own Computer Waite £2.25 Microprocessor/Microprogramming Handbook Ward \$5.20

**ETI DECEMBER 1980** 

A B

## LOGIC=

LOGIC Degit Dusient Protocols in the second 
**ESPINSTRUMENTS** 

The President of the second se

OP AMPS -----

Applitutions de tractitor à rende tre l'actua d'un adres l'étit (per atricul Amplitée d'alles d'actua d'artic Conton Mossar et 2 Destanting et list (pour another inducer a contratistic  EA.453 Barr

COMMUNICATIONS:

Contentration of Service in the Service Servic

**FHEORY** 

Intrusted on to Digital Faltering Falter and 50 Instantion Compart Design Leaves informations of 50 Founds from of Where is a second state of 50 Dectromes are unable sign Harminoide and 50 (73) Masser Capitors (Dectrom 7) reside

REFERENCE

E RELIMINE LELIER SCIENCIO DI LA CONTRUM VI LA POR CARLAR EL COMPLEXIMINATION DI LA CONTRUM VI LA POR CARLAR El ENVIRON DI LA PORTA DI LA PORTA DI LA PORTA DI LA PORTA DI MERCINAZIONI I CONTRUM VI LA PORTA DI LA PORTA DI MERCINAZIONI DI LA PORTA DI LA PORTA DI LA PORTA DI MERCINAZIONI DI LA PORTA DI LA PORTA DI LA PORTA DI ALL'ANTI DI LA PORTA DI LA PORTA DI LA PORTA DI LA PORTA DI ALL'ANTI DI LA PORTA DI LA PORTA DI LA PORTA DI LA PORTA DI ALL'ANTI DI LA PORTA DI LA PORTA DI LA PORTA DI LA PORTA DI ALL'ANTI DI LA PORTA DI ALL'ANTI DI LA PORTA DI ALL'ANTI DI LA PORTA DI ALL'ANTI DI LA PORTA DI PORTA DI LA PORTA

MISCELLANFOUS

Electronise fuels frugateds from the res 00 Integrated from the Example Barrow of Sector process of Minimum Example Process of Sector Process of Sector Process of Sector Pro-Particulation of the Example for the Sector Process of Sector Pro-Particulation of the Sector Process of Sector Pro-Particulation of Sector Process of Sector Pro-Particulation of Sector


Fallen behind meent advances Tast searcharg can New ye de cont colle cont our burder of

ET Bull String unrules ar east

Way of English our hunds of the right this

971





The Microtan system is rapidly becoming accepted as the ultimate approach to personal computing. Start with Microtan 65, a 6502 based single board computer, and expand to a powerful system in simple and in-expensive stages. The Microtan system is a concept and not an afterthought, this means expansion is easy and very efficient! Unlike many other systems, you'll find it difficult to outgrow Microtan, and you won't be wasting your money on a product that will only last you a few months! When you are ready to expand, Tanex is waiting. The features offered by Tanex are tremendous, and you can start into them for just £49.45! Cassette interface, 16 I/O lines, two 16 bit counter timers, data bus buffering, memory mapping and a further 1K of RAM are standard. From thereon expansion is simple, just plug in extra integrated circuits to get yourself 8K of RAM, a further 16 I/O lines and two more counter timers a serial I/O line with RS232/20mA loop and full modem control, XBUG - a firmware package containing cassette file handling routines, plus a line-by-line assembler (translator) and dis-assembler, PLUS 10K EXTENDED MICROSOFT BASIC, a suped-up version of the Basic as used by major manufacturers such as Apple, Tandy and Nascom, NO OTHER LOW COST MICROCOMPUTER OFFERS YOU THIS SUPERB PACKAGE. O.K. so you want more memory, try Tanram for size! Upto 40K bytes on one board starting for as little as £50.60. RAM freaks will be pleased to hear that our system mother board offers page memory logic which will support 277K Bytes, satisfied? To house these beautiful modules you can choose between our mini-rack (as used on Micron), which accepts Microtan and Tanex, or our system rack pictured above. The system rack will support 12 modules. What are these extra modules? Well for starters there's a couple of I/O modules, parallel and serial offering upto 128 I/O lines organised as 16 8 bit ports and 8 serial I/O ports respectively. Shortly we'll be introducing high definition (256x256) colour graphics, A to D and D to A modules, IEEE 488 Bus interface, a PROM programmer, disc controller and TANDOS - a 6502 CPM system. So there's plenty to keep you busy. Send for more details, and find out how you can get started for just £79.35! ALL PRICES QUOTED INCLUDE V.A.T.

#### AIM 65, KIM 1, SIM 1 USERS- READ ON!

We have produced a T.V. interface module which simply connects to the expansion socket of your computer and produces a display of 16 rows by 40 characters! Of even more interest will be our Buffer module, which allows you to expand into our system rack, giving you access to the full range of Microtan modules.

NAME:			
AIM T.V. IN	TERFACE.	MICROTAN	SYSTEM.
Please unde	rline the i	information	required.

ADDRESS:

PLEASE ENCLOSE 12p STAMP. THANK YOU.



Saffron Walden, Essex CB11 3AQ Tel: Saffron Walden (0799) 21682 Telex: 817477

... exp date ...





(2nd turning left past Reading Technical College in King's Roac then first right - look on right for door with "Spoked Wheel"



High Quality Electronic Musical Instruments under the personal supervision of Specialist Designer A. J. BOOTHMAN.

JOANNA 72 & 88 PIANOS Six and 7¼ Octave Electronic Pianos with unique Touch Sensitive Action as used in the P. E. JOANNA, which electronically simulates piano key inertia — a feature not available in any other design. Build this widely acclaimed professional instrument, for either Domestic or Stage use, from our top quality\_Component kits.

#### SIX OCTAVES - £207.00 74 OCTAVES - £232.00 P.E. STRING ENSEMBLE

The versatile String Synthesizer with a fantastic sound at an economic price. Split Keyboard facility with a range of impress-

IVE VOICES. COMPONENT KIT — £169.00 Back up TELEPHONE advice is available from the designer to supplement the clear instructions included with

the above Kits. P.A.s — SPEAKERS — CABINETS

Units can be supplied to add to the Component Kits, including Domestic or Stage Cabinets and portable tubular legs. **P.E. MASTER RHYTHM** 

ģ

A User Programmable Rhythm Generator for up to 24 selectable patterns on Eight tracks. Three instrumentation settings select from twelve instruments, and sequence operation gives up to 16 Bar pattern groups.

#### COMPONENT KIT-£79.00

#### ELECTRONIC ROTOR

Two-speed organ rotor simulator plus a three-phase chorus generator. Easily integrated with existing organ. COMPONENT KIT £89.00.

#### KEYBOARDS (SQUARE FRONT)

49 NOTE C-C **£23.80** 73 NOTE F-F **£37.00** 88 NOTE A-C **£45.00** All Keyboards are easily cut to provide your required length and compass. Quantity enquiries welcome.

#### BUILDING SERVICE

We are specialists in Electronic Piano Manufacture and can build your Piano for you — see lists.

#### INFORMATION

Please send S.A.E. quoting items of interest. Telephone BARCLAYCARD orders can be accepted, all prices include V.A.T., carriage & Insurance.

Showroom: 44a Bramhall Lane South EXPORT

Competitive Prices

Enquiries welcome — in Australia please contact JAYCAR (Sydney).

CLEF PRODUCTS (ELECTRUNICS) LIMITED (Dept. E.T.I.), 16 Mayfield Road, Bramhall, Cheshire, SK7 1JU, 061439 3297

# **Rapid Electronics**

### Guaranteed same day Despatch

Pacl

Quality Product
Free Catalogue

Pack

Раск			раск		
A10	10 PP3 battery leads	50p	F11	10 BC 108 trans.	90p
A72	10 3.5mm jack plugs	80p	F26	10 2N3704 trans.	80p
A73	10 3.5mm jack sockets	80p	F27	10 2N3819 trans.	190p
A74	10 Std. jack plugs	130p	HII	20 1N4002 diodes	75p
A75	10 Std. jack sockets	170p	H50	20 0A91 diodes	110p
A84	10 5 pin 180 DIN plug	120p	H60	100 1N4148 diodes	180p
A85	10 5 pin 180 sockets	100p	H70	5 C106D thyristors	200p
C20	10 Min. slide switch	130p	J10	20 0.2in. red LEDs	170p
C30	10 Push to make sw.	130p	J15	50 0.2in. red LEDs	400p
C31	10 Push to break sw.	170p	J20	100 0.2in. red LEDs	750p
C40	Pair Ultrasonics	350p	J30	20 0.2in. green LEDs	280p
C32	Submin. SPST toggle	60p	J 50	20 0.2in. yellow LEDs	280p
C33	Submin. DPDT toggle	80p	J80	4 FND500 CC displays	350p
C50	20 Texas 8 pin sockets	170p	K 5	5 741 op amps.	90p
C51	20 Texas 14 pin sockets	200p	K40	1 LM324 op amp.	50p
C52	20 Texas 16 pin sockets	220p	K 20	5 CA3140 op amps.	225p
E10	Resistor kit. 10 ea valu		K85	5 NE555 timers	110p
	4.7 $\Omega$ 1M.650 resistors	480p	L8	5 4011 CMOS	130p
E34	10 10u 25V radial elec	50p	L9	4013 CMOS	40p
E37	10 100u 25V radial	75p	LII	4017 CMOS	75p
E44	10 lu 35V tantalum	100p	L19	4049 CMOS	45p
E54	10 0.1 C280 polyester	50p	M 20	Dalo pen	80p
	1				

For quality components at competitive prices by return of post Rapid Electronics must be your first choice!

All prices include VAT. Please add 50p postage and packing on orders below £10. Send SAE for our complete catalogue.

#### Rapid Electronics Limited Hillcroft House, Station Road, Eynsford, Kent





ALL ORDERS DESPATCHED BY RETURN POST

## MIGHTY NINETY PACKS SUPER VALUE PACKS ALL AT 90p EACH

公

SUPER VALUE PACKS ALL AT 90p EACH POSTAGE 15p PER PACK UP TO FOUR PACKS FIVE OR MORE POST FREE BUY SIX PACKS AND GET A SEVENTH PACK FREE!

MN1. 300 ¼-watt Resistors pre-formed MN22. 8 .2" Led s with clips, 4 red, 2 for P&C Mtg. MN2. 200 ½ & 4-watt Resistors MN3. 100 1 & 2-watt Resistors. yellow, 2 green. MN23. 116 asstd. screws, nuts. MN23. T16 asstd. screws, nuts. washers.self.tappers etc.
 MN24. 100 asstd. small springs.
 MN25. 50 asstd. pop rivets.
 MN26. 50 asstd. insulated crimps.
 MN27. 200 items, grommets, spacers.
 cable markers, plastic screws, sleeving, te wrape atc. MN4, 50 Wirewound Resistors MNS. 100 metal oxide Resistors. 1%, 2% and 5%. MN6. 12 asstd. potentiometers. MN7. 25 asstd. skeleton pre-set Resiswraps etc. MN28, 20 asstd fuses, 11/411 20mm etc. MN29, 75mts equipment, wire, asstd. MN8. 50 asstd. Electrolytic Capacitors MN9. 100 asstd. Ceramic Capacitors. MN9. 100 asstd. Ceramic Capacitors. Pite, disc, tub and monolythic etc. MN10. 100 mixed capacitors. Polyester, Polystyrene, Metallised, Radial and Axial colours and sizes. MN30. 3 x 2m length 3 core, mains MN31. 12 asstd. trimmer capacitors compression film. Air-spaced etc. MN32. 15 30pF Beehive trimmers. types. MN11, 20 asstd. Silve Mica Capacitors. MN12, 8 Tantalum Bead Capacitors MN33. 20 coil formers, ceramic, plastic reed relay etc MN34. 25 min. glass reed switch. MN35. 10 asstd. switches, toggle, slide eful values). MN13. 20 asstd. Transistors. BC, 2N MN13, 20 asstd. Transistors. DC, 203 Series + Power etc. MN14, 40 IN4148 Diodes. MN15, 5 Light Sensitive Devices. MN16, 20 min. wire-ended Neons. MN17, 2 12-volt Relays. Ex nearly new MN36. 10 ex equipment panel lamps (no MN37, 10 asstd. audio connectors. Din MN18. 3 Encapsulated Reed Relays. MN38. 1 PCB with triac control IC data 9-12v. coil, d.-pole and t.-pole MN19, 2 24-volt Relays. Ex nearly new MN39. 1 oscillator PCB loads of com MN20. 1 240-110 to 12-volt, 100ma ponents. (no data) Transformer. MN21, 1 240-110 to 24-volt 100ma Transforme PLEASE QUOTE NO. OF PACKS WHEN ORDERING CHORDGATE LTD SEE US **75 FARINGDON ROAD** AT SWINDON, WILTS BREADBOARD Tel. Swindon (0793) 33877 80 **RETAIL SHOP AT ABOVE ADDRESS** CALCULATORS ALL EQUIPMENT NEW, BOXED AND FULLY GUARANTEED Order with confidence and pay no more **PROGRAMMABLE SCIENTIFIC** £46.95 Casio FX501F Casio FX502P £66.95 Casio FA1 Adaptor-Cassette Interface £19.95 Casio FX501P with FA1 Casio FX502P with FA1 £64.95 £84 9f Texas 'T157 £28.9!, Texas\*T158 £67.95 Texas 'T158C £86.95 Texas "T159 £176.95 Texas PC100C £176.95 Sharp EL5101 16 Digit Sharp EL5100 24 Digit £46.95 £56 95 £250.00 Texas T158C with PC100C **SPECIAL OFFER** Texas T159 with PC100C £350.00 Includes mains adaptor / charge

 TEXAS ACCESSORIES in stock e.g. Libraries, etc

 Maths/Utilities. Applied Stats/Electrical Engineering
 Each £25.95

 Surveying. Structural Engineering
 Each £25.95

 PL100C Rolls 10 off
 £21.95

 Battery Packs. State model or BP number
 £6.95

 Texas T15 1111
 £28.95

#### **QUALITY WITH FULL GUARANTEE**

<b>Y</b>	
	See Page 11 September E.T.I.
	ML 71
	ML 81
- CASIO	ML82 £19.95
	ML 90 £19.95
	ML 720 £15.95
	ML 831 £12.95
CASIO CLOCK CALCUL	AIORS
MQ6£17.95	AQ 2200 £18.95
AQ1600 new model £15.95	MQ.12
CASIO SCIENTIFICS	
8 DIGIT	10 DIGIT
FX68 £18.95	FX100 £14.95
FX81 £13.95	EX510 £18.95
FX330 £15.95	FX3200 £20.95
	National NS108 £17.95
<b>* ALL PRICES NOW INCLUDE</b>	National NS108 £17.95 V.A.T., POST AND PACKING *
* ALL PRICES NOW INCLUDE Cheque with order or C.C	National NS108 £17.95 V.A.T., POST AND PACKING * 0.D. 75p. Extra up to £100
* ALL PRICES NOW INCLUDE Cheque with order or C.C FREEPOST NO STAMP NEEDED.	National NS108 £17.95 V.A.T., POST AND PACKING * D.D. 75p. Extra up to £100 S.A.E. WITH ENQUIRIES PLEASE
* ALL PRICES NOW INCLUDE Cheque with order or C.C FREEPOST NO STAMP NEEDED CALCULATOR SALES & SERVIC	National NS108 £17.95 V.A.T., POST AND PACKING * 0.D. 75p. Extra up to £100
* ALL PRICES NOW INCLUDE Cheque with order or C.C FREEPOST NO STAMP NEEDED.	National NS108 £17.95 V.A.T., POST AND PACKING * D.D. 75p. Extra up to £100 S.A.E. WITH ENQUIRIES PLEASE







#### **IONISER KIT**

This negative ion generator gives you power to saturate your home or office with millions of refreshing ions. Without fans or moving parts it puts out a pleasant breeze. A pure flow of ions pours out like water from a fountain, filling your room. The result? Your air feels like fresh ocean air, pure crisp and wonderfully refreshing.

All parts P.C.B. and full instructions £10. A suitable case including front panel, neon switch, etc. Available at £8 extra

#### H.E. KITS

Car Booster ZD50 £18; Multi Option Siren ZD36 £10.50; Car Equaliser ZD52 £13.30; Envelope Generator ZD20 £11.79; R/C Speed Controller ZD3 £9.60; White Noise Effects Unit ZD18 £16.85; Track Cleaner ZD12 £7.75; Drill Speed Controller ZD21 £7. All Hobby Kits supplied cases except Z03. All kits contain components as specified plus Texas I.C. sockets where required. Also connecting wire. Special introductory offer to E.T.I. readers, a pack of nuts, bolts, washers,

self-cutting, self-tapping screws supplied with each kit.

## SPECIAL OFFERS

Texas/1.T.1. 1N4148, 100 for £1.50.	
Fairchild FLV ISO Red '2 LEDs 10 for £1; 100 for £7.50.	
Mullard Computer Electrolytics S/T 21,000 U.F. 40V £3.50	)
Daly Electrolytic Capacitors 2000 µ F, 100V	)
I.T.T. BCY 72 Transistors leads pre-formed 10 for 50p	
Varicap Tuners ELC1042 £6.00	)
Varicap Tuner ELC1043 £6.00	)
Philips Scope Tube 5" CV2191/DG-13-2	)
Thorn-Sylvannia Scope Tube 5" SE5J £17.50 (Callers only	)
Toshiba 12" TV Tube 310GAB4 £12.50 (Callers only	)
If you do not have the issue of H.E. which contains the Project, we can supply	

VAT to total order



V Price 50 30p 200 50p 75 40p 100 50p 100 150p 400 190p

Bona Fide Account Orders Minimum £10.00 | Warehouse Open 10-5.30 Mon-Sat | 1,000's of Other Items

6011 AY-5-1013

Please add 50p

Post and Packing

95p 90p

195p 74393

140p

**DISPLAY ELECTRONICS 64-66 Melfort Road** 

Telephone Orders: 01-689 7702/01-689 6800

Thornton Heath, Croydon, Surrey CR4 7RN

**POWERFET AMPLIFIERS** 

Some day all power amps will be made this way!

and very low distortions. Both are conservatively rated and can be used with supplies up to  $\pm$ 70V. One P C B, serves both designs, and an 80 watt unit can be upgraded by the simple addition of components. All units come with substantial heatsink / mounting brackets.

KIT £11.95. BUILT £13.95 KIT £18.85. BUILT £20. †from TW to rated output at all audio frequencies. PFA120, recommended for 4Ω loads.

PDISS

10

10

25

1.0

80

15

100

100

max W

45v-0-45v, 300Va Toroidal Transformer £15 (£2 p&p)

**PFA120** 

Price

85p

80p

55p

75p

340n

340p

750p

1250p

120W into 8Ω, (Vs =± 55V). †THD ≤ 0.005%. S/N 120dB.

KIT £18.85. BUILT £20.85

CA3080E 70p CA3140E 45p

DAC08EN .250p DM2502 555p LM3900 43p MC3401 30p NE529 145p NE555 25p SAD1024 1050p

10500

DAC08EN

Very high quality BO watt and 120 watt designs (by Hitachi) offering

PFA80

CHAN

N

N

٦N

N

'N

Р

N

RD51

BD522

VMP4

VN10KM

VN64GA

VN67AF

2SK134

25.149

35p.

80w into 8Ω (Vs = ± 50V) †THD≤ 0.008%. S/N 120dB.

VDS

max V

60

60

60

60

60

60 2.0

140

140

ID

1.5

2.0

0.5

70

7.0

T/p protected. †our selection. VN/VM 120-page Design Cat. **45p.** Heat clips/sink T0202 **12p.** T092 **8p.** T03

max A

bandwidth

TI 081 290

TL082 2102 2114

4001B

4011B 4013B 4016B

78L12

709

55p 80p

17p 17p 40p 40p

15p 25p 50p 18p

29p 29p

BC338 BC348 BC547 BC548 BC549 BCY33A BD242C BF258 BFT60 BFW22 BFY50 MJ1000 MJ4030 MPI1133

MPU131 TIP29 TIP29A TIP30A TIP31 ZTX108 ZTX314

340p

#### **ETI DECEMBER 1980**

and

Equipment purchased

for cash

All Prices

Include VAT

120

VOLTAGE REGULATORS

Case TO3 TO3 TO220 TO3 Dit A 12 30 10 1.2

Price 110p 599p 50p 110p 35p


BARCLAYCARD

VISA

Type LM309K LM323K 7805 7815 LM723

VAP

Buy it with Access



The 102, shown above, must be the most cost-effective pre-amp available, catering for auxiliary, 2 or 3 head tape and providing a perfect match for any cartridge, moving coil or magnetic, by using our unique low-cost matching card to define the sensitivity and cartridge loading. Prudent choice of components and elegant circuitry give outstanding objective and subjective performance (see Popular Hi-Fr August). The module used in the 202 is multiple generated by a construction of the module used in the available. Top is and subjective performance (see ropular HI-H August). The module used in the 102 is a valiable separately, as are suitable mains supplies and moving coil head amp/modules. There are two matching stereo power amp kits which are supplied with built and tested circuit boards, requiring only straightforward assembly and point to point winng. The new ready-built "D' versions feature separate d.c. supplies for each channel and other refinements which elevate their performance into the super-fic class but which are pet uncorrected in the kits. Our power amp modules and supplies helps applies for each channel and other refinements which elevate their performance and supplies helps applies of the petities. are not incorporated in the kits. Our power amp modules and supplies below enable an amp of high specification to be constructed.


**\* COMING SOON: ACTIVE CROSSOVERS \*** 102 pre-amp: module only £63.50; built £92.00

45W channel: kit, P2, £100.50; built, 202D £151.00 110W/channel: kit, P4, £126.00; built, 204D £185.00



We also build rack mounting power amplifiers, sub-assemblies and special modules to individual specifications. Please telephone with your enguiry.

#### NEW DELUXE SPEAKER KITS



PRICES PER PAIR INC BAFFLES

PRICES PER PAIR INC BAFFLES Have you wondered why the existing sources of speaker kits offer a bewildering choice of systems, particularly combinations of 200mm bass unit and tweeter? Don't they know which ones are best? If so, why bother with the rest! Well we have sorted out these super kits so you can order in confidence, knowing you get our full endorsement of their performance and value. The kits incorporate professionally finished front baffles with the drive units already mounted so all the fiddly work is done for you. All that is left to do is to make a simple box. Crossover networks, foam and terminals are included Systems 1 and 2 use a 200mm bass and 25mm dome tweeter from Son Audax, System 2 being a reflex design that we enthusiastically recommend. System 3 is a competitive 3-way I.B. using Seas sand mid with a Son Audax tweeter, cleverly incorporating a stand at the bottom of the enclosure, as does System 4, undoubtedly the best kit on the market, using a Volt 250mm bass driver with a 250mm ABR on the rear baffle (also supplied), a modified Peerless mid and Son Audax tweeter. We will also be retailing selected drive units at competitive prices, e.g. Son Audax 200mm bass, 20825J4 £13.50; 25mm tweeter, HD 100025, £9.00. All our prices include V A T and delivery. Export no problem — please send for a specific

All our prices include V A T and delivery. Export no problem — please send for a specific quote by return. All equipment can be wired for 110V mains. Please send a large S A E, or dollar bill for our full information and review reprints.

SWEDEN: LJUD HI-HI, SÖDRA KASERNGATAN 14 B, S291 33 KRISTIANSTAD. USA: OX DISCO, BOX 123, CLAYMONT, DELAWARE 19703, 8 ALBION ST. LEIGESTER Tel. 546198



35 High Bridge, Newcastle upon Tyne Tel: 0632 26729

thandar

MULTIMETER

**Test Equipment from Sinclair Electronics** 



#### PDM35 DIGITAL POCKET MULTI-METER

LED DISPLAY DC volts (4 ranges) 1mV to 1000V AV volts 1v to 500v DC current (6 ranges) 1nA to 200mA Resistance (5 ranges) 10 to 20MEG0 £39.95. AC adaptor £4.25. Padded carrying case £1.95. MN1604 Battery £1.28. Size 157x76x32mm

PFM200 frequency meter. LED display Range 20Hz to 200MHz Accessories as for PDM35 Size 157x76x32mm £57.95.

DM235 BENCH-PORTABLE DIGITAL





# DM350 & DM450. BENCH-PORTABLE

MOLTIMETER LED display DC volts (4 ranges) 1mV to 1000V AC volts (4 ranges) 1mV to 750V DC current 1µa to 1000MA Resistance (5 ranges) 10 to 20MEG0 £60.98. Carrying case £8.95. AC Adaptor/Charger £4.25. Rechargeable battery pack £8.95. Size 255x148x40mm

**DIGITAL MULTIMETERS** DIGITAL MULTIMETERS DM350.3½ digit LED display £83.95, DM450.4½ digit LED display £114.95. Both provide six functions in 34 ranges. DC voltage 10µV to 1200V (100µV on DM350). AC voltage 100µV to 750. DC current 1AA to 10A. AC current 1AA to 10A Resistance 10m0 to 20m0 (100m0 on DM350). Carrying case £8.95. AC adaptor /charger £4.25, Re-chargeable battery pack £8.95. Size 255x148x40mm.



#### SC110 LOW POWER PORTABLE OSCILLOSCOPE

The SC110 has a 10MHz bandwidth and sensitivity down to 10mV per division. Full trigger facilities are provided including Bright line and Auto with TV line and frame filtering £159.85.



#### **TF200 FREQUENCY METER**

**TG105 PULSE GENERATOR** 

LCD display The TF200 measures frequencies from 10Hz to 200MHz with a resolution of at least 1ppm (typically better) across the whole measurement range  $\pounds 166.75$ .

The TG 105 is a mains operated 5Hz to 5MHz pulse generator with independent TTL and 500 variable outputs Period and pulse width are each selected by a 6 position range switch pilos vernier control £98.75.







n n st is

We welcome to

ABCI AVCARD

VISA

140

CALSCOPE SUPER 6 £186.30 A portable single beam 6MHz bandwidth oscilloscòpe with easy to use controls. High gain to 10 mv/cm and wide time base range from 1 µs to 100 ms/cm. Full specification to request. Professional scopes you can afford

**CALSCOPE SUPER 10 £251.85.** A dual trace 10MHz instrument of the very highest perfor-mance and quality. It has an accuracy of 3% which is achieved by the use of built-in stabilised power supplies which keep the trace rock steady over a wide range of mains lluctuations. Full specification on request

Please write or phone for illustrated brochure giving full technical specifications for any of the thander' products





#### TTL CNOS TALS LEDS RONICS ECT R EI



PCB OFFERS (1A) 100 bit shift register PCB, 115mm × 94mm containing 9 × 7491, 6 × 7496 and 1 × 7441. Terrific bargain 85p, p&p 30p Data General Nova 3 PCB 4K memory £40 each + £2 p&p MULCORNER

MPU CORNER 2122 (200ns). £3. 2114 (450ns) £4.50.

Texas Instruments. 2716 single rail. Brand new. Full spec. £6.95 each p&p 25p. 2708 (400ns) £4.50.

MK 1002P (dual 128 bit Shift Reg) 35p. LM711CH (Voltage Comparator)

30p. (All Full Spec)

2526 Character Generator (64 × 9 × 9) £2.95 + data & p&p 25p. MM5240 AA/J Character MM5240 AA/J Character Generator £3.50 + data. p/p

International rectifier SOLID STATE RELAY type A2402. Out-put 240 VAC 2.5 amps input 90-240 VAC/45-200 VDC £6.00

p/p 25p D TYPE CONNECTORS 9 Way: sockets (solder) 55p. 15 Way: wirewrap plugs only 75p. 50 Way: skt (wirewrap) €1.65 50 Way: skt £1.45, p&p 25p. 50 Way: skt £1.45, p&p 25p. 25 Way Male to Female with covers plus minimum 1 metre of cable (12 way) £4.00 each p/p 35p

COVERS 25 Way: **75p** (plastic), p&p 25p 37 Way: **90p** (plastic), p&p 25p DISPLAYS

HP 5082 4 digit DIL display full spec £1.50 each, p&p 25p. Large quantities POA MAN 72 7 seg CC £1.25, p&p 25p. Burroughs Panaplex 9 Dig. 25p. Burroughs Panaplex 9 Dig. + skt and bezel £1.00, p&p 25p LED 3 Digit DIL 55p, p&p 25p. Bowmar 9 digit .1 in LED with red bezel. (As used in calculators). £1.00 + 25p p&p

SUPERSAVER 1 Ribbon Cable Headers 16 DIL Jermyn, gold plated, with cover 45p. p&p 25p

45p, p3p 25p. Analey Header plugs. 14 Way 75p. 16 Way 95p. 24 Way £1.80. (Insulation piercing type). p/p 25p. Analey 1/O Header plugs. .1in 26 Way 65p. 26 Way (right-angled) 85p. 40 Way £1.00 p/p 25n angle 25p.

SUPERSAVER 2

SUPERSAVEN 2 Tantalum Capacitors 25 volt. 4.7 uF, 14 for £1.00, p&p 25p. SUPERSAVER 3 PRICE SMASH FND 500 .5in. LED displays, full spec 50p each, p&p 25p. large quantities POA. SUPERSAVER 5

SUPERSAVER 5 Battery eliminator 6VDC 200MA 240V AC input ideal for calculators, radio, etc., give away price 95p each. Large quantities P.O.A. p&g 35p. SUPERSAVER 6 RS 338-383 Miniature Decade Thumbwheelswitch. £1.65, p&p

25p. SUPERSAVER 7 SN74116 Dual 4 Bit letch 75p,

p&p 25p. SN7418 Arithmetic Logic Unit. 80p, p&p 25p. SN74194 4 Bit Register, 50p p&p

25p. SN74198 8 8it Shift Register, **75p** 

p&p 25p. SUPERSAVER 8 ITT 4cx 250b brand new full

spec £7.50 each p&p 25p. SUPERSAVER 9 5 digit 7 segment DIL LED .11" displays 4 for £1.50 p/p 25p. displays SUPERSAVER 10

9 way male / female connector, ELCO 8129, 0.1 inch pitch, gold-plated PCB mounting, ideal for bussing two PCBs together. Superb value, 35p, p&p 25p. SUPERSAVER 11

74LS266 50p. 74LS245 £2.40. 74LS240 £1.00. 74S260 35p. P&P on all above 25p.

SUPERSAVER 12 TMS 3128NC Static shift register

£1.50, p&p 25p. SUPERSAVER 14

SUPERSAVER 14 Recording Designs Ltd digital cassette deck. 50-100 Baud RS232 240V input. A professional superb deck. 668.00, p&p £2.00. SUPERSAVER 15 5K multiturn trimpots, PCB moun-ting, per box of 14 £2.50, p&p

25p SUPERSAVER 16

Yet another star bargain. Astec UM111E36 modulator 65p each, p&p 25p

LEDs (Full spec.) TIL209, red 10p. 0.2in, red 12p. 0.2in, green 28p. 0.2in, yellow 28p. RL54 red Axial lead. 15p.

P&P on all above 25p VERNITRON Ceramic filters type FM4 10 yMHz 45p, p&p 25p. TRANSISTORS, BD236 40p, BC183L 10p, BF195 10p. BC1831 10p, BF195 10p. TBA 810S, with data, 85p, 4-way Dil switches, **75p**. MC1303 Dual Stereo preamp with data, £1.25. 7in. Nylon cable ties 100 for £1.50, All p&p 25p. NEW SN76477 (Yes, back in Netb) Switch Construct D( Train

stock). Sound Generator IC (Train., plane, explosion, laser gun, etc.). with data £3.25, p&p 25p. PCB KEYBOARD, 65mm X 82mm, 18 key Clickers less Key tops, ideal Hexadecimal use 35p,

tops, ideal hexadecime, det and psp 25p. CAPACITOR SCOOP. 1.600uF at 10v, 160uF at 25v. Axial lead. 2 dozen for £1 + 25p p&p. MINI FANS 80mm X' 80mm approx. 115v. Brand new, £4.50 

22 pin low profile dil socket, gold plated. 12p EACH p&p 25p

Just arrived. ITT 2082 Data Just arrived. ITT 2082 Data Modern. Brand new and boxed, with manual. 600/1200 Baud. Data Modern to CC ITT. V24/ RS232C. Channel centre frequencies 1300 and 1700Hz (600 Baud). Synchronous or (200 Baud). Synchronous or vnchronous operation over 2 or 4 wire, switch or dedicated lines, built in self and lines test functions. Some of the best equipment we have ever obtained, £115.00 each, p&p £3.00. (Fraction of original

cost).			
IC H	OLDER	S (Low-profil	e)
8 Dil	12p	14 Dil	15p
16 Dil		18 Dil	
22 Dil		24 Dil	35p
28 Dil	45p	All p&p 3	5p
WE ST	оск а	vast range of	TTL,
CMOS,	some	74LS. MĬNIAT	URE

TOGGLES etc **PSUs.** We have a large stock of power supplies at very realistic

prices (callers). RELAYS RELAYS ITT 700 ohm Single pole changeover, 45p. Banor resettable double pole changeover 12V £1. Both p&p 25p. CIRCUIT BREAKERS

4450v AC 65v DC 0.5A 50p; ditto 7A 80p, p&p 25p. ALLEN KEYS, 7/16in 5p; 12 for

ALLEN KEYS, 7/16in 5p; 12 for 50p; p&p 25p. ASR33 (with tape punch reader), generally overhauled. £185.00 inc. of VAT.

**CENTRONICS 101A Dot Matrix** 

printer. Fully overhauled. 165 char/sec. £450.00 inc. VAT. Carriage at cost. As above dual aded 300 char/sec £650 inc. VAT

C.P.U. TYPE 10660. These de vices are brand new, supplied with comprehensive, data sheet for experimental use or hang them on your Christmas tree! **4 for £1**, p&p

#### TELEPHONE: UXBRIDGE 55399

ICL POWER SUPPLY (ex ICL POWER SUPPLY (ax-change units) 240V AC input. Output +24V at 2 amps DC, -24V at 2 amps DC (adjustable to 12V) +5V at 4 amps DC -100V DC and 6.3V AC. £12.00, Callers only.

Terms cash with order (official orders welcomed from colleges. etc). All enquiries s.a.e. please. All prices inclusive of VAT, unless otherwise stated. **Postage** as shown per item. FOR THE PROFESSIONAL

USER. CP Clare Keyboard switches with buttons (blank) 65p ch p&p l each p&p 25p. BURROUGHS keyboard, 96 key

station. On-board crystal and TTL. Brand new and boxed. 500mm × 190mm. At the time of advert no data. No keytops at all. Clare pender. Reed switches. Bargain £12.00 each,

PLEASE DO NOT ORDER GOODS FROM OLD ADVERTS. PHONE BEFORE ORDERING.

## SURPLUS STOCKS PURCHASED FOR CASH LB ELECTRONICS

**11 HERCIES ROAD** HILLINGDON, MIDDLESEX UB10 9LS, ENGLAND All enquiries s.a.e. please

Pelephone answering machine service out of business hours. New retail premises, now open Mon, Tues, Thurs, Fri, and Sat, 9 30-6,00 Lunch 1-2,15 week. days. Closed all day Wednesday. We are situated just off the A40 opposite Master Brewer ALL PRICES





443A Millbrook Road Southampton SO1 OHX All prices include VAT @ 15% — just add 40p post

#### SLIDER POT SCOOP!!!

Made by Piher types PL40CP & PL60C Silly prices for superbigoods!! PL40CP - 69×16×9mm 40mm slide length 220R 2k2 or 10k lin only. Prices (any mix) 1/24 20r; 25:29/17:10.10k - 14e

prices for supero groups. Pt40CP – 69×16×9mm 40mm slide length 220R 2k2 or 10k lin only Prices (any mix) 1 24 20p; 25-99 17p; 100+ 14p. Pt60C – 84×10×7mm 60mm slide length 5k 10k 22k and 100k log only Prices (any mix) 1 24 25p; 25 99 22p; 100+ 17p.

BUZZERS, MOTORS

**& RELAYS** 7401 Powerful 6V DC buzzer all metal construc-tion 50mm dia ×20mm 70p. 2402 Miniature type buzzer 6 9 or 12V only 22×15×16mm Very neat 53p 2450 Miniature 6V DC motor high quality type 32mm dia ×25mm high with 12mm spindle Only £1. A372 Audble Warning device – solid state event

Only **F1**. A372 Auduble Warning device — solid state circuit drives high efficiency transducer to give high output Voltage regid 418V Can also be driven direct from TTL or CMOS Module size 45x21x12mm Comprehensive data supplied **st sn** 

45×21×12mm: competence **£1.50** W892 Heavy Duty 12V relay ideal for car use — single 15A make contact. Col 25R in sealed metal can with mounting bracket **85p**. W890 DIL Reed relay SPC0 2 4-10V 200R coil

#### **REGULATED PSU PANEL**

Exclusive Greenweld design — better spec. Than anything on the market being offered at the price Panel  $110 \times 82 \times 33$  mm high contains all com ponents including bridge rectifier and smoothing capacitor. Ready built and tested — just add a 30V 2A transformer and two ports for a fully variable voltage and current supply.

SPEC Output voltage 0.28V Output current 20mA 2A Source impedance OR1 Dpen circuit ripple 10mV

Send SAE for full details of the many ways this useful module can be used together with price list of parts for various options. Only £6.75

1N4004 & 6 DIODES

Special purchase of 1A rects Russian made Packed in boxes of 300 £8.50 per box 4 boxes £30.00; 10 boxes £75.00 DISC CERAMICS

DIGU LENAMILO 0 220F 12V 9mm dia Ideal for decoupling 100 for 62.75; 1000 620.00. 0 050F 12V 15mm dia 100 61.50; 1000 612.00, Pack of disc ceramics assorted values and voltages – 200 for 61.00

and voltages - 200 for £1.00 TRANSFORMERS

#### imary 50V 20A sec £20.00. Mains pri A sec £30.00; 20A £40.00. 110V

1107 to a sec £30.00; 20 A £40.00. P.C. ETCHING KIT Mk IV The best value in etching kits on the market — contains 100 sq ins copper liad board. The Ferric Chiorde Etch resist pen abrasive cleaner two miniature drill bus etching dish and instructions All for £4.95. All for £4.95. 1981 CATALOGUE

1901 GATALUGUE Now in the process of compilation available NOV 75p will reserve you a copy sent as soon as printed

#### BULK SUPPLIES

BULR SUPPLIES All new full spec, devices, Prices are ( minimum of 100 of any one device exclude VAT, which must be added at 1 Minimum order value from this secti £10+VAT+post. VAT receipt on request

RESISTORS carbon film 1R 10M (10% 
 mesistrons

 Min
 %W 5
 catbon film
 1R 10M (10 %)

 1M) all £6.00
 1.000
 The following values only at £3.50
 1.000

 Value 4R7 BR 39R 56R 220R 1k
 1.8k
 33k
 39k
 47k
 220k
 390k
 560k
 6

 820k
 47k
 220k
 390k
 560k
 6

#### MIN. PRESETS

MIN. PRESETS 0 1W miniature type open construction values from 100R to 1M vertical or horiz mounting Al at .042. The following values only at .03 470RV 47 500RH 1kH 1kBH 2kV 2k2H 2k5H 4k7 Also some Piher enclosed type at .042 15 200RH 2kV

POTS 5k lin: 100k lin: 220k lin: 500k log: 1M lin with std. bush and spindle: .14.

ELECTROLYTIC CAPS E 2 2 2 6 3 A 4 7 10 R 4 7 25 R 4 7 50 R 10 25 R 10 25 R 10 25 R 10 25 R 10 100 R 15 40 A 22 25 A 22 63 A 4 7 22 63 A 4 7 4 6 A 
 47
 63 R

 100
 6 3 A

 100
 35 R PC

 220
 16 A

 220
 16 A

 220
 25 R

 220
 70 A

 330
 100 A

 470
 16 R

 470
 100 RC

 1000
 63 A

 2000
 63 A

 2000
 10 A

 2000
 25 A
 .028 .032 .022 .028 .034 .030 .032 .022 .035 .040 .042 .030 .021 .025 .027 .040 .022 .015 2200 10 A .080 2200 25 A .280 2200 40 RC .350 1300 10 A .090 1300 25 A .180 1700 10 A .100 4700/25 RC .250 4700 40 RC .35 10000/15 RC .250 .21 4001,17 4011,17 51 signal diodes like IN4148 by 1 on bandoliered resls of 10 & 280 (1 b) £10; IN4002 £25 /k IN4006 £34 k IN4007 £36 k Ge signal diode OK14 £20 k SCRs 2P4M (C1060) 4A 400V.26 2N5060 BA 30V .15 CR201 1A 200V.18. 25 A 47 47 47 .032 35 R 40 A .038 R = radial leads A = axiał leads RC = tag ended car R PC - short radial leads for PC mounting

ETI DECEMBER 1980

**BUY A COMPLETE RANGE OF COMPONENTS AND THESE** PACKS WILL HELP YOU

ALL PACKS CONTAIN FULL SPEC BRAND NEW MARKED DEVICES — SENT BY RETURN OF POST VAT INCLUSIVE PRICES

K001 50V ceramic plate capacitors 5% 10 of each value 22pF to 1 000pF total 210 £3.69. K002 Extended range 22pF to 0 1 µF 330 values £5.53

 £5.53.

 K003 Polyester capacitors
 10 each of these values

 0 01 0 015 0 022 0 033 0 047

 0 068 0 1 0 015 0 022 0 33 0 47μ, 110

 altogether for **65.07**.

 K004 Mylar capacitors min 100V type 10 each all values from 1 000pF to 10,000pF Total 30 for **64.05**.

 K007. Flectrolitic capacitors capacitors capacitors capacitors capacitors

tor £4.05. Electrolytic capacitors 25V working small physical size 10 each of these popular values 1 2.2.4.7.10.22.4.7.100µF Total 70 for £3.59, K008 Estended range as above also including 270 470 and 1000µF Total of 100 for £6.162, K004 Estendie starbor illion 5% resistors CR25 or K014 Dianau Seatbor IIII 5% resistors CR25 or Seatborn Singer Seatborn 100 for 56.165 K022 Estended range Total 850 resistors from TR10 10M £8.50.

K041 Zener diodes 400mW 5% BZYB8 etc. 10 of each value from 2 7V to 36V E24 series Total 280 for £16.37.

#### CALC CHIPS 60p!!! New full spec supplied with data Type MK50321 - full function inc memory Only 60p

DISPLAYS

B and 9 digit 7-segment bubble type for above chips — most have minor faults, dud segment, etc Mixture of 2 or 3 different types with data 5 for £1.00

NICADS Ex-equip size C approx £1 each; 10 for £8.00

**COMPONENT PANELS LUMPONENT PANELS** 2525 Contains 11 800mA 60V 2N5061 SCRs 11 6V8 zeners 11 1N4004 diodes plus Rs. Cs. ec Only £1. 2529 74 Senes ICs — Gates and complex logic 20 asstd ICs on panels £1; 100 ICs £4. 2577 2 SKV redet relays 6 x 250.30 or 252.30 6 x 400V rects plus Rs Only 50p.

TTL, LINEAR, OPTO

HIL, LINEAH, UPIO All new tull spec – Farchild SGS TTL 5400, 5401 5402 5403 5404 5405 5410 5421 5430 5450, 5451 5435 5460 – All 12p ea. 5470 5472 5474 5475 5476, 5480 5486 5490 54107 54121 54122 – ell 20p ea. 5482 54126 – 40p ea. 0thers (745 H) on B. Li 2 (345 please) LINEAR. 9665 or 9666 7 x 50V Darlingtons in 16 OLL 609; 75452 or 4 dual perph driver 709; XK 1444 7 CMOS P-channei buffers 15V 16 DIL 24a.

24p. OPTO. Isolators FCD831 60p; TIL115/118 60p; FPE100 106 Infra red LEO £2.50; FN0847 7 seq 0.8" (A £2.00; FN0850 CC £2.00, (Data on request for linear & opto devices)

#### **VEROBLOC BREADBOARD**

New from Verolithis versatile aid for building and testing circuits can accommodate any size of IC Blocs can be joined together. Bus strips on X & Y aris — total 360 concertion points for usef 41.15

	axis - total 360 connexion points for just £4.15.
	POLYESTER CAPS
for a and 15%. on is t. over ) per 4k7 680k	OI         400V         C296         .025           01         250V         C280         .025           022         400V         C280         .025           22         250V         C280         .035           22         250V         Advance         .035           22         250V         Advance         .035           22         250V         C280         .055           47         250V         C280         .055           47         250V         C280         .055           15         63V         Flimcap         .065           2         160V         C280         .055           2         160V         Virma MK         .15           3         100V         Virma MK         .15           47         100V         C281         .195           47         100V         Wirma MK         .235
n All	6.8 100V Wima MKS .285
zontal	LEO's TANT BEADS
0 <b>R</b> H 7H 50RV	3mm red         .055         5mm yellow .09         1         5         35         .06           3mm yellow .08         5mm green .09         3         3         2         .08           3mm green .08         3mm clips .02         10         25         .15           5mm red .06         5mm clips .02         .02         10         25         .15
n Ali	MINIATURE CERÂMIC CAPS Thompson CSF miniature type in the following values 3 9pF 4 7pF 22pF 33pF 47pF 47pF 68pF 82pF 100pF 560pF 2700pF† All 5% except 10 % ±20 Å
.045 .020 .035 .055 .065	Prices         up to 82pF         €7         1000           100pF         €9 - 1000         560pF         €5         1000           560pF         €5         1000         2700pF         €9         1000           Samples on request (sae please)         5         1000         1000         1000
.075 .075 .085 .080 .150 .230	Mullard min. ceramics         £7,1000           330pF 5% 100V         £8/1000           330pF 2% 100V         £8/1000           330pF 10% 100V         £13/1000           Stetner min.ceramics         330pF 5 ∧ 63V
.280	022uF 63V €14/1000 Lemco 047uF 63V €16 1000
.280 .350 .090 .180	SEMICONDUCTORS 741.12 555.19 7401.08 7405.09 74L74 .21 4001.17 4011.17 S1 signal drodes like 104148 w U to photograd case of 20 6 59 of the

## See July sladyt for transistors lisend sale for latest bulk buyers list

LCD QUARTZ WATCHES

Special Offer Gent's LCD Alarm Slim Gent's Chronograph Gent's Alarm Chronograph Only £7.50 £7.50 £10.50 Musical Alarm Chronograph. Plays Yellow Rose of Texas Slim Musical Melody Alarm Chronograph Centics Econotics I CO £13.25 £13.25 Gent's 5 Function LCD Ladies' 5 Function LCD Ladies' 5 Function Sugar-coated oval face or square face Silver or gold colour £4.50 £5.50 £8.25 Ladies' Dress 5 Function, oval or square face, silver or gold colour Christmas Stocking Filler, digital Mickey Mouse watch Ideal for the kids Add 35p P & P to all items Gent's Quartz Analogue with Calendar £9.50 £7.00 £18.95 Money-back guarantee if returned within 14 days **D. K. SUPPLIES 5A** HALFPENNY LANE



#### PONTEFRACT. W. YORKS All goods carry 12 month guarantee (S A E for fuller list and brochure) Prices include VAT

1825

# PLEASE MENTION ETI WHEN REPLYING **TO ADVERTS**

# **QUESTION?**

- 1. Is your hobby home computing or electronics? 2. Do you understand the application of IC's, Transistors,
- Diodes, etc?
- 3. Have you used or applied analogue or digital techniaues? 1
  - Are you applying TTL Logic to your home computer?
- 5. Are you programming your home computer using simple software techniques?

If the answer is YES to any of these questions then why not consider turning your hobby into a career - applying your knowledge to servicing electronic equipment ranging from basic terminals and data processing machines through to advanced micro-processor systems.

We will train you through to advanced technology at the company training school, fitting the individual in at their own level.

We have vacancies over the whole of the U.K. especially in the London area, with the successful applicants working from home, usually in a radius of no more than 60-70 miles

We supply all tools and test equipment, plus a company car which is available for private use.

If you are interested, then why not contact Mr. C. Marklew on 0249 813771 to discuss your own career opportunities in confidence, or write to:

# **KODE SERVICES** IMITED Station Road, Calne, Wiltshire

# ETIPRINTS


ETIPRINTS are a fast new aid for producing high quality printed circuit boards. Each ETIPRINTS sheet contains a set of etch resistant rub down transfers of the printed circuit board designs for several of our projects. ETIPRINTS are made from our original artwork ensuring a neat and accurate board. We thought ETIPRINTS were such a good idea that we have patented the system (patent numbers 1445171) and 1445172).

				- PARTS LIST ·				No. of Concession, Name
Show the la	vn below is the lis ast year's ETIPRIN	ting for TS.				I	Earlier sheets are av ring for	ailable, details.
038	Buffer Moving Coil Preamp Process Controller	Jan 80	040B	ETI 80 PSU Tuning Fork Filter Coin Toss	Feb 80	042B	Touch Dimmer, Battery Charger RC Guardian (Top,Bottom)1&2	Apr 80
039A	Hum Filter Logic Probe	Dec 79	041A	ETI Audiophile ETI VCA Signal Trace ETI HC	Mar 80	043	IR6O preamp, Receiver, PSU, Servo Tester, VU – PPM	May 80
039B	Long Period Timer Rain Alarm Toucn Switch Flash Trigger Pseudo Random Noise Gen	Dec 79	041B	Electromyogram VCM Heater Controller	Mar 80 Apr 80	044A	IR60 Function Board (Top & underside) Control Circuit, Line Transmitter, Tape Response Meter Ohmmeter	June 80
039C	Function Generator	Dec 79	042A	300W Amp Module	Apr ou	044B	FM receiver	June 80
040A	ETI 80 - VCO and VCLFO	Feb 80	033	Fuel Level Monitor, Alarm, Screen Controller Dynamic Noise Reducer	Sep 79		PSU & Monitor Amp Drum Synth (function board)	

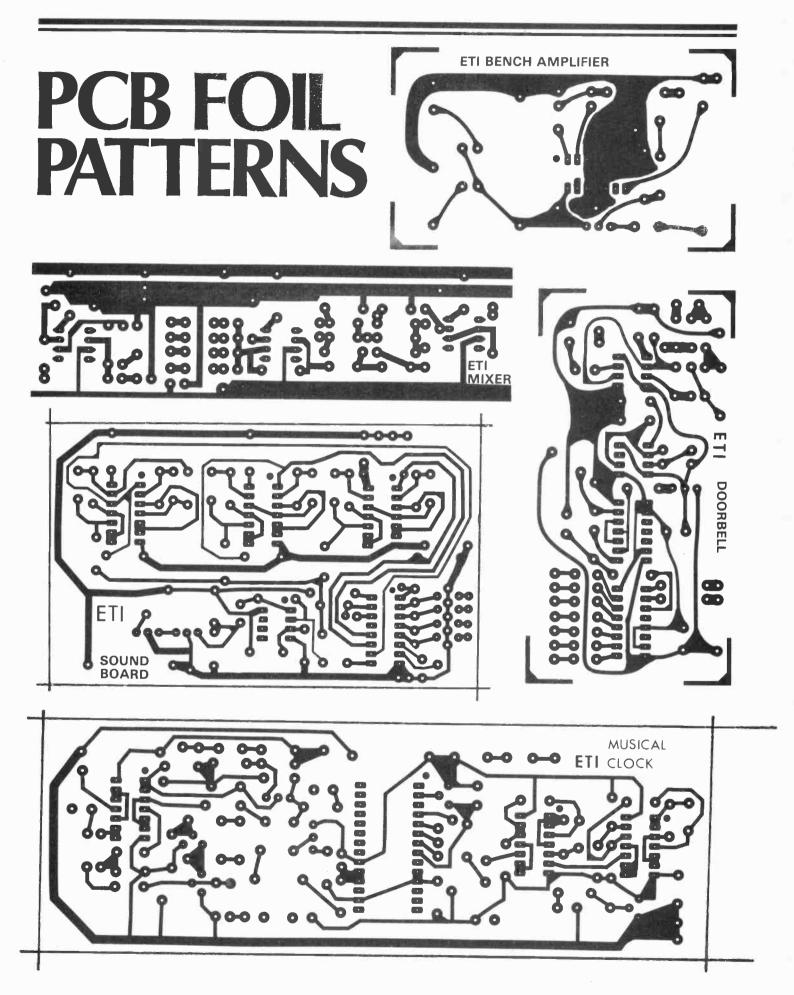


Lay down the ETIPRINT and rub over with a soft pencil until the pattern is transferred to the board. Peel off the backing sheet carefully making sure that the resist has transferred. If you've been a bit careless there's even a 'repair kit' on the sheet to correct any breaks!

BUY LINES ORDER TODAY Send a cheque or PO (payable to ETI Magazine) to ETI PRINT, ETI MAGAZINE 145 Charing Cross Road, London WC2H DEE. Price £1.20p.



ETIPRINT



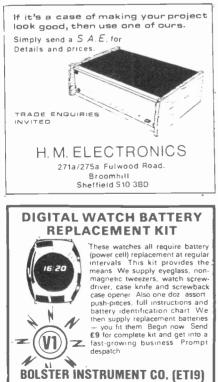




**OSCILLOSCOPE £12.** Easy-build converter plugs into TV aerial socket and converts to large screen oscilloscope. (Components cost under £12). Circuit and plans £3. — Kerr, 27 Coles Road, Milton, Cambridge, CB4 4BL. (Callers by appointment.)

**TRANSFORMERS MANUFACTURED** to specification, many popular types ex-stock. Fast turn around on volume production. Send enquiries to Louth Transformers, Queen Street, Louth, Lincs. Tel: (0507) 606436.

**OVERSEAS MERCHANTS ATTENTION.** Doorbird sings out a warning when doorknob is touched. Entry-alert plus burglar alarm. IC new design. Reliable long-lasting battery. Sample £3.75. Details: G.P.O., 12022A, Hongkong.



11 Percy Avenue, Ashford, Middx. TW15 2PB







6" x 16" 3 pieces for £1 + Post 50p PAXOLIN INSULATION BOARD

1/32" 5" x 16" 8 pieces for £1 + Post 50p 1/16" 5" x 16" 5 pieces for £1 + Post 50p FRONT AND REAR PANEL TRANSFER SIGNS

All standard symbols and wording Over 250 symbols, signs and worlds. Also available in reverse for perspex, etc. Unoice of colours, red, blue, black or white Size of sheet 12" x 9" Price £1.20.

#### GRAPHIC TRANSFERS WITH SPACER

ACCESSORIES Available also in reverse lettering, colours red, blue, black or white Each sheet 12" x 9" contains capitals,

black or white Each sheet 12" x 9" contains capitals, lower case and numerals %" kit or '4" kit, £1.20 complete State size All orders despatched promptly.

All post paid Shop and Trade enquiries welcome Special Transfers made to order E. R. NICHOLLS

P.C.B. TRANSFERS DEPT.ET12 46 LOWFIELD ROAD, STOCKPORT, CHESHIRE 061-480 2179

A DECEMBER OF THE OWNER ADDRESS OF THE OWNER ADDRES
CENTURION
ALARMS
BURGLAR ALARM EQUIPMENT
AT UNBEATABLE VALUE
100: ALÄRM TRIGGER MODULE, 100% Solid State Battery operation Pos & Neg Tings N/C Lor 4-wire contacts N/O for Mats, etc. One Amp Switching Capacity. Only 210: Quality. White Flush fitting 4-wire MAGNETIC REED CONTACT + matching magnet 220: Surface 4-wire MAGNETIC REED CONTACT E1.50 240: PRESSURE MAT, Standard size 4-wire 30% 15% £2.20 250: PRESSURE MAT, Standard size 4-wire 30% 15% £2.20 260: PRESSURE MAT, Standard size 4-wire 30% 15% £2.20 360: VIBRATION DETECTOR, Pendulum type in Vory Case with contacted Lid + solf-adhesive backing Adjustable sensi fittiy £3.50 360: SIX INCH UNDER DOME BELL 26: 95 360: SIX INCH UNDER DOME BELL 26: 95 400: DECOY P.V.C. BELL COVER 400: DECOY P.V.C. BELL COVER 56: 60 Nota All equipment operates on 12 Volts DC. 710: SCOOP Offer SMOKE ALARMS, Self-contained Ionisation Type (1: 5% obscurstori) with Iow battery warning at the UNREFEATABLE PRICE of only £8.75 While Stocks LestIt!
No Minimum Order. No Minimum Order. Newskein Livo SA E for Full Listo CENTURION ALARMS & ELECTRONIC SALES, Dept. HE, 255 Waterield Road,
Huddersfield, W. Yorks HD5 9BE.

**OPTICAL FIBRES** carry light. Tough, wirelike, excellent for communications, lighting, electrical isolation, etc. Introductory pack totals sixteen feet of four assorted types, plus illustrated guide. Send £3.55. Quantum Jump Ltd., 53 Marlborough Road, Tue Brook, Liverpool 13.

**ZX80 BREAKOUT**—a genuine continuous non-flicker game—a superb achievement in 1k memory—listing and details £4.00, or send s.a.e. for list of other ZX80 specials to: K. Macdonald, 26 Spiers Close, Knowle, Solihull, B93 9ES.

**PRINTED CIRCUITS.** Make your own simply, cheaply and quickly! Golden Fotolak Light Sensitive Lacquer — now greatly improved and very much faster. Aerosol cans with full instructions. £2.25. Developer 35p. Ferric Chloride 55p. Clear Acetate sheet for master 14p. Copper-clad Fibre-glass Board approx. 1mm thick £1.75 sq. ft. Post/ packing 60p. White House Electronics, Castle Drive, Praa Sands, Penzance, Cornwall.





BURGLAR ALARM Component Catalogue out now. Ring: C.W.A.S. 0274 682674.

**SMALL REED SWITCHES** 10p. Magnets 8p and 15p. Reed Relays, 6v, 9v, 12v, 40p. 30 Untested i.c.s. 35p. Postage 22p. Grimsby Electronic Components, Lambert Road, Grimsby, Humberside. List 15p.

**ZX80** Softwares, Hangman, Dice, Mastermind, Fruit Machine, Dog and Cat, Lunar Landing, all £1 each or 6 games for £5. Enclose own cassette or 30p. Stephen Wan, 121 Woodbine Avenue, Wallsend, NE28 8HE.

**150 ASSORTED RESISTORS £1.** 100 assorted capacitors £1, 100 IN4148 £1. P. and P. 20p. S.a.e. lists of components, mikes, meters. Dept. T, D.B. Products, 1 Holly Tce., York, YO1 4DS.





**£99 SYNTHESISER DIY.** Professional results, easy-build. S.A.E. Dewtrion, 254 Ringwood Road, Ferndown, Dorset, BH22 9AR.

MIXED. 100 Transistors £3.50. 25 ICs £1.50. Post paid. Valves. Early radios. Various electronics. Lists 15p. Sole Electronics (ETI), 37 Stanley Street, Ormskirk, Lancs. L39 2DH

THREE WISE OFFERS FROM KLIFCO! 60w. Fibreglass Modules (60v.)  $\pm 9.95.$ Quality Stereoamp Chassis 60 + 60w.(60v.), protected  $3\Omega$  min, din sockets, controls, selector/vc, etc.,  $\pm 9.95.$  60w. complete Hi-Fi Amplifiers (240v.), stereo/case/ knobs/magnetic pickup/everything,  $\pm 24.00.$  All new, inclusive, tested + data. Leaflets s.a.e.! Klifco Electronics, 1 Regent Road, Ilkley, W. Yorkshire. Merry Christmas Folks!

NASCOM-2, 32k, Nas-pen, Graphics, Rom, PSU, in micro case. Disagreement with solicitor forces sale, £450. Phone Erith 32835.



Original transistors and integrated circuits for all types of 40/120/24C etc. channel rigs.

McLAUGHLIN ELECTRONICS 44 Carlisle Road Londonderry Northern Ireland BT48 6JW Tel. 0504 65002



# ASSISTANT FILM RECORDISTS MANCHESTER

To work in sound transfer and dubbing areas operating sound recording and reproduction equipment for a wide range of programmes. Some mobile film recording work involved. Candidates must have professional experience and practical knowledge in this field, current driving licence and normal hearing.

Salary: £5,425-£6,725 p.a. (starting salary in accordance with qualifications and experience).

Candidates lacking experience may be considered for appointment as TRAINEES at a starting salary of £3,865. p.a.

Relocation expenses considered.

Contact us immediately for application form (quote ref. 2390/ET and enclose s.a.e.): **BBC Appointments, London W1A 1AA. Tel:** 01-580 4468, Ext. 4619.



	N ELECTRO					
SPEAKER	AUDIO LEADS	1.00	102 000	80108		
Ω – 1½" £1	5 Pin Din Plug to 5 Pin Din Socket B FY					
PP3 CLIP 18p	4 x (Phono Plug 50 each.	20p NE555				
100 NEISTONS	EARPHONE ON	limer 19				
85p		Plug	Socket	74.1		
BPC0 NOCKER 22p	5 Pin Din 180° 2 Pin Din 2.5mm	12p 9p 11p	12p 	0p-Amp 17p		

PLEASE MENTION ETI WHEN REPLYING TO ADVERTS



# **ADVERTISEMENT INDEX**


ACORN COMPUTERS 83
<b>AITKEN BROS.</b> 121
AKHTER INSTRUMENTS 118
ALEXANDER SYSTEMS 114
ALTEK INSTRUMENTS 114
AMBIT INTERNATIONAL 54
AUDIO ELECTRONICS 30, 84 & 117
BAYDIS 103
<b>BI-PAK SEMICONDUCTORS</b> 42 & 43
BK ELECTRONICS 102
BNRS
BRAINTREE MICRO-LEISURE 59
CALCULATOR SALES & SERVICE 119
CAMBRIDGE LEARNING
CARSTON ELECTRONICS 62
CASTLE ELECTRONICS 37
CHILTMEAD 116
CHORDGATE 119
CHROMASONICS 58 & 59
CHROMATRONICS 109
CLEF PRODUCTS 117
COMP, COMP, COMP 130 & 131
CRIMSON COMPONENTS 18
CROFTON ELECTRONICS 16
C.S.C 7, 31 & 114
DELTA TECH & CO 16
DISPLAY ELECTRONICS 110 & 120
DK SUPPLIES 123
DORAM ELECTRONICS 21

	~
ELECTROVALUE 10	-
EXPERIMENTAL ELECTRONICS 11	-
<b>GENERAL NORTHERN MICROCOM-</b>	
PUTERS 10	0
GMT ELECTRONICS 10	
GREENBANK 6	4
GREENWELD 12	3
HAPPY MEMORIES 10	n
HEATH ELECTRONICS 6	
HENRY'S RADIO 76, 84 & 10	
ILP 4, 5 & 6	7
KEELMORE LTD 10	
KODE SERVICES	
	2
LASCAR ELECTRONICS 29	9
LB ELECTRONICS 12	_
L. & B. ELECTRONICS 10	-
LINSAC 84	
LINTON ELECTRONICS	8
MACLIN-ZAND	
MANOR SUPPLIES	4
MAPLIN 132	
MARSHALLS 104	8
METAC	3
MICROCIRCUITS	3
MINIKITS	
MINIM AUDIO 103	
MITBAD 15, 22 & 23	į
MOUNTAINDENE	-
E. R. NICHOLLS	
E. M. MONUES	1

NIC MODELS 122
N.T.C. 122
OLSEN ELECTRONICS
PARNDON ELECTRONICS 108
T. POWELL 120
<b>POWERTRAN</b> 2, 10, 115
PROGRESSIVE RADIO 118
OUANTUM ELECTRONICS 121
RAPID ELECTRONICS 117
J. W. RIMMER 120
RISCOMP LTD
DTVO
R.T.V.C
SAFGAN ELECTRONICS 126
SAXON ENTERTAINMENTS 108
SCIENCE OF CAMBRIDGE . 46 & 47
SILICA SHOP 106
SURETRON SYSTEMS 119
SWANLEY ELECTRONICS 77
TANGERINE COMPUTERS 112 & 113
TARGET ELECTRONICS 101
TECHNOMATIC 12
<b>TELONIC</b> 59
<b>TEMPUS</b> 72 & 73
<b>TIMEDATA LTD.</b> 108
TK ELECTRONICS
TRANSAM COMPONENTS 68
T. & T. ELECTRONICS 105
VIDEOTONE
WATFORD ELECTRONICS 6 & 7
WILMSLOW AUDIO 105

# MPA 200 100 WATT (rms into 8Ω) MIXER/AMPLIFIER

Featured as a constructional article in ETI, the MPA 200 is an exceptionally low priced — but professionally finished — general purpose high power amplifier. It features an adaptable input mixer which accepts a wide range of sources such as a microphone, guitar, etc. There are wide range tone controls and a master volume control. Mechanically the MPA 200 is simplicity itself with minimal wiring needed making construction very straightforward. The kit includes fully finished metalwork, fibreglass PCBs, controls, wire, etc. — complete down to the last nut and bolt.



Panel size 19.0" × 3.5". Depth 7.3"

COMPLETE KIT ONLY £49.90+VAT!

**MATCHES THE CHROMATHEQUE 5000** PERFECTLY!

#### **CHROMATHEQUE 500 5 CHANNEL LIGHTING** EFFECTS SYSTEM

This versatile system featured as a constructional article in ELECTRONICS TODAY INTERNATIONAL has 5 frequency channels with individual level controls on each channel. Control of the lights is comprehensive to say the least. You can run the unit as a straightforward sound-to-light or have it strobe all the lights at a speed dependent upon music level or front panel control or use the internal digital circuitry which produces some superb random and sequencing effects. Each channel handles up to 500W and as the kit is a single board design wiring is minimal and construction very straightforward

Kit includes fully finished metalwork, fibreglass PCB controls, wire, etc. - Complete right down to the last nut and bolt!

COMPLETE KIT ONLY

£49.50 + VAT!



Panel size 19.0" × 3.5". Denth 7.3"



#### SYNTHESIZER KITS ON PAGE 10. MORE KITS AND ORDERING **INFORMATION ON INSIDE FRONT COVER.**

All kits also available as separate packs (e.g. PCB, component sets, hardware sets, etc.), Prices in our FREE CATALOGUE.



#### **DE LUXE EASY TO BUILD LINSLEY HOOD** 75W STEREO AMPLIFIER £85.00 + VAT

This easy to build version of our world-wide acclaimed 75W amplifier kit based upon circuit boards interconnected with gold plated contacts resulting in minimal wiring and construction delightfully straightforward. The design was published in Hi-Fi News and Record Review and features include rumble filter, variable scratch filter, versatile tone controls and tape monitoring while distortion is less than 0.01%.



#### T20 + 20 20W STEREO AMPLIFIER £33.10 + VAT

This kir, based upon a design published in Practical Wireless, uses a single printed circuit board and offers at very low cost, ease of construction and all the normal facilities found on quality amplifiers. A 30 watt version of this kit (T30+30) is also available for \$38.40+VAT MATCHING TUNERS — See our FREE CATAL OCLIFT MATCHING TUNERS - See our FREE CATALOGUE!

Above 2 kits are supplied with fully finished metalwork, ready assembled high quality teak veneer cabinet, cable, nuts, bolts, etc. and full instructions — in fact everything

**MUSIC EFFECTS DEVICE – AS FEATURED** 

## **IN ELECTRONICS TODAY INTERNATIONAL!**

The BLACK HOLE designed by Tim Orr, is a powerful new musical effects device for processing both natural and electronic instruments, offering genuine VIBRATO (pitch modulation) and a CHORUS mode which gives a spacey feel to the sound achieved by delaying the input signal and mixing it back with the original. Notches (HOLES), introduced in the frequency response, move up and down as the time delay is modulated by the chorus sweep generator. An optional double chorus mode allows exciting antiphase effects to be added. The device is floor standing with foot switch controls, LED effect selection indicators, has variable sensitivity, has high signal/noise ratio obtained by an audio compander and is mains powered — no batteries to change! Like all our kits everything is provided including a highly superior, rugged steel, beautifully linished enclosure

COMPLETE KIT ONLY £49.80 +VAT (single delay line system)

De Luxe version (dual delay line system) also available for £59.80+VAT Cabinet size 10.0" x 8.5" x 2.5" (rear) 1.8" (front)



48



A massive new catalogue from Maplin that's bigger and better than ever before. If you ever buy electronic components this is the one catalogue you must not be without. Over 300 pages, it's a comprehensive guide to electronic components with thousands of photographs and illustrations and page after page of invaluable data. We stock just about every useful component you can think of. In fact, well over 5000 different lines, many of them hard to get from anywhere else. Hundreds and hundreds of fascinating new lines, more data, more pictures and a new layout to help you find things more quickly.



Maplin Electronic Supplies Ltd. All mail to: P.O. Box 3, Rayleigh, Essex SS6 8LR. Telephone: Southend (0702) 554155. Sales (0702) 552911. Shops:

159-161 King Street, Hammersmith, London W6. Telephone: (01) 748 0926. 284 London Road, Westcliff-on-Sea, Essex. Telephone: Southend (0702) 554000, Both shops closed Mondays. On sale in all branches of W H Smith from Dec 5th Price £1

> Breadboard 1980 26th to 30th November Open 10 a.m. till 6 p.m. (and till 8 p.m. Thursday, 4 p.m. Sunday) Royal Horticultural Halls, Elverton Street, London (Nr. 5: James's Park Underground) Visit our huge stand and see our new 'single-chip' organ, a new sequencer/composer, and lots more. Don't miss it!!

Post this coupon now for your copy of our 1981 catalogue price £1.

Please send me a copy of your 320 page catalogue. I enclose £1 (Plus 25p p&p). If I am not completely satisfied I may return the catalogue to you and have my money refunded. If you live outside the UK send £1.68 or 12 International Reply Coupons.

Lenclose £1.25

ETE BUYERS G

DELECTRONIC COMPONEN

Name.

Address