

## QUAD SYSTEM PAGES 3 - 5

USING ESL 63s

**QUAD MUSIC** 

FROM HI-FI WORLD

**PAGE 21** 

- 9

PAGES

0

## QUAD II/ 22 PAGE 11



GRADIENT SW-63 SUBWOOFER PAGES 15 - 17

**QUAD SUPPLEN** 

**World Radio History** 

Lyrita

QUAD



World Radio History

## UNWRAPPING A QUAD 66 SYSTEM

Eric Braithwaite reviews a complete system from Quad. The system pictured here shows the Professional version of the ESL-63 loudspeaker and the 306 power amplifier.

t may seem odd to begin a review of Quad's '66' system with an ode in praise of packaging, but I don't think the hild so much pleasure unwrapping an thing since I took the ribbon of my first Easter egg. Quad's gear was beautifully wrapped. As always, the manuals are equally beautifully designed and printed, which adds to the pleasure.

This present was a complete '6' series set up: 66 pre-amplifier, 66FM tuner, 67 CD player, 606 power amplifier and ESL-63 loudspeakers. All (apart from the speakers, of course) entirely remotecontrolled from that wonderfully elegant coffee-table remote control. ESL-63s were supplied, but I used my own pair (just serviced and checked against Quad's own reference) the spare room already being full to the gills with boxes.

00000

Unfortunately, while the Accessones

3



World Radio History

#### **World Radio History**

balance left and right, while sources selected are back-lit legends and there are graphical representations of the tone filter, treble/bass 'slope' and bass-step tone All these will be familiar to control options. Quad users of old, but less so to those used to simpler cut and boost' arrangements. They allow for a subtle reequalisation of those recordings with an unusual tonal balance either from the mono days or when the balance engineers for one reason or another would have had 'could try harder' on their end-of-Having recently discovered that the retail price of the now superseded 4051 term report. Power amp was £405.20 (!) I now scour Quad manuals for subtle jokes. In the supplementary sheet to the pre-amp's manual, which explains that the microprocessor software has been HI FI WORLD QUAD Supplement FEBURARY 1994

66FM, though a little more forgiving than the old FMA, is still so ruthless a monitor of the airwayes that I found most of the eighteen stations | programmed in damn near unlistenable. Widespread computer programming by the number of beats per minute - even on Classic FM! - makes it worse If this last decade of the the twentieth century sees the demise of the

compared, it should be said to what ive been listening to for the last few months, all of it costing far more - than came through the 63s. Add the touch-button remote control, and you have a system of great refinement and of acknowledged accuracy, yet without the sort of hair shirt speciality that so often marks out top flight hi-fi systems

synthetic. In classical pieces as well as rock, partnered with the 63s, there was a feeling of restraint - a slightly velvet-gloved Punch, a somewhat too-sweet top-end. Yet the whole system pulled off that rare trick of invisibly playing music so that one listened to the artist whether Claudio Arrau or The Cure - without either forcing itself on the listener's attention, or reminding you that there were electronic circuits in the way. Too often, I find myself saying "Ah, I haven't heard that so clearly before; that's the power-amplifier (or the speaker)." But that is listening to Music, consummately, is what hi-fi, not music. the Quad system is for. To temper the reservations, I have heard the 66 preamp and 606 power amp drive Spendor LS3/5as with real dynamic verve and less of the slight veiling

unpleasant compression has become even more rife. The Quad opposite direction to the receptors, which

SH

copies of Hi-Fi World, or ring the Circulation Department. Quad's Crystalbased 67CD is one I - and others - rate very highly. At it's best, it is a crisp, detailed, well-defined player, with only a degree of 'looseness' in the bass to qualify otherwise unreserved approval. Similarly, the 66FM tuner gives away little against the top-rank, being less clinically detailed than the Audiolab 8000T perhaps, but gaining in real musicality and involvement. Remain the internation of the internation of the internation of the international strength of th early music on Radio3 and a couple of long nights of GLR's rock programming. Alas, since | last had one for review, said before, one of its prime virtues is that it's powerful enough to function even on

updated to Version 1.04, I read that three quick presses on the relevant source-select button followed by one long one on Standby will memorise tone settings for that source. Da-da-da-dum, explains the manual. Ah. So the software has really been updated to Beethoven, Version 50, then? Those wanting the full works on the 606, the 66FM and 67CD, assessed as individual items, should go to their back

y of interconnect iles to allow the four

r and supply signals

e was no IEC cable to

c have already been

CD player turns out to be the drawer

Programming is done from this control,

functions, persuading the tuner to memorise its nineteen station pre-sets or

Whether it's setting volume level, balance,

Quad's unique Tilt' and 'Bass Step' tone

re-arranging the tracks on a CD. As i've

top of the set-up, or pointed in the

little unfamiliar at first.

always startles visitors. It can also be powered direct from the pre-amp tuner or CD player if the battery runs out. The various buttons are dual-purpose to cut

down the clutter, using "Search to scan the air using is logical but proceine the

the airwaves is logical, but pressing the

Being a devout hater of

'Up/Down' push buttons on

it's a pleasure to have continually-rotatable knobs on

tactile grounds and equally of

motorised volume controls,

the remote for volume and

balance and to see only an oval orange segmented display

is an equally effective

on the pre-amp to show the volume level. Underneath this

segmented display to indicate

Track buttons to select FM presets is a

Open/Close button which is not

duplicated on the remote. All

World, it's worth re-

ingle item has much more

Joth lines - though part of

glossy black flash on the

loff switch and a display

plent cat powe

disgon

boxes

mains of to pow

and enough m components t

each

à to

hi-fi tuner, it won't be the fault of the hi-fi industry or the 66FM, but the The ESL-63s need no introduction. Reference class monitors' says it all. They broadcasters. have defined 'pin-point imaging' and accurate tonality in loudspeakers for a dozen years. Though they are fussy about room-placement to reproduce pointsource imagery with the precision they are capable of, and lack the bass power of moving-coil designs, their mid-band darity, Purity and transparency are unparalleled, even at nearly two-and-a-half grand. Fed power - I've used them with top-class 200-watters - they will also rock, despite a In absolute terms, the pre-amplifier is common belief to the contrary. less satisfying - there is an odd sensation of the sum being less than the individual Parts. In some ways, the 66 exerts a beneficial influence; Jamiroquai, for example, sounding more like a danceband than a collection of synthesisers, especially in the notonously fake violin area which is so often infunatingly

THE MIDLANDS FIRST CHOICE FOR SPECIALIS FRANK HARVEY HI-FI EXCELLENE 3000 SQ FEET IN THE PURSUIT OF HI-FI EXCELLENCE THE FIRST CHOICE FOR THE BEST HI-FI SET AMIDST THE **Minin** ELEGANCE OF OUR 14TH CENTURY SHOWROOMS ON OUR FIRST FLOOR WE ARE MAKE FOR DS AT FRANK HARVEY OUR KNOWLEDGABLE AND ENTHUSIASTIC STAFF ARE ALWAYS AVAILABLE TO ADVISE ON YOUR HI-FI REOUIREMENTS. AS MEMBERS OF THE BRIT MAKE PAL DS AT FRANK HARVEY OUR KNOWLEDGABLE AND ENTHUSIASTIC STAFF ARE ALWAYS AVAILABLE TO ADVISE ON YOUR HI-FI REQUIREMENTS. AS MEMBERS OF THE BRITISH AUDIO DEALERS ASSOCIATION WE REALLY DO CARE. WE BELEIVE IN THE PRODUCTS WE STOCK NOW SHOWING THE LATEST DOLBY PRO-LOGIC AND SOUND ALWAYS AVAILABLE TO ADVISE ON YOUR HI-FI REQUIREMENTS. AS MEMBERS OF THE BRITISH AUDIO DEALERS ASSOCIATION WE REALLY DO CARE. WE BELEIVE IN THE PRODUCTS WE BRITISH AND THE AFTER SALES SUPPORT WE GIVE. WE BELEIVE THAT YOU OUR CUSTOMER ARE OUR AUDIO DEALERS ASSOCIATION WE REALLY DO CARE. WE BELEIVE IN THE PRODUCTS WE STON AND THE AFTER SALES SUPPORT WE GIVE. WE BELEIVE THAT YOU OUR CUSTOMER ARE OUR MOST VALUALE E ASSET. PROCESSING PRODUCTS AVAILABLE FOR AUDIO-VISUAL MOST VALUAE EASSET. SYSTEMS PART EXCHANGE SERVICE 2 YEAR COMPLETE QUAD RANGE PART EXCHANGE SERVICE 2 YEAR FULL GUARANTEES FULLY EQUIPPED SERVICE FACILITIES 5 YEAR EXTENDED CHARANTEERCANALARLE ALWAYS ON DEMONSTRATION FRANK HARVEY (INCLUDING THE ELS Q 63 EXTENDED GUARANTEES AVAILABLE HI-FI EXCELLENCE SUBWOOFERS) 163 MEDIEVAL SPON STREET TEL 0203 525200 EAX 0202 531403 COVENER CVL308 MEDIEVAL SPON STREET TEL 0203 52 FAX 0203 631403 COVEN RY CVI 358 Can Bruckner GROWL through Quad ESL63s? INTEREST FREE CREDIT ON SELECTED PRODUCTS (WRITTEN DETAILS ON REQUEST) ATKO 70 MONDAY TO SATURDAY 9.30 TILL S.30 CLOSED ALL Yes - if you buy them from us or let us help You get the best out of them if you already own a pair, You yer me best out or mem it you aireaay own a pair and NO, it is not necessary to install a sub-woofer system. If you don't like Bruckner or classical music, the Quad ESL 63s will still be a joy to listen to, no mode to deliver movies they for her mode to deliver movies they for a set of the set o It you don't like Bruckner or classical music, the Quad ESL 63s will still be a loy to listen to not as whilet at the same time improve upon all the other virtues for which they are removed and articulate matter what type of music you play because they **can** be made to deliver powerful and articulate the same time improve upon all the other virtues for which they are renowned. We can demonstrate and install complete Quad systems and can offer advice on how to upgrade your existing system. Our research and knowledge in this field now to upgrade your existing system. Our research and knowledge in this ties in unique, with the express purpose of helping you enjoy the music you love. So if you are serious about music, contact us for an appointment so that we can discuss your requirements with you. BRENTWOOD HI FIDELITY Let: 0277 2210 HI-FI WORLD QUAD Supplement FEBRUARY 1994 World Radio History

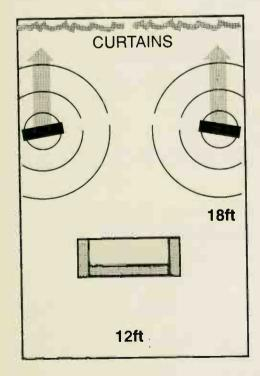
## SING ELECTROSTAT

Noel Keywood, who has used Quad ESL-63s in many rooms and systems, explains how to get the best from them.

uad electrostatic loudspeakers have a reputation for being difficult to use. It isn't entirely undeserved, but most of the problems are easily overcome.

First, let's look at the most obvious difficulty - size. Being a panel 26in wide and 37in high, the speaker is wide. The base isn't very deep, but because the panel radiates from the rear as well as the front, it cannot be stood against an end wall. However, this speaker can be put against side walls and in some rooms this positioning turns out to be fairly convenient.

Rear radiation from the panel is something of a problem, since it is unwanted. Ideally, the '63 needs a fairly large room (18ft x 12ft minimum) to blend in visually and to 'lose' rear output down the length of the room behind the speaker (see diagram). The common ruleof-thumb is to operate the speaker onethird the way up the length. In a room 18ft long, this would put the speaker 6ft or so in front of the end wall.



The Quads need space behind them and, preferably, soft furnishings to help absorb rear radiation. They can be stood against side walls though, which can be convenient.

Heavy curtains and furnishings behind the speaker absorb rear radiation. I hang doublecurtains of heavy carpet felt roughly 4in behind the speaker to do this job, but its effectiveness is limited at low frequencies. There are various ingenious ways to absorb the rear sound, but

do not consider using a closed box. Another feature of the ESL-63 worth knowing is that the front mesh protection grille beams sound downwards toward the carpet. The usual solution to this is to raise the speaker up by about 8 in or so and tilt it backward, something both Stand and Deliver (not now manufactured) and Quad recommended GFD speaker stands achieve. Doing so will make the electrostatics sound brighter and clearer. Ideally, any stand that lifts the speaker should have a solid front so as to extend the baffle right down to the floor to

improve bass. A chipboard, MDF or plywood stand can be made to raise the speaker, tilt it back and support rear sound absorption curtains.

The other big difficulty is price, but ESL-63s can be picked up second-hand. Expect to pay around £750-£1000 a pair. Whilst the original electrostatic would arc when over-driven, perforating the drive film, the ESL-63 has elaborate protection circuits and it is a reasonably safe second-hand purchase. All the same, Quad recommend you check for noise (crackling or popping) when switched on, but not playing music. A slight rustling, especially on damp days, is to be expected. Then play music and ensure they sound OK.

Early models had a crude compressor circuit to prevent music over-driving the speaker, plus a crowbar to short the driving amplifier if things got too bad; later models have a special fuse and crowbar, plus diode protection, which affects the sound less at high volumes. Otherwise, the speaker

has changed little since its introduction in 1983.

The most common form of damage to the ESL-63, Quad told us is burnt out protection circuits, probably because sensitivity is low at 83dB (our measured value) and people tend to over-drive them to get volume. Quad, however, will fit the latest protection circuits to a pair of speakers for around £100, so getting such damage repaired is not too expensive. Anyone experienced can get a renewal kit from Quad and do it themselves. Overseas readers may be interested in this option, since it allows an upgrade of Quads to meet the latest spec.

Amplifier power requirements are specified by Quad as 50watts minimum and 55V peak (190watts into 80hms) maximum. Quad recommend their 306 (50watts) amplifier for small-ish rooms up to about 18ft long, and their 606 (140watts) for larger rooms. Our view, from long experience, is that amplifiers of 40-80watts are most sensible for the ESL-63s.

What amplifiers work best? Apart from Quad's own, which have suitable protection circuits, high quality solid-state amplifiers from DPA, Sugden, Rose, Michell and John Sheame we find work well. It's wisest to audition an amplifier in conjunction with the speaker before buying. And be very careful of valve amplifiers - some do not like the speaker we have found, possibly because of incipient instability; the EAR834 is a good match we can vouch for though, as is our own 300B amplifier.

The Quad is a difficult load, as our analysis shows. Below 15Hz it drops to



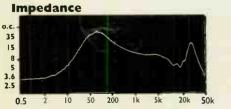
2.7ohms, which will draw power if LP warp signals are fed to it. There's a bass resonance at 60Hz and a treble resonance at 20kHz, both of which produce significant reactive swings. The high frequency resonance presents 1.6µF of capacitance at 20kHz, which may well upset amps of marginal stability. I strongly suspect this is the reason some not-tooclever valve amps have problems, but in truth well designed valve amps can handle this sort of load.

A good cable we'd recommend is Ortofon SPK300 at £7.50/metre. Or you can choose Quad's own simple copper cable, QLSCF2 at £3.50/metre. Don't forget that the speakers need a mains supply too.

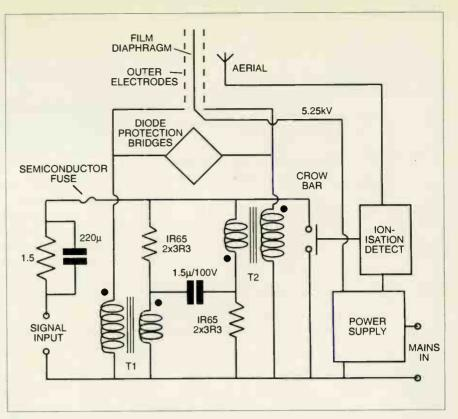
Although it is possible in some setups to hear Quads delivering powerful bass, which is always quite a surprise, in general they give a somewhat mellifluous sound at low frequencies, lacking deep bass or real punch. Consequently, subwoofers are a topic very much on the agenda amongst Quad users. I have used Celestion SL6000 subwoofers (expensive, large and heavy, not now manufactured), but their crossover doesn't integrate the Quads in well, since the speakers start to roll-off below 250Hz, but the crossover brings the Celestions in at 100Hz, leaving quite obviously divorced sounding bass. Better alternatives are now available.

A surprisingly effective one is the REL Stadium powered subwoofer. It must be carefully tuned in to match, using its frequency and level controls, to avoid boomy bass, but it can deliver very deep bass and the Quads seemingly go much louder with it. This can only be a psychoacoustic effect, because the REL does not remove bass from the feed to the speaker, unlike the Celestion and Gradient subwoofers. Quads with a REL put up a good challenge to ordinary loudspeakers in terms of power and dynamics, even if their combined cost does go beyond £2000.

Finally, there is the Gradient SW-63 subwoofer that matches in well and gives excellent results. By removing the need to reproduce deep bass from the Quads, it allows them to go louder. The price is  $\pounds 1650$  and they can be auditioned at Quad dealers. We review these separately of page 15 of this supplement  $\blacksquare$ 



The impedance dips to 2.70hms below 15Hz and there are two resonances which introduce reactance. At 20kHz the speaker acts as a  $1.6\mu$ F capacitor, which can upset amplifiers having a limited stability margin.



Amplifiers must drive two step-up transformers that provide a high voltage push-pull audio signal to the fixed electrodes. On early models a compressor circuit acted in the primary circuit to limit the audio voltage reaching the plates. Current models, after Serial No 29000, possess a network of diode bridges that clip the high voltage audio signal in the secondary circuit. An upgrade kit is available from Quad.

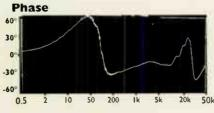
The diagram also shows how the film is polarised to 5.25kV from an internal power supply and that an ionisation sensing aerial causes the crowbar to operate, blowing the semiconductor fuse, if arcing from severe over-drive occurs.

#### **QUAD STANDS**

Stand and Deliver - an open frame stand that raises the speaker by around 8in and tilts it backward. Gives a clearer sound, without losing too much bass, but not now in manufacture.

Arcici - Not now available in the U.K. Raises the speaker high, but does not tilt it. Good for stripped down Quads, but gives light bass.

GFD - Tilts the speaker back and possesses castors for ease of movement, but does not raise it. Recommended by Quad. G.F.Deane, Moorlands Garage, Chorley Old Road, Horwich, Bolton BL6 6BB Tel: 0204-843382.



Two resonances are revealed by the phase plot above, one at 70Hz and another at 20kHz. The 'speaker is reactive around these frequencies.

#### **SUBWOOFERS**

Gradient SW63 - Sits underneath the Quad, acting as a stand. Needs a separate stereo amplifier for bass drive. See our review on p15. Available from Quad Electroacoustics Ltd, Huntingdon, Cambs PE18 7DB. Tel: 0480-52561 Fax: 0480-413403. Price £1650/pair

Celestion SL-6000 - Not designed for the Quad and does not match perfectly with standard crossover, but has bass of unlimited depth. Discontinued, but may be available second hand. Celestion International, Ipswich IP3 8JP. Tel: 0473-723131. Price was £1800

REL Strata £495, Stadium £795, Stentor £1495, Studio £2995. Powered mono subwoofers. We have tested the Stadium, which possesses its own 100watt amplifier and low-pass frequency/level controls for tuning in. Powerful and deep bass; an impressive performance Harman UK, Unit 2, Rowley Lane, Borehamwood WD6 5PZ. Tel: 081-207-5050.



82 The High Street Harpenden Herts AL5 2SP

Telephone: 0582 764246 Facsimile: 0582 467022

#### HARPENDEN LTD


Agencies:

nr the difference.

QUAD BANG & OLUFSON ARCAM ATC AUDIOLAB AURA AVI B&W CASTLE DENON EPOS HARBETH MISSION NAD NAIM -AUDIO NAKAMICHI PANASONIC QED REGA ROBERTS RADIO TARGET TDL

### Bury Audio. Chosen by hand appreciated by ears.

For the best in Hi-End hi-fi Bury Audio is a must. All the names stocked are individually chosen to complement one another to give the best sound in their class. Whether you are after an upgrade or a full system we can offer advice and experience together with full demonstration facilities to ensure you make the right choice. Naturally we offer a full installation and set-up service. Now on full demonstration:





26 Belvoir Street, Telephone 0533-553232 FREE SECURE PARKING 34 St. Peters Road. Telephone 0533-542730

> A full range of QUAD products stocked and on continuous demonstration.

> 34 CONTROL UNIT, 66 PRE-AMP AND CONTROL PANEL, 306 POWER AMP, FM4 TUNER, 67 COMPACT DIISC AND ELECTROSTATICS.



Radlett Audio Consultants 141 Watling Street, Radlett Hertfordshire, WD7 7NQ

#### **1** 0923 856497

We are on the A5183 close to Junction 5, M1 & Junction 22, M25



Other products include;

ALBARRY, ATC, AUDIO ALCHEMY, AUDIOLAB, AVI, CASTLE, COPLAND, DENON, E.A.R., GOLDAERO, HARBETH, HARMAN KARDON, IXOS, JADIS, LFD, LYRA, MADRIGAL, MAGNEPAN, MARK LEVINSON, MARTIN LOGAN, MICHELL, MICROMEGA, PRIMARE, PROAC, PROCEED, QUAD, REL, ROKSAN, ROTEL, SME, SONUS FABER, SPACE DECK, STAX, SUMIKO, TEAC, TOWNSHEND, TUBE TECHNOLOGY.

## REVIVING THE QUAD 22/11 VALVE AMPLIFIER.

Designed by the founder of QUAD, Peter Walker, the 22/I I offers an attractive alternative to modern amplifiers, says Haden Boardman.

Company Q.U.A.D. II (Quality Unit Amplifier Domestic Mk II) is possibly the best known and loved 'classic' hi-fi amplifier in Britain. With around 120,000 units sold, they are also reasonably common.

Introduced in 1954 with the matching 'QCII' pre-amplifier, it was an instant hit and remained basically unchanged throughout 15 years of production.

When stereo records and equipment started to creep on to the scene, the QUAD 22 control unit became available. This has about the most comprehensive set of controls imaginable but by modern standards, the pre-amp is not quite up to the mark. It is a little too flexible, possessing input matching 'pods' on the rear for a wide range of the different playback characteristics, all of which tend to dull the overall sound. On the plus side, this must be the first stereo pre-amp to have defeatable tone controls.

Another negative aspect of the 22 is that it scavenges power from just one II power amp., compromising the balance. To make matters worse, all of the tuner's H.T. rails are switched on and off from the pre-amp also. As the entire ensemble is powered from just one poor old QII power amp, it tends to fry the mains transformer.

A Quad II is rated at 15 watts output for an input of 1.4 volts. This makes the QUAD a pretty insensitive power amplifier by the standards of today. If you intend to use a more modern pre-amp bear this in mind; unity gain cathode followers and passive pre-amps are totally out. Also if you like to disturb the neighbours, high sensitivity loudspeakers are the order of the day.

Sonically, the QUAD II is a peach. Warm, lush and extremely romantic. It suits Mozart more than Mahler, flatters 'Fitzgerald over 'Franklin. For some it can sound too soft, with not enough fire in the performance.

Technically, it's a very interesting amplifier. It was one of the first to use a version of the so called 'Ultra Linear' output stage. Mr Walker's circuit differed from Hafler & Keros circuit by connecting the cathodes of the output valves to the output transformer, instead of the screen grid; it also predated Hafler & Keros. If you want more on what P.J.W. describes as 'Super Ultra Linear' read the article he wrote with D.T.N. Williamson in the September 1952 'Wireless World'.

One other unusual detail is that this is only a two stage amplifier. Two EF86 pentodes act as both an efficient phase splitter and driver, supplying the two KT66 tetrodes with the appropriate signal. Most circuits of the day used three stages, the famous Williamson four. Overall negative feedback is quite low compared with any other design from the period, and the circuit very neat and simple.

On the service side, all electrical parts are still available from QUAD's world leading service department. How many companies will even look at products they started to make nearly 40 years ago - and do it for pin money prices as well. No one can even approach QUAD for the quality of back up service.

If buying a set, look very carefully at the under side. Check that the mains transformer has not melted all over the inside. Don't worry about a tiny bit of wax, that's quite normal. But too much could in the long term spell trouble. All of the passive components are pretty cheap. The handful of components that usually give trouble are the coupling capacitors (C2 & C3 - 1 $\mu$ F/350vdc), the cathode resistor bypass capacitor (C5, 25 $\mu$ F/50vdc) and the anode resistors of the EF86's go high value with age (R5 & R6, 180k $\Omega$ ).

Needless to say, you must avoid 'modified' QIIs like the plague. A handful of companies in the past have persuaded people to fit voltage doubler power supplies, EL34 output pentodes, anything they can do to boost the power output. I'm afraid it's all a load of

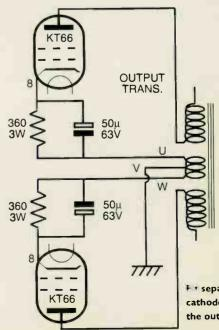
cobblers. Watch these vandals, Mr Walker knows best.

QUAD IIs were designed for 15 watts output - not fifty.


The only tiny hole I can pick in a QUAD II is the fact that P.J.V. chose to use a common cathode resistor of I 80Ω for the output valves. This allows a slightly 'leaky' output valve to 'tum

off the other good valve; it was very difficult to get wirewound resistors of high tolerance in the 1950s. The voltages on the cathodes must be as close as possible for perfect push-pull operation. These days, of course, you can get high tolerance wire wounds and for increased reliability, without changing the sound quality, try fitting individual  $360\Omega$  cathode resistors (see circuit). It's the only mod you should ever consider executing on a QII. Happy listening

#### By Haden Boardman Audio Classics. Tel: 0942 57525



F  $\star$  separate (360 $\Omega$ ) cathode resistors to the output valves



88888888888888888888

27 BOND STREET EALING LONDON W5 5AS TEL. 081 - 567 8703

Acoustic Energy, Aura, Audiolab, B&O, B&W, Canon, Castle, Cyrus, Denon, Daul, Evolution, JPW, KEF, Marantz, Monitor Audio, Musical Fidelity, NAD, Nakamichi, Onix, Quad, Rogers, Rotel, Systemdek, Traget, Tech, Thornes, Van den Hul.

Two demonstration rooms. Free local delivery and installation. Repairs and Services

888888888888888888

## AMADEUS SOUND & VISION

Stockists of a wide range of Quad equipment

Aura, Audio Innovations, Bang & Olufsen, Castle Acoustics, Micromega, Mordaunt-Short, Musical Fidelity, Nacamichi, NAD, Pioneer, Quad, Spendor, Technics.

#### 10 BOLDMERE ROAD SUTTON COLDFIELD WEST MIDLANDS Tel: 021-354-2311



7 ST. PANCRAS, CHICHESTER, WEST SUSSEX CLOSED ALL DAY MONDAY Tel: (0243) 776402

Quad products available for demonstration- Particularly for music lovers

## ACTON GATE AUDIO


O U A D

THE HI-FI CENTRE IN WREXHAM WHOLE RANGE OF QUAD EQUIPMENT AVAILABLE FOR DEMONSTRATION

Other products include: Aiwa, Albarry, Arcam, B&W, Canon, Celestion, Cyrus, Mastler, Marantz, Michell, Mission, NAD, Nakamichi, Radford, Rega, Rogers, Rotel, Ruark, Spendor, Teac, Thorens, UKD, Wharfdale, Yamaha.

"My own system at home is entirely Quad" Chris Stubbs, Acton Gate Audio

> 4, Ruabon Road, Wrexham. Tel: 0978 364500



# **Doug Brady Hi-Fi**

### Full range of QUAD including the gradient sub-woofers



Kingsway Studio, Kingsway North, Warrington, Cheshire (0925) 828 009 Open six days Fax: (0925) 825773 40 Smithdown Road, Liverpool L15 3JJ Merseyside (051) 733 6859 Closed on Wednesday 14/18 Monmouth Street, The Forge Cottage, Covent Garden, 19 Crossgate, London WC2H 9HB Otley Leeds

19 Crossgate, Otley, Leeds, West Yorks LS21 1AA (0943) 467689 Closed Sun & Mon.


HI-FI WORLD QUAD Supplement FEBRUARY 1994

(071) 379 4010

(071) 497 1346

Open seven days

Fax: (071)497 9205







PRODUCTS AVAILABLE

Demonstration facilities & service department Access Visa Open 9.30 - 5.00 Monday - Saturday

SURBITON PARK RADIO, 48 Surbiton Road, Kingston-Upon-Thames, Surrey. 081 546 5549



We stock:-

ROYD, NAIM, LINN, CREEK, ARCAM, and of course QUAD

2 Bold Street, Hale Road Altrincham, Cheshire WA14 2ER Telephone: (061) 929 0834



dding a Gradient to a Quad isn't roadmenders' slang for building a slope into the quadrangle of an Oxford college. It's all about supplementing what is often considered to be the somewhat sparse bass from a pair of Quad electrostatics - in this case the ESL-63s. As it happens, adding a pair of Gradient subwoofers from Finland also helps those owners who feel their ESL's are vertically challenged. Including the spikes, the whole will stand another eighteen inches tall. Each is parked neatly below the ESL's own base - no garage-type reengineering required, only an Allen key to lock them together.

The result is certainly imposing and a pleasant aesthetic match, since the front grille is curved to follow the shape of the '63 and covered with cloth to suit. They look as though they were made for each other. hardly surprising, since, as Alice would say, they were. Originally, I believe, conceived by Quad's Finnish distributor, they saw the light of an English day rather than that of an Arctic Circle night about three Penta Shows ago, powered by a Quad 306 power amplifier. It's worth bearing in mind that adding the Gradients to your listening pleasure involves a tnfling additional expense: one power amplifier for the Quads themselves plus another for the subwoofers. In an all-Quad system, the 306 is certainly cost-effective.

Since the Gradients are supplied with an active crossover, some experimentation is possible to create a preferred sound balance. Since electrostatics are also notonously fussy about room positioning, prospective owners should be warned that immediate results aren't on the menu. Setting up the Quad/Gradient combination is very much a matter of tasting and testing. That, and twiddling the level control while switching the midrange position on the crossover unit can occupy many a happy hour. It's just like the old days, when electronics and speakers had a

wider range of - and often touchy -

temperaments. I eventually left the mid-range switch at 'Off', finding the alternatives too coarse. Both tended to limit the ESL's normally smooth and wrinkle-free midrange, either in dynamic range or by taking images a fraction too far back. Very subtle, but still too noticeable for my liking. Luka Bloom's voice on his Riverside, for example, had a grainy edge that overlaid that Kerrygold Insh lift.

Finding the best average position for the subwoofer level was trickier. Too far



## DOUBLE BASS

Eric Braithwaite and Dominic Baker - both ESL-63 users listen to the Gradient SW-63 dipole sub-woofers designed specifically for this loudspeaker

one way and the double bass in REM's Automatic for the People boomed: too far the other and the fetching deeper resonance of acoustic instruments on this and other albums the Gradients produced was diminished. Life is full of compromises.

With an effective compromise reached eventually, it was a salutary discovery that the Gradients are about bass enhancement more than bass addition. They won't turn Ragga freaks on by transforming ESLs into electrostatic Cerwin Vegas or PA homs. Speaking of homs, the Gradients do add that extra deep rasp to brass which makes a symphonic recording more of a real, live, experience. Belatedly celebrating the anniversary of Tchaikovsky's death with an 1812 overture (well, it was a good excuse!), selective twiddling with the level setting markedly increased the cannon's bore and gunpowder consumption, with a very satisfying thunder – and response from the neighbours! And equally gratifying, but less appealing to the destructive child in me, a real blare of brass.

At times, the Gradients hardly appear



World Radio History

HI-FI WORLD QUAD Supplement FEBRUARY 1994



to be in circuit at all, though there is always a subliminal awareness of them underpinning the structure of the music. Joe Lovang's saxophone on What We Do from the John Scofield Quartet, for example sounded that much larger than on sub-wooferless ESLs. In an odd way, however, bass guitar notes failed to achieve a similar increase in body-size, the timing of rapid plucked notes less precise or distinct. While double basses accompanying jazz musicians bloomed, they also sounded a trifle lax. Whether other amplification (that used for this test was DPA Digital) would tighten up the subwoofer's timing is a moot point. While the bass in Jim Lampi's 'TV Weather' rumbled along the floorboards, the notes also had a tendency to roll into each other. There was no mistaking the sheer weight, nowever.

Like the ESLs themselves, the Gradients are best at the subtler aspects of bass reproduction rather than gross exaggeration. Stadium Rock PAs they are not, though a good bash does not frighten them. Quad owners who are nervous about sudden shut-downs after winding the volume control a touch too far will also welcome the relief they provide to the ESLs, allowing them a slightly easier ride and to go a notch or three louder, through that splendid articulate midrange and image-pinpointing treble.

Not quite as supremely articulate or transparent as the Quads themselves - it would be an awful lot to expect from an add-on unit using moving-coil drivers - the Gradients do add a good dollop of grunge, grind and stomach-wall wobbling. Good for those of us who occasionally long for a more downright visceral experience to add to the infinite, perhaps more intellectual, sonic delights of the ESL-63.

#### Dominic Baker says

I have been using Quad ESL-63s for nearly a year now - and a very enlightening experience it has been, too. The pair I use are stripped down to their 'cling-film' dust covers, on stands that lift the centres to ear level and have thick carpet felt draped behind to absorb backward-firing treble energy. They are positioned so that their outside edges touch the side walls, which effectively act as an extended baffle.

Used like this I hear an uncoloured, lifelike sound with an image you can walk into - and plenty enough bass power to fill a room. Though a little bloom in the bass can be heard, using a dry-sounding Deltec 505 power amplifier prevents any exaggeration in this area. They sound simply superb, so any sub-woofer intended to go with them has to be of equal quality.

I have spent a long time experimenting with subwoofers for the '63s. They have included SL6000s with a special crossover developed by Noel some years ago, a REL Stadium - now used to great effect by Richard Kelly with a pair of the original ESLs - and now the Gradient SW-63s. The SL6000s and special crossover were superb, but take hours of careful positioning to match them to a room. The Gradients suffer from a similar problem. Until you get them working with the room, usually involving swinging them through 90 degrees, they sound like four cheap bass drivers mounted on a piece of wood.

When they work with the room though, the bass becomes as clean and free from colouration as the 63s are themselves.

There is one other factor involved: the active crossover. The one supplied with the Gradient uses a cheap plug-inwall power supply and general purpose op-amps for the filtering. For what amounts to a £4500 loudspeaker system, plus the extra power amplifier, I would expect something a little more sophisticated. The idea of squeezing the signal from several grands' worth of frontend through op-amps costing little more than £1 each, and then back out to be listened to through the most revealing loudspeaker I have ever heard doesn't appeal. It adds a coarseness to the midband and doesn't do a particularly good job of integrating the 63s with the subwoofers.

For these reasons I wouldn't sacrifice my Quad set-up for the Gradient approach. In many ways, I feel the REL integrates better and it has the advantage of being self-powered and insensitive to placement. If all you are after is a little bass reinforcement, my advice would be to go for the REL - it has a lovely rich quality and it really plays a tune well. If you want deep dipole bass, the Gradients are excellent 'speakers, but the crossover could be better and to integrate them into the room properly, the 'speakers must often face outward, meaning the 63s won't then sit neatly on top - that's a problem with dipoles.

Our thanks to Hi-Fi Experience for the loan of the Gradient SW-63 subwoofers. Tel: 071 580 3527 Price £1650.00

## All QUAD products stocked



### HUDDERSFIELD

ARCAM AUDIOLAB AUDIO QUEST B&W CASTLE CELESTION DENON FOUNDATION GOLDRING KENWOOD MARANTZ MERIDIAN MICHELL MISSION MUSICAL FIDELITY NAKAMICHI ORTOFON QUAD REVOLVER ROGERS ROTEL SENNHEISER SPENDOR SUGDEN STAX SYSTEMDECK TANNOY TARGET TDL

THORENS



2/4 CROSS CHURCH STREET, HUDDERSFIELD 0484 544668



(Your local Audio Specialist) Stourport Road Kidderminster Works. DY 11 7BD

& AUDIO SERVICES LTI



Stockists of all QUAD products including the 67 CD player.

## **COVENTRY HI-FI**

Where customers come first

### QUAD

We are Coventry's longest-established QUAD sales and service agent. (Servicing and renovating ESL 57s our particular speciality!) We provide a TWO-YEAR guarantee on all new QUAD equipment and offer a generous part-exchange on your old QUAD equipment. Our QUAD advice service is free - just phone and ask for Rod Wilson.

So is QUAD the best? We think not. Row 6 at Symphony Hall is better. Just.

And a very happy New Year to all our loyal and contented Quad customers!

#### **0203 440529** 126 Church Lane, off Walsgrave Road, Coventry CV2 4AJ



#### SOUND & VISION FOR THE DISCERNING





## SPALDINGS THE Hi Fi SHOP

THAT HAS THE HIGHEST STANDARDS IN THE SOUTH EAST.

hether you are a complete beginner or have many listening hours under your belt, you need the facilities a really good hi-fi shop offers to ensure you get the best value.

We carefully select equipment in every price range, from good value products at around £200 per item, to more expensive and even more enjoyable systems costing thousands.

In our demonstrations we use listening rooms separate from the main shop and our extensive experience enables us to get the best from every piece of equipment. This makes differences and improvements pleasantly obvious.

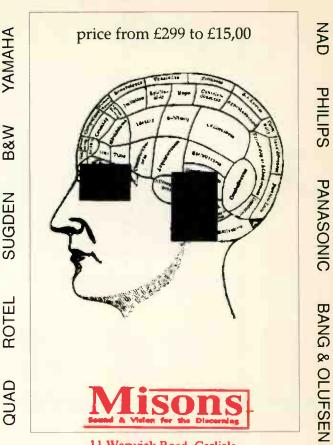
We offer free of charge the most vital part of any hi-fi system, the detailed preparation and installation necessary for us to achieve the best sound in your home.

We guarantee that you will be thrilled with your music, not just for the first few months but over many years of listening.

Equipment From: ARCAM•AUDIOLAB•LINN•NAIM•QUAD DENON•ROTEL•MARANTZ•KEF RUARK•EPOS•MISSION•CYRUS CELESTION•DUAL•MERIDIAN•MICHELL AND OTHERS

PLEASE DO NOT HESITATE TO CONTACT US TO ARRANGE A DEMONSTRATION OR JUST FOR ADVICE ON:

081 654 1231



11 Warwick Road, Carlisle Telephone 0228 22620


EASTERN

**AUDIO** 

41 BRAMFORD ROAD IPSWICH (0473) 217217

## COMPLETE QUAD RANGE ALWAYS ON DEMONSTRATION

SOME SECONDHAND INCLUDING VALVES AND EARLY ELECTROSTATICS OFTEN AVAILABLE



# Best place in town for QUAD



UNILET

SOUND & VISION HOUSE 35 HIGH STREET NEW MALDEN SURREY KT3 4BY

081-942 9567

FAX:081-336 0820

## BRITISH MUSIC ON LYRITA FROM QUAD

#### **By Eric Braithwaite**


Richard Itter, Lyrita's retiring owner and sole motivating force has built a reputation for recordings of sonic excellence that has made vinyl examples highly collectable. Concentrating on under-played and seldom-recorded British repertoire, Decca's most famous and respected team - Kenneth Wilkinson and James Locke - established the Lyrita 'sound'. Though Itter's label was late coming to CD, the house-style has remained constant for over thirty years.

The Quad connection arises from Itter using Quad Electrostatics - stacked Quads, no less - and electronics in his music room. It led to a long association, culminating in Quad being given the run of past and current recordings to choose from thirty-five years of Lyrita archives.

Now, the monitoring speakers are ESL-63s and the Quad connection will be strengthened with sponsorship of new Lyrita recordings, as well as early instruments on the Oxford Isis label and The Sixteen on Collins. "It continues the association we've started with the Isis label and The Sixteen," said Quad's Ross Walker, "and we'd like to expand. Recordings for 1994 on Lyrita are not decided yet, but we'd like to do some complete works, including some so far unrecorded British compositions."

"I'd be quite interested in recording some new works," he added. They are most likely to stem from the traditionalist school rather than the minimalist - don't necessarily expect Fitkin or Martindale or

other refugees from the Factory label. Thanks to this new association, it looks as though we shall soon be exploring some



fascinating repertoire that would otherwise have remained unheard and very likely unperformed •

HI FI WORLD QUAD Supplement FEBURARY 1994

World Radio History



# QUAD

Whole range of Quad products stocked. We also stock:

New products list - M.P 1/8 Feb. 94 Include free credit.....


#### \* JANUARY SALE NOW ON \* \* MERIDIAN CLEARANCE SALE \*


38 Walnut Road, Chelston Torquay, Devon, TQ2 6HS Tel. 0803 606863



## Plymouth's ONLY QUAD dealer

58 New George Street Plymouth Devon PL1 1PJ Tel. (0752) 669511







### QUAD ESL 63 **SUBWOOFER** from Gradient (Finland)

In our experience owners of Quad ESL 63's are a devoted bunch and not easily parted from their speakers when looking for an upgrade path. If you like the sound they give where can you go for improvement? Up to now, apart from tinerking with your amplification, there hasn't been much on offer, but Gradient (the Finnish distributors for Quad) have come up with a subwoofer system to give the extra base extension that many ESL 63 owners would regard as the only real shortcoming of the speaker. You don't have to take our word for it - come and listen for yourself. Full literature pack available on request.

#### HI-FI NEWS - MARCH 1992 said in conclusion. .

The Gradient woofer has not transformed the ESL 63 – rather it has released it from restrictions determined by a need to make the standard speaker a full-range device. With the SW63 the electrostatic blossoms into a true high end speaker of such integrity and ability that no sensible criticisms are worth voicing. This is a most graceful performer which again shows the fundamental quality of Peter Walker's marvellous creation. It comes strongly recommended.

I can think of no better upgrade path for a '63 owner with ambitions, while as an all-in-one purchase the high review rating equally applies.

#### TESTIMONIALS FROM SATISFIED OWNERS

Mr. Davidson of Co. Durham. "It really is a delight to listen to this combination of ESL 63's and SW 63's. The music seems to be more solid and I find the imaging properties of the Quads are enhanced. The extended bass is a boon when listening to large orchestral and organ works, yet the treble is clearer. Altogether a most successful marriage".

Mr. Tyler of Basingstoke.

"With the SW 63's rating the Quad ESL 63's some 15 inches from the floor, the effect is to create an excellent tonal balance with a truly authoritive firm bass combined with an opening up of the sound which is wholly beneficial...the results are really beyond criticism over a whole range of material'

#### INTEREST FREE CREDIT AVAILABLE Full details and written quotations are available on request ASK for details

#### **REVITALISE AND PRESERVE** Your valuable record collection like the Professionals do with a Nitty Gritty Record Cleaning Machine.



Nitty Gritty offer a record cleaning system that, after treatment, leaves a purified vinyl disc that will after freatment, reaves a pumple using disc that win reproduce all the music stored on its surface. The improvement is so dramatic that the benefit of upgrading other components in your system is often less significant by comparison. Models start from £199.90 and we will be delighted to send a full explanatory literature pack on request. If you are able to visit our showroom then bring in one of your discs for a free clean, we know you'll be impressed.

£1650 PI

£150 off ver amp wh

u buy subw

**Subwoofers** for 'ORIGINAL'

ESL's available

## Established brands stocked by KJ Accuphase Acoustic Energy Alberry Alchemist Apogee Arcam Audio Alchemy Aura Audiolab Audio Research B&W BBAP Chord Crott DPA Dali Epos Gradient Impulse KEF Krell Marantz Martin Logan Meridian Micromega Michell Mission Cyrus Morch Monitor Audio Musical Fidelity Nakamichi e Nitty Gritty Pink Triangle - Pioneer & PS Audio Pro-Ac Quad & Rogers Roksan Rotel & Siltech SME Sonus Faber Stax Spendor & Systemdek Tannoy & Theta & Thiel & Wadie &



Move Closer

The QUAD 67 CD Player


O Full range of Quad separates on demonstration including the ESL 63 Loudspeaker

- O Local home demonstrations arranged
- O Full installation service available
- O Interest Free Credit (please call for details)




Tel: 081 318 5755 & 081 852 1321

248 Lee High Road, Lewisham, London. SE13 5PL



## **The Audio File**

27 Hockerill st. Bishop's Stortford Herts. Tel. 0279 506576 Fax 0279 506638 Four demonstration rooms, easy parking, credit facilities. Open 9.30-5.30 six days.





**LETTERS AND Q&A** 

THIRTEEN BASS UNITS TESTED

## **BUILD A NOVELTY LAMP USING THE 211 VALVE**



## SPECIAL COMPENSATED PASSIVE PRE-AMPLIFIER

Perfect Pitch Music *j*-solat

interconnect isolated control unit

## WE BUILD THE SPEAKER CO.'s 101 MINI MONITOR

FREE D.I.Y. SUPPLEMENT No. 8

**World Radio History** 

### Chelmer Valve Company for Audio Valves

A udio valves with famous Brand Names of yesteryear such as MULLARD, MOV, GEC, RCA etc., are in very limited supply and their scarcity also makes them very expensive.

We at Chelmer Valve Company however provide high quality alternatives to these old makes. We have over 30 years experience in the supply of electronic valves of all types and during this time have established close ties with factories and sources worldwide.

For high fidelity use we further process valves from these sources using our specially developed facilities. After rigorous testing - including noise, hum, microphony, post burn-in selection and matching as needed - we offer this product as CVC PREMIUM valves.

A selection of the more popular types is listed here.

#### Price list & Order Form for CVC PREMIUM Audio Valves

PRE-AMP VALVES ECC81/12A ST7 ECC82/12AU7 ECC83/12AX7												
ECC81/12AST7 ECC82/12AU7			CARRIED FO	DRWAR	RD							
ECC82/12AU7	5.00		RECTIFIE	RS								
	4.00		 GZ33	ato			4.50					
	5.00		GZ34/5AR4		-	-	4.50			+		
ECC85	4.00	252	5U4G		_	1	5.00			+		
ECC88	5.00	-	5Y3GT		-	+	3.20	_		+		
EF86	4.00		 5Z4GT		-	+ -	3.50	_		+		
E81CC (GOLD PIN)	6.00		JLIGI			+	3.50			+	-	_
E82CC (GOLD PIN)	6.00		SOCKETS	2								
E83CC (GOLD PIN)	6.00	250	B9A (PCB)	·			1.60					
E88CC (GOLD PIN)	7.00		B9A (CHAS			+	1.60		-	+		_
ESOF	9.00		OCTAL (CH			+	1.60					
E83F	5.50		 4 PIN (UX4)	A0010)		+	3.00			+		_
6SL7GT	4.00		4 PIN (FOR :	211 8- 8	45)	+-	11.00	_	-	+	-	
6SN7GT	4.20		4 FIN (FOR .	211 02 04	43)	1	11.00			+		
6922	5.00											
	3.00		MATCHING	CHAR	CES							
POWER VALVES			POST & PAC									3.00 (UK
2A3 (4PIN)	14.00		roordine									0.00 (01
2A3 (OCTAL)	14.00	_	 TOTAL EXC	VAT								
211	22.00		IOIAL LAC			•	••••					
300B	50.50		VAT @ 171/2%	(FCC)								
811A	9.50		VIII 0 17411	o (DCC)		•						
845	29.90	_	 TOTAL TO F								£	
EL34/6CA7	7.50		 IOIALIOI	A1		•						
EL84/6BQ5	4.00		* MATCHIN	C if rec	miro	l etat	o volv	hund	c & il	PA	IRS	
E84L/7189A	5.10		 QUADS or		~							vice
KT66	9.20		QUILDOU	OCILI	0-A	1011	11.00 p	CI Val	VC 10	1 111	5 301	vice.
KT88	12.50		 Make CHEQ	I IES na	vable	to:						
KT88 (GOLDQ)	18.50		'CHELMER				Yorp	ay hy				
6L6GC	6.50		ACCESS/M				-					
6L6WGC/5881	8.00	2	ACCESS/ME	101 LIK		7 4 10.	r, giv	- ucta	<u>шэ.</u>			
6V6GT	5.00											
6146B	10.20	2022	 Signature					Expiry	,			
6336A	30.00	100	0.0.0									
6550A	11.00	-	Name									
550-A	13.50		Address									
7581A	13.30				•••••				•••••	•••••		
	11.00					·····						
DTAL CARRIED FORWARD	)						Po	ost Co	de			

130 New London Road. Chelmsford. Essex CM2 ORG, England. Telephone: (0245) 355296/265865 Fax: (0245) 490064

# D.I.Y. Supplement

## Contents

#### KIT NEWS

We search out interesting news from the enthusiast ni-fi industry.

#### THE SPEAKER CO. 101 MONITOR

The Speaker Co. have taken KEF's 101 monitor, based on the BBC Ls3/5a, and added a little more bass. We build the krt and listen to the results.

#### **BUILD A NOVELTY LAMP USING THE 211 VALVE** V/e show you how to make a 211 triode valve into an ornamental Imp.

**CABLE COMPENSATED PASSIVE PRE-AMPLIFIER** Richard Brice approaches the passive pre-amp from a different angle to give you the cable compensated passive pre-amp.

#### **KIT SUPPLIERS** Where do you go for the bits to build your latest project? Our listing points you in the right direction.

**THE ESSENTIAL BOOK LIST** Books that every hi-fi enthusiast should own, available by mail order.

**BOOK REVIEWS** Interesting books for the valve enthusiast and the DIYer.

History of the British Radio Valve

The Parts Connection Catalogue

#### WOOFERS TEST

Thirteen 10" and 12" bass drivers that promise to shake the foundations. We test them and suggest how best to utilize their strengths.

DIY LETTERS Our minds are put to work this month by your DIY hi-fi quenes. 5

14

15

19

21

27

#### HALCYON **ELECTRONICS**

Test equipment, video monitors, amateur radio gear, printers, power supplies, communications, disk drives, multimeters, oscilloscopes, scientific instruments, connectors, component bridges, frequency counters, signal generators, computers.

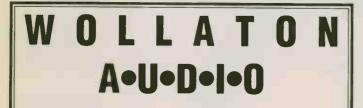
QUAD 303 STEREO POWER AMPLIFIERS	£95
OAWE 14050 SOUNO LEVEL METER 13008(A)	£95
"ANTIQUE" WOODEN BOX TEST EQUIPMENT FOR	
CALLERS HT PSU 0-500V 350MA 6 3V 10A	£85
CITOH CX6000 A4 PLOTTER 6 PEN CENT/RS232	£135
TETRONIX 4662 A3 PLOTTER 1-PEN GPIB/RS232	£175
130VA TORROIOAL TRANSFORMERS, UNIVERSAL	
PRIMARIES, 2x 18V SECONOARIES	£11.75
50VA TORROIOAL TRANSFORMERS, UNIVERSAL	
PRIMARIES, 2x 20V SECONOARIES	£9.75
PAPER BLOCK CAPACITORS, VARIOUS	
HI-VOLTAGE ELECTROLYTICS	
RESISTORS, CONNECTORS LEADS, SWITCHES, RE	LAYS ETC
C&R OECAOE BOXES	FROM £15
SAFEBLOCS	£11.50
INSTRUMENT CASES/RACKS, VARIOUS	POA
LEADER LBO-9C ALIGNMENT SCOPE 2mV/10kHz	£249
OYNAMMCO 07100 SINGLE TRACE 10MHz SCOOP	
WITH LINE FINDING & PICTURE MONITOR FACILIT	IES £99
SCOPEX 4S6 6MHz SINGLE TRACE	£95
TEKRONIX 2215 60MHz 2 TRACE OEL T/8	£450
TEKTRONIX 453A 50MHz 2 TRACE OEL T/8	£249
H P 8405A VECTOR V/METER 1GHz	£595
TELEQUIPMENT O61A 10MHz OUAL TRACE	₩ £99
SELABS SM111 18NHz OUAL TRACE	£129
TELEQUIPMENT 067A 25MHz 2T. OEL T/B	£215
H.P 1700A 35MHZ OUAL TRACE	£249
HITACHI VC 8015 10MHz OIGITAL STORAGE	£345
H.P 1340 X.Y DISPLAY £149\OERTLING V20 SING	
BALANCES IMG - 200G	£69
ANALYTICAL BALANCES WITH WEIGHTS 250GM	£69
	& £149
KINGSHILL NS 1540 15V PSU'S CASEO AS NEW	£195
ACRON 402P SYNCHRROISING PULSE GEN & 605	
	£595/m
RADIOMETER BKF6 OIST. METER 20Hz - 20KHz	POA
MAROONI TF2330 WAVE ANALYSER 20Hz - 50KHz	
H.P 5315A 1GHz F/CTR, OPTS 1,2&3	£595
LYONS 010 DISTORTION METER	£95

PENNY & GILES FAOERS 11100 & 021903/1	26
AVO MULTI-MINOR MK5 (1 ONLY)	£49
<b>CONSTANT VOLTAGE TRANSFORMERS .15-2KW</b>	POA
COMARC 2303 MV SOURCES, OUAL RANGE	£49
MARCONI TF1370A LF OSC 10Hz - MHz SIN/SQ	£49
MARCONI TF2331 DISTORTION FACTOR METER	£175
MARCONI TF2337A AUTO DISTORTION METER	£195
MARCONI TF2343 QUANTIZATION DISTORTION	
METER	£49
	mm £17.50
SIGNAL GENERATORS, VARIOUS, 1Hz - 1GHz,	
SINE/SQUARE/TRIANGLE, etc	mew £19
TRANSISTOR TESTERS	PI ON £19
FREQUENCY COUNTERS	man £49
AVO 8Mk5 MULTIMETERS	£85
AVO 8Mk6MULTIMETERS	299
GOERZ 3N MULTIMETERS	£79
INSULATION TESTERS	HIDL £44
BENCH OIGITAL MULTIMETERS	ME + £129
600 & 75 OHM ATTENUATORS	#ma £15
BEAT FREQUENCY OSCILLATORS	POA
PM6456 FM STEREO GENERATOR	£175
CAROIAC RECORDERS LTD MINIGRAPH	
TYPE 123	POA
GOULO 2400 4-PEN CHART RECORDER X-Y-RECORDERS A3 & A4 FROM	£195
	£35 - £139
	£15 & £10
MARCONI TF2300 FMAM MOOULATION METER MCKENZE 7 OAY TEMP/HUMOITY RECORDER	£195
FEEOBACK SS0603 1 MHZ SINE/SO OSC	£95
COMMUNICATIONS RECEIVERS VARIOUS	£125
WAYNE KERR CT492 LCR BRIDGE	POA
AVO B151 LCR & O BRIDGE	£79
MARCONI TF2701 LCR BRIDGE	£195 £125
MARCONI TF2701 LCR BRIDGE	£125 £195
MARCONI TF1313 LCR BRIDGE 0.25%	£195 £95
AVO CZ457/S COMPONENT COMPARATOR LCR	£95 £95
LEVEL TM68 MICRO V-METER 450MHz	£95 £95
LEVEL TM38 MICRO V-METER 30MHz	£95 £85
LETER HIGH HIGHE FILL SWITZ	103

LIST AVAILABLE 1000'S OF UNLISTED BARGAINS FOR CALLERS. ALL PRICES EXC. OF P&P AND VAT. QUALITY ELECTRONICS EQUIPMENT ALWAYS WANTED

#### HALCYON ELECTRONICS

423, KINGSTON ROAD, WIMBLEDON CHASE, LONDON SW20 8JR SHOP HOURS 9 - 5.30 MON-SAT. TEL 081-542 6383. FAX 081-542 0340



#### **XLO FOR THE HOME CONSTRUCTOR**

Whether you are building equipment from scratch, or upgrading existing equipment then XLO wiring will improve the performance. Also available are the XLO chassis mount phono and the XLR connectors, and the speaker binding posts.

Cables and wires. PRO 100 interconnect PRO PL1000 mains cable REF PL10 main cable PRO 16P* Chassis hook up wire REF 16T* Chassis hook up wire	£5.50 per foot £12.00 per foot £25.00 per foot £1.00 per foot £10.00 per foot
Connectors Neutrik gold plated XLR male Neutrik gold plated XLR female	£6.00 £7.00
XLO pro phono plugs (4 pack)	£25.00
XLO ref phono plugs (4 pack)	£44.00
XLO spade plugs (4 pack)	£13.00
XLO Signature XLR chassis mount (2 pack)	£28.00
XLO Signature XLR chassis mount	£28.00
XLO BNC connectors (2 pack)	£16.00

\* Note that the chassis wire is excellent for loudspeakers internal wiring or to replace the jumper connectors used when Bi-wire speakers are used in single wire mode. When using the wire to carry signals of less that 100hz a double run should be used. High quality preamps should be wired with 16T.

WOLLATON AUDIO - TEL/FAX: 0602 284147



CJ 12

BILLINGTON EXPORT LIMITED. 18 gittmans Produce Excits Billinghung, W. Susses #314 983 98% Pedaghang: (0403) 784961 Pai: (0403) 783519

MINIMUM ORDER - UK ES 00+17 5% V A T EXPORT £100 00 Callers strictly by appairtment only

Order over £400 (mix of types is ok) qualify for 25% discount

After 31st March 1994 these prices are subject to review. Please confirm before ordering.



Sowter Transformers have been used by the Professional Audio Market throughout the world for at least the last twenty - five years.

Using modern technology and Computer Aided Design we are now able to offer a complete design and manufacture service.

Our current lists show a range of over 50 output, 70 power transformers and nearly 30 chokes.

E. A. SOWTER LTD P.O. BOX 36, Ipswich IP1 2EL Tel: 0473 252794. Fax: 0473 236188 SEND S. A. E. FOR DETAILS.

#### triode valve amplifiers

preamplifiers, single ended power amplifiers

designs, components, transformers

For further information and a catalogue send an SSAE to: sis electroacoustics

Ben-Dor, Lumb Carr Rd, Holcombe, Bury, BL8 4NN.

## KIT NEWS

#### AUDIOPHILE CATALOGUE

RATA have just finished their new Audiophile Catalogue, full of high quality components and products for the DIYer and hi-fi enthusiast.

As well as their high performance hi-fi equipment, RATA offer a large range of specialist components. These include: Vishay and Holco resistors, Sfemice potentiometers, Ansar and Suflex capacitors, transformers, drive units, valves and more.

For your copy of the latest RATA catalogue, 'phone or write to:

RATA Ltd Edge Bank House, Skelsmergh, Kendal, Westmorland, LA8 9AS. Tel: 0539 823247

#### MAPLIN STRIP OFF

The new CW33L wire stripper for Maplin Electronics is a compact and unique cable stripper capable of removing both the inner and outer insulations of round cables up to 8.5mm cross section. Ideal for the home constructor, or professional electrician, it costs just £6.75.

Maplin electronics are also keen to make themselves more available to the general public, opening new shops in Stoke-on-Trent and Dudley recently.

Maplin Electronics, P. O. Box 3, Rayleigh, Essex. SS6 8LR Tel: 0702 554161

#### A CATALOGUE OF KITS

The Speaker Co. have just finished updating their kit loudspeaker and drive unit catalogue, bursting with lots of new products. New drive units include the massively engineered Precision Devices bass drivers, Audax HDA units, and automotive speakers from Altec and Macrom.

There are also several new kits on the way. First to arrive should be the DTM1, a 2-way desk top monitor using twin 5inch bass units and a soft dome tweeter, both supplied by Morel. The Speaker Co. are also working on a small hom loudspeaker, using a 6.5inch bass unit, possibly the Audax HDA unit, although this design is at a very early stage. Also due sometime in the future is The Speaker Co.'s first subwoofer, using the dual voice coil Volt DVC 250 bass unit.


Also in the new catalogue are Ansar Supersound polypropylene capacitors and

high value E-core inductors which have a lower DC resistance than standard inductors. For your copy of the new Speaker Co catalogue, contact The Speaker Co, Unit 9, Waterside Mill, Waterside, Macclesfield, Cheshire. SKI 1 7HG Tel: 0625 500507

#### AUDIOJUMBLE

The second Audiojumble, organised by John Howes, is due to take place on Sunday 17th July at the Royal Victoria Hall, Southborough, Tunbridge Wells. Kent. A wide range of vintage and modern hi-fi equipment will be on sale, so if you've always fancied restoring a piece of vintage esoterica, or even just browsing for interesting books and gadgets, pop along and have a look. Admission is  $\pounds 1$ , and if you're interested in taking a stall, the cost is  $\pounds 15$ . For all enquiries,

Tel: 0892 540022



#### TABULA RASA EXPAND

Tabula Rasa have been hard at work expanding and diversifying. They have just launched a range of loudspeaker stands to complement their loudspeaker kits, and equipment racks are to follow shortly.

Following the review of the floorstanding CT77s in our October' 93

DIY Supplement, Tabular Rasa report an excellent response, so much so, that they have reduced the price even further, it's now down from £295 to £280!

Within the next month or so, they will also be importing the beautifully styled and built Burmester range of hi-fi equipment, and audio components from Inter Technik who produce a wide range of inductors, foil capacitors and transformers. **Tabula Rasa** 136 Kilnwood, High Wycombe.

HP14 4UR Tel: 0494 565116

#### 300B PRODUCTION DEVELOPMENT COMPLETED

And now some news from us. Frustrated potential customers champing at the bit worldwide will be delighted, even amazed, that we have finally completed development of our 300B 30watt/ch. amplifier. It is now going into production as a kit.

The delay has been caused by numerous factors, including Chinese valve unreliability, which triggered a power


supply re-design, an improvement of the input/driver stage to further reduce distortions and allow removal of tertiary feedback, improved driver transformers for wider bandwidth for substantial reduction of ringing, physical re-arrangement to lessen heat build up over extended periods.

And then there's been the subjective fine tuning, to select the capacitors, valves, and resistor makes/types and set values where possible (e.g. bypass caps).

The improvement in performance has been so great that 300B does not now need feedback of any sort, distortion has become so low. In other words, it has become an unusually linear amplifier -

always the promise of the 300B valve, usually frustrated by transformer and/or circuit limitations. All the same, loop feedback can be applied by the flick of a switch; the amp. can be monoblocked as well to give around 60watts. We hope to be giving much more information on this project soon, which has become totally absorbing to us. **NK** 

#### THE SPEAKER CO. KIT



he LS3/5a is a loudspeaker familiar to most audiophiles. Originally developed by the BBC in 1974, it is still going strong today, 20years later. Nowadays though, there are several pretenders, following the

#### **BUILDING THE KIT**

Like the IPL S3 kit I built for the last supplement, The Speaker Co's 101 Monitor kit went together very easily. The

wide rebated edges give plenty of room for the glue to be applied and should ensure that the box is airtight.

There is a little drilling to be done with this kit, to provide fixing holes for the drive units, input connector panel and grille fixings, but this only takes

a few minutes and can be done with a small electric drill. Just small pilot holes are needed for the tweeter and input panel - self-tapping wood screws are used - but threaded 'T' nuts have to be hammered into the rear of the baffle for the bass unit.

The kit comes supplied with Deflex damping pads which replace the traditional carpet felt and long haired wool. It is best to cut the damping pad to size and glue it to the rear baffle before putting the cabinet together, it's much harder once the box has been built.

I glued the cabinets together, not forgetting to stick the pre-built KEF

# **Building The 101 Monitor** Loudspeaker

Dominic Baker tackles a quality mini monitor

from The Speaker Co.

LS3/5a theme. Some use more modern drive units, up-rated crossovers and differently

dimensioned boxes. The Speaker Co. have recently added their kit version to the market, based on the KEF 101 monitor, which, itself, was an LS3/5a pretender. They've added a little more volume to the box though, to get better

crossover board to the bottom surface; it was a quick process. Excess glue can be smoothed away easily with a damp cloth and the cabinet then held firm with carpet



tape. Other wide tapes can be used, but carpet tape in particular has some stretch

While the

rest of the kit

bass, and used very heavy 30mm MDF, for an uncoloured midband.

The kit comes with high quality components throughout, including knurled gold plated terminals, Deflex damping pads, a pre-built KEF crossover and grilles. The instructions were clear and easy to follow, but this is a very simple kit to build anyway, so anyone who can use a soldering iron and drill should encounter few problems.

allow the wires from the crossover to be soldered to the terminal panel before it is screwed into place. The drive units are easily mounted, thanks to the 'T' nuts already in place, but care is needed in getting the wires the right way 'round.

The kits come complete with grilles which have to be assembled by the constructor. This is a relatively simple operation. The thin board which forms the crossover frame is placed over the cabinet, making sure it is straight. Four small (3mm) pilot holes are drilled through each comer of the grille frame and just into the surface of the cabinet. This ensures that the cups and studs that fix the grille in place will line up. The hole in the grille frame has to be widened out to 4.5mm and the one in the cabinet to 10mm to accept the fixings. The grille cloth can now be glued or stapled into place, finishing the loudspeaker.

can be prepared. The latest addition to the Deflex range are small circular damping pads that are fixed to the rear of the magnet assemblies. The idea is to reduce reflections off the hard surface of the magnets.

Once the cabinet glue has dried the tape can be removed and the terminal panel and drive units mounted. If you want to apply a painted or veneered finish it is best done at this stage, since drive units and paint don't mix.

A small hole has to be cut through the Deflex damping to





#### THE SPEAKER CO. KIT

The treble was quite sweet and avoided sharpness, even with Steve Earl's Copperhead Road which contains a lot of high frequency energy. It was a little bit relentless, smacking on the same note over and over again, but didn't disgrace itself. I did notice that there seemed to be a lack of really high treble, cymbals decayed a little too abruptly, but again this kept sharpness or grittiness at bay.

Basically, what you get with The Speaker Co's 101 Monitor is an LS3/5a with better bass, uncoloured midrange (thanks to the heavy cabinet and Deflex panels) and respected KEF drive unit engineering.

#### 101 Monitor

£240

The Speaker Company Unit 9, Waterside Mill, Waterside, Macclesfield, Cheshire. SKII 7HG

#### SOUND QUALITY

The 101 Monitor kit is basically an L53/5a with a little more bottom-end welly thanks to the increased volume of The Speaker Co's cabinet. It still doesn't have real deep bass, like any small speaker, but what's there is firm and punchy, adding speed and dynamics to the bottom end; I found there was little sign of one-note bass. Overdriving them brings a crack from the bass unit as it hits its end stops. It sounds dramatic, but it is a deliberate design feature used to deter owners from overdriving, KEF told us some time ago.

Above the solid upper bass lies a soft midrange. It doesn't project as well as many more modern versions based on the LS3/5a theme do, but the heavy MDF cabinet ensures that it is not boxy. For example, John Lee Hooker didn't fill the room with quite the same larger-than-life image that some 'speakers produce, but his voice was clear and free from any artificial colouration contributed by the cabinet.



#### MEASURED PERFORMANCE

The frequency response of The Speaker Co. (D) monitor Is as you'd expect with the excession hereig engineered by KEP very amooth indend. There is a fittle dip in the spper mill which explains the antipate hered, and a Mr is the upper bass which will give the sound speed and punch. There inn't much law bass, but there's enough to give a halanced sound.

The impedance curve a serie high indexis gring an overall expedience of 1729 to consequence, the 101 dissurgers will nee duriand must current from an implifier, but they aren't very samplifier either Measured at 1m with a 2.5% print near and/o band signal, it was a very low 81dB. This means that you'll need an amplifier that call supply a lot of volts, a good Japanese pre/power of healy litigrated being best at the

Overall. The Speaker Co's till monitor is a well ergenmined coefficient The combination of high impedance and low security is a little inconvenient, but thought's cause any modern transition anglifier problems DB



**Frequency Response** 

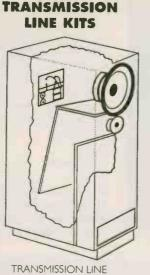


## **SPEAKER KITS FROM IPL ACOUSTICS**

Over a 5 year period I.P.L. Acoustics have developed a range of high quality speaker kits, using the best units from SEAS, MOREL, AUDAX, VISATON and I.P.L. and have produced a comprehensive range of speakers which will compete with the most expensive of commercial designs. All speakers have BIWIRED crossover kits containing high quality components and terminals.

M3TL





FOUR





**A2 RIBBON KIT** 



M2

**MINI-MONITOR** 

PLUS KIT......£262.77 PANEL KIT.....£302.77

PLUS KIT £167.00 - £280.00

PLUS KITS......£167.00 TOTAL KIT.....£226.00 PLUS KIT.....£222.00 TOTAL KIT....£291.00 PRE-VENEERED CABINET NOW AV PLUS KIT ..... 166 00

PRE-VENEERED CABINET NOW AVAILABLE. Carriage charge extra on all kits

If you would like further details please send £1.50 for 36 PAGE SPEAKER BUILDING CATALOGUE, comprising VALUABLE ADVICE on DESIGNING, BUILDING and TESTING speakers and full technical specifications including response curves of eight kits, drive units, and details of SPECIALIST CABLES and ACCESSORIES

I.P.L. Acoustics, 2 Laverton Road, Westbury, Wiltshire, BAI3 3RS. Tel: 0373 823333

## LANGREX SUPPLIES LTD

DISTRIBUTORS OF ELECTRONIC VALVES, TUBES AND SEMI-CONDUCTORS AND I.C.S.

PHONE 081 684 1166 1 MAYO ROAD • CROYDON • SURREY CRO 2QP 24 HOURS EXPRESS MAIL ORDER SERVICE ON STOCK ITEMS

FAX 081 684 3056

A selection of our stocks of New Original Mullard - Brimar audio types made in UK.

STANDARD TYPES			SPECIAL QUALITY TYPES				
ECC88	MULLARD	6.00	E88CC - GOLD PIN MULLARD				8.50
ECH81	MULLARD	3.00	ECC81 - M81	62 / CV40	24 MULLARD		6.00
ECL86	MULLARD	3.50	ECC81 - 6201	/ GOLD P	PIN MULLARD		8.50
EF86	MULLARD	7.50	ECC82 - M81	36 / CV40	03 MULLARD		6.50
EL84	MULLARD	6.00	ECC83 - M8137 / CV4004 BRIMAR			6.50	
GZ32	MULLARD	8.50	D EF86 - M8195 / CV4085 G.E.C 10.			10.00	
GZ34	MULLARD	12.50	AMERICAN TYPES GE.				
6SL7GT	BRIMAR	4.50	6146B.G.E	15.00	6L6GC G.E		12.50
6SN7GT	BRIMAR	4.50	6550A.G.E	17.50	12AX7A G.E		7.00
6V6GT	BRIMAR	4.25	7581A.G.E	12.00	12BH7A G.E		6.50 7.00
OPEN TO CALLERS MONFRI. 9AM - 4PM. CLOSED SATURDAY							
VISA QUOTATIONS FOR ANY TYPES NOT LISTED. OVER 6000 TYPES AVAILABLE FROM STOCK OBSOLETE ITEMS A SPECIALITY TERMS C W O/VISA/ACCESS ETC P&P 1-3 VALVES £1.00, 4-6 VALVES £2.00 ADD 17.5% VAT TO TOTAL INC P+P							

#### LAMP

## 211 Bedside Lamp

## (for sweet dreams)

uilding a kit valve amplifier isn't that easy. You need to be able to solder neatly, follow circuit diagrams and have a fairly good understanding of electronics in general. But that doesn't mean that you can't build something with a glowing valve in it - and perhaps do a little dreaming. Here is a simple ornament or lamp albeit a dim one - made using the bright emmiter 211/VT4C valve, found in exotic amplifiers such as the £43,000 Audionote Ongaku.

Our lamp is a bit more affordable than an Ongaku and the electronics knowledge required to build it is minimal, so almost anyone should be able to participate. The heaters of the 211 which give off the bright glow only need 10V, so a transformer is used to step-down the 240V mains voltage. But the 211 takes 3.25A of heater current, so a highly rated transformer must be used

Most of the components needed came from Maplin, who produce an electronics mail order catalogue that can be found in W. H. Smith. The components for the lamp cost an affordable £15 or so and the 211 itself can be purchased from P.M. Components for £19.95, quite a lot for a light bulb, but then it'll last for many years and it's bit more unusual and

evocative.

To build the 211 ornament you will need some solder, a soldering iron and the components listed at the bottom of the page. There is a schematic diagram to help you build it, showing exactly where each wire goes. Remember, don't touch anything unless the mains switch is turned off and the plug has been pulled out of the socket.

#### **BUILDING THE 211/VT4C** LAMP

Start by mounting all of the hardware on the ABS box. A 48mm drameter hole

holes can be marked and drilled,

and then the clip bolted in. The mounting hole for the switch

can be drilled straight out using a 13mm bit, as can the one for the mains lead using a 5mm bit. The transformer is bolted to the bottom of the box, positioned to be half way between the

valve base and the mains switch. Once all the hardware has

have to be soldered up. It is best

backwards, connecting the mains

lead last. Solder two wires to

transformer as shown in the

to the switch and the mains, putting a knot in the mains lead

the heater pins and then to the

diagram. Wire the transformer


to prevent it being pulled out of the box. Wire up a mains plug

and then go back and check that

been fitted the components

to solder from the valve

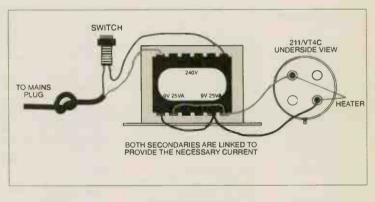
needs to be cut for the 211 to drop through, into the capacitor clip. I did this by first drilling a small pilot hole and then widening it out with a fine blade in a jig-saw. By screwing the valve



Layout



you've made all the connections correctly. If you're sure that all is O.K. plug in and turn on. Hopefully you will now be sitting in front of a glowing 211/VT4C valve- and it won't have cost you £43,000 ●



Wiring diagram

#### LIST OF COMPONENTS FOR 211 LAMP

#### MAPLIN 0702 554161

DH30H	Tra	Transformer		
YW43W	Red	Switch	75p	
KC89W		ABS Box	£3.85	
XR47B	2m M	lains cable	2x20p	
FW38R	4 Stie	k-on Feet	4x28p	

#### ELECTROMAIL 0536 204555 543-046 45mm Cap Clip 24.6p+ £2.95 p&p

Unfortunately, if you order from Electromail you have to order 5 clips and pay £2.95 for postage making £4.18, but most small electronics shops should be able to oblige for around 50p or so.

**PM COMPONENTS 0474 560521** 211/VT4C Valve £19.50

World Radio History

### AUDIO NOTE

#### AUDIO NOTE AUDIO COMPONENTS PARTS & PRICE LIST.

We have decided to offer a range of the ultra high quality components used in most of the Audio Note amplifiers to the discerning "do-ityourself- valve amplifier enthusiast. These components include specially made valve bases, paper in oil signal capacitors, coppa & silver foil signal capacitors, Black Gate graphite electrolytic capacitors, acid/corrosive-free silver solder, audio output transformers, valves and many other useful bits for upgrading old or constructing new valve amplifiers.

All prices are excluding Vat, which, if you live inside the EEC will be added to your purchase after the addition of postage and packing costs.

We accept VISA, Mastercard, Access, Diners, and Amex, to pay this way, we will need your address, card no. with start and expiry dates you can also pay by bankers draft, Eurocheque or cheques drawn on a UK bank account Please note that there is a minimum charge on credit card transactions of £20.00

Delivery is normally about 7 days from receipt of cleared funds, but please allow up to 60 days. for some items, if not stock at the time or order

If any of you reading this have possession of any books which contain information relevant to the subject of Audio Design and which would be useful to share with others, please let us know either by fax or telephone. There is an award of £20 00 (payable in valves or other bits, post free) to anybody who sends us a book which contains useful information about valve amplifier design or theory

#### Circuits, Valve Data & Basic Technical Information

If you would like some suggestions to base a future project around, then we shall be happy to provide you with a circuit pack containing good circuits like ONGAKU, KEGON/KASSAI, NEIRD, GAKU-DN plus several other power amplifier circuits and the M7Tube pre-amplifier, which is the best pre-amplifier circuit we have come across. Just send a stamped self addressed A4 size envelope, together with £5.00 in small denomination, or if you live outside the UK a US\$ 15.00 in \$ bills will do, please do not send International Response Coupons or International money orders, as they cost more to cash than their value

We can also supply a set of data sheets for the most commonly used valves, ECC82, ECC88/ 6922, 12AY7/6072A 7025/12AX7WA/ECC83 6SN7, 3008, 211VT4C, 845. EL34/6CA7, 2A3, 6X4, 5U4G, GZ34/5AR4, EL84/6BQ5, 6V6GT, 6L6G, 5881/6L6WGC/KT66 Again send a stamped self addressed A4 envelope together with £4.00 in small denomination stamps or it outside the UK another US\$ 10 00 will suffice.

Since nothing realty exists which gives a reasonable background to the subject of valve amplifier circuit design, Guy Adams and I have written and assembled a number of articles and extracts from old books which give some background to the subject, do not expect to become an instant expert, but it will serve as a useful reference, for the beginner as well as the more advanced, we have expanded this infopack to include even more useful information, so if you have already bought the old pack, just send £2.00 or US\$ 5.00. For the full pack a small charge is required, this time £7.00 in small denomination staps with a stamped addressed envelope, or outside the UK, please send US\$ 25.00.

We do accept a UK cheque of bankers draft in Pound Sterling for the above charges as well

#### SOUND PRACTICES

If you are seriously interested in the subject of valve amplifier design, without the usual preconceived notions of what is "good" amplifier design and technology (the traditional view, which has brought us the blessings of the transistor amplifier, has obviously disqualified itself quite monumentally), then SOUND

PRACTICES is the magazine to read, here you will find articles about design parameters. DIY articles for amplifiers and speakers, reviews of new and old. In other words the very subjects that none of the selfserving, advertising led traditional press will touch as they do not enhance the business of their normal advertisers. You can buy SOUND PRACTICES from us at £5.00 per copy (there are currently 4 issues available) or by subscription from SOUND PRACTICES P. 0. Box 19302 Alexandria, VA 22320, USA. A regular modern world bargain, and there are practically none of those in Audio today. With enough subscription support SDUNO PRACTICES may just bring about the "sound practices" that the hi-fi industry has abandoned for so long. So get a subscriptiont

#### OUTPUT TRANSFORMERS

#### Specifications

PP = Push-Pull PPP = Parallel Push-Pull. SE Single-ended. PSE - Single-ended Parallel, UL signifies 43% ultralinear taps, as a general rule we do not condone the use of UL-taps, as we consider these detriment to sound quality Dynaco replacement

All primary impedances are calculated for Class A operation the main consideration given to maximum dynamic power transfer ability and minimum distortion, rather than meaningless steady state sine- or squarewave conditions.

All our single-ended output transformers are aircapped, and the maximum standing current allowed before saturation is shown in column 5.

All our output transformers have a frequency response well beyond the audible range typically 20Hz - 40KHz minus 1.5dB, all are IEcored with high grade silicon steel laminations. wound with oxygen-free copper wire and supplied with either bell-ends or frames, both with flying leads

We generally overspecity our transformers by 50% power in Push-Pull (which means that a transformer stated as 25 watts will allow about 35-38 watt peaks, our single-ended outputs are generally over specified by 100%, which means that they will instantaneously allow peaks of double the given maximum power through undistorted

We do not give any further technical information on our output transformers, as we do not wish to take part in technical competitions, our products are designed to criteria which are and will be understood once they are listened to!

In addition to the output transformers offered below, we offer a design service, where we can supply almost any requirement for wideband transformers, whether for microphones, moving coil cartridges, line input, phase splitter. interstages, driver or power output, we design and manufacture prototypes in-house, the cost for the paper design is £200.00, prototype cost is calculated on a per case basis. We can also produce production quantities

Sizes are given as Width/Height/Depth, where depth is the depth of the coil itself and width is the length of the core.

#### PAPER IN OIL SIGNAL CAPACITORS

These handmade signal capacitors are sonically superior to any of the plastic or other paper types we have come across. If you have never experienced the difference that a really good paper/oil capacitor can make in a valve amplifier, then you realty should try. Our specially made paper/oil cans have a life colour, lack of harshness and evenness of dynamic behaviour across the frequency range, which is guaranteed to brighten up your day! Recommended as replacements in old and new valve amplifiers alike (and even in the odd transistor amplifier), and essential for DIY projects. In line with environmental standards, all AUDIO NOTE paper in oil capacitors ccontain only non-toxic, biodegradable vegetable oil, the paper is specially treated and

impregnated by a method that enhances longevitty and sound quality, to ensure optimum performance all round.

Value	OC Volt	ag	e Size	F	Price ax	
				l	JK Vat	
0 015mF	400volt		21x9mm		2 85	
0 022mF	400volt		35x10mm		3 75	
0 047mF	400volt		32x11mm		4.10	
0 082mF	400 volt		33x14mm		4.25	
0.12mF	400 volt		33x14 mm		4.75	
0.18mF	400volt		32x16 mm		5.15	
0 22mF	400 volt		35x18 mm		5 85	
0.33mF	400 volt		43x18 mm		6 75	
1 4mF	400 volt		70x24 mm		14.95	
0 0015ml	F 630 volt		17x9 mm		2 85	
0.022mF	630 volt		20x10 mm		3.25	
0 082mF	630 volt		33x16 mm		4 55	
0 18mF	630 volt		43x18 mm		5 4 5	
0.22mF	630 volt		52xl9 mm		5.75	
0 33mF	630 volt		52x22 mm		7.25	
0.39mF	630 volt		52x26 mm		7.95	
0.47mF	630volt		52x26mm		8 85	
0 22mF	1000 volt		56x26 mm		6 95	
0.39mF	1000 volt		61x26 mm		11.65	
1.2mF	1000 volt		7 <b>2</b> x40 mm		16 75	
0.22mF	1600 volt		60x26 mm		9 65	
0.22mF	2000 volt		70x29 mm		11 55	

All Audio Note paper in oil signal capacitors are axial type. We are preparing a range of very small picotarad value paper in oil capacitors at the moment in addition to the above The range of AUDID NOTE paper in oil capacitors is steadily expanding, so ask for values that you do not see.

#### PAPER IN OIL COPPER FOIL SIGNAL CAPACITORS.

We are currently developing a range of paper in oil capacitors where instead of using aluminium foil as in the above papel caps, we use an oxygen free copper foil with 99 99% pure solid silver lead out wires, these copper foil paper signal capacitors are considerably better than standard offerings. Secondly to "bridge" the price-quality gap between the more standard paper/oil caps and the Japanese handmade silver foil signal caps, we will be offering our own 99 99% pure silver foil signal caps, which are pretty staggering in quality, even if I have to say this myself (as I am the only one to have heard the samples so far) the silver foil caps will also have solid silver lead-out wires. To start with there will be a few values/voltages available

#### AU010 NOTE SILVER FOIL SIGNAL CAPACITORS

Best signal capacitors available, quality really speaks for itself, used in amplifiers li ONGAKU, KEGON, GAKU-DN and M7Tube Silver, handmade in very limited quantities at Audio Notes facility in Tokyo, Japan.

DC Voltage	Price ex UK Vat.
500 volt	211 75
500 volt	346.75
500 voit	645 75
500 volt	995.75
	500 volt 500 volt 500 volt

#### AU010 NOTE PAPER IN OIL RESERVOIR

CAPACITORS, Mainly for use in inductor power supplies, but have other uses Value 00 Size Price Ex. Voltage UK Vat. 400 volt 30x40x55 mm 26.75 2mF 2mF 630 volt 35x45x72 mm 33.65 1000 volt 45x45x72 mm 41 75 2mF 2mF 1600 volt 50x70x72 mm 45.95 4mF 1000 volt 45x45x120 mm 49 95 4mF 2500 volt 70x70x120 mm265 75 10mF 1000 volt 70x100x100 mm96.75 12mF 1000 volt 70x100x120 mm109.95 12mF 1600 volt 100v100v120 mm136 75 12mF 2000 volt 100x100x220 mm159 75

#### AUDIO NOTE ACID & CLORIDE FREE SILVER SOLDER

The best solder we have been able to find, does

not contaminate the junction which over time increases junction resistance. Used in all our amplifiers from OTO to the GAKU-ON.

Weight/Meas	ure	P	rice Đ	UK Vat.
50 ,grammes	or about	8 meter	1 mm	diameter
19.95				

1 kilo roll of 1 mm diameter 210.65

#### AUDIO NOTE CABLES & WIRES

We are proud to offer the AUO10 NOTE range of high quality copper and silver coax, speaker and wiring cables, which, depending on the overall price of the project will do justice to any hi-fi system regardless of price

#### Solid 99,99% Pure Audio Note Silver Wire

Gauge	Insulation	Material	Price per	
		Meter	Ex. UK Vat.	

0 05mm	Polyurethane	16.75
0.2mm	Polyurethane	22.75
1 mm	ML	36.75
0.35mm	ML	24.95
0 6mm	ML	27.85
0 8mm	ML	31 75

The above solid silver wires are suitable for inductors for speaker crossovers, both active and passive or for internal wiring in tonearms, amplifiers etc.

#### AU010 NOTE HIGH QUALITY STEPPED ATTENUATORS & SWITCHES.

These handmade altenuators and switches are inutactured by a friend of Mr. Kondo of AUD10 NOTE, and represent the best available volume controls and switches you can use in your pre-amplifier, the altenuator is 48 steps and with silver/rhodium plated contacts/ brushes made with an array of tantalum film resistors. The switches feature silver plated contacts and self cleaning action

Тура	Value	Price Ex. UK Vat.
Stereo Pote	ntiometer	
/Attenuator	50KOhms	198.75
Stereo Pote	ntiometer	
/Attenuator	100KDhms	207.75
2 Channel		
switch	6 - way adj	ustable 78 75
4 Channel		
switch	6 - way adj	ustable 101,75

#### AUDIO NOTE HIGH QUALITY CERAMIC VALVE BASES

All of our valve bases are of the highest possible quality, made from steatite and using the best metal parts from allovs which retain their spring tension around the valve pin to longer. They are recommended as upgrades to most old valve amplifiers and should be an essential part of any DIY project

Type	Mounti	ing Plati	ing Pr	ica Ex.		6V6G1
				UK Vat		01001
4-pin U)	(4 for 300)	В				6L6G
/2A3/80	1AChassis	Gold		8 2 5		0100
4-pin U)	(4 for 300)	В				5881/
/2A3/80	IA	Chas	SIS	Nickel		300 1/1
7.25						EL 34G
4-pin UX	4 WE-typ	e for				6550/
300B/2A	3/801A C	hassis Si	lver	14.75		0000/1
4-pin Ju	mbo 4 for	211/				6C33
VT4C/84	5Chassis					0033
with bays	onet	Silver	/chrom	e159.95		
5-pin UY	5 for 807	Chase	sisGold	9.75		6A57/6
7-pin 87	for 6X4,					04:07/0
DA2	PCB	Silver		6.15		
7-pin 87	for 6X4,					2A3 4p
0A2	PCB	Gold		7.85		243 44
7-pin B7	for 6X4. (	A2				3008
Chassis I	rom abov	e Silver		6.75		3000
7-pin 87	for 6X4, C	A2				5U4G
Chassis I	rom abow	e Gold		7.95		5Y3GT
8-pm U8	X for EL34	, 6550,				5V4GT
5U4G, G	234. 6L6G	, etc.				GZ34/5
Chassis		Silver		5.65		
8-pin UBX for EL34, 6550, 6X4						
5U4G G	Z34, 6L60	i, etc				
Chassis		Gold		8 65		

9-pin B9 for ECC83, ECC88,	
5687, 6350, etc.PCB Silver	3.85
9-pin B9 for ECC83, ECC88,	
5687, 6350, etc PCB Gold	5.75
9-pin B9A for ECC83, ECC88,	
5687 6350, etc. etc	
Chassis from above Silver	4.45
9-pin B9A for ECC83, ECC88,	
5687, 6350, etc. etc	
Chassis from above Gold	6.75
9-pin B9A for ECC83, ECC88,	
5687, 6350, etc. etc Chassis	
from below	Silver
4.95	
9-pin B9A for ECC83,	
ECC88, 5687, 6350, etc	
etc. Chassis from below	Gold
7.15	
Topcap For 807 pentode	Nickel
9 75	

You may want to start your project with less overall cost, and for this purpose we can offer the following industrial grade ceramic valve bases.

#### Type Mounting Price Ex. UK Vat 8-pin for EL34, 6550. KT66, 6L6G Chassis with bracket 1.45 9-nin for FCC83 ECC88 5687 6350 Chassis with shroud 1.85

#### AUDIO NOTE SELECTED AUDIO VALVES

Our valves are selected from the best available sources and are tested to the same stringen standards that we apply in the production of our own amplifiers they fall into two categories standard production items and rare, mostly NDS (New Did Stock) valves which are no longer in production. We have compiled a special list of the NOS items, which is available on request, beware the valves on this list are NOT cheap

Standard Stock Items

Туре

ECC

7025

E880

6D.J8 EF86

ECC8

/61.8

65N7

65L70

65,17

5687\

6350

EL84,

EL84)

No.		ce Ex. IK Vat
35/12AX7WA/	, i i i i i i i i i i i i i i i i i i i	n vai
	double triode	2 95
C/6922/		
WA/7308	double triode	3 95
6267/2729	pentode	2.45
2/1 2AU7		
9W	double triode.	
	mil spec	5.75
	double triode.	
	U8X base	1.75
GT	double triode,	
	U8X base	2.85
	pentode	1 75
NA	double triode	
	very powerful	4.55
NA	double triode	4.75
6805	small power	
	pentode	1 55
A/6BQ5WA	small pover pe	entode,
	mil spec versio	on 4 75
Т	small power	
	pentode	2 45
	medium power	
	pentode	2.75
KT66/6L6WGC	medium powe	
	tetrode	4 95
}	power pentode	7.45
KT88	large power	
		12 45
	powerful regula	
	ndirectly heater	
		24 65
6080	strong regulato	
	indirectly heate	
	triode	6.45
nio	directly leated	
	power triade	17 95
	directly heated	
	power triode	
	HT-rectifier	3.25
	HT-rectifier	2.25
	HT-rectifie	
5AR4		8.75
	HT-rectifier, ver	У
	good for	
	pre-amphiliers	2.65

#### RESISTORS

#### Beyschlag

We offer three quality levels of resistor quality, all are 1%, starting with the Beyschlag metalfilm, which are slightly magnetic (as are the vast majority of other makes of metal film resistors), but nonetheless very good sounding, as used in all our UK-made amplifiers, up to quality level 3 (the MEISHU/P3) no-feedback triode amplifiers.

Beyschlag 1 watt, 1% resistors up to 500KOhm, E 0.11, above 500KOhm £0.13 each.

#### HOLCO.

Better sound quality can be achieved with the H2 1 watt. 1% non-magnetic resistors, which we regard as the best "industrial grade" metalfilm resistors available. They have one small drawback, as they are quite fragile and require careful handling, do not bend the legtoo close to the body, they may become noisy.

HOLCO resistors type H2 50PPM cost £0.36 each from 1000km to 500KOhm, higher and lower values are all £0.63 each

#### SHINKOH Tantalum Film Resistors

This is definitely the best sounding resistors available, forget the VISHAY, which may be pk in high teadback transistor amplifiers, but in our opinion quite uncomplimentary to the qualities of real Audio Amplification (I.e. directly heated triode amplifiers running feedback free in single-ended Class A), this is where you will need the tantalum film resistor for the best results.

Up to now the tantalum film resistors have been extremely difficult to get however, after much persuasion and against a minimum quantity guarantee from AUDIO NOTE UK, the manufacturers have agreed to widen the raige of 1/2 watt and reintroduce the 1 watt range, 1 consider this to be a major breakthrough, since without a reasonable range of values at the 1 watt rating it is pretty difficult to get the very best out of our best circuits. As with most handmade specialist items.

Anyway, the 1/2 watt, 1% tantalum resistors are non-magnetic and cost £2 06 each for all available values. There is long delivery or all values, so be prepared to wait if a value is not stock

#### AU01D QUALITY OUTPUT TRANSFORMERS

Single-ended Circuits. Suggested Valve	Max Cl. A Power	Prim-Sec, Impedance	Size/Weight Max.	Current	Price ex. UK
TAV					
EL84/ECL86/6V6	20 watts	2K6 - 4/8 Ohms	117x98x90 mm	110mA PSE	87.00
30CB/2A3/6B4G	25 watts	2K5 - 4/8 Ohms	117x93x90mm	90mA SE	91.00
EL34/6550/KT88	30 watts	1K5 - 4/8 Ohms	115x9Bx95mm	180mA PSE	113.00
2A3/6B4G	30 watts	1K25 - 4/8 Ohms	98x82::95mm	130mA PSE	97.00
5881/10766	30 watts	2K1 - 4/8 Ohms	115x98x95mm	140mA PSE	106.00
211/VT4C	30watts	10K - 4/80hms	117x58x100mm	150mA SE	114.00
211/VT4C/845	50 watts	10K - 4/8 Ohms	112x*34x150mm	150mA SE	124.00
300B	50 watts	1K25 - 4/8 Ohms	135x115x125mm	180mA PSE	151.00
845	50watts	2K5 -4/8 0hms	137x114x130mm	180mA PSE	172.00
211/VT4C	75 watts	5K-4/8 Ohms	137x115x145 mm	240mA PSE	237.00
New SE Product					
EL34/6550/KT88	20 watts	3K - 4/8 Ohms	117x38x92 mm	130mA SE	104.00
6L6G	30 watts	3K - 4/8 Ohms	115x98x95 mm	140mA PSE	107.00
Push-Pull Circuits					10.00
EL84/ECL86/6V6	15 watts	8K - 4/8 Ohms	80x67x68 mm	PP	42.00
EL34/6L6G/5881	25 watts	6K - 4/8 Ohms	88x73x80 mm	PP	59.00
2A3/6B4G/3008	30 watts	5K - 4/8 Ohms	88x75x80 mm	PP	63.00
KT88/6550	50 watts	6K6 - 4/8 Ohms	108x91x90 mm	PP	73.00
EL34/KT66/5881	50 watts	3K - 4/8 Ohms	98x82x83 mm	PPP	74.00
845	50 watts	6K8 - 4/8 Ohms	108.91x9C mm	PP	114.0
Pure Silver Wired Dutp	rts.				
300B/2A3/ 6B4G 25 watts	2K5 - 4/8 Ohms	11 7x98x90 mm	90m.A	SE	1,645
211/VT4-C/845 50watts	10K - 4/80hms	112x134x150mm	150mA	SE	1,975

The AUO10 NOTE silver wired outputs listed here are designed and made in the UK, we can supply the AUD10 NDTE Japan manufactured outputs for the ONGAKU or the KEGON, but they are exceptionally expensive, as you would expect from items that take upwards from 100 hours each to make, for example an output transformer for an ONGAKU costs £16,500.00.

#### AUDIO NOTE CHOKES & INDUCTORS.

Value	Size	Price	Ex.	UK	Vat	
3H/1 00mA 5H/1 50mA 10H/125mA	63x74x76 mm	14.00 21.00 26.00				
10H/200mA 0.5H/400mA 3H/2250mA for ONGKU/Cu	98x65x83 mm	33.00 18.00 24.00				
5H/400mA 20H/50mA Other values can be supplied by order, ask for quote.	68x56x58mm	31.00 24.00				

#### AUDID NOTE Coax Interconnect Cables

Type/Colour	code Constr	ruction Price per Stereo Mete	r Ex. UK Vat
AN-A yellow	symmetrical 6N coppe	er litz coax	15.32
AN-C red	symmetrical OFHC cop	pper litz coax	29.79
	y with yellow stripe	symmetrical 99 99% silver litz coax	84.25
	ey with yellow stripe	symmetrical 99.99% silver litz coax	152.35
AN-Vx silver g		symmetrical 99.99% silver litz coax	382.98

It is recommended to use the internal twin silver wires in the AUD10 NCTE coax cables as internal wiring cable, this is what we do in amplifiers like the ONGAKU, M7Tube etc.

#### BLACK GATE ELECTRON TRANSFER, High Performance, Graphite Electrolytic capacitors.

There are very few audio parts that promine a guaranteed improvement when replacing practically any other part, but this is what the BLACK GATE capacitors actually do. Exchanging any electrolytic capacitor anywhere in the circuit of an amplifier or in the crossover of a speaker will greatly improve sound quality. We are working on some guidelines as to where, how and which types of Black Gates to use in different circuits, the first such technical guideline is available now and is called "Improving your CO-Player" and can be obtained by sending a stamped addressed envelope to us requesting this leaflet. It is very important to note that all BLACK GATE capacitors take time to charge-up or stabilize when first put in circuit, depending on type and application this "maturing" time can be between 100 and 300 hours. naturing' time can be between 100 and 300 hours.

Value	Voltage	BG-Type	Suggested Use	Price Ex. UK Vat	
0.47mF	50volt	PK	Anywhere	1.05	
1 mF	50volt	PK	Anywhere	1.25	
2.2mF	50volt	РК	Anywhere	1.55	
4.7mF	50volt	РК	Anywhere	2.15	
22mF	50volt	РК	Anywhere	3.35	
100mF	100volt	Standard	Anywhere	7.75	
1 000mF	50volt	Standard	Anywhere	24.55	
220mF	1 6volt	Standard	Anywhere	4.35	
470mF	1 6volt	Standard	Anywhere	6.35	
2200mF	50volt	standard	Anywhere	13.45	
10.000mF	80volt	Standard	PSU smoothing	234.65	
4700mF	1 6volt	Standard	Anywhere	14.25	
47mF + 47mF	500volt - 550v surge	SK-Type	PSU filter capacitor	85.95	
100mF + 100mF	500volt - 550v surge	SK-Type	PSU filter capacitor	101.95	
100mF	500voit - 550v surge	SK-Type	PSU filter capacitor	72 75	
220mF + 220mF	350volt - 400v sarge	SK-Type	PSU filter capacitor	92.65	
100mF +	100mF	350volt - 400v surge	SK-Type	PSU filter capacitor	75.35
22mF		350volt	VK-Type	Decoupling or filter capacitor	18 95
220mF		1 6volt	F-Type	Low ESR version	6.75
220mF		1 6volt	FK-Type	Ultra low ESR version,	
2.2.0111				comparable to film caps	9.95
1000mF		50volt	FK-Type	As above use anywhere	43.95
2200mF		50volt	FK-Type	As above use anywhere	98.85
4.7mF		50volt	С-Туре	For circuits with OC potential	
				difference	3 35
1 mF		50volt	N-Series	Bipolar for use in negative eeo	
				circuits etc.	4 95
4.7mF		50volt	N-Series	as above	5.75
10mF		50volt	N-Series	as above	6.95
47mF		50volt	N-Series	as above	13 75
100mF		50volt	N-Series	as above	18.95
6.8mF		50vott	Bipolar	For loudspeaker crossover net	works8.95
1 OmF		50volt	Bipolar	as above	10.85
22mF		50volt	Bipolar	as above	17.45
47mF		50 volt	Bipolar	as above	27.95
100mF		16volt	BG-N Type	For super low noise PSU 5	24.65
470mF		16volt	BG-N Type	as above	28.95
1000mF		50volt	BG-N Type	as above	99.95
220mF		100volt	BG-N Type	as above	423.35

On the next page is a list of all BLACI'S GATE capacitors available, together their sizes, best usage etc Lastly, we can supply a range of more modestly prices components, shill good quality, but more industrial grade, if you like

**World Radio History** 

#### AUDIO NOTE COMPLETE KITS.

We are developing a range of complete kits, to give those of you who have the ability, but do not have the time to develop a project from the ground, so to speak In order to be able to offer the best possible quality - price relationship the kits we offer will be good basic circuits, with no-frills power supplies and components

#### Kit One.

Based around the justly famous 3008 directly heated triode, we see this kit as the introduction to real Audio Amplification, as it covers all the important aspects of design necessary, Single-Ended, No-Feedback, Class A, Oirectly Heated Triode, to become a member of this exclusive club of amplifiers

Kit One has one 3008 per channel running at 420 volts with 75mA current giving 9/10 watts of the cleanest power you will ever hear, the input stage consists of a 65N7GT with a 5687 double triode driver stage running in SRPP

The powersupply is a capacitor-choke-capacitor with a 5U4G HT rectifier, the heaters are AC

Component quality is similar to our Level 2 finished products, AU010 NOTE paper in oil signal capacitors, Beyschlag Iwatt 1% metalli resistors, good quality electrolytics (sorry NO Black Gates!) and a simple, attractive stereo chassis in grey paintwork. Protecting cover is extra

Price £750.00 incl. Vat, which includes all valves (yes, also that 2 x 300B needed) but not postage/packing which to UK customers is £12.00, topcover is £99.00 extra.The Kit One is available now

Kit Two features a single 6550WA Sovtek tetrode running in Single-Ended mode, yeilding some 17 watts of pure Class A, valve rectified HT for the output stage, stereo chassis, and 6SL 7GT input and 6SH 7GT SRPP driver stage, componentry and chassis as Kit One. Price £600.00 incl. Vat. includes valves, but not postage/packing, cover is extra at £99.00. Available in March '94. Write to AU010 NOTE (UK) Ltd. Unit 1, Block C. Hove Business Centre, Fonthill Road, Hove, East DUSINGS CENIE; Folialin Hour, Hore, Lake SUSSEX, BNS 6HA. England. Telaphone +44 D273 220511, fax +44 D273 731498. Direct Line to sales +44 D273 8 8 5 5 1 1. MAINS TRANSFORMERS

This range relates to o ar finished products, mains transformers are notoriously difficult items to offer as the number of permutations of HT and Heater voltages are almost endless. We shall be offering a more comprehensive range is opportunities arise.

Primary Voltages	Secondary HT Windings	Secondary Heater Windings	Price Ex. UK Vat
0v/100v/110v/120v	Ov-230v at 350mA 3.1 5v-0v-3.1 5v at 4 Amp	Ov-12 6v at 1 Amp	34.00
0v/220v/230v/240v 120v/1 10v/100v/0v	Ov - 230v at 0.4 Amp	Ov-12.6v at 1 A	41.00
0v/1 00v/11 0v/1 20v		1 2.6v-0v at 1 .5A	26.00
0v/100v/110v/120v 0v/100v/110v/120v	Ov- 6.3v at 300mA 310v-244v-0v-244v-310v at	3.15v -0v-3.15v at 4.5 Amp	72 50
0v/100v/110v/120v 120v/110v/100v/0v	320mA Ov-920v at 160mA	12.6v at 1.5 Amp 0 -10v at 4 Amp, Ov-6.3v at	98.00
0v/100v/110v/120v 120v/110v/110v/0v	150v-150v at 50 mA1.5A. 390v-0v-390v at 200 mA	Ov - 5v at 2.5A 3.15v-Ov-3.15v at 1 .2Amp, 7v	86.70
0V/1 00V/11	20v1 70v at 50mAat 3A,	7v at 3A, 5v at 2A	
120v/110v/100v/0v	425v-0v-45v at 220mA	3.15v-ov-3.15v at 2.5A	95.60 for KIT ONE or
100v/110v/120v			(ASSAI" replica
	AUDID NOTE Speake	r & Wiring Cables.	
Type/Colour code	Constructio	n Price p	er Mono

type/Colour code	COnstruction	Meter Ex. UK Vat.
AN-O green	single core 6N copper speaker wiring	6.85
AN-B blue white writing	double strand. s creer ed 6N speaker	12.34
	wire double strand, screened	
AN-L blue black writing	6N litz copper	25.11
	speaker wire	
AN-SP silver	single core 15 strand 99.99% litz	106.38
	silver speaker wire	
AN-SPx silver	single core 20 strand	382.98
	99 99 % litz	302.90
	silver	speaker wire

PTEE Insulated Silver Plated Cooper Wires.

We can also provide less expensive wiring wires for hard wiring circuits, these PTFE insulated silver plated copper wires are 19 strand of 0.15 mm wire and come in brown, black, blue, pink, red, green, orange, violet, white and red/white, they cost £1.60 per meter in any colour

Tel. +44 0273 220511 Fax. +44 0273 731498 Sales +44 0273 885511



#### **PASSIVE PRE-AMP**

## PASSIVE PRE-AMP

#### A cable compensated passive-preamplifier designed and written by Richard Brice.



first suggested the idea of a cablecompensated "passive preamplifier" in my column Recorded Message in the March 1994 issue of Hi-Fi World. Since then, judging from the number of telephone enquiries, I've come to realise that the project clearly appeals to many would-be constructors, having the particular merit that it is extremely simple to build.

The principle behind cablecompensation is not new, the concept is borrowed from its implementation in test equipment. For instance, the designers of oscilloscopes ameliorate the effects of high-frequency distortion due to the cable connecting the measuring probe to the oscilloscope display itself by using a

cunning technique to make the cable "disappear" in electrical terms. Fig 1 illustrates the principle: VC1 is used to "tune-out" the effect of the cable.

Unfortunately, the straightforward execution of the method illustrated in Fig. 1 applied to a passive pre-amp is hindered by several practical hurdles. It is for this reason that, when I first suggested the idea, I omitted component values. Neither due to deliberate obscuration nor oversight, the problem with suggesting circuit values stems from the fact that the choice of exact values depends on knowing:

I) The output impedance of the source being fed to the control unit.

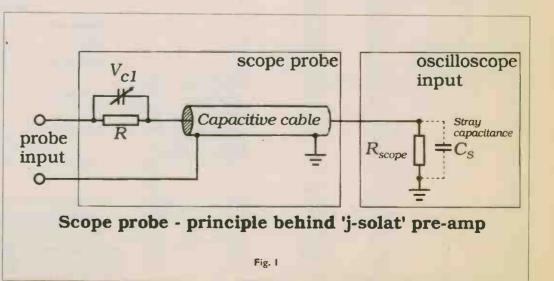
2) The resistance of the potentiometer.

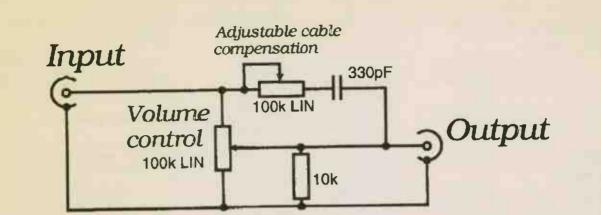
3) The capacitance per unit length of the following cable.

4) The length of the following cable.

5) The input impedance of the poweramplifier. 6) The position of the volume control when listening at normal levels.

So many imponderables in fact, that it seemed to me the inclusion of some hastily-conceived circuit values could lead to some disappointing results should anyone wish to try the technique. The new design, shown in Fig. 2, eschews many of the disadvantages of the simple circuit suggested in my original article by including a continuously variable cable compensation control which allows the control unit to be "tweaked" to match the cable it is intended to be used with. A further refinement is the implementation of a quasi log-taper volume control achieved by means of a linear  $100k\Omega$ 





# 'j-solat' cable compensated passive pre-amp

control shunted with a  $10k\Omega$  fixed resistor across the wiper and earth. This circuit arrangement has the virtue that the output resistance remains more constant with respect to control position than is the case with a simple log control. (Be warned - the price you pay for this advantage is that the input impedance variation is normally larger!) The cable compensation control is designed to compensate for capacitive loads between 50pF and 500pF, which should allow adequate allowance for the majority of interconnects.

The cable-compensation control must act equally on both channels, so the control should be a linear dual ganged  $100 \text{k}\Omega$  potentiometer. You can choose to

Fig. 2

adjust the control in a number of different ways:

1) use test equipment - a scope or an AC voltmeter - to give the best frequency response.

2) by ear, or,

3) using the rubic shown in Fig. 3.

### MEASUREMENTS

Measurements with and without cable compensation for a load of 500pF are given in Table I. As you can see, the technique reduces frequency response

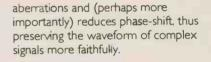


Table I. Results - with and without cable compensation.

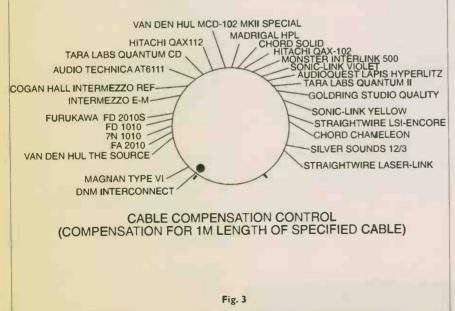
Freq	Ga	in	Phase S	hift
	without	with	without	with
3kHz	-6dB	-6dB	3°	0°
6kHz	-6.1dB	-6dB	5°	2°
9kHz	-6.1 dB	-6dB	9°	3°
I5kHz	-6.3dB	-6dB	13°	5°
20kHiz	-6.6dB	-5.9dB	19°	8°

My prototype pre-amp is illustrated in the head shot. I named the unit the j-solat interconnect isolated control unit, the "j" refers to the engineer's term for the complex (eg. capacitive) part of the following circuit impedance which the cable compensation is intended to isolate. (isolate becomes j-solate becomes j-solat, oh well, it was fun at the time!)

Bored of the usual run-of-the-mill control knobs, I opted for my own design which I had turned at a local engineering works from a rod of Nickel Steel. Inspired by my favourite fashion designer, Jean-Paul Gaultier, the pre-amp inexplicably sounds its very best playing Madonna CDs!

### References

\* Hi-Fi Choice Pocket Guide to Interconnect Cables 1992 Dennis Publishing.



In this diagram I have marked the positions best suited to compensate for a 1 metre length of various cables based on published data\* on capacitance per unit length.

# **KIT & COMPONENT SUPPLIERS**

### LOUDSPEAKER KIT SUPPLIERS

### Bandor Design & Development Studios 11 Penfold Cottages, Penfold Lane, Holmer Green,Bucks HP15 6XR Tel. (0494) 714058

Bandor Musical Drive Units cover the entire audio spectrum with one 50mm (100Hz - 35K) and one 150mm (20Hz - 8K). One driver covers 2/3 RD of the frequency Crossovers 150 Hz/8K. Anodised aluminium spun cones. 1.3 grams moving mass gives crisp transients. Good power handling. Robust. 35 YEARS EXPERIENCE:

### Tabula Rasa

### 136 Kilnwood, High Wycombe, HP14 4UR Tel. (0494) 56S116

A young company specialising in the distribution of loudspeaker kits, components, accessones, and design measuring equipment from Germany, where the DIY loudspeaker has been well established and very successful for many years.

We handle speaker kits (with or without cabinets), a wide range of drivers, filters, filter components and accessories. Very low cable prices. Loudspeaker designs, measurement systems and high quality filter components also available. 30 day money back guarantee on all speaker kits. Send £200 (returnable on purchase of any speaker kit) for our catalogue. Trade enquines welcome.

### Faraday Sound 248 Hall Road, Norwich, NRI 2PVV. Tel. 0603 762967

Loudspeakers in Concrete

Now you can build your own low density concrete cabinet enclosure Faraday FS1, Siren, FS5, FS10 or a design of your own choice. Stunning sound. Simple DIY skills only, Full instructions including cabinet construction for only £10.00. Includes reviews, photo's etc. and at least £10.00 discount off any further products purchased from us e.g. ready made cabinets. Also £25 - £150 off any complete loudspeakers!!

### Hart Electronic Kits Ltd

Penylan Mill, Oswestry, Shropshire SY10 9AF 24 Hr sales / enquines Tel. 0691 652892 A range of Audiophile kits for 80 watt Power Amplifiers, Tuners, Pre-Amps and Moving Coil / Moving Magnet RIAA Pickup Preamps All kits are fully engineered, with our thirty years design expenence, for easy constructions from circuits by John Lindsey Hood, the most respected designer in the field. Send for lists

### The Speaker Company

### Unit 9, Waterside Mill, Waterside, Macclesfield, Cheshire SKII 7HG

### tel. 0625 \$00507

The Speaker Company are a new company offening a wide range of loudspeaker drive units from Audax, Celestion, KEF, Morel SEAS, Volt and a new ribbon tweeter. Also a wide range of associated accessories for the speaker builder.

### Falcon DIY Speakers

Falcon Electronics, Tabor House, Mulbarton, Norfolk NR14 8JT

### Tel. 0508 78272

Falcon sell kits, drive units and crossover components and have a large range of books and back issues of kit magazines. Please send large SAE (34p) for free pince list.

Wilmslow Audio Wellington Close, Parkgate Trading Estate, Knutsford, Cheshire WA16 8DX

### Tel. 0565 650605 Fax. 0565 650080

Extensive range of drive units and over 30 different designs of self-assembly kit. Two 'ATC' kits now available. Drive units include those from KEF, Dynaudio, Audax, SEAS, Peerless, Scanspeak and Morel. Everything required for the loudspeaker builder and four dem rooms to listen to the kits in built-up form. Two new kits from Morel - one 3 litre, magnetically shielded, one 11 litre book shelf.

### IPL Acoustics

### 2 Laverton Road, Westbury, Wilts BA13 BRS Tel. 0373 823333

IPL supply a range of eight speaker kits using drive units from SEAS, Morel, Audax, Visaton etc. including four transmission lines to suit all room sizes. We also supply a full range of drive units, capacitors, and cabinet accessones as well as silver plated P.T.F.E. insulated cables.

### DBS Audio PO Box 91, Bury St Edmunds,Suffolk IP30 0NF Tel. 0284 828926

Sole authorised supplier of DBS loudspeaker kits designed by Dave Bernman. The acclaimed DBS6 kit includes Morel tweeters and custom built woofers, plus top quality preassembled crossover and components.

### VALVE AND OUPUT TRANSFORMER SUPPLIERS

Vintage Valves, PO Box 147, Station A, Vancouver B.C. Canada, U6C 2M3. Fax (604) 876 5876. Dynaco, Sherwood, Scott, The Fisher, McIntosh, Eico, Harmon Kardon, Heath, Altec, Stromberg- Carbon. Many vintage parts and equipment available on request.

### Langrex Supplies Ltd

I Mayo Road, Croydon, Surrey CRO 2QP Tel. 081 684 1166 or fax. 081 684 3056 One of the largest distributors of electronic valves, tubes and semi-conductors in the UK by original UK and USA manufacturers. Obsolete types are a speciality. Telephone or fax for an immediate quotation.

### Billington Export Ltd. IE Gillmans Trading Est., Billinghurst, Sussex RH14 9E3 Tel. 0403 784961 or fax. 0403 783 519.

Billington Export Ltd. are one of only two or three suppliers of obsolete cathode ray tubes in England, DG7-32, DG7-36, and 3WP1. Data can be sent on request with any valve or cathode ray tube order. (minimum order £50.00)

### PM Components Springhead Enterprise Park Springhead Road, Gravesend,, Kent DATT 3HD Tel. 0474 560521 Suppliers of Shuguang Golden Dragon valves amongst others.

Sowter Transformers EA Sowter Ltd PO Box 36, Ipswich IPI 2EL Tel. 0473 219390/252794

Output and mains transformers for GEC KT88 circuits. Can also make any other transformer to order. Send SAE for lists and data.

### Chelmer Valve Company

### 130 New London Road, Chelmsford, Essex CM20RG Tel 0245 265865 Fax, 0245 490064

Supplier of premium range of audio valves, other valves and components also available. (Please see our ad on inside back cover of this supplement).

### RESTORATION

### GT Audio

5 Upper Road, Higher Denham, Bucks UB9 5EJ Tel. 0895 833099

Professional repair/restoration of all hi-fi including classic and vintage equipment. Supplier of very high quality electronic components, in particular types which are difficult to source. Original valves available, i.e., Mullard, Brimar, GEC, GE, RCA, Sylvania etc.

### **COMPONENT SUPPLIERS**

### Audio Components Ltd

Albany Court, Albany Road, Granby Industrial Estate, Weymouth, Dorset, DT4 9TH Tel: 0305 761017 Fax: 0305 761492

Audio Components supply the Audio Innovations Classic 25 Kit Amplifier. This valve Line Intergrated design offers 4 line inputs, a tape loop and 25 watts of Class A power in an elegant, domestically finendly casework. It comes with a comprehensive 40 page instruction manual and a guaranteed fixed price competion service should any difficulties be encountered. Price is £699.

### SJS Acoustics

### Ben-Dor, Lumb Carr Road, Holcombe, Bury, BL8 4NN.

Suppliers of difficult to find high quality components for valve amplifiers: including Single Ended Output Transformers, Signal and Power Supply Capacitors, PTFE Board and Silver Wire. For full information and a catalogue send an SSAE to the above address.

### AP Electronics

20 Derwent Centre, Clarke Street, Derby, DEI 2BU Oheck out the AP electronics 1993 catalogue. It's free with every order over £30.00. AP - for pre-amp kits, power amp kits, integrated amp kits plus everything else from resistors to mains cables.

Chelmer Valve Company (pls look under valves)

### Electromail

PO Box 33, Corby, Northants NN17 9EL Tel.0536 204555

The branch of the well known RS Components trade mail order business that deals with the public. They have a huge range of components and catalogues to match.

### Norwood Electronics

### Unit 8 Pinbush Road, South Lowestoft Ind Est, Lowestoft, Suffolk NR33 7NL

Components suppliers- DAC's, digital filters, Digital interface IC's, Optical transeivers/Cables, OP-Amps. Kits- DAC's and Power Amps.

### Omni Electronics

### 174 Dalkeith Road, Edinburgh EH16 SDX Tel. 031 667 2611

A wide range of components aimed at the holirbyist, competitive VAT incl. prices, mail order and a friendly service. Open Mon-Thurs 9.15-6.00, Finday 9.15-5.00 and Sat's 9.30-5.00.

### RATA Ltd

Edge Bank House, Skelsmergh, Kendal, Cumbria LA8 9AS Tel. 0539 823247 RATA specialise in supplying high grade audiophile components and cables. They also have a small range of

# drive units and kit amplifiers.

### Loricraft Audio 4 Big Lane, Goose Green, L<mark>ambourn, Berks RG16 7SQ</mark> Tel. 0488 **7226**7

Specialist restoration of 301's and 401's using genuine spares and re-manufactured parts to original pristine standards in our newly built workshops designed primarily for these purposes.

YOU CAN ADVERTISE IN THIS SECTION FOR ONLY £20.

# **HI-FI WORLD LIBRARY**

### ELECTROSTATIC LOUDSPEAKER **DESIGN AND CONSTRUCTION**, by Ronald Wagner. £19.95

This book takes you step by step through the design and construction of a full range electrostatic loudspeaker, including the basic operating principles behind electrostatics. Whether you intend to build your own electrostatic, repair and restore a vintage electrostatic or are just interested in the principles behind electrostatics, this book is a must.

### MULLARD TUBE **CIRCUITS FOR AUDIO** AMPLIFIERS. £13.95



First published in 1959 by Mullard, this book includes full designs for eleven power and control amplifiers, including the 5-20, using valves. This book begins with a four-chapter tutorial on getting the best sound from valve amplifiers.

### THE ART OF LINEAR **ELECTRONICS**, by J. Linsley-Hood. £16.95

Concentrates specifically on analogue electronics for audio and goes into detail on obscure topics like the drawbacks of feedback, as well as its advantages. Covers mainly solid state but also includes valves. A must for serious enthusiasts and budding designers.

### THE WILLIAMSON AMPLIFIER, by D. T. N. Williamson. £9.95

In April 1947, Williamson's valve power amplifier become an overnight success. The author takes you deep into his design decisions and offers practical advice on how to build the amplifier and set it up for best performance.

### LOUDSPEAKERS: THE WHY AND HOW OF GOOD **REPRODUCTION**, by G. A. Briggs. £10.95

A popular and easy to understand book on building loudspeakers, using empirical techniques that pre-date computer analysis. A fine grounding, written by a manufacturer with first hand experience - recommended for beginners.

### THE LOUDSPEAKER DESIGN COOKBOOK, by Vance Dickason. £23.75

This best selling book in the field of loudspeakers offers good, up-to-date practical design information for the home constructor. Like today's manufacturers it uses modern Thiele Small theory and parameters.



### THE ART OF **ELECTRONICS, by P.** Horowitz and W. Hill. £35

The definitive electronics book. The Art of Electronics is an ideal book for the beginner through to the engineer.

Written in easy to understand English, each chapter takes you from basic first principles through to full design exercises and practical circuits.

### AUDIO AND HI-FI HANDBOOK, edited by I. R. Sinclair. £40.00

The Audio and Hi-Fi Handbook is written by some of the best known designers and spokespeople of the audio industry. It offers an insight

into every area of audio, from sound waves and acoustics, through to car hi-fi.



### HI-FI WORLD LIBRARY PRICE LIST AND ORDER FORM

### Please send me

ricase send me.	
Electrostatic Loudspeaker Design & Construction	£19.95
The Williamson Amplifier	£9.95
Loudspeakers: The Why & How of Good Reproduction.	
Mullard Circuits for Audio Amplifiers	£13.95
The Loudspeaker Design Cookbook	£23.75
The Art of Electroncis	£35.00
The Art of Linear Electronics	£16.95
🗋 Audio & Hi-Fi Handbook	£40.00

All prices are exclusive of postage & packing. For U.K. please add £4.00 if ordening I book and £7.00 for 2 to 9 books. For 10 or more books p&p is free. Overseas please contact us for rates.

I enclose cheque/PO for £ ... .....made payable to

World Audio Publishing Ltd.

I wish to pay by Visa/Access, please debit my account no:

Expiry date:	
Name	
Delivery Address	
N.B. If delivery address if different to the cr supply both.	redit card holder's address please
Tel	
Please send completed order form together with your cheque/PO to: <b>HI-FI WORLD BOOKS,</b> 64 Castellain Road, Maida Vale,	Credit Card Orders Telephone 071 - 266 0461

London W9 IEX.

24 hour Mail Order Answerphone

Please allow 28 days for delivery

HI-FI WORLD SUPPLEMENT JUNE 1994

15

# Need we say more?

# Review

# SPECTRA AMICS speaker damping pads £8/£12

Jimmy Hughes sets to work on his Impulse H-1 speakers with a set of polymer panels designed to improve the sound by eliminating standing waves

our or five years ago I wrote an article describing the benefits to be had by removing the internal damping from loudspeakers. An undamped speaker typically has more life and impact than its damped counterpart.

Undamped speakers sound more freely able to move air, giving a bigger sound even at lowish volume levels. In a word, the music breathes. Drawbacks? Well, undamped speakers can lack

calibrations of

e mitt panto / campsond with

Jampinmere (199)

tightness and control, and coloration levels may

be higher too. So I was intrigued when a set of acoustic damping pads arrived from Spectra Dynamics. At first I intended to use them in a conventional damped speaker, but then decided to try them in my undamped Impulse H-1 horn speakers instead.

Previously, I'd heard H-1s damped, and much preferred the undamped version. However, fitting Deflex panels seemed to give greater tight-ness and control, improved internal clarity, and

# THE DESIGN BEHIND THE DEFLEX PANEL

It's difficult to datable believitual whether Defirs panels are going to make an improvement. But you an goin an idea of the likely concerns by increasing to the speaker values to damping believe ordering. This efforway you to ferrer any adverse effects produced by the existing damping, and also reflexyon know easy is to us guin scenes on the speaker's tenarity. Multily one speaker only, that book damping removed) compare it to the other. If the damped speaker sendor sendric and 'stew' and you perfect the sindom goal one (even if multy is ina's spine right), a set of Defies ponels should some itan's spine right), a set of Defies ponels should some itan's spine right), a set of Defies ponels should some

£7.95 standard panels £11.95 subwoofer panel 280x210mm Min (Centre) 5mm Max (Edge) 12mm Advanced polymer Charcoal grey

### DESI

Thickness:

Materials

Colour:

Price:

Size:

Advanced Polymer damping panel Concentric surface relief to reduce

٠ standing waves

## TRIURMANCE

- · Gives tighter cleaner sound
- Improves bass definition
- Allows the sound to breather

better pitch definition - all without deadening

the sound in any way. Because the Impulse H-1 has an open-backed midrange unit, accessible simply by removing the top cover, it was easy to fit and remove Deflex panels behind it for A/B comparisons. However, the benefits were so obvious that it was hardly necessary to compare back and forth.

I later tried four panels in the bass chamber and again heard big improvements in control, definition, and clarity. I especially liked the way Deflex treatment gives the benefits of damping with none of the drawbacks.

Each panel is fairly easy to fit - though much depends on the speaker being treated. In most cases you'd simple remove the bass driver, take out the speaker's internal wadding damping, and fit the Deflex panel as required. Naturally such work invalidates the speaker manufacturer's guarantee, so only attempt the modification if you feel competent to do so.

Right of Reply: see page 59

AUDIOPHILE 35 January 1994

For Information Pack - Contact: **Spectra Dynamics** (0745) 570194

**Interested?** 

Spectra Dynamics Ltd, Talargoch Trading Estate, Meliden Road, Dyserth, Clwyd LL18 6DD

### **BOOK REVIEW**

Parallel developments in Germany are covered, including a fascinating comment that "Nemst, Lieben's teacher and finend, on numerous occasions observed the fidelity of amplification of Lieben's device". Made in 1906, this comment must surely be one of the first ever references to the notion of fidelity in amplification.

Keith Thrower's book is intensively researched from original research papers and records, copiously illustrated with pictures and diagrams, wide ranging in its coverage (American, British and German work is described) and possesses long lists of references and bibliographies. There's no doubt that he has put enormous effort into this book.

From early researches, the book moves on to cover development of the valve as an amplifier, from 1913 until 1940, mainly within the context of radio, but with good reference to audio amplification too. Surprisingly, as if all this was not enough, there's a comprehensive chapter on valve construction as well, covering materials, design rationales, problems and solutions. Plus a short history of British valve manufacturers.

If there's any criticism I could make of this book it is that it attempts too much, in the process losing the thread of the story of the valve's development, for example. But this is a very minor point in companison to all that it achieves, and all that it offers. The History of the

British Radio Valve to 1940 is an impressive work by an engineer quite obviously dedicated to his subject and determined to produce a valuable reference work. As far as I know, it is one of a kind. The book is not on general sale. I had to contact Keith Thrower, the author (and Research Director at Racal Radio), personally to get hold of a copy. So will you! Copies of this book can be obtained by sending a cheque for £10.25 to :

K.R. Thrower, Old Cedar, 12 Wychcotes, St Peter's Avenue, Caversham, READING RG4 7DA.

# History of the British Radio Valve to 1940

Keith R. Thrower

# HISTORY OF THE BRITISH RADIO VALVE TO 1940, by K. R. Thrower.

### Reviewed by Noel Keywood.

hat a delightfully obscure title, and how appropriate too, for this is an obscure book in lay terms, yet for valve-heads it will be required reading. As its name suggests, the book covers valves generally, rather than in a hi-fi context, which isn't surprising because hi-fi is a post-war notion which this book pre-dates. All the same, anyone with an interest in valve history will find the book impressively well researched and detailed; I personally found it fascinating.

The early history of the valve is covered in detail, revealing the difficulties Fleming and then Lee de Forest had in producing adequate vacuums and satisfactory electrodes at the turn of the century, as well as the difficulties they had in appreciating fully the mechanisms at work in thermionic emission. For example, many scientists and engineers of the time thought that air was necessary for conduction. Although Langmuir of AT&T labs. in the USA realised a 'hard' vacuum was necessary, even the Americans had to import a special mercury pump from Germany to achieve it.

Both Alexander Fleming, who worked in London on the diode until 1906, and Lee de Forest who invented the threeelectrode (triode) valve in 1905, saw them as rectifiers rather than as amplifiers. It was the laboratories and scientists of AT&T and General Electric in the USA who developed de Forest's 'Audion' valve into an amplifier for telephony. They paid de Forest no less than \$390,000 in all for his patents, a fantastic amount for the time.



Please enquire or any tube types not listed. We have an inventory of over 2,500 different types in stock.


RETAIL PRICE LIST		Golden Drago	n Triodes			Golden Drago	n Power Tu	bes	
Golden Dragon Pre-Amplifier Tu 6AQ8/ECC85	£6.50	2A3 4PIN	Singles £22.50	Pairs £50.00	Quads £100.00	EL34/6CA7	Pairs £25.00	Quads £50.00	Octets £100.00
12AT7A/E81CC/ECC81 12AU7A/E82CC/ECC82	£6.95 £6.95	2A3 OCTAL 211 811A	£22.50 £28.50	£50.00 £60.00	£100.00 £120.00	EL34L (Laminated EL3 EL84 (Special Quality El	L84)£12.50	£60.00 £25.00	£120.00 £50.00
12AX7A/E88CC/ECC83 6DJ8/E88CC/ECC88 6SL7GT/ECC35	£6.95 £10.95	845 805	£11.50 £36.50 £36.50	£25.00 £75.00 £75.00	£50.00 £150.00 £150.00	6L6WGB KT66	£25.00 £25.00	£50.00 £52.00	£100.00 £104.00
6SN7GT/ECC33	£7.50 £8.95	Golden Dragor			£150.00	KT88 (New Design) KT88 Super(Lamma *KT88 Special		£116.00 £136.00	£232.00 £272.00
Special Quality Golden Dragon Pre-A E81CC-01 Gold Pins Low Microphony Lo E82CC-01 Gold Pins Low Microphony Lo	Singles w Noise £10.50	300B Super 4.300B 4.300B Super	Singles £79.00 £84.00 £124.00	Pairs £160.00 £170.00 £250.00	Quads £320.00 £340.00 £500.00	6L6GC 6550A 6550A Special	£64.95 £19.95 £42.95	£136.00 £40.00 £86.00	£272.00 £80.00 £172.00
E83CC-01 Gold Pins Low Microphony Lo E88CC-01 Gold Pins Low Microphony Lo	w Noise £9.50	Please end listed. We	have an i	ny tube ty	pes not of over	50CA10 807	£64.95 £84.95 £25.00	£130.00 £170.00 £50.00	£260.00 £340.00 £100.00
	Gold Plated	High Quality P	lastic Scok	ets and Hard	dware	Carriage charg with order or V			
Locking 4 Pin (300B etc.) £6.95 4 Pin UX4 (300B etc.) £2.5 Jumbo (211 etc.) £14.50	£15.00 £3.50 £25.00	B9A Chassis B9A PCB Octal Chassis	(pr (EL	re amp) re amp) _34 etc.)	£1.15 £0.95 £1.25	Hour Answerp We have a vasi	hone Service t range of tu	e. bes available	e from
Octal Chassis (EL34 etc.) £1.25 Octal PCB (EL34 etc.) £1.25 B9A Chassis (pre amp)	£3.50 £3.50	B7G Chassis B9A Skirted Cha Sockeet & Can	assis	5A2 etc.) re amp)	£0.95 £1.75	manufacturers and vintage yp available is upo	es. A 50 pag	e booklet of	valves
B9A PCB (pre amp) £0.95 Screening Can & Skirt (pre amp) Damping Can (pre amp) Power Valve Retainer (EL34 etc.)	£2.50 £2.50 £8.50 £4.50 £5.50	Power Valve Retainer	(EL	.34 EC.)	£1.95	provided at a c U.K postage or Desk for prom	ost of £2.50 you may te	per copy in lephone our	cluding

# A selection from our stock of over 2,500 different audio quality valves. Please enquire for items not listed

ECC81	BRIMAR	4 50	1.000					
		4.50	LS9B	COSSOR	6.95	6SL7GT	BRIMAR	4.50
ECH81	MULLARD	3.50	M8136	MULLARD	8.50	6SN7GT	BRIMAR	4.50
EC82	GE	4.50	M8162	MULLARD	8.50	6SN7GT	TEONEX	3.50
ECC82	RFT	4.50	M8137	MULLARD	15.00	6SQ7GT	TONEX	4.50
ECL82	TEONEX	3.50	MHLD6	MAZDA	5.50	6V6G	RCA	5.50
ECC83	TEONEX	3.50	0A2WA	TEONEX	3.50	6V6GT	TEONEX	4.50
ECC85	TEONEX	3.50	PCC88	SIEMENS	3.50	6X4	TEONEX	2.50
ECL86	TEONEX	3.50	PL36	MAZDA	3.50	6550A	TEONEX	12.50
ECC88	BRIMAR	4.50	PL504	MAZDA	2.50	12AT6	BRIMAR	2.50
ECC88	GE	5.50	PL509			12AV6	RCA	2.50
ECC88	TEONEX	4.50	PL519	MAZDA	5.50	12BA6	WESTINGHOUSE	3.50
EF86	TEONEX			THORN	5.95	12J5GT	RCA	3.95
EF804S		4.50	PY32	MULLARD	2.50	12E1	RCA	3.95
	TELEFUNKEN	25.00	TT100	GEC	65.00	12E1	STC	
EL32	MULLARD	4.50	U19	GEC	8.50	13E1		15.00
EL85	MULLARD	4.50	UCC85	MULLARD	3.50		STC	140.00
EL86	MULLARD	4.50	UU5	MAZDA	5.50	13D3	BRIMAR	6.50
EL504	TEONEX	3.50	UU6	MAZDA	6.50	85A2	MULLARD	6.50
EL509	TEONEX	5.50	2X2A	RCA	5.00	1625	RCA	6.50
EL519	TEONEX	5,50	3A/167M	ITT	10.00	5687WA	RCA	6.50
EM84	TEONEX	3.50	5Y3WGTA	SYLVANIA	4.50	5751	RCA	6.50
GZ32	MULLARD	8.50	5V4G	BRIMAR		5814A	GE	5.50
GZ33	MULLARD	5.50	6AG7		3.50	5881	USSR	4.95
GZ34	MULLARD			RCA	3.50	6146B	TEONEX	8.50
GZ37		12.50	6A7G	RCA	8.50	6158	BRIMAR	6.50
	MULLARD	4.50	6BH6	BRIMAR	3.50	6189	SYLVANIA	6.50
GZ34	TEONEX	5.50	6C8G	RCA	3.50	6201	GE	6.50
KT66	TEONEX	6.00	6DQ6B	PHILIPS	3.50	6463	UNITED	7.50
KT66	GE	16.50	6K7G	RCA	3.50	6870	BRIMAR	11.50

### EXPORT WELCOME CARRIAGE AT COST

P.M. COMPONENTS LTD., Springfield Enterprise Park, Springfield Road, Gravesend, Kent DA11 8HD, England Sales Desk Tel: 0474 560521. Fax: 0474 333762



# THE PARTS CONNECTION CATALOGUE

### Reviewed by Noel Keywood.

Per head of population, Canada supports a larger hi-fi market than Britain, I was once told. Looking at this highly specialised catalogue, I can believe it. What's more, Canadian enthusiasts seemed more turned onto super-esoterica ('real' hi-fi to some) than the British, if The Parts Connection, ''A Division of Sonic Frontiers'' is anything to go by.

In their own words, "The Parts Connection is a one-stop audiophile shop". And their definition of audiophile coincides precisely with ours: the catalogue has ranges of highly specialised capacitors, resistors, valve amplifier output transformers, valves, volume controls, connectors, kits, tools, solder and many other items.

Where this catalogue differs from most is in the rarity and speciality of some of the items. For example, we were taken aback to see Teflon capacitors in stock. These are extremely difficult to manufacture, a capacitor supplier told us recently, so they are as rare as thermionic transistors. Minc you, the price of \$43 (U.S. Dollars; equivalent to £29 at the time of writing) for a  $0.1 \, \mu$ F reflects this. Teflon is said to be the best dielectric, however. Otherwise, flm-andfoils with a polypropylene dielectric rate

### **BOOK REVIEW**

highly, which The Parts Connection also stock. There are no Black Gates, but they do have Mallory electrolytics and at \$10.25 (£6.92) for a 100µF/450V (525V surge) they are competitively priced.

Resistors include Vishays and Holcos, but there are plenty of other makes too. Magnequest output transformers for single ended 300B amps and general purpose push-pull useage are stocked, but insufficient information is given to apply them optimally. Further info. would be needed.

Tested valves like Golden Aeros are listed, as are new old types. The Parts Connection also stock, to.a limited degree, specialised solid state devices. This is an area that could beneficially be expanded I feel, because semiconductors could well benefit from greater specialisation of design toward audio useage, supportable by higher audiophile pricing. But then, that's for the chip fabricators to consider, operations like The Parts Connection might well stimulate this.

Canada? Yep. There is a lot of water between them and us, but they're fully geared for overseas orders, with answerphone and fax. First class air mail or UPS (C.O.D. if wanted) will keep UK-bound parcels dry and payment can be made by money orders (US dollars), bank transfer for large amounts, American Express, Visa and Mastercard. Delivery times are 7-10days approx., but it's always best to check

availability first.

Contact The Parts Connection at -

2790 Brighton Road, Oakville, Ontario, CANADA L6H 5T4. Tel: 0101-905-829-5858 Fax: 0101-905-829-5388

The 96page A4-size catalogue costs \$5, but offers a \$10 discount against the first order over \$100. Britain is 5 hours ahead, so 'phone 3pm-10pm to speak direct. At the time of writing exchange rate was US1.48 = £1.

# **Seas Loudspeakers**




### Seas P21REX

At SEAS, we take pride in working according to the highest standard. we put a lot of effort into speaker design, using materials and techniques which give the best audible results even if this means time consuming and painstaking production processes. Many critical parts are produced in-house some of which made by special purpose machinery designed and built by Seas Quality is a key word in every aspect of our activity. We monitor the quality of the parts and materials which we purchase, and of the parts and operations made inhouse. We use sophisticated equipment and highly trained and experienced personnel to check that our finished products meet their specifications.

U.K. Trade Distribution: Radio Components Ltd., 428 Whippendell Road,

Watford, Herts. Tel: 0923 - 250665 Fax: 0923 - 250188



Just imagine, with a few touches of a keyboard, being able to measure the Thiele-Small parameters, complete with impedance curves and S.P.L., of a loudspeaker drive unit, and then being able to measure the frequency response of a correctly designed speaker system, based on these parameters.

With A.R.M.S, all this, and more, is possible. A.R.M.S is not a kit. The package includes the hardware, housed in a 19" case, together with the software and microphone. A.R.M.S. is suitable for use on IBM PCs (or true compatibles) with MS-DOS 3.2 or higher. Further details are available upon request. PRICE (inc. U.K. delivery): £425.00 + £74.38 VAT.

B.K. ELECTRONICS Units 1,3 & 5 Comet Way, SOUTHEND-ON-SEA,Essex, SS2 6TR. fel.: 0702-527572 Fax: 0702-420243

# WHY BUY A NEW C.D. PLAYER ?

When you can transform the performance of your existing C.D. player, with the award winning DIGIT the D.A.C. at a truly incredible price of only \$139.00 + \$19.00 for the DIGIFLEX interconnect cable.

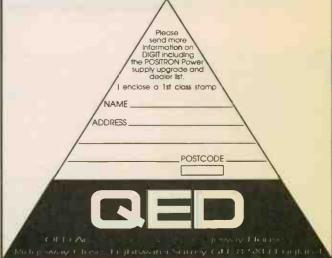
To quote Audiophile magazine, "Its effect is remarkable. Add the Digit and the performance of the MARANIZ CD 52 SE which is already excellent for its price, leaps one stage further towards the magically true to life transparency of two box players costing \$1000.00 or more.

In recent What Hi Fi ?, Audiophile and Hi-Fi Choice awards, Digit beat products costing 2 or 3 times the price - so don't be fooled in to paying more, it's not necessary.

To obtain DIGIT, with, a money back guarantee, please telephone (0276) 451166 or complete the coupon below.







# **BASS POWER!**

Here are thirteen of the best known ten and twelve inch bass units, ranging from £30.50 to £185 each.

To measure the frequency response of the bass units, we used a huge baffle, achieved by mounting each driver in a doorway between two rooms. The frequency plots show how low bass will go naturally on such an open baffle, but bear in mind that with units that are amenable to the effect, bass will be extended down by the cabinet, eg. the Beyma reaches 72Hz on the open baffle, but 34Hz in a cabinet.

The high Q (0.37) bass units are best suited to sealed enclosures, and their bass response in a box will not go lower than on the open baffle. Lower Q units can be used in a reflex enclosure, where the bass response can be forced downwards by the port.

Other areas that are important to how the bass unit will perform are sensitivity and BL factor. Make sure that if you decide to use one of these bass units that it is sensitive enough to keep up with the

midrange and tweeter units you have chosen, else they'll have to be attenuated, which is a waste. The higher the BL factor is, the harder the bass unit will push outwards for a given input. So a high BL factor will give good clean bass, with low distortion.

A simple second order filter is all that you're likely to need to roll off the midrange from these units. Pick the frequency you want to use the bass unit up to, say 200Hz, and then use the impedance curve to give you a value for R. This value can then be inserted into the equations below to give a value for the inductor and capacitor.

Most of the units can be used right up to IkHz, but some can be seen to break up lower down. This break-up can be clearly seen, and they should not be used above this point.

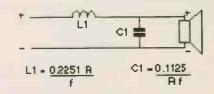
To see what they could actually do, I ran all of the units through a computer box designer. I fixed the volume at 100litres, about the size of a large floorstander. This

gives you an indication of how low the bass unit will go in a given box size, making comparison easier.

The bass units in this test are available from: The Speaker Co. Unit 9, Waterside Mill, Waterside, Macclesfield, Cheshire. Tel: 0625 500507

Richard Allan Audio Ltd. Bradford Rd. Gomersal, Cleckheaton, W. Yorks. Tel: 0274 869935

Beyma bass units available from: LMC, Unit 10, Acton Val Industrial Park, Cowley Rd, London. Tel: 081 743 4680



#### AUDAX HT240M0 £30.50



3dB at 32Hz

500

IkHz

2.5 0.87

0.178m3

0.0324m3

235mm

6.4Ω

**Frequency Response** 

50 100 200

25Hz

89dB

180W

0.028Kg

5.9Tm

0.65

Qm

Qes

Vas

Re

Baffle Cutout

+5

0

Sensitivity

BL factor

Mms

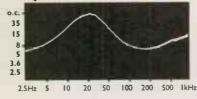
Ots

Power Handling

10Hz 20

Audax's HT240M0 is a 10inch bass unit with an undoped paper cone. Sensitivity is high at 92dB, making it suitable for most midrange units and tweeters. It is best suited to reflex loaded enclosures, reaching 37Hz in a 100 litre box with an 80mm diameter, 71mm long port.

### Impedance



Morel's 10inch MW1075 damped polymer cone bass unit is best suited to sealed enclosures, reaching down to 34Hz in a 100 litre cabinet. It is only 89dB sensitive so efficient midrange units and tweeters will have to be attenuated to match

## Impedance 0.0 35 15

#### 10 20 50 100 200 500 IkHz 25Hz 5

Frequency Response

+5	/	/	-3d	B at 47	SHz	~.,	
	10Hz	20	50	100	200	500	lkHz
Fs Sensitu Power Mms BL fac Qts	r Handlir		28Hz 92dB 80W 024Kg 7.4Tm 0.38	V R S	Qms Qes Yas d affle Cut	out	1.70 0.40 0.21m 6.32 0.034m 222mm

#### **MOREL MW1075** £52.89



HI-FI WORLD SUPPLEMENT JUNE 1994

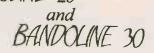


# BANDOR

Miniature Loudspeakers The sound of excellence

# BANDOLINE 20





Transmission line kits designed to exploit the unique acoustical performance of BANDOR musical loudspeakers which are the product of 35 years experience. Anodised, curvilinear aluminium cones are assembled by hand into robust chassis fitted with powerful magnets. Long-throw, low distortion bass drivers for clean deep bass. Complementary treble section with fast transient response and wide bandwidth, allowing low crossover point - below 200Hz. Drivers are fully tested before despatch.

Free technical details and prices from

Assembled **Bandorline 30** 30Hz -20KHz size 48 x 13 x 8.5 in 122 x 33 x 21.16 cm

Bandor Design and Development Studio **11 Penfold Cottages** Penfold Lane Holmer Green **Bucks HP15 6XR** Tel. &Fax (0494) 714058

# To make the most of your projects, start with the right tool.



Get connected with the widest selection of audiophile grade parts. Send £3' along with your mailing address and you will receive our 1994 parts catalogue and a \$10 discount" coupon good on your first order over \$100.




or \$5 00 US, or credit card information catalogue pricing and discounts are in US Dollars



2790 Brighton Road, Oakville, Ontario, Canada L6H 5T4 Tel: (905) 829-5858 Toll Free Order Line 1-800-769-0747 (U.S. & Canada only) Fax: (905) 829-5388

MIT MultiCap • Wonder Cap • Kimber Kap • Solo • Solen • Siemens Hovland MusiCap • Wima • Holco • Rel-Cap • Draloric • Vishay • Caddock • Mills Matsushita • TKD • Noble • Cardas • Kimber Kable • Discovery • Audioquest • MIT ClearAudio • Alps • Bourns • Shallco Attenuators • Elma • Electroswitch • Nichicon Gold Aero · RAM · Mallory · Ruby Tubes · Edison Price · Linear Technology Motorola · Analog Devices/PMI · International Rectifier · MagneQuest · Pearl

Sonic Frontiers · Tube Sockets · WBT · Neutrik · Curcio Audio Engineering · Kits



s any discerning sound engineer will tell you, the ATC SCM50 and 100 are the ultimate in accurate low distortion professional monitoring. But what they may not know is that self assembly versions based on these classic monitors are now available from the UK's leading speaker kit supplier, Wilmslow Audio, at a fraction of the ready built price. ATC and Wilmslow Audio have worked very closely on the cabinet and crossover design to ensure that the completed kit lives up to the very high standards associated with the ATC name. As with all Wilmslow products, the ATCK50 and K100 kits come complete with precision machined cabinet panels, crossovers, and all necessary

hardware, including factory matched ATC drivers. Cabinet parts are machined from high grade MDF for easy assembly and consistent acoustic performance. ATC's MK I Tri-Amp Pack systems are available as an option if required.

- The Result . . . Stunning accuracy and clarity Clean well damped bass

  - Smooth detailed treble
  - Totally transparent mid range • No overdraft !!!

If you aspire to the unrivalled quality of ATC monitoring, but are working to a tight budget, contact Stephen Leigh who will be pleased to tell you exactly how economical these kits are. ATCK50s and 100s are on demonstration by appointment.

Wilmslow Audio Limited, Wellington Close, Parkgate Trading Estate, Knutsford, Cheshire, WA16 8DX, England. Tel: (0565) 650605 Fax: (0565) 650080



FAX: (604) 876-5876 P.O. BOX 147, STATION A, VANCOUVER, B.C. CANADA V6C 2M3

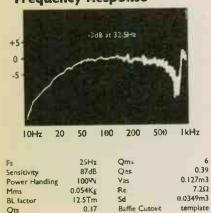
### **WOOFERS TEST**

## HI-FI WORLD SUPPLEMENT JUNE 1994

#### MOREL MW1275 £69.33



**Frequency Response** 



**VOLT B250.8** 

Qts

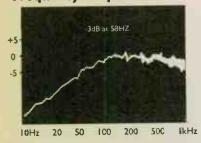
£108

template

Baffie Cutotit

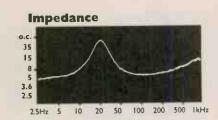


**Frequency Response** 

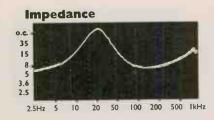


Fs	25Hz	Qms	1.4
Sensitivity	904B	Qes	0.25
Power Handling	25000	Vas	0.05 l m3
Mms	0.11 <g< td=""><td>Re</td><td>5.9Ω</td></g<>	Re	5.9Ω
BL factor	20 3Tm	Sd	0.03m3
Ots	0.21	Baffle Cutout	253mm

We quickly named this unit the frisby, it is lightweight and has a very small magnet. However it managed to get down to 30Hz in a 100 litre sealed box, which is very reasonable. Sensitivity of this 12inch DPC coned unit is high enough for use with the majority of mid and treble units.

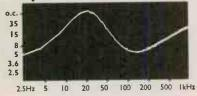


An old favourite this one, I found the B139 worked best in a reflex enclosure reaching down to 30Hz in a 100 litre box with an 80mm, diameter by 120mm long port. Sensitivity is drastically low though, so most mid and treble units will have to be attenuated to match.

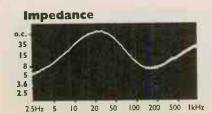


The VOLT B250.8 is massively built. A low Q makes it suitable for reflex enclosures and in a 100 litre box it reached down to an impressive 27Hz with an 80mm diameter, 166mm long port. The sensitivity is a little low, so partnering units may have to be attenuated.

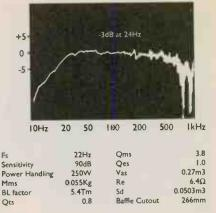
### Impedance



The even lower Q of the B2500.1 means that this unit gets down to 24Hz in a 100 litre reflex enclosure with an 80mm diameter, 181mm length port. It s sensitive enough to work with the majority of partnering units, and the high BL factor should ensure strong, clean bass.



**Frequency Response** 

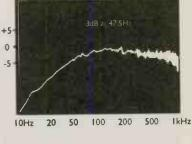


### **KEF B139**

£135



Frequency Response



Fs	24Hz	Qms	2
Sensitivity	89dB	Qes	0.35
Power Handling	150W	Vas	0.126m3
Mms	0.044Kg	Re	5.9Ω
BL factor	10.6Tm	Sd	0.0289m3
Qts	0.3	Baffle Cutout	253mm

### **VOLT B2500.1**

£185

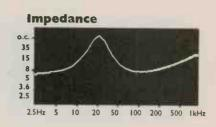


### **WOOFERS TEST** £32.05

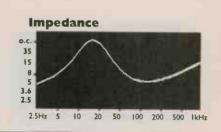
**RCF L10/020** 



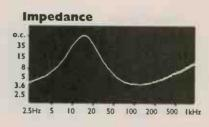
Even though the L10/020 has a high Q, I found lowest bass came from a reflex enclosure. In a 100 litre cabinet with an 80mm diameter, 163mm length port, it reached down to 27Hz. Sensitivity is very low though, most midrange units and tweeters will have to be attenuated.



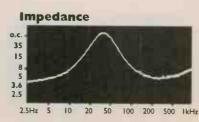
The LIOPIO-I has higher sensitivity than the L10/020, making it suitable for a wider range of partnering units. The soft fibrous cone should give a good sound, and bass went low, 29Hz in a 100 litre reflex enclosure - port 80mm diameter, 163mm long.



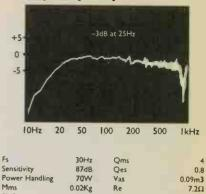
The 12inch RCF reached down to 28Hz in the 100 litre reflex loaded cabinet, with 80mm diameter, 202mm length port. Its sensitivity isn't very high, so partnering units will likely have to be attenuated. It is, however, a well made and powerful bass unit for the price.



The SEAS 25F-EWRX is a good all rounder combining high sensitivity and power handling with a low Q, which will give deep bass. It reaches 35Hz in a 100 litre box, port being 80mm diameter, 71mm long and the doped paper cone should give a smooth sound.



### Frequency Response



hZ

Baffle Cutout

**RCF L10P10-1** 

6Tm 0 64

BL factor

Qts

£55.14

0.0333m3

235mm



+5 0 -5 10Hz 20 50 100 200 500 IkHz

**Frequency Response** 

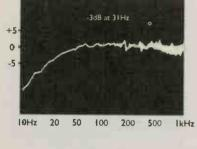
Fs	19.5Hz	Oms	10
Sensitivity	89dB	Qes	0.44
Power Handling	15000	Vas	0.27m3
Mms	0.08Kg	Re	5Ω
BL factor	105Tm	Sd	0.0483m3
Qts	0.4	Baffle Cutout	226mm

**SEAS 25F-EWRX** £41.22



HI-FI WORLD SUPPLEMENT JUNE 1994

**Frequency Response** 



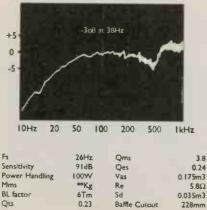
Fs	20Hz	Qms	12
Sensitivity	90dB	Qes	0.35
Power Handling	100W	Vas	0.25m3
Mms	0.028Kg	Re	5Ω
BL factor	7.1Tm	Sd	0.0284m3
Qts	0.34	Baffle Cutout	231mm

### **RCF L12P48**





**Frequency Response** 

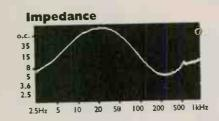


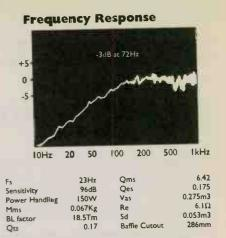
## **WOOFERS TEST**

## BEYMA 12B-100/R £157.69



This beautifully built 12 inch paper cone unit has a lot going for it. High sensitivity and BL factor should give powerful clean and loud bass. The low Q also helps it to reach 34Hz in a 100 litre reflex enclosure tuned with an 80mm diameter, 85mm length port. Good, even at the price.

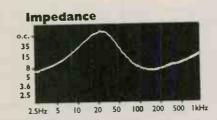




**Frequency Response** 

+5- 0- -5- 10Hz 20	-3dB at		IkHz
Fs	30Hz	Qms	2.63
Sensitivity	90dB	Qes	0.31
Power Handling	100W	Vas	0.11m3
Mms	0.0308Kg	Re	6.8Ω
BL factor	11.28Tm	Sd	0.03m3
Qts	0.28	Baffle Cutout	232mm

A 10inch polypropylene unit this one, and with reasonable BL factor and low Q. The BIOCVH went down to 32Hz in a 100 litre reflex enclosure, port dimensions -80mm diameter, 88mm long. Sensitivity is high enough to suit most midrange units and tweeters, and it is well priced.

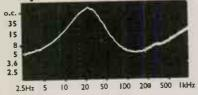


#### **R. ALLAN B12CVS** £68.86



cone unit doesn't go as low in a 100 litre box as the 10inch, because of its higher Q. Ultimately it will, but in a much larger cabinet. With an 80mm diameter, 45mm length port the BI2CVS got down to 45Hz. Better power handling though.

### Impedance



R. ALLAN B10CVH £52.83



**Frequency Response** 

33.13Kg

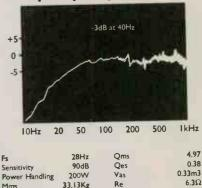
9.74Tm

0.33

Mms

Qts

**BL** factor



Re

Sd

Baffle Cutout

0.05m3

273mm

# ONCLUSION

The good all rounders are those with high enough sensitivity to match the majority of midrange and treble units, and good low bass performance from the 100litre cabinet. This includes: Audax's HT240M0, Morel's MWJ275, VOLT's B2500.1. RCF's LIOPIO-I, SEAS's 25F-EWRX, Beyma's 12B-100/R and Richard Allan's BIOCVH. All of these are above 90dB sensitivity and reach down below 40Hz, low enough to play bass fundamentals properly. The

others are either not sensitive enough for general use, or didn't get below 45Hz.

Of these seven, the Audax HT240M0, RCF's L10P10-1, SEAS's 25F-EWRX and Richard Allan's BIOCVH stand out as being best value. The home constructor should not only find these affordable, but will get good deep bass and high sensitivity.

If money is no object, this leaves three, of which I must say the Morel


MW1275 looks the weakest. Its low BL factor and tiny magnet suggest bass quality and power handling will be suspect. The beautifully made and engineered Beyma 12B-100/R and VOLT 2500.1 are the most expensive in the group, but what you get is a combination of high sensitivity, low Q for good bass in a reasonably sized cabinet, and massive BL factor, which will ensure that bass is not only loud, but powerful and clean

This 12inch Richard Allan polypropylene

HI-FI WORLD SUPPLEMENT JUNE 1994



# TABULA RASA LOUDSPEAKERS



"It is a rare experience to play a track that you have known for the better part of, say, twenty years and suddenly, to hear new details and information."

(Hi-Fi World - Dec '93 on CT77 loudspeaker kit)

With the increased popularity of "do it yourself" hi-fi, Tabula Rasa are offering an extensive range of quality loudspeaker kits and car audio kits from top German

manufacturer Mainhattan Akustik.

All loudspeakers kits are simple, fun to build, and at prices to suit all pockets. Each kit comprises

drivers. filters, connections, terminals, and all the necessary fittings needed to complete your chosen loudspeaker, and every kit is available with or without cabinets. Furthermore, each kit comes with a 10 year warranty as standard and will be delivered within 14 days of confirmation of your order. For a catalogue (including price lists and a brief guide to speaker construction) please send £2.00 (refunded after first kit purchased) and a self addressed A4 envelope to:

 Tabula Rasa, 136 Kilnwood, Walters Ash, High Wycombe, Buckinghamshire, Hp14 4UR, Tel 0494 565116

Cheques and postal orders should be made payable to Tabula Rasa. Trade prices available on request.



30 days money back guarantee offered on all drivers & kits.



# Lockwood Audio

Tel: 081-207 4472

Fax: 081-207 5283

WE BUY AND SELL NEW, USED AND VINTAGE SPEAKERS, DRIVERS, CABINETS, PARTS.





# **D.I.Y.** Letters

### IOW CLASS A TRANSISTOR DESIGN

In the light of the recent introduction of kits for valve amps I feel it worth mentioning a transistor design for a 10 watt pure Class A design by I. Linsley-Hood that appeared in Wireless World (April 969, October 1969 and December 1970). The latter two articles are relating to refinements. This amp was built on a single tri-pad board, with the output transistors on a suitable heat sink. In addition to the original design a choke smoothed power supply was used.

In use this amplifier feeds

LS3/5as and is open and punchy in sound with delicate music (e.g. Rory Block) and good vocal recordings, being so involving that I prefer its sound to some of the valve designs that have passed through my hands (perhaps this is just a personal choice). I do feel, however, that this amp provides a very affordable intro to Class A and would make a suitable kit.

As regards pre-amps, the one in use is also from Wireless World, this time a design by Doug Self published on October 1983. In place of the suggested NE5532/4 originally specified I have used OP275GP op amps from Analogue Devices which give a smoother and better controlled sound with improved bass (not volume, but quality). This pre amp has a very well designed phono stage, which seems to be a rarity these days.

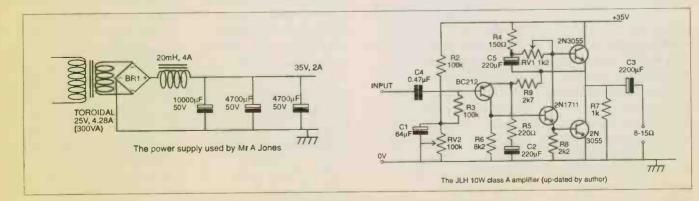
Just a note on output power: 10 watts into LS3/5as is enough to fill a Victorian 2 up 2 down. So the amp should be adequate for most normal use.

The rest of the kit includes a Rega Planar 3, NAD 5420 and a tampered with geriatric Pioneer tape deck. Keep up the good work with kits etc. A Jones Southville, Bristol.

We are looking into designing a low powered transistor amplifier at the moment, although it will be some time before it appears in the magazine. What we hope to be able to do is offer a 10-15w single-ended or push-pull transistor design with very low, or preferably no feedback, at a reasonable cost. The components will almost certainly be cheap, but the mains transformer and heatsinks needed will account for most of the cost. However, at the moment we are up to our necks production engineering the other designs that we have published over the last year. So it will be towards the end of '94 at the earliest before such a design appears. DB

### **300B KIT QUERY**

Your recent design and project for a 300B push-pull amplifier is very interesting. The design seems to have many excellent features and to offer the promise of very good sound quality. I am aware that any amplifier design is the outcome of a complex process of trade-offs and on the whole the 300B amplifier represents a well chosen combination of compromises. Even so there are perhaps a number of points where the design might perhaps be changed for the better or modified successfully. I would



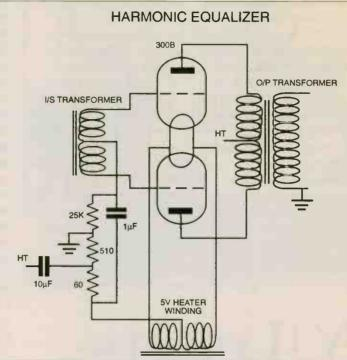
Circuit reproduced with kind permission of J. Linsley-Hood

be interested to have your comments on the following points.

I. Firstly I do approve of the use of a interstage coupling transformer in the place of a phase-splitter arrangement. But what I do find somewhat surprising is the absence of any arrangement for balancing the output valves. Even very highly specified valves like the 300B can show power variations in the region of 7-10% when new and it would seem obviously desirable to include in the circuitry a means of balancing the output pair.

2. Secondly, I am wondering if consideration was given to the use of the Western Electric 310A valve for the voltage amplification stage. This valve was produced as a high gain voltage amplifier for driving the 300B and its use in your design would eliminate one of the two stages of voltage amplification. The elimination of a whole stage of amplification would seem an obvious benefit. I am aware that arguments are frequently advanced in favour of alltriode amplifiers but the 310A is a very special valve designed to give high gain while meeting the exacting Western Electric standards for low distortion.

3. I have acquired some Western Electric application notes for their amplifiers and theatre systems and I have been much impressed by the thoroughness and sophistication of their investigations into the problems of high fidelity sound in theatres. Some time ago I acquired a Western Electric 1086 amplifier. While this had been converted in the 1960s from a 300B output stage to a 6L6 output stage, most of the original circuitry and components remained. harmonics cannot manifest themselves in the primary of the output transformer where they meet out-of-phase and cancel, but commonly appear



The Harmonic Equalizer - a circuit for reducing odd order harmonic distortion

Included in the circuit was a curious arrangement of cathode resistors for the output stage. Recently I came across an article in the International Projectionist for December 1936 which gave an explanation for the arrangement. The Western Electric Company referred to the arrangement as a 'Harmonic Equaliser'. What follows is an abbreviated version of their description.

"The purpose of the 'Harmonic Equaliser' is to remove harmonic distortion without using feedback. While even order harmonic distortion is removed by the usual device of the push-pull output stage, third and other odd-order harmonics are removed by the action of the 'harmonic equaliser'. The 60ohm resistor and I6µF capacitor are in series with the return from the centre tap of the primary of the output transformer to the filaments of the output tubes. The second and even order

as voltage in the return between the centre tap of that primary and the output valve filaments. They also appear in the space of the output valves themselves. The very low impedance of 60ohm in series with 16µF prevents the even-order harmonics from developing any appreciably large voltage drop in the filament-toprimary-centre-tap lead, and thus concentrates them almost entirely in the space of the valves. But in the valves they react with the fundamental frequency to produce third- and other oddorder harmonics which are 180 degrees out-of-phase with the odd-order harmonics already present there."

The result is, according to Western Electric, that oddorder harmonics are cancelled in the valves themselves by the generation, within those valves, of the identical harmonic frequencies in reverse phase. Western Electric go on to say that the 60ohms is a critical value. For other values the third harmonics generated in the valves would be either too weak to cancel the original harmonics or too strong and

thus add to the distortion. I have never seen another version of this unusual circuit and I can't find any mention of it in the Radiotron Designer's Handbook (Radio Designers Handbook in the UK). It is an interesting example of the Western Electric engineer's efforts to build low distortion amplifiers in the 1930s.

I would also like to take the opportunity to point out that polypropylene capacitors with working voltage ratings of 900V and values of 25, 32 and 50 µF are manufactured in Australia by Plessey Australia. These are high pulse grade capacitors intended for electric fence power pack applications and their high working voltage rating makes them eminently suitable for valve amplifier power supplies. They are also very cheap and I am a very satisfied user of them. John Rivers Palmerston North, New Zealand.

Balancing the output valves only serves to eliminate low order harmonic content. which is subjectively not intrusive. With my modifications to the 300B amplifier driver stage (Ed. note: in development for production kit form, Andy Groves has altered and refined our 300B amplifier, but we have not published details yet) design distortion is in the region of 2% at max output without A.C. balancing and 0.2% with it. both with zero feedback. We carried out listening tests here and found that sonically the two performances were all but indistinguishable. The valves will be reasonably balanced in anode currents because of the cathode biasing (auto-bias) used.

The 310A pentode + 300B triode + 274B rectifier is the classic circuit used widely in Japan and France, but 310As are very rare and expensive. Using a single gain stage has both advantages and disadvantages, as one valve is asked to do the job of voltage amplification and driving the output stage. The 5687 valve now used to drive the 300Bs in the kit is just about the most linear valve available for this purpose, considerably more linear than a 310A

The "Harmonic Equalizer" circuit is interesting, but it will have problems because of the valve variations you mentioned. Cancellation circuits like this need to be set up with accurate test gear and have a tendency to drift with time, hence the popularity of feedback which eliminates a lot of these problems. Western Electric used feedback, along with everybody else, to improve the figures of their amplifiers, but nowadays it tends to be used as a "magic bullet" to cover up terrible faults in the open loop performance. **Andy Groves** 

### PENTODE AS TRIODE!

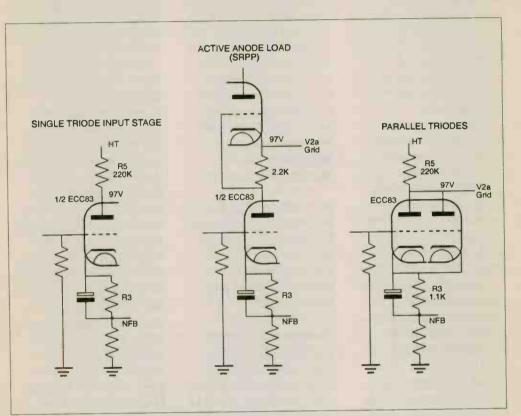
It is with great interest that I follow your DIY projects and I have some comments and suggestions which I hope will prove of interest to yourselves and to constructors.

I was never a fan of the original Mullard 5-20 and converting from pentode to triode input stage has been an acknowledged modification for many a year to the Mullard and other (i.e. Radford) designs. With the K5881 it is interesting to note that you have followed this path, which I am sure provides a worthwhile improvement, BUT why codge up a pentode to act as a triode? A strapped pentode never seems to perform like the genuine article, still being prone to parasitic oscillation, hence your grid stopper resistor.

Good triodes are readily available, the ECC83 being a logical choice.

Your tagboard construction method is a good idea. It has an advantage in making experimentation and modification easy. One half of an ECC83 will work well if the anode load resistor R5 is increased to 220K and the HT voltage adjusted to maintain V2a grid at 97 volts. This leaves a spare triode unit which it seems a shame not to forms a constant current source and uses only one resistor along with the triode. This resistor can be mounted directly on the valve holder and again this circuit can be incorporated with very little effort. These circuits are suggested for experiment and are shown on the enclosed sheet.

By providing mounting holes on the front panel and additional mounting holes on the rear panel the constructor crosstalk figures, however it is plainly audible. This circuit is not as original as you seem to think, I have seen a cinema amp probably built around 1937-39 which employs the same circuit with octal valves in the driver, but not tertiary feedback. Apart from some minor differences to component values and, crucially, the quality of the transformers, the circuit is practically identical. This basic circuit was quite widely used



Three different input circuits that could be used on our K5881 amplifier.

use. The two triode units can be connected in parallel for lower impedance. If this is done R5 may stay at 110K but the bias resistor R3 will need to be half its present value, easily achieved by connecting another 2.2K resistor directly across the existing one. It is easy to give this a try by just re-wiring the valve holder and adding one resistor.

Alternatively the spare triode could be used as an active anode load which holds the promise of low distortion, low output impedance and high gain. I have found this arrangement to be highly satisfactory, as have some commercial amplifier producers. The top triode would have the option of building in a volume control and, if required, an input selector with the necessary sockets, thus greatly adding to the versatility. Blanking plugs would deal with the holes for those who do not require them. Both K5881 and 300B could benefit from this.

The 300B circuit looks interesting. I do not like shanng double triodes between channels since my practical experience has shown that stereo presentation is always better when both channels are physically separate, not possible when sharing valve halves. This does not seem to be reflected in measured and proved to be a consistent and highly reliable design. In the August supplement, under "Theory of Operation" Tim de Paravicini states that about 400 volts peak-to-peak is available from the driver transformer. This seems a little excessive for 300Bs but it should be just about right to drive a single 845 - now there's a thought!

In the 300B Part 2 article (October supplement, page 22) it is stated that transformer cores should be electrically isolated from the chassis. This is dangerous rubbish. Mains transformer primaries are generally wound on nearest the core, so clearly a fault here could result in the core becoming live. With the core mounted so close to earthed metalwork, and exposed, the danger is obvious.

The situation with output transformers can be even worse, since the full H.T voltage could appear on the core. The very idea makes me shudder. It is usual when designing signal transformers to assume that the core will be earthed and transformer capacitances are usually calculated making this assumption. To float the core will change these capacitances and the transformer may not perform as intended. Safety must be our first priority and all exposed metalwork must be earthed.

I feel that you must have misinterpreted the function of the fibre washers which is to prevent the bolts from acting as shorted turns, lowering inductance and causing losses. They should isolate only the ends of the bolts and not the whole core; this is the true function of the washers.

How about making your transformers available separately, rather than in sets? Should I decide, say, to scratch build K5881, for instance, I already have mains transformers and chokes which would be suitable, so only output iron would be required. Likewise, should I decide to substitute an 845 single-end stage for your 300B push-pull as suggested earlier, then the mains and output transformers would not be required. There are a number of circuits from Japanese constructor magazines which call for a driver transformer for which yours would be quite suitable. There could be a healthy demand for these since driver transformers are difficult to obtain.

Where can we get to hear these designs? Your magazine, along with others, quite rightly advises readers to audition equipment before buying, but this is an obvious difficulty with DIY. I know you exhibited at the Penta show but that's only once a year and 180 miles away from here. Show demonstrations can only give one a general impression anyway.

I am tempted by the high definition design recently published, but I have doubts. This is not a complicated project and I am confident that I can build it to plan and that it would perform as you intended. What deters me is that I might not like it. After all, loudspeakers remain very much a matter of taste. Surely I am not alone in this? It is a stumbling block to DIY and building without audition makes even less sense than buying without audition except to the inveterate experimenter. Can anything be done about this? **David Dick** Stockport, Cheshire.

PS: Golden Dragon valves that I have used sound great when they are new but they just don't last. My letter of complaint to P.M. Components did not even elicit a reply!

### Andy Groves says:

The EF86 is an excellent valve, triode or pentode connected. It is very linear and has low noise, low microphony, internal screening and a spiral wound heater to cut down on hum. For these reasons Noel chose to use it when he originally designed the K5881. The grid stopper on the input is essential, and should be present no matter what type of input valve is used. The fact that the input on K5881 is a triode connected pentode makes no difference and I would say that you have been lucky not to experience tweeter vaporizing parasitics yet, especially when you get a bad earth or faulty input connector.

Your ECC83 modifications are worth a try for experimenters, but I would like to point out that the SRPP circuit is not quite

the cure-all it seems. Firstly, problems occur when the cathode of the load valve is elevated above the heater by more than a few volts. This usually shows itself by valves becoming severely microphonic after a few weeks (or even days) of use, so the heater winding must be biased up from ground by +45 to +55 volts D.C. Secondly the linearity of this type of circuit is dubious. If the transfer function of the combination is plotted, it is S shaped like a pentode and weird kinks show up near the A.C. zero crossing point unless care is taken when setting quiescent currents and operating voltages.

The load valve in the standard SRPP circuit does not function as a constant current source because there is not enough feedback associated with its cathode resistor. As you have drawn it, the bottom valve thinks the top valve is a non-linear impedance of around 300kΩ.

Transformers should not be considered in the same way as other passive components. When Tim or I design a transformer, it is specially constructed to perform at its best in a particular circuit. The 300B driver transformer is intended to be used as a phase splitter and driver and would not be suitable for driving a singleended 845; a bi-filar singleended transformer with something like a 5687 or 6BX7 valve should be used to drive the 845.

The design is original in that it is not a data sheet clone, which unfortunately many commercially available amplifiers, valve and solid state, are. This type of topology has been around for a long time, so has using canvas and oil paints, but that doesn't mean that all oil paintings are re-hashes of older works.

The core of the transformer should be electrically earthed as you say, but it needs to be lifted off of the chassis otherwise large eddy currents are set up in the chassis causing the transformer to heat up. **AG** 

On the safety front, I had a discussion with Tim about core isolation and he pointed out that transformer bobbins are heat resistant and flash tested to over 3000V and that there comes a time that you have to trust to the properties of insulators or, for example, ordinary electrical cabling could be considered an unacceptable hazard. In his view, it was unnecessary to put in a special earth, but it can be done by using an earth wire between chassis and core. However, the laminations should not, for magnetic reasons, touch the chassis, as Andy explains. The output transformers can be electrically earthed in the same manner if desired.

Study the original manufacturers descriptions and then note that K5881 is quieter (hiss) than most solid state amplifiers available today and you'll understand why I used the EF86 instead of an ECC83.

Both Tim de Paravicini and Andy Groves are experienced transformer designers and, I'm learning, the driver transformer is the most difficult transformer of all to make work well, even though it is technically the most elegant solution to phase-splitting and driving. Tim insisted his be potted by himself alone, in a specially made can of one-eighth inch thick mild steel, with ball bearings in the potting compound to prevent people hacksawing the thing open. Andy spends hours musing over cross coupling arrangements and ways of lessening and neutralising capacitances to smoothly extend bandwidth whilst retaining high frequency balance (he also spends of fortune on getting prototypes built!). It's a dark art, but a fascinating one. NK



Hart Audia Kits and factary assembled units use the very best audiaphile components in circuit designs by the renawned Jahn Linsley Hood to give you unbeatable performance and unbelievable volue far maney. We have always led the field for easy hame construction to professional standards, even in the sixties we were using easily assembled printed circuits when Heathkit in America were still using tagboards!. Many years of experience and innovation, gaing back to the early Dinsdale and Bailey classics gives us incamporable design expertise in the meeds of the home constructor. The current range of Hart kits is designed to give you the important care components of a system as a matching ensemble of audia excellence.

1100 Series. LH80W "Audio Design" Mosfet Pawer Amplifier.



Another mosterpiece from the drawing board of John Linsley Hood and another appartunity to give a system mega sound performance for anly a few hundred pounds cost. A host of advanced features, in the hands of the skilled designer, give this amplifier a performance that really is anly equalled, not exceeded, by the 4 or 5 figure price togged exotica.

As always with a HART kit you have the pleasure of building selected, state of the art equipment, allied to the knowledge that your money has all been spent on quality components, you sove all the costs of building and testing, plus the deolers margin on top of these by doing it yourselft.

To give an idea of the measures taken to ochieve ultimate quality and linearity in this amplifier each of the four output devices is only called upon to work at one NINETY-SIXTH port of its ultimate power rating.

power rating. We are proud to offer this lotest Jahn Linsley Hood masterpiece, the flagship of our range, which we believe is truly the ultimate design for the perfectionist, combining as it does the best circuit design, the best engineering and the best companents, surely the only recipe for REAL sound fidelity. The HART KIT concept olso makes it possible to build an amplitier with the facilities VOU want and we after no less than three variations with options an the basic theme to suit your needs. One of these versions will, we feel sure, cater for your requirements. Should your requirements change at a later date then upgrades or alteration to a different version are no problem, try doing that to your High St store amplifiert.

aging matto your right or sore empiries. The Standard version has a possive input selector circuit with Alph Precision Lawnoise volume and balance controls, switchable CD, Tuner and Pre-amp inputs and an aptianal stereo bargraph output level display. The 'Slave' version has stereo power amplifiers and standard power supply. The 'Monobloc' version again has the standard power supply but since it is only driving one power amplifier higher than normal output power is achieved with total channel separation. The slave and monabloc versions enable very saphisticated bi-amping and active crossover systems to be constructed. constructed.

Constructed. K1100 Complete STANDARD Amplifier Kit, two power amplifier channels and one power supply module, direct input possive signal selector stage, Canstruction Monual and RLH11 Reprint. SPECIAL DISCOUNT PRICE FOR COMPLETE KIT IS ONLY£395.21 A1100 Factory Assembled £499.21 A1100 Factory Assembled

K11005 Complete SLAVE Amplifier Kit, as above but without

possive input stage. SPECIAL DISCOUNT PRICE FOR COMPLETE KIT IS ONLY£333.62 A1 100SC Factory Assembled £422.62

K1100M Camplete MONOBLOC Amplifier Kit, consists of all

K1100M Campiere Michael Composition of the state of the ports for one power amplifier channel and ane power supply module and all chassis ports. SPECIAL DISCOUNT PRICE FOR COMPLETE KIT IS ONLY £261.20 SPECIAL DISCOUNT Assembled £329.20 A1100M Factory Assembled

All HART kits are designed for easy home construction to the very highest standards, and can be built by anyone of average monual ability. If you are still nat canvinced how easy it is to build it yourself with a HART kit you can order the Instruction Monual to read for yourself and we will refund the cast when you buy your kitl

#### PROBABLY THE LAST VINYL PREAMP YOU EVER BUY.

For those who love the vinyl medium the listening For those who love the vinyl medium the listening pleasure can anly be enhanced by using the very best phano preamplifier available. The Hort range af phona preamplifier available. The Hort range af phona preamplifier available. The Hort range ad phona preamplifier available in the Hort range audibly superior sound to the standard series feedback system narmally used and gives a performance that will exceed ar equal that given by the best of the mega priced offerings. Our range includes units to suit everyone from the occasional user to

# Hart Audio Kits - Your Value for Money Route to Ultimate Hi-Fi 2 Penylan Mill, Uswestry, Shropshire, England SY1U 9AF phone Uswestry (U691) 652894

the seriaus audiaphile. All can be changed to suit moving cail or maving magnet cartridges at the flick of a switch.



K1500 Series. This is an integrated circuit version of the shunt feedback cancept, using so little power that it may be run from batteries. An ideal "first kit" project as it is very simple to put together and na mains vultages are involved. K1500 Camplete Kit With Full Instructions

(Bottery Pawered) A1500 Foctory Assembled

£118.76

K1450 Features a totally discrete component implementation of K1450 Features a totally discrete component implementation of the Shunt Feedbock concept. Audiophile grade components fitting to an advanced double sided printed circuit board make this a product at the leading edge of technology that you will be proud to own. Nevertheless with our step by step instructions it is very easy and satisfying to assemble. Due to the higher current consumption this unit is powered by our mains driven K1565 Audio Power Supply, itself an advanced piece of technology in a matching case. This supplies the superbly smoothed and stabilised supply lines needed by the preomplifier and features a fully potted Higrade taroidol transformer along with a special limited shift earth for hum free operation. Suitable for oil maving coil and moving magnet transducers this unit is especially recommended for, and will extract the very best from the modern generation of low output high quality transducers. K1450/1565X. Complete RIAA Phono preamplifier, Power

K1450/1565X. Complete RIAA Phono preamplifier, Power Supply and power connect cable

Kit form £196.29.

Factory assembled & tested. £285.29. 1450/1565X

### ALPS PRECISION LOW-NOISE STEREO POTS

Now you can throw out those noisy ill-matched carbon pots and replace with the real hi-fi components only used selectively in the very top flight of World class amplifiers. The improvement in track accuracy and matching really is incredible giving better tonal balance between channels and rock solid image stability.

On the matarised versions the 5v DC drive matar is coupled to the normal control shaft with a friction clutch so that the control can be operated manually ar electrically.

Our prices represent such super value far pats of this quality due to large purchases far aur awn kits.



#### MANUAL POTENTIOMETERS

2-Gang 100K Lin 2-Gang 10K, 50K or 100K Log	£15.67 £16.40
2-Gang 10K Special Balance, zero crosstalk and	£17.48
zero centre lass	

### MOTORISED POTENTIOMETERS

2-Gang 20K Log Volume Control	£26.20
2-Gang 10K RD Special Balance,	zero crosstolk and less than
10% loss in centre position	£26.98

HC80 Replacement Cassette Head.



The excellent performance of modern cassette recorders depends totally on the quality of the R/P head. Even the slightest amount of wear can impoir the frequency response and distartion levels. Our HC80 is a tap quality head from one of the foremast manufacturers in Japon. It is easily fitted to most standard stered recorders (except Sony) and will transform the performance over a worn head. Only the fact that we buy these in vast quantifies enables us to after them at the amazing price of anly £11.70 each at 2 for £17.60. enables us to offer them a each ar 2 for £17.60.

#### SPECIAL OFFER

PRECISION Triple Purpose TEST CASSETTE TC1DD.

Are you sure your tope recorder is set up to give its best? Our latest triple purpose test cassette checks the three most important tope porameters without test equipment. Ideal when fitting new

A professional quality, digitally mastered test tape at a price ane can afford Test Cassette TC1DD Our price only £10.99.

#### DISK-COUNT Classical CD's.

Tap quality, Full Digital (DDD) Campact Disks of the great classical favourites Like everyane else we didn't like the idea of paying silly prices for CD's. After a lang search we have now located a source of top quality classical recordings of prices that make you suspect the quality - until you try them! Send for aur list of titles.

### TECHNICAL BOOKSHELF

Modern Books. Selected to represent the stote of the art today. THE ART OF LINEAR ELECTRONICS.

0.7806 0868-4

"THE ART OF LINEAR ELECTRONICS." J.L.Linsler Hood. Just Out Hot Off the Press, the definitive electronics and audio book by the renowned John Linsley Hood. This 300+ page book will give you an unporalleled insight into the workings of all types of volve and solid state outio circuits. Learn how to read circuit diagrams and understand amplifiers and how they are designed to give the best sound. The virtues and vices of possive and active components are examined and there are separate sections covering pawer supplies and the sources of noise and hum. As one would expect from this writer the history and derivation of audio amplifier circuity have an entire chapter, as does tes' and meosurement equipment. Capiously illustrated this book is incredible value for the amount of information it contains on the much neglected field of linear, as apposed to digital, electronics. Indeed it must be destined to become the standard reference for all who work, or are interested in, this field. SEPCIAL OFFER. With each book purchased you may request

SPECIAL OFFER. With each book purchased you may request a FREE extended index, written by the Author, exclusively from HART

£16.95

Don't forget mast of our kits have reprints of articles by John Linsley Hood that you can purchase separately.

### "THE LOUDSPEAKER DESIGN COOKBOOK" Vance

Dickason. [4th Edn.] All the informatian you need to build the loudspeaker system you have always wanted but could nat afford. Easy ways to pick the exact box size, the ideal drivers, and the correct way to feed the music to your new super loudspeaker system. Over 140 pages packed with important design data.

£10.97

### "THE ART OF SOLDERING"

1991. 152 Pages 0-9624-191-7-6

R. Brewster. Absolutely essential reading far anyone who ever picks up a soldering iron. Written from knawledge gained in a lifetime in the field, this is the first book ever solely devoted to this essential and neglected skill for all electronic enthusiasts. Covers everything from the carrect choice of soldering iron and solder to the correct procedures to follow with many illustrations and proceival exercises. ctical exercises. 0-85935-324-3

£3.95

### Classics from the "Golden . (ge"

### "THE WILLIAMSON AMPLIFIER."

D.T.N.William In April 1947, Williamson's power amplifier, using excellent-In April 1947, Williamson's power amplitter, using excellent quality push/pull output valves, a special output transformer, and a highly filtered power supply, became an overnight success. The output transformer practical davies on how to build the units plus concise instructions on setting up the new amp. A cult classic

1947, Reprinted 1990. 40 Pages. 0-9624-1918-4

£4.95

LOUDSPEAKERS; THE WHY AND HOW OF GOOD LOUDSPEAKERS; THE WHY AND HOW OF GOOD REPRODUCTION. G. A.Briggs This easy-to-read classic, last revised in 1949, introduces the reader to concepts such as impedance, phans and decibels, frequency response, reponse eurves, volume and watts, resonance and vibratian, cabinets and baffles, horns, room acoustics, transients, crossovers, negative feedback, Doppler and phase effects, and much mare. A provocative survey of the right questions about saund reproduction.

1949 Reprinted 1990. 88 Pages. 0-9624-1913-3

£6.95



Send or phone for your copy of our FREE list of these and many other Kits & Components. Enquires from Overseas custamers are equally welcame, but PLEASE send 2 IRCs if you want a list sent surface post, or 5 for Airmail. Ordering is easy. Just write ar telephone your requirements to sample the friendly and efficient HART services. Payment by cheave, cach or credit card. A telephoned arder with your credit card number will get your order an its way to you THAT DAY. Please add part cost of carriage and insurance as follows: INLAND Orders up to £20 - £1.50, Order over £20 - £3.50. Express Courier, next working day £10. OVERSEAS - Please see the ordering information with aur lists.

QUALITY AUDIO KITS	24hrs. SALES LINE (0691) 652894	ALL PRICES INCLUDE UK/EC VAT	1155
-----------------------	------------------------------------	------------------------------------	------

## THE HI-FI LAW OF DIMINISHING RETURNS

Ask a Hi-Fi dealer to upgrade your system, and he'll sell you ever more expensive bits of hardware, giving you a constantly changing sound, 'new solutions producing more problems which can only be solved with more expensive equipment. The harder you try, the more it costs and the less satisfying the results. This is the well known Hi-Fi law of diminishing returns. We have an alternative:

## THE RATA LAW OF INCREASING RETURNS

Why buy new equipment when it makes more sense to realise the full potential of your existing equipment. Don't replace it, upgrade it; it's cheaper. Most equipment can be transformed by us for the cost of a dozen CDs. Magic? No - logic! To find out how we do it, ask for our new free Catalogue; it provides discussion, analysis and a definitive resource of audiophile components and advice on the art of recreating music in the home.

# Russ Andrews Audiophile Catalogue

# Includes :-

- CD Players, Preamplifiers, Disc Preamplifiers, Power Amplifiers,
- Loudspeakers
- Kimber Kable
- Upgrading Services and Guides
- Audiophile Kits and Components
- Accessories
- Reviews

# 993 Edition 2 Available Now



Edge Bank House, Skelsmergh, Kendal, Westmorland, LA8 9AS

### Tel: 0539 823247 Fax: 0539 823317

UK: Post Free, Europe: 3 International Reply Coupons. Overseas: Send US \$3 bill or four IRC

