

The Britich Rola Co., Ltd., Minerva Road, Park Royal NW 10. Phone : Willesdan 4322-3-4-5

JMN says that Daily Sketch is a

holiday joy ... "I don't have to be quite cut off from the world because I go to Eastgate and Daily Sketch gives you the news in a flash... Jack and I read it at the Pool after our swim and even I can turn over the small size pages without the wind blowing it topsy-turvy. And then, my dear, I got the Pool prize through a tip from Modestina. And Mr. Gossip and D'Alroy and Candidus in the lazy hour at the picnicreally our holiday's been invigorated by Daily Sketch !

"A BOVE all we enjoy those magnificently produced exclusive vital newspictures that almost talk as they show us the whole world at a glance.



can you get BETTER **RESULTS**?



components, but it is doubtful if any is more important than his choice of a rectifier. To all constructors wishing to improve their results, the Westinghouse Stand at the National Radio Exhibition will be of the greatest interest, showing, as it does, how the leading Manufacturers ensure the performance of their products is maintained by fitting

A set constructor must make many crucial decisions when selecting his



Stand 32 Radio Exhibition Olympia

Don't overlook the new Westinghouse Superheterodyne Receivers, and the new H.T.12 and 13 Metal Rectifiers.

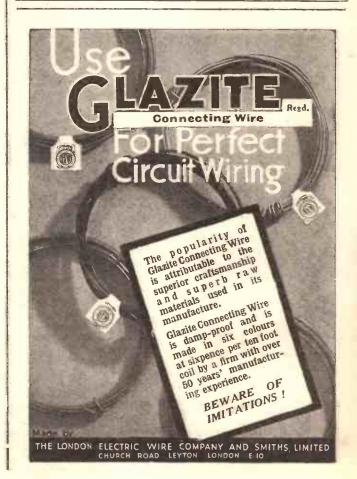
WESTINGHOUSE

METAL RECTIFIERS

WESTECTORS

The Westinghouse Brake & Saxby Signal Co., Ltd. 82, York Road, King's Gross, N.1.

AND



Popular Wireless, August 5th, 1933.



QUALIFIED DEALERS THE TIDWORTH TATTOO THIS YEAR'S PROMS **RADIO NOTES & NEWS REAL ENTHUSIASM A JAPANESE SENSATION**

In the Public Interest.

THE Wireless League, 12, Grosvenor Crescent, London, S.W.1, is inaugur-

ating a new scheme of great practical importance under which "radio service" men or firms duly approved by the League will exhibit a sign reading, "Approved Service. Repairer to the Wireless League. Officially Appointed."

If the public take advantage of this sort of scheme the "dabbler" will be will be forced either to qualify himself or turn his energies into directions other than ruining receivers and accumulators.

A Drastic Scheme.

IN Switzerland the Ministry of Posts and Communications has made a regulation,

which came into effect on July 1st, that only properly registered dealers will be allowed to sell sets and erect aerials.

These dealers will be licensed only after passing a technical examination. Moreover, not only the proprietors but also the employees must pass the examination, and changes of staff must be notified to the authorities. Every dealer must pay the Administration five francs in respect of each set he installs.

These and other regulations, though logical, arc not suited to our taste and genius, but no doubt "get over" on the Continent. But in writing this I think of D.O.R.A.-and blush ever so slightly.

Obituary Note.

RECORD with regret the death, at the age of 65, of Dr. E. Fournier-d'Albe, a

London-born man, educated at Düsseldorf and South Kensington. He was an authority on selcnium cells and the inventor of the " Optophone," which transformed the variations of a beam of light reflected from a printed page into musical notes, by means of which the blind can read.

I remember him because he won the Solatium Award in the first Television Competition arranged by POPULAB WIRE-LESS; and also with affection because of his charming book, "The Electron Theory," which I recommend to your notice.

Art and "O.B."

T the August 5th broadcast of the Tidworth Tattoo a B.B.C. engineer, for acoustical reasons, will have to follow the massed bands bearing a microphone. So that this sober official on his lawful occasions may not elicit the ribaldry of the crowd or cast a civilian shadow over the martial scene, he is to be hooded and clothed entirely in green.



7. Valve set.

8. The FIRST Low-Bias Multi-mu set.

The FIRST Triode "Class B" 9 set.

10. The FIRST 4-Pentode receiver. 11. The FIRST Cathode-Ray Television

Viewer for Constructors. 12. The FIRST Double-Diode Pentode set.

The FIRST No-Gap Tuning set. 13.

14.-The FIRST Permeability Tuning set.

15. The FIRST National 5-metre Tests. 16. The FIRST International Quality Tests.

And remember-the most universallyemployed method of transocean home radio reception is by means of apparatus

evolved from the **ORIGINAL SHORT-WAVE ADAPTOR**

Described in

'POPULAR WIRELESS'

Probably there is no marked competition for the job; B.B.C. employees of engineer rank do not hunger to appear in public as an Edgar Wallace villain of the Hooded-Terror type. I don't think that Sir John Reith ought to ask a subordinate

GREETINGS TO ARGEN-TINE B.B.C. SUNDAY PRO-GRAMMES THE WORLD'S WORST!

to do something which he himself wouldn't care to do.

I may be wrong, but that's my idea of controlling staff.

Bilbao will be Calling.

THE projected new broadcasting station at Bilbao, Spain, is to be opened, it is

hoped, on September 15th. The premises are completed—they are situated in the Carlton Building-and the apparatus was to have been installed during July.

The preliminary tests should take place this month on 203 metres. By the way, reports of a "super"-station for Madrid, à la Russian super-stations, might be taken cum grano salis. I do not think that Spain will qualify as one of the mad radio bulls of Europe.

The Queen's Hall Proms.

THESE appear as inevitably as Christ-They mas and tax-demand notes.

open this year on August 12th and end on October 7th, the B.B.C. Orchestra playing at all of them.

Missing these Proms is the only thing that spoils a late August holiday for me. As usual, Saturday will be "popular." On Mondays we shall get Wagner; Tuesdays and Thursdays are left open for miscellaneous programmes. On alternate Wednesdays Bach and Brahms programmes are to be offered ; Fridays are sacred to Beethoven.

Once more I say : Go to Queen's Hall and experience the "kick" which a great orchestra and a great conductor can supply.

Concentrated "Constructor."

THE "Wireless Constructor" for August is a masterpiece of radio journalism:

Up-to-date news and designs, combined with mature advice touched with humour and humanity. It includes a full description of an all-wave three-four-a Victor King product-and "The Modern Midget" Two.

Scott-Taggart discourses from his armchair as funnily and as cannily as ever. In him you have, for sixpence, the radio man par excellence, who will discuss a wireless problem and crack a joke, either combined or separately. For radio skill and common sense, humour and frankness, S.-T. is your man.

(Continued on next page.)

613

ARIEL CONTINUES HIS RUNNING COMMENTARY ON RADIO

Distance No Object.

N the little township of De Aar, some 500 miles from Cape Town, there lives a man who must be the most enthusiastic radio fan ever.

He wrote to the

organisers of the British Radio Exhibition asking them to cable him the date of the forthcoming show, because he was travelling the few thousand odd miles to England to buy a wireless set!



Our technical men are all hoping that this enthusiast will call at the "P.W.' stand at Olympia, for a man who will travel thousands of miles on radio bent is a man after their own hearts.

Car Radio Pioneer.

T.a meeting last month of the Bristol Radio Trade Lunch Club Mr. Johnson, of the Bristol Motor Company, Ltd.,

spoke of his pioneering in car radio in 1923. His aerial was erected on a bamboo pole which was carried in sections, and took five minutes or so to hoist and connect up.

Next he tried two long poles, one on either end of the car-which must have beautified the car! His present installation is, of course; quite unobtrusive. Can any reader claim to have had a radio-fitted car earlier than 1923?

Zionist Short-Wavers.

READ in the Era that the Association of Zionists are erecting a shortwave station in Jerusalem for broadcasting Jewish music.

That's a nasty one for the Hitler chap ! Enough to make his swastika turn into an isosceles triangle at the thought of the stuff sweeping, unarrested, across his adopted country. He had better arrest Heinrich Hertz !

Suddenly turning serious, I express the hope that the Association will not take it into their heads to broadcast the Wailing at the Wall during the "rush hour." Once heard, never fully recovered from !

An Eastern Surprise.

SEE that a Japanese announcer-most punctilious of men-has been getting into serious trouble for impoliteness.

Apparently he was in the middle of an interesting talk,

when he paused dramatically, and then, without the slightest warning —sneezed ! The cultured ladies and gentlemen of Japan could hardly believe their own loudspeakers !



What's going to happen about it I don't know, but I do hope there will be none of that hari-kari business. Politeness is all very well, but, after all, a sneeze is a sneeze, and no respecter of microphones.

Naughty, Naughty !

THERE is a lot to complain of in the B.B.C.'s output, and I could write

at great length on the subject. But I would never go so far as the Saturday Review, who, in complaining that the B.B.C. broadcast only a single act of a Wagner opera, said: "I am certain that the best type of education, if we *must* be educated by these conceited half-wits, is to offer the public the best and to let the public learn to like or reject it."

There are no half-wits employed by the B.B.C., but there are a lot of highlyeducated theorists who need to be taught in the school of life.

*************** SHORT WAVES

ATTENDS BY "AIR."

"And what denomination are you ?" "Well, my mother goes to the Baptist church and father to the Methodist. But, speaking for myself, 1'm wireless." "Christian Science Monitor."

A writer says that the majority of our wireless comedians are not at all funny in private life. Why the last three words ?

"There are times," says Sir Walford Davies, "when I feel that there is no pleasure comparable with turning off the wireless." Especially the one next door.

A heated dispute between two speakers was recently broadcast. Words over nothing.

FOR FREEDOM OF SPEECH. (The final "t" should be sounded in "beret," says the B.B.C.).

- ... From all the shires remotest And the marshes of the sea I call the folk in protest To fight the B.B.C., Who send their fatuons orders That words are so-and-so, And count themselves the warders Of a tongue they do not know.

- ... Come out, my child, be merry, And don't put on your hat, Put on your scarlet berry. Pronounced to rhyme like that; Come out and beard the geezer Who runs the B.B.C.— I go to berry Caesar, And berried he shall be.—" Funch."

"Radio Excelsior."

NOT long ago the Marchese Marconi spoke to Argentine listeners, sending

greetings to the three million Italians in the Argentine and the seventy thousand British there. He spoke from the Board Room in Marconi House over the London-Buenos Aires radio-telephone circuit, and his words were re-broadcast by Radio Excelsior, the new 20 kw. station built by Marconi's.

In his address the Marchese stated that he believed Radio Excelsior to be the most powerful broadcasting station in South America, and its aerial, 700 ft. high, to be the highest aerial in the world devoted solely to broadcasting.

Sunday Programme Change.

- THE B.B.C.'s announcement that after September 17th the silent period between 6 p.m. and 8 p.m. will be
- appropriately filled sounds good to me

uniess I dwell, as I do, upon that word appropriately.

If we are to understand that the matter to be broadcast will be not inappropriate to a day which so many people hold to be sacred, all well and good; but if it simply means that the two hours will be devoted to the B.B.C.'s notions of what the public ought to listen to, then I fear that Chamber Music Charlie and Uncle Uplift have already applied for the vacant time.

Î'm not_captious; only pessimistic. Nous verrons !

It Rains-and It Pours.

TALE of hard luck from America. A clipping from Variety states that one of the best announcers of the N.B.C. was dismissed by that company because he fainted before the "mike."



He was receiving 35 dollars a week at the time, and his wife was ailing. Afterwards he got an announcing job elsewhere. but collided with a motor-car and got a fractured skull as well.

Radio circles heard the sad story and will probably stage a "benefit" somewhere. It only wants "twins" to complete the tragedy.

"Class B" Valves.

READER, whose letter I have culpably mislaid, asked me about the output of "Class B" valves. I understand that the Cossor 240B. has an output of 2.0 watts, and the 220B. an output of 1.0 watt as a "Class B" valve. A Marconi valve, the B.21, will shortly be available, and when used in a suitable circuit should give an output of 1.0 watt.

I hope that this will answer the question ; if it does not, I retort that these technical queries ought not to be addressed to yours truly, Ariel-who has long since abandoned technical matters for the more -important realm of life, listening and laughter.

Worse than You !

THE postmaster of a town in Colorado, U.S.A., has just recently monopolised the radio limelight by advancing a queer claim—a very queer claim indeed.

He avers that he owns absolutely the worst-situated aerial in the world.

He lives at the bottom of a narrow canyon, 1,000 feet deep, so he is practically buried, to begin with. And now they have put up a generating

station, only about 100 yards away from his doorstep.

Whew ! Can anybody beat that for bad conditions ?



MANY constructors who think little of constructing large, ambitious multi-

valve receivers apparently consider mains-supply units far beyond them. Yet, providing a few essential precautions are taken and the design of the unit carefully worked out, no difficulty should be experienced.

Suppose, for example, an A.C. mains unit to supply H.T. to a three-valver of the S.G. detector and super-power or pentode output type is required. The anode current of the S.G. valve will be 2 or 3 milliamps., the detector about 2, and the output valve 15 to 18 milliamps.

Three Main Parts.

Therefore the total output required from the H.T. unit will be about 25 milliamps. at 150 volts. This is because 150 volts is the maximum voltage recommended by the By C. ROBINSON. Practical notes on the design and use of these important accessories, with brief explanations as to the uses of the various components employed.

building the unit first and then trying to find a set which is suitable for it.

A smoothing filter, comprising one L.F. choke and a large fixed condenser, are shown in Fig. 1. The L.F. choke should be of a type having an inductance of 20 or 30 henries when carrying the total H.T. current, which is in this case 25 milliamps.

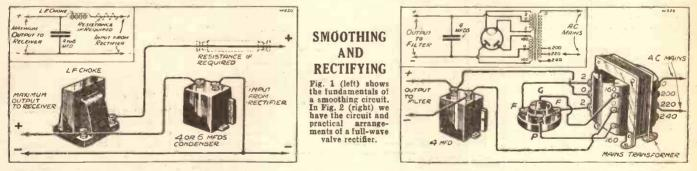
The smoothing condenser may be 4, 6 or even 8 mfd., the lower values being usually sufficient. Now an L.F. choke of the type to be used will have a resistance of between This is because a fixed resistance of suitable value may be connected in series with the smoothing choke if necessary. For example, if the rectifier gives 200 volts, a 1,000-ohms fixed resistance is wired in series with the choke, as shown in dotted lines in Fig. 1, to drop the extra 25 volts.

Choosing Rectifiers.

The rectifier consists of a valve or metal rectifier, a suitable mains transformer, and a "reservoir" condenser. The reservoir condenser affects the output of the rectifier, and is practically always 4 mfds. for a fullwave valve rectifier.

Metal rectifiers are usually connected in the "voltage-doubler" circuit, and the two fixed condensers used are really the reservoir condensers in this case. Usually these are also 4 mfd. each.

These values of reservoir condensers are



makers for these types of power-and screengrid valves.

An A.C. H.T. unit may be divided into three main parts, and this will assist in making the designing principles clear.

These three sections are the rectifying unit, the smoothing filter, and the various resistances required to provide voltages less than the maximum output available.

Somewhat illogically, we cannot start designing at the rectifying section, but must work back from the output terminals. Really, this is quite logical, as we are arranging the H.T. unit to suit the set, not 500 and 1,000 ohms, and of course a certain voltage will be lost in this choke.

The voltage lost can be determined by multiplying the choke resistance by the current in milliamps, and dividing the figure thus obtained by 1,000. So if the choke used has a resistance of 1,000 ohms, the voltage lost with a current of 25 milliamps, passing will be 25 volts.

Therefore the rectifier portion of the unit must give an output of 25 milliamps. at a voltage not lower than 175. It should be noted that it does not matter if the rectifier gives more than 175 volts. for 50 cycles A.C., and if the mains are 25 cycles it will be necessary to double the capacity. Figs. 2 and 3 show the connections of a full-wave rectifying valve and a voltage-doubler metal rectifier.

If a valve rectifier is to be used a type rated to supply a current slightly higher than that required should be chosen, and for an output of 175 volts 25 milliamps. a valve rated at 40 to 60 milliamps. 200 to 250 volts would be suitable.

It should be appreciated that the output from any rectifier is dependent upon the (Continued on next page.)

HOW TO WIRE A METAL RECTIFIER IN A VOLTAGE-DOUBLING CIRCUIT

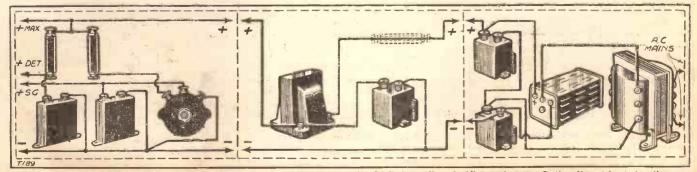


Fig. 6. The metal rectifier is shown on the right (next to the mains transformer), with its two voltage-doubling condensers. In the adjacent (centre) section we have the smoothing filter, with optional resistance for voltage reduction. To the left is the apparatus for voltage adjustment, with the necessary by-pass condensers.

VALVE RECTIFIER CURVE

ALL ABOUT MAINS UNITS (Continued from previous page.)

input from the mains transformer. Therefore it is absolutely essential that the transformer be chosen correctly.

The correct input voltage required for a valve rectifier can be easily determined from the valve maker's curves for the particular type chosen, and a typical curve is shown in Fig. 4. It is only necessary to run a dotted line straight up from the required output in milliamps. and another line horizontally from the output voltage.

Where these two lines join is the correct A.C. input to the valve: in this case 160-0 -160 volts.

Dropping Volts.

For this particular case the transformer should be rated to give 160-0-160volts at 25 milliamps. In addition, a winding designed to give the correct voltage and current for the valve filament will be necessary.

If it is not possible to obtain a transformer to give exactly the correct H.T. output, one giving a higher output may be used. For example, 175-0-175 volts would be suitable.

Under these circumstances it would be necessary to work out from the valve curves the D.C. voltage output with the higher input. A resistance may then be connected in series with the filter choke, as described previously, to drop this voltage.

If a metal rectifier is to be used the maker's data should be consulted to determine the most suitable type.

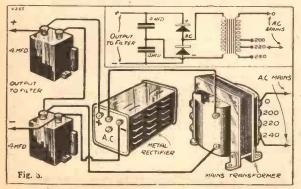
A Westinghouse H.T.6 gives an unsmoothed output of 200 volts 25 milliamps., and this is the most suitable for the circumstances. As our filter only requires an input of 175 volts to give 150 volts output, a 1,000-ohms resistance should be connected in series with the filter choke.

Adjusting Detector Supply.

Several makers supply transformers suitable for use with the various types of Westinghouse metal rectifier, and so it is not necessary to worry further about this. When ordering any type of mains transformer the voltage and frequency of the supply should be stated.

Having decided the details of the rectifying and filter circuits, the positive

AN EXCELLENT ARRANGEMENT



One great advantage of a voltage-doubling circuit of this type is that it provides a high D.C. output voltage with comparatively low A.C. secondary voltages.

and negative output may be connected to the receiver. In some receivers provision is made in the receiver to obtain the lower voltages required for the detector and screening grid of the H.F. valve.

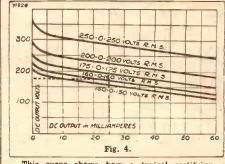
If this is not the case an addition must be made to the unit for this purpose. So far as the detector is concerned, the voltage may be reduced by means of a series resistance.

The value of the resistance may be calculated by subtracting the voltage required for the detector from the maximum voltage applied to the receiver. This figure should be divided by the detector current in milliamps.

Using a Potentiometer.

The resulting figure multiplied by 1,000 is the value of the series resistance in ohms. For example, if the detector requires two milliamps. at 80 volts, then 150 less 80 leaves 70; this, divided by 2 and multiplied by 1,000, gives 35,000 ohms. The screening grid of most modern S.G.

The screening grid of most modern S.G. valves requires 60-75 volts and only takes about half a milliamp. Actually, the current taken by the screening grid varies with different makes of valves.



This curve shows how a typical rectifying valve operates under various conditions.

condenser be used to by-pass the lowvoltage tappings to H.T. —. The connections of the detector-series resistance and the screen-grid potentiometer are shown in Fig. 5.

Fig. 6 shows the complete unit using a Westinghouse metal rectifier, the three main sections being separated by the dotted squares.

The design of a D.C. unit is worked out in an exactly similar way to that discussed for A.C. You just regard the

for A.C. You just regard the two points of the connection to the D.C. mains as the +and - terminals of the reservoir condensers associated, where A.C. is concerned with the rectifying equipment.

PREVENTING FRAYED ENDS A simple solution to one of radio's minor problems.

THERE is a correct way to bind the insulation of a connecting wire with

LENGTH

BINDING

thread to prevent fraying. First of all make a "bight" in the thread and lay it on the wire as at (1).

Then close wind the thread over the insulation and the "bight" as in (2).

When sufficient is wound on to make a neat binding pass the winding end through "bight" and pull the other end (3). The "bight" will then disappear under the binding, taking the winding end with it.

Don't pull the "bight" right through, but cut off both ends when about halfway. The great

in

BIGHT

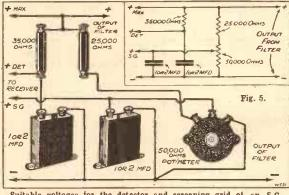
SHORTLENGTH

advantage of this method of binding is its remarkable neatness. There are no loose ends or knots visible. Care should

be taken not to wind the thread too tightly over the "bight" otherwise it will be

There loose knots should en not hd the too over ight " wise Neat and Efficient.

difficult for it to disappear under the binding.



OBTAINING DIFFERENT VOLTAGES

Suitable voltages for the detector and screening grid of an S.G. valve can be obtained in this manner, as explained by the author.

For this reason it would not be satisfactory to reduce the voltage by a series resistance, and a potentiometer, preferably variable, should be used. This potentiometer should pass roughly four times the current taken from the tapping.

The correct resistance for the potentiometer can be determined by dividing the current to be taken in milliamps. into the

maximum H.T. voltage and multiplying by 1,000. A potentiometer taking 2 milliamps. at 150 volts should have a resistance of 75,000 ohms.

As it is desirable to make the potentiometer variable to some extent a 50,000-ohms variable potentiometer and a 25,000-ohms fixed resistance could be used. This will enable the screening-grid voltage to be varied between 0 and 100 volts.

An anode-bend detector requires a similar potentiometer instead of a series resistance, as it only takes a very small current. It is essential that a 1- or 2-mfds. -why he thinks "wireless has become a farce"—why the Lucerne Plan will ruin the Regional Scheme—why stations even 1,000 miles apart cannot transmit different programmes on the same wavelength—why But let Eckersley explain.

ECKERSLE

THINK readers of POPULAR WIRELESS should understand some of the implications behind the new European plan of

wavelength allocation. I spent a great deal of time when I was in the B.B.C. working out the theory and practice of broadcasting.

I came to certain definite conclusions, and those conclusions were backed up by calculations and measurements.

These Are The Facts.

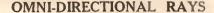
In sum, these are the facts :

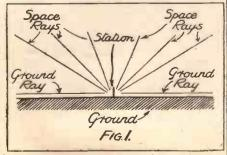
(a) A broadcasting station sends out waves, symmetrically around its aerial, the paths of which are indicated in Fig. 1. Some rays travel along the ground and some at a greater or less upward angle. Those which travel along the ground are called ground rays; those which go upward are called space rays.

(b) The ground ray is in contact with the ground. The ground is semi-conducting. The waves lose energy in travelling over the ground, and their strength gets less and less the farther they travel away from the station. This dying away in strength is called the "attenuation" of the waves. It can be estimated : the rate of dying away depends upon two things, (1) the length of the waves and (2) the nature of the ground over which the waves travel.

The longer the waves the less the strength dies away with the distance—a long-wave station is stronger for given power, at a given distance from the station, than a medium-wave. The more broken up or mountainous the ground the greater the attenuation—i.e., the more quickly the waves lose strength as they travel away from the station.

(c) The excellence of a communication of any kind depends upon the ratio of the

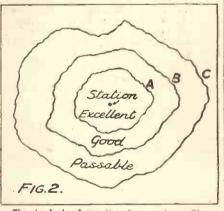




A wireless transmitting aerial radiates energy in all directions; some following the ground and some going upwards into space.

signals you want to hear to any form of interference you don't want to hear. Thus, as you go farther and farther away from the station the weaker the signal and the more interference comes in and the worse the service given. Therefore we can draw lines on a map round a station and say, as a first approximation, that within these drawn boundaries service is passable or good or excellent. We call the area covered "the true ground-ray service area" -or, more simply, the "service area" of the station (see Fig. 2). These lines are not circular, because the ground travelled over gives, according to its varying nature, different attenuations. The service area of a'long-wave station is greater than a mediumwave station.

ON THE MAP



The standards of reception from a transmitter at various localities round it can be mapped into concentric areas.

(d) The space rays—those which leave the ground—are not attenuated by the ground, and so do not lose strength so quickly as they travel away from their source as do the ground waves. At night the upper atmosphere reflects the space rays down again (see Fig. 3).

Reflection of Waves.

Now in Fig. 3 we have simplified and considered the ground or direct ray and three typical space rays. At a point "A" the indirect ray is very weak compared with the ground ray. At a point "B" the two rays may be about equal in strength. At a point "C" the ground ray has petered out and only the space ray is effective. At a point "A" the ground-ray wins, and

At a point "A" the ground-ray wins, and you have perfect service. At a point" B" the ground and space rays may, according to all sorts of factors, either cancel one another out or help one another, and the strength may go from 2 to 0. Point "B" comes within what I call the zone of intolerable fading.

Concerning Quantities.

At a point "C" there is fading because the upper atmosphere varies its power of reflection. You get fading, but not so much as at "B."

This is why North National (say) in London fades more than Rome (say)—Rome is better because there is no interference between ground ray and reflected ray, only the latter remains.

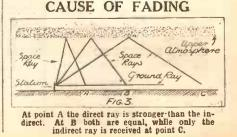
Now we come to quantities.

A good signal (one which overcomes interference and is easy to deal with) with an ordinary set has a strength of the order 2.5 m.v./meter. But it is found that a 50 kw. station 1,000 miles away may give an average (but fading signal) of the order 2.5 m.v./meter. Rome gives a signal in England (albeit that signal fades) equal to that given by London Regional at 50 miles !

To Avoid Interference.

(e) If you put two stations on the same wavelength and they transmit different programmes, then one, to be clearly heard without interference, must be of the order 300 times as strong as the one which shares the wave. Therefore, if Rome were to work on the same wavelength as London, you could only get London clearly where London gave a signal of $2\cdot5 \times 300 = 750$ m.v./meter. London gives 750 m.v./meter a few miles only from Brookmans Park; any farther away and it is weaker.

Sharing a wave between London and (Continued on page 634.)



AM writing these notes "somewhere on the Yorkshire coast," fresh from the

contemplation of other kinds of waves than the 10-100-metre variety. The proverbial busman's holiday has again fallen to my lot, and I have with me my portable 5-metre transmitter and receiver.

Any other short-wave listening that I want to do is carried out on the receiver of "mine host," who is an amateur transmitter and short-wave enthusiast.

The first impression that I formed on listening round on this receiver was that conditions up here are not very different from those in London, with the one important exception that the background is much quieter.

Increased Activity on 5-Metres.

On the amateur bands the same things happen that one normally hears in the south, with the addition of a few West Indian and Central American stations that don't seem to find their way to my home aerial.

Five-metre activity is definitely in the atmosphere. "Hams" are finding five metres invaluable for fairly short-distance work that was formerly carried out on the 160-metre band.

The great advantage of five metres for this work is the privacy that is possible. No longer does the amateur transmitter in a small seaside town find that all his remarks to G 6 A B C last Sunday morning were overheard by the whole town !

We have been testing out my portable



FERRANTI, LIMITED, is now manufacturing a comprehensive range of

transformers for "Class B" amplification. The audio driver, or "input" types, consist of the A.F.15c at 26s. 6d. and the A.F. 17c at 15s.

On the output side, a choice of three is available. There is the O.P.M.15c at 26s. 6d., the O.P.M.16c at the same price and the O.P.M. 17c at 15s.

I have not yet had an opportunity of trying these new transformers, but I have no hesitation in passing on the news, for to mc, at any rate, the name of Ferranti is good enough; "Class B" plus Ferranti should be really good.

Mullard's Rapid Valve Guide.

I have just been examining a copy of the latest example of Mullard literature. It consists of a pocket guide to the leading

OUR POSTCARD SERVICE

Applications for trade literature mentioned in these columns can be made through "P.W." by quoting the reference number given at the end of the paragraph. Just send a postcard to G. T. Kelsey, at Tallis House, Tallis Street, E.C.4. Any literature described during the past four weeks may be applied for in this way—just quote the number or numbers.



All the interesting news and views of current short-wave practice.

in a moving car, and find that we can maintain touch with the home station for quite a few miles with no more of a transmitting aerial than two four-foot rods poking out of the side windows.

Working it the other way, by leaving the "home" station running and listening to it whilst on the move, we have already established another unofficial record by receiving clear signals while travelling at 66 miles per hour. And this (needless to say) with the driver's foot hard down and the ignition absolutely unscreened.

The extreme "portability" of these lowpowered 5-metre transmitters and superregenerative receivers is the greatest asset to five-metre work at present. Although our Crystal Palace tests showed that some sort of "DX" will probably be feasible, the future of the wave (as I believe I have said before !) depends largely upon its convenience and simplicity for shortdistance portable work.

I visualise a complete combined transmitter and receiver, with battery-power

Mullard valves, and very useful it is, too.

The valve details alone make it very well worth while, but in addition there is included a particularly useful table of valve equivalents from which it is possible to tell in an instant the Mullard equivalent of almost any other type and make of valve.

This is just the sort of booklet that I like to bring to the notice of "P.W." readers, and moreover I propose to make it available through our postcard literature service for I am confident that it will be found very useful.

Just send the usual postcard to us, and we shall be pleased to see (No. 44.) that you get a copy.

Representation for Listeners.

If the aims and objects of Radio Mutual Limited materialise (and there is no reason to suppose that they will not), legislation may ultimately make it illegal to install or to operate any form of electrical apparatus which is capable of causing interference with broadcast reception.

Believing that it is only by such legislation that a satisfactory solution to our present interference problems will be found, Radio Mutual aims at enlisting the support of all listeners so troubled.

It intends to press for a similar state of affairs to that which exists in France, Germany, Belgium and Rumania, where legal measures have resulted in the suppression of all forms of electrical interference.

The subscription to Radio Mutual Limited is two shillings a year, and full details can be obtained from 15, King Street, St. James's, London, S.W.1.

Incidentally, their programme is an ambitious one, and aims at much more than just the suppression by legal measures of electrical interference. They hope ultimately to be able to bring pressure to supply, in a case no bigger than that of a portable typewriter. There is no end to the uses of such an instrument.

Conditions, at present, seem to be quite good for waves under 30 metres. I think the 49-metre band is also pretty good, but it is not at its best until the early hours of the morning, when polite holiday makers do not disturb their patient hosts and hostesses !

I have not yet found a parallel, on the short-wave broadcast bands, for the rather unusual way in which, on the 21-metre amateur band, the West Coast Americans have been coming over late at night instead of early in the morning. They are usually at their best by about 6 a.m., but this year they seem to have been coming over at almost any time between 9 p.m. and midnight.

Looking for a "Freak."

Can anyone find a "freak" on one of the broadcast bands this summer that might be attributed to the same cause, whatever it is ?

Hcw many readers, too, have heard the new American broadcasters, W 2 X C Xand W 2 X A L, both in the region of 50 metres? I have only had about three reports on these two stations as yet, and they are all good. I hear, incidentally, that we may expect at least another five of them by the end of the winter.


Short-wave broadcast is apparently going to turn into a game of "U.S.A. versus the Rest."

bear upon the powers that be for an all-round reduction of licence fees. A noble idea !

The Pix Invisible Aerial.

Those of you who have experienced the joys (?) of trying to make a piece of wire stay put round a picture-rail (I know, I have had some !) will welcome an introduction to the Pix Invisible Aerial. It happens to be an efficient form of indoor aerial which stays just where you put it.

INTRODUCING MIKE



A keeper at the Zoo assists B.B.C. engineers by taking the microphone to one of the "performers" in the recent Zoo broadcast.

It sounds too good to be true, I know, but it is really very simple. The Pix Invisible Aerial is made in the form of an adhesive tape, and you just stick it in position and forget about it. It will stick to curtains and wallpaper, but for reasons of domestic bliss I do not recommend that.



"EASY-TO-MAKE " AN TURNTABLE.

A TURNTABLE is essential for the successful manipulation of a portable. Here are instructions for making one:

Cut two discs 8 in. diameter out of i.n. plywood with a fretsaw and smooth up with sandpaper. Next obtain from Woolworths or local hardware stores four ball castors, the kind which consists of a large steel ball in a socket with four screw holes.



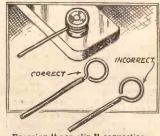
The directional properties of a frame aerial can be exploited with this easily constructed turntable.

These must be screwed at equal dis-tances round the edge of one of the discs. Now cut a small block of wood 14 in. or 2 in. square and 4 in. thinner than the height of the castors, and screw this in the middle of the disc. Now bore a hole, and countersink it well, in the centre of the other disc and screw it to the block, making sure it revolves freely. All that remains to do now is to stain the job and cover top and bottom with eloth.

A WIRING HINT.

top and bottom with cloth.

WHEN wiring a set without the use of solder it is sometimes hard to prevent the wire slipping off the ter-minal while screwing it up tight. If,



Ensuring " non-slip " connections.

however, the wire is always bent in a clockwise direction (the same way as the screw does up) the wire will be found to become even tighter when screwed up.

EXTERNAL L.S.

MANY people, after investing in a new loudspeaker, do not like to see the old one lying idle, and endeavour to use it as an extension—to a bedroom, for instance. This is a method of connecting up the extra speaker which I find very satisfactory. A wire is connected from the negative lead of the existing speaker to one side of a large fixed condenser (about 2 mfd).

of a large fixed condenser (about 2 mid.). The other side of the condenser is connected to one terminal of the extra speaker, and the other side of this speaker is connected to any convenient

earth point. This circuit is similar to the filter-output choice is similar to the filter-output choice circuit as used in many sets, except that it utilises the existing speaker as the choice. The two loudspeakers, of course, are working at the same time. The condenser can be screwed to the back of the existing

NORMAL I S HTA LAST VALVE TAPOING TO NEGATIVE OFL.S. LARGE CAPACITY EXTRA 11.5 ANY CONVENIENT EARTH POINT

One L.S. acts as a filter-choke.

terminals. The leads are stiff enough terminals. The leads are stiff enough to hold the terminals in position while the metal "cup" is filled with the black insulating matter from an old H.T. battery. This substance should be warmed and run into the "cup" in a viscous condition till it reaches the foot of the terminals. The terminals should then be adjusted and the rest poured in hot till the cup is full and the whole left to cool. An old tablespoon is useful for melt-ing the pitch.

ing the pitch.

NON-SLIP EARTH CONNEC-TION.

IT is difficult to make a soldered connection to a water-pipe, when this form of "earth" is being used, and the alternative methods of winding a bare wire round the pipe, or clamping a bare wire round the pipe, or clamping the wire under a collar by means of a nut and bolt, both have drawbacks. The "wire winding" continually tends to "unwrap itself," thus making a faulty earth, and the "collar" is apt to slip on the freshly-cleaned pipe. Here is a tip to overcome the latter trouble Here is trouble.

trouble. Obtain a piece of brass, or aluminium, about 14 in. square and thick. Funch as many holes as possible in this with a stout "three-inch" nail, making sure that the nail breaks right through every time. It is advisable to place the metal on a piece of waste wood before commencing operations. The

ONE GUINEA FOR THE BEST WRINKLE!

Readers are invited to send a short description, with sketch, of any original and practical radio idea. Each week £1 ls. will be paid for the best Wrinkle from a reader, and others will be paid for at our usual rates. Each hint must be on a separate sheet of paper, written on one side of the page only. Address your hints to the Technical Editor, "Popular Wireless," Tallis Honse, Tallis Street, E.C.4, marking the envelope "Recommended Wrinkles." Will readers please note that the Editor cannot, in any circumstances, guarantee to return rejected Wrinkles, and that payment for published hints is not made until ten days after they appear. The best Wrinkle last week was sent by H. Goodchild, 38, Oxford Street, Strichley, Birmingham, to whom a guinea is being awarded.

speaker, and the tapping to the negative lead can be made by sticking a pin through the wire. A great advantage is that the wire from the condenser to the extra speaker can be of very thin wire and as long as necessary, because there is no direct current passing through it. USING UP OLD ELECTRIC

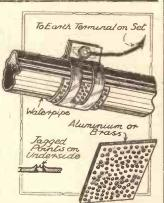
USING UP OLD ELECTRIC LAMPS. OLD electric lamps should not be thrown away, but should be broken up and the parts used. The metal base can form a useful plug. The old lamp should be loosely wrapped in newspaper and a hammer dropped on the bulb part. This pre-vents the glass from scattering and eliminates the useless and timid



A lamp-base makes an excellent plug.

preliminary taps likely to take place if the hammer is used in a more orthodox fashion.

After removing adhering glass the convert two leads should be cut to a suitable be " length and connected to two small plate.

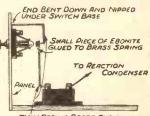


Make sure of a good earth by adopting this ingenious expedient.

metal strip will, of course, thus acquire a series of small projecting points on one side. The plate should then be bent to the circumference of the pipe, with the rough side inward. The clamp or collar can now be used in the ordinary way over the plate, but the sharp projections will press into the pipe and ensure a good grip. The actual earth wire is attached to any convenient point on the clamp, or may be "caught" under the collar and plate.

SWITCHING A CONDENSER.

THE following is a simple dodge which I have used, with success to obtain adequate reaction on the long-wave section of a dual-range coil. When the wavechange switch plunger is pushed in, it is arranged to switch a



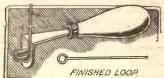
THIN SPRING BARSS STRIPS OBTAINED FROM LAMP BATTERIES A long-wave reaction tip.

fixed condenser the small across sman inter condenser across the reaction condenser. When the switch knob is pulled out the two brass strips are arranged to spring apart, about h inch, thus cutting out the fixed condenser.

LOOPING WIRES.

WIRE-BENDING tool is made A

A as follows: Get a piece of brass about 34 in. long by 1 in. wide. Taper one end for wooden handle to fit; the other end is rounded off and bent at a right angle. tapped 4 B.A., using terminals for studs. The studs are fairly close

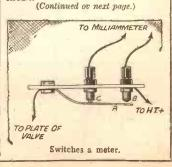


Puts the finishing touch on wiring,

together-only sufficient room for wire together—only sufficient room for wire to go between. To make a loop, place wire between studs and twist handle with one hand and hold wire with other. You have then made a loop, but it is not finished; Turn tool in opposite direction, which enables a neck to be made, making loop perfect.

A MILLIAMMETER TIP.

A MILLIAMMETER TIP. THE diagram illustrates how a milliameter can be switched in or out of circuit without breaking the circuit in doing so. A is a piece of spring brass which is connected to the plate of the valve. B is a wander socket connected to the H.T. positive. C is a wander socket, which is in contact with B but on putting a plug in C the meter is put into circuit. (Continued ov next page.)



Popular Wireless, August 5th, 1933.



(Continued from previous page.)

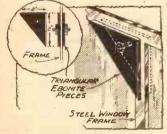
LEAD-IN FOR STEEL-FRAMED WINDOWS

FRAMED WINDOWS MANY owners of wireless sets are sometimes puzzled as to the best method of brinzing a lead-in via steel-framed windows. The following idea will prove neat and effective, and also be firm and weatherproof: The articles required are two pieces of triangular ebonite, 2 ins. × 2 ins. × 2 ins. (with hole bored through centre of each), and a piece of "lead-in" threaded rod, with two nuts and ter-minals.

minals

(1) Having selected the pane through which you require lead-in, with glass-cutter cut about 1 in. of corner of pane

(2) Holding the two pieces of chonite opposite each other, allowing them to rest on steel frame, pass through both the piece of rod, and with a nut on either side, screw up firmly.




A lead-in through the window-pane can be made firm and weatherproof. as shown here.

(3) Attach lead-in from aerial and

(3) Attach lead-in from aerial and to set with terminals, and to make the job weatherproof, fill up the gap be-tween ebonite with putty. Most listeners will have the few articles required in the "junk box." If not, any wireless stores would supply for a few pence. The same method could be used for earth wire.

SCREENING THE TRANSFORMER

TRANSFORMER ON bringing my O-V-2 set, with two transformers, up to date, by pen-sioning-off the 6-volt valves after four years' satisfactory service, and the introduction of one modern transformer in place of a home-made "hedgelog" type, I got very pronounced instability, in spite of an earthed metal base plate, double de-coupling, and an output filter. The fault was eventually traced to interaction between the transfor-mers. niers

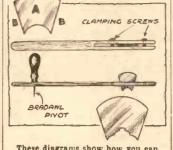


Readers with old-type cylindrical transformers will, no doubt, wel-come the practical method of shield-ing which allows the core to be earthed and will banish any in-stability.

The older one, of a type not now on the market, was cylindrical in shape, with a non-metallic base, and no pro-vision for earthing the core. A cocoa tin was slit at opposite sides to form fixing strips, and then slit at right-angles to the first position, and two flaps folded inside, to clear the terminals. The height being them adjusted by trimming off superfluous metal, the whole was fitted over the transformer and screwed down, when all instability ceased.

AN INEXPENSIVE FRETMOULDER

HERE is a handy tool for loudspeaker HERE is a handy tool for loudspeaker cabinet constructors who favour frets with "planted-on rims." The rim. in many cases, is the most expensive item of the job, and con-sidering this, those willing to make and use this tool will find it an economical proposition. It enables one to cut



These diagrams show how you can cut your own rim for "planting on" to irets.

and shape a rim at the same time while turning out a perfectly clean job. The blade (A), pictured to turn out a sectional half-round, should be cut from thin sheet metal capable of with-standing reasonable pressure without from thin sheet metal capable of with standing reasonable pressure without bending. It should be attached to a wooden radial arm by slotting the arm and clannping with screws as shown. This arm should be privated to the working material to suit the diameter of the rim to be cut. By working the cutter in circular sweeps and at the same time applying a light pressure a good job will result, if not exactly at machine speed. The edges of the cutter marked B B are best shaped as a cleaning-off scraper, i.e. burred over, left perfectly flat with sharp edges or sharpened as a king.

knife

hat with sharp coges or sharpened as a knife. When the material being used is wood, it is advised that the work be cased where possible by taking off the rough with other tools. Should you wish to dispense with a rim and work a mould round the edge of a "clean" circular fret, you will find this tool equally handy. But it nust be remem-bered that the centre to be cut away is cut away or nearly so (according to the mould chosen) by the cutter as the mould is established. Composite materials of the ebonite class are recommended for rim work on account of having no grain. Plywood, the material often used for cheap rims, is inclined to be awkward material to work.

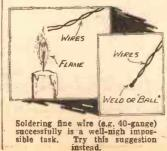
work

Finally, if two rims of different sizes are to be cut from a piece of material which necessitates the smaller of the two being taken from the centre waste of the larger, the outer rin must be worked first so that a solid working base for the radial arm is left for the working of the smaller rim.

WELDING WIRES

WHEN repairing or winding trans-former bobbins, etc., using fine wire such as 40-gauge, it frequently happens that the wire breaks. It is well-nigh impossible to bare the enamel and successfully solder the two

enamer and successfully soluce the two whres together. Fortunately an easier and equally good method can be employed, this consists of twisting the two whres gently together and applying a match or a candle flame to the end.



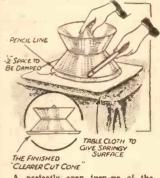
The two wires will be seen to run back, and when a "ball" appears the flame should be taken away—the wires

name should be taken away—the wires are then welded together. The weld should be covered with a little tissue paper and finally finished with a spot of "Durofix."

A "CLEAR-CUT CONE" REFINEMENT

FOR experimenters who have made

FOR experimenters who have made this splendid cone, here is a refine-ment which brings it right up to date and maintains the free edge in its original shape. Draw a pencil line round cone half inch from edge, and carefully damp up to pencil line, then : Holding the cone face down (as sketch) on tablecloth (covered with newspaper, of course), press gently at apex and, with the bone handle of a tooth brush, steadily press all round on pencil line, turning cone round and



perfectly even turn-up of the cone edge is a simple matter, if the above method is used.

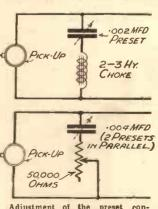
round to ensure a continuous pressure all round.

As the edge begins to curl upwards, press harder with handle of brush, and an excellent turn-up is obtained.

IMPROVING HIGH-NOTE RESPONSE

IT is not generally known that by reducing the damping on some pick-ups i.e. "loosening" armature movement, the scratch frequency is raised considerably, with the effect that a higher cut-off frequency scratch filter than is used ordinarily may be used, with the result that high-note response is improved.

used, with the result that high-note response is improved. The adjustment, which consists of freeing the armature movement, should be carried out until when used with circuits shown below the best results are obtained. In most balanced armature pick-ups



Adjustment of the preset con-densers and the variable resistance in the lower diagram enables vary-ing shades of tone to be obtained.

the end of the armature will be found embedded in a rubber block. The block should be removed and the cut made by the armature enlarged until armature may be moved with the fingers within, say, a few thousands of an inch from each pole face.

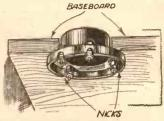
It is not recommended that the Inexperienced attempt this, as a pick-up may be easily spoil by inexperi-enced fingers. By adjusting preset condensers and with the preset condensers and

variable resistance shown in drawings various shades of tone and scratch may be obtained to suit the listener.

CHASSIS-MOUNTING VALVE HOLDERS

HERE is a dodge for using existing valve holders on a chassis baseboard

Take out terminals and pins and



Reversal of the terminals on a valveholder allows it to be mounted on a chassis baseboard.

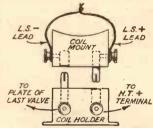
put them through the reverse way, so that connections are made underneath. A nick cut opposite each terminal will allow the wire to lie flat. If the hole in baseboard is cut to let the top of the valve holder make a tight fit, the valve holder cannot be seen when the valve is inserted and makes a neat job

If a metal chassis is employed the tops of the terminals must be insu-lated from underside of chassis.

PLUG-IN LEADS

THE sketch shows an easy and con-venient method of using a spare coll-holder and coil mount in place of the loudspeaker terminals.

It also prevents the mistake of revers-ing the connecting leads, and simplifies



Reversal of loudspeaker and other leads is impossible with this connection.

the removal of the loudspeaker when plugging in the 'phones for short

OLD PANELS RE-USED

EBONITE panels are often dis-carded owing to having been drilled at various times. A piece of wax paper as sold as parchment for the making of lamp-shades is ent to the panel size and placed in position; the holes to be used are marked through to the paper and cut out as shown here.



IEN LISTENERS SLEEP

HOW THE B.B.C.

W E left London in a high-powered car late one night recently and speeded along the Great North Road in the direction of Potters Bar.

Our headlights lit up the B.B.C. notice: BRITISH BROADCASTING CORPORA-TION—London twin-wave high-power transmission station. The car swung round the corner and down the long tarmac drive, leading to the main Brookmans Park building.

It was dark and the strange lights of the building made the station eerie. The bright metal work of the transmitter panels is close to the lofty glass windows, and parts of the technical gear of the station could be seen from the outside, lit up by the powerful flood lighting of the main transmitter hall. Coloured indicator lights glowing on some of the panels struck a bright relief.

Feeling of Immense Power.

The wires running to the little white feeder huts, one each side of the station, disappeared into the darkness. The top of each of the four masts was crowned with a red light; a warning to aircraft.

Except for the occasional murmur of a car passing along the main road some distance back, all was still. It seemed to me that there was an uncanny feeling of immense power, and a terrific realisation of the fact that we were standing under the shadow of aerial systems vibrating electrically in tune with thousands of listening sets in this part of the country.

Silhouetted against the bright light in the main listening room above the entrance hall, were the figures of two control engineers. They were, as I found out later, in the "key" room of the whole station. In my first impression of Brookmans Park at night, they were the only signs of movement. Everything else was uncannily still.

A Tour of Inspection.

We went inside and passed through the glass swing doors straight into the transmitter hall. Two men, one in shirt-sleeves, were seated at the little grey metal desks.

The purpose of our visit was explained to the man in charge, and during the quarter of an hour before the day's programme was due to end, my B.B.C. guide took me on a brief visit around the more interesting parts of the transmitter. After the programme was over, Brookmans Park was due to give a special test. in connection with apparatus adjustment, and I had come as a non-technical visitor to see how this out-of-programme-hours test broadcast would be given.

Down in the Diesel engine-room at the end of the station building, two of the huge engines were running. Although these engines are twice the height of a man, they run so quietly that it is hardly necessary to raise one's voice in order to be heard; and this in spite of the fact that three of these engines provide the whole power for the station.

The battery room was dark. The banks of hundreds of big 2-volt cells were being

The London transmitting station is

visited late at night for a special purpose by our Correspondent, and his account of this exciting trip puts quite a different complexion on B.B.C. engineers' work.

"They have a capacity of about 2,000 ampere hours," said the B.B.C. man coolly, as though he were discussing a midget L.T. battery.

Then on we went through the motorgenerator room, past the 15 humming machines, providing high-tension, lowtension and grid bias for the whole station.

Keeping Wavelengths Constant.

"All the valves, with the exception of one, take their 'juice' from these machines," explained my guide. "That one exception is the master oscillator valve which controls the wavelength, and the slightest variation would upset everybody's reception.

"Separate accumulators feed the master oscillator valve in the Regional and National transmitters."

Coloured lights in the motor-generator

room and on the main switchboard in the transmitter hall glared at us as we passed through. A fault in any one of the circuits would have been shown immediately by the flashing or extinguishing of one of the coloured globes.

Small rooms just off the main hall, one on each side, could be seen as I stood at the power switchboard. There were engineers at the controls of tall grey panels, very like those I have seen in the controlroom at Broadcasting House. The engineer explained that these panels were the amplifiers on the telephone lines which connect the station with the London studios. A loudspeaker in some other part'of the building could just be heard above the buzzing of the chokes and the rushing of the cooling water in the transmitter.


".... now closing down. Goodnight, everybody. Good-night !"

Closing Down.

The engineers rose from their main control desks and started on the laborious circuit of switching. There was to be an interval before the special tests and big transmitters cannot be run just for fun. It took about five minutes to switch off. Timed relays came into action, and after their long experience the engineers went from switch to switch and operated each control just at the right moment.

We went along to the main listening room on the first floor, overlooking the entrance the little room in which I had seen the control engineers at work when we arrived earlier in the evening.

(Continued on next page.)




A continnal check on ether conditions is maintained by the B.B.C. at its magnificently-equipped listening post at Tatsfield. Among the stations on which Tatsfield keeps a careful watch are those of the B.B.C. itself.

WORKS

AT

NIGHT



A SIMPLE TESTER

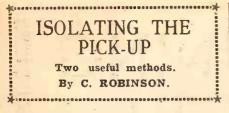
For fixing in 'phone leads.

Suggested by a "P.W." reader.

The Editor, POPULAR WIRELESS. Dear Sir,—Having seen your "earphone testing gadget" in an issue of POPULAR WIRELESS, I think that I can "go one better." The enclosed illustra-tion will, no doubt, be quite clear to you. It consists of a small box, 1 in. by 3 in., which contains a small 3d. battery ; the box has a socket fitted in one end and a plug in the other—wander plugs suit very well; likewise the headphone leads. When not in use, the headphones can be used in the ordinary way by connecting up the plug and socket in the leads. The entire outfit costs but a few pence, and is simple to make.

Faithfully yours, ALBERT WOOLFORD.

A2555

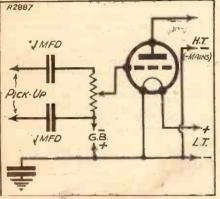


LTHOUGH precautions are always taken to prevent the user of a re-

cciver which obtains its H.T. or L.T. from D.C. mains receiving a shock through touching any part directly connected to the mains, it is often noted that an oversight has occurred in connection with the pick-up arrangements.

With some pick-ups the terminals are not insulated, and as one is almost invariably connected to the negative main a bad shock may be felt if the terminal is touched,

AS A SAFEGUARD



A large condenser is joined in each of the pick-up leads.

WHEN LISTENERS SLEEP (Continued from previous page.)

In one corner is an energised type movingcoil speaker with a suspended baffle in front of it, not touching the edge of the cone. On the control table in the centre of the room (otherwise bare and unfurnished) are three switches on a sloping panel. One changes over from National to Regional.

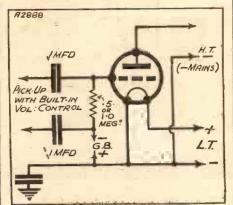
In one position the other switches connect the moving-coil speaker with the grey amplifier racks downstairs. The engineer can thus hear what is being sent to Brookmans Park along the telephone lines to London.

Brookmans Park Studio.

When he moves the switch in the other direction he connects the loudspeaker with receivers in another part of the building, one tuned permanently to National and the other to Regional. These are switched on all the time the transmitter is working.

At the touch of the keys, the engineer can listen to the National or Regional programme, either as it comes into Brookmans Park or as it is actually received, after broadcasting. A striking fact is that although the "quality" sets are within a hundred yards of the aerials, there is no interfering.

We went along to the emergency studio, also on the upper floor at Brookmans Park, WHEN IT IS "BUILT-IN"



The method for a self-contained pick-up control.

particularly if the positive main happens to be the one which is carthed.

As a safeguard a large fixed condenser should be inserted in series with each pick-up lead before this is connected to the volumecontrol potentiometer.

If the volume control is built in the pick-up the condensers should be inserted in the leads. but it will be necessary to connect a '5 or 1-megohm grid leak across the pick-up leads on the receiver side of the Examination condensers. of the two diagrams shown will make the need of the condensers and their connection clear.

14" METAL STRIP FORMING CONNECTION

A handy unit that should prove extremely useful when tracking down faults in a radio receiver. It is fully described by Mr. Woolford in the accompanying letter.

and from which the test broadcasts were to be given. This studio is heavily carpeted, and although at first I thought there was no sound insulation, tapping the panelled walls showed that they were heavily padded at the back.

At one side of this room is the old 2 L O transmitter, the first ever used by the B.B.C., and originally worked in 1922 at Marconi House.

A Midnight Broadcast.

On the other side is a gramophone modified to take one of the B.B.C.-style needle armature pick-ups, and a small table carrying a little receiver, 'phones for tone checking and a volume control. A carbon microphone is suspended above.

When the late-night tests were ready to be given, the long process of switching was started again. Within ten minutes the station was " on the air."

I watched this intricate operation from the little balcony which runs from the emergency studio over the transmitter hall, and I looked down on the gleaming busbars which connect up the separate stages of the two transmitters.

During the tests, the exact nature of which I am not able to disclose, the engineer spoke quite softly and close up to the microphone in the emergency studio. Periodically he turned the knob of the "fader," switching off his microphone, and played through two or three gramophone records.

Adjustments were made on the panels in the main hall downstairs and in an anteroom an official was all the time in 'phone communication with the B.B.C. listening post at Tatsfield. Readings on the Brussels wavemeter, wired up to the B-stage panel on one of the transmitters, were compared with those made at Tatsfield, and the tests went on until an early hour in the morning.

Just as it was getting dawn we clambered back into the car and headed for London, I still feeling thrilled with the night's events, and my acquaintance feeling that he had done a hard job of work !

FAR AND NEAR Items of interest concerning broadcasters at home, on the continent and "down-under."

WELLINGTON, N.Z .- The number of New Zealand's licences will reach one hundred thousand before the end of 1933.

DAVENTRY (Empire Station).---Apart from the regular short-wave broadcasts on directional aerials, Daventry has been sending out daily omnidirectional transmissions from GSF and GSG.


DENMARK .-- Although many power-prunings have taken place as a result of the recent Wavelength Conference at Lucerne, Denmark is to be allowed to increase Kalundborg's power to 60 kw.

622

FAULT-FINDING MADE EASY

Southall, Middlesex.

simple to make.



SELF-TUNING CIRCUITS A NEW DEVELOPMENT. Described by J. C. JEVONS.

station from blasting; whilst, looking a little further ahead, we have the so-called "silent" tuner, which is designed to cut out atmospherics and other unpleasant "noises" when one is changing over from one station to another.

The Perfect "Radio Robot."

Altogether the ideal of single-knob control is getting more and more difficult to

live up to, particularly as ether congestion increases, and we look to get the last ounce of efficiency out of the set.

What the final solution will be remains to be seen, but meantime it is interesting to take note of any fresh developments that make their appearance. We have already s e en automatic switch and push-button tuning at Radiolympia, and now another advance has been made, which although somewhat limited at present undoubtedly has remarkable possibilities.

It amounts, in short, to designing a highfrequency circuit so that it naturally and automatically tunes itself to any applied frequency without requiring any kind of manual control whatever. At first sight this seems to provide the perfect "Radio Robot" and looks almost too good to be true. As already stated, the new circuit has not yet been fully developed, but within limits it is a true "self-tuner," and one can only wonder how far the principle can be pushed.

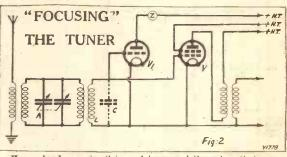
The action depends upon what is called the Miller effect. As everybody knows, there is a definite capacity across the electrodes of a valve which in the days before Neutrodyning and the screen-grid used to give a lot of trouble by causing self-oscillation.

Miller's Discovery.

Some years ago an American physicist named Miller discovered that this capacity effect was not the same when the valve was lit as when it was cold. At first sight this is rather surprising, since the capacity would seem to be due to the size of the electrodes and their relative spacing, both of which remain the same whether the valve is working or not.

But Miller found it to be otherwise: Not only does the apparent capacity between the electrodes change, but its value depends upon the kind of circuit used in the output circuit of the valve. In short, the effective grid-filament capacity varies with the effective impedance of the output circuit.

There is one very simple illustration of



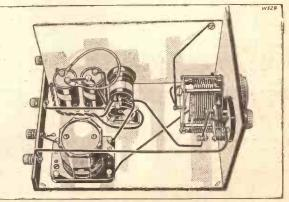
How a band-pass circuit is used to prevent the automatic tuner from wandering.

this. For instance, in a resistance-coupled amplifier there is very little tendency to self-oscillation, but with a choke or tunedanode coupling (i.e. when resistance is replaced by inductance in the plate circuit) conditions become very different.

In fact, an ordinary valve becomes at once very prone to oscillate owing to the increase in the effective capacity across the valve electrodes, and therefore in the backcoupling between the input and output circuits.

(Continued on page 634.)

PRESENT-DAY PRACTICE



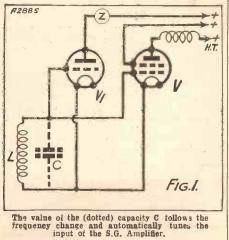
Despite the popularity of ganging there are still a great many separately-tuned S.G. Input circuits, like this one. They would be quite outclassed if automatic tuning on the lines suggested ever becomes popular.

A^S one turns the dial of a modern longrange set, and hears station follow station in quick succession, there

seems to be little call for any further improvement in tuning control. For instance, the "automatic" tuner which brings in a selected station by touching a switch or pushing a button strikes one as a superfluous refinement.

But in point of fact, tuning control is a very "live" issue just now, and is responsible for some of the most difficult problems the modern set-designer has to face. A single-knob control covering several tuned

THE "MILLER" EFFECT

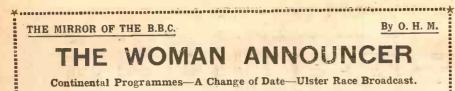


circuits almost always involves some loss either in selectivity or quality, or in both.

Taste for Simplified Control.

When the H.F. side of a set first began to pull its weight (i.e. with the appearance of the Neutrodyne and afterwards with the screened-grid valve) everyone was satisfied to use two, or even three separate tuning dials. However, this didn't last long. "Ganging" became all the fashion, and once having acquired the taste for simplified control, the listener demanded it every time, even when the added complication of band-pass coupling came along. And the same applies to ganging the local oscillator of the superhet circuit.

Other complications have also to be taken into account, such as volume control, and local-distance switches to prevent the local



A B.B.C. Innovation.

624

BEHIND the statement that the B.B.C. has appointed a woman announcer lies a tale of a terrific struggle which has hung in the balance for six years.

I understand that Sir Charles Carpendale was prepared to produce an eligible candidate for a woman announcer as far back as 1925. But the forces of masculinity appear to have hung things up. Anyway, it was not until July 24th, 1933, that the B.B.C. decided to employ a woman announcer in the person of Mrs. Borrett, who, incidentally, is the wife of a naval officer. Good luck to Mrs. Borrett!

Who Rules the Waves?

The B.B.C. has survived the attack on the Post Office estimates, but I am not at all sure that Broadcasting House is well advised in allowing itself to be used, as it certainly was in this case, as the instrument of the policy of a vested interest.

Incidentally, it seems a pity that the B.B.C. does not stand on its own ground, inviting rather than retarding transmissions from the Continent and elsewhere. I wonder if Sir John Reith and his

Board realise that in a very few years the average British listener will have access to programmes originating in most parts of the world under whatever system and with whatever motives they may be supplied. I suggest that there is something definitely silly in the B.B.C. trying to work the "King Canute and the waves " with regard to Continental transmissions.

Also, why should the average listener be deprived of programmes that are good by virtue of contrast ?

An American Contribution.

I am glad to hear that Hugh Ross, who directs the Schola Cantorum in New York,

A^N Englishman is supposed to be fond of a song. How he got the reputation I don't know. Nor, if this is true, do I know why village baritones share with mothers-in-law (and Mrs. Grundy, perhaps!) most of the Englishman's derision. All this is by the way. What I meant to say was that the average English listener should find plenty in the pro-grammes these days to please him. Never have I seen such an array of singers of reputations great and small

Never have I seen such an array of singers of reputations great and small as there has been recently. Two or three times a day, on all wavelengths, we've had singers sandwiched between orchestral or pianoforte items. Actually these are bad times for singers—that is, if atmospheric inter-ference is in any way widespread. I've been particularly unfortunate of late, being always in the thick of it. It has led me to wonder whether the singers themselves are conscious of the rivalry of the elements.

of the elements. If they are it is anazing how they keep going. Can't anything be done to harness these crackling monsters? I mean the atmospherics, of course!

Prominent among the singers is the Wireless Male Chorus. What perfect briance and control they show! By the way, I was rather tickled with the way they labelled a group of songs cone few nights ago. I tuned in expecting to hear a number of rousing, rollicking songs, but instead

is to be invited during his visit to Europe next summer to give a special programme of old American music for the B.B.C. There should be much more of this.

Colonel Dawnay.

I wonder if there is anything in the change of plan which brings Colonel Dawnay into the B.B.C. a month earlier than was intended. Anyway, the fact is that

DECORATIVE CONSULTANT TO THE B.B.C. August 19th.



A Leeds architect, Mr. J. C. Procter, who has advised the B.B.C. on Broad-casting House, Leeds, and the new Bristol studios.

until about three weeks ago Colonel Dawnay was to start on October 1st ; now he is to start on September 1st.

More information on this point should develop later.

The Song-Plugging Flasco.

Dance-band leaders and music publishers are uproarious about the new B.B.C.

Popular Wireless, August 5th, 1933.

policy, the ostensible purpose of which is to kill "song-plugging." All that has happened is that the B.B.C. is finding just under £20,000 a year as a subsidy to outside dance bands which are supposed to be under the orders of the B.B.C.

All that will happen, of course, is that the music publishers and possibly the restaurant managements will be saved this amount. No commonsense person could accept the idea that the subsidy as planned would give effective control.

Ulster Grand Prix Motor-cycle Race.

Empire listeners, as well as those to the National and Belfast transmitters, will have an opportunity of hearing part of the running commentaries on the Ulster Grand Prix Motor-Cycle Race, which is to take place on Saturday,

The race, which is over a course of 246 miles, made up of twelve laps of twenty and a half miles each, will start at 2 p.m., and the first part of the commentary will be devoted to a description of the first two laps by Major Vernon Brook, who will be at the Grand Stand, and by Mr. H. W. McMullan, stationed at Muckamore Corner. The last portion of the race and the finish will be described at 4.30 p.m.

The event, which is described as the " world's fastest road race," attracts entries from the most famous.

riders, all of whom are out to be the first to establish a new record lap speed.

Bank Holiday Items.

National Programme.

12.0 Noon .- Organ recital by Tom Jenkins. relayed from the Plaza Cinema, Swansea.

(Continued on page 634.)

THE LISTENER'S NOTEBOOK

Frank comments on recent programmes, and on microphone personalities of the moment.

was treated to a medley of tunes, in-cluding a nursery rhyme, a song which the announcer called something rather umusual, and a concoction in a strange jazz idiom. And they called these "Sea

Jazz Jadon, Jazz Jadon, Shanties' | It didn't matter, really, for the Wireless Male Chorus is always worth listening to.

Incidentally, I'd like to hear them in an hour of the famous Gilbert and Sullivan quartets. I don't know how they would get over the soprano parts, but their "soprano" can soar to great beighte. heights.

heights. Perhaps the pièce de résistance of recent singing was Evensong at the Crystal Palace, when four thousand choristers, drawn from the towns and villages of England, sang some gems from the Anglican Church's nusic-book. Lovers of Church music are by no means a negligible body, and it is good, in this holiday season, to see them so well catered for by the B.B.C.

The performance at the Crystal Palace was a brilliant affair, and Dr.

Nicholson must have been pleased with the way all had been trained to keep an eye on the baton. This was par-ticularly noticeable in the anthems.

The length of the programme, repre-senting four hundred years of Church music, may have frightened a good many listeners. In actual fact, the length wasn't feit, owing to the short-ness of each individual item. These couldn't have bored even the most fastidious, and their variety was as attractive as the arrangement of them. The compilers of the programme are to be congratulated on this feature, as also are the performers.

Never has a play pleased me more than "Across the Moon" did, although it was a revival. Fortunately, I didn't hear it in the first instance, a couple of years ago. The basis of the story was a well-tried theme, and sentimental to boot, but the sentiment was never allowed to descend to that of the penny novelette. This, I thought, was largely due to the magnificent acting of Richard Bird.

There was nothing of the sentimental ass about him. On the contrary, he played with a vigour that commanded instant respect. And Richard Bird was broadcasting for the first time, too !

Hermione Gingold played the oppo-site rôle with equal brillfance. The death scene in the closing stages will long be remembered. Here was great

And the same may be said of the gentlemen who played Julian Simon and Dr. Andrew McGowan. These parts were made the very most of.

It would seem at first blush that there It would seem at first blush that there can be nothing unique in listening to a foreign dance band broadcasting from our own studio. In fact, it seems un-necessary to get a band to come so far for one transmission when it or similar bands can be heard any evening by tuning-in to Radio Paris. But, anyone who -listened to the

But anyone who distened to the orchestra from the Café Colette will agree that this broadcast was quite a

agree that this broadcast was quife a different thing from listening-in to dance music from Radio Paris. This wasn't due so much to the orchestra liself as to its spokesman and (presumably) its conductor. In my opinion, he made the broad-cast, although the orchestra played a type of syncopation that pleased be-cause it was a change from the familiar

(Continued on page 634.)

Popular, Wireless, August 5th, 1933.



If you have been working your receiver from H.T. batteries and now wish to try your hand at mains operation, a good way to start is with an easy-to-construct, inexpensive H.T. unit. Where D.C. is "laid on" such a piece of apparatus as described below is peculiarly well adapted to drive an ex-battery receiver. Designed and described by the "P.W." RESEARCH DEPARTMENT.

THIS is a unit which anyone can build, and, what is more, anyone can build it without fear. We say this last because constructors who hesitate before embarking upon the construction of mains apparatus do right. It is not the kind of task to be undertaken lightly.

After all, a mains unit or set is a direct extension of the power supply, and it would seem to us that at times some designers seem to forget this, or perhaps they consider that every constructor possesses a fair knowledge of electrical engineering !

It is quite possible to design mains apparatus which all who are prepared to bear in mind one thing can build and obtain safe and satisfactory results. And that is that the apparatus must be built and operated in exactly the way directed. Obvious ? You would think so; but

Obvious ? You would think so; but while the majority of constructors might be prepared conscientiously to "follow the book," there are still quite

a few who seem to delight in contributing their own twists and turns. This type should avoid mains gear of any description, for it definitely is not the kind of gear for uninformed experiments.

Safety First !

It was in a successful endeavour to reduce mains sets and units to the safety level of battery gear that the now well-known "P.W." "Safepower" principle was introduced. It is employed in this simple D.C. unit, and accomplishes its purposes without in any way complicating the construction.

Merely by designing the cover of the device so that the connecting socket must be passed through an aperture in it, a state of complete security


is achieved. No one can remove the cover and expose the components and wiring while the unit is connected to the mains. It simply must be disconnected before it is possible to take the cover off !

However tempted the constructor might be to tighten up one of the unit's component terminals, or make any other such adjustment, without switching the set off, it could not be done providing the cover had been put on before joining the unit to the set and mains.

625

If anyone tries to do without the cover or ignores our direction, which we will give here and now, that it must always be in

EASY TO MAKE AND WIRE



This is the practical form of the circuit shown on this page. Note how a piece of tin is joined to the earth (nearest) terminal.

place when the unit is in action, then he has only himself to blame if he should receive a shock or blow a fuse.

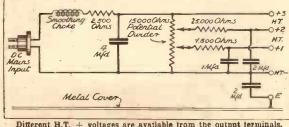
As for the construction of the unit, this is exceptionally straightforward and easy, and is only a matter of screwing the few components on the simple baseboard and wiring them up.

Efficient and Trustworthy Design.

Do we guarantee that the unit will work well? We never in words guarantee any of our designs. It is quite unnecessary to do so. The efficiency and trustworthiness of every "P.W." design are taken for

(Continued on next page.)

SIMPLE CIRCUIT AND FEW COMPONENTS



Different H.T. + voltages are available from the output terminals, and they can be chosen by the positious selected for the crocodile clips making connection to the potential divider.


THE PARTS REQUIRED AND THE MAKES TO CHOOSE

Component	Make used by Designer	Alternative makes of suit- able specification recom- mended by designer	Component	Make used by Designer	Alternative makes of suit- able specification recom- mended by designer
1 Baseboard, 7 [‡] in. x 6 [‡] in. x ³ in. 2 Wooden panels, 6 ¹ ⁄ ₂ in. x			1 25,000-ohm resistance with horizontal holder 1 1,500-ohm resistance, with horizontal holder	Graham Farish "Ohmite" Graham Farish "Ohmite"	Ferranti, Dubilier, 1 watt Dubilier, 1 watt
4 in. x % in. 1 Piece of 18-gauge tinned sheet iron, 8½ in. x 14½ in. 1 Piece of 18-gauge tinned	-		1 2,500-ohm resistance with terminals 1 Potential divider	Graham Farish, power type Igranic 2246/5	Dubilier
sheet iron, 1% in. x % in. (see text) 1 4-mfd. fixed condenser- 1 2-mfd. fixed condenser	T.C.C., type 61 Telsen W.226	Dubilier Lissen, Ferranti, T.C.C.,	1 Smoothing choke 1 Mains connector 2 Crocodile clips	Ferranti B.8 Belling & Lee, type 1042 Bulgin, type C.R.5	Goltone, Bulgin
1 2-mfd. fixed condenser	Dubilier B.B.	Dubilier Igranic, Ferranti, Lissen, T.C.C.	5 Insulated terminals 1 Yard of insulating sleeving. 1 Yard of 18-gauge tinned.	Belling & Lee, type B Goltone Goltone	
1 1-mfd. fixed condenser	Dubilier B.B.	Lissen, T.C.C., Igranic, Ferranti	copper wire Screws, flex, etc.	-	



granted by our multitude of regular readers, and it would be an insult to their lovalty and reveal a lamentable lack of confidence on our own part if we had to guarantee " our sets to do what everyone naturally expects of them, and that is to

AN INEXHAUSTIBLE H.T. SUPPLY



Simplicity is the keynote of this practical unit, which carries the guarantee of the "P.W." Research Department.

perform as well as and possibly rather better than any approximately similar designs.

However, those immediately interested will want to know the technical character of this unit. It is intended for the average three-valver, and, of course, it will serve any normal "two." It will take practi-cally any input. That is to say, it will operate equally well on any voltage D.C. mains from 150 to 230, although its output will obviously vary as with different voltages. Its current output has a maximum of approximately 15 milliamperes.

Concerning Earth Connections...

It cannot be used with A.C. mains, and you must be sure that yours really are D.C. before you build the unit.

The maximum voltage is available at the H.T.+3 terminal, and this is used for the anodes of S.G.'s and power values. The +2 terminal is for S.G. screens and other somewhat lower voltage requirements, while +1, the lowest voltage tap, is the one to serve as detector. 1

Having assembled all the components required, the seven-ply wood baseboard and terminal panel can be cut and screwed together.

Use stiff, insulated wire for the wiring, and tinned copper and "spaghetti" sleeving." That is, except for the leads to the two crocodile clips, which should be of rubbercovered flexible wire.

Soldering is not necessary, but the leads should be tightly secured to their terminals.

The cover comprises a three-sided sheet of fairly stout "tin" with a seven-ply wooden backpiece. In this is cut an aperture through which the connecting socket passes into its plug (which is fixed to the baseboard).

You will find the "tin" quite easy to bend if it is gripped between two pieces of wood whose edges run straight

along the line of bending.

A small piece of tin of 15 in. by § in. in size should be cut, and a hole drilled in one end so that it can be fixed under the earth terminal.

This tin is then bent over the top of the terminal panel, and a hole drilled in this top end so that one of the cover's securing screws passes through it.

By this means the metal cover is connected to earth. When the unit is in use the earth connection on the set is disconnected and joined instead to the earth terminal

of the unit. It is very im-portant that this should be done. You see, if this slight rearrangement of your existing

tionswere not car-ried out, it is an e v.e.n chance that you would short-circuit your mains to earth. If you

connec-

glance at the theoretical diagram which appears on the first page of this article, you will see that the H.T. negative terminal of the unit is directly connected to the D.C. mains input and that there are no chokes or resistances in this path-even if there were you would still have to be careful.

Well, it might so happen that the positive wire of your power supply was earthed. One of the two is bound to be, and it is quite likely to be the positive one.

Now if the set were still left joined to earth when the unit was in use you can appreciate what would happen.

H.T. negative on the unit is connected to the negative mains power lead; it is also joined to the H.T. negative terminal of the set.

and that will almost certainly be joined to the earth terminal.

And so both your power-supply wires would be earthed, and the least that could happen would be a burnt-out fuse.

No, you mustn't leave an earth wire joined to the set unless you are absolutely positive that the negative is earthed. But even so there could still be trouble, so in either case it is advisable to remove the earth lead from the set.

Selecting Tappings.

When joining up the unit, it should be remembered that it must be connected to the mains the right way round.

So if at first you should hear nothing, try reversing the mains socket. That is, just pull it off and put it back the other way round.

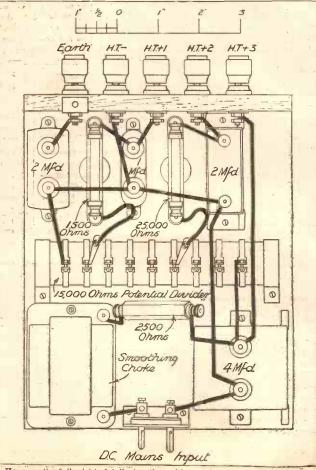
The same effect is achieved by pulling out the plug in the wall or lamp socket and replacing it in a reverse position.

It is impossible in a short space to give detailed potentiometer divider settings for all types of sets and valves.

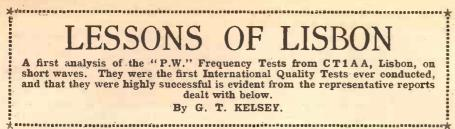
But you won't go far wrong if you leave the crocodile clip for the +2 terminal on the first or second point on the potential divider from the positive end and the +1 terminal's crocodile clip at an approximately midway position.

A final "safety first" reminder. You have to disconnect the mains to remove the cover, so don't negative this positive safeguard by re-inserting the mains plug after you've exposed the "works."

FOR LONG SERVICE AND SATISFACTION



Here are the full wiring details, together with a scale, which will enable you to follow the layout accurately.



THERE can be little doubt, as a result of our analysis of the CTIAA

correspondence, that our frequency tests from Lisbon were a great success. Letters have been received from almost every part of the country; and although there would seem to be room for improvement in many of the sets used for the tests, it is true to say that a lot of valuable information has come to light.

Taking an average based on information taken from every letter received, the general level of signal strength from CTIAA during the period of the broadcast was in the neighbourhood of R 7, which is just a trifle below our own figures.

Identifying the Offender.

The heterodyne interference trouble was experienced generally, although there were very few cases where it was of sufficient consequence completely to spoil our own transmission. Incidentally the interfering station has variously been described as D J A, W 1 X A Z and the Southern Railway's electric system.

We are reasonably convinced that our own interference was definitely due to one of the British short-wave stations. In any case, we should rather hesitate to blame the Southern Railway !

Concerning the broadcast in general, the only part of the programme which seems pretty generally to have been subjected to bad distortion was the piano music immediately following the frequency tests. The discussions by Sir Ronald Jayne and the one by Mr. Kelsey which followed were received, on the whole, at excellent strength, and intelligibility in both cases was little short of one hundred per cent.

One or two readers, however, appear to have had some fun during the broadcast of the "P.W." record, and Mr. Kelsey has been accredited with possessing a voice that is woolly and "snoozey."

How the Frequencies Were Received.

We can nail down the woolliness to a possible receiver fault, but the term "snoozey" has definitely left us guessing ! If the "sn" is a misprint for a "b" we can only assume that the evasive echo effect on short waves has made a reappearance, for otherwise our esteemed correspondent is quite wrong ! All the same, his letter, like all the others received, is greatly appreciated, and perhaps one of these days he will let us into his secret concerning "snoozey."

Meanwhile, a word or two about, the frequency tests themselves. The information that has been collected is most valuable. Moreover, it does definitely support our contention that, given reasonable conditions, quality reception on short waves is possible.

Again, taking the average, all the frequency notes transmitted, with the possible exception of the 5,905-cycle one, were received at fairly consistent strength. The falling off which, quite frankly, we had expected at the lower end of the frequency spectrum was not nearly so marked as we had anticipated; indeed, only two readers failed to hear the 33-cycle note.

Blaming the Receiver.

Of the rest, strength seems to have varied between approximately R 6 and R 8 at this particular frequency, and from 61 cycles to [2,592 cycles the general level was R 8. The most marked discrepancies occurred in the reception of the highest note of the lot, and reports vary from nothing to R 9! But the mere fact that approximately 20 per cent of the reports give the strength as R 6 proves beyond a doubt that frequencies of this order can be received on short waves, and that, after all, was the whole purpose of the tests.

As for those readers who were unable to hear anything at all of the 5,905-cycle

IN THE STUDIO



Some of the important speeches and announcements were made into this microphone, which is in the main studio of the CT1A A station.

note, there is only one conclusion to be arrived at, and that is that their sets are at fault. The general conclusion includes, of course, loudspeakers, although frankly there are few modern speakers that have a cut-off appreciably below 6,000 cycles, and surely none that cut off absolutely dead.

In the curve depicting our own results the line rises from R 6-7 at 33 cycles to R 8 at 61 cycles. and from there it remains reasonably constant up to 2,592 cycles. At 5,005 cycles it is definitely down, but the peak strength is still in the neighbourhood of R 6. As a matter of interest, the readings were taken without A.T.B., and with it there is little doubt that the curve would have been substantially flat. The general standard of reports received in consequence of the broadcast is very high, and the task of selecting the best report has been particularly difficult. It will be remembered that the original "P.W." record which was broadcast from Lisbon was offered to the reader sending in what in our opinion was the best report.

Choosing the Winning Report.

After careful consideration we managed to get the number of "possibles" down to twelve, from which the final selection was made. But there was very little margin of difference between them, and the winner, who is Mr. F. W. Holden, of 29, West Park Road, Smethwick, near Birmingham, can attribute his success mainly to his presentation of facts. We offer our congratulations to Mr. Holden, but we desire also to give special mention to Mr. S. Lee (Belfast), Mr. B. Benham (Northampton), Mr. V. Sparkes (London, S.W.18), Mr. N. K. Batchelor (Coventry), Mr. C. W. Warner (South Woodford), Mr. G. W. Herod (Nottingham), Mr. R. T. Reed (London, W.C.1), Mr. G. A. H. Eckles (Hull), Mr. F. A. Stewart (London, S.W.11), Mr. E. V. Glanville (Dublin), and Messrs. N. J. A. and G. A. Deaton (Wanstead), all of whom ran him very close.

Two Representative Letters.

We should like to be able to publish extracts from many of the letters received, but for considerations of space such a course is impossible. The general tendency is reflected in two letters that we managed to single out from the rest.

Mr. G. Anthony James, of Cardiff, says, for instance, that "the quality during the transmission was quite up to the presentday standards, and I think it equalled that of many of the medium-wave transmitters of the present day." In another letter Mr. L. Klek thanks us for the tests, if only because they show up the B.B.C.'s landlines to the North ! Apparently we achieved rather more than we had even dared to hope.

The main thing that concerns us is that the tests were successful; and by the common consent of all those who have written in it has been established beyond all doubt that quality reception on short waves is possible. And now we look to the future.

NEWS FROM ABROAD Recent items of imformation concerning foreigners new and old.

of the new Belgian station that has been working on 294 metres.

MONTE CENERI.—This new Swiss station has been making itself unpopular in Denmark owing to its having chosen a wavelength too close to that of Kalundborg.

BUDAPEST.—This station has received special permission to test on 120 kw. during 1934.

ALEXANDRIA.—The Palestine authorities have planned for a relay station at Alexandria to duplicate the Cairo programmes.

EUROPE.—During the next two years no less then fifty-six new broadcasting stations are projected in Europe alone.



THE SATOR POTENTI-**OMETERS**

I have often wondered why it is that the practice of providing potentiometers and other such devices with scales appears to have gone out of fashion. It is true that we are not dependent upon the exact

setting of, for example, a volume control for the reception of a station; nevertheless, I find it rather irritating if I cannot easily return to a predetermined position.

Desition. Let me explain what I mean. One may make a habit of listening fairly regularly to three or four stations—say, the two locals, Radio Paris and Daventry National.

Now these stations will doubtless come over with widely different strengths, and therefore each will require its own individual volume-control adjustment.


require its own individual volume-control adjustment. But supposing one wants to leave the set tuned in all ready for one of these stations, how can it be done if there are no scale indications on the volume control at least roughly to guide one? Merely by pure guesswork : an irksome restriction on anyone who likes their

volume adjusted

to a nicety. We don't want "calibration" closeness of scale marking; the 0 to 10 marking on the Sator potentiometer is perfectly ade-quate. And it is because this particular poten-tiometer, which is made by Orion

Two types of Sator Potentiometer in gang formation.

<text><text><text><text><text><text><text><text> components.



Sator resistances of various values.

NEW BENJAMIN CHOKE

I have just finished writing a reply to an article by Mr. Baxter which is to appear in "P.W." shortly. Mr. Baxter has come to the conclusion that "Class B" is a washout; and although his experience and his arguments both quality him as a critic whose views demand attention, I am convinced that in this case he is wrong. And I believe I have been able to prove it. prove it

But it is easy to be misled by "Class B" perform-ances. As I have often said, the system necessitates a pretty strict adherence to certain very hard-and-

a pretty strict adherence to certain very hard-and-fast rules. Most of these concern the input and output match-ing of the "Class B " valve, and it is because the different makes of valves need different treatment in this respect that it is so casy to go wrong. Even so, I maintain that "Class B" at its worst is hardly likely to give as bad distortion as is occasioned in almost every other battery set by an overloading consequent upon an attempt to achieve a loudness out of all pro-portion to a defined limit of

distortlonless output power. With close

matching a real-ly impressive response can be obtained. Matching by ear is hardly satisfac-tory, though, so one must have something of a guide.

Benjamin provide an extable with their



The Benjamin "Class B " Choke.

................ ROUND THE RECORDS K...............

'HE gramophone companies are nothing if not topical, and while the rather acrimonious wrangling has been going on in the cricket world about leg-theory, Columbia have got hold of Larwood and Frank Foster (who is supposed to have originated leg bowling in Australia some twenty or more years ago), and have made an interesting ten-inch record.

Some challenging statements are made by the two men, and the record is an interesting adjunct to the Larwood book, " Body-Line," recently published. Col. DB1140.

Another interesting innovation, though not of the same type, is the transference of Duke Ellington, about whom the highbrow dance fans rave so enthusiastically, to Columbia. Whether this change is permanent or not I do not know, but the two latest Ellington discs have appeared in the Columbia lists.

These are. "I've Got the World On a String" and "Down a Carolina Lane," with a second disc containing "Sophis-ticated Lady" and "Merry-Go-Round." They are to be heard on CB625 and CB591. For those who are in doubt about the constitution of the famous Harlem band, it may be or interest to know that it consists

Popular Wireless, August 5th, 1933.


"Class B" output choke, in which all the different valves are included. This Benjamin choke is itself a first-class vehicle

for precision matching in that it provides for at least seven well-graduated ratios.

Further, it possesses a high inductance, and its resistance is below 400 ohms. It is by using such components intelligently that "Class B" amplification can be made to give the kind of results that are claimed for it by its advocates.

PREH VALVE HOLDERS

It is mainly in connection with the practica[#] application of the "Class B" principle that we produnter the new seven-pin valve holder. And remembering how seldom one met even a four-pin type in its earlier days of sufficient precision assembly to ensure good contact for each of the valve legs, one



The Preh Seven-Pin Valve holder.

is inevitably suspicious about each new example of

is inevitably suspicious about each new example of these "seven-pinners." But the spacing of valve pins is much more precise. now; indeed, I think it is true to say that all the well-known valves are perfect in this respect. And I find a complementary precision in the British-made Preh seven-pin valve holder, which is a yrell-made component. It takes a. "Class B." or "D.-D. Triode." valve smoothly and with good con-tact for each pin. This is ensured by the provision of split sockets. The retail price is 1s, each, and Preh Manufac-

The retail price is 1s. each, and Preh Manufac-turing inform me that they also supply four, five-

turing inform me that they also supply four, nve-and six-pin types. They state: "The soldering tags provided (on their valve holders) are part of the sockets them-selves, and consequently no electrical losses can take place at this point." This is true; but may I remind them that it is our experience that tens of thousands of home con-structors avoid soldering, and that they would be welt advised to cater for this class with terminal models ?

of three trombones, three trumpets, four double bass and clarinets, piano, drums, double bass and banjo. At the time of writing the band is still in this country, and we may hear it again over the radio. No doubt a great treat for many, but I often wonder how many.

We are getting our fill of "Stormy Weather," as I thought we should, and all sorts of people are recording it. I prefer, so far, the interpretation of the Savoy Hotel Orpheans (Col.), but since then we have to number among the vocal efforts those of Gracie Fields (H.M.V.), Terence O'Brien (Broadcast), and many others.

A Good Piano Number.

I do not like Gracie in this number at all; it does not suit her, and she does not suit it. O'Brien sings well from the vocal point of view, but his style is too classical for the number.

Morton Downey, however, who has recorded the same number for Broadcast, sings with much more success as regards the style of the piece. His voice is excellent in its light and shade. The other side, "In the Valley of the Moon," is quite different, and also is very pleasing indeed.

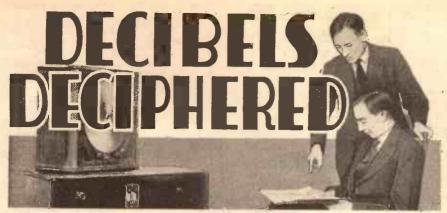
Peggy Cochrane deserves a pat on the back for her piano record of "Moon Song" and "Dancing Butterfly." Both are excellently recorded on Broadcast 3329.

K. D. R.



628

Popular Wireless, August 5th, 1933.



By JEREMY GREY.

On seeing the term "decibel" used, many constructors are inclined to turn over immediately and look for something, as they say, more in their own line. But decibels are by no means so high-brow as you may think, and you will find their mysteries clearly revealed in this lucid explanation of the ways in which they are used.

N these days when broadcasting conditions are more stringent than ever

before, and when new technical developments, each claiming to add its quota of improvements to the efficiency of reception are introduced with startling rapidity, radio tends to become more and more amenable to quantitative treatment. It is not sufficient to say that such-andsuch a device is better than this or that it is necessary to know how much better it is.

Thus the new high-frequency pentodes definitely give higher stage gains than any ordinary screened-grid valve; but we want to know to what extent the additional amplification will mean greater volume from our speaker, in order to assess the worth of this latest form of high-frequency amplification.

Applying Manufacturers' Data.

Quiescent push-pull and more recently "Class B" valves give the battery-set owner outputs comparable with those which have long been the exclusive privilege of the all-mains listener—and so comparisons between different amounts of power are beginning to assume greater importance.

It is not easy for the amateur to make the somewhat delicate electrical measurements necessary for accurate quantitative work. That requires the use of a large amount of expensive apparatus usually only available in the laboratory. But it is the usual practice of the makers of good-class components to publish test figures which give all the information needed by the discriminating user, provided he is able to compare this information on a proper and practical basis.

Power and Volume.

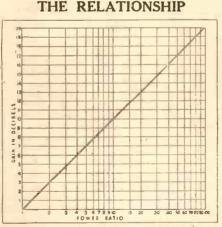
It is here that the first difficulty is encountered, because simple comparison of test results does not usually show the true relative value of two quantities. A further step is necessary to translate the readings in terms of performance. To explain what is meant by this statement we will give two simple examples. Do you realise that if you doubled the power output of your set you would most decidedly not double the volume of sound, that, in fact, the improvement in loudness would be only just recognisable ? Again, do you know that in order to double the volume you would have to increase the power output to four times its original value ?

You will naturally wonder how on earth the ordinary listener can make any true comparison between the ultimate performance of two pieces of apparatus if the results of carefully conducted tests appear so confusing. As a matter of fact, it is quite a simple matter once the idea of the modern system of comparison, known as the "decibel" system has been grasped.

Nature's Protective Device.

I want to explain decibels as far as posible without mathematics, but in order to do so I am going to ask you to accept without explanation one or two statements which, I give you my solemn word of honour, are proven mathematical truths, acceptable to all scientists and engineers.

Now let us see exactly what information we have to go upon. First I have stated,



This graph shows the gain in decibels for increases in power. The vertical lines are unequally spaced because the relation of power to decibels is logarithmic.

and the statement has been proved conclusively by experiment, that doubling the output of an amplifier does not double the volume of sound; in other words, the increase of volume is not directly proportional with the increase of power.

It is interesting to know why this is so. The reason lies entirely in the structure of our ears.

If the ear maintained the same degree of sensitivity for all sounds, of whatsoever intensity, the effect of really loud noises, such as thunder, or big artificial noises like that of modern city traffic, gunfire and the like, would probably wreck the delicate mechanism of the ear, and might even prove fatal.

But by a wise provision of Nature, the response of the human ear falls off as the intensity of sound increases, so that a sound having an intensity, say, 1,000 times greater than normal speech, is heard as only 32 times the apparent volume.

Perpetuating an Inventor's Name.

As we have agreed that the audible volume of sound does not vary in direct proportion with the amount of power expended, we must now try to discover in what way increase of power and gain in volume *are* related. This has been done for us by scientists who have performed countless experiments, the results of which have been analysed mathematically.

The investigators tell us that the gain in audible volume is proportional to the "logarithm" of the power ratio. Big words, these, but they all boil down to this, that the acoustic or sound gain compares with the increase in power according to the following table: Power increased from Relative sound gain

1 to 10	1.0
1 to 100	2.0
1 to 1,000	3.0
1 to 10,000	4.0

These relative sound gains, in the second column, are termed "bels," in honour of Graham Bell, a scientist whose name is linked fcr all time with the development of the telephone. But because in radio engineering we seldom have to deal with power ratios as high as 100 to 1, the bel has been subdivided into ten portions, called "decibels."

Sensitivity of the Ear.

Thus, increasing the power output of an amplifier ten times will give an audible gain of 10 decibels, or increasing the power 100 times will give a gain of 20 decibels.

In Fig. 1 is reproduced a graph from which any power ratio can be translated into terms of audio gain in decibels.

We have so far seen that the decibel can be used to express a gain or loss in any apparatus, on what may be termed an audio basis. It now remains to show how decibels can be translated in terms of actual performance.

This is quite a simple matter. The facts are that it requires a gain of approximately 3 decibels to make any appreciable increase in the loudness. This is for the ordinary unpractised ear, of course. Trained observers, such as telephone experts, can often detect differences of two or even one decibel, but for the average listener it can be taken that a gain of about three decibels is the smallest which can be detected.

Making Twice the Noise.

If you refer to the graph in Fig. 1 again, you will see that three decibels corresponds to a power ratio of two—i.e. to double the power—which means that if you double the output of your receiver the increase of sound will be only just noticeable.

Next, you must accept my statement that a gain of six decibels corresponds to about double volume—and six dccibels as you will find from Fig. 1 means quadrupled power. This figure is, of course, somewbat approximate.

(Continued on page 633.)



THE Neon lamp is sold in various forms, the most useful for our purpose being known as the "lighting" type, nor-

Allow has the highling type, how mally used for night lights, corridor and staircase lights, and other instances where a dim light is needed. The price of this type is small and it is available for voltages of 200 and over. (It will not light at all under about 135 volts, and so cannot be used on 100-volt mains.)

In this type there are two electrodes, one a disc about $\frac{3}{4}$ in. in diameter, and the other a beehive-like spiral of wire.

other a beehive-like spiral of wire. Other forms are the "miniature" and "letter" types—the former a very small lamp used for pilot lights and circuit indicators, and the latter containing stamped letters and figures, used for making up signs for shops, front doors, and similar display purposes.

The Series Resistance.

The lamp is mounted on a standard bayonet cap, which normally contains a high series resistance, for current-limiting purposes. The lamp can be supplied without this resistance to order, but if it be connected directly across the mains in that condition, a surge of current takes place which usually cracks the electrode support and may do further external damage.

On the whole, then, the standard type is safest, but more accurate results can be obtained without the resistance for measurement purposes.

If the testing is always to be carried out in the workshop, the lamp can be a fixture, mounted in a backplate holder screwed to the wall above the bench.

It is better, however, to make a little stand, consisting of a round recessed wood block and backplate lampholder, which can readily be taken about if necessary.

Fixing the Flex.

A length of twin flex, a lampholder adaptor, and two test prods will also be needed. Note that the flex should be a good quality double-vulcanised rubber insulated lighting flex, not the cheap red and black material sold for battery connections.

Two diametrically opposite holes should be drilled in the side of the block, and the flex threaded through, a knot being tied at the back of each hole to take the strain off the connections.

A length of about twelve inches should project through one side; the two wires should be untwisted, and the test prods attached. The average experimenter very rarely realises the infinite uses which can be found for the Neon type of lamp. Apart from special uses such as television, it can be employed to test the insulation and continuity of a variety of wireless components.—From a "P.W." reader.

The necessary length should be left for lampholder use as convenient, on the other side, and the adaptor fitted to this piece.

The backplate lampholder having been mounted on the top of the block and holes drilled for connection, one of the conductors in the flex inside the recess is cut, the two ends bared, and connected to the lampholder terminals. The outfit is then ready for use.

To test the continuity of a winding in any component, the test prods are applied to the terminals. A low-resistance winding



gives a full glow in the bulb; but a highresistance winding, such as an intervalve transformer secondary will give glow covering a portion of the electrodes only.

Complete disconnection will give no glow at all, but, as explained below, with A.C. mains there might be a small capacity current which would give the nearest suspicion of an indication.

The insulation between different windings of transformers or between windings and earth can be tested by the prods in a

Popular Wireless, August 5th, 1933.

similar manner, and also such items as insulating bushes, valve holders, switch bases, and others can have their insulating qualities queried if necessary.

If it should be found that there is a partial glow shown during such a test, the extent of this should be memorised; and if any grid leaks or resistances of known value are available, the prods can be applied to these, until one is found which gives a glow of similar extent to the article under test.

Discriminating Between Values.

With a little practice, indeed, the experimenter will be able to estimate whether the insulation resistance of anything under test is of the order of 2 megohms or 1 megohm, simply by inspecting the extent of the glow.

The Neon lamp will operate satisfactorily on both direct and alternating current mains. There are, however, several peculiarities in its behaviour on either supply.

On D.C. supply it will be found that the polarity applied to the lamp will affect the extent of the glow, owing to the difference in the area of the two electrodes.

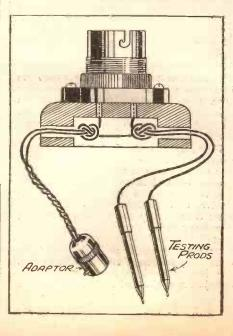
Care should be taken, therefore, to make sure that the same polarity is always used, otherwise results will be confused. With D.C. supply, also, the insulation resistance of fixed condensers can be readily tested as described above.

With alternating current, however, it will be found that a condenser of as small a value as '0001 will pass sufficient current to give a slight glow in the bulb.

Judging Capacity.

Some glow will then always be obtained when testing condensers under these conditions, and if the capacity is large the lamp will probably glow fully. For this reason, when testing any component with an appreciable self-capacity, a slight glow may be observed even if the insulation is good.

Readers who have A.C. supply available will find that, after a little practice, it is possible to judge the capacity of an unknown or unmarked condenser to within practical limits: for example, whether it would serve for a grid condenser or not.



Popular Wireless, August 5th, 1933.



THE 'PARVO' CHOKE ••• TO BE SURE!

Consider the advantages of the Igranic 'Parvo' Choke. First, its slender proportions – 2³/₄ in. x 1 in. x 1³/₄ in. Then its inductance of 40 henries and current carrying capacity of 10 milliamps – making it suitable for use with power grid detection. And its D.C. resistance of 2,500 ohms-enabling it to replace anode resistances in "parallel feed" circuits. And finally its patented bi-metal core. The Igranic 'Parvo' Choke is just one further example of that efficiency and precision

which makes Igranic the regular choice of thousands of radio constructors. **5**/-



Write for fully illustrated Catalogue No. R205 of Igranic Quality Components.

IGRANIC ELECTRIC Co., Ltd., 149 Queen Victoria Street, E.C.4



All Editorial communications should be addressed to the Editor, POPULAR WIRELESS, Tallis House, Tallis Street, London, E.C.4.

All inquiries concerning advertising rates, etc., to be addressed to the Sole Agents, Messrs. John H. Lile, Lid., 4, Ludgate Circus, London, E.C.4. The constructional articles which appear from time to time in this journal are the outcome of research and experimental work carried out with a view to improving the technique of wireless reception. As much of the information given in the columns of this paper concerns the most recent developments in the radio world, some of the arrangements and specialties described may be the subjects of Letters Patent, and the amateur and the trader would be well advised to obtain permission of the patentees to use the patents before doing so.

QUESTIONS AND ANSWERS

WHISTLE STOPPED BY USING LOWER H.T.

"WORRIED" (Watford) .- "I must say it was an cye-opener for power-I could not go back to the two again with any pleasure. Especially regarding quality. It was better on foreigners than I had ever found before, but it only lasted three weeks before a whistle started.

" Messing about to see what was wrong I found I could cut the whistle out by reducing H.T. So I did so, not understanding why, and next day the whistle started again.

So I cut down H.T. a bit more, and stopped it, but it restarted once more, and of course the lower H.T. I put on the less power I had, and quality got poor too.

"To cut a long story short, I am now des-perate. It cannot be the H.T. battery, as that was quite new-120 volts triple capacity. And I do not know where to look for the fault. Please help."

We are very much afraid that it is that H.T. battery, although it was supposed to be a new

Can you borrow a similar one just to try? In all probability you will find that is the trouble. The battery should have lasted very, very much longer than it did and we think that either you had a dud battery, or else you have got a bad short somewhere

where: Are you sure no wrong connection or faulty part has led to a constant drain from the H.T., and that no wire or other metal has been placed across the battery terminals by accident? You may have a bad "leak" in one of the com-ponents. And the best test for that is to borrow a sensitive milliammeter, connect it in the negative H.T. lead, and see if it drops right down to zero reading when the L.T. is switched off. It it does, proving that the set's insulation is O.K., there is every evidence that the fault lies with your present battery, and that it will be safe to use a new battery, which should then have a good long life.

DO YOU KNOW-

*

The Answers to the following Questions ?

There is no "catch" in them : they are There is no "catch" in them: they are just interesting points that erop up in dis-cussions on radio topics. If you like to try to answer them you can compare your own solutions with those that appear on a follow-ing page of this number of "P.W."

- (1) If the milliammeter in the plate circuit of an ordinary low-frequency amplifying stage kicks upwards a little ou loud passages, does the grid bias need increas-ing or decreasing ?
- (2) To what electrode of the valve is the "plate" pin of an S.G. valve holder connected when the valve is inserted ?
- (3) Can a "grid-stopper" resistance be used to advantage in the "driver" stage of a "Class B" set?

USING AN H.F. CHOKE INSTEAD OF A RESISTANCE.

"CHOKEY" (Leicester).—"On your advice I successfully replaced the H.F. choke with a spaghetti resistance, and thus improved results from my detector valve, For the past twelve months it has been perfectly satisfactory.

"I am now making another sct which incorporates an S.G. stage, and wondering whether can do vice-versa, i.e. use an H.F. choke in place of the 600-ohms resistance which is recommended for the screen of the valve.

"The resistance is the only component to be wired in this lead apart from the by-pass condenser, which is connected at the screen end of it, and we (my friend and I) have been wondering whether the H.F. choke would act

all right as the resistance. "We do not want to put it in and try it out because space is rather scarce and there is a bit of screen to be cut away, etc. But if you think the H.F. choke will be just as good as the resistance, we could do this while the construction is still in the early stages. "Would it work ?"

H.F. chokes are not always interchangeable with resistances in this way. But apparently the purpose of the resistance in the case you mention is just to act as an H.F. choke, in which case a proper H.F. choke would be satisfactory in its place, in all probability. In many other cases this would not be satisfactory

because the resistance is arranged to drop the voltage simultaneously, and an H.F. choke in place of it would not have the same effect.

But where, as in your case, a separate H.T. ter-minal allows the correct adjustment to be made it will probably be quite satisfactory to use an H.F. choke instead of a resistance.

AN EASY METHOD OF REDUCING THE LOCAL STATION'S STRENGTH. M. B. J. (Hounslow). —"The set is a sheer

joy for bringing in the foreigners, and the number of these is simply amazing. "I find that I can cope with very wide

variations in volume by means of the variablemu adjustment, but there is one station that beats me-London Regional.

"The other London is not so bad, but at night especially I cannot keep the volume down enough with the Regional.

"Perhaps a bigger bias battery might do the trick but there is not really room for this, so I wondered what you can suggest in the way of a simple strength-reducer, for London only.

"I believe it is usual on some of the factory built sets to use a resistance and switch in the aerial circuit. Can you tell me how many ohms, and the connections for this, if it is a good method ? "My present aerial-to-first-valve circuit is

the following : "Aerial terminal to one coil unit terminal, "Aerial terminal to one which is earthed. another pair of terminals on which is earthed. From this unit there also goes a lead to the grid of the variable-mu valve holder, and to one fixed vane section of the tuning condenser.

Popular Wircless, August 5th, 1933.

"In addition there is the lead to wavechange switch.

"Can you say the position of a new resistance and switch to that arrangement, to reduce the volume when it gets too great at night ?"

night ?" The following alterations and connections should prove adequate for your purpose. First place an ordinary make-and-break (on-off) switch near the set's aerial terminal, and mount near it a fixed resistance—a "spaghetti" will do—of about 100 ohms. Join up as follows: One side of the resistance to one side of the switch. Next, the remaining side of the switch to the set's earth ter-minal. And finally, join the remaining eide of the resistance to the set's aerial terminal. That is all the modification required, and it should result in bringing the strength down to the required level, when the switch is "on." In the off position the new components will be out of circuit, so the set will then operate as before.

CONDENSER BETWEEN FILAMENT AND PLATE IMPROVES RESULTS.

F. Y. (Lincoln).--" Using an H.F. (screened grid), Det. and L.F. set since last February, I have had great satisfaction from it, both in respect of number of stations received and the

HOW IS YOUR SET GOING NOW?

Perhaps your switching doesn't work properly? Or some mysterious noise has appeared and is spoiling your radio reception? Or one of the batteries seems to run down much faster than formerly?

Whatever your radio problem may be, remember that the Technical Queries Department is thoroughly equipped to assist our readers, and offers its unrivalled service. Full details, including scales of charges, can be obtained direct from the Technical Queries Dept. POTULAR WIRELESS, The Fleetway House, Farringdon Street, London, E.C.4.

A postcard will do. On recelpt of this an Application Form will be sent to you post free immediately. This application will place you under no obligation whatever, but, having the form, you will know exactly what information we require to have before us to ache to ache your providers. us in order to solve your problems.

LONDON READERS, PLEASE NOTE : Inquiries should NOT be made by 'phone or in person at Fleetway House or Tallis House.

quality. In fact, it has been more or less the envy of many of my acquaintances who have heard it in action when visiting me.

"The curious part of it all is that being experimentally inclined I happened to be fiddling about with the inside of the set over the week-end when I accidentally made it better than ever !

"Knowing that I could do no damage by 'shorts' with a condenser, I had been joining a 0001 with flex leads in various positions to see if in this way I could get even sharper separation ' of foreigners.

In this I did not make much difference, but suddenly I found I had definitely improved the quality. And I think the volume has gone up as well. "The actual connections (which are working

beautifully, as I write this) were simple enough, and involved no change in the rest of the set's wiring. This is how they are arranged.

"Originally the plate of the detector valve holder was joined, amongst other places, to the top terminal of an H.F. choke, bottom terminal of which was fixed to the L.F. transformer's A terminal. The filament wiring was the usual arrangement, with switch in positive, lead.

"The new connection I made added one terminal of a .0001 condenser to the detector's negative filament terminal. And the other terminal of the .0001 to the top terminal of the H.F. choke, which as explained was already connected to detector's plate, etc. "Why should a -0001 make a good set

sound better ?

(Continued on next page.)

Popular, Wireless, August 5th, 1933.

RADIOTORIAL **QUESTIONS AND ANSWERS**

(Continued from previous . page.)

"I have been so pleased that I passed the tip on to several friends, one of whom says he also gets better results from it. How can such a simple and inexpensive alteration give better reception ?

The old "Radio Toulouse" station is not in action again, but at the time it was burnt down there was already a powerful new Toulouse station standing by, waiting for Government permission to open.

was arready a provernment permission to open. by, waiting for Government permission to open. After the fire strong representations were made to the authorities to allow the new station to step into the breach, but permission for this was not obtained

Since then the new station has been operating, but only with a reduced power of 7.5 kilowatts instead of the 60 kilowatts which its owners hoped to employ. Probably this was the station you succeeded in picking up, as its wavelength is exactly the same as that of the old "Radio Toulouse."

"P.W." PANELS. No. 130. LJUBLJANA.

This Yugo-Slavian station is situated some 760 miles from London, and uses the call "Halo, Radio-Ljubljana."

Its present wavelength is 574.7 metres. Under the Lucerne Conference Plan it will reduce this to 569.3 metres next January, and if it then interferes with certain other services, it will employ a directional aerial and reduce its power after dark.

The present power of Ljubljana is 7 kw., and this will not be increased under the Lucerne scheme.

WHAT IS THE FREQUENCY ?

T. L. (Sunderland) .- "What is the formula for finding the natural frequency of a tuned circuit, when its inductance and capacity are known? (Inductance in henries and capacity in farads.) "

The resonant frequency of an oscillatory circuit LC is found by the formula : 1

where f = number of cycles per second. L = inductance (in henrice), C = capacity (in farade)f == $\begin{array}{l} C = \text{capacity (in farads).} \\ \pi = 3.1416. \end{array}$

The condenser also prevents H.F. getting into the L.F. amplifier. When that happens volume is sometimes reduced, and the quality is always impaired to some extent, so the condenser by-pass has the effect of cleaning up the quality by diverting the offending H.F. currents away from the L.F. side of the set. You do not say if there has been any effect on the reaction "setting," but even if so this is generally out out say to compensate for quite easy to compensate for.

Apparently you were not previously getting the best out of your detector—which easily happens, especially if the H.F. choke is inclined to be "too good," or some small component inefficiency or insufficiency is at work. By joining a 0001 in the position described you have improved the efficiency of the detector, and thus achieved a greater input to the L.F. stages for subsequent low-frequency amplification. The condenser also prevents H.F. getting into the L.F. amplifer.

WAS IT RADIO TOULOUSE ?

E. S. W. (London, W.11).—" I was greatly interested in the old ' Radio Toulouse ' station until the time it was burnt down some months ago, and I still have its tuning position marked on my chart.

"Happening to search closely in this part of the dial last night, I was surprised to pick up a station exactly on the Toulouse reading, and although it was not at all clear, I think it said something about ' Toulouse.'

" Anyway, it was in French, which makes me think that the old station may be working again. Is this the case ? "

DECIBELS DECIPHERED

Part [(Continued from page 629.)

You see, all ears are not exactly alikesome are more sensitive than others; besides which, different loudspeakers vary in electrical and mechanical efficiency at different power inputs--but six decibels to double the volume is a good average figure.

The explanation given above should already be of considerable value. It enables you to realise, for example, what effect upon your equipment can be expected by the inclusion of some new improvement.

Detecting Improvements.

Say, for example, it is claimed that the gain when using some more efficient highfrequency amplifier is 1.8 decibels. You will know at once that the improvement will be only just audible, if at all. On the other hand, if in addition to this 1.8 decibel gain you hot up another stage of your receiver and gain a few more decibels, the cumulative result will probably be readily detected.

In addition to this idea of employing the decibel system to the measurement of gains or losses, this useful notation has been THE ANSWERS TO THE QUESTIONS ON PAGE 632 ARE GIVEN BELOW.

- (1) Normally an upward kick indicates that the negative bias is a little too high.
- (2) The "plate" pin of the S.G. valve (oppo-site the grid) is connected internally to the screening grid.
- The resistance of this circuit should (3) No. be kept low, so it is not advisable to use an extra resistance in it. DID YOU KNOW THEM ALL ?

applied by telephone engineers to the measurement of actual sound intensity. It appears that an average telephone receiver gives nice comfortable reproduction when fed with 6 milliwatts of low-frequency power.

A Standard of Intensity.

This intensity has been taken by telephone engineers as a sort of standard of volume. Long experience enables these experts to recognise the standard intensity whenever they hear it. Their ears are also trained to detect small differences in sound not appreciable to the average ear, and to assess, in terms of decibels, intensities greater or less than the 6-milliwatt standard.

Thus, a sound which the experienced observer judges to be just a little better than the standard telephone strength he may call "plus 1½" or "plus 2" decibels— or, more simply, just "2 decibels." Louder signals, easily better than the standard, will be "3 decibels," and still louder ones 4, 5, 6 or more decibels.

According to this method of describing sound intensities, reasonable loudspeaker strength would be in the neighbourhood of 20 decibels-probably, but then, different people have very different ideas of what is reasonable volume.



e brays loud

Many a wireless set is like that-more Braydio than Radio. Build your set with Graham Farish Components. They ensure perfect tone because they Braydio than Radio. are real instruments, definite in their electrical values, and they are reliable because they are accurately gauged and tested.



Compact and efficient. Accurately gauged bakelite dielectrics bakelite dielectrics and solid brass pig-tail connection to moving vanes. All capacities up to '0005 mfd. in tuning straight line capacity and differential types.





The most popular and efficient type of fixed resistance for all general purposes. "Better than wire - wound." All values 50 ohms to 5 megohms.



Graham Farish Ltd., Masons Hill, Bromley, Kent. Export Office : 11/12, Fenchurch Street, E.C.3.

ECKERSLEY EXPLAINS

(Continued from page 617.)

Rome would mean that their service areas, instead of being, say, 10,000 square miles in extent, would be, at most, 100 square miles in extent. By sharing waves between two equal-powered stations, even if they are 1,000 miles apart, we cut down their service areas by 100 times !

Moreover, the fading signals (which some people pick up and "lump" the fading) would be intolerably and inextricably muddled.

Now, the new plan of wavelengths has defied these facts and has sought to achieve a paper compromise by sharing waves between stations. Nearly all the British Regional waves are shared. True, they are shared by very low-powered stations, not equal-powered stations. But suppose a 1-kw. station shares with Britain's Regionals—I should say that the true service area boundaries of the Regional stations would be $300 \times 0.1 = 30$ m.v./ meter.

Greatly-Restricted Range.

This makes the range of the Regional stations of the order 15 miles. The range of the 1-kw. station would be a few hundreds of yards, I should guess ! What will happen ? Why, the distant foreign station will put up its power tenfold and the Regionals will have to give 100 m.v./meter -occurring at a few miles from the station -to give good service, and we shall have complete chaos.

Moreover, reaching out will be very limited. No one will get the Regionals, if they live more than 15 to 20 miles from them, free from interference.

I should have thought that the great problem of finding enough waves would have been better solved by adopting the 4.5-kc. separation for low-powered and very distant stations.

I suggest that the Regional scheme is about to be ruined. I suggest that wireless has become a farce. The sooner we find new ideas the better.

SELF-TUNING CIRCUITS

(Continued from page 623.)

Now the effective inductance in the plate circuit of a valve automatically increases with the frequency of the signal it is handling. It follows that the Miller effect on the inter-electrode grid-filament capacity will also change. One can, therefore, imagine an inductive output circuit so designed as to increase the grid-filament capacity inside the valve on a long wavelength and to decrease it on a short wavelength.

This occurs in the circuit shown in Fig. 1. The input circuit to the S.G. amplifier V is untuned, but the coil L is shunted by a valve marked V1, the plate of which is connected to the H.T. supply through an induc-tive circuit marked Z. In other words, the coil L is shunted by the grid-filament capacity C (shown in dotted lines) of the control valve V1. Now if the frequency of the signal fed to the coil L is altered, the effective inductance Z in the plate circuit of that valve will also change, and owing to the Miller effect, will in turn vary the effective value of the grid-filament capacity.

In other words, the value of the dottedline capacity C automatically follows any change in the frequency of the applied signal, and in doing so it automatically tunes the input circuit of the S.G. amplifier V to the received signal.

Of course, without some further control the tuning would tend to adapt itself to several stations at once. To prevent this, it is necessary to use a single pre-selector or band-pass circuit coupled to the coil L, as shown in Fig. 2: This, so to speak, focuses the "self-tuner" on a definite portion of the broadcast waveband, but once this has been done all the subsequent circuits automatically tune themselves.

A Practical Application.

One practical application to be found for the self-tuner is in wired wireless systems of the kind in which broadcast programmes are distributed in high-frequency form (as distinct from being rectified before distribu-tion) from a common aerial and "master" H.F. amplifier to various points, say, in a large hotel or residential flat. Subscribers equipped with "self-tuned" sets can then use local H.F. amplification (to make up for losses in the distributing wires) without having to bother with independent tuning control, because the sets will automatically "follow" every change in the tuning of the master set supplying the service.

MIRROR OF THE B.B.C.

(Continued from page 624.)

12.45 .- Concert by Northern Studio Orchestra.

- 1.45.—Gramophone recital of records by the Berlin Philharmonic, London Symphony and Lamoureux, Paris, orchestras.
- 3 p.m.-John Johnson and his orchestra.
- 3.45.—Studio orchestral concert.
- 4.45.-Gramophone recital of "Tunes we all know," presented by Christopher Stone. 6.30.—Trial for the Dunmow Flitch, re-
- laved from the Causeway Meadows, Dunmow, Essex, before Judge Colonel T. Gibbons, D.S.O., Deputy Lieutenant of Essex, and a Jury of six Maids and Bachelors.
- 7.15.—Reginald King and his Orchestra. 8.0.—"Suitable Songs," arranged an
- arranged and produced by Gordon McConnel.
- 9.20.—Act II of "Orpheus and Eurydice " (Gluck), relayed from Salzburg.
- 10.15.-B.B.C. Orchestra (Section E), conducted by Victor Hely Hutchinson.


London Regional Programme.

- 12.0 Noon.-Whitby Municipal Orchestra. 1.0 p.m.—Gramophone Recital of Act I of "The Mikado," recorded under direction of Rupert D'Oyley Carte.
- 2.0-Midland Studio Orchestra.
- 8.0-B.B.C. Orchestra (Section D) con-
- ducted by Dr. Adrian Boult. 9.15.-B.B.C. Dance Orchestra.

THE LISTENER'S NOTEBOOK (Continued from page 624.)

U.S.A. or even our own pattern. Why was the conductor's name so shrouded in mystery? Aranka von Major (soprano) was given a publicity that was

von Major (soprano) was given a publicity that was quite undeserved. I can't imagine our Jacks, Henrys, and Roys tolerating anything of the sort. Yet Monsieur X, was the life and soul of the band, and gallantry itself to Mme. Major. I wasn't struck with the songster. She was 'too-casual and indecisive for my liking. But I did like their Teddy Brown and lifs xylophone. I liked their tunes, too. They weren't "hot." and they smacked-of the Boulevard. I suppose it was this national flavour that made their entire perform-ance so palatable,



Short-Wave Reception.

THERE is no doubt that short-wave reception is increasing in popularity,

and will go on increasing. Even now, however, a great majority of radio listeners stick to the broadcast medium and long wavelengths and only have the vaguest idea of what short waves really mean.

I am afraid there is rather a widespread opinion that a short-wave receiver is in some way more difficult to operate than a broadcast set. It is true that certain special precautions have to be taken when dealing with the very high frequencies involved in short-wave working, but these are now all so ironed out that there is really nothing to be afraid of at all.

Adapting a Broadcast Receiver.

As regards distant reception, of course; the potentialities of short-wave transmission are truly amazing. America, Aus, tralia, and other distant parts of the world can quite easily be received, and with Empire broadcasting the scope of short-wave reception is still further widened.

It is a comparatively simple matter to make up a short-wave receiver, but if you do not want to go to the trouble and expense, or if you prefer to have a shot at what can be got from the short-wave bands with the minimum of outlay, why not go in for a short wave adaptor which you can use with an ordinary screened-grid type of receiver. There are now several very excellent shortwave adaptors on the market which can be recommended for this purpose.

Condenser Range.

By the way, talking about short-wave receivers, if you have only a .0005-microfarad variable condenser, as used for medium-wave working, and you try to use this for short waves, you will probably find that it restricts very much the range of the dial which you can employ for tuning; purposes.

It is much better to use a smaller condenser for the purpose, but if you don't want to go in for another variable condenser you can reduce the capacity by putting a fixed condenser in series with it. For instance, if you put a 0005-mfd. fixed condenser in series with the 0005mfd. variable condenser, you will reduce the maximum capacity of the condenser to half, and in this way you will be able to turn the condenser dial over the whole range, instead of having the range confined to a part only of the available movement. of the variable condenser.

Push-Pull for D.C.

Readers who are still on D.C. mains ask whether it is possible to get the same sort of output with D.C. valves as can be got with A.C. valves in the more general A.C. (Continued on next page.)

Popular Wireless, August 5th, 1933.

TECHNICAL NOTES (Continued from previous page.)

all-mains working. At first sight you might think that the average mains voltage, when this is D.C., would be rather on the low side for a really good output volume, and particularly when you bear in mind that a subtraction from this voltage has to be made where automatic grid bias is used.

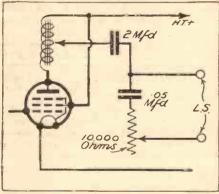
Many people, however, in circumstances such as these, use a pair of power valves in push-pull arrangement for the output, these being preceded by a single stage of L.F. amplification. For the high-frequency end it is best to use a screened-grid stage in the usual way.

The arrangement is very simple, and the only point I should mention is that it is advisable to connect some form of volume control across the secondary of the first L.F. stage transformer.

Pentode Output.

You know that with the pentode output stage, which is now so very popular, you have to take more than ordinary care about the relationship between the valve and the loudspeaker if you want to avoid distortion. It has always been necessary to consider this relationship, ever since we began to

ACROSS THE LOUDSPEAKER.



How the '05-m'd. condenser and variable resistance are connected.

use receiving sets, and with ordinary threeelectrode and power valves for the output stage, but with the pentode it becomes even more important owing to the peculiarities of this particular valve.

If a moving-iron speaker is used you are very apt to get a "tinny" quality of re-production, owing mainly to the fact that the impedance of the speaker varies so rapidly with the frequency.

Limiting the Impedance.

One of the simplest ways to overcome this trouble is to limit the value which the impedance can reach by the use of a resistance and condenser connected in parallel with the speaker so as to control the tone. For this purpose, with most

ordinary moving-iron speakers, a condenser of about 05 microfarad may be used, whilst for the resistance a value of around 10,000 ohms will generally be found suitable.

If you have a resistance on hand which has a higher value than this there is no harm in trying it because sometimes a higher value gives better results. In any case, it must be a variable resistance or rheostat so you can easily adjust it to find the best value.

The condenser and resistance are, of course, in series with one another and across the loudspeaker. The arrangement is shown in the accompanying diagram.

Band-Pass Adjustments.

When tuning a band-pass receiver you want to pay particular attention to the series-aerial condenser because this may affect the ganging. If it does the aerial condenser should be mounted on the panel or in some other position where it can readily be got at, so that you can adjust it while tuning the set over the whole of the desired range.

You should not, however, interfere with the aerial condenser while you are actually ganging up the other condensers. When you have got them ganged you may find that the series aerial condenser causes some rather peculiar effects.

Sharpening Selectivity.

It will, of course, increase the selectivity of the receiver, but this effect may only be noticed over part of the range, whilst over some other part of the range you may find just the opposite effect, the tuning being broadened.

You may take it as a fairly general rule that if you get this broadening effect it is due to what is known as a double-hump, and this latter in turn is due to the ganging not being correct. It is very important, therefore, to have the condensers accurately ganged if you want to get the desired effect from the series - aerial condenser, namely, to sharpen up the selectivity.

Superhet I.F. Stages.

Somewhat similar considerations apply to the matching up of the intermediatefrequency stages in a superheterodyne. If these I.F. stages are not properly matched this will have an adverse effect on signal strength. In some types of superhet it is possible to adjust the I.F. coils and transformers so as to compensate for strav capacity, such as valve capacity and other capacities in the circuit.

These trimming condensers should be carefully adjusted if you want to get the very best in the way of signal strength out of the intermediate-frequency stages.

Condenser Breakdown.

You are often advised to take special care about some of the condensers in an all-electric set on the ground that these



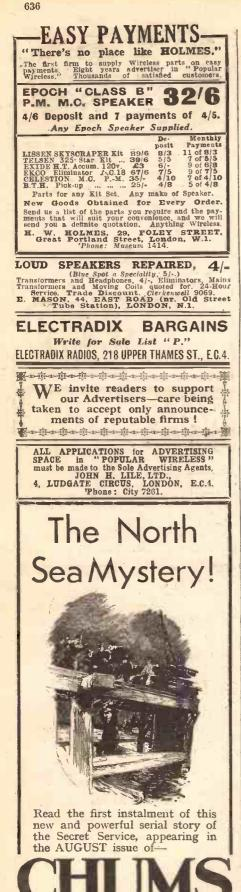
635

dates, International Matches, and details about new players are given clearly and concisely. This handy book is so arranged that you can fill in the results of your team's matches throughout the season.

OD.

ANSWERS





The Famous Monthly Magazine

for the Manly Boy.

1/-

NOW ON SALE . . .

TECHNICAL NOTES

(Continued from previous page.)

voltage of the mains or the peak voltage of the secondary of a transformer, which may be considerably higher than the voltage of the mains in certain cases. But as a matter of fact it is not only the smoothing condensers which are subject to these relatively high voltages; sometimes quite a high peak voltage is applied to condensers in places that are not at first apparent.

Watch the Choke.

The reaction condenser used in the detector anode circuit, more particularly with power-grid detection, may have to stand up to quite a high voltage since one side of it goes to negative H.T. and the other side to H.T. positive; the fact that one set of plates goes to H.T. positive is apt to be overlooked owing to the connection being made through an H.F. choke and sometimes an L.F. transformer primary.

You will see, therefore, that if this condenser breaks down badly it may mean a shorting, or at any rate a direct connection —perhaps it is hardly right to call it a direct "short"—through the choke and transformer primary, not to mention the reaction coil. The items most likely to suffer are the choke and the transformer winding.

It is important to choose a good condenser for this position, one tested well up to twice the maximum voltage delivered by the H.T. unit.

A Reaction - Dodge.

Often you will notice that the reaction on a set is too fierce; in such a case one of the simplest things you can do to get over the difficulty is to use a small variable or adjustable condenser across the detector.

This can be connected between the lowtension negative and the anode of the detector valve. It does not need to be a full-blown variable condenser; a pre-set condenser meets the case admirably, and for the maximum value of this about '0003 mfd. will generally be about right. All you have to do is to screw down the pre-set condenser (thereby increasing the capacity, of course) and then gradually loosen the screw until you find you get the requisite amount of reaction effect over the whole of the tuning range. Having got things fixed in this way, you do not need to interfere with the condenser any further.

Power-Grid Detection.

In the method of power-grid detection as often used a high anode voltage has to be employed owing to the large value of the resistance in the anode circuit.

This means that you have to employ a supply giving a relatively high voltage, sometimes up to as much as 300 volts, or else you have to use a smaller value for the. resistance. If you use a high voltage it means using a somewhat large and expensive battery, or set of batteries, whilst if you resort to the other alternative and reduce the resistance you are apt to lose the advantage of this method.

Avoiding Voltage Drop.

Perhaps some of my readers may not know that the difficulty mentioned above has been very neatly got over by means of special power-grid chokes which have been on the market for some little time; this type of choke gives a high impedance in the anode circuit but gets over the difficulty of the voltage drop. An inductance of 300 henries is obtain-

An inductance of 300 henries is obtainable, the D.C. resistance being round about 3,000 ohms. A choke of this kind will carry 10 milliamperes and its self-capacity is very small; this latter feature is brought about by a special arrangement of the winding, whilst the high inductance is obtained, in very small volume, by the use of special nickel-alloy core of very high magnetic permeability. I would advise those of you who con-

I would advise those of you who contemplate going in for power-grid detection to look into this matter, as not only is this component a great convenience, but it will save you a good deal in the way of hightension battery costs and space.

Adjusting Grid Bias.

Many people adjust the value of the grid bias whilst the set is in full operation; they pull out the plugs from the grid-bias battery and shift them about in order to see which tapping gives the best results.



This is a great mistake, particularly where a power stage is used, and one which may result in the power valve—the other valves as well, for that matter, but particularly the power valve—being damaged, or at any rate suffering a loss in its emission. I dare say you know that for a given

I dare say you know that for a given high-tension voltage applied to the anode of the valve, the actual anode current flowing through the valve is considerably modified by a suitable grid-bias voltage.

If the grid-bias voltage is removed—or, I should say, if the connection to the gridbias battery is broken—the value of the anode current may rise very high, and this is what causes the damage to the emissive power of the filaments.

It is true that you do not as a rule disconnect the grid-bias battery for very long between trying one tapping and another, but it is really a mistake to disconnect it at all whilst the set is in operation.

A PIANO WITH MICROPHONE

×.....×

Piano design has been stabilised for about 100 years, but the new Neo-Bechstein, which was illustrated on page 594 of last week's "P.W.", introduces a remarkable innovation. It has been installed in the "His Master's Voice" studios, at Abhey Road, London, for the making of records, and the sounds from its strings are amplified by valves and reproduced through a loudspeaker. The tone is similar, in many respects, to that of an organ.

(including carriage, packing, and insurance, etc.)

This Splendid. Volume for

The WORLD FILM **ENCYCLOPEDIA**

contains over 1,000 Biographies of players, directors and other important diffectors and other important film personalities. Over 500 Complete Casts of Principal Films from 1922 to the present day. A Dictionary of Film Terms. At Complete List of the World's Producing Companies. Tables of Stars' Real Names. Tables of stars' Real Names. The Stars' Addresses at a glance; and many other valuable features.

THE WORLD FILM **ENCYCLOPEDIA** ORDER FORM

To A.P. Presentation Book Dept. (G.P.O. Box 184a). Cobb's Court, Broadway, London, E.C.4.

I am a regular reader of POPULAR WIRELESS and wish to take advantage of your offer. Please send me immediately a copy of THE WORLD FILM ENCYCLOPEDIA. I enclose P.O. for 3/6, including carriage, packing, insurance, etc.

Šignature
Name
Full Address
Cross P.O. & Co. and make payable

to "Amalgamated Press, Limited." MPORTANT.-This Order Form, together with remittance, must be enclosed in a sealed envelope bearing 11d. stamp. Irish Free State readers should apply to 73, Middle Abbey Street, Dublin.

Your Editor has been able to obtain a very special concession for all his readers whereby he is enabled to offer the famous "World Film Ensurdneydig" on each terms at a greatly re-Encyclopedia " on cash terms at a greatly re-duced price. Copies are available to regular readers only and immediate application is advisable. Fill in the Order Form to-day and secure YOUR copy of the greatest book of the films yet published at a bargain price that cannot be repeated.

Here is a book that will tell you all you want to know about films, old and new, film stars, and the leading lights of film production: authors, producers, camera ex-There has never been a book like this before; it's just a volume of unditted delight for those who follow films. A reference book of undoubted authority and yet of what wonderful fascination! The extensive index will enable you

and yet of what wonderful fascination ! The extensive index will enable you to settle any knotty point quickly and without argument. This unique volume is illustrated in a manner worthy of its brilliant features. Sixty-three pages of illustrations giving portraits of popular favourites, peeps behind the scenes, glimpses of famous films and a wealth of other attractive pictures. The volume is one of combined usefulness, beauty and entertainment. The type of the 512 pages is clear and easy to read and the 63 super-art pages of photographs beautifully printed. The size of the book is 8½ inches deep by 5 inches wide; it is bound in best quality maroon cloth, silk finish, 22-carat gold on the spine. Remember THE WORLD FILM ENCYCLOPEDIA can be obtained only by regular readers of POPULAR WIDELESS. You cannot huy it in a show. If you want

readers of POPULAR WIRELESS. You cannot buy it in a shop. If you want a copy, send in your application AT ONCE.

★ FOR OVERSEAS READERS

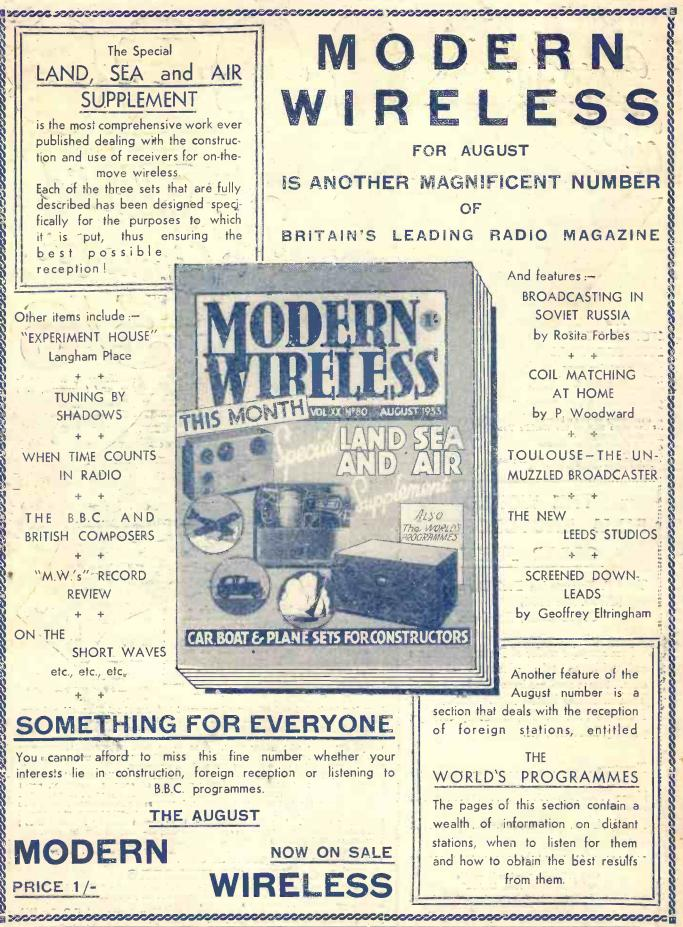
Readers in Australia and New Zcaland should apply to Messrs. Gordon & Gotch, Ltd., 509/513, Little Collins Street, Melbourne, or any of their Branches in the principal eities of Australia, New Zealand, and Tasmania, forwarding a remittance for 5/-. South African readers can obtain copies from Central News Agency, Ltd., P.O. Box 1033, Johannesburg, or any of their branches, at 5/-. Other overseas readers can obtain this splendid volume through their local bookseller or news-agent, or direct from the Export Department, The Amalgamated Press, Ltd., The Fleetway House, London, E.C.A. England, at 4/-

London, E.C.4, England, at 4/ -.

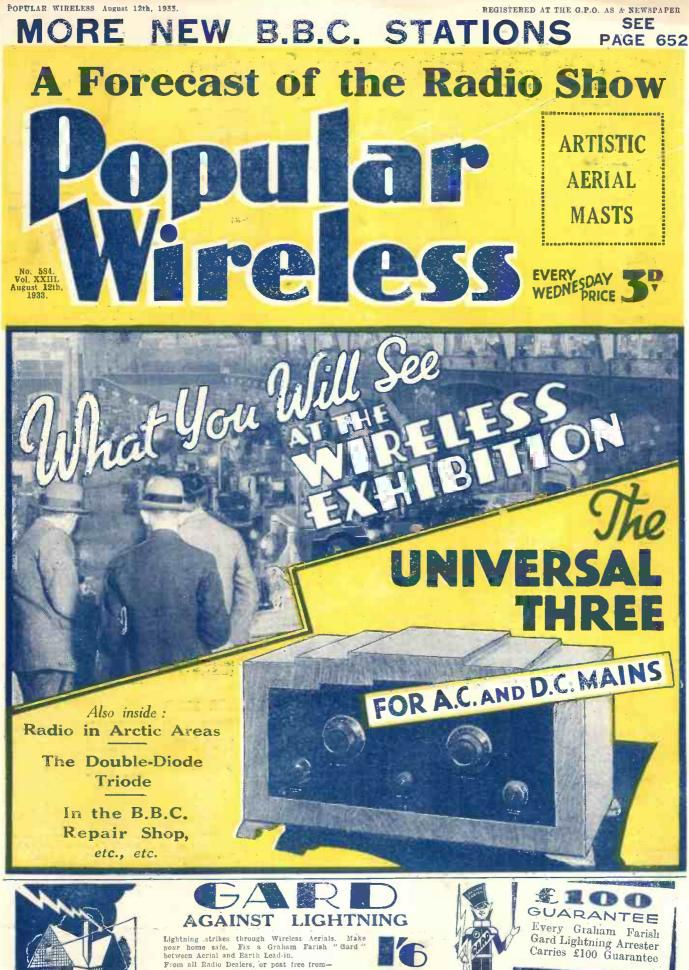
POPULAR WIRELESS

tv

August 5th, 1933



Printed and published every Wednesday by the Proprietors, THE AMALGAMATED PRESS, LTD., The Fleetway House, Farringdon Street, London, E.C.4. Advertisement Others: Messra John H. Lile, Ltd., Ludgate Circus, London, E.C.4 (Telephone: City 7261). Registered as a newspaper for transmission by Canadian Magazine Post, Subscription Rytes: Inland and Canada, 17/4 per anuum; 8/8 for six months. Abroad (except Canada). 19/0 per anuum; 9/9 for six months. Sole Agents for Australia and New Zealand; Messrs. Gordon & Gotch, Ltd.; and for South Africa: Central News Agency. Ltd. Saturday, August 5th, 1933. S.S.



GRAHAM FARISH, LTD., MASONS HILL, BROMLEY, KENT

Equip your Set with CLASS "B" AMPLIFICATION





—and get "Mains Volume" without extravagant H.T. Consumption.

By converting the output stage of your Set to Class "B" you can obtain volume equal to that of a powerful All-Electric Receiver. In spite of this huge output you will find the Cossor Class "B" valve extraordinarily economical. H.T. consumption will be no more than it is at present. Send the coupon for full particulars.

COSSOR 240 B.

Filament volts 2.0; Filament amps 0.4; Anode volts 150 max.; Max. Anode Current Swing 50 mA.; Max. Peak Applied Signal (Grid to Grid) 40 volts: Static Anode Current al Va=100, Vg=0 (each half) 1.5 mA. Price

COSSOR 220 B.

Filament volts 2.0; Filament amps 0.2; Normal Anode volts 120; Max. Anode Eurrent Swing 35 mA.; Max. Peak Applied Signał (Grid to Grid) 40 volts; Static Anode Eurrent at Va=100, Vg=0 (seach half) 1.25 mA. Price



A. C. COSSOR LTD., Highbury Grove, London, N.S. Depois at Birmingham, Bristol, Glasgow, Leedu Liverpool, Manchester, Newcastle, Sheffield, Belfast, Cardiff and Dublim To A. C. COSSOR LID., Melody Depl., Highbury Greve, London, N.S. Please send me, free of charge, a copy of Folder No. L93, which tells me how to use Class "B" Amplification.

Nane		
Address	 ž	
being the second	 	of and an and for exceeding the new processing
P.W. 12/8/33.		V 3238.

Popular Wireless, August 12th, 1933.



THE STOCKHOLM CON-

FERENCE MENT RADIO NOTES & NEWS WONDERFUL LIBRARY NATIVE RADIO 'P.W.'s' UNIQUE POSITION EXPEDITING BEER ! AN ITALIAN INNOVATION SWISS LICENCES

A Listener Relaxes.

PHEW! That hot, thundery weather caused at least one listener to lose his thirst for information and to be somewhat indifferent about music, and that one was "Ariel." For me the little electrons oscillated in vain; I was recumbent on my lawn, observing the bees at work, and required neither to receive instruction nor to "suffer the slings and arrows of out-

rageous" overtures. When I "listen" I like to do it intellectually, not to have a stream of talks and music as an audible background to a chat with friends or family, or to lull me to sleep

over a book and a pipe. In heat waves I do not feel intellectual. I want to watch my beer and birds.

A Scribbler Wakes Up. BUT I must pull myself together. All round me the great radio world, which is my life's arena, buzzes with toil. Greatexhibitions are being organised, factories hum, " radio critics " are fashioning darts for the B.B.C.much the B.B.C. troubles ! - handsome men smoking pipes are being photographed for advertisements of

receivers, and Eric Maschwitz is far afield. chasing talent.

The bees have clocked off and the birds are deserting the garden with their beaks full of daddy-longlegses for the babies. A tinkle of teacups far up the garden sounds as delicions as "the horns of elfland faintly blowing." Let's go and sample the new raspberry jam, for the Radio Exhibition is calling-next week.

Poly-lingual Radio.

T Stockholm, as I write, the great World Power Conference-electrical power-is sitting, and power engineers from all parts are reading or hearing papers on aspects of their profession, mathematical, practical, economic, governmental, and so forth.

An ingenious radio-telephone is being used in connection with these proceedings, by means of which, provided interpreters are available, transmission is effected simultaneously in several languages, each language being allocated a special wavelength. The corresponding receivers are set respectively to the "tune" of each transmission.

Radio Ads. Discouraged.

UNDERSTAND that, on account of complaints to the French authorities that French stations are being largely used for broadcasts of English interest by



the commercial sponsors of certain programmes, there is a probability of "Radio-France" ccasing those light programmes which for many people made a welcome change from the B.B.C.'s Sunday output.

On general principles I am not sorry about this; the thin end of the wedge of the commercial exploitation of broadcasting has been coming too near home for my liking. Better the B.B.C. than "Boocher's Best Candy.'

37.000 Musicians in One Concert.

RAMOPHONE lovers will gloat when 1 they hear about the concert which

H.M.V. provided for the delegates to the World Petroleum Congress at its opening reception at South Kensington. Music of over twenty nations was played by an

TELEVISION DEVELOP-

electric gramophone, and it is estimated that music by 37,000 musicians was heard !

The records were selected from that wonderful library at Hayes which contains a copy of every H.M.V. record made since 1897, representing almost every language and dialect in the world. Indian noseflutes and African toc-harps contributed to the concert.

American Correspondent.

IF this should meet the eye of Mr. R. A. Pierson, 5406, Winthrop Avenue, Chicago, Illinois, or of one of his friends, he will learn that, in response to his request

for English correspondents, a Bromley (Kent) man wrote to him in May and has since sent him radio journals, enclosing his card-all of which has brought no reply or even acknowledgment from Chicago.

Now, Mr. Pierson, the next move is yours. please.

Rural Radio in Italy. THE Italian Chamber of Deputies has decreed the establishment of a rural broadcasting organisation for the purpose of spreading general culture and

also rural instruction.

A committee representing the Government, the workers, and the radio trade has been formed, and the "trade" will be approached in regard to the necessary supply of receivers. Rural nights : Marconi and macaroni.

Duke Ellington.

KENSINGTON reader takes me to task very severely for my reference to tom-toms and hullabaloo in connection with Duke Ellington's band, and because I drew my conclusions from a three-quarters of an hour broadcast.

We must agree to differ. My correspondent, who is evidently a "hot-number" enthusiast, should not, however, read into (Continued on next page.)

ARIEL CONTINUES HIS RUNNING COMMENTARY ON RADIO

my words any criticism of the execution displayed by this band, which, I suppose, must be superior, else the band would not have achieved its popularity. I simply do not like the pieces which I heard it play.

Swiss Broadcasting.

DURING 1932 the number of licenceholders increased by 81,000, making a total of 231,397. It is estimated radio listeners of Switzerthat the

land amount to about 700,000 out of a population of 4,000,000, which is roughly the same proportion as obtains in Great Britain. If the yodellers

and goat-herders did not oppose radio. doubtless

radio would flourish even more in Helvetia. where a licence costs 15 francs.

Artificial Atmospherics.

JUST imagine ! The Post Office received over 20,000 complaints of electrical interference with broadcast reception during the period April 1st, 1932, and March 31st, 1933-nearly 1,700 a month. The P.M.G. estimates that he will spend £51,000 on fighting man-made static this year-say £2 10s. per complaint.

In view of these figures no man can justly say that the Post Office is not facing up manfully to the evil-at the expense of the taxpayer.

New Television Device.

DR. V. K. ZWORYKIN, a very wellknown American research engineer, speaking before the Institute of Radio Engineers last month, described a new principle which, he claims, will render unnecessary all mechanical parts, scanning discs, motors, sources of light and optical systems previously used for television.

The new invention, the Iconoscope, contains an artificial eye consisting of 3,000,000 photo-electric cells in a space of 20 square inches, each cell being visible only under a microscope. This is the transmitting part, and the receiving part is called the kinescope, the chief element of which is a cathode-ray tube.

A Job for the Duke.

DAILY MAIL correspondent reports that native chiefs in the Upper Congo region have asked the Governor to

instal a radio transmitter there. But this must not be taken

as a sign of a yearning for cul-ture. Far from that !

The explanation is that there is an increasing scarcity of tom-tom players (due to the increase of American dance bands, eh ?),

and the natives are sinking into melancholy, The chiefs think that a tom-tom might be thumped before the microphone and be reproduced on radio receivers in the villages, thus bringing back to brooding Africa some of its erstwhile gaiety.

Jubbo Leis Me in For Trouble.

N my last wrestle with my Jubbo problem I referred to piano-tuners as hyper-

critical. It seems that thereby I shot an arrow into the air which descended into a piano-tuner named Stewart, o' Glesca.

That worthy ("I bear a king's name," quo' Alan Breck Stewart) tells me, in revenge and kindness, that the following are useless for house reproduction: (1) any instrumental ensemble above a sextet; (2) any choral combination above a quartet; and that piano-tuners will be privileged persons in a paradise abounding in harps.

Despite all this, what piano-tuner would be worth his salt, or parritch, were he not hypercritical? R. R. S. (Glesca), I thank you for defining the scope of the B.B.C.

SHORT WAVES

A competition was held at a London fête to discover the man with the loudest laugh. The winner was presented with a permanent seat at the B.B.C. vaudeville studio.— "Punch." .

A Watford resident says he has three chairs which go back to George III. We've got a wireless set which will go back to its makers if the Instalments aren't kept up.

First Housemaid : " Is the professor absent minded ?

Second ditto: "Is he P Why, last night when the baby cried he twisted its nose to eliminate the static."

" Is it not time the word ' wireless ' should be thanged ? " asks a contemporary. changed ? " asks a contemporary. Quite time, and not only the word either !

Amateur Scientist: "Sorry I can't join you, old man. My wife has gone to her mother's, and I promised to sit at this television trans-mitter every night until she returns."—

Engine Driver (demonstrating home-made set): "Yes, I made it all myself." Candid Friend : "There's no doubt about that, old man. It whistles at every station, just like the down mail."

¥------

"P.W." on Top of All.

SOME weeks ago I said that during my holiday I would place a copy of

"P.W." in an unique position in the British Isles. I gave a clue, but nobody guessed right.

I now have to report that a copy of "P.W." was fastened by me to the ruined observatory on the summit of Ben Nevis, the highest mountain in Great Britain, 4,406 ft. high. So "P.W." has yet another claim to be on top of all other radio papers.

I only hope that there is no competition, for if some competitor should plant itself on Mont Blanc I can see myself being ordered to join the Everest Expedition.

Failure of a Photograph.

LTHOUGH the weather had been blazing sunshine during my ascent of Ben, I found it cold enough on top to maintain two feet of snow. Immediately I arrived the sun was obscured by black clouds, so that I was glad to huddle up in my alpine cloak while I bolted a few sandwiches.

When it came to photographing the famous copy of "P.W." in its exalted position I found three of my fingers completely numbed; this made focusing tricky work, and I am sorry to say that I doubt whether the picture is suitable for repro-However, I have given the duction. Editor a print as evidence.

Broadcasters, Be Cautious !

PEOPLE are so literally minded ! I find a warning to prattling broadcasters in the story told by Fred Stone, a

popular U.S.A. broadcasting humorist.

He tells how, when he first broadcast, he rcmarked, at the close of a Chinese song, that listeners might send him their laundry and he would have it washed. The dire result was that he.



had to pay a laundry bill of 26.50 dollars.

Some joker sent him a cuff from California-and he was in Chicago !

Transmissions to Schools.

HAVING received the syllabus of the broadcasts to schools for 1933-34, I

am bound to take my usual tilt at this time-and-money-wasting irruption into the stern business of fitting the younger generation to earn a living.

Your child may have his arithmetic lesson docked in order that he may hear a lecture on "The Tokugawa Shogana" OL "From Ordeal by Battle to the Police-Court." His teacher may probably have to His teacher may probably have to stop explaining to him how to work out percentages in order to provide time for him to listen to talks on "Watching the Earthworm," "Pairing Birds" or "How to Stand and how to Sit."

It's high time that this tragic comedy was stopped by the competent authority.

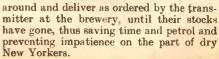
Beer by Radio.

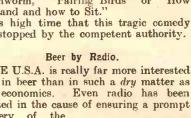
THE U.S.A. is really far more interested. in beer than in such a dry matter as

enlisted in the cause of ensuring a prompt

delivery of the. bottles which quench thirst, but which do not easily inebriate.

A New York brewery has set up a fleet of 100 ten-ton trucks fitted with shortwave radio sets; these trucks cruise





DOZEN .

428

F

Popular Wireless, August 12th, 1933.



FOR the last two or three months the radio industry has been feverishly working behind sealed and guarded

doors. Two hundred or more factories have been transformed into bustling hives of secrecy.

And now, at last, this highly sheltered activity is about to reach its climax.

Next week at Olympia the British public will have the opportunity of seeing ten thousand and one secrets simultaneously disclosed.

A Wonderful Display.

There are cynics who maintain that one exhibition is just like any other, and that this yearly forgathering of forces at

Olympia is nothing but a periodic display of current models.

But although there have been many previous radio. exhibitions, each with its major and minor surprises, we are of the opinion that this year's show will transcend all its predecessors.

New circuits, new components, new accessories and new prices will all combine to create an unparalleled display.

We have been privileged to share to a large extent the confidences of the majority

of the radio manufacturers concerning their plans, and so we are in a position to give a complete and authoritative summary of the new apparatus and new policies which will be introduced at Olympia.

However, to tell the whole story now would be an unfair anticipation of the events.

Therefore we shall confine ourselves in this article to a general survey which, we trust, will serve to whet the appetites of readers and make them eager to visit Olympia, or, if that is impossible, to do the next best thing and read all about it in POPULAR WIRELESS next week,

Stand No. 11.

First, a few words about our own contribution to the show. We are making a very special effort this year, and we confidently believe that visitors will consider our stand worth any journey to visit.

We regard the exhibition as the one golden opportunity in the year to get into really personal contact with our readers.

So we not only make a practice of providing interesting exhibits for them to examine, but also staff the stand with experts capable of dealing with any radio queries which might want unravelling.

You can come along and discuss any aspect of home radio with us without placing yourself under any obligation whatever, and, needless to say, there are no fees to pay.

You Will be Welcome.

RADIOLYMPIA

OPENING DATE

AUG. 15th

Even if this is the first number of "P.W." you have ever purchased, do not hesitate to take advantage of our offer on that score. Old friends will be very welcome, but we do not discriminate, for we always hope in the course of time to transform new readers into "regular subscribers." And this by constantly improving the contents of "P.W." and by maintaining unflagging interest in them.

As to the actual exhibits on our stand this year, we propose to say nothing now,

HIGHLIGHTS OF

HOURS

except that they will form an exhibition in themselves, and that, among other things, original models of all the many important set designs described in "P.W." this year will be on view.

We fancy that those who, faintly or otherwise resembling the above-mentioned cynics, go to Olympia expecting little but a kind of glorified version of any present radio-shop window are going to have a pleasant shock.

Basically Novel.

They will find that in literal truth the face of radio has undergone a markedchange.

The new sets look new, both as regards their appearances and their technical specifications.

> It must be admitted that in the past it has once or twice happened that many of the "showrelease " receivers have been nothing much more than slight modifications of previously current designs.

But this year a great proportion of the sets shown will be basically novel in conception.

There will be many more battery sets than

hitherto. It was obvious to all informed critics that the industry had concentrated too much on mains apparatus.

The result was that, while the market became flooded with A.C. and D.C. gear, the battery user was seriously neglected.

For the Battery Man.

Anyway, at this year's show the battery man is raised to parity with those who have access to power-supply mains. Indeed, we are inclined to consider that battery sets constitute the major attraction at Olympia: if not in mere numbers they certainly do in technical interest.

For example, it is many years since there has been introduced such a revolutionary development in reception technique as "Class B" amplification, the system which enables a battery set to achieve "mains output" with an astoundingly economical demand on the H.T. battery.

A large number of sets will appear at Olympia with "Class B." But it must not be thought that Q.P.P., born only a few months ago, is dead. Far from it; it is to be revived at the show in such a way that will convincingly prove its virility.

It won't be quite the Q.P.P. with which readers are no doubt familiar, but an up-tothe-minute revision of the scheme having (Continued on next page.)

Among the many noteworthy exhibits at Stand No. 11 is the First Cathode-Ray Television Viewer for constructors, the cabinet for which is here shown in course of construction in the "P.W." Research Laboratories.

CLOSING DATE 11 a.m. to 10 p.m. AUG. 24th

"CLASS B" IMPROVEMENTS—THE HEXODE -AUTOMATIC CONTROL OF VOLUME-PORTABLES AND MIDGETS-MULTI-MU VALVES -IRON-CORE COILS-PERMEABILITY TUNING-

PRICE REDUCTIONS





very definite advantages and a worthy rival of what we know as "Class B."

There will be a considerable number of super-heterodyne sets on view, and you will find some of them to be simply breathtaking combinations of circuital and operating advancement.

The Hexode valve makes its first appearance in this country in this connection. With this new multi-electrode valve the oscillator and modulator functions are accomplished within the one envelope view as has been predicted. But there will be some, and no doubt they will occasion attention in view of the ingenious compression methods adopted.

More Portables.

Rather more portables are making their appearance than at the last show, and here again "Class B" is prominent. Indeed, there is little doubt but what "Class B" amplification has given added life to the portable.

One of the most potent arguments against this type of set has been that it could not compcte with the portable gramophone, quality for quality, in robustness of sound production.

With "Class B" all the volume needed for the widest of open spaces is provided, and it is not necessary to have heavy and bulky H.T. batteries. Hexode, the double-diode triode and double-diode pentode for automatic volume control, and the all-metal valve.


There will be hundreds of these special new valves displayed, and ample opportunities to examine them at close quarters. It is an opportunity not to be missed, for they are marvellous pieces of work.

Even those whose knowledge of mechanical and electrical matters is slight will be amazed that such compacted medleys of intricacy can be manufactured by mass-production methods.

Many Problems To Solve.

Equally, experts will admire them the more knowing as they do the problems that require solution, and the precision of design and assembly required to render the feat possible.

Minute fractions of an inch, dimensions



without there being any undesirable interactions of the processes.

Automatic volume control is another innovation which prominently figures in these modern supers, but it will also be met in numbers of the "straight" sets. "Shadow tuning" is a feature that makes

"Shadow tuning" is a feature that makes its bow to the British public, although this ingenious invention is being applied in a variety of manners.

This is one of the things every visitor should make a very special point of examining, because it is something that can be appreciated by the eye and does not necessitate a technical concentration of thought for its beauties to be realised.

There won't be so many midget sets on

Valves constitute one of the most attractive elements of the exhibition. No longer do they require artifices in their presentation in order to command visitors' attention. Gone is the time when there were only three different types—H.F., Det. and L.F. and Power—and a wearying duplication of makes.

Valve Developments.

Nowadays the valve comprises the keystone of numerous circuit novelties. To mention only a few of the tubes which, both for their construction and potentialitics, deserve special inspection, there are the variable-mu S.G., the multi-mu pentode, the "Class B" and Q.P.P. types, the that by comparison make a cigarette paper seem thick, must be worked to without deviation in order to retain a workable fixation of characteristics.

Tremendous Advances.

But reserve a measure of admiration for the ultra-modern loudspeakers on view. Think of the crude, trumpet-like devices of yesteryear when your eyes fall on movingcoil models of a quarter and less the price.

Nowhere has there been greater advancement than in the progress of the loudspeaker. It would seem that the whole gamut of the arts and sciences has been focused on it in the successful attempt to (Continued on next page.)

640



bring perfection of sound reproduction within the reach of all.

However, there are not likely to be any great loudspeaker surprises at the exhibition; in view of the present pitch of perfection attained and the really extraordinarily low-price levels maintaining, it is hardly possible that there could be.

Nevertheless we must hasten to add that several manufacturers are introducing new models, incorporating new ideas that everyone contemplating the purchase of a 'speaker should make an effort to inspect.

Iron-Cored Coils.

And now we come to components. It is going to be a grand exhibition for the home constructor. We hardly know where to start in telling him what he is to have placed before him.

Iron-cored coils? Yes, we think these top the list. Undoubtedly it is to be an iron-core year for the man who "rolls his own." We see no alternative; we don't think there is need for an alternative.

But those who think an iron-core coil is merely a spiral of wire with a lump of metal in the middle of it are due for an eyeopener.

We will leave it at that !

Permeability Tuning.

At the time of writing we have no definite news as to whether manufacturers will have permeability tuners sufficiently advanced in production to exhibit. They will show them if it is humanly, possible, and it is an item to be looked out for as you stroll around.

Permeability tuning is coming: in a great wave that may sweep all before it. That is common knowledge; but what we don't know is whether the wave is going to be weeks or months in coming !

On the other hand, that all-conquering "Class B" is here in all its glory. We have already referred to it several times; it seems to pervade every aspect of radio.

The constructor will be confronted by it at every turn. He will see "Class B" converters for adapting existing sets; "Class B" chokes and transformers; yes, and special H.T. batteries for "Class B" sets.

Variable condensers form some of the prettiest of all the exhibits. There is nothing, electrical or mechanical, that is more pleasing to the eye and more pleasant to handle than a well-made variable condenser.

And what a variety of types there are ! Drum drives, disc drives, gangs and singlets. Stationary, full-view scales and scales that move. Every taste and requirement catered for in a dozen different ways.

Complete Units.

Then there will be a number of "packs" on view: complete bandpass tuning units, complete with matched coils and condensers and switches, all ready to drop on to a baseboard and requiring the addition of only a few other components and wires to form a first-class set competitive in performance, and very competitive in price, with the best of de-luxe commercial sets.

As to the smaller items, there is so much deserving of notice among the new potentiometers, fixed condensers and other such components that we have no space to detail them this week. But in our next issue you will find them all given the prominence they merit.

And when you note the prices of these new-season's components you will marvel at the value-for-money bargains radio offers to-day: prices that represent an absolute rock-bottom level that could only be reached by virtue of large-scale production on the most scientific lines.

So keenly are this year's components priced that it is inevitable that any movement of raw-material costs will be reflected almost at once. stars will make personal appearances—and many other alluring attractions. Yes, the "Show" is certainly a magni-

Yes, the "Show" is certainly a magnificent event : it always has been since the very earliest years of broadcasting; but it grows and grows in size and quality of content, and, without any exaggeration at all, we can honestly say that this year it will be better than ever.

A Variety of Designs.

Radio enthusiasts of every grade and description will find plenty to interest them. Those who are merely listeners and know nothing about the technicalities of radio, and do not want to know anything about them, will be able to enjoy the show nearly as much as the most enthusiastic "fan."

They will be able to see sets built into

an infinite variety of cabinet designs conforming with every type of furnishing.

And we are sure they will be amazed at the progress radio has made even in the last year in this respect. Walnut, oak and mahogany, all the popular woods, are represented in such a way that proves Britain has retained her mastery of the cabinet maker's art, and that it has been , enthusiastically and artistically recruited in full strength to radio.

Really Durable.

They will also see whole cabinets cunningly moulded in that modernistic material, bakelite : non-warping, as tough and hard as metal and as soft in lustre as the various high-grade woods it is made to imitate.

And they will be able to marvel at the manner in which the controls of the most advanced and powerful of sets have been brought to within the handling powers of the inexport

As for the home constructor, as we

Therefore, as there is already an upward trend in these "commodities" (they may never reach such a low level again), it is clearly advisable to buy everything you may want as soon as possible.

We believe this is generally realised, and for that reason Olympia may be the greatest buyers' exhibition yet. It is a pity sales are not permitted, for if they were it would probably become the world's greatest shop !

Anyway, it is at least a shop-window—a very entranoing shop-window, with the glass removed and all the goods exceptionally well displayed. Additionally, there is a vast entertainment aspect, every stand vying with all the others to give the most intriguing and informative display.

On top of all that there is the B.B.C. exhibit—the great concert hall where radio have already indicated, he will be absolutely in his element. With his knowledge of the whys and wherefores of wireless, Radiolympia will be to him a wide-open volume of delights.


It is his chance to explore the whole intriguing world of radio.

Some of the sets may look rather similar to the uninitiated, but to the knowledgeable they will be the most diversified of objects.

It has been said that there are one thousand and one different ways of arranging a four-valve circuit. We believe this is an underestimate.

Anyway, the home constructor at Olympia will be eagerly peering behind the panels of the hundreds of sets on show in an attempt to arrive at averages of circ cuital dispositions.

Close co-operation with the B.B.C. is one attractive feature of this year's Radio Show, and Broadcasting House is to take many of its variety and revue programmes direct from the huge concert half at Olympia.





A weekly chat by our popular expert, dealing with 5-metre reception and many other interesting aspects of current short-wave practice.

M^Y busman's holiday is drawing to a close, and I must confess that I am not particularly enjoying the idea of

settling down again to a staid existence in London. "Radio run riot" has been the order of the last few days, particularly in connection with five-metre work.

On a recent Sunday three cars might have been seen pulled up in the main street of a small Yorkshire town. From a café opposite the respective owners watched with considerable anusement the antics of the local residents.

One car was unashamedly "non-radio." The next attracted attention by virtue of a fishing-rod poking up at the rear, with a queer-shaped aerial going down through the sunshine roof to the business end of some remarkable-looking five-metre gear.

Five-Metre Freaks !

643

The third car was equipped with a contraption that would have delighted the heart of Mr. Heath Robinson. A transmitter reposed in the dicky seat, with two "quarter-wave" aerials poking out therefrom. The said aerials, being some four feet in length and not particularly rigid, were anchored on various bits of string tied from the dicky to the front doors.

"The Birdcage," on the front doors. "The Birdcage," on the move, was a sight for sore eyes, particularly when the operator got into the dicky and nearly strangled himself between quarter-waves and clothes-lines.

But these various contraptions all worked, and the two radio cars kept in touch with one another while actually driving along, although the I.C.W. transmission from "The Birdcage" was only maintained by keying a buzzer with a tyre lever.

We have come across several freaks in connection with five-metre work. Just as some of the Surrey transmitters have found it impossible to work from Blackdown to Hindhead—a distance of three miles at the most—although they could maintain communication from Blackdown to the Devil's Dyke, a matter of thirty-five miles, so we find three miles the absolute limit in some places.

"It Seems All Wrong."

Readers who know Sledmere memorial, near Driffield, will realise that this spot should be ideal for ultra-short-wave work. Yet a perfectly good transmitter on the highest part of the ground could not be heard on five metres for more than half a mile in each direction.

As soon as I have finished writing these notes I am going back to Sledmere to search for snags, because it seems all wrong. The mobile receiver camped out on several hills from which it could actually see the car on which the transmitter was mounted, and yet couldn't hear a sound of signals.

The receiving party made a precipitate return, being convinced that the transmitter had broken down; but they found everything operating to schedule and someone actually in the act of calling them.

The Home Station.

Our headquarters, unfortunately, are very near sea level, and the home station, therefore, has not much of a range. Three miles out of the town there is a long, gradual ascent, at the top of which signals and telephony are R9, but as soon as the receiver goes down over the brow of the hill everything disappears.

On the next hill, somewhat higher and two miles farther on, there is not the slightest trace of anything, although the smoke of the "home town" can still be

NAVAL SHORT-WAVE EXPERTS



The British Navy has taken very kindly to short-wave wireless on account of its low-power long-distance possibilitics. Here are some of the wireless operators of H.M.S. "Hood " busy on receiver construction.

seen. "Quasi-optical" waves seem to become truly optical in their behaviour when they are started off from a low-lying spot.

So much for five metres. On the other bands nothing of particular note has been happening, and conditions seem to maintain their mediocre level. In Scarborough I heard one of the 49-metre Americans at 9 p.m., which seems a bit early for this time of year, and may indicate an improvement in the reception level.

Some Interesting Letters.

J. B. M. (Glasgow) reports extra-good stuff from Radio Maroc, Zeesen and Moscow,

Popular Wireless, August 12th, 1933.

which doesn't look as though the D X has been very good up there.

H. N. (Wallingford) reports reception of a commentary on the arrival of the Italian armada at Chicago, relayed through W 8 X K. He wants identification of a station near 40 metres, giving the call "Americano Espano," received at midday.

Tidiness Pays.

The same H. N. wants a cure for handcapacity effects, which still trouble him, although he has taken all the known precautions against them. and has gone farther still with extension handles and the like. I should suggest, H. N., that you pull the set to bits and rewire it with the components in slightly different places. It may be one of those unfortunate freaks that we sometimes meet.

The time seems to be opportune for me to point out that untidy wiring is definitely bad in almost any short-wave set. Long, straggly loops of wire, whether in the important parts of the circuit or not, can cause untold troubles. I have recently brought up signal strength 100 per cent on a friend's receiver, simply by taking everything off the baseboard, cleaning it and rewiring, without altering the position of a single part.

A short-wave set should always look nice, inside and out. It may not really matter, but, on the other hand, it may, and the chance isn't worth taking.

It seems, also, to be definitely worth while to dismantle a short-waver once in a

short-waver once in a way, simply for the purpose of cleaning the components. All my sets have deteriorated slightly by the end of a year, if not considerably before that. Sets should be

end of a year, if not considerably before that. Sets should be worked with the lids closed, as dust is the greatest enemy of all, particularly if the constructor of the set is a bit clumsy with his soldering flux.

What About It?

Perhaps someone will work out the average number of miles that a set can cover before it needs decarbonising !

Incidentally, many short-wave enthusiasts look with

derision on sets housed in cabinets. Apparently they don't realise that the chief merit of a cabinet (if it is kept closed) is the way in which it "dust-proofs" a set.

Another point that is not always looked after is the rigidity of the front panel with reference to the baseboard. If the slightest movement is allowed to occur here, the pressure of the operator's hands on the dials may easily cause a small change in frequency by shifting one of the wires leading back from the condensers to the coils and valve-holders.

Many so-called hand-capacity effects are really due to "sloppiness" in the wiring.





Our Special Correspondent pays a visit to the B.B.C. research laboratories at Clapham and describes how a competent staff of engineers is constantly engaged in improving the technique of broadcasting.

THE other day, at the special invitation

1 of a Broadcasting House engineer to whom I had been complaining that the Research Section hides its light under a bushel. I slipped into the car and went down to investigage the Clapham Research Station.

"What happens at Clapham ?" has long been a leading question. The people at Clapham are quiet workers. The Press is not usually informed of developments there. The only certain fact was that the famous Avenue House was the hiding-place of the Outside Broadcast van when it was not out on business, and that all the new. Outside Broadcast schemes were born in King's Avenue, Clapham.

No Need for Secrecy.

So there was a natural raising of eyebrows when the B.B.C. took over a new house for research in Nightingale Lane, in the same district. People asked what new plans the "hush-hush" engineers were contemplating.

I see no reason why there should be any secret about the Clapham research work, especially as it is of such vital interest to all listeners.

The "powers that be" behind the Clapham activities include Messrs. H L. Kirke, Howe and Walker-Walker, that is, of the old amateur transmitting days, who had a once-famous amateur station and a worldheard call-sign.

Many of the B.B.C. junior engineers are put through their paces at the Research station, too.

Seven-metre Research.

The Avenue House branch of the Clapham Research is still nominally the B.B.C. Transport Headquarters, but actually a garage near Broadcasting House has been acquired, and that is where most of the engineers and Outside Broadcast vans spend their few idle days.

New circuits are worked out at Clapham for the seven-metre apparatus, the Tatsfield short-wave relay receivers and for the ordinary station control panels and amplifiers. Pep is put into old sets, and as a general rule all faulty gear is put right at Clapham, especially if the breakdown is a technical one. B.B.C. valves are always tested before being put into sets or amplifiers. They cannot risk a sudden filament breakage or a loss of emission in a valve in the controlroom, and so each valve is ticketed with a tag showing its date of test. the result, and the date when it should be changed.

Special Valve-testing Panel.

This work is done at Clapham, where a special valve-testing panel has been built for the job. It is not a tricky job, nor does it come strictly under the heading of re-

search ; but it is vital, and helps the B.B.C. to keep its breakdown time down to less than 1 per cent.

When a technical fault is spotted in a set or an amplifier it is replaced by its duplicate ("two of everything" is the engineering motto in the controlroom) and the faulty, job is sent to Clapham,

New Types.

The actual snag is put right, but, what is more important, the research engineers get to work, and if it is a fault in design that has caused the breakdown, then the experts build a new type without that particular weakness.

The work of Kirke,

Howe and the others ranges from the design of new speech amplifiers and Outside-Broadcast control apparatus to special sets for seven-metre work and television. The actual sets for the seven-metre checking were designed and built at Clapham. Sometimes only the original hook-ups are planned there, and then contractors make up the duplicates.

New ideas? Clapham is budding with them. For years the Outside Broadcast engineers carried banks of high-tension accumulators for their amplifiers. Simply because the local mains supplies were said not to be reliable in every case.

The batteries were reliable but bulky. It appeared ridiculous to have banks of batteries in places like the Queen's Hall. Mains-driven amplifiers would do if one could be designed to give huge amplification without hum.

Mains-driven "O.B." Apparatus.

A few years ago the engineers were seen outside the Langham hotel carrying a huge coffin-like box. It was one of the new mains-driven "O.B." amplifies. Needless to say, it was designed at Clapham.

Some of the Clapham-designed sets are not unlike the outfits of the average listener. After one Boat Race the Research Engineers set themselves the task of building a new short-wave receiver for picking up the broadcast from the launch "Magician."

It is just a good amateur short-waver. It is a four-valver, having one screen-grid stage, a leaky-grid detector, a resistancecoupled intermediate stage and a power

A JOB FOR BOTH HANDS



Behind the control panels at Broadcasting House there is an intricate mass of wiring which often requires examination. The engineer employs an ingenious inspection lamp, which keeps both hands free.

valve transformer coupled to the standard microphone amplifier. It uses a variable-mu valve with hand-operated bias control from a 10-volt battery. There are ganged prodetector volume controls to cut down fading.

It is typical of the Clapham designs simple, with no "frills" that the German engineers would add, but just sufficient for the job in hand.

Captain Eckersley designed a volumeindicator known as the "slide-back," or, even if he was not the actual designer, he

(Continued on next page.)

"turps"—about a pint or a little more for a medium size cabinet. The wax takes rather a long while to dissolve if the turpentine is cold. Heating accelerates the process, but great care is needed, as turpentine is very inflammable. Enough beeswax should be dissolved to make a product

IN THREE STAGES

Apply With Cheap Brush.

on a hot summer's day.

Having prepared the polish, apply it to the job with a cheap painter's brush. Be *fairly* liberal and distribute the polish as evenly as possible.

about the consistency, when cold, of butter

All that is now required is friction—and plenty of it. The friction is applied in three stages. First of all, a piece of very coarse rag is employed, and with this the job is rubbed briskly until some suggestion of a polished surface begins to manifest itself. You can rub any old how, no skilled manipulation of the rubber being required as in french polishing.

Like Polishing Boots.

The next stage requires a brush of the type used for polishing one's boots and shoes. The brush is, in fact, manipulated exactly as if one were polishing a leather

APPLYING THE "MIXTURE"



boot. Most readers will be familiar with the method—those who are not can probably afford to pay for their cabinets to be polished. The brushwork is continued until a real polish is achieved.

Finally, the surface is made as bright as possible by rubbing with a piece of clean dry linen or similar material.

we can put anywhere in the microphone chain without upsetting results."

Successful Instruments.

At the end of the research a gadget was produced which used five valves and had pentodes in push-pull! The programme people sniffed at it, and said that it would cause trouble through being too complicated.

Clapham replied by putting the meter and its amplifier through rigorous tests. It came out with flying colours, and now every B.B.C. amplifier stage has one of these volume indicators; five-valve amplifier, special meter and all. What is more, they never give any trouble. Just another job from Clapham !

The Research Station has nothing to do with rest. The Kirke brigade is always busy ! There are three stages to the process. Rubbing with a coarse rag, brush-polishing and "finishing off."

at any time for a rest, or you can leave it until to-morrow if you feel that way about it.

It is, naturally, essential before starting to have the wood properly smoothed, as with all other methods of polishing. There is, though, no need to employ "fillers" or, in fact, to prepare the wood in any way apart from smoothing with glass paper.

The finish may be applied to any wood, the most suitable being oak, mahogany, and woods stained black to resemble ebony.

May Be Stained Any Colour.

Of course, the work may first be stained any desired colour before polishing. It is preferable, but not essential, to employ a stain which does not itself contain turpentine.

A supreme advantage which waxpolishing enjoys is that, unlike french polish, it may be "revived" at any time by the simple expedient of repeating a second time the initial polishing process.

In fact, there is no limit to the number of times a piece of woodwork may be re-waxpolished. The appearance improves with each successive polishing until, finally, a surface is achieved which, in the case of good oak, will have a life of literally hundreds of years. T. B. S.

TRANSMISSION ITEMS Some interesting notes on broadcasting.

Autor and a county avers on or vareasting.

At the recent North American Wavelength Conference in Washington the most ticklish question was that of stations just over the Mexican border employing high power that swamped the neighbouring U.S. stations' service areas.

When the Lwow (Poland) station has an official announcement to make it warns listeners of this by the roll of a drum.

For indicating times of transmission it is usual to dispense with "a.m." and "p.m.," and use instead the figures 00 to 23 to indicate from midnight to eleven p.m., followed by two other figures giving the number of minutes. (Thus the times 8 a.m., 12.20 p.m., and 11.45 p.m., would be given as 08.00, 12.20, and 23.45 respectively.)

No Skill is Needed.

The problem of giving any woodwork a presentable finish has, for most people, only one solution — french polishing. In the opinion of the present writer, however, french polishing is no sort of task for the novice. Really satisfactory polishing by this method calls for a degree of skill only acquired after considerable experience. While ability to french polish may be regarded as a valuable asset to any handy man, few wireless enthusiasts are likely to have the time to educate themselves in its methods.

PUTTING A FINISH

ON YOUR CABINET

A simple method of giving a pro-

fessional appearance to home-made

radio cabinets.

FROM time to time receivers and other

which require special cabinets to house

them. On all such occasions full details of

how to make the cabinets have been given,

but the question of finish has usually been left to the constructor's discretion.

pieces of wireless apparatus have

been described in POPULAR WIRELESS

Fortunately, however, there is one method of polishing woodwork, admirably adapted to the treatment of wireless cabinets which requires no skill at all. The process is known as wax-polishing.

Superior Results.

In the opinion of many people, the finish obtained by wax-polishing is far superior to that given by french polishing. The effect can best be described as an exceedingly rich, eggshell gloss quite unlike the (to some people) "showy" appearance of french polishing.

The preparation of the polish is simplicity itself: the only ingredient required being ordinary yellow beeswax and turpentine. If economy is a consideration, passably satisfactory results may be obtained by substituting good quality paraffin wax for the beeswax.

Beeswax is sold in cakes, and this is shredded, as finely as possible, into the

THE B. B. C. REPAIR SHOP

(Continued from previous page.)

was the first man to perfect the slide-back system for broadcasting. There are still slide-back controls on the Regional Station control desks.

One day it was realised that they were not quick enough to indicate sudden changes of volume.

A Meter for Volume.

Clapham was asked to do better. The engineers were busy for months. The Broadcasting House Chiefs had said "give us a meter which indicates nothing else but volume, which shows the actual volume by the needle reading, and which is not sluggish in action. Give us a meter which Popular Wireless, August 12th, 1933.



PROPHESY that this year's Radio Show will be well worth a visit. I think the industry is making real progress.

What are the bugbears, more or less, of present-day technique? I should say: (1) Interference of all kinds; (2) fading of distant signals; (3) lack of fool-proof operation ; (4) difficulty in achieving really worth-while quality; (5) difficulty in making an apparatus that, to look at, is reliability. These classifications are not necessarily made in the order of their importance. Let's see what has been and what probably will be achieved.

(1) Interference. Messrs. Kolster-Brandes have produced a type of aerial which eliminates or minimises local inter-

where the Show is concerned. He reviews the present bugbears of design and discusses the schemes in use for overcoming them.	This week our Rad io Consultant-in- Chief assumes the rôle of prophet

ference. This is a remarkable step forward. But, be it noted, inter-station jamming and atmospherics and oscillation interference will always be with us.

(2) The fading of distant signals is inevitable, but many sets this year will compensate for much of the trouble by the use of automatic volume controls. These have two great advantages in that, if it is getable, any station will come in with equal strength whatever its distance away. This helps under (3). But do not forget that, if a station fades right out (and they often do), no A.V.C., no clever design, will be able to minimise or get over the poor reproduction resulting.

Most Popular Set.

(3) Fool-proof operation is enormously helped by automatic volume control. The superheterodyne principle enables the performance of the set to be equal, at all wavelengths tuned to, to a greater degree than if straight condenser tuning is used. But I am sure we shall see methods introduced, if not now, then later on, which will give an equal facility for the "straighttuned set" not using the superheterodyne principle. But illuminated and labelled scales and automatic volume control give any user who is not a moron what may really be termed a fool-proof set.

Mains operation eliminates a lot of trouble, and no firm will market sets which do not comprise a mains-operated model unless they deliberately want to forgo a large part of the market. I should say one of the most popular types of set will contain automatic volume control, a clear and labelled scale, the superheterodyne

principle, all-mains operation, while the whole will be contained in one cabinet, loudspeaker and all.

The Triumphant Moving Coil.

(4) Quality. Undoubtedly quality is improving; but, alas! it's bound to be more " commercial " than artistically pleasing so long as selectivity is a sine qua non of successful operation. I have said once, twice, thrice and a hundred times that so long as the European plan neglects the fundamentals of technique, so long will quality be less satisfying than it might be. It looks as if we are going to say good-bye to the moving-iron type of loudspeakers in all but the cheapest sets ; the moving coil has come to stay.

(5) Appearance. Here is a marked improvement. I used to inveigh against the shoddy and shapeless appearance of wireless sets, with their knobbly little handles, concealed scales, mediocre finish and general lack of proportion. Many makers will be showing models which are a real:advance on past practice in this respect.

(6) Cost. Here, too, there will be notable changes, particularly, perhaps, in regard to what you get for your money. Sets between £14 and £16 will give you a refinement of result undreamed of a year



will be a potential advance on past practice. It is one of the satisfying things in having a reputation for outspoken criticism that, when one praises, there are no doubts as to one's sincerity. If what I have seen is typical of the show as a whole my praise to the industry will remain unstinted.

Cheaper and Better Components.

From the point of view of one who would rather make up sets at home than buy them ready made, I think-no, I am sure-that the home - constructor, too, should visit the show and be encouraged. All these advances in complete set design would not have been made without similar advances in component efficiency,

Valves, for example, if more complicated, give one an enormous enhancement of facility. I saw a valve the other day with seven plugs plus the anode connection ! A double-diode pentode it was. Marvellous

range of A.V.C., good D.C. to A.C. efficiency, nice high impedanceas a detector it looks like pure jam !

Variable condensers are cheaper, better made and easier to match. All components, in fact, will be cheaper for given performance, and many components will give a much better performance. Look forward, then. to "P.W.'s" new designs !

Don't Forget.


And at last, at long last, do not forget to. go to the show. No informed radio technician can afford to stay away. Perhaps I may modify my opinion of the general level after I have seen all the

or so ago. If the shallowness of a pocket makes this sum look frightening the buyer will forgo luxury rather than essentials.

(7) Reliability. The typical set of the show will be an investment for a long time, not a temporarily working bag of tricks which is for ever getting out of order. Valves have longer lives, and components are better made. Even here I think there sets, but I do know that the star sets alone will be worth seeing. In any case, I hope there won't be any policemen's helmets !

And a last word, don't forget to visit Stand No. 11 where you'll see the POPULAR WIRELESS sets which will be as interesting as any in the Show. Moreover the "P.W. technicians will be there to put you right on technical matters.

A REVOLUTIONARY TUNING DEVELOPMENT



"Look forward, then, to 'P.W.'s' new designs !" says Eckersley, "because many components will give a much better performance." "Popular Wireless" sets always lead in the use of the latest components in set designs. For instance, permeability tuning, a feature of the show, was employed in the "Nu-Tu" shown above, which was described in "P.W." for July 8th.

Popular Wireless, August 12th; 1933.



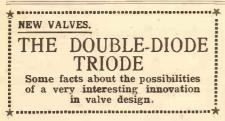
programmes have won a name for their impartial upholding of an average listener's point of view. Sometimes they are compli-mentary-because the programme deserves it. Sometimes they are caustic-for the same reason.

Always they are impartial, interesting and constructively critical.

THE B.B.C. seems fond of advertising the beauties of our green and pleasant land. One can recall a number of talks—some running into scries—within the past few years on this topic. What is the object of these talks? Is it to foster hiking and to bring British youths into line with their German cousins? Is it to attract the foreigner—particularly the foreign student—to our shores? shores

shores? Or is it vanity or a legitimate pride in our homeland that makes the B.B.C. want to talk about it? If none of these things, then it must be that the B.B.C. knows that the "British Isles" is always popular with British listeners, and so supplies the needful.

It seems only right, then, that Mr. A. G. Street should be discoursing on "Country Ways and Country Days" at the present time, and that Mr. Filson Young should undertake another of his imaginary trips across England. Most people are on holiday. Thus year they are staying at A; last year they were at B; and next, they contemplate going to C. The sum total of these A's, B's and C's represents all the resorts and holiday haunts of the country.



NE of the most versatile valves ever produced, from the point of view of

the number of circuit variations that can be weaved about it, is the double-diode triode, the Osram example of which we have just been putting through its paces in the laboratory.

As you probably remember, the D.D.T. (as it is called for short) consists of two valves in one envelope. There is a common cathode for the two sections, but while at the lower end there are two anodes and no grid (for diode rectification), at the upper end there is another anode and a grid for normal triode amplification. The valve is designed, of course, for use on A.C.

Both sections are screened from each other, so that there is no interaction between the two, and we can use the valve in a number of ways. One of the primary reasons for its design is the use of diode rectification, to avoid detector overloading and consequent distortion, while the use of the diode section for A.V.C. as well must not be overlooked.

SEVERAL USES.

On test the valve acts excellently in many capacities, though the various modes of applying A.V.C. with it naturally vary considerably in their effectiveness. One of the best methods seems to be to use the two diodes as full-wave rectifier, and then to employ the triode part for ordinary "signal" detection.

Listeners love to hear these spoken of, especially by expert holiday-makers. Such talks bring back pleasant memories, besides keeping alive a national pride in our heritage.

In our nettage.
Monsieur X, of the Calé Colette orchestra, was the microphone personality recently. He fascinated me because he seemed to posses those very qualities of a Frenchman that appeal to me so. His language fascinated me, too. His apparent sincerity and gallantry—well, I needn't go on.
In striking contrast we have had Eddie Pola doing the same job as Monsieur X, but how differently t Pola didn't fascinate me. True, he anused me—but only for a time.
If "America Calling" (how tempted one is to correct this to "America Caterwauling") is typical of radio programmes across the pond-well, who wants to go across the pond? The ponalty of the sponsored programme must have the services of an Eddie Pola. an Eddic Pola.

Of course, the fact that the show was just one impersonation after another by British radio artistes doing their normal stuff means that American entertainment isn't entirely *erboken* in this country. But mercifully it is only sparingly dispensed. Concentrated American items, as in "America Calling," are all right once in a way, but the B.B.C. can be relied on, I hope, to see that Eddie Pola isn't given too much encouragement.

It is amazing how these artistes all sing the same It is amazing how these artistes all sing the same type of song in the same way. There is snap about their melody kings and queens—I'll grant that much; but the seriousness of the straight love-song—the sort of thing Al Bowlly sings—is really comic. Too frequent listening-in to granophone recitals, at home, and abroad, had given me my fill of Bing Crosby so that he didn't come as a novelty.

And we can't keep on laughing at Amos 'n Andy. The slow-thinking nigger amuses for a time with his drollery, but, as I say, one can't go on being anused when he doesn't say anything really funny. It isn't national prejudice that makes me compare American humour with British, only to come to the conclusion that there is no comparison. Again, when one laughs at the American's pro-munciation of "futile" and "fragile," it isn't the

This results in plenty of potential for the automatic volume control with sensitive rectification, and a certain amount of amplification where the detector is concerned. Something has to be sacrificed, of course, and this is the purity of reproduction that could have been obtained if diode "signal" rectification had been employed. Instead, the results are comparable in purity with those obtained with a normal leaky-grid triode detector.

Those who want A.V.C. and diode "signal" rectification can use half-wave rectification for A.V.C. using one diode, and the other diode to give half-wave rectification for programme reproduction purposes. Again, full-wave rectification can be arranged for the "signal," and A.V.C. tapped off the resultant potentials developed.

AUTOMATIC VOLUME CONTROL.

The automatic volume control obtainable from the double diode-triode can be either of the direct or delayed type, the latter being very much more satisfactory from the point of view of sensitivity of distant reception. In this case the A.V.C. diode is biased, so that it does not commence to apply any checking voltage to the H.F. stages until the incoming impulses have been amplified to a certain strength, which is predetermined by a simple resistance adjustment.

There are so many variations that can be made in circuits associated with the D.D.T. valve that it is impossible to give but a brief idea of its possibilities here, though there is one use of the valve which should appeal to home constructors who do not worry about automatic volume control and its intricacies, but who are concerned with pure reproduction and economy of set construction.

full-blooded laughter that's likely to end in tears, but-well, it isn't a laugh at all, really.

The "Road to Ireland" was a very informative talk, full of historical fact and legend. I don't know that I care for that carevagine accompaniment. It isn't a touring-car, anyhow, and it thus defeats its own purpose.

own purpose. Of course, the road from London to Holyhead is a long one, and to mention every bit of legend asso-ciated with it is quite out of the question. But I think Mr. Filson Young might have aimed at a more even distribution. By 8.5 p.m. (the talk began at 8) Mr. Filson Young's romantic traveller had reached Fenny Stratford, and long before 8.30 he had crossed the (formitmed on gara 661)

(Continued on page 664.)

CUSHIONED CONTROL



This American control engineer found that the continual redjustments necessary in broad-casting resulted in shiny elbows—so he uses a cushion on the table!

This is the employment of the doublediode triode as a half- or full-wave rectifier with no automatic volume control, and as the first L.F. amplifier in the set. In this case the volume control is carried out by hand, by means of multi-mu S.G. or pentode valves, and the fact that the D.D.T. valve has both diode and triode in one envelope enables a valve to be cut out of the circuit, with obviously increased economy.

IMPROVED QUALITY.

Diode rectification is well worth while from the point of view of purity of reproduction ; but it is purely rectification, and a valve used thus will not amplify at all. Consequently, with this type of detector we have to have one L.F. valve extra to that required when we use a triode or tetrode rectifier. The double-diode triode fills both bills at once.

The Osram D.D.T. takes the normal

4 volts and 1 amp. of heater current, and has excellent triode characteristics. The slope is some 2.2 milliamps. per volt, while the impedance is 18,200 ohms. This gives an amplification factor of 40. The price is 15s. 6d.

TWO VALVES IN ONE


The triode section represents an ordinary valve, whilst the double. diode section has numerous possibilities for rectification and so forth, as explained above.





PROTECTING YOUR MAST.

PROTECTING YOUR MAST. IN cases where a "tabernacle" is not employed, and the mast buried directly in the earth, it is as well to First crosote the "foot" of the mast, painting up the "stump" end until a well above ground level when the mast is created. Then take a piece of ordinary tarred roofing felt, and attheted, with small broad-headed tacks. Wrap the felt round until you hemasting edge. If there is an odd pierer of felt to spare, cut a circle a little end, and tack this on before "step-min" the mast. Finally, see that a little roolar." of the felt protudes by organ.



Creosote and tarred felt are all you. need for this.

CURING LOOSE PLUG CONTACTS.

A BADLY-FITTING H.T. battery plug often constitutes a source of considerable annoyance, and the well-known "match-stick trick" is at best a precarious way in which to obtain a good contact. Use, instead, a strip of the "sitver paper" in which chocolate is wrapped. Wind this firmly about the pin of the high-tension plug to the desired diameter, and gently twist it into the battery socket until the contact is quite right. contact is quite right.

USE SILVER PAPER.

Silver Paper Whapped Found Plug simple expedient to prevent

crackles due to loose H.T. plugs.

AN EMERGENCY DIAL.

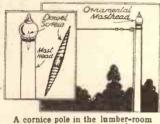
IN the course of experimental work the need is often felt for an accurately marked semi-circular dial scale. This may be extemporised by laying a trans-parent celluloid protractor on a piece of

"gas-light" photographic paper, ex-posing to light and developing and fixing in the usual way. When dry the "print" should be trimmed and cut to fit over the spindle of the component to be calibrated.

ORNAMENTAL MASTHEAD.

THE old-fashioned type of cornice pole, with heavy, carved ends, is no longer in favour for house decora-tion, but it is worth while rescuing one from the lumber-room in order to embellish-and protect from the "weather"-the head of the mast. The ornamental head will be found, as rule to be a sometra piece of wood a rule, to be a separate piece of wood, held to the cornice pole by a dowel

IT IMPROVES APPEARANCE.



often provides the ornamental masthead.

ONE GUINEA FOR THE BEST WRINKLE!

Readers are invited to send a short description, with sketch, of any original and practical radio idea. Each week \$1 1s. will be paid for the best Wrinkle from a reader, and others will be paid for at our usual rates. Each hint must be on a separate sheet of paper, written on one side of the page only. Address your hints to the Technical Editor, "Popular Wrineless," Tallis House, Tallis Street, E.C.4, marking the envelope "Recommended Wrinkles." Will readers please note that the Editor cannot, in any circumstances, guarantee to return rejected Wrinkles, and that payment for published hints is not made until ten days after they appear? The best Wrinkle last week was sent by Mr. L. Milnes, Irfon Cottage, Garth S.O., Brecs., to whom a guinea is being awarded.

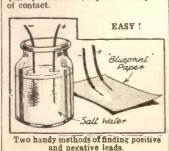
ANODE

TESTER.

Brecs., to whom a guinea is being awarded.

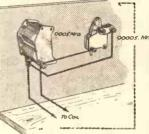
screw. Remove the head with the station, and tuning is screw, if possible, and all that remains then completed with the is to screw it into position on the mast- '00005 condenser. Owing head. A good coat of varnish will help to preserve it and add to its appearance. will

DETERMINING POLARITY. W question may arise in connection with unmarked accumulators, dry cells, or mains output. The sketch shows two quick methods of answering it. Fill a jam-jar with water, add a table-spoonful of salk, and immerse both leads. The negative "feed" will soon identify itself by the mass of small bubbles which will gather around it. The other method, which is quite as simple, is to obtain an old blue print and press both leads firmly on to a blue patch. The negative lead will quickly "bleach" the print at the point of contact. DETERMINING POLARITY.



AN IMPROMPTU VERNIER. OCCASIONALLY it is desired to use a slow-motion condenser for tuning when no vernier dial is available.

FOR FINE TUNING.



If the leads are kept short this is an excellent idea

Under these circumstances one of the 00005-mfd. series-aerial condensers which are now so popular can be pressed into service in the manner shown. It is wired in parallel with the main tuning condenser and, while the latter is being used, is left with the vanes half-way out. When fine tuning is required the main condenser is set as near as possible to the required

sketch, and take leads from the grid and plate sockets to the aerial and earth terminals respectively on the set. Two small plugs (of the grid-bias battery type) are then connected, one to the aerial lead, and one to the direct earth lead. In order to earth EARTHS THE AERIAL. Filament Sockets Joined

To A on

TOE

To Dadiala \mathcal{E}_{i} sh

647

There is much to commend this very simple method of earthing the aerial when the set is off.

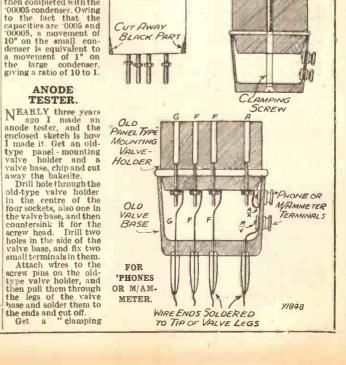
A PLUG-IN SWITCH

A SIMPLE method of earthing the aerial when a switch is not available is by means of an ordinary four-socket valve holder. Short-circuit the filament sockets, as shown in the sketch, and take leads from the grid and

the aerial it is only necessary to "plug in" to the "filament" sockets for reception to the "plate and grid" sockets as illustrated.

REMEMBER-

"CRACKLED" reproduction with Q.P.P. is extremely likely to be due to mis-matching of speaker load to output valve's impedance. The speaker manufacturers are best able to help you. (Continued on next page.)





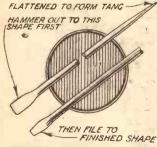
Obtaining a perfect balance with a hanging baffle.

them into the back of the baffle, one near each corner. Then get some strong picture wire, and cut two suitable lengths, fastenling the two ends of one piece to the two left-hand eyes, and the two ends of the other piece to the two right-hand eyes, as show. The speaker is then suspended from the two loops thus formed, the wires being twisted once round the supporting nails or picture-hooks. It will be seen that by adjusting the wire on either side a perfect balance can be obtained, especially if the nails or hooks are so arranged that they are towards the corner and not directly over the speaker.

SCREWDRIVER FOR SMALL SCREWS.

A HANDY screwdriver which will be found very useful for tightening small screws, such as grub-screws, in condenser dials, etc., can be made in a

condenser dials, etc., can be made in a few moments. Ohtain a stout steel knitting needle from the domestic needlework basket and heat one end to a good bright red, and then hammer it out roughly to the required shape, slightly larger than the finished tool will be. Now return to the fire once more, again allowing it to



A knitting-needle forms the "raw material" of a home-made screw-driver.

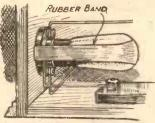
attain red heat, and then let it cool slowly by placing in the ashes under the fire grate. When cool, the steel will be quite soft and workable, and the forged end can now be filed to the size and shape required. It will be advantageous to file the end to a nice fine edge which will enable the screwdriver to manipu-late screws whose slot is too narrow to accommodate the ordinary screw-driver. driver

Before re-hardening the tool, the opposite end can be heated and flattened out to form a "tang" which

can then be driven into a piece of wood or small file haft to form a handle. All that now remains is to harden the business end, and this is accomplished by heating to a bright cherry red, and plunging into clean cold water.

MOUNTING VALVES IN CABINET.

CABINET. MANY constructors have, through lack of space in a cabinet, their valves mounted perhaps as shown in sketch.



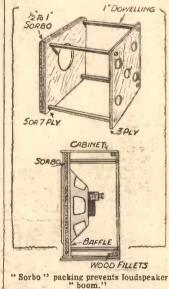
Protect the valve with a rubber band.

In time there is a tendency for the valves to work loose, and maybe a damaged valve is the result. To remedy this, slip a band of rubber, an inch strip of Inner tubing is ideal, under the valve holder, and when the valve is in slip this over the valve, which will then be held firmly in place. Incidentally this is often a good cure for a microphonic detector

for a microphonic detector.

LOUDSPEAKER FRAME.

I Is of the himse found, when fitting the baffle-board of a loudspeaker to the inside of a cabinet, that the front is too thin to allow the baffle-board to be screwed to the same. It is possible, of course, to glue wooden fillets to the front of the cabinet and then screw the baffle-board to these. I have,



however, found the method as shown

however, found the method as shown in the accompanying sketch to be a much better one. The "Sorboy" packing gives a little when the back is serewed on, provided the pieces of dowelling arc cut to allow for this, thus making a very firm job, which is, of course, essential with a-loudspeaker. The packing will also absorb bone of the "boom" which is usually prevalent with a boxed-in speaker.


usually prevents the an easy matter, It is then quite an easy matter, when it is desired to take out the speaker, simply to unscrew the back, when the whole thing will take out in one piece.

A TERMINAL HINT.

CORRODED terminals are one of the most common causes of crackling and faulty reception, parti-cularly so if they happen to be accumu-lator terminals. The usual method of preventing

trouble with accumulator terminals is to smother them with "Vascline," but the constant removal of the L.T. lead, when the battery requires charging, soon wipes this off and the terminals constantly require greasing at fairly irequent intervals.

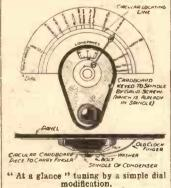
Tequent intervals. An examination of the accumulator terminals will show that in the majority to cases the bottom part of the terminal consists of a thick washer which is threaded and screwed down on the terminal shank until it locks. If this washer is unscrewed, with the aid of a pair of pliers, it will be found that there is a recess undermeath. This recess should be slightly over-filled with "Vaseline" and the washer lightlend up again. The surplus "Vaseline" can then be removed or smeared lightly over the rest of the terminal. It will be found that this dodge will preserve the terminals far better than the more usual method, and, once done, is much cleaner.



Permanently clean terminals are the reward of adopting this "dodge."

CLOCKING THE STATIONS.

I AM sending you particulars of a simple station - finder I made recently. The diagram is pretty well self explanatory. The particular con-denser used in my case was a Formo. An old clock finger, preferably the large hand, because the end is flat, was ob-tained and fixed, as illustrated, to a circular piece of cardboard, which in turn was keyed to the spindle of the

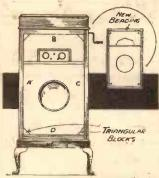


condenser by a grub-screw. The dial, consisting of fine white paper, was pasted round the outside of the original condenser dial. The stations can be marked as located around the dial. In my case I had the outside circumfer-ence for medium waves and the inner for long. The set incorporated a pushpull device.

ADJUSTING THAT RADIO-GRAM.

HOW often does an enthusiastic amateur shift his cabinet to get at the back of it when requiring to make adjustments, and also to remove accu-

adjustments, and also to remove accu-nulators 1 Many types of radiogram cabinets may be treated as shown for conve-nience. Neatly cut out the whole front panel along the sides a, b, c, d. To this fix a suitable beading, so that it is now a good push to fit in again. Next screw a triangular block in the four corners of the cabinet to which the front panel may be screwed. If the set be fitted with banana plugs and sokets and fairly slack leads it can easily be drawn forwards to make any adjustments by this method.



Avoids having to turn the cabinet round to look at the "works."

Also by setting the speaker baffle Also by setting the speak of the side back on new battens fixed to the side of the cabinet, room may be made for accumulators and H.T. batteries at the front, for those who do not use the mains.

FIXING NAME TO ACCU-MULATOR.

ON top of your accumulator will be found a small margin of pitch. This makes an ideal place to affix your name and address permanently. With a small sharp screw driver, mark the pitch deeply, similar to

engraving.

NAME IN WHITE WAX




Establish proprietary rights to your accumulator by this method.

Next place a small piece of white or yellow wax in an old spoon. Melt and pour over the words. When cool, scrape off surplus wax. Your accumulator will now have the name and address fixed against loss and wreef argingt acid

proof against acid.

RAISING THE BASEBOARD.

IT is often found that screws that fit the baseboard components snugly are too long to stop from coming through the other side. Such an awkward situation can be overcome by raising the baseboard as in sketch.



This also serves to make a thicker edge for the panel of terminal strip to be screwed against.

What's this chap's circuit ?

-whatever it is, the new Screened Pentode was designed for it.

He may have the oldest type of circuit. He may have the latest. He may have designed his own circuit, or it may be the outcome of the scientific researches of a vast radio organisation. It may be a three-valve, four-valve, five-valve A.C. set — but whatever it is, if it now employs one or more screened grid valves this new Mullard Screened Pentode will plug into it.

That is one of its great advantages. Not only does all the Power of the Pentode design of valve come into the first stages of the set, but all those old doubts which have always arisen when contemplating new valves — all those old "special circuit" pitfalls, are overcome. Ask your dealer about it. You remember the difference it made to your speaker stage when Mullards first originated the Pentode — so now plug in a Screened Pentode and bring Pentode Power into the early stages — bring your old receiver up to date.

TYPE V.P.4 Price 17/6

V.P.4

TYPE S.P.4 Price 17/6

ASK T.S.D. Whenever you want advice about your set or about your valves—ask T.S.D.— Mullard Technical Service Department—always at your service. You're under no obligation whatsoever. We help ourselves by helping you. When writing, whether your problem is big or small, give every detail, and address your envelope to T.S.D., Ref. C.M.N. STAND No. 71



The Mullard Wireless Service Co., Ltd., Mullard House, Charing Cross Road, London, W.C.2

Popular Wireless, August 12th, 1933.

ANY CIRCUIT mean •) = SEND FOR NEW POLAR EFFICIENCY CATALOGUE POLAR No: 2.S.M. The Pelar fast- and slowmotion condenser. Made in aluminium. Ball-COMPLETE THE bearings. Robust construction and rigid frame-POLAR RANGE AWAITS work as illustration. ·0005 0003 676 INSPE CTION POLAR COMPAX RADIOLYMPIA according Solid dielectric. Suitable for tuning or reaction. Supplied with knob. ·0005, ·0003, ·00015, ·0001, ·00005 2/6 POLAR DIFFERENTIAL Insulated spindle. Improved design. Supplied with knob. POLAR APERTURE design. Latest design. Slow - motion 0001, 00015, 0003 2/control. Baseboard mounting. Pleasing appearance. Fitted (each side) lampholder. WINGROVE & ROCERS, LTD. 716 188-189, STRAND, LONDON, W.C.2 ·0005, ·0003 FOLAR WORKS, OLD SWAN, LIVERPOOL. Grems : Compounded, Estrarid-3328 have produced ANSWERS THE FINEST AERIAL FOOT AERIALITE'S SUPER AERIAL 1933-34 Mr. L. S. Hargreaves Managing Director of Acrialite 14 Up-to-Date Reliable De la pper H.D Il Strands of Get Your All Foxtures Club Heading THE success of Aerialite Aerial Wire last season so convinced me that wireless enthusiasts definitely Now appreciate every step made in the progress of radio repro-Сору duction, that I have now produced a super aerial, LEVENSTRAND, which BETTERS THE BEST. This super aerial has a larger copper surface than OU must have ANSWERS Football Annual (now on sale). It is packed with facts This super aerial has a larger copper surface than any other on the market, which ensures better results than have ever been possible before. Double thickness of the now famous Aerialite covering ensures perfect insulation, and our stupendous offer of £200 FREE LIGHTNING. INSURANCE with every coil is your guarantee and safeguard from lightning. LEVENSTRAND is absolutely guaranteed to give better results, more stations and greater volume. and figures indispensable to the "Soccer Fan." All the English

more stations and greater volume.

by test. down to

RIALITE

THERE IS NO STEEL WIRE IN LEVENSTRAND.

50 ft. 1/9, 75 ft. 2/6, 100 ft. 3/6.

PERCOLITE proves how all important is a good earth. This improved chemical earth gives remarkable results compared with any other. Percolite will definitely improve reception and is the world's best earth by test. Simple to fax, Percolite is the earth that gets right **2/6** down to it.

down to it. AERIALITE 7-STRAND PURE COPPER AERIAL. You can still obtain AERIALITE 7-strand Pure Copper Aerial Wire in boxes." Prices : 50 it. 1/3, \$5 it. 1/10, 100 it. 2/5. From your dealer or direct from :

T., MANEN

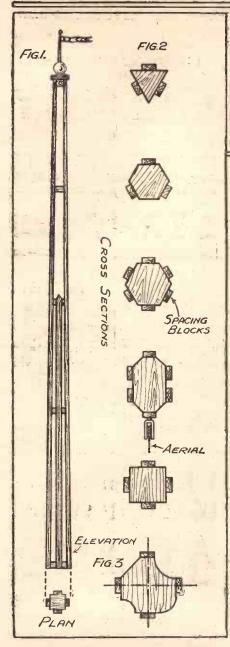
LT! AERIALITE MOUSE

INSTURANO.

4LL-COPPER

EARTH TUBE

League Fixtures arranged under Club Headings, Cup Tie dates, International Matches, and and details about new players are given clearly and concisely. This handy book is so arranged that you can fill in the results of your team's matches throughout the season.



THE form of aerial mast set out below is suggested as a means of making

those useful objects pleasant to see while not involving great outlay; masts of this kind, in fact, can be easily constructed by an amateur.

Instead of the round pole, the mast proposed is built up of ordinary straight, sound tile-battens fixed to central spacing blocks, put at regular intervals in its height.

A Skeleton Frame.

The usual tile-batten is $1\frac{1}{2}$ in. by $\frac{3}{4}$ in., and can be bought in lengths of some 12 ft. at only, say, 3/- per 100-ft. run, so that the material is cheap enough. It can be built up in the mast in such a way as to form a kind of skeleton frame, light and open so as not to present large surfaces to the wind and at the same time form an object of some artistic pretention, agreeable to view. The spacing blocks can be made of odd bits of deal. The drawings of the proposed system of mast construction given explain themselves, as the method is



A novel method of constructing a strong and pleasing-to-look-at mast from lengths of 1½-in. by ¾-in. wood. The material is inexpensive, and the simple work is described—

By A. TREW.

very simple; thus, Fig. 1 is a general elevation. to a small scale; Fig. 5 gives details of a mast at various levels; while Fig. 2 shows plans (or cross sections) of the mast, showing various forms it can take, according to the height of the proposed mast and the shape of the intended crosssection of it. It also shows the regularly spaced blocks to which the battens are nailed, and, too, presents methods of design for a three- or four-batten mast, the larger number of battens being, of course, for the higher masts.

It will be seen here that the sides of the mast incline inwards towards the top at a suitable slope. The spacing blocks will therefore be smaller towards the top of the mast. Fig. 4 suggests how the joints are to be made if more than one length of batten is needed to make up the higher masts; they can be either "butted" or "lapped" at the ends, and secured to spacing blocks at and near the required joint.

Ornamental Spacers.

The top of the mast could be capped, and a ball and finial, or vane, added if desired.

It should be noted that it is not necessary to run all the battens up the full length of the mast, and some of them would stop at a suitable spacing block, and be finished off with a pointed top to improve appearances—see Fig. 5. The battens can be used as purchased, or, if a better finish is desired, they can be wrought. The spacing blocks, also, could be cut to ornamental shapes, as shown in Fig. 3. For preservation the battens, etc., could be, as the lengths are cut, or when the mast is made up, coated with some wood preservative, or, if the parts have been wrought, painted white or finished in aluminium.

It is presumed that the mast, when finished, is to be fixed to a wall or other solid structure, with wrought iron staples, otherwise the mast can easily be secured in some other way at the ground level according to the particular case.

The aerial wire, etc., can be attached to the mast in the usual manner, and, should further firmness in the mast be required, stay wires can be added as in the larger class of flagstaffs.

From an actual mast 19 ft. high, made in the mode described, it has been found that the assembled structure is light, rigid, and of pleasing appearance.

Should anyone adopt the above-described

FIG.4. Fig. 5 RUTT TOINT Two BATTENS OUR B LAPPED TOINT

system of mast construction, the result will also be satisfactory in every way in appearance and use.

STATION INFORMATION

LUCERNE.—Among the interesting facts that emerged at the Lucerne Conference was this: that the total number of existing and projected European broadcasting stations is 232.

PLYMOUTH.—The earth system at the Plymouth station consists of 21 plates, each 8 ft. by 3 ft., buried to a depth of 9 ft. in a semi-circle of 25 ft. radius, in the yard outside the transmission-room.

LAHTI, FINLAND.—The new wavelength to be used by Lahti next year is 1,145 metres.

RUMANIA.—The "Radio Romania" station has been allotted the wavelength of 364.5 metres when it comes into action next year. THE MIRROR OF THE B.B.C.

MORE NEW B.B.C. STATIONS

The Return of Percy Scholes-At the Show, etc.

THE B.B.C. plans for re-arranging wavelengths consequent upon the adoption

of the new wavelength plan are now taking shape. With the opening of Droitwich the various Regional transmitters will shed their National waves for the benefit of new stations in those parts of the country at present inadequately served.

It seems certain that there will be new stations at Inverness and in Norwich and that Newcastle will maintain its own wave. Another effect of the changes which will not be so popular locally is the probable synchronisation of Plymouth, Bournemouth and Newcastle.

A great struggle has been going on about the future of Plymouth. On the one hand, there has been the eager aspiration of Mr. E. R. Appleton, West Regional Director; while on the other was the steady pressure of the London Headquarters. The latter has won.

Lady Snowden Active.

Those who thought that Lady Snowden's influence on broadcasting would cease with her withdrawal from the Board of Governors were sadly mistaken.

Lady Snowden is more keenly interested in broadcasting than ever before, and with the signal advantage of being able to criticise both with independence and authority.

Much will be heard from hcr, both in print and on the public platform.

Musical Homes.

The return to the microphone of Mr. Percy Scholes will be an event of lively interest to that large body of listeners who still remember his stimulating and pleasant personality in the early days of the B.B.C. This time Mr. Scholes will under-take a series of programmes entitled " Musical Homes."

The intention is to depict the early lives of certain composers in their own domestic environment, making them creatures of flesh and blood rather than classical abstractions.

By O. H. M.

Szigeti.

British listeners can look forward to at least one rare treat this autumn when Szigeti, the distinguished Hungarian violinist will give a special recital con-ducted by Failioni, of Budapest.

An American Cheerio.

The B.B.C. is considering the relay from the United States of the famous " Cheerio " hour, which is broadcast regularly by the N.B.C. It owes its origin to Charlie Field, great friend of ex-President Hoover's and a noted American idealist.

It will be interesting to sample what the American regard as "encouraging" programme material.

B.B.C. at Olympia Radio Show.

Here is some further information about the variety programme and the revue which are to be presented in the speciallyconstructed theatre and at which audiences of about two thousand people will be able to attend in the National Hall. On the opening day, August 15, the variety programme will be given from 6 30 to 7.45 p.m. and the revue from 8.25 to 9.40 p.m. On other days during the run of the Exhibition the revue will be given in the earlier and the variety programme in the later period. The revue and each variety bill will be relayed in the National and Regional programmes on Friday, Saturday, Monday and Thursday, August 18th, 19th, 21st and 24th respectively, and all or part of the programmes given each evening will be rebroadcast in the hall by means of an amplifier designed by the B.B.C. and feeding a number of loudspeakers.

This apparatus may also be used for feeding current programmes to Olympia for demonstration purposes, over a land-line connecting Broadcasting House with the Exhibition.

At the time of writing these notes the cast of the revue is not complete, but Anona Winn and Paul England are among the artistes so far engaged. The show is being devised by John Watt and Harry Pepper, and that is quite sufficient to ensure its success.

(Continued on page 668.)



Weekly jottings of interest to buyers.

N the construction of most H.F. types of sets these days a sheet of copper foil is required over the baseboard. One would hardly call it the ideal way of doing the job, for, apart from the difficulty of fixing, the foil is apt to show every finger mark.

Necessity is the mother of invention. Here was another little problem to be overcome, and to Messrs. Peto-Scott goes the credit for having found a way out by the introduction of an entirely new and patented process for the treatment of baseboards.

Peto-Scott "Metaplex," baseboards are as easy, in fact easier, to work with than the ordinary baseboard covered with foil. Moreover, they do look respectable.

A New Process.

I am afraid I must not give away the secret of the processes involved, but at least I can tell you that they are ordinary plywood baseboards sprayed with "that little something that some others haven't got."

These new Peto-Scott metallised baseboards are quite efficient in use, and you can solder on to them in just the same way that you can on foil. They have a sandblasted aluminium appearance, and the prices are quite reasonable.

R. & A.'s Well-guarded Secret.

Rumour has it that a bombshell of the first magnitude is about to be dropped on the wireless world by our old friends

Reproducers and Amplifiers at Wolverhampton. Perhaps I know sufficient about it to know that the rumour is not without foundation.

At any rate, they have had the equivalent of sentries with fixed bayonets on the doors of their labs. for some months past, and that sort of thing isn't usually done for the fun of it.

However, to avoid all risks of my being "bumped off," perhaps I had better say no more about it at this stage except to suggest that if you are contemplating the purchase of a new speaker, it might be worth while to wait for another week until

(Continued on page 664.)





DRESSED FOR A BROADCAST REVUE



PLUG IT INTO ANY 200-250-VOLT MAINS

I^T is doubtful if the mains receiver of the future, unless of particularly powerful type, will incorporate a mains transformer, even though it is intended for use on A.C. supply mains. It will have a rectifier for the H.T., but the heaters of the valves will be fed with "pure" mains power without any interposition of a step-down filament transformer.

Indeed, the valves will either be of the full-voltage, mains type or they will be fcd in series with the mains supply with a barreter or breakdown resistance in circuit. Sets with these valves will be of the universal type, for they will operate equally well on either D.C. or A.C. mains, without the slightest alterations in the circuit or the method of attachment to the supply.

Saving in Cost.

This will introduce a great saving in cost of construction as well as size of the design, while the operation should be no more expensive. The fact that the sets will be available for either D.C. or A.C. will widen their appeal and usefulness by a very great extent. Unlike the ordinary all-electric receiver, the "Universal" Three can be used on either A.C. or D.C. mains without the smallest readjustment or rearrangement being made. It is thus the ideal receiver where the mains supply is liable to be altered or in cases where a move to a new district is a possibility.

Designed and Described by the "P.W." RESEARCH DEPARTMENT.

COMPACT DESIGN

EASY TO

BUILD

ONE MODEL FOR BOTH TYPES OF SUPPLY

Though everybody admits that the type of set we have outlined will undoubtedly be the set of the future, it does not appear to have been recognised that there is no need to wait for the future before the ideal can be put into practice. With the low-consumption D.C. valves now on the market it is possible to build a universal mains set right away, as we shall show in these pages.

There are plenty of suitable mains valves of the low-current heater type that can be pressed into service on such a design, and in the set whose details we shall give you here we have used the well-known '25-amp. valves made by Marconi and Osram.

Circuit Details.

The circuit chosen is a straightforward one, utilising an ordinary screened-grid valve followed by a leaky-grid detector and a transformer-coupled L.F. amplifier. The circuit arrangement is shown in the theoretical diagram, where it will be seen that the first coil is one with a separate aerial winding, not an auto-coupled arrangement. (Continued on next page.)

USE THESE PARTS

FOR EXCELLENT RECEPTION

Component.	Make used by Designer.	Alternative makes of suitable specification recommended by designer.	Component.	Make used by Designer.	Alternative makes of suitable specification recommended by designer.
 2 0005-mfd, tuning condensers 1 pair matched screened dual-range coils 2 4-mfd, fixed condensers 2 2-mfd, doc doc. 1 -25-mfd, do, do. 1 -05-mfd, do, do. 1 0001-mfd, do, do. 1 0003-mfd, differential reaction condenser 1 -meyohm grid leak with wire ends 1 30,000 - ohm resistance with terminals or wire ends 	Polar No. 2 S.M. Telsen W.287 T.C.C. type 8D Dublier 9800 Telsen small type Telsen small type Dublier 670 Dublier 670 Telsen type W185 Dublier 1 watt Graham Farish "Ohmite."	Utility, J.B. Dubilier Polar, J.B., Ready Radio Goltone, Lissen, Igranic Dubiliez	1 screened H.F. choke 1 L.F. transformer 1 output transformer 1 combined mains plug and '5 amp fuses 1 1 metal rectifier 4 terminals 1 mains resistance 1 panel, 16 in × 7 in. 1 "Metaplex" baseboard, 16 in.x 12 in. 1 cabinet to suit above 1 terminal strip, 5½ in. × 2 in.	Graham Farish H.M.S. R.I. ⁽⁴⁾ Difeed ⁷⁷ Ferranti O.P.M.8 W.B. Bulgin type S88 Bulgin type F.15 Westinghouse H.T.7 Belling & Lee type R Bulgin M.R.5 B.R.G. Peto-Scott B.R.G.	Bulgin, Telsen, Wearite Lissen, Varley Telsen, Benjamin, Lissea
1 1,000-ohm do. 1 600-ohm do. 1 350-ohm do. 1 10.000-ohm wire-wound	do. do do. do. do. do. Igranic 2235/6	do. do. do. Lewcos, Varley, Watmel	1 terminal strip, 8 ¹ / ₂ in. × 2 in. 5 yards insulating sleeving	B.R.G. Goltone	
potentiometer 1 L.F. smoothing choke	Lissen L.N.5301	Ferranti, R.I., Wearite,	7 yards 18-gauge tinned wire Flex, screws, etc.	Goltone	

Differential reaction is applied from the

anode of the detector, which is in turn

coupled to the output valve through a transformer. This latter should be chosen

to be able to carry a reasonable anode

current without serious loss of primary

inductance, for with the possibility of the

set being operated on mains of only 200

volts we cannot afford to lose any potential

through shunt-fed transformer resistances.

The anode circuit of the set is fed from the

mains through a dry rectifier, which can

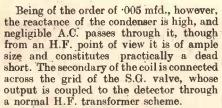
be left in position whether the receiver is



This is most important, for the aerial and earth terminals of the set must be electrically (from a D.C. or A.C. point of view) disconnected from the "earthed" points of the receiver. This is essential if the set is to be completely immune from such aggravating things as live earth or aerial terminals, a state of affairs that will exist when it is used on D.C. mains with positive earthing or on normal A.C. supply mains.

A Question of Capacity.

It might be argued that the .005-mfd. condenser in the secondary to earth circuit might render the passage of A.C. to the aerial and earth possible, and thus nullify the statement that the primary winding of the coil is free from mains potential. This might be the case if the condenser were large enough, for if it were of the order of 4 mfd. or so it would undoubtedly pass quite a considerable A.C. current, though it would be a complete stopping device for D.C.

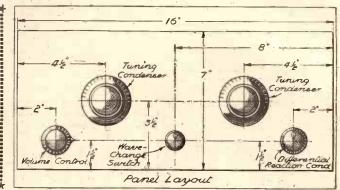


This is done both in the interests of selectivity and of simplicity of construction, for it allows the moving vanes of the tuning condenser to be at earth potential without any need for series condensers or shunt-fed circuits.

AN EFFICIENT LAYOUT

Despite its universality, the set has no com-plications, and its sim-plified layout and easy handling can be judged from the well-balanced panel. The wiring diagram below further illustrates the comparative sim-

below further illustrates the comparative sim-plicity of this remark-ably efficient receiver, which is designed to work on any 200/250-volt mains, whether of D.C. or A.C. type.



Concerning the Rectifier.

on D.C. or A.C., or can be short circuited or left out for D.C. operation without affecting the results in any way

The smoothing choke should be left, and the decision concerning the use or not of the rectifier on D.C. must be left to the constructor. If he is likely to change over from D.C. to A.C. in the near future he might as well use the rectifier at the start, and he will have to make no alterations at all when the mains change their character.

The mains resistance that is connected between the set and the mains is retained, no matter what the supply system, though if

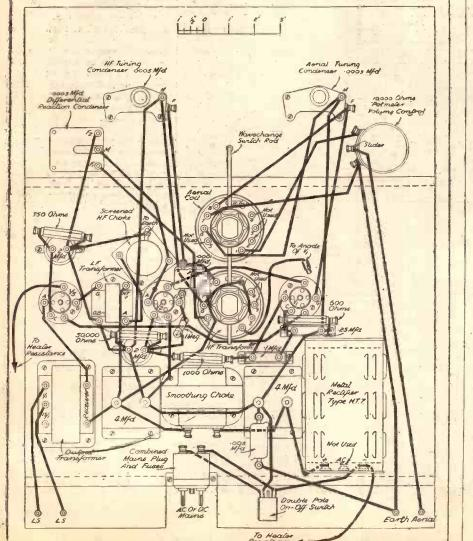
-	
(++++++++++++++++++++++++++++++++++++++	VALVES AND ACCESSORIES WE RECOMMEND
	VALVES.—S.G., Marconi or Osram D.S. Detector, Marconi or Osram D.H. Output, Marconi or Osram D.L.
	ACCESSORIES.—Aerial and Earth Equip- ment, Electron "Superial"; Goltone "Akrite"; Radiophone "Receptru" down lead; Graham Farish "Filt"
	earthing device; Bulgin lightning switch. LOUDSPEAKERS W.B., Ferranti, R. and A. Marconiphone, Blue Spot. Rola. H.M.V.
*	Epoch, G.E.C., Atlas, Ormond, Celestion.

the rectifier is done away with the 4-mfd. condenser that is shown connected to the junction between the rectifier and the smoothing choke can be omitted.

Heaters in Series.

The heaters of the valves are connected in series, and it is important to note that the detector valve is the last of the chain. In other words, it is wired so that one side of its heater is at the negative end of the mains supply. This is not only important where the mains are D.C., for it is advisable to have the detector heater at "earth' potential, no matter whether the mains are D.C. or A.C., though, of course, the question of mains polarity does not come into it where the A.C. type is concerned. A mains plug with combined fuses is

used for connection between the set and (Continued on page 656.)



654

FIRST RELEASES • NEW SEASON'S PROGRAMME

J.G.

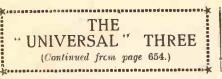


G.E.C. Superhet 5 For A.C. and D.C. Mains **£14-14-0**

HIRE PURCHASE TERMS – Deposit £1.5.0 and 12 monthly payments of £1.5.0. (Release dates: A.C. Model August 21, D.C. Model September 11.) G.E.C. Battery M.C.3 (including Batteries) £5.17.6 HIRE PURCHASE TERMS-Deposit 10/- and 12 monthly payments of 10/-. (Release date : August 21.)



Advt. of The General Electric Co. Ltd., Magnet House, Kingsway, London, W.C.2



The quickest method of testing for "life" is to switch on and off quickly (after the set has warmed up), listening for clicks in the loudspeaker. Another method is the use of reaction, plops in the speaker denoting that all is O.K.

If the set seems dead try reversing the mains adaptor that plugs into the electric light or power socket, and listen again for the results of the same tests. On A.C. this procedure is not necessary, for we are not concerned with any need for polarity : the dry rectifier corrects that for us. In the case of D.C. it cannot assist; it merely passes the unidirectional current when it is in the correct direction, and

****** NO MAINS TRANSFORMER is employed in this design, which features a dry metalrectifierthatis permanently connected for both A.C. and D.C. The ingenious circuit arrangement by which this is made possible is shown below.

These are of rather high value for the set in question, for the heaters of the valves take only 25 amp., and the H.T. circuit a mere 28 milliamps. Thus the 1-amp. fuses do not really protect the set in the circumstances.

Choosing the Right Fuses.

The best thing to do is to specify .5-amp. fuses with the holder if the component is to be bought from the manufacturers direct, or by post from a dealer. while if the mains plug is purchased over the counter the dealer should be asked to change the fuses for the .5-amp. size.

The fuses are changed by the simple procedure of unscrewing the two terminals on the bolts running through the plug (with the set disconnected from the mains, of course), when the plug section of the holder will come away from the rest, leaving the fuses protruding. They are kept up against the back of the plug pieces by means of spiral springs, so when the fuses are removed care must be taken that the springs are not lost or damaged.

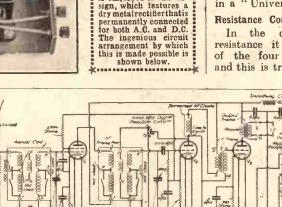
The value of the fuses will not be affected either by the voltage or by the type of electricity supply, for all adjustments for voltage is made on the mains resistance, while the style of supply is immaterial in a "Universal" set.

Resistance Connections.

In the connections of the mains resistance it will be found that one of the four terminals is marked 3V, and this is treated as the "common." ter-

minal, one of the two connections from the set being taken to it.

The other three terminals are marked 200/210, 220/230, and 240/250 respectively. To one of these should be joined the remaining lead, the terminal being chosen in accordance with the voltage of the mains with which the set is to be used.



Condenser

the mains, the resistance being connected by a couple of conveniently lengthened flexibles to the points in the set shown in the diagrams. It should be noted that this resistance must be so placed that it will not be too confined with regard to air space,

dissipated. A convenient place is on the back of the cabinet, the latter not being pushed close up to a wall or cupboard, but allowed to remain fairly well out in the open.

for it gets quite hot, and the heat must be

Mains Switching.

The mains switch on the set at the back breaks both poles of the mains, and thus completely isolates the interior of the set when in the off position. This makes it quite safe to carry out any alterations to the wiring or connections to the heater resistance while the set is connected up, so long as the switch mentioned is " off."

The operation of the set is perfectly normal, the two tuning condensers working independently of one another. There is thus no ganging or trimming to be done, and the aerial circuit potentiometer volume control is obvious in action. Reaction is normal; in fact, the "Universal" Three is as easy to handle as the simplest of battery sets, though it will give all the advantages of mains drive.


Preliminary Tests.

The normal time for the valves to heat up (one of the most annoying things in mains radio, in our opinion) will pass after switching on, so that before trying the set it will be necessary to wait half a minute or so to see if it is "alive." This test is essential when D.C. is employed, for in this case the polarity of the mains counts, and the mains plug must be inserted the right way round.



completely stops it when it is wrongly applied.

Before we end this description we should like to say a few words about the fuses used in the "Universal" Three. These are contained in the combined mains plug and fuse box. screwed on the back of the baseboard, and as supplied by the makers the box normally contains two 1-amp. cartridge fuses.



"My friends are simply amazed at the performance"

(Sgd.) C.J.D., Weaste

Most of the leading set-makers fit Exide Batteries for L.T. or Drydex Batteries for H.T.



RED TRIANGLE

Drude.

FOR WIRELESS

Obtainable from Exide Service Stations and all reputable dealers. Exide Service Stations give service on every make of battery Exide Batteries, Exide Works, Clifton Junction, nr. Manchester. Branches: London, Manchester, Birmingham, Bristol, Glasgow, Dublin and Belfast. IOI XC



A NEW "AUDIRAD" CHOKE

.658

PRACTICALLY coincident with the Badio Exhibition, Messrs. Radio Instruments are introducing a new model of their famous "Audirad"

introducing a new model of their famous "Audirad" choke. This component is, of course, an ingenious com-bination device embodying in the one compact unit both L.F. and H.F. choking systems. It can be used in any position in a circuit occupied by an ordinary L.F. smoothing, but also acts as a suppressor of H.F. irregularities. This the nor-



This the nor-mal L.F. choke is unable to do. And inasmuch as H.F. interference from the mains is frequently ex-perienced, it is often necessary to employ an H.F. choke in order to deal with

So the "Audi-rad" saves at least one extra component and the additional wiring entailed by its use.

It presents no complications at all in its appli-cation, and it is aseasily mounted

and wired as any other choke. The H.F. "stopper" embodied in it in no way detracts from its performance as an L.F. choke; in fact, as will no doubt be appreciated by al!, it actu-

fact, as will no doubt be appreciated by all, it actu-ally inproves it. Further, the H.F. suppression is independent, perhaps, to some extent, assisted by the skilfully constructed L.F. section. In appearance an "Audirad" has no peculiar features, and its size compares favourably with any single-function choke. Indeed, in view of its high electrical efficiency it can be considered as being unusually compact. The new model has a much lower resistance than

unusually compact. The new model has a much lower resistance than the original one; it is now only about 500 ohms, which is a most attractively low figure. Nevertheless, its high inductance at heavy currents is fully main-tained. This has been achieved, I should imagine, by the provision of a heavier core and a reduction of wire. Anyway, whatever the method, the result is stikingly effective. The H.F. "stopping " has been improved. Origin-

NE is often asked to make provision for listening in two widely separated rooms of a house : one for winter use and one for summer. The solution of the problem is up to you. If the set has an independent loudspeaker the usual practice is to run flex leads where required.

An objection to this method is that if fading occurs there is no means of increasing reaction apart from a tiresome journey downstairs and up again, by which time



ally very good, it is now nothing short of excellent. Further, an additional terminal is provided, and this connects to the junction between the H.F. and L.F. sections. Therefore the component can be used as an H.F. choke pure and simple, if desired, and the way is also wide open for its application to numerous special and novel filter and smoothing circuits. This versatility should strongly appeal to the home constructor, for if he purchases an "Audirad" instead of an ordinary L.F. choke for a loudspeaker output circuit or a mains set or unit (it costs no more than most and rather less than some) he gets a very efficient L.F. choke, with, if he wants to use it the useful automatic H.F. suppression, plus the poten-tialities of future application to many other tasks. At 8s. 6d., the price of a quite ordinary L.F. choke,

At 8s. 6d., the price of a quite ordinary LF. choke, this new "Audirad" seems to me to be one of to-day's best radio bargains, and I cannot see how it can possibly fail to prove one of this season's greatest successes.

THAT CAR RADIO

I recently described, in this page. an H.T. con-verter for car radio made by the Electro Dynamic



The E.D.C.C. H.T. Converter for Car Radio.

TWIN AERIALS

Some useful installation hints.

×-----

the fade has probably vanished and the

set gone into oscillation. In the case of a

set with built-in speaker the method is

impracticable, as it means buying an extra

taken from a common mast and stayed to opposite chimneys, the leads-in going to the rooms in which the set will be used.

There are no objections to this plan except

on the grounds of unsightliness, and experience shows this fear to be groundless, two aerials being scarcely more noticeable than The cost is negligible, and where the

The sketches show a double lead-in to the left, and twin aerials on the right

one.

An effective way out of the difficulty is to instal two aerials. A separate aerial is

speaker and fitting external terminals.

Popular Wireless, August 12th, 1933.

Construction Co. But in some way—you know how these things happen—my notes were illustrated by a small E.D.C.C. anode converter and not the special car model.

However, you can now see exactly what this latter looks like if you examine the illustration reproduced herewith.

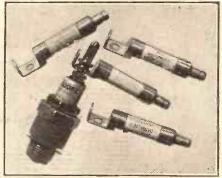
It shows the car converter removed from its special water-tight case, and reveals something of its clean, compact construction, though to appreciate this fully you must examine the thing itself.

THE USE OF SUPPRESSORS

The ignition system of a motor-car can be com-pared to a series of wireless spark transmitters. Each sparking plug is the focus of an oscillatory discharge, and every time it operates in order to explode the petrol mixture in the cylinder a train of ether waves is sent out.

These do not over any very great distance, but they go far enough seriously to interfere with re-ception on a receiver fitted to the car itself. And the trouble is, the interference is practically "un-tuned," i.e., it can be heard all round the dial and cannot be tuned out like a broadcasting station.

There are two ways of dealing with such inter-ference, and they both have to be applied at the source of the trouble.



A set of Dubilier Suppressors. One connected to a sparking plug. One is shown

Firstly, a set of screened plugs can be used in conjunction with screened wiring, or, secondly, suppressors can be placed on the plugs.

This latter is the simpler method, and it is thoroughly effective. Suppressors can be fitted by anyone, and if properly designed they do not in any way interfere with the functioning of the normal petrol engine.

They are specially made high resistances, and they stop the ignition system from being an oscillatory and rather effective radiating circuit.

Dubiller are making these special suppressors for car radio, and those I have examined and tested are perfectly satisfactory in every way.

Personally, although I wouldn't mind using Dubilier suppressors, I should hesitate a long time before putting on my car suppressors made by any firm with which I was not fully acquainted.

set is shifted only once or twice a year the system is the ideal one.

A method that might suggest itself at first sight is a tapped lead-in. This is, however, bad practice, for there will always be some 30 or 40 feet of useless wire attached to the aerial, and in addition the risk of the end of the lead-in not in use coming into contact with a metal object and earthing the whole aerial. The result would be a most puzzling stoppage of signals.



"It's elementary Watson... WITH AN ALL-IN-ONE"



Standard Model "All-in One" Radiometer for Battery Sets only, as shown here. **12/6** Price



De Luxe Model for Battery Sets, Electric Receivers and Mains Units, Price



"The invaluable assistance of an 'All-in-One' Radiometer enabled me to track down the trouble with this radio set very quickly. The transformer was burnt out. If the fault had been anything else, however, I could have traced it just as easily and as quickly with this marvellous instrument to help me."

The "All-in-One" Radiometer well deserves its name—"The Sherlock Holmes of Radio." Every radio owner needs it, because by its aid he can be assured of perfect radio performance at all times. The "All-in-One" tests valves, circuit, batteries, condensers, transformers, and any other components, registering a verdict on each in a few moments.

There is no other instrument in the world like the "All-in-One" Radiometer. Ask to see it demonstrated at your radio dealers, or write direct to PIFCO LTD., High Street, MANCHESTER, or 150, Charing Cross Road, London, W.C.2.





YOU may find, perhaps, a couple of radio stations marked on your broadcasting map in a more northerly position than that of CJCA, which is situated at Edmonton. Alberta, Canada. Edmonton, however, is the most Right in the north of Canada, where bleak winds whistle and snow blizzards sweep the countryside, nestles the most northerly regular broadcaster in the New World— C J C A., Edmonton—the station described on this page. By J. F. STIRLING.


northerly *regular* broadcaster in the Dominion of Canada, and hence it occupies, also, the rather proud position of the most northerly broadcaster in the New World.

An Improvised Studio.

CJCA; Edmonton, Canada, first vibrated the ether on the night of May 1st, 1922. The station was founded by the *Edmonton Journal*, *Limited*, which concern still retains the ownership and control of the station.

In those days CJCA was a very small affair. A Marconi transmitter, known as

PRESENT TRANSMITTER PANEL



So hard-worked has the Edmonton station been since its inception that the transmitter has been changed several times. It does not confine its work to broadcasting entertainment, but conducts other very useful services as well.

the Y.C.3, together with an improvised studio and a carbon microphone or two, was all the equipment it possessed.

Nevertheless, so successful did the Edmonton station become that, after two years' working, a new 500-watt

Marconi transmitter was installed. The broadcasting accommodation was entirely redesigned and enlarged. Studios were added, and incidental equipment was purchased.

December, 1928, saw another enlargement of CJCA. On December 18th of that year an entirely new CJCA was opened. This broadcasting station had its transmitter located some ten miles from the city of Oliver, Alberta, and its studios in the Journal building at Edmonton.

This is the station which now operates in the northern parts of Canada, and which

serves the areas of the Arctic even as far as the frozen coastline of the extreme north.

Newspaper Control.

CJCA at present works on a wavelength of 517 metres. A 100-ft. five-strand flat-topped aerial, supported by two 150-ft. steel masts, serves to fling off the Arcticbound broadcasts. Immediately below the aerial is the transmitting house, a lonely-looking place, which houses the modern transmitter of the station and the various control units. Power for the transmitter is brought by cable line from Edmonton, some ten miles distant.

At Edmonton the station's studios are located. These form part of the building which is occupied by the offices and other departments of the Edmonton Journal— Canadas most northerly newspaper.

Station CJCA's programmes are split up into two main sections.

First, there is the ordinary local broadcasting service a service which is more or

Popular Wireless, August 12th, 1933.


less like the ordinary run of all such broadcasts. Then, on certain days of the week, the station runs a "special northerly service," that is to say, a broadcasting programme which contains news and other matter of special interest to the lonely and the often ice-bound settlers and trading communities at the Arctic coast around the McKenzie Delta, in western Alaska, and even, it is said; in the frozen East towards the Hudson Bay and Greenland.

Licensed by the Government.

The Edmonton station is licensed by the Canadian Department of Marine and Fisheries, and, although there are talks of a Government monopoly of radio services in Canada, the station authorities of C J C A are against the loss of their individuality which the establishment of the monopoly would entail.

C J C A's practical usefulness in a semifrozen world may be gathered from the

THE FIVE-WIRE AERIAL



Two steel masts 150 feet high are employed, the aerial being 100 feet long. The transmitter building is immediately below the aerial.

following incident, which, incidentally, is merely one of scores.

Diphtheria had broken out rather severely at Fort Vermilion—a northern trading post in Canada. Word of the spreading infection was carried to Edmonton by a runner who made the journey on snow-shoes to the nearest railway terminal. From this spot, word was flashed to Edmonton along the rail telegraphs.

Problem Solved.

Immediately Wop May and Vic Horner, two local aviators, set off in a small 'plane to carry supplies of antitoxin and other commodities to the stricken Fort Vermilion.

The temperature was well below zero, and the problem was how to arrange for the Fort Vermilion settlers to clear away the snow so as to provide a safe landing-place.

Radio solved the problem. In a very short time, Edmonton's station, CJCA, was flashing messages of instruction to Fort Vermilion, thus clearing up the difficulty, and, incidentally, bringing the diphtheria epidemic to an eventual close.

ON TOP AT OLYMPIA

NATIONAL RADIO EXHIBITION, STAND No. 92 Advi. of The General Electric Co., Lid., Magnet House, Kingsway, London, W.C.2.

2 YES

MADE IN ENGLAND

1111



All Editorial communications should be addressed to the Editor, POPULAR WIRELESS, Tallis House, Tallis Street, London, E.C.4.

All inquiries concerning advertising rates; etc., to be addressed to the Sole Agent's, Messrs. John H. Life, Ltd., 4. Ludgate Circus, London, E.U.4. The constructional articles which appear from time to time in this journal are the outcome of research and experimental work carried out with a view to improving the technique of wireless reception. As much of the information fairen in the columns of this paper concerns the most recent developments in the radio world, some of the arrangements and specializes described may be the subjects of Letters Patent, and the amatteur and the trader would be well advised to obtain permission of the patentees to use the patents before doing so.

set). You will probably find that the set will only oscillate under the above conditions when the two circuits are in tune with each other, and this can be used as an indication. It is convenient to perform the operation at some point near the middle of the tuning range. Now increase the capacity of the neutralising condenser. Test at intervals for oscillation as this is done, and you will presently find that the set has ceased to oscillate, and will not recommence even when the tuning dials are slightly readjusted.

tuning dials are slightly readjusted. Next increase the reaction a little until the set once more oscillates, and again increase the neutra-

QUESTIONS AND ANSWERS

HOW. TO RE-NEUTRALISE.

J. N. W. (Rotherham) .- "I am going to bring out an old neutralised set as a stand-by, but shall have to re-neutralise with the new valves in.

"How is it done ?"

We recommend the following method for use in sets employing one stage of H.F. and provided with a reaction control.

a reaction control. First set the reaction control at minimum, and likewise the neutralising condenser. Now, on set-ting the tuning condensers so that the two tuned circuits are in step, with each other, it will probably be found that the set is oscillating. To test for oscillation, touch one or other of the sets of plates of the tuning condensers (this may be sith of the other times of the current of the sets of plates of the tuning condensers.

either the fixed or moving, according to the particular

Popular Wireless, August 12th, 1933,

lising condenser setting until oscillation ceases. Slightly readjust the tuning condensers again to make sure that the set is completely stable ones more. Proceed in this way until it is found that the correct adjustment of the neutrodyne condenser has been overshot. Once this point has been passed is will be observed that further increases of the neutro-dyne condenser setting no longer stop oscillation, but cause it to become stronger. Obviously; one must not overshoot, the object being to find such an adjustment of the neutralising condenser as will permit the greatest setting of the

condenser as will permit the greatest setting of the reaction condenser to be used without producing oscillation

oscillation. It will then be observed that when the two tuned circuits are in step, and the set is brought to the verge of oscillation, a slight movement in either direction of the neutrodyne condenser will cause the receiver to break into oscillation.

INSTABILITY OF THE LOW-FREQUENCY STAGES.

G. W. (Cambridge) .- " Can you give me some hints on low-frequency instabilitycause, symptoms and cure ? "

Some of the most common troubles in radio receivers are due to instability of the L.F. side, and here are some of the symptoms which indicate such low-frequency troubles : 1. A continuous howl, the howl taking the form of a nusical note, which does not vary with the tuning

adjustment.

adjustment. 2. Very bad distortion, frequently accompanied by a rushing or noisy background, which in many cases indicates that the L.F. stages are oscillating at a frequency above audibility. 3. "Motor-boating," which takes the form of a noise not unlike that of a single-cylinder petrol engine—that is, a steady pop, pop, pop !

(Continued on next page.)

"P.W." PANELS. No. 131. LYONS, FRANCE.

This popular station works on 465'8 metres, and is often singularly well received in this country.

Its power is supposed to be 1.5 kilowatts, but, despite this and the fact that it shares a wavelength with Tartu (Estonia), it frequently gets over clearly in daylight.

The distance from London is some 458 miles. Man announcer. Closes down with usual French formula and "La Marseillaise."

Drepare for trouble-free radio

during the coming season-and for years to come-by visiting

Stand :

and inspecting the range of Westinghouse Metal Rectifiers and Westectors.

Permanent metal rectification affords the best method of obtaining H.T. and L.T. supplies from the A.C. mains, and examples of typical constructors' type eliminators and trickle-chargers will be shown.

The Westector has proved its worth, and a Westinghouse Superheterodyne Mains Receiver - designed for constructors round this reliable high-frequency metal rectifier-will be on view. Do not miss this first "all-metal" receiver.

Westinghouse Metal Rectifiers

THE WESTINGHOUSE BRAKE & SAXBY SIGNAL CO., LTD., 82, YORK ROAD, KING'S CROSS, LONDON, N.I.

RADIOTORIAL QUESTIONS AND ANSWERS

(Continued from previous page.)

<section-header><text><text><text><text><text><text><text><text><text><text><text><text><text><text>

EFFECT OF USING A FAULTY COUPLING CONDENSER.

C.G.D. (Swindon).—"When giving a final look-over the components for an R.C. coupled amplifying stage I found that the coupling condenser was a dud, passing appreciable current when a high voltage was placed across the Whet record have a the effort if this What would have been the effect if this it.

it. What would have been the effect if this had been used without being noticed?" Quality would have been very bad indeed and there would have been damage to the following valve. Part of the purpose of a coupling condenser is to prevent the preceding valve's H.T. from affecting the grid of the coupled valve. But a leaky condenser acts as a resistance, allowing some of the voltage to be applied to the following grid, and this would tend to cancel out the negative bias applied there and allow much more current to flow than the valve should pass, resulting in likely damage to the valve. Also the interference with bias would shift the, working point of the valve and thus cause distortion due to working on the wrong part of the characteristic curre.

curve.

HOW IS YOUR SET **GOING NOW?**

GOING NOW? Perhaps your switching doesn't work appeared and is spoiling your radio reception? Or one of the batteries seems to run down much faster than formerly? — Whatever your radio problem may be, member that the Technical Queries Department is thoroughly equipped to assist our readers, and offers its unrivalled service. Full details, including scales of charges, can be obtained direct from the Technical Queries Department is thoroughly equipped to assist our readers, and offers its unrivalled service. Full details, including scales of charges, can be obtained direct from the Technical Queries Dept, POPULAR WIRELESS, The Fleetway House, Farringdon Street, London, E.C.4. A postcard will do. On receipt of this an Application Form will be sent to you post free immediately. This application will place you under no obligation whatever, but, having the form, you will know exactly wat information we require to have before us no rde to solve your problems. — **LONDON READERS, PLEASE NOTE :** Inplicies should NOT be made by 'phone or in person at Fleetway House or Tallis House.

DO YOU KNOW-

There is no "catch" in them; they are just interesting points that crop up in dis-cussions on radio topics. If you like to try to answer them you can compare your own solutions with those that appear on a follow-ing page of this number of "P.W."

Approximately how many (ordinary and long-wave) broadcasting stations will be working in Europe when the Lucerne Plan comes into force next January?

(2) About how long ago was diode detection used in wireless P

(3) If a '0001-mfd. and a 2-mfd. condenser are joined in series, about what will be the effective capacity ?

BELOW THIRTY METRES.

C. M. P. (Bristol) .- "What are the principal stations and wavelengths. in use below 30 metres ?

The following are the principal ones at present listed

	the second se
Wavelength	No
in metres.	Name of Station and Remarks
III BROTTER	
28.36	Paris (France) F Y B. Time signals at
26.83	Funchal (Maderia) C T 3 A Q. Tues- days and Thursdays, 11 p.m.— 12.30 a.m., Sundays, 4.30—6 p.m. Radio, Colonial (Paris) F Y A 9-11 p.m., 12 midnight—5 a.m. Winnipeg (Canada) V E 9 J R. Ex- periorated Daily (avent Sotur.
20.00	dava and Thursdam 11 n
- 1	tays and Indisdays, II p.m.
	12.30 a.m., Sundays, 4.30-0 p.m.
25.63	-Radio, Colonial (Paris) FYA 9-11
	p.m., 12 midnight—5 a.m.
25.6	Winnipeg (Canada) VE9JR. Ex-
	days and Sundays) (at intervals), from 3.30 p.m.—3 a.m. Saturdays, 3.30 p.m6 a.m., Sundays 3-4 a.m.
a we in	from 2.90 p.m. 2.0 m. Sotundaya
	nom 5.50 p.m5 a.m. Saturdays,
	3.30 p.m6 a.m., Sundays 3-4 a.m.
-25.57.	Eindhoven (Holland) P H I. Daventry G S D. (Subject to experi-
25.53	Daventry GSD. (Subject to experi-
	mental alteration.)
25.51	Zeesen DJD (Germany). 4 p.m
-0.01	12 midnight.
00.00	12 minuight.
25.45	Boston (Mass.) W 1 X A L.
25:4	Rome (Italy) 2 R O.
25.36	Rome (Italy) 2 R O. Wayne (N.J.) W 2 X E. 8-10 p.m.
25.28	Daventry GSE. (Subject to experi-
	mental alteration.)
25.27	Pittsburg W 8 X K. 9.30 p.m
20 - I	
0= 0	3 a.m.
25.2	Radio Colonial (Paris), 5.15-7.15 p.m.
23.39	Rabat (Radio Maroc) C N R. Sundays,
	1.30 p.m.
19.84	Vatican City (Italy) H V J. 11-11.15
2 1	a.m.
19.82	Daventry GSF. (Subject to experi-
10.04	mental alteration.)
10.79	Zeesen (Germany) D J B, 1.55 10.30
19.73	
	p.m.
19.72	Pittsburg W 8 X K. 3 p.m9.15 p.m. Radio Colonial (Paris) F Y A. 2-5 p.m.
19.68	Radio Colonial (Paris) F Y A. 2-5 p.m.
19.64	Wayne (N J.) W 2 X E. 4-6 p.m.
19:61	La Paz (Bolivia)
19.56	Scheneetady W 2 X A D Mondays
10.00	Schenectady W 2 X A D. Mondays, Wednesdays and Fridays, 9-10 p.m.,
	Sundava 9 10 p.m.
10.00	Sundays, 8–10 p.m.
19.36	Kemikawoa-Cho-Chiba-Ken. Tokio
	(Japan) JIAA. Daily, 10 a.m
	noon.
16-89	Zeesen (Germany) D J E.
16.88	Eindhoven (Holland) P H L. Mondays,
10 00	Thursdays and Fridays 2.4 nm
	Eindhoven (Holland) P H. I. Mondays, Eindhoven (Holland) P H. I. Mondays, Thursdays and Fridays. 2 4 p.m., Saturdays and Sundays, 2 4.30 p.m. Bonud, Brook (N.J.) W 3 X AL. 6.30 p.m12.30 a.m. (except Sat- nedows)
10.07	Round Brook (NT) W 2 V 1 T
16-87	Donna Drook (N.J.) W JAAL.
	0.50 p.m12.30 a.m. (except Sat-
	uluays).
16.86	Daventry G S G. (Subject to experi-
	mental alteration.)
14.47	Buenos Aires (Argentine) LSY
13.93	Pittsburg W 8 X K. Noon-7 p.m.
10 00	artoning it of a ik. aroon i p.m.

MEASURING THE IMPEDANCE OF A VALVE.

"STUDENT" (Guilford Street, London, W.C.1).—"I am not sure if it was in Dr. Roberts' Technical Notes or in the Beginner's Supplement, but I am sure that it was in 'P.W.' that you gave a very straightforward and easy way of actually measuring the working impedance or plate resistance of a

valve. "Could you repeat this, please, or give another example, as it is a subject in which I am now specially interested, but which seems to be treated rather too briefly in the other wireless books?"

(Continued on next page.)




all cackle and scratch. Hens are made that way, but Radio Sets shouldn't be.

Cut the cackle and get pure resonant reception,-quality and volume-by using Graham Farish Components. These instruments are scientifically designed, meticulously tested, and guaranteed to give you better radio.



The most popular and efficient type of fixed resistance for all general purposes. "Better than wire - wound." All values 50 ohms to 5 megohms. Better



Export Office : 11/12, Fenchurch Street, E.C.3.

the Answers to the following Questions ?

Popular Wireless, August 12th, 1938.



FOUR-SQUARE Model "P" De Luxe P.M.M.C. Speaker. Equipped with high cobalt content Magnet. Employs entirely new system of Cone mounting, eliminating all undesirable resonances. Extreme sensitivity with full Bass response gives performance in the highest class.



Class B." Pentor tode, Power of Super Power.







RADIOTORIAL QUESTIONS AND ANSWERS

(Continued from previous page.)

You need a milliammeter for this, to show the current flowing, and then values for this figure can be divided into the voltages to find the resistance involved.

We shall be inding an average plate resistance over a certain part of the valve's curve, and this average plate resistance will be shown by the ratio between the average plate voltage and the average plate current

This will be clear from the procedure, which is as follows

This will be clear from the procedure, which is as follows: Set that, valve with, usual grid, bias and plate voltage in a typical case say 44 and 90 volts—and mote the anode current—say 2 milliamps. (Incident-ality you will note that Ohm's Law then shows that the D.C. resistance of the valve under these conditions is 45,000 ohms.) It is the A.C. resistance, however, that we want. And this is shown by the ratio of the change in plate outrent produced by this change. In plate voltage and the change in plate outrent produced by this change. The final shows that the defense in plate unrent—say it is now 3 milliamps. And then decrease the plate eurrent—say it is now 3 milliamps. And then decrease the plate voltage correspondingly 16 80, and note the new plate current reading—say 1 milliamp. We can now proceed with Ohm's Law remembering that 1 milliamp is equal to 001 amp. And—we get 20. 1002 = 10.000 ohms. This shows that under the conditions named the A.C. resistance of the valve in guestions is 10,000 ohms.

THE LINK BETWEEN

(Continued from page 652.)

you can get along to the Show. In the neighbour-hood of the R, & A. stand I finey that you will find something to interest you.

New Aerial Scheme.

I notice that guite a lot of attention has been focused of late upon the aerial end of the set. The latest gadget to make its appearance is an "auto-inductive" aerial in the form of a small unit which is claimed to do away with the necessity for ex-ternal wires.

I must be honest and admit that I have not yet tried it, nor do I know very much about²it. But if you would like further details you can obtain them from Airclipse Limited, 182, Vauxhall Bridge Road, London, S.W.1.

"Class B" News.

"Class B" News. "P.W." readers will welcome the news that a "Class B" driver transformer has recently been added to the popular range of components that are manufactured by Bulgin. Like all other Bulgin components, it is pretty certain to be a winner, as also will be the "Class B" output choke that has been designed to go with it. Theirs is one of the stands that you must not miss at the forthcoming exhibition exhibition.

exhibition. Incidentally, while on the subject of "Class B," I am interested to note that Epoch has just emerged with an ingenious adaptor-speaker combination for the conversion of ordinary battery-operated sets. The "Class B" unit, complete with valve, is built on to the back of one of their popular moving-coil speakers, so that any existing set of the battery-operated type can be instantly converted! It is certainly a very ingenious idea.

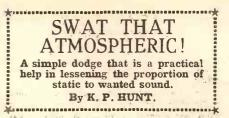
THE LISTENER'S NOTEBOOK

(Continued from page 646.)

bridge into Welsh territory. The legendary story of Owen Glendower was then begun, and as it never looked like finishing I switched off. I was hoping to hear something about Stony Stratford, and especially Daventry. I see these towns were marked on the diagram in "The Radio Times." But they received no attention at all. The Welsh had it all, this talk. The fact is, Mr. Filson Young sets out to do too much, with the result that he can't avoid being superficial. However, this doesn't mean that the idea of this romantic journey isn't a good one. I think it is—thoroughly good.

With music playing so great a part in the pro-grammes it isn't surprising that we should have an occasional repetition of the same piece. It is said that there are 160 different musical compositions for Heine's famous poem, "Du bist wie eine Blume." Spread out over the year, these are hardly likely to cicken us

to sicken us. It is extraordinary how certain musical gems can be associated with a certain type of concert. For instance, the "Londonderry Air" is almost exclusively now an air for the Sabbath. Hotel and spa orchestras simply love it, but principally as an encore number.



RASH ! Bang ! Pop-pop ! If the a enjoyment of other listeners has been

spoilt by atmospherics as much as mine has during recent weeks I feel sure they will be interested in a fellow-sufferer's efforts at cure.

A neighbour who previously had only a simple two-valver not long ago asked my advice on the purchase of a new set. As a result he bought a 4-valve super-het. For quality, selectivity and sensitivity I had not previously handled a more delightful thing. Using a normal acrial I identified 34 stations on the medium band and 11 on the long waves, all in one hour's rough test. My friend was pleased.

But a few days later he sought me out again. "Unless I turn the volume down so that I can't get anything much except locals," he complained, "those darned atmospherics make distant listening positively unnerving."

This man consistently can "get the distance" with his new set, but, when going full out, reception of any of the less-powerful foreigners is not worth while because atmospherics are such a nuisance.

A Good Transmission Ruined.

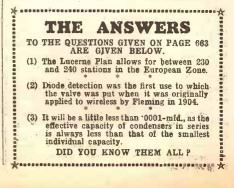
During the last few weeks I have been sorely troubled in the same way, particularly on the long waves. For instance, until recently I have been in the habit of switching on the breakfast-time music from Holland. Just now, on five mornings out of ten, this transmission is absolutely ruined by the machine-gun fire of almost continuous static. What can be done about it ?

A remedy which is sometimes advocated is to shorten the aerial. High aerials certainly pick up more static. But when you succeed in reducing interference to a negligible factor by experimenting with shorter aerials you discover that your receiving range diminishes in proportion. Really, you are no better off.

Another static cure often suggested is a 100,000-ohm spaghetti resistance connected, across the aerial and earth terminals of the set, or a potentiometer of the same value. between aerial and earth, with the slider. connected to the aerial terminal.

Taking the earth lead direct to the aerial. terminal of the set and leaving the earth terminal blank is another dodge supposed to help in cutting out atmospherics. It

(Continued on next page.)



SWAT THAT ATMOSPHERIC ! (Continued from previous page.)

simply reduces the set to a local-station affair

Anyone who has it in mind to experiment with these devices may take it from me that the general result is to lessen interfcrence only at the corresponding expense of diminished receiving range. I have given them a fair trial.

A Definite Help.

The method I have now adopted myself and also fitted up for my much-worried neighbour is not a complete cure for atmospherics, but I have found it a definite help that certainly makes distant listening tolerable on certain occasions when other-wise I should be tempted to "give it up as a bad job."

I began by connecting an L.F. choke coil across the aerial and earth. This is probably the oldest recorded "stunt" to mitigate the shock interference caused by atmos. pherics. I used for this purpose the secondary of an old L.F. transformer.

To my disappointment the proportion between signals and interference was still about the same, as far as I could judge. I left the choke hooked up for a couple of days however, after which I was convinced that, even if volume was fully restored by turning up the volume control on the set, the atmospherics, although loud, did not " crash " anywhere near so violently. They were noisy, but somewhat toned down and not half so ear splitting as formerly. What musicians call the "attack" was less marked.

Adding an H.F. Choke.

If I could retain this advantage without losing any signal strength I felt I should have secured an improvement.

It seemed likely that the choke was not only draining off some of the atmospherics and modifying their characteristics, but some of the signals as well. This thought suggested the addition of an H.F. choke.

The results with this scheme confirmed my surmise that the self-capacity of the L.F. choke coil was by-passing some of the wanted signals to earth, for as soon as the H.F. choke was fitted I could detect no loss of signal strength whatever.

The previously noted diminution in the strength of atmospherics, however, remained, as well as the slight modification of their usual "crash" nature into a less offensive noise. In this form the apparatus is proving a real benefit.

Avoid Long Wires.

It is important that no lengthy wires be used in the connections, or the signals may be by-passed through stray capacity that may be so formed, thus defeating the object of the H.F. choke. This component should be a good one on the large side, if anything, otherwise the choking action may not be fully efficient on the long waves, where static interference is usually more troublesome.

Listeners with a liking for foreign stations, but whose enjoyment is now being ruined by atmospherics, can be confidently recommended to try this method—which is the only one of any real merit out of many I have tried.

SEE THE COMPLETE RANGE ON STAND 98 RADIOLYMPIA

CURRENT PRICES OF T.C.C. CONDENSERS

PAPER	CONDEN	ISERS. T	ERMINAL	TYPES	
Míd.	Type 50/61	Type 80 81	Type ICI	Type 121	
0.1 0.25 0.5 1 2 3 4 5 6 8 10	s. d. 2 4 2 6 3 6 5 6 5 6 7 3 8 6 11 0 14 0	s. d. 2 0 2 4 2 6 3 0 4 0 6 7 0 9 0 10 6 14 0 17 6	s. d. 5 0 6 0 9 0 17 6 22 0 25 0 -	8. d. 7 0 8 6 13 0 25 0 31 0 37 6 	
PAPER CONDENSERS, SOLDERING TAG TYPES					

KI right with

your condensers -whatever the set, you can't afford to take

risks. Be sure your condensers

are of unquestioned reliability-

be sure they are T.C.C. Price may be a consideration, T.C.C.

cost little more than ordinary

condensers, but they are pedi-

gree condensers backed by the

oldest firm in the country

whose activities are solely

ALL-BRITISH

CONDENSERS

The Telegraph Condenser Co. Limited Wales Farm Rd., N. Acton, London, W.3.

condenser making.

Mid.	Type 65	Type 84	Type 87
0.1 0.25 0.5 1 2 3 4 5 6 8 10	s. d. 1 8 1 10 2 8 5 0 7 0 9 0 11 6	s, d. 2 0 2 2 2 4 2 9 3 9 6 9 10 0 13 0 16 0	s. d. 2 2 2 4 2 6 3 0 7 0 7 3 7 3

MICA CONDENSERS

Mfd. Type M		S.P. Type	Type 34
.00005 .0001/3 .0004/5 .001/4 .01/4 .01	s. d. 0 8 0 8 0 9 1 0 1 6 2 0	s. d 2 0 2 6 3 0	s. d. 1 3 1 3 1 6 2 0 3 0

ELECTROLYTIC CONDENSERS

Mfd.	Type 802	Type 801	Type 902
	Aqueous	Aqueous	Dry
8 4 7	s. d. 6 0 5 0	s. d. 	5. d 6. 6

V 3248

- THOUSANDS OF LISTENERS com-plain that Interference prevents enjoyment of Wireless Programmes.
- THOUSANDS OF HOTEL KEEPERS cannot entertain their guests with wireless without liability for copyright fces.
- THOUSANDS OF D.C. SETS are rendered valueless when mains are changed. This may happen to you at any time without compensation.

NEARLY SIX MILLION LICÈNCE HOLDERS are without organised representation and protection

RADIO MUTUAL is seeking legislation to combat Interference and the abolition of all unfair restrictions and anomalies. It represents and protects Wireless Licence Holders.

Negotiations are being carried on with regard to these matters by RADIO MUTUAL, and progress will be advertised in this paper.

EVERY LICENCE HOLDER SHOULD SUPPORT THIS WORK AND SHARE IN ITS COST

RADIO MUTUAL means personal service to you. If Wireless disappoints you, tell us about it. Become a subscriber to-day by sending a Postal Order for two shillings to

RADIO MUTUAL LTD. 17, King Street, St. James's, London, S.W.1

You are invited to unter your Rections Licence Number.



STAND 37

OLYMPIA. (New Folder " P." on request.) LECTRO LINX LTD., 79a, Rochester Row, London, S.W.1.

TECHNICAL NOTES

Some diverse and informative jottings about interesting aspects of radio technique.

By Dr. J. H. T. ROBERTS, F.Inst.P.

Have You Noticed This?

EXPECT those of you who use all-electric receivers have noticed not only the

way in which the set lags when you switch on, but sometimes also the way in which it continues to function after you have switched off. This latter effect, by the way, differs very much with different sets, and in some sets the operation ceases the moment you switch off. In other sets it goes on for quite an appreciable time.

I came across a set the other day, an allmains receiver of rather early design, some three years old or more, in which this effect was most pronounced; in fact, it was quite weird. When you switched off the thing went on talking with only a gradually diminishing volume for many seconds.

I did not actually test it, but I should think it must have been quite seven or eight seconds, perhaps more, the sound gradually fading away "into the distance," as it were. I have, of course, come across many sets where this effect was noticeable, but I never came across one where it persisted for such a long time as in the set mentioned above.

I suppose the effect is due to the gradually cooling of the cathodes of the mains valves and to the high-tension voltage being maintained by means of condensers in the circuit.

Tuned Circuits.

When using a set with a number of tuned circuits and ganged condensers you will sometimes find that even though you get the different circuits properly adjusted for one particular wavelength, or one particular region on the dial, they may go out of adjustment when you tunc in to a point some distance away. The aerial circuit, for instance, sometimes goes quite out of tune with the other circuits, and I have actually noticed this on several sets at different times.

This can be got over and the tuning adjusted, as a rule, by putting a condenser in the aerial lead to the first coil; this condenser may have a value of 0.0001 mfd., whilst sometimes a smaller value does the trick better.

You may find that this condenser will have an effect on the strength of the signals -it may reduce the strength—but as a rule this should not be serious, and you will probably find that you get, on the other hand, an improvement in selectivity.

Selectivity.

Talking about selectivity, by the way, many people are obliged to operate their sets virtually "next door" to a powerful station, and so they require all the selectivity they can get out of the high-frequency stages. In these cases it is sometimes an advantage to use transformer coupling instead of the tuned-anode system.

Theoretically the transformer arrangement ought to give, or be capable of giving, a large step-up, but in actual practice the amount of step-up which you might expect

is not obtained. On the other hand, the selectivity is generally improved.

As regards the tuning of the highfrequency transformer, this need not be done on both of the windings; generally you will find it quite sufficient to tune only one winding, particularly if there is a reasonably close coupling between the two windings. The condenser which is used for tuning one of the windings may be ganged with the aerial tuning in the ordinary way.

Aerial Joints.

If you have cause to make a joint in an aerial wire-an outside aerial, of course-it is worth while to take a bit of trouble in making the joint weatherproof. A few strands just twisted together will very soon develop bad contact and give you endless trouble. Remember that the exposure to the weather plays havoc with the surface of bare wires, and this is particularly liable to cause trouble where there is a joint.

One of the obvious things to do is to "tin" the different strands (if it is enamelled wire they should be carefully scraped free of enamel first), and then to join them together neatly and systematically, each to its opposite member, and then make the joint compact and fill in completely with solder. This at least, ensures that you start with a good metallic covering over the whole of the joint.

Keeping Out the Weather,

Afterwards it is worth while to cover this well with melted "chatterton," rubber solution, celluloid varnish, ordinary paint or even (at a pinch) "Vaseline" or other thick of the elements. If you cover it well with melted "chatterton," which I think is a very satisfactory covering, you can then bind it round tightly with insulating tape.

As a matter of fact, this is in a crude way the method which is used for binding up and sealing joints in electric-light cables.

Are Magnets Permanent?

Sometimes readers ask me whether a loudspeaker is liable to lose its efficiency owing to the decay of the strength of the permanent magnets employed. I have often been told by readers that they have the idea that their loudspeaker is gradually losing strength, and this they attribute to the change taking place in the magnets.

Of course, an inferior magnet-that is, one made of inferior magnetic materialmay quite possibly lose strength gradually; there is no doubt that some permanent or so-called permanent magnets do lose their magnetic strength in the course of time, so that in some of the cases referred to this will undoubtedly be the cause.

I have been to some trouble to find out what sort of performance can be expected from a really high-class permanent magnet, (Continued on next page.)

TECHNICAL NOTES

(Continued from previous page.)

and I am told by Messrs. Ferranti, Limited, that with a really good magnet—that is, one made of best material—there should be practically no change in magnetism over a period of many years.

Tests Over Years.

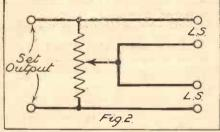
Ferranti, Limited, have for many years past made various types of electricity meters which depend entirely for their accuracy on the permanence of the magnets employed, and they have found that after quite a long period of years the meters are as accurate as when first made.

This would seem to be the best of all indications that in these cases, at any rate, there has been no change in the magnetism. Ferranti's claim—and I have no doubt that the same claim is made, and justifiably so, by other first-class loudspeaker manufacturers—that with a high-class magnet in a loudspeaker the decay of magnetic strength is virtually non-existent.

Speaker Characteristics.

Talking about speakers, I said something a few weeks back about the use of two speakers at the same time having different characteristics so as to get a more even response over the whole of the audio range. Some people actually use an old horn-type

REGULATING RELATIVE LOUDNESS



The method of connecting the two loudspeakers to which Dr. Roberts refers this week.

speaker with a cone type or moving coil, and seem to get good results with the combination.

It is quite a simple matter to use two loudspeakers together and to adjust not only the relative loudnesses of the two but also actually the quality of the tone. An arrangement for regulating the relative loudness of the sounds is as follows:

The two speakers are connected together in series across the output of the set, and then a resistance is connected also across the output of the set, that is, in parallel with the two speakers, this resistance—or potentiometer—having the slider connected to the common point of the two speakers.

High and Low Registers.

As the slider is shifted it is possible to bring out the upper register or the lower register. Supposing, for instance, we are using a horn type, to give extra strength to the upper frequencies, and a moving coil for the lower register, then by favouring the horn speaker rather than the other we shall get more of the higher tone, whilst by favouring the moving coil we shall get a greater predominance of the lower frequencies. If this arrangement is used permanently it is a simple matter to mark the two extreme positions of the potentiometer slider (or the knob) with the words "high" and "low," indicating that when the knob is moved to the "high" position the sound will have a higher-pitched quality and wice versa. This arrangement is indicated in the accompanying figure.

Hot Television News.

From America comes news of another world-beating television discovery which (for the umpteenth time) is going to "revolutionise television in the home." The discovery is attributed to a gentleman named Zworykin, and is the result of ten years of experimental work.

It is claimed that the efficiency of the new method is several thousand times greater than that of any other system, although I must confess I don't quite know what the term "efficiency" in this connection is supposed to mean.

Photo-Electric Battery.

This new method employs a system of millions of minute photo-electric cells, so small that they can only be seen under the microscope, and the whole arrangement of the cells is known as the "iconoscope." The light from the object which is to be televised is focused upon this photoelectric battery, as it may be called, and in some way, not exactly specified, all this is made to produce the requisite modulation of short-wave radio which is, at the other end, reconverted by means of a cathode-ray system.

I confess I don't quite understand how it is supposed to work, but if it proves to be any good, no doubt we shall hear more of it in due course.

Connecting Lugs.

A strange thing about terminals is that, in a great many cases, they are far too small for the job, with the result that it is almost impossible to grip any respectable piece of wire with them.

If you have a component with these silly little terminals which won't hold the wire, the best thing to do—short of replacing the terminals with larger ones—is to buy a few little lugs from the local shop and solder these lugs to the ends of the wires and then slip the lugs over the shanks of the terminals. But it is a poor thing if the user has to go out and buy something for himself in order to be able to make use of an article which has been sold to him as perfect.

I don't make this complaint about all makes, of course, as many of them are eminently satisfactory and have all the signs of having been well designed and (Continued on next page.)





ELECTRADIX BARGAINS



668

MICROPHONES. Sensitive Buttons, 1/-. Booklet free. Announcers' No. 11 Mikes, 5/6; Pedestal type, 18/6. Microphone Carbon Granules. In glass capsule, enough No. 2, Medium, 1/-; No. 3, Fine, 1/6; Carbon, solid back, blocks, 3d. Moathpieces, curved or straight, 10d back, blocks, 3d. Moathpieces, curved or straight, 10d back, blocks, 3d. Moathpieces, curved or straight, 10d carbon disphragm, 55 m/m, 4d. Panel brackets, pivoted, 5/-. Reed Receiver Unit for Amplifier making, 3/-. Headphones, 2/9 pair.

Asmall A.C. Test Meter that is really a VEST POCKET TESTER. A won-

derfully versatile moving-iron, multi-range meter for service on A.C. jobs. No projecting terminals.

THREE ranges of volts : 0-7'5, 0-150, 0-300. Used for MILLIAMPS. reads 0-121 m.a., and

0-75 m.a. A.C. or D.C.

From Test Reports on the DIX MIPANTA

•DIAMIPANIA Popular Wireless: "... one of the most attractive devices of its kind I have even had come my way. It fulfils its purposes every bit as well as a whole team of separate and more expen-sive meters."

Amateur Wireless: "For so small an instru-ment, we found accuracy surprisingly good and its readings can be considered as quite reliable."



ł

ł



The Magazine for the Manly Boy!

CHUMS has been famous for many years and is now more popular than ever. Every month it is crowded with splendid yarns of School, Sport and Adventures. There are also articles on interesting hobbies, copious illustrations, and eight pages in PHOTO-GRAVURE.

Newsagents

- MONTHLY.

TECHNICAL NOTES

(Continued from previous page.)

thoroughly tested out: but there are a good many which one comes across which ought to have an engineer sent out with each one.

Decoupling.

I have more than once referred in these Notes to the importance of decoupling at various parts of a circuit. I have not the space at the moment to go into the various ways in which decoupling can be useful, but I would like to mention one particular point which occurs in practically all battery-driven sets.

Resistance Causes Coupling.

The particular case I refer to is the backcoupling which is set up by a high-tension unit-more generally a high-tension dry battery-in which there is too high an internal resistance, without a bypass being provided across it. I have on many occasions found amateurs struggling with a set which was very unstable, giving howls and so on, and have also found that the only cure they knew was to fly to a new hightension battery.

Now, in many cases the high-tension battery will cause this trouble owing to it having developed a rather high internal resistance, even when the voltage of the battery has only fallen a comparatively small amount and when it still has quite a good deal of useful life left. To throw it away in such circumstances is wasteful and quite unnecessary.

Effecting Battery Economy.

I should mention in passing that one of the first things to do when you get this instability is to try adjustments of the grid-bias, because, apart from all other considerations, this in itself may correct the trouble, even if the high-tension battery is on the point of needing attention as well.

When, however, you get to the stage that no adjustments of the grid-bias will relieve the trouble you may be sure that backcoupling is taking place through the resist-ance of the H.T. battery, and this can only be got over by decoupling.



During the first week the artistes in the variety programmes, which will be produced by John Sharman, are (in addition to the B.B.C. Dance Orchestra, directed by Henry Hall): Norman Long, Mamie Soutar, Horace Kenney, the Houston Sisters and Jass and Jassie (a visual act which has been seen and heard in a television programme).

The bill will be changed on August 21st, and for the second week will include Mr. Flotsam and Mr. Jetsam, Clapham and Dwyer, the Carlyle Cousins, Julian Rose, Laurie Devine (a dancer who has appeared in television programmes), Sydney Baynes and his Orchestra, and, of course, Henry Hall and his "boys"

A small charge will be made for admission. and tickets will be obtainable at the theatre box-office in the Exhibition.

It is, of course, a wise decision to delete the visual acts in the variety programmes from the relays for broadcasting; but the audiences in the theatre will be able to enjoy the turns by the Rodney Hudson Dancing Girls to music supplied by Sydney Baynes and his Orchestra, playing in the orchestral pit throughout the programmes. Quite often we envy the other fellow without knowing that he would just as willingly change places with ourselves. One does not know how Mr. S. P. B. Mais might look at the situation as it concerns his forthcoming trip to America, but there are plenty of people who would be only too willing to go in his stead.

The trip is in connection with the new Talks season, which begins in September and, while being framed on the lines of his previous journeyings in Great Britain and somewhat after the style of Mr. Vernon Bartlett's visits to European capitals, is very much more ambitious than anything yet devised by the Talks people.

The purpose of the talks is to give British listeners an unbiased view of what the average American is like, what he thinks and why he thinks it, and what is even more interesting: to give the talks from the actual spot in the same way as Mr. Vernon Bartlett gave his talks from the Continent.

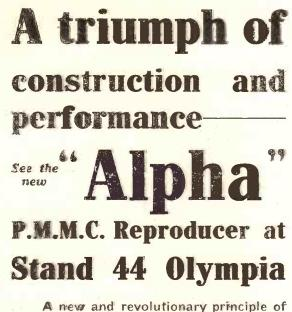
No doubt the B.B.C. will consider the cost, whatever it may be, quite justified; but the cost of telephone lines and the transatlantic radio service calls to England as the link between Mr. Mais and listeners will be a pretty stiff item in itself.



for 19/6 Complete with Test

Leads. Leaflet "M" gives full detoils

Wireless World: "The accuracy with which voltage measure-ments can be made is surprisingely bigh; indeed, it could not be improved in view of the limitations imposed by the scale."



design and construction is embodied in the "Alpha" which definitely ensures permanent and trouble-free reproduction. Moreover the "Alpha" gives a quality of reproduction beyond the most sanguine expectations.

Do not fail to see it at Olympia.

THE " CHALLENGER "

is now available in Five Models-

Standard Model for use with Super Power and Pentode Outputs. Includes 3 ratio Transformer.

OTHER "CHALLENGER" MODELS-

TYPE "B" for Class B Amplification. (B8 for Cossor, and B15 for Mullard and Mazda Class B Valves.)

"P" An extension Instrument for Commercial Receivers.

for Quiescent Push-Pull (15,000 ohms Plate-to-Pl_te Load.)

Each model is notable for the high quality of reproduction so characteristic of the original standard Challenger-among them is a model for your particular Set. Ask your dealer to demonstrate. Price complete 35/-

Take no risks—get an R. & A. **REPRODUCERS & AMPLIFIERS, LTD., WOLVERHAMPTON.**



MORE UNSIGHTLY An astonishing improvement in performance NO INTERFERENCE NO LIGHTNING DANGER LLEARER BETTER RADI IN ANY ROOM

Now dispense entirely with your old-fashioned aerial and get vastly improved reception. Just connect up the aerial and earth terminals of your set to the AIRCLIPSE Auto-Inductive Aerial. You will be astonished at the instant improvement in the performance of your set. Sensitivity and selectivity will be increased. The AIRCLIPSE, with its principle of autoinduction, filters incoming signals. It brings everything through crystal-clear-stops over-lapping, gets distant stations with amazing clarity.

Tests prove it equal to the best outdoor aerial and far superior to any indoor aerial. Only $3\frac{1}{3} \times 1\frac{1}{3}$ inches. It is absolutely non-directional and can be placed inside or outside the set. Equally effective on both long and short waves. It enables any set to be moved from room to room. You need it for convenience for safety to cope with crowded broadcast conditions.



POPULAR WIRELESS

August 12th, 1933.



Printed and published every Wednesday by the Proprietors, THE AMALGAMATED PRESS, LTD., The Flectway House, Farringdon Street, London, E.C.4. Advertisement Offices: Messrs John H. Lile, Ltd., Ludgate Circus, London, E.C.4 (Telephone : City 7261). Registered as a newspaper for transmission by Canadian Magazine Post. Subscription Rates : Inland and Canada, 17/4 per annum: 8/8 for six menths. Abread (sevent Canada) 19/6 per abrum: 9 9 for six months. Sole Access for Whatever the circuit, the experienced constructor will always choose "J.B." ... whether he needs a simple tuning condenser or a modern multi-stage Gang. For tuning ironcored coils, in particular, the accurate matching found in J.B. Gangs becomes imperative; and the mechanical rigidity of "J.B." ensures the permanence of this matching. In fact the J.B. Gangs have proved so satisfactory for this purpose that their general design will remain unchanged


Illustrated is the new "J.B." LINATUNE with one trimmer panel—operated by a knob concentric with the main tuning control. It is fitted with the new "J.B." Straight-Line Dial, the whole scale being always on view and illuminated by a lampholder which travels with the cursor.

Prices (with cover): 2-Gang 22/6, 3-Gang 27/6



Advertisement of Jackson Bros. (London), Ltd., 72, St. Thomas' Street, London, S.E.I.

Meeting every Radio requirement for 1934



WHATEVER your purchase for next season — whether it be an automatic radio gramophone, a speaker or a set of new valves — there is every reason why you <u>must</u> choose 'Marconi.' Produced by the world's leading technicians in one of the world's largest and best equipped radio factories and bearing the most famous name in radio, Marconiphone Radio stands alone for its efficiency and reliability.

RECEIVERS AND RADIOGRAMS

A model for every purpose, from a complete 2-valve battery at 4 Gns. to a 7-valve Auto-Radiogram at 50 Gns.

24 8	2-valve battery receiver with balanced armature type speaker	4 gns
283	3-valve battery receiver with moving coil speaker	£8 15 0
253	4-valve (inc. rect.) receiver for A.C. or D.C. mains	II gns
260	4-valve battery receiver with M. C. speaker and P.C.P. circuits	£11 17 6
255	M/C. 6-valve super-het. portable with moving coil speaker	14 gns
	5-valve super-heterodyne for A.C. mains	15 gns
276	A.C. mains	22 gns
254	4-valve (inc. rect.) radiogram for A.C. or D.C. mains	23 gns
271	4-valve radiogram for A.C. mains	23 gns
274	5-valve super-het. radiogram for A.C. mains Walnut 29 gns. Oak	28 gns
290	7-valve super-het. radiogram with A.V.C. for A.C. mains	42 gns
291	7-valve super-het. Auto-radiogram with A.V.C. for A.C. mains	50 gns

MODEL 19 PICK-UP

MOVING COIL SPEAKERS

Marconiphone speakers were exclusively chosen for installation at the World Economic Conference where absolute perfection of reproduction was essential.

Model 95 A permanent magnet unit giving large unit performance at a moderate cost	£1 10 0
Model 93 A de-luxe P.M. unit for the discerning listener.	£3 3 0
Model14O Permanent magnet speaker in hand- some oak cabinet	£3 3 0
Model 141 Large P. M. speaker in handsome walnut cabinet	£5 10 0

MARCONI VALVES

Marconi have pioneered practically every development in valve technique ; the first dull-emitter valve — the first A.C. mains valve — the first screen grid valve — the first British Variable-Mu valve — and the unbreakable Catkin valve—each and all a Marconi innovation !

Outstanding new Marconi valves for 1934 include:-


2-VOLT

VP21	The first Variable-Mu H.F. Pentode	9 40 -	8 7 9	 15/6
S 23		a. 13a		 15/6
821	The unique "Class B" valve		· • • •	 16/6

A.C. MAINS

The unbreakable Catkin Valves in various types, also :-	
MSP4 H.F. Pentode	17/6 15/6
D.C. MAINS	
VDP.I Variable-Mu H.F. Pentode	
DHD Double-Diode Triode	
RECTIFIERS	
MU12 350V. Indirectly heated	15/-
MU14 500V. Indirectly heated	20/-

You cannot afford to miss Stand 77 MARCONI





MARCONIPHONE CO. LTD. 210-212 Tottenham Court Road LONDON, W.I

Popular Wireless, August 19th, 1933.





0

P.M. MOVING COIL REPRODUCER

In the "ALPHA" P.M.M.C. Reproducer-de-luxe a revolutionary principle of design and construction is embodied, which ensures immunity from damage and permits easy, removal of the entire diaphragm and speech coil for inspection and cleaning should this course become necessary. The effects of chassis distortion through accident are eliminated by an ingenious system of diaphragm support entirely separate from the chassis.

The result is immunity from variation in fidelity of reproduction, permanence of mechanical operation, greatly improved sensitivity, true bass response, full middle register, brilliance and attack.

These new and essential constructional features are found only in the R & A ALPHA, and are protected by letters patent.

Having a flux density of 9,000 lines per sq. cm. in the gap, the ALPHA will operate successfully from the output of a super power valve or Pentode, whilst it will handle with complete absence of distress inputs as high as 6-7 watts undistorted A.C.

Two models are available, the Standard Model with 6 ratio Transformer suitable for all types of Power, Super Power and Pentode Valves, and the MODEL "B" which is fitted with a universal Transformer for Class B operation. Diameter $10\frac{1}{2}$ ". Depth $5\frac{3}{4}$ ". Weight $8\frac{3}{4}$ lbs.

OLYMPIA STAND 44 GROUND FLOOR

R & A Reproducers will be demonstrated on Stand 44. New Leaflets, giving details of the complete range, sent Post Free.

REPRODUCERS & AMPLIFIERS LTD., WOLVERHAMPTON.

52/6 with 6 ratio Transformer.



R & A "TYPE 60" Improved Differential Armature Reproducer

A new and greatly improved 12" 4 pole differential armature reproducer, giving a quality reproduction and brilliance which surpasses anything hitherto achieved in moving iron speakers. Remarkable bass response and a crispness in rendition which will satisfy the most critical ear. Popular Wireless, August 19th, 1933.



STAND 85

TUNING COIL

Varley NICORE Coils mark the biggest advance in radio tuning since the introduction of "Square Peak." Consistency has been the great aim, and the characteristics of NICORE Coils will not alter in use. These new Coils combine maximum efficiency with maximum selectivity and are suitable for all circuits. They are an outstanding result of years of research by Varley into powdered metal cores. Write to-day for free illustrated literature. B.P. 30 Aerial or Tuned Grid with Reaction, 10/6. B.P. 31, H.F. Intervalve Transformer with Reaction, 10/6. Set of 3 Coils ganged on base, 33/-. (Nicore Coils are also available in a complete range for Super-Het. Circuits.)

1933-34

New Coils, new components, new receivers and new radio gramophones. Don't miss the Varley exhibit at Olympia! And if you are interested in Permeability Tuning, here is still another reason for visiting the Varley Stand.

(Proprietors: Oliver Pell Control, Ltd

VARLEY FOREMOST AS PIONEERS Advertisement of Oliver Pell Control Ltd., Kingsway House, 103, Kingsway, London, W.C.2. Telephone : Holborn 5303

Popular Wireless, August 19th, 1933.



STAND 105

THE FINEST VALUE IN H.T. BATTERIES TODAY.


A BATTERY FACTORY

IN MINIATURE

674

Never mind the Stands you miss you must see the Lion H.T. Battery Stand. It is something unique in the way of exhibits. You will see Lion H.T. Batteries actually being made. See them building quality into the finest H.T. Battery that ever supplied power to a Set. See the modern - as - the - minute machinery that is used in the scientific manufacture of the Battery that leading Set Designers specify for their circuits. And you will come away with a stronger conviction than ever that the next H.T. Battery you buy *must* bear the name LION.

BRITISH FROM START



PATENT H.T. BATTERY

Lock At These Prices 60 volt H.T. 4/6 100 volt H.T. 7'-120 volt H.T. 9'- 9v. G.B. 10d. 4 Jv. Pocket Lamp Battery 4 Jd.

Sold under Limited Licence

VINCES DRY BATTERIES, LTD., Lion Works, Garford Street, London, E.14



issue is brimful of thrilling stories and articles on the very latest Invention, Adventure, Hobbies, etc. It is the paper for the youth of to-day. Buy it regularly.

THE MAKERS

Sole Manufacturers :

B () Y

2D.

10 - DEPOSIT

Specification: Soundly constructed of well-seasoned timber and beautifully polished rich walnut shade with ebonised mouldings.

Reight, 3ft. 3ins. Width, 1ft. 8ins. Depth, 1ft. 4ins. Allowing ample room for all pick-up turntables and sets with basebaards up to 18ins. × 14ins, and 7-inch panel, also Speaker and all accessories. Hinged motor board for easy use. SEND FOR LEAFLET.

Sent to you all ready to take your set.

W. S. WILKIN, NELSON MEWS, SOUTHEND, ESSEX.

and 6 monthly payments of 61-. Cash Price 42/-. CARRIAGE PAID AND PACKING FREE.

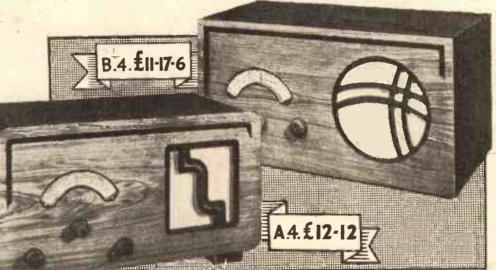
DFR

Every Saturday



Popular Wireless, August 19th, 1933.

The secret revealed SEE THE NEW "ATLAS" SETS AND UNITS AT RADIOLYMPIA, STAND 91





"ATLAS" MAINS UNITS

It seems incredible that these world's finest Mains Units, the only Units to win the "Olympia Ballots" for two years in succession, could possibly be improved. But they have been-and without any increase in price ! Handsome new cases and panels-increased outputs--higher voltages-better smoothing--now suitable even for "Q.P.P." or "Class B."

IF YOU CANNOT VISIT Radiolympia post this coupon to-day.

Messrs. H. Clarke & Co. (M/CR) Ltd., Atlas Works, Patricroft, Manchester. Please send me full details of the new "ATLAS" Sets and Units.

new "ATLAS " Sets and Unit

Address

THE "ATLAS A4"

4-VALVE ALL-MAINS RECEIVER WITH THREE PENTODE VALVES AND. MOVING - COIL SPEAKER

For the home with electric light, you could not choose a better set at any price. It gives every single thing you want in radio—world-wide reception—flawless truth of tone—3 watts output—and wonderful selectivity.

The secret lies in the three Pentode Valves : Variable - Mu S.G., Detector and Power, the new "ATLAS" M.C. Speaker, and a host of refinements.

For A.C. Mains £12, 12, 0. Cash, or 30/- down and 13 monthly payments of 20/.

CONSOLE MODEL £13 17 6. Cash, or 40/- down and 14 monthly payments of 20/-.

THE "ATLAS B4"

4-VALVE "CLASS B" BATTERY RECEIVER WITH P.M. MOVING-COIL SPEAKER

This is the most outstanding Battery Receiver ever produced. It gives the performance of a Mains Set with an H.T. Consumption so low as to be the radio sensation of the year.

So efficient is the circuit, Variable-Mu S.G., Detector, Driver and "Class B" Power, that an output of only 8 m/A. gives an output of fully 1½ watts.

Tone, range, selectivity and volume are beyond comparison. Complete with Valves, batteries and accumulator $\pounds11.17.6.$ Cash, or 30/- down and 12 monthly payments of 20/-.

CONSOLE MODEL £13. 5. 0. Cash, or 40/- down and 13 monthly payments of 20/-.



H. CLARKE & CO. (M/CR) LTD., PATRICROFT. MANCHESTER

London Office : Bush House, Aldwych, W.C.2. Sole Scottish Distributors : G.E.S. Co. Ltd. 38, Oswald St., Glasgow

NEW and IMPROVED CONDENSERS AND RESISTANCES FOR

1933-4

SEE THEM ON **STAND 68** NATIONAL RADIO EXHBN.




The new Dubilier products mark a great advance in Condenser and Resistance design and will maintain Dubilier's established position as the foremost manufacturers of the highest quality products, at the lowest price levels. Write for new illustrated booklet fully describing the new and unique designs, or inspect them on the Dubilier Stand, No. 68, National Radio Exhibition, Olympia.



IBILIER

DUBILIER CONDENSER CO. (1925) LTD., DUCON WORKS, VICTORIA RD., NORTH ACTON, W.3





Modification of Safety Twin Fuseholder. On removing cover the fuses are instantly accessible and circuit is dead. Impossible to touch live parts of fuseholder. Flex part Flex part carrying mains entirely shrouded. Each 3/ Complete with 1 amp. fuses.

BELLING-LEE PICK-UP



Adjustable arm allows distance between needle point and centre of base to be varied from 7¹/₂" to 9³/₄". The arm should be as long as cabinet space permits. Head angle is

also adjustable to obtain minimum tracking error for different arm lengths

Special Features, —Perfectly natural frequency response...minimises needle scratch while retaining high notes and brilliancy of repro-duction...Minimum record wear...Copper screened flex.

2

16



Constructed of metal, this new pick-up follows modern design In appearance and technique. Octagon in form, self-contained Volume Control, Ball Bearing Swivel. The whole arm rotates 180° to facilitate needle changing and simultaneously lifts to swing clear over the record. Complete with template. ______i \$ No. 1117 35'-



DISTURBANCE SUPPRESSOR

Mains leads or aerial carry high frequency interference which often ruin radio reception. The Belling-Lee Disturbance Suppressor

reduces this trouble to a minimum and usually eliminates it entirely. L1118. With complete instruc-6

130 75 Powes in both mains leads for A.C. or D.C. supplies up to 250 v.



TWIN TERMINAL

WRITE FOR BOOKLET-" RADIO CONNECTIONS."



Advertisement Belling & Lee, Ltd., Cambridge Arterial Rd.,



For connections between receiver chassis and loudspeaker. Centre tap speaker transformers; field coils with connection for earthing speaker chassis, or 3 wire arrangements to carry speech and ener. gising currents to speaker. List-No. 1119.


DISTINGUISHED FOR ACTIVE SERVICE AND LONG LIFE

H.T. BATTERIES & ACCUMULATORS

DERTRUK

SEE THEM AT OLYMPIA STAND Nº 124 AUGUST 15th TO THE 24th

BRITANNIA BATTERIES LTD. 233 SHAFTESBURY AVENUE, LONDON, W.C.2 Works: REDDITCH (Worcs.)



VITAL PARTS IN RADIO DESIGN

Whether you buy or build your receivers or eliminators, reliability is essential.


Therefore, see that they are Westinghouse-equipped to ensure that their performance is maintained.

See the full range of metal rectifiers, Westectors and eliminators, and the new Superheterodyne receivers, incorporating the Westector, on Stand 32.

WESTINGHOUSE METAL RECTIFIERS & WESTECTORS

The Westinghouse Brake & Saxby Signal Co. Ltd., 82, York Road, King's Cross, London, N.1. VE ARE EXHIBITING AT





However expert or amateur you may be, this new 'Igranipak' cannot fail to save you time, trouble and expense. 'Igranipak' is a complete and compact tuning unit. Upon its rigid metal chassis are mounted:--screened coils with built-in wave-change switch, Igranic 3-gang condenser with cover, escutcheon and disc drive assembly with pilot lamp attachment, mains switch, three 5-pin valve-holders, grid leak and condenser, engraved terminal board. Wavelengths covered: 210-

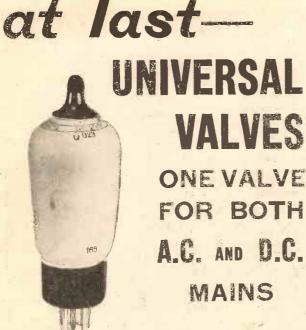
520 m. and 900-2,000 m. Complete with instructions and simple circuit diagram

57/6 U your local dealer cannol upply you, please write to us direct.

MEET US AT STAND 86 RADIOLYMPIA



Write for fully illustrated Catalogue No. R.207. Igranic Electric Co., Ltd., 149, Queen Victoria St., E.C.4



"They should prove a blessing alike to the trade and the private owner."-SUNDAY REFEREE, May 21....May 28.

-

"Success has come with the advent of the new type TUNGS-RAM MAINS VALVE."— AMATEUR WIRELESS, June 17.

"No mains transformer required."--- W I R E L E S S WORLD, June 9. Any circuit can be built with these Universal D.C.-A.C. Valves. All valves, including rectifier, indirectly heated—less hum than with ordinary A.C. Valves. Economical—only 35 watts mains consumption.

Full range available—Variable Mu, Screen grid, Highslope Detector, L.F., Multi Grid Output, Double Grid Frequency Changer, Rectifier, H.F. Pentodes. Also Barretter (current regulator).

					_
Туре	Use	Amp! F	Imped.	Output	Price
R 2018 G 2018	Detector G.PL.F.	40 25	13,000 7,000	.350	10/6
P 2018	Power	10	2,500	750	13/-
PP 2018 S 2018	Multigrid output Screen grid	80 400	30, 000 333, 000	1400	14/6
SE 2018	Vari-mu Screen grid (Slope-1'2mA/V)	-		-	14/6
HP 2018 HPE 2018	H.F. Pentode H.F. Pen. Vari-mu	5,000	2,000,000	Ξ	14/6
V 2018	Half-Wave Rectifier	2,000	1,000,000	70 mA	10/6
All Tungsram Universal Valves are Indirectly Heated and take 0.18 ampere at 20 volts.					
A Barretter Type 180 R is also available, which has-					
Normal Voltage Drop 100 volts. Normal Working Limits 80–120 volts. Transient Limits 70–140 volts. Current 180 mA: × — 2½% Price 5/6.					

Write for particulars UNIVERSAL TUNGSRAM ELECTRIC LAMP WKS. (G.B.) LTD., 72 OXFORD STREET, LONDON, W.



8 SPECIAL FEATURES

- ENAMELLED WIRES
- 1. High dielectric strength and free from pinholes.
- It is tough and will withstand severe handling.
- 3. Enamel is highly elastic and will not readily fracture.
- Will resist temperatures which would char any fibrous insulation other than if asbestos.
- 5. Under ordinary conditions, retains all its qualities year after year.
- 6. The enamel is non" hygroscopic, thu^s avoiding short cir" cuits where damp occurs.
- 7. The gauge of the wire, both under and over the enamel, is accurately constant, making it ideal for coil winding.
- 8. Entirely British made.

The B.I. have been manufacturing enamelled wire since it first came into use, and long experience, constant research and the use of the finest machinery available have led to the production of B.I. Enamelled Wires of a consistently high standard of quality. For all fine windings where economy of space is essential, there is nothing to compare with the perfect insulation of B.I. Enamelled Wires, which are made in all usual sizes down to 0.002-in. diameter. Write for full particulars.

BRITISH INSULATED CABLES LTD. CABLEMAKERS AND ELECTRICAL ENGINEERS

PRESCOT—LANCS. Telephone No.: Prescot 6571.

London Office: Surrey House, Embankment, W.C.2 Telephone Nos. : Temple Bar 4793, 4, 5 & 6.

EVERY NOTE

From the shrill voice of the fiddles to the deep growl of the drums Igranic D.9. delivers every note with its true tonal value. Thanks to its unique magnet construction Igranic D.9. has earned the approval of radio experts throughout the country; thanks to its modest price it is the choice of every discerning amateur. Change to Igranic D.9. and change hope to certainty, counterfeit to reality.

Meet us at STAND 86 Radiolympia

Write for fully illustrated Catalogus No. R206 of Igranic Quality Components. IGRANIC ELECTRIC CO., LTD., 149 Queen Victoria Street, E.C.4.

PERMANENT MAGNET MOVING COIL LOUDSPEAKER

ITS TRUE VALUE

CVS--83



A.F. BULGIN & CELTE STANDID I 2 ABBEY ROAD, MANUFACTURERS STANDID I 2 BARKING, ESSEX



THE EXHIBITION ON FIVE METRES SONG "PLUGGING" THE ITALIAN HOP

RADIO NOTES & NEWS THE B.B.C. SCORES RADIO IN INDIA TELEGRAPHS TABOO DANNY MALONE

Better Than Ever.

THE Radio Exhibition at Olympia is now open, and I am told that it is the best so far held. The co-operation of the B.B.C. has helped greatly towards making Radiolympia the first attraction of London. If you cannot pay a visit to this wonderful bit of organisation I hope that you will enjoy the revue and the varicty programmes by wireless and succeed in visualising the swirling throngs of people amidst the glories of the Exhibition stands. This show is part of a national prosperity drive. Bumper sales to it !

"P.W." To the Fore.

A^S the Show would not be complete without a "P.W." stand, we are,

of course, gracing it with our presence. Look us up, if you can get near the stand, and pass the time of day with the boys of the old brigade. Any free ice-cream issued by our stand will be made by the coldest therms procurable and from the milk given by cows brought up on the Foundations of Music.

And, since we are talking, how about this week's "P.W."? The whole Show for threepence! That Supplement is a humdinger, or I'm a Nazi! Dear me, how the boys stretched themselves over this number! Still—great occasions beget great deeds.

Listen to the Fastest Road Race.

ON August 19th Major Vernon Brook and Mr. H. W. McMullan will give a running commentary on the International Ulster Grand Prix, claimed to be the swiftest road race in the world. National programme listeners will hear the commentary from 1.45 to 2.45 and the last phase from 4.30 to 5.15 p.m. The race is run over a total distance of 246 miles. There are some thrilling features for the motorcyclists to negotiate on this course, and skilful commentary should transfer some of the thrills to listeners.

German Radio Show.

GERMANY, always to the fore in radio matters, has found time to organise a national radio exhibition in spite of the tremendous political upheaval through which it is passing. The show will last till August 27th, and I understand that cheaper fares to Berlin are on offer. It is difficult to know what to think of the German situation now, and as one of the most charming men I ever knew in the radio business is a German Jew, and a Dantzig man, too, I think I had better switch off before I say something irreverent about swastikas !

FACTS

"Popular Wireless" gave you THE FIRST PERMEABILITY TUNING SET THE FIRST ALL-METAL VALVE SET THE FIRST OUUBLE-DIODE TRIODE SET THE FIRST "COLD-VALVE" SET FACTS "Popular Wireless" gave you THE FIRST "CLASS B" SET

THE FIRST "CLASS B" SET THE FIRST NO-GAP TUNING SET THE FIRST DOUBLE-DIODE PEN-TODE SET THE FIRST "CLASS B" PORTABLE FACTS "Popular Wireless" gave you THE FIRST SHORT-WAVE ADAPTOR THE FIRST SHORT-WAVE ADAPTO

Relaying America.

WRITE this less than an hour after listening to the B.B.C.'s gallant but

not very successful attempt to rebroadcast Jim and Amy from America, a feature which was spoiled by "atmospherics," Morse and a shrill squeaking of origin unknown to me.

I am reminded of the anecdote about a broadcast which was given in the early days of Argentine radio, when some local big-wig was asked to spout at the opening of a station. Just as the dignitary began, an ass in the adjacent market-place brayed,

685

ass in the adjacent market-place brayed, and, as the windows were open, his "remarks" were broadcast throughout South America. I hope that no neighbouring republic took umbrage at such outspoken sentiments.

Five-Metre Tests.

IF any reader picked up signals on five metres from G2FX on Sunday, August 6th, between 11 a.m. and

1 p.m. (B.S.T.), he would be nice if he scnt a report to G 2 A X, 11, Sea Road, Bexhill, or to G 5 B S, c/o "Hastings and St. Leonards Observer," Observer Buildings, Hastings. As the news of these tests did not reach us till July 25th we could not give advance news of these transmissions. Once more! Club secretaries and others, please note that these Notes are compiled and handed in about *two weeks* prior to their publication !

Empire Broadcasting

ONE cannot but be delighted that after six months of Empire broadcasting

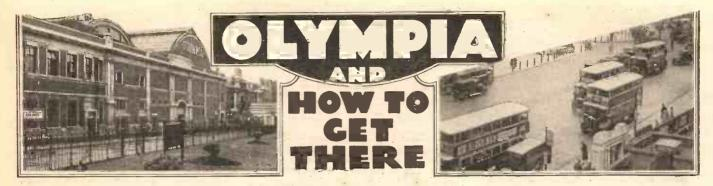
the B.B.C. feels encouraged to further efforts in that direction. Over 8,000 letters have been received from all over the world, and they show a great appreciation of the service, not only on the part of the "exiles," but the born and bred Colonials. It is singularly unfortunate that New Zealand, the most "English" of all our overseas territories, is badly served, reception being most unreliable.

Song "Plugging."

THE action by the B.B.C. against certain music publishers to restrain them

I music publishers to restrain them from song "plugging" was withdrawn, the opposite parties agreeing to combine in opposing the practice. One would imagine that bands would value their reputation for freshness and variety more than the payment they receive for "plugging." The money may not be forthcoming always, whereas a good reputation keeps a band in demand. In this connection it is interesting to hear that American publishers say that broadcast 'plugging"

Popular Wircless, August 19th, 1933.



O'NCE more we have reached "Show time," and thousands of radio enthusiasts will be trekking their Mecca in the west of London-Olympia. Many will know the way by heart, having visited the Radio Exhibition very frequently during the many years of its being. The state of the the state of the s

KING'S CROSS.—Metropolitan Railway (King's Cross Stn.), Book to Addison Rd. Ch. Edgware Rd. T. PANCRAS.—Metropolitan Railway (King's Cross Stn.). Book to Addison Rd. Ch. Edgware Rd. ST.

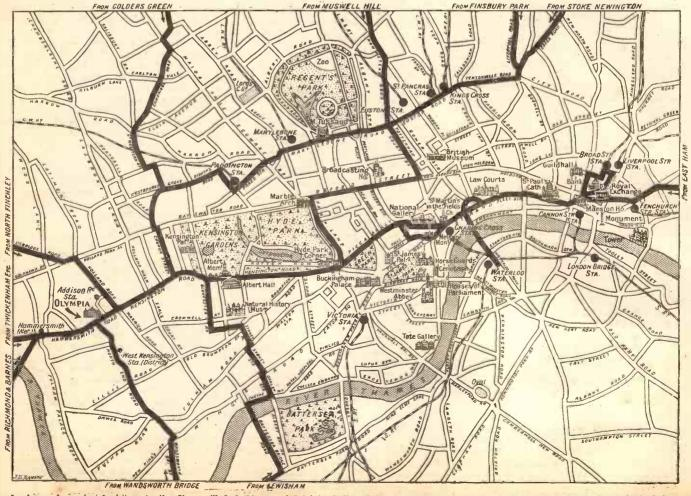
For the convenience of those who will be making their first visit to the Olympia Exhibition buildings, we give on this page details of the best ways of getting there by bus and by train.

- EUSTON.—Metropolitan Railway (Euston Square Stn.). Book to Addison Road. Ch. Edgware Rd.
- MARYLEBONE.-Metropolitan Railway (Baker St. Stn.). Book to Addison Road. Ch. Edgware Rd.
- PADDINGTON.—Metropolitan Railway (Bishop's Road to Addison Road or Praed Street to Kensington High Street, and thence bus to Olympia).
- VICTORIA.—District Railway. To Earl and thence by train to Addison Road. To Earl's Court, on Road. Through booking.

- CHARING CROSS.—District Railway. To Earl's Court, and thence by train to Addison Road. Through booking.
- WATERLOO.-To Charing Cross by Bakerloo, and thence to Earl's Court and Addison Road as above. Through booking.
- CANNON STREET .- By District to Earl's Court, and thence to Addison Road.
- LONDON BRIDGE.—By train to Cannon Street or Charing Cross, and thence by District as above.
- FENCHURCH STREET, -- Walk to Mark Lane, and thence by District to Earl's Court and Addison Road.
- LIVERPOOL STREET .- Metropolitan to Addison Road. Change Edgware Road.

Apart from the above, many of the recent Under-ground extensions will enable direct booking from the suburbs, while a convenient route for many will probably be via the Piccadilly Railway to Baron's Court, from whence it is an easy walk to Olympia. Other routes, of course, are available, but the above gives the simplest ways, and if followed, will help many to get to the Show without trouble or tedium.

help ma tedium.



London and provincial visitors to the Show will find this map helpful in finding their way to Olympia. It shows the routes taken by buses which connect Olympia with the Suburbs and various important raflway stations of London,



F the radio show had been delayed three or four months, and the same rate of

progress maintained that marks 1933 as a technical boom year for wireless, it would have been impossible to have crowded all the innovations into one exhibition.

Despite the magnitude of the vast halls at Olympia, the whole building is crowded with an unparalleled display of vitally new apparatus.

Every exhibition of the past has been completely transcended, and we cannot visualise the possibility of any future show achieving quite such a step forward in the quality and interest of exhibits as the present one.

Important Developments.

Home constructors in particular should do their utmost to get along and see it, for a very large number of highly important developments make their first public appearances.

Approximately two hundred firms are showing, and even if in numbers they do not exceed those at Olympia last year, it is an indisputable fact that they have a great deal more to show.

The value for money given by most of the sets exhibited takes our breath away. In view of all the new ideas that are being incorporated in them and the general considerable improvement in craftsmanship they display it would not have come as a surprise if prices had risen.

Everyone who can do so should make certain of at least one visit to Olympia.

The 1933-4 National Radio Show fittingly embodies all the latest ideas and improvements, and never before have there been so many really important new technical developments to consider.

But no; although the sets are better, the prices are lower ! Olympia is surely the set buyer's paradise. He won't be able to pay his money and take the instrument he selects away with him, but he has the golden opportunity of seeing the whole stock-in-trade of the radio industry under one roof. Maybe he will find it difficult to choose one from so many excellent designs, but that difficulty, if difficulty it can be called, will be offset by the fact that he has an unprecedented selection.

Our Stand-to-Stand Guide

That is, so long as he makes a comprehensive tour of the exhibition. This is where we can help him, for our stand-tostand guide, which appears on other pages in this issue, has been prepared to assist those who go to the show in finding all that is worth while, as well as to tell the "stayat-home" all about it.

This time the exhibition is much more solidly grouped than previously. All the main exhibits are located in the Grand Hall and on the gallery which runs round

By skilfully arranging the stands, ample gangway room has been allowed for the very big crowds which are expected.

It can be said that the show is "easier to see." Less time will be wasted in going from hall to hall, and it will be a fairly simple matter for the visitor to walk right round and miss nothing.

In-the National Hall.

Indeed, a complete stand-to-stand inspection won't be at all tiring, and there will be more time to spend examining individual exhibits.

The National Hall has been turned into a first-class theatre, with excellent seating, a fine stage and most elaborate lighting effects.

It is in this theatre that variety and revue entertainments are to be given. These will take place between 6.30 and 7.45 and 8.25 and 9.40 every evening. Musical concerts will be given in the afternoons.

The tickets for the evening shows will cost 6d., 9d., 1s., and 2s., and are to be sold from a box office in the Grand Hall.

Many of the programmes will be broadcast, and a large number of B.B.C. artistes (Continued on next page.





are appearing. These include Sydney Baynes and his Orchestra, Clapham and Dwyer, Henry Hall and the B.B.C. Dance Orchestra, Flotsam and Jetsam, Norman Long, the Houston Sisters and Julian Rose.

John Watt and Harry S. Pepper will produce a special revue.

The Radio Exhibition commences on August 15th and runs until August 24th, and is open from 11 a.m. to 10 p.m. daily.

Several readers have written to us asking when is the best time to go. Well, we do not anticipate that at any time during the day the attendance will be insignificant and that a handful of visitors will have the whole place to themselves.

Judging from past experience, sizeable crowds will be swarming round the stands every minute of every day.

And, in any case, what is an exhibition without a crowd ? A pretty deadly affair. A crowd stimulates the stand attendants and brings life and laughter into being.

A crowd may make it a bit harder to get from stand to stand ; but what does that matter when you know that the jostling elbows and shoulders round you by their very number are helping to make the show go with a swing?

We know when we enjoy ourselves most at the show. And that is when the crowd round our stand is at its densest.

So we fear we cannot sympathise with

that type of individual who apparently wants a full-dress National Radio Exhibition for the sole benefit of himself and one or two others.

Our show motto is: "The More the Merrier."

And consideration will indicate that there is a wider significance to this idea of a crowd being the heart and soul of an exhibition.

It must be remembered that Radiolympia is British Radio on Parade. And from all over the

world will come foreign visitors to see it.

The crowds will strike the keynote. And vast, enthusiastic crowds will at once convey the right impression to the buyer from overseas. He will need no further convincing that British radio is booming.

However, this is all by the way. Our descriptive articles in this issue clearly prove that no other incentive than the intrinsic merits of the exhibition itself are needed to draw the crowds.

At least four or five hours should be allowed for the briefest of visits to Olympia; many will not be able to do all they want to do in less than two or three such visits.

Very good catering arrangements have been made, and anything from a cup of tea to a full evening dinner can be obtained without leaving the premises.

In fact, the enthusiast can live there all day-and it would be a day to be remembered.

RADIO ON THE RACING TRACK



One of the latest applications of radio is to motor-racing at Brooklands, cars having been equipped with receiving sets to enable the drivers to take orders from a transmitter at the control pits.



All the interesting news and views of current short-wave practice.

EXHIBITION week, and holidays finished ! All good things come to an end; and this morning I am

sitting at my typewriter trying hard not to wish that I were sprawling in a deck chair or (better still) splashing in the briny. But come ! Let us not give way to such unworthy feelings, but rather dip a hand in the correspondence basket.

Here is "J. T. S." (Leicester), who wants to know whether the keener readers of "Short-Wave Notes" could possibly start a kind of correspondence bureau for the mutual interchange of facts and notes that are not of sufficient general interest to be dealt with in these columns.

Requires Careful Organisation.

The trouble about such things as "correspondence bureaux" is that they always fizzle out unless they are well organised at the start. In this case the whole business would be so very vague that no organisation would be possible. However, if "J. T. S." would like me to do so, I will forward him the names and addresses of any readers who write to me saying that they are interested in his scheme. "J. B. M." (Glasgow) reports P H I on

16.88 metres with an interesting pro-

gramme. He thinks that the announcer was Mr. Schwartz, of "PCJ" fame. He also logged a French telephony station on 12 or 13 metres. Can anyone identify ?

An interesting letter has arrived from "R. S. B." (East London, South Africa). He wants to know whether I really favour resistance-capacity coupling for an L.F.

stage on short waves. Yes, "R. S. B." I really think the extra clarity and silence of background fully make up for the slight loss in volume, as compared with the transformer-coupled stage. By now, of course, you will have seen the "Short-Wave Two," with S.G. detection and R.C. coupling.

Not Ideal for Radio.

"R. S. B." finds the 31-metre wave the best of all from Daventry. Other good stations in South Africa are Moscow, Rome and the 49-metre Americans. He mentions "conditions," by the way, but not in connection with the ether. The "conditions" that "R. S. B."

refers to are those in Durban boardingschools, and they are not exactly ideal for radio, as even the prefects do not have their own studies in which they can sit back and twiddle the knobs in perfect peace !

Next in the postbag is a note from Mr. T. Martin, 3, Gladys Road, South Yardley, Birmingham, saying that reports on signals from his station, G2LB, working in the 20-metre band, will be appreciated.

"T. C." (Wakefield), who did so well in the recent competition, has just sent in another log, covering the dates July 14th-25th. He has wired a '00035 variable condenser in series with his '00013 tuning condenser, and the extra ease of tuning makes him wish he had done so before the competition.

His log certainly seems to contain everything that one could reasonably be expected to hear, including all nine districts of U.S.A. on July 16th. He is very worried, though, because he never hears South Africa. Has anyone else been hearing South Africa lately ? I haven't ! (I except Nairobi, of course-we are referring to (I except amateurs.)

There seems to be a lull in 5-metre work for the present. The full story of our recent experiments in Yorkshire will be told shortly, but no further cpoch-making achievements must be expected. Personally, I think the Crystal Palace tests served their purpose well by showing that medium-distance work is possible on this wavelength; and by proving that the previously accepted views regarding range on these ultra-short waves were inaccurate.

Simplicity and Portability.

The chief charm about 5 metres is the extreme simplicity of the apparatus and its complete portability. For short-distance work on field-days or between stations in the same town it is unrivalled.

The line I intend to take, therefore, is the development of even lower-powered and more-portable gear, rather than the building of high-powered stations that are intended to get ten miles farther than anyone else has got !

I have seen an attache-case transmitter already, and a receiver of the same size is even easier to make. The most bulky part of the whole gear is usually the speech

688



AMALGAMATED PRESS, LTD Stand No. 11.

Stand No. 11. The Empire's graatest publishing house. The Amalganated Press, welcomes you to Stand No. 11, which you will find opposite the Hammersmith Read entrance, on the far side of the Grand Hall. Every reader of POPULAR WIRELESS who can do so is invited to come and chat with members of the Technical Staff, who will be on duty continuously to advise and assist in every way towards the greater enjoyment of radio. The stand is a large one, with plenty of room, and it houses some remarkably interesting exhibits in the form of original models of famous sets. of famous sets.

Here will be seen the first "Catkin" receiver, the "Ferro Q," the "No-Gap Three" and other first-of-their-type designs, and in addition we shall show the first Catkinode Ray Television Viewer for home constructors.

- Yet another not-to-be-missed item is a 5-metre station transmitter and receiver—which, with other kindred exhibits, will make your visit this year to Olympia a memorable one.

AMPLION, LTD. Stand No. 104.

Although in the past Amplion, Ltd., have restricted themselves to the production of P.M. loudspeakers and gramophone pick-ups, this year they have produced a range of "Chass B" components. Al-though this is a new venture it is one that will interest constructors.

MAKING RADIO SIMPLE



A unique component developed by Ferranti's to enable "Class B" amplification to be added to any battery set. It comprises loudspeaker, driver and output transformers and valve holder.

NATIONAL RADIO EXHIBITION

August 24th. August 15th Open from 11 a.m. till 10 p.m.

comprehensive survey of the main features of Britain's greatest Radio Show, with brief details of the many outstanding new components, accessories, and technical advances.

On their stand will be found a driver transformer in three ratios, and also a three-ratio tapped output choke. The price in each case is 98. 6d. Other Amplion attractions will include new loudspeakers, the Sonette P.M., retailing at only 27s. 6d., and another newcomer, the Audiola, at 49s. 6d.

AUTOMATIC COIL WINDER AND ELECTRICAL EQUIPMENT CO., LTD. Stand No. 48.

Stand No. 46. The particular interest of dealers and coil manufacturers will be centred on two of the new coil-winding machines now introduced for the first time. But the general public will also find attractions at this stand in the form of measuring instruments. The Avometer, for instance, measures thirteen different ranges of amps, voits and ohms, using only one pair of leads and without external shunts or need for calculations of any kind. Huttrely new are the Avominor, which enables any and every test to be made with rapidity and ease, and the Avodaptor. The latter is a valve-circuit tester, and both instruments will find a multitude of uses in rapid testing and maintenance.

testing and maintenance

* "P.W." VISIT Members of the Technical Staff will be present all day to assist you. STAND 11 BAKER'S SELHURST RADIO

Stand No. 35. Eight years of experience in moving-coil design are behind the Baker's Solhurst loudspeakers, and a large and improved range of designs is sure to attract

wide attention this year. In the moderately-priced class the Standard models will fill the need for realistic reproduction and efficiency. The 1933 Super Power models must

te heard to be appreciated at their full worth, extraordinary sensitivity being one of the attentioncompelling features.

compelling features. BLLING AND LEE, LTD. Stand No. 45. Continuing its successful policy of specialisation on the needs of the keen constructor, this firm has turned out some really irresistible lines. Apart from the multitudinous terminals, connectors and so forth, there are features like the "C(ip-on" Unit Pick-up which will specially interest the music lover, and a very ingenious device called the Belling-Lee Disturbance Suppressor. All who are troubled by electrical interference will be interested in the full details of this instrument, which, is specially designed to remove those exasper-ating clicks, sizzles and crashes. BENIAMIN ELECTRIC LTD

BENJAMIN ELECTRIC, LTD. Stand No. 42. "Class B" driver transformers and a "Class B" universal output choke are leading new lines of this always-up-to-date firm. Also showing will be the Benjamin Transfeeda, a 1:3 ratio L.F. transformer with nickel iron core and inductance of over 85 henrics. Its anode-resistance feed is 50,000 ohms, tapped at 30,000, and with coupling condenser the whole unit is attractively encased and priced at 11s. 6d. The new valve holders, also, are worthy of special

The new valve holders, also, are worthy of special note, being suitable for "Class B" double-diode triode and other newly released valves. (Continued on next page.)

A PORTABLE SUPERHET



moving-coil loudspeaker is incorporated in s self-contained battery superhet., "His this self-contained battery superhet., "His Master's Voice" Model 459 M.C. It is in a handsome walnut cabinet, price £14 14s.



Stand No. 22. Something of a new industry may be said to be springing up out of the development of Block plate-less accumulators, and there will be few exhibits of such a revolutionary nature at the Radio Show as the new plate-less H.T. accumulator.

FOR THE MUSIC LOVER

The Marconiphone pick-up in-corporates a special "hum-bucking" coil to eliminate mains induction.

This will be made in two sizes—60 volts and 30 volts, each of 5,000 m.a.h. capacity. The Block plate-less H.T. accumulator is only half the size of a corresponding ordinary H.T. accumulator. It is, in fact, little larger than a dry battery, and can be carried about with ease. The 60-volt size weighs about 16 b, complete with acid—a third of the weight of almost any other type. The 30-volt size weighs only 8 b.! The low-tension plate-less accumulator will also be exhibited. Instead of the usual glass "box," the Block plate-less accumulator is a neat explined r of motified bakelite, having almost double the ampere-bulk.

bull

It consists essentially of a thin lead cylinder, with a bakelite "skin," and is pasted round its inside (by a patent process) without the aid of grids. This cylinder is both the negative electrode and the battery's real container. Inside it is a lead column similarly pasted which



To meet the requirements of "Class B" and double-diode triode users Benjamin have produced this seven-pin valve holder.

forms the positive. A separator is used of glass wool and soft ebonite. Not only are the weight and space of grids thus avoided, but much higher capacity is attained for a given bulk.

EOWYER LOWE AND A. E. D., LTD. Stand No. 102. Pick-ups for quality reproduction of gramophone records are amongst the main items of a range which also includes variable resistances, the parallel-fed transformer unit, a log-law volume control and an exceptionally interesting all-electric record-playing with nnit



H.T., L.T. and G.B. requirements are amply catered for by the makers of Pertrix batteries and accumulators.

Included in the various pick-ups are an adapter for acoustic gramophones and a new Mark IV. pick-up designed for use on de-luxe radiograms of the very highest clars.

Ingress class. **BIGENE CHARSES BIGENE CONTINUES ADDITIONAL ADDITIONAL SETUPATIONAL STATEMENTS BIGENE STATEMENTS BIGENE STATEMENTS BIGENE STATEMENTS BIGENE STATEMENTS BIGENE STATEMENTS BIGENESS STATEMENTS**

BRITISH BLUE SPOT CO., LTD. Stand No. 97. To everyone who remembers the furore created by Blue Spot loudspeakers, with their fresh fidelity and amazing clarity, Stand 97 will be irresistible. Especially when it is realised that the firm's 1933-34 programme includes some additions of unusual merit. The discerning purchaser of a complete loudspeaker will discover at this exhibit a remarkable variety from which to choose. There is, for example, the 31K, incorporating the latest model of the world-

DESERVEDLY POPULAR

A m ong the many R and A speakers, the "Challenger" commands tention .at-by reason of its h ig h perform-ance for moderate outlay

SA

famed 66K unit, in a solid oak cabinet. And the old list price of 31s. 6d. has been revised to 25s. 6d. for

Another very noteworthy price reduction is that of the 44R—enormously popular at 52s. 6d, but now obtainable at well below that figure, in two different

obtainable at Well Delow that heavy in the styles. For "Class B" sets the 44R type is available at 42s, whilet the standard 44R is now only 39s. 6d. In addition there is a completely new line of Energised M.C. londspeakers. There are different types of these for different supply voltages, and as they are manufactured from quality materials with the care and exactitude for which Blue Spot is famous they give a performance which is exceptionally fine. To these attractions must be added the Blue Spot



A Celestion pick-up which can be relied upon to provide reproduction which is the "very soul of music."

pick-ups, a line of complete receivers, the various chassis, and—specially notable—a Mains Disturbance Eliminator. A quite bewildering choice of cabinet work con-fronts the purchaser of Blue Spot Joudspeakers, so that this opportunity of viswing the whole range of them is specially valuable.

BRITISH EBONITE CO., LTD.

BRITISH EBONITE CO., LTD. Stand No. 207. Sct builders, and especially short-wave and other experimenters, know that to secure perfect insulation efficiency it is essential to employ high quality ebonite, such as has formed the basis of thia well-known firm's reputation. And the long "Becol" experience in catering for constructors ensures that shape, size and finish are all that can be desired. A vary wide range of formere, rods, tubes, etc., will be showing, and the visitor should look especially for the new and handy Becolettes, which are an in valuable workshop adjunct of the very highest quality, bitherto unobtainable.



The comprehensive range of Telsen components and accessories now includes a series of mains units.

BRITISH GENERAL, LTD. Stand No. 38. In addition to the Apex cloke, output transformer, ranging device and aerial-tuning unit which this firm featured so successfully last year, a number of favourite lines will be on view at reduced prices. Also some entirely new products, including an all-wave tuner and a parallel-fed coupling unit. — Of special interest, too, is a flexible coupler for only 9d., whilst a screened H.F. choke at 5s. 6d. is also numbered among the tempting items here.

BRITISH PIX CO.

BRITISH PIX CO. Stand No. 204. Fix-a-Pix has become a well-established slogan, and no doubt the other products of this popular firm will greatly interest visitors to Olympia, for some very attractive lines will be on view. The invisible aerial will appeal to flat-dwellers especially, whilst a noved device making its first public appearance will be the "Modula." This is an armchair control which enables a set to be attended to without stirring from One's case. Supplied complete with flex for 2s. 11d., this is sure to prove a big attraction.

to prove a big attraction.

TWO SPACE SAVERS.

The Igranic midget switch below is of the quick make and break type and is cleverly designed to occupy a minimum of back-of-panel space. The T.C.C. Electro-patic condenser is a fine example of this specialist firm's large range of fixed condensers. It compresses high capacity into small space.





T.C.C.

BRITISH RADIOPHONE, LTD.

Stand No. 118. Stand No. 118. Radiopaks of various kinds for hand-pass and superhet, work constitute a leading attraction, the uncommonly casy construction of a set in which they appear having gained them a great name amongst radio men who appreciate high efficiency and origin-sity of design

ality of design. Good as they are, the Radiopaks are not the only. Iure to this stand, which also displays variable co-densers, combined reaction condenser and wire-wound potentiouneters, pick-ups, "Class B" trans-formers, switches. fixed condensers and disc drives.

(Continued on next page.)



One of the most interesting innovations at the bas now been developed by the Block concern for supplying H.T.



690



Included in the British Radiophone range of coils are these screened superheterodyne inductances.


All the models are available with universal tapped transformers suitable for either pentode or power valves. They can also be supplied without trans-formers at 7s. 6d. less than the above prices. All Rola speakers in this wide range are available for "Class B." valves. In addition a number of dual



balanced pairs have been arranged for, as quality seekers have found this method exactly suited to discriminating critics of radio reproduction. Of special interest is the Rola "Class B" Speaker Amplifer Unit, which comprises a Rola permanent magnet moving-coil speaker, with which is incor-



A view of the latest form of a popular receiver-the Pye Portable.



Large fixed condensers made by the Telegraph Condenser, Co., Ltd.

porated a complete, properly matched "Class B"

porated a complete, properly matched a Gass B amplifier. This assembly, when connected to any battery wireless set, converts it to "Class B" output, in-creasing the overall sensitivity of the set several times and increasing the power output or. volume capacity up to five times. It can be connected to any battery receiver without alteration, and is complete with instructions. With this unit any battery receiver will give equivalent performance as regards richness of tone and volume of a high-grade all-mains receiver, whilst at the same time retaining inherent economy in battery consumption. battery consumption.

A. F. BULGIN & CO., LTD. Stand No. 122. It would be difficult to imagine a more varied radio display than that, provided by the Bulgin pro-ducts. For this old-established firm seems to have

A WELCOME FROM THE MAYOR OF HAMMERSMITH

From COUNCILLOR W. P. DAVIES, J.P., Mayor of Hammersmith. I am glad to have this opportunity of extend-

I am glad to have this opportunity of extend-ing a cordial welcome to those representatives of the British radio industry who will be attending the Exhibition in this Borough which opens at Olympia on August 15th. It is generally admitted that the British radio industry is now one of the largest industries in the United Kingdom, and I hope that the Exhibition will be the most successful ever led in this country. Members of the general public should visit Olympia in large numbers to inspect and purchase all that is best and up to date in wireless apparatus, and thus stimulate the eutificities enterprise. (Signed) W. P. DAVIES.

the knack of knowing exactly what the wireless man needs.

the knnek of knowing exactly what the wireless man been by the state of the state o

PROVIDED WITH REST



The Columbia pick-up and arm with which a rest is provided.

CARRINGTON MANUFACTURING CO., LTD. Stand No. 83. Radio cabinets have advanced by sure degrees into the proud position of home beautifiers, and much of the credit will be assigned to Carringtons, of "Canco" fame, who will this year again be to the fore with chaste and elegant designs.

ONE OF MANY

A wide range of loud -speakers are available in Blue Spot make, the one illustrated being a moving-coil type.




Apart from the more ambitious and handsome models for complete sets, there are the loudspeaker and portable types, with a professional finish that will appeal to all lovers of distinctive work. The range of prices is comprehensive and accommodating.

The celestion, LTD. Stand No. 125. Many improvements and modifications have been arranged for this season's display, although no price



increases have been made in the famous Celestion range of loudspeakers and associated apparatus. A new departure is the introduction of cabinet speakers combined with a stage of "Class B" out-put, thus ensuring that the speaker is accurately (Continued on next page.)



An illustration of one of the attractive Consolette type of receivers in the Columbia range.



natched to the valve. Readily plugged into an existing battery set, this renders the full advantage of "Class B" output immediately available—a point which is sure to add to the crowd that will

always be attracted to Celestions.

CHLORIDE ELECTRICAL STORAGE CO., LTD. Stand No. 241. Exide and Drydex batteries of all kinds will be found on Stand 241 in the gallery, and visitors will find that the already very extensive range has been added to this year. In pursuance of the firm's policy of providing the radio man with exactly what he needs.

Additions to the Triangle range of H.T. batteries have now made it possible to cover the requirements of every well-known portable, whilst the four main



NEW "CLASS B" VALVE

Combining in one bulb two high-mu triodes for "Class B," this is the new Mazda P.D.220. H.T. current consumption is very economical with this valve, which gives a power output of 11 watts for 135 volts on the plate.

Exide L.T. types are equally effective in providing for the low-tension requirements of modern radio receivers.

H. CLARKE & CO. (M/CR), LTD. Stand No. 91. A 4-valve "Class B" set and a 4-valve all-mains set are leading attractions in the "Atlas" range this year The "Class B" set, known as the "Atlas B4,"

SUPER OR STRAIGHT



Varley have chosen Messrs. this admirahly either their new 3-valve A.C. receiver AP34, or their Superhet. AP48.

employs a variable-mu H.F. stage, leaky-grid detector, driver and power "Class B" valves. H.T. consumption is approximately 8 milliamps, and the output power is 24 watts. On this set provision is made for extra speakers, and pick-up sockets are also provided. Batteries are included, and a note-worthy feature—of special importance since the Lucerne Plan involves alterations in many of Europe's wavelengths—is the easily-altered tuning scale of the illuminated dial. The "Atlas" 4-valve all-electric set is designed to operate on A.C. mains, and in addition to a variable-mu H.F. valve employs an H.F. pentode detector (anode bend) and directly-heated power pentode,

POWER IN PLENTY



A value-for-money proposition is the Hellesen "Hi-Life "H.T. Battery.

with valve rectifier. The output power is three watts, and the set has many special points which lack of space debars from mention here. "Atlas" mains units will, of course, be shown in wide variety, this firm having acquired a very enviable reputation for just-what-you-want design, backed up by an easy-payment system that has proved of the greatest convenience to the radio public.

Full details of all the models will, of course, be supplied to all interested enquirers.

From SIR OLIVER LODGE, F.R.S.

From SIR OLLVER LODGE, F.K.S. There is going to be another Wireless Exhibition at Olympia. Radio progress every year is very marked, and the rapidity with which the industry has progressed is surprising. There is now chiefly the crowdedness of the ether to be contended against, and some devices are sure to be exhibited to make broadcasting more selective and uning sharper, or that stations more he plead closer together stratutations may be placed closer together in wavelength than they can be at present. That seems to be the direction in which ad-vance is probable. Meanwhile, I wish all good luck to those engaged in the industry. (Signed) OLIVER LODGE.

CLIMAX RADIO ELECTRIC, LTD. Stand No. 84. The new "Climax" transportable console model has the great advantage that it is not a one-room set —it is a self-contained all-electric receiver that can conveniently be moved to any room in the house. Almost as selective as a superhet, it gives a wide choice of programmes on its moving-coil loudspeaker even without an external aerial, the circuit being multi-mu S.G., detector and peutode, a combination of great power. of great power.

Its novel pedestal makes this an unusually note-worthy design, and the prospective sct purchaser is sure to be well repaid by an inspection of the models on this stand.

E. K. COLE, LTD. Stand No. 70. This enterprising firm, makers of the universally popular "Ekco" receivers and mains units, have decided that in future all their receivers will be designated by the number of effective stages they incorporate, instead of by the number of valves. "Class B "two-in-one valves, double-diode triodes and einular new types that perform several functions simultaneously should. "Ekco's" say, be rated by the number of stages they represent rather than by

the number of stages they represent rather than by an arbitrary "number of valves." So all the new "Ekco" receivers to be introduced at Olympia will be specified in this interesting



HOME CONSTRUCTED!



No, not an expensive commercial receiver, but the latest Cossor Kit, which can be easily and inexpensively built by any possessor of a pair of pliers and a screwdriver.

manner; and although at the time of going to press the technical details are not available for these lines it is evident that new design in valves is to be fully reflected in the coming season's "Ekco" products. Even without the attraction of novelty the callers

A OUALITY PRODUCT

The moving-iron The moving-iron principle of loud-speaker c on-struction, as ex-emplified in this **R** and A pro-duct, enables high-quality re-production to be obtained at low obtained at low cost.



at the great Southend firm's exhibit would be certain to find plenty of outstanding interest, the long specialisation in mains apparatus having gained the firm a most enviable reputation amongst the mains-served radio public.

(Continued on next page.)

IRON-CORED EFFICIENCY



The highest possible efficiency in tuning is made available by means of iron-cored coils. This is the famous Varley "Nicore" version.

1.92

OUTSTANDING EXHIBITS: AT OLYMPIA

(Continued. from previous page.)

COLUMBIA GRAPHOPHONE CO., LTD.

COLUMBIA GRAPHOPHONE CO., LTD. Stand No. 66. Admisers of the superhet. are amongst those who will make a bee-line for the Columbia display, the popularity of the firm's Autoradiograph Superhet. Seven being proverbia. And they will find that this year's version is all that they could have hoped. Warious economics in production have resulted in the price being altered to 43 guineas, for which the purphaser has an A.C. seven-valve superheterodyne receiver, with automatic record changer and electro-magnetic moving-coil loudspeaker. With its shoulit wavelength scales and illuminated station indicator this is undoubtedly a receiver of the really super class.


really super class.



Such a magnificent instrument makes the com-prehensiveness of the Columbia range of receivers and radiogramophones all the more marked, for although you can go up to ninety guineas for an "Autoradiograph" Ten-Valver there are also Columbia instruments below the £5 mark. For the battery user, there is the "C.Q.A." Battery Radiograph, featuring a 4-valve improved form of Q.P.P. chassis, double-spring motor; new: type Columbia pick-up and extra large permanent magnet moving-coil loudspeaker. This is priced at 20 guineas. guineas

Ror 11 guineas there is "C.Q.A." Battery Four, with permanent magnet moving-coil loudspeaker built into a handsome walnut cabinet, giving an un-distorted output of 1‡ walts. A combined 166-volt

FOR MAKING CONNECTION



Some of the-large variety of connecting devices which bear the name of Clix.

H.T. and 9-volt G.B. battery and 2-volt accumulator

H.I. and y-voir (J.B. batter) and 2-voir accumulator are also included. Here, too, will be found a 30s, balanced armature budspeaker, a combined pick-np and carrying-arm, 2-valve, 3-valve and other receivers, all backed by Columbia experience and reputation.

COLVERN, LTD. Stand No. 56. Over and above all the usual-coil attractions for which this firm is noted, we have at their stand this

ye ar what will undoubtedly prove to be one of the most notable features of the 1933-34, Radio Show--

Nost horang representation of the second sec ago) but of fluely separated iron particles, providing greatly superior magnetic qualities. The air-cored coil had established such a firm hold

upon the public that it seems almost incredible that



its days are numbered. And thus a complete range of Colvern Ferrocart coils is an exhibit of the first importance. The new lines are prefixed by the letter F, the F5 being an aerial coil with reaction, for det. LF, receivers. Similarly, F10 and F3 are the types for the new aerial and H.F. coils for one-screened-grid H.F. receivers. receivers

TEN WAYS OF SPENDING NOT MORE THAN 5/-NOI IMORE IMAN : A 60-ft. length of PIX Invisible Aerial. (Stand No. 204) A BULGIN "Controlatone " unit for tone control. (Stand No. 122) A DUBLIER 4-mfd. electrolytic condenser. (Stand No. 68) A GRAHAM FARISH " Zelos " variable condenser.(Stand No. 205). An IGRANIC "Indigraph" ver-mier knob and dial.(Stand No. 86) A VARLEY 100,000-ohm wire-wound resistance with holder. (Stand No. 85) A TOL. 250-volt working 4-mfd. condenser. (Stand No. 98) Set of four W.B. anti-microphonic valve-holders. (Stand No. 128/129) A POLAR " Panel Mounting " disc drive (Stand No. 93) A WEARITE 50,000-ohm "Q.V.C." volume control. (Stand No. 1) 3 6 5 0 4 6 5 0 5 0 4 6 5 0 0 5 5 0 4 6

For the popular arrangement of 2 S.G. stage re-ceivers without bandpass coupling the new colls specified are F10, F14 and F13, and other combina-tions are available for other circuit arrangements, in ceivers the same way

the same way. Of special interest are the F1, F2 and F3 assem-biles, these being for a bundpass filter and auto-transformer arrangement with reaction. It is to be hoped that in the pardonable interest and great curiosity aroused by these new lines, the other Colvern products will not be neglected; but, if so, this enterprising firm has only itself to blame.

...........

A. C. COSSOR, LTD. Stand No. 89. The latest achievements of Cossor engineers and technicians have fully justified the great ex-pectations entertained of the High-bury Grove firm when they turned their attention to "Class B" and the valve developments. In addition to the huge Cossor range of what we may call ordinary valves, we now have the new-comers to the Cossor range : the 240.B., for example, enables volume sufficient to suit the most exacting

240.B., for example, enables volume sufficient to suit the most exacting to be obtained with a current demand well within the capabilities of the dry H.T. battery. Other specially interesting re-leases are the 220.V.S. (of relatively small consumption for a variable-mu valve) and the D.D./Pen. This latter consists of a multi-mu L.F. pentode, intended for use as an R.C. coupled L.F. amplifier, and two diodes, all in the same bulb and working from one com-mou cathode. The M.V.S./Pen. offers a wide range of possibilities, including the use of the valve as a mixer, etc. mixer, -ete.



These Lissen coils are band-pass intermediates for the home-constructor's superhet.

The suppressor grid in this design is brought out to a separate terminal, and the output of this interest-ing valve is far greater than that obtainable from a

These are only a few of the newcomers—the whole range must be inspected at leisure to be valued at its true worth.

true worth. Another new development is the Cossor Neón Tube Voltage Stabilizer, which enables the user to provide for mains unit output voltage that does not change appreciably when the current drawn from the unit is varied within wide limits. Quite apart from revolutionary valve departures, the firm, has been preparing many new lines in kits and receivers. A "Class B" Battery Kit is one new feature this year, and another is a 4-rulve mains kit, including rectifier and energised moving-coil apeaker. Two entirely new models of table Mains Receivers will also be on view, whilst another new design pro-vides a floor console battery receiver which can also

Attractive in appearance and outstandingly outstandingly efficient in per-formance, the British-General H.F. choke should be ex-amined by all discerning con-structors structors.

1000

i i

....

IV. Ber




be used as a table model, the circuit comprising 2 S.G. stages, detector, driver and "Class B" output. Very high selectivity and great volume are features of this combination. "Class B" also figures in the new Battery Model 634, which has a permanent magnet moving-coll Joudspeaker and is housed in a handsome veneered walnut cabinet.

DUBILIER -CONDENSER CO. (1925), LTD.

DUBILIER CONDENSER CO. (1925), LTD. Stand No. 68, A completely new range of paper dielectric con-densers is one interesting aspect of the Dubilier display. They are of cylindrical can shape, fitted with terminals and a patented fixing device. These condensers will replace the present popular type 9,200, and in addition the firm is adding new

(Continued on next page.)

A FEW OUT OF MANY



Some of the hundreds of components and accessories which you will see on the Bulgin stand, op. for inspection.



694

types of paper condensers in rectangular metal cases, one range being fitted with soldering tags and the other with terminals. The standard "can" types of electrolytic con-densers of 8 mfd. and 4 mfd. have been still further improved, and a new range of low-voltage electro-lytic condensers has been introduced. Outwardly the Dubilier resistances are unchanged, but here, again, certain improvements in construction have been carried out, making them an even more attractive proposition than their predecessors, which are so deservedly popular.

The so descredly popular. For the car owner who contemplates fitting his cur with radio there is an attractive and unusual Dubilier line, taking the form of a set of resistances




W.B. UNIT Clean lines characterise the appearance of this permanentmagnet speaker of well-known

A

make. The input transformer providing for connection between set and speaker is neatly incorporated in the stand of the instrument.

for the plugs and distribution leads of 4- and 6-cylinder cars. They are attractively priced, and full instructions are supplied as to installation. Considering the great diversity of condensers which have been evolved specially for radio, and the many alterations in plant which must have been necessary to supply these, it seems remarkable that any one firm could have continued to keep in the forefront of popular favour in the way that Dublier's have done; but probably most constructors have learnt by bitter experience that only condensers of reput-able make can be trasted, and certainly it is only this class that they will find at Stand No. 68.

PRODUCED BY WEARITE



This Nucleon Senior Coil with its special switch is a product of Messrs. Wright and Weaire, Ltd.

J. J. EASTICK AND SONS. Stand No. T12. Yoji cannot possibly take in a half of the note-worthy items on this stand, so varied are the Eelex lines, so the best thing to do is to visit it, see as many as you can, and obtain a catalogue for future

Oce thing to look out for is the short-wave convertor-of special interest to "P.W." readers,



Two radiogram components of Garrard make, a name which has long been famous for gramophone motors.

because it was in this journal that the couvertor idea first saw the light. Set builders will find it difficult not to linger over

the irrn's standardized plugs and sockets, switches, terminals, aerial and earth courpoint and so forth, all of which are cumingly designed to meet their requirements with exactitude, at low cost.

EDISON SWAN ELECTRIC CO., LTD. Stand No. 82. Trominent in the Ediswan attractions are the Mazda valves, designed to supply the technician with the electrical characteristics necessary to every different type of circuit and the public with reliable borg-service replacements or the highest standard. Recent price reductions have rendered these valves an even greater bargain than ever.

From SIR AMBROSE FLEMING, F.R.S.

A the second sec



A few of the many types of fixed condensers made by Messrs. Dutilier Condenser Co., Ltd.

iasts who aim to have the best equipment will find the range exhibited on Stand 82 of absorbing interest.

By the aid of an Electro Dynamic Rotary Con-vertor any A.C. set may be run from D.C. mains with the assurance that purity of reception, volume and range will be in every way comparable with operation from A.C.



There are also specially wound electro-dynamic instruments for operation from fluctuating D.C. supplies, and these, together with rotary transformers for public address H.T., will be strong features of the firm's display.

EPOCH RADIO MANUFACTURING CO., LTD. Stand No. 2. Epoch is a name to conjure with in the loud-speaker world, and the programme to be revealed at Olympia includes a number of new models that are of the greatest importance.

(Continued on page 697.)



Power Ohmites and dual and single screened H.F. chokes are included in the Graham Farish exhibits, and are illustrated here.

MULLARDS MAKE IT EASIER

VERY COMPLICATED CIRCUIT'S PENTODE WILL PLUG INTO IT' VERY COMPLICATED SCREENED BUT EVEN THEN Whatever the A.C. circuit. Three valye – four valve – five valve. New, old, advanced or amateur-designed, this wonderful new Mullard Screened Pentode will plug into it. It will bring old sets up-to-date again. It will make new sets the sets of the future. Because all set-designers are now Pentodising every new receiver. Pentode – Detector – Pentode, that's the new idea. And Mullard Research, which first brought Pentode Power into the speaker stage of all receivers, has now given us Pentode Power in the H.F. stage. Ask your dealer about it. It will mean a lot to you. ASK IS.D. Whenever you want advice about your set or about your valves — ask I.S.D. – Mullard Iechnical Service When writing, whether your problem is big or small, give every detail, and address your envelope to I.S.D., Ref. C.T.N.



OLVERN

errocart

Coil for

circuit

Made under licence from the patentee Hans Vogt.

696

We have written a Booklet dealing with the advantages of Ferrocart Coils. May we send you a copy? It's FREE. Ferrocart Coils are the result of years of experiment and intensive research into the problems associated with the design of iron cored radio frequency coils. Ferrocart Coils are now available for every type of modern receiver, from the modest straight set to the multi-valve super het.

Fit Ferrocart Coils in your next receiver note the difference the high selectivity the improved performance

Stand, No. 56

DLYMDIA

COLVERN LIMITED, ROMFORD - ESSEX.

London Wholesale Depot:— 150, King's Cross Road, London, W.C.2



All popular models are available for "Class B," but in addition a special adaptor combination "Class B" speaker, ready for attachment to ordinary battery sets, will be introduced. A high-quality "Class B" adaptor at a low price, is also to be released at this year's display.

EVER READY CO. (GREAT BRITAIN), LTD. Stand No. 57. Over fifty different classes of high-tension and grid-bias batteries will be showing—a variety that per-mits the user's exact requirement of current and voltage to be met, ensuring economical running costs

costs. This season, in addition to the famous Winner and Portable series, there is the "Popular Portable" series, specially designed for the principal types of portable sets. The "Popular Power" series are made up of


COMBINED MAINS UNIT

As well as supplying H.T., this Clarke's Atlas A.C. mains unit also provides current for L.T. charging.

large-capacity cells and are intended to give economi-cal service with four- and five-valve sets which re-quire an emission of 10 to 16 milliamperes. The Ever Ready "Standard" series are for those who want something letter for the opera-tion of two- and three-valve sets requiring six- to ton-milliamperes emission : whilst designed to give exacting service with four- and five-valve sets re-quiring 10- to 16-milliamperes emission are the Ever Ready "Power" series. The High-power "60" battery, as the name implize, has a voltage of 60, and is designed for use with all high-power sets taking up to 30 milliam-peres. It has tappings at every 12 volts. In addition there are the super-capacity batteries, suitable for transmitting or receiving sets requiring an unusually large output, such as public-address equipment, garden parties, etc. Another feature of the display on the stand will be the Ever Ready accumulators, which are fitted

be the Ever Ready accumulators, which are fitted with an indicator that makes it impossible to mis-

FOR "CLASS B"



A neatly shrouded Benjamin transformer for the new form of L.F. amplification.

understand the condition of the charge at any moment.

TEBRANTI, LTD. Stand No. 74. In what branch of radio are you specially in-terested? Audio-frequency transformers, output transformers, electric clocks, condensers, chokes, push-pull transformers, "Class. B." converters, rejectors



neat Igranic component, known Igranipak Tuning Unit. as the

anode-feed components, mains apparatus, includ-ing safety boxes, power units, metres and set testers-these are but some of the regular Ferranti lines which merit close attention at this year's

These which many close we have a number of new exhibition. Over and above these we have a number of new models of receivers, and some singularly interesting new loudspeakers, all to make their debut at Olympia, In the receiver class the new Lancastria Consolette

is eminent for value and performance. It is of the superhet, type, with the great range and selectivity to be expected, housed in a solid walnut eabinet.

TEN WAYS OF SPENDING NOT MORE THAN 10/6

- 6
- 0
- 6 0

6

0 6 6

6

10 0

- - No. 57)

The cost is fifteen guineas, and it features recep-tion of long- and medium-wave stations, one knob tuning, volume control and super-power output of

The cost is inteen guineas, and it reitures recep-tion of long- and medium-wave stations, one knob tuning, volume control and super-power output of 24 wats. Higher up in the price scale is the magnificent "Gloria," which is available in four models. The prices range from 24 guineas upwards. The "Gloria" is highly selective, and Incor-porates the latest developments, including automatic volume control, super-power output of 24 wats, stations by name and wavelength, one-knob tuning, solid walnut cabinet, Ferranti moving-coil lond-speaker, gramophone pick-up socket, and pro-vision for a separate speaker. This set was designed, regardless of cost, to provide the best all-round performance obtainable to-day. There is also a "Gloria Companion" model, which may stand in any part of the room, but is primarily intended to stand beside one's armchair, or other position where it may be desirable to use it as an occasional table.

position where it may be desirable to use it as an occasional table. The varions new "Class B" apparatus and new loudspcakers—both of the permanent magnet and mains-energised types—round off a display that even at Olympia will be really outstanding.

FULLER ACCUMULATOR CO. (1926), LTD.


Stand No. 34. An excellent reputation for reliability and efficient service has always attended Fuller accumulators and dry batteries; and as many improvements in detail design have recently, been affected, this year will see a remarkably engaging display.

Evidences of successful specialisation for radio purposes are to be found in the "Sparta." "Super," "Triple" and "Portable" H.T.B. lines, whilst mainmoth-plate; standard and non-spill classes of L.T. satisfy all filament requirements to the full at competitive prices.

GENERAL ELECTRIC CO., LTD.

GENERAL ELECTRIC CO., LTD. Stand No. 90. A wide range of new G.E.C. lines will greet the histor to Stand No. 90, where an imposing array of eases has been arranged. The principal sets will be an inexpensive 3-valve mattery model, fitted with moving-coil londspeaker to the superhet, in A.C. and D.C. types, also available in the A.C. type with large moving-coil oudspeaker; a 6-valve superhet, with "Class.B" output ; two 8-valve superhets. for A.C. mains, and a b-valve superhet, radiogram. To the constructor with happy memories of former secses there is also the Osram Thirty-Three Kits to the the A.C. and belie cablact, and models is form only; a "Junior" permanent of sectior permanent, anguet loudspeaker in subiner and chassis forms will also be features of this section.

ORMOND TRIPLE GANG




An example of the screened and ganged con-densers available in Ormond make.

Also showing will be a comprehensive range of components and accessories, including batteries and accumulators. One of the high?lights in this will be the new Magnet electric automatic gramophone record changer.

Designed for use on A.C. mains, it will play auto-matically eight teu-inch or eight twelve-inch records if they are provided with the usual eccentric groove or "run-off."

GARRARD ENGINEERING AND MANU-FACTURING CO. LTD. Stand No. 119. Gramophone enflusiants will need no urging to visit this stand, for here are to be found the very (Continued on next page.)

DIRECT CALIBRATION



Calibration in stations as well as wavelength is a feature of this Marconiphone receiver.



heart and soul of electrical reproduction in the form

of motors of all types, with the relevant accessories. The Garrard Induction Electric Gramophone Motor claims as a selling point "As used by the B.B.C.," and the discriminating will used no further recommendation, for what is good enough for trans-mission is certainly not to be excelled for reception conditions.

Of outstanding mechanical interest is the Garrard automatic record-changing unit.



Dual-purpose ends are a feature of this Loewe resistance.

GRAHAM FARISH, LTD.

GRAHAM FARISH, LTD. Stand No. 205. What is Graham Farish doing this year ? So great has been the demand for the products of this old-established and well-known company that on at least four occasions the factory accomno-tation has had to be rearranged to house the new machinery required. Indications for the conclusion that once again on extension was necessary, so during the summer workmen have been busy and the finishing touches are now being put to the new building which will increase the accomudation by 50 per cent. At Olympia, of course, Filt Gard, Ohmites and the all-star items of the Graham Farish range will

FROM


A neat valve holder adaptor supplied with terminals for convenient

connection.



In the second se

READY MATCHED



Triple coils and gang condensers are used on this Colvern tuning unit.

THE GRAMOPHONE CO., LTD.

Stand No. 80. Stand No. 80. Stand No. 80 in the Grand Hall is one of the largest in the whole show. Here will be found the H.M.V. display, which hast year caused quite a sensation because one of its exhibits was a radio-

So successful was it that now the visitor will be able to repeat this experience with no less than five of the H.M.V. models treated in this way.

WELL' KNOWN!



Siemens Full-o'-Power H.T. batteries are well known to all constructors.

Chief interest this year will probably centre round the beautiful superhet, models, which include the "Portable Six" M.C. model, with single-knob tuning, self-contained in a walnut cabinet with

tuning, self-contained in a walnut cabinet with moving-coil loudspeaker. This is priced at 14 guineas. At the other end of the superhet, scale we have the "Superhet. Ten" Autoradiogram De Luxe, which costs 95 guineas! But think what you can get for the money. A ten-valve super radiogramophone, incorporating delayed automatic volume control and automatic record changer, available in walnut cabinet or light walnut and macassar ebony.

From THE MARCHESE MARCONI.

The National Radio Exhibition marks the climax of another year of the research and development in the British wireless industry; and in view of the rapid progress in many phases of development that has been made during the past twelve months I am sure that the coming Exhibition will be of great interest

Those who are attracted by the technical side of their hobby will have the opportunity to examine the newest circuits and accessories, while those who regard broadcasting primarily as a means of entertainment will see how British manufacturers have provided receivers which worthily reproduce the first-class programmes now available. The anulacture of broadcast receivers has deread industry; and I am glad to see that first industry, and I am glad to see that first private British manufacture of the science. Since work in wireless was done, is main-this position in the van of progress in this fascinating branch of the science. (Signed) G. MARCONI.

------*

Other interesting features of the instrument are a standard H.M.V. automatic record changer playing up to eight records with record repeater, high-power energised field moving-coil loudspeaker, tone control and mains aerial device. The standard model of this remarkable production

As leading gramophone specialists, the firm's record player and also the pick-up unit will be viewed with special interest. In fact, Stand No. 80 is one that it will be very difficult to leave.

GROSVENOR ELECTRIC BATTERIES, LTD. Stand No. 128. A strong feature of the Grosvenor battery service is

A strong feature of the Grosvenor battery service is the classification of the batteries for various sets under the name of the latter, so that the owner of a receiver has only to name it to be assured of the correct Grosvenor battery that should be employed. The range is a wide one, and it will be remembered that the firm specialises in a mercury amalgam which prevents corrosion and lengthens the life of the battery zine. Great success has attended the method, and full particulars, together with detailed advice, will gladly be given at Stand No. 126.

HARLIE, LTD. Stand No. 54. A wide range of products from pick-ups to micro-phones will be displayed here, and the constructor and gramophone enthusiasts who make for "Harlies" in memory of past successes will not be disappointed

this year. Of outstanding interest in these days of insistence upon quality is the tone selector and scratch filter.



L.F. intervalve transformer that is b shown by the Ormond Engineering Co. being

whilst pilot lights, automatic stops and similar ingenious lines provide that touch of the just-what-I-need which the visitor to Olympia always I-need whit

F. C. HEAYBERD & CO.

F. C. HEATBERD & CO. Stand No. 16. The Heayberd slogur, "Monarch of the Mains," is a well-merited one, and no firm could offer a wider selection of mains units and kits. There is a Heay-berd unit for every type of set, ranging from the model D.120 for A.C. mains with an output of 18 m/a, to the C.250, which is capable of supplying up to 60 m/a at 250 volts, and the necessary L.T. for an A.C. all-electric design.



" Mercury " fercury " H.T. battery made | Grosvenor Electric Batteries, Ltd. by the

In addition, the firm's activities embrace D.C. mains units, home-chargers, mains transformers, auto-transformers and smoothing chokes. All of these can be relied upon to give unfailing service combined with efficiency, and all carry the Hayberd uppender

The maker's statement that "the present range of complete mains units and assembled kits will remain

IN ALL SIZES



Heayberd mains transformers are available in a multitude of types.

tunaltered—we find it difficult to improve on them " is fully justified and one which we ourselves agree

with. The additions to the existing ranges include two new portable amplifier kits of the 5-watt and 10-watt types. These should prove very popular, and are ideally suitable for radio-granophone work and for use as speech amplifiers in small halls. A comfort-able carrying handle is provided, and a special pilot (Continued on page 702.)



Pix valves, obtainable in many types at reasonable prices, are made by the British Pix Co.

698

Amazing Increase of Range and Selectivity made possible by the

ABSOLUTELY SUPERSEDING ALL DUAL RANGE COILS

MICRION POINTS OF SUPERIORITY:

1 "MICRION" is the only dust iron cored coil with a micrometer adjustment on both medium and long waves.

2 It can be used in any existing set without alteration of dial calibration.

3 It is the only coil of its type that gives such terrific improvement of range and selectivity without demanding difficult structural alterations to the set.

4 The Metal Screening of the marvellous (Bakelised iron dust) core ensures absolute immunity from interference by and with other components.

5 It is the most suitable coil for use with all the latest systems of amplification, including the famous R. I. Parafeed method. List No. BY36 Actual size of Coil 23×23 ×3 ins. high. The "MICRION" is the most significant coil development since the famous R. I. Dual Range Coil.

699

So amazingly does this coilemploying the NEW POWDERED IRON CORE — improve range and selectivity that it is destined to supersede every existing dual range coil, in old as well as in new receivers, and it enables replacement of the existing tuning coils without interfering with calibration.

"MICRION" is the coil that will ultimately be used by every constructor in every set of to-day and the future.

Ask your dealer or us for the "Micrion" Coil leaflet.

41

STAND

The Advertisement of Radio Instruments Ltd., Croydon, Surrey. Telephone : Thornton Heath 3211.

· ALL-WORLD

VELENGTHS

INSTEAD OF 2

were always easy to get

At last the day of All-World Radio has arrived, and all the thrill of At last the day of All-world know and has arrived, and an the child of conquest has returned to radio reception with the introduction of a new Home Constructor's Kit Set by Lissen, which incorporates for the first time four wavelength ranges instead of two—which tunes from 12 to 2,000 metres—which brings America and Australia direct within the range of British listeners who hitherto have only known the home stations and the chief Continental programmes.

WORLD RANGE

NAME ADDRESS

FOP. 134



1 1

ISLEWORTH. MIDDLESEX Please send me FREE GHART of the All-Wave All-World "Skyscraper."

Te LISSEN,

LTD., PUBLICITY DEPT. POST

tor

COUPON

FREE CHA

ULTRA-SHORT-SHORT MEDIUM and LONG

but you've never heard AMERICA & A

And you can build the Lissen All-Wave All-World "Skyscraper" 4 for yourself. Lissen have made it a Home Constructor's Kit Set because they feel there are thousands who, when told how, can use their own hands. Building it yourself saves you pounds in first cost, it makes you an enthusiast to feel and to hear what a wonderful thing you have created !

And when you see the Great Free Chart of the All-Wave All-World "Skyscraper" which tells you how to build it and how to work it

KIT COMPLETE

WITH WALNUT

CONSOLETTE

CABINET AND

MOVING COIL

SPEAKER

£8.2.6

and why it gives such marvellous results, you will agree at once that it would be wise of you to build for yourself rather than buy a factory assembled receiver when Lissen have so simplified home construction. YOU CAN'T GO WRONG ! There are pictures of every part, with every

wire numbered, every hole lettered, every terminal identified. Even the exact length of every connection is given to you !

But get the Chart and see for yourselfthen build the Lissen All-Wave All-World "Skyscraper" 4 and become a pioneer of the World Range Radio of 1934—hear the ultra-short and short wavelength stations for the first time.

Lissen have published a splendid Chart of the All-Wave All-World "Skyscraper." It tells you exactly what to do with every single nut and screw, so that success is certain. Post coupon on left for your FREE copy.

NOW BUILD THE SET THAT SPANS THE WORLD! ; 702



lamp is fitted which remains illuminated as long as the amplifier is connected to the mains. Another new line is a portable charger capable of charging from one to thirty 2-volt cells at the very satisfactory charging rate of 1-65 amps.

HELLESENS, LTD. Stand No. 106. This old-established firm of battery manufacturers

This old-established intit of Dattery manufacturers are showing a complete range of batteries for radio and flashlamp purposes, as well as the various models of the "Sunlite" handlamp. Foremost among the exhibits is the new "Hi-Life" range, originally in the higher-priced class and now presented in coloured cartons and selling at popular price





The Mullard "Class B " valve possesses the merit of being modest in its driver requirements. An ordinary L.F. valve can precede the P.M.2B.

THE HIGH VACUUM VALVE CO., LTD. Stand No. 108. A visit to this stand will act as a tonic to the constructor with aubitious plans for the autumn and winter months, for here he will find an imposing array of valves seelling at the amazing low prices usually associated with valves of foreign origin. But "Hivac" valves are entirely British made, hence the patriotic listener need have no qualmis that he is supporting other than home industries

STORED ENERGY



The 45-ampere-bour capacity of this efficient Fuller accumulator will ensure long trouble-free periods between charges.

when he chooses the types he requires for his new set. There is a "Hivae" valve for every position, whether SG, detector or L.F. stage, and the fol-lowing examples taken from the comprehensive range merit special reference: The B.230 is a "Class B" volve having an output

A

CURE FOR CRACKLES Sufferers from

stat aerial unit, which is dc-signed to e liminate

interference.



of approximately 1.8 watts at 120 volts, the total quiescent current being about 3.5 m/a. Then comes the X.220, a multi-grid pentode out-put valve with a mutual conductance of 2.2 m.a./volt, and a power output of .75 watt at 150 volts H.T. Thirdly, the Y.220, a pentode consuming .2 amp.,

+ -----

TEN WAYS OF SPENDING NOT MORE THAN 15/-

- A MULLARD P.M.202 superpower valve. (Stand No. 71)
 A BRITISH RADIOGRAM '0005 2-gang shielded variable condenser, with trimmers.
 An R.I. 40-henry smoothing choke. (Stand No. 41)
 An R. & A type "50" differential armature speaker. (Stand No. 44)
 A BRITISH RADIOPRONE type 377A 2-gang condenser. (Stand No. 118)
 A CLUVERN "F.5" Ferrogart onit 12 0
- 15 0
- 14 6
- 15 15 0
- No. 118) 6. A COLVERN "F.5" Ferrocart coil for "det.-L.F." sets. (Stand No. 12 6
- for "det.-L.F." Sets. (Beaha Hor. 56)
 7. A LISSEN "Hypernik" L.F. transformer. (Stand No. 72)
 8. A MARCONI U.12 rectifying valve. (Stand No. 77)
 9. A G.E.C. 2-volt, 40 ampere-hour (actual) accumulator (Catalogue No. 0627). (Stand No. 90)
 10. A COSSOR 240B. valve for "Class B" amplification. (Stand No. 89) 12' 6
- 15
- 13 0
- 14 0

APEGROCOLOUR SUBBRACE ÷ ------




The Westector "cold valve" detector will, of course, be an important member of the all-metal rectifier exhibit at the Westinghouse stand.

IGRANIC ELECTRIC CO., LTD. Stand No. 86. It has always been the Igranic Co.'s proud boast that they offer to the public only the very highest quality components that scientific research and design, the finest materials and first-class worknianship can devise.

Inst-class workmanship can devise. Although Igranic components may not be cheap in the generally ac-cepted sense of the word, they are nevertheless real value for money, and can be purchased with the sure knowledge that hey set a standard of efficiency which is second to none.

So comprehensive is the selection of comprehensive is the selection of components offered that we can only hope to touch very briefly upon a few of the more outstanding lines. For instance, there are the new "Igranicor" coils, which employ cores built up of thin laminations

Popular Wireless, August 19th, 1933.



The Baker's Sethurst "Class B" converter is a particularly neat and efficient means of con-verting ordinary battery sets to employ "Class B" amplification.

of a ferrous material consisting of finely divided iron mixed with other substances which insulate the particles from one another

iron mixed with other substances which insulate the particles from one another These coils are accurately matched, so that they may be mounted on a common base and ganged: Available in various types for the broadcast- and short-wave bands, as well as for super-heterodynes, these new inductances will doubless achieve a well-deserved popularity during the coming season. In addition, there are the excellent Igranic moving-coil speakers which are obtainable in "Class B" and Q.P.P. models, a "Class B" driver transformer, having a primary induct-ance of 31 henries, the well-known C.H.4 choke with its bimetal core and high-inductance value of 40 henries, an extensive range of switches, differential condensers and a host of other components so dear to the heart of the home constructor. Every Igranie-delible stamp of quality. delible stamp of quality.

NEWCOMERS

The Hivac range of valves includes types for all pur-poses. The robustness of the construction will be evident from this illus-tration.

Itation. JACKSON BROTHERS (LONDON), LTD. Stand No. 116. The name "Precision In-troments," when applied to J.B. products, is no vide one. Since the early days of brondeasting the firm has concent rated upon one product only and an examination of any the condenser at once re-veals the extreme accuracy of workmanship and elec-trial efficiency upon which this concern's envisible requirement. The recent developments in iron-cor d tuning coils makes accurate matching in gang condensers and the general design is remaining unchanged except or stand No. 116 constructors will find types of condensers for every possible requirement. The recent developments in iron-cor d tuning coils makes accurate matching in gang condensers and the J.B. ganged assemblies, renders them specially suited for use in these new circuits. The existing range of screened and semi-screened fang condensers has proved so satisfactory that their general design is remaining unchanged except or stight modifications. There is a new straight-ine dial in which a hair-line cursor is arranged to myore parallel across a straight fixed scale. The whole scale is always on view, and since the ensor-mores close to the scale there is a minimum or parallax error. Marker and the since the superlised to myore parallel across a straight fixed scale. The whole scale is always on view, and since the ensor-matching the since the superlised to myore parallel across a straight fixed scale. The scale is always on view, and since the ensor-matching the since the superlised to myore parallel across the superlised to myore parallel across the since the superlised to myore parallel across the scale there is a minimum of parallax error.

moves close to the scale there is a minimum of parallax error. Another interesting line is the superhet gang condenser, one section of which is provided with specially shaped vanes which tune the oscillator to a frequency 110 k², different from that of the fundamental frequency.

(Continued on page 705.)



A highly efficient ganged coil assembly which will be shown among other examples of a coil specialist's wares by Messrs. Colvern

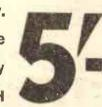


SRAHAM FARISH

ZELOS VARIABLE CONDENSER

A superb component, possessing extreme rigidity of construction, mechanical perfection of moving

parts and high electrical efficiency. Negligible H.F. loss, large accessible terminals, shaft provides easy ganging. Capacity 0005. EACH



0



Write for the new 1933/4 CATALOGUE to be published shortly. Advertisement of GRAHAM FARISH LTD., Masons

Export Office : 11/12 Fenchurch St., E.C.3.



Graham Farish.



LITLOS VARIABLE CONDENSER Compact and efficient. Accurately gauged bakelite dielectrics and solid brass pigtail connections to moving vanes. All capacities up to '0005 mfd. in tuning straight-line capacity and differential types.



In a complete range of capacities, upright or flat mounting. Every condenser is tested on 750 volts D.C. Capacities accurate within fine limits. '00005 mfd. to '004 mfd. '005 mfd. to '01 mfd. - 1/6

Ensure a safe and efficient Aerial and Earth. The new AEROFICIENT KIT provides all you need. 6/6 Complete.

Kent.

HIII, BROMLEY,

7,000,000 people waited for it! CQA made it possible!

The BATTERY Radiogram with the same

superb performance as an all-electric instrument . . .

Everybody covets a radio-gramophone — most of all, perhaps, the 7,000,000 without electric supply. A Columbia instrument is within their reach at last —an instrument with the power, tonal purity and economy of its all-mains equivalent. Constant Quality Amplification means purity at all volume. Selfregulated Battery Life means H.T. Consumption in proportion to the strength required for cach note and no more!

Send the coupon below for full details of this new discovery and learn how easily you can own a CQA Battery Radio-graph.

See these CQA models; and

STAND 66

RADIOLYMPIA

the full Columbia range of Radio and Radio-graphophones on

Quiescent push-pull pentode amplification. Automatic lighting of appropriate scale from switch M.W.- L.W. (and Gram.). Permanent magnet moving coil speaker.

Three-stage band-pass receiver.

Model

1003

Marconi Valves.



Radio only: COA BATTERY FOUR Model 1001 . 11 gns.

The COA

BATTERY RADIO-GRAPH



Please send me fullest particulars of the new CQA Battery Radiograph or	
* CQA Battery Four. * Cross out if not required.	1
NameAddressMagic 1	E STICH
Pop. W. 19/8/33. TRADE Cut this out and post in an unsealed envelope bearing td. stamp to Columbia, 98/108 Clerkenwell Road, London, E.C. 1.	

------OUTSTANDING EXHIBITS AT OLYMPIA

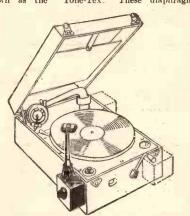
(Continued from page 702.)

LAMPLUGH RADIO, LTD. Stand No. 219. The whole rauge of the well-known "Silver Ghost" products, with the exception of the popular. Farrand inductor speaker, is entirely new. Besides a wide range of permanent-magnet moving-coil 'speakers there are two other lines of unusual




No battery set owner need be without mains volume with such easy methods of converting existing receivers as are offered by the Multitone "Class B" converter.

Interest, the first being the "Antistat" aerial unit and the second the "Tinupani" tone baffle. The moving-coil loudspeakers are fitted with a completely new diaphragm which will in future be known as the "Tone-Tex." These diaphragms



Any portable gramophone can be adapted for use in conjunction with an amplifier by means of this ingenious Belling-Lee unit.

permit a control of tone, and special types can be supplied to augment the high- or low-frequency response, or alternatively to give an even balance over the musical range. All "Silver Ghost" moving coils are available for "Class B" working, the standard three-ratio



A particularly open scale is provided by this J.B. dial.

or "Class B" Input transformer being fitted accord-

or "Class B." Input transformer being fitted accord-ing to choice. The "Antistat" aerial unit is something entirely may in aerials, and is designed to cut out electrical interference, besides increasing the selectivity of the set. Readers who suffer from electrical interference should make a special point of seeing this. The "Timpani" tone baffle consists of a metal membrane imposed between two wood baffles, and is claimed to improve the reproduction from any type of loudspeaker by adding brilliance and pro-longing the rich overtones. Further new lines are an extension kit which gives a professional appearance to loudspeaker extensions, and a neat lightning arrestor.

<text><text><text><text><text><text><text><text>

valve holder.

From P. P. ECKERSLEY, M.I.E.E. I wish to send a message of goodwill to the

I wish to send a message of goodwill to the radio trade of Great Britain. No one, perhaps, can appreciate to what extent the valve, component and set manufacturers have given service to the public. It should be an encouragement to everyone, in spite of all the difficulties, to compare the price, performance and appearance of to-day's product with its forerunner of 10 years ago. I would like to pay particular tribute to those manufacturers who not only made successful products on the initiation of the industry, but who are still carrying on. (Signed) P. P. ECKERSLEY.

LISSEN, LTD. Stand No. 72. It is a proud boast of the exhibitors at this stand that "There is a Lissen part for every radio use." One glance at the array of components on view proves that this is no idle boast. Mains units, screened and unscreened coils, variable and fixed condensers, chokes, transformers, switches, valve holders, loudspeakers—these and many other home-constructor parts are excidence of the wide field covered by this famous firm and of the truth of their slogan.

A GOOD **CHOKE**

The well-known excellence of Wright and Weaire's ironcored apparatus is exemplified by this particularly neat centre-tapped choke on Stand No. 1.



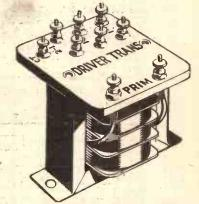
Among the very latest lines are a "Class B" "Hypernik" transformer with a primary induct-ance of 25-15 henries and a secondary D.C. resistance of 500 ohns. This component ratalls at 12s. 6d. The Lissen range of extended grid valves should not be overlooked. In this section the constructor will find 2: 4- and 6-volt types, as well as numerous A.C. indirectly-heated valves, both metallised and otherwise. otherwise.

On the klt side there is the new Lissen S.G. detector and quiescent push-pull receiver, which gives an output of 1,300 milliwatts in return for a very moderate expenditure of H.T.



795

In addition the well-known "Skyscraper" Three, which has achieved such phenomenal success, is now to be had in A.C. form, the complete all-electric model-being priced at £7 198. 6d. with valves and mains unit. Last, but by no means least, there is the comprehensive range of Lissen New Process batteries, the axeellence of whose performance has earned for them such well-deserved popularity. You must not miss the Lissen stand !



The Sound Sales driver transformer fulfils all the stringent requirements imposed on a transformer by "Class B" amplification.

LOEWE RADIO CO., LTD. Stand No. 245. If you have been looking for a resistance of some particular value without success, than it is evident that you haven't tried Loewe's. In order to (Continued on page 742.)

A SUPERIOR SUPER



A highly-selective super-heterodyne receiver, incorporating all the latest developments, is housed in this attractive consolette cabinet. It is one of the "Gloria" series by Ferranti.

TIE

T17

T 18

OW THE STANDS ARE A An Abridged List Showing the Positions of the More Important Firms 245 Name of Firm. Stand No. Ferranti, Ltd. 74 34 Loewe Radio Co., Ltd. • • Fuller Accumulator Co. (1926), Ltd. ••• Amalgamated Press, Ltd. Amplion (1932) Limited. Automatic Coil Winder & Electrical Equipment 11 77 71 55 Marconiphone Co., Ltd. ... Mullard Radio Valve Co., L Multitone Eléctric Co., Ltd. 104 Ltd. **1**. . Co.; Ltd. '46 40.50 . . Baker's Selhurst Radio Belling & Lee, Ltd. Benjamin Electric, Ltd. Block Batteries, Ltd. Block Batteries, Ltd. British Blue Spot Co., Ltd. British Blue Spot Co., Ltd. British Bloe Spot Co., Ltd. British Boante Co., Ltd. British Beneral Mir, Co., Ltd. British Reneral Mir, Co., Ltd. British Rola Co., Ltd. British Rola Co., Ltd. British Rola Co., Ltd. British Rola Co., Ltd. British Thomson-Houston Co., Ltd. Bulgin & Co., Ltd., A. Fr New London Electron Works, Ltd. 107 35 45 42 123 99 Harlie, Ltd. 54 22 1.4 Heayberd & Co., F. C. Helesens, Ltd. High Vacuum Valve Co., Ltd. Hustler, Simpson & Webb, Ltd. 202 102 ... 16 ... 92 . . 124 ~ 1 108 97 . . Philips Lamps, Ltd. Pye Radio, Ltd. 62 81 73 .207 86 38 204 Igrapic Electric Co., Ltd. ... 79 41 44 Radio Gramophone Development Co., Ltd. Radio Instruments, Ltd. Jackson Brothers (London), Ltd. 116 118 • •• 52 209 Reproducers & Amplifiers, Ltd. Lamplugh Radio, Ltd. 219 Siemens Electric Lamps & Supplies, Ltd. Six-Sirty Radio Co. Slektun Products . Sound Sales, Ltd. Sovereign Products, Ltd. Lectro-Linx. Ltd. Lissen, Ltd. 31 122 37 95 47 Carrington Manufacturing Co., Ltd. Celestion, Ltd. Chloride Electrical Storage Co., Ltd. Clarke & Co. (M.c.), Ltd., H. Chimax Radio Electric, Ltd. Cole, Ltd., E. K. Columbia Graphophone Co., Ltd. Colvern, Ltd. 83 125 241 213 101 POPULAR 91 84 Standard Telephones & Cables, Ltd. 99 Telegraph Condenser Co., Ltd. .. Telsen Electric Co., Ltd. .. 98 88 70 TREESS 66 56 Vandervell Ltd., C. A. Varley (Oliver Pell Control), Ltd. Vince's Dry Battery, Ltd. 228 89 welcomes you to 85 105 Dubilier Condenser Co. (1925),- Ltd. 68 Westinghouse Brake & Saxby Signal Co., Ltd. Whiteley Electrical Radio Co., Ltd. Wilkins & Wright, Ltd. Wingrove & Rogers, Ltd. Wright & Weaire, Ltd. **T12** 32 128, 129 J. J. Eastick & Sons. Edison Swan Electric Co., Ltd. Electro Dynamic Construction Co., Ltd. Epoch Radio Mfg. Co., Ltd. Ever Ready Co. (C.B.), Ltd. 82 240 2 00 93 57 EXIT 203 204 205 11 206 207 208 209 210 T5 TA 212 213 72 73 T6 75 5× Ty 2/1 243.2 TI 226 224 222 22 219 217 215 21 201 T30 T29 731 728 T27 VISIT US HERE EXIT Tio 6 5 13 12 4 10 TO GALLERY 20 21 16 17 18 19 23 24 25 26 27 28 15 22 29 30 3 45 44 43 42 41 40 39 83 32 31 1/36 35 39 37 TIL TO CALLERY TO GROUND 2 67 46 57 60 61 62 63 64 65 66 68 56 47 58 1 39 75 74 72 71 70 69 73 48 55 EXIT ADDISON RD. TO GALLERS ENTRANCE 49 54 76 77 79 80 81 82 78 50 83 53 51 12 85 94 93 92 9/ 90 89 88 52 87 86 84 TO GALLERY 101 102 103 100 95 96 97 98 99 104 13 112 111 110 109 108 106 105 90 toor 113 112 107 115 114 119 118 117 116 TO GALLERY 121 123 124 122 120 125 126 127 128 -Û . EXIT T13 TO RADIO THEATRE GRAND HALL-GROUND FLOOR EXIT 8 IN NATIONAL HALL 4721 8888888888888888 19913 87869 88 o redok T24 725 726 230 232 234 235 242 2 240 241 154 A - 17 / 253 252 25/ 250 249 248 247 246 245 244 243 723 T22 T21 T 19 T20 301 EXIT

GRAND HALL- GALLERY

Wherever wireless terms are understood "Ohmite" means "The Best

Resistance"

OHMITE RESISTANCES

The most popular and efficient type of fixed resistance for all general purposes. "Better

than wire wound." All values, 50 ohms to 5 megohms.

HEAVY DUTY TYPE 2/3





"Better than wire wound."

Safe maximum current carrying capacity of "Ohmites."

and a				
100° F T	emperature	Rise		
Ohms. Milliam	ps. Ohms. M	Ailliamps		
1,000 40	20,000	8		
2,000 35	. 30,000	6.75		
3,000 29	40:000	6		
4,000 24	50.000	5.5		
5,000 20 2	60.000	5		
-10,000 12	80.000	4 24		
Other values	100.000	2.0		
pro rata	100,000	3.2		

			current
carryi	ng ca	apaci	ty oi
" Ohn	nites "	Heavy	/ Duty
	Ty	/pe.	
100°	F Tem	perature	Rise
Ohms. N	Ailliamps.	Ohms.	Milliamps.
1,000		20,000	
2.000	70	30,000	13.5
3 000	58	40,000	12
4.000	48	50.000	11
5.000	40.5	60,000	10
10.000	24	80,000	8.48
Other v	alues	1.1	

Ensure a sale and efficient Aerial and Earth. The new AERO-FICIENT KIT provides all you need. Complete 6;6

pro rata

100,000 7

Send for copy of new Catalogue ready shorily.



The Centre of Interest at the Radio Exhibition

On "His Master's Voice" Stand there is an exhibition in itselfthe complete range of the "His Master's Voice" radio receivers and radio-gramophones to meet 1934 broadcasting conditions.

THE RANGE OF "HIS MASTER'S VOICE" 1934 RADIO AND RADIOGRAMS TO BE SEEN AT OLYMPIA

	Model 532	Superhet Ten Autoradiogram De Luxe	95	guineas
,	Model 532	(standard) Superhet Ten Autoradiogram	: 80	guineas
	Model 524	Superhet Autoradiogram Seven -	48	guineas
	Model 523	Superhet Radiogram Seven	39	guineas
	Model 512	Superhet Radiogram Five	29	guineas
		Superhet Lowboy Seven	25	guineas
	Model 467	Superhet Concert Seven (Table) -	.22	guineas
	Model 501	Transportable Radiogram	19	guineas
	Model, 438	Superhet Selective Five	15	guineas
		Superhet Portable Six M.C	14	guineas
	Model 436	De Luxe Radio Four	12	guineas
	Model 116	Record Player	7	guineas

The Gramophone Co., Ltd., 98-108 Clerkenwell Road, London, E.C. 1

S MASTER'S VOICE"

PETO-SCOTT RADIO CABINETS Distinctive . . . Modern . . . Value for Money

PETO-SCOTT were pioneers of Radio Cabinets as far back as 1919. By persistent attention to design for 14 years, the 1933-1934 Peto-Scott series of Radio Cabinets sets an extremely high standard. Their continued exclusive specification by all

the leading designers of "Popular Wireless," "Amateur Wireless," and "Practical Wireless" provides more than ample proof of their quality, sound construction and attractive appearance.



1934 FITZA WALNUT CONSOLETTE



A very popular Cabinet for the self-contained Set. Extremely neat in design with a beautiful neat in design with a beautriui appearance, readily harmon-ising with most furnishing schemes. In two-tone figured veneered walnut with con-trasting fret surround. Front drilled to your specification. Size 193' high, 15' widex 123'' deep. Shelf and baffle-board 3/6 extra. Carriage 2/-.

CASH or C.O.D.



JNIVERSA TABLE CABINET



A wonderful Cabinet essential to the Home Constructor by virtue of its adaptability. Soundly constructed in at-tractive, vignetted front as illustrated. In figured oak, hand french polished. To take panel 12" x 7" and baseboard 12" x 10" 14/-.

Carriage Paid. Panel 14" x 7"; Baseboard 14" x 10". Panel 16" x 7"; Baseboard 16" x 10". Panel 18" x 7"; Baseboard 16" x 10". Panel 21" x 7"; Baseboard 21" x 10". PETO-SCOTT RADIO CABINETS COME TO YOU DIRECT FROM OUR FACTORY

15/-. 18/6. 21

NAME

ADDRESS

With standard Fret as illustrated, an ultra-modern design with graceful lines combining beauty of appearance with utility and efficiency. The ideal Cabinet for the Home Constructor, in keeping with present-day set design. In chosen veneered walnut with con-trasting silk-covered fret. Front drilled to your specification. Size inside: 20° long, 10°, high, 12° deep. Takes panel 12° x 10°; baseboard 12° x 12°.

CABINET

WALNUT

Cash or C.O.D. Carriage Paid (less stool) STOOL IN VENEERED WALNUT

(28" high) Cash or C.O.D. 25/-. Carriage 2/6 extra,

CLASSIC CABINET and STOOL. Cash or C.O.D. Carriage Paid \$2-12-6 or 7/6 Deposit and 10 month-ly payments of 5, -.

SEE PETO-SCOTT CABINETS STAND No. 11



INLAID PTAGRAM WALNUTA D


A REAL Masterpiece. Exquisitely designed in Inlaid Walnut with attractive two-tone effects and contrasting fret and side panels. The embodiment of dignity and a beauti-ful example of the cabinet art. Built by leading craftsmen of the piano in-dustry mortised and tenned hand dustry, mortised and tenoned; hand french polished. With motor-board screened by the NEW METAPLEX PROCESS. Front



ready-drilled to take set, or vignetted to take panels up to 18" ≥8". MODEL A. Cash or C.O.D. 63/=. Car-rlage 2/6 extra, or 8/3 deposit and 11

8/3 deposit and 11 honthly payments of 5/9, Carriage Paid. MODEL B, with Garrard Double Spring Motor, 12" Turntable. Auto-matic Stop. B.T.-H. Tone-Arm with Pick-up and Volume Control com-plete. Automatic Needle Cup, 6 Gns. Cash or C.O.D., or 12 monthly pay-ments of 12/-, Carriage Paid. MODEL C, with Collare Induction

ments of 12/-, Carriage Paid. MODEL C, with Collaro Induction Electric Motor with Tone-Arm, Pick-up and Volume Control in one Unit. 12" Turntable. Automatic Stop. Automatic Needle Cup. 7 Gns. Cash or C.O.D., or 12 monthly pay-ments of 13/9. Carriage Paid. 383" high, 214" wide. 154" deco Panel 18" × 8"; Baseboard Decth. 14". Speaker Compartment, 17"× 194"; Fitted with back Baffeboard, 3/6 extra, if required. WALNUT CONSOLE (cimilar to All



P.W. 19/8/33

WALNUT CONSOLE (similar to ADAPTAGRAM, but with fixed lid), Cash or C.O.D. 62/-, Carriage 2/6 extra.

PETO-SCOTT CO. LTD., 77, City Rd., London, E.C.1. Tel. Clerkenwell 9406/7. West End Showrooms: 62, High Holborn, London, WC2., Tel. Holborn 3248. Dear Sirs, —Please send me CASH/C.O.D./H.P. ADAPTAGRAM MODEL. CLASSIC CABINET (with without stool). UNIVERSAL CABINET (Series 2019). UNIVERSAL CABINET

Send me your New Cabinet Catalogue

IT is always interesting and often not uninstructive to look back on the past,

to view one's achievements—yes, and failures too—and to take stock of what has been happening with a view to getting some sort of perspective on the probabilities of the future.

In radio such a retrospect is unusually fascinating, for the rapid growth of homeconstructor radio and broadcasting has coloured the pages of wireless history in brilliant hues. POIULAR WIRELESS, the first home-constructor journal, has played no small part in the painting of those pages, and the familiar blue and gold can be seen all along the line.

Looking Back.

As we look back we can see the high lights of radio successes in set designs standing out in bold relief against the naturally dim figures of the past. It is surprising how rapidly the past becomes dimmed and only the very high lights remain.

So, as we gaze back over the years, eleven of them, we see among the haze the famous "Combination" set. the "Unidyne" (the first set to use tetrodes), the "Filadyne," and then on to the "Magie" series, the "Titans," "Comet," "Cosmic," and up to modern days with the "Airsprite" of last year.

As we come closer still we see clearly how rapidly radio has leapt ahead during the last few years with ever-increasing speed, until during the last few months we have been almost overwhelmed by new developments, in the presentation of which POPULAR WIRELESS has played no small part.

Outstanding Exhibits.

It is not surprising, then, that our stand at the Radio Exhibition this year contains an array of the very latest members of a veritable Cavalcade of radio progress. There can be seen the nation-wide famous "Catkin" Three, the receiver that set the whole country talking and introduced to trade and public alike the new all-metal "Catkin" valves that made their first appearance a short time ago.

Nearby is the cathode-ray television viewer that was developed in our laboratories, and which was the first receiver of its type. It will not be in operation, of course, for such a thing would not be permitted in the Show; but visitors are invited to come along and examine it One of the most fascinating displays at this year's Radio Exhibition is that on the "P.W." stand (No. 11), where many of the very latest technical developments are to be seen, forming a procession of progress unapproache1 by any other radio journal. Here, is a brief account of the main exhibits that will attract considerable attention during the nine days of the show.


OUR CAVALCADE of RAD

closely, while questions about it and the other exhibits will be gladly answered by the technical staff in attendance.

The first permeability-tuned receiver is there, too, which recently introduced to the world a new system of tuning of which we shall hear very much more in the

FULLY TESTED AND TRIED

IREIFS



Mr. G. V. Dowding and prominent members of the radio trade watching our Chief of Research putting a "P.W." set through its paces.

near future—another concrete example that POPULAR WIRELESS is not only up to date, but ahead in radio development and with the news of fresh advances in the science.

Many of the sets that have been the means of announcing new ideas to the public cannot be shown, much as we should wish, owing to the exigencies of space. But a number of the chief "firsts" for which "P.W." is so rightly noted will be on view, while a selected list of our successes during the last few months is to be seen.

" No-Gap " Tuning.

Visitors to the Exhibition will be interested to see on our stand the first "No-Gap" tuning coils in use in sets specially designed for them. Regular readers of POPULAR WIRELESS will remember that these coils are the direct outcome of the plea put forward some time ago, by our Chief of Research, for inductances covering all the broadcast wavelengths used in Europe. The commercial outcome of that plea is to be seen in the iron-cored coils used in the "No-Gap" Three, the description of which was published a month or so ago.

Valve developments have been rapid and spectacular this year, and many of the new valves made their debut in "P.W."

receivers. A mong these were the doublediode triode, the double-diode pentode and the multimuscreened pentodes. These, therefore, take their places in our Cavalcade, and are landmarks in radio history.

"Class B."

We have forgotten "Class B"? No. that deserves a paragraph by itself, for it has truly revolutionised the radio industry. Again it was POPULAR WIRELESS that brought it out and g a ve it its start among British constructors, with the "Class B" Fourwhich is to be seen among the honoured so we could go on

through a whole list of recent sets of outstanding merit, but. large as it is, the stand is not big enough to hold them all, and we must perforce limit our display to typical examples which have reached radio prominence and which have received general acclamation. Come along to Stand 11 and examine all these things; we shall be pleased to explain everything and look forward to this oppertunity to meet you.

TELSEN covers Every Radio Requirement

ducea

1000

The sensational Telsen range now comprises over 500 component parts and constructor's outfits. For full details, catalogue numbers and prices, see the wonderful new Telsen Radiomag, issue No. 5, which also contains 3 full size 1/-Blueprints and a wealth of invaluable radio information. Get your copy now -price 3d., from your nearest dealer.

TEAR OUT AND KEEP THE NEXT FIVE

FELSE ONENTS COMP TELSEN IRON-CORED





ANNOUNCEMENT

SCREENED COILS

The smallest and most effi-cient tuning coils ever design-ed. Can be used either as aerial tuning coils or H.F. transformers. Price

Single Coil 8/6 Twin Matched Coils 17/-Triple Matched Coils 25/6

TELSEN HIGH VOLTAGE ELECTROLYTIC CONDENSERS

Excellent for use wherever high voltage high capacity condensers are required. Sup-plied with special bracket and terminal for mounting on any type of baseboard or chassis. 275 working 500 working peak voltage Price 3/6 3/9 4/peak voltage Price 4/6 5/-5/6 Cap. 4 mfd. 6 ...

H.T. UNIT AND L.T. CHARGER FOR A.C. MAINS

For input voltages between 200 and 250 at 40 to 100 cycles. Charges 2-, 4- or 6-volt ac-cumulators at 0.5 ampere,

Price £4 17 6

H.T. AND L.T. UNIT FOR A.C. MAINS

Similar to H.T. Unit and L.T. Charger, but with the L.T. charger replaced by a centre tapped transformer winding capable of supplying 2:5 amps at 4 volts.

Price £3. 7 6

H.T. UNIT FOR D.C. MAINS For D.C. inputs of from 200 to 250 volts. Price 35/-

THE

TELSEN

OF

"HE most all-embracing range in radio history—that is the only way to describe the wonderful range of radio products which Telsen offers you now ! Not only have designs been improved-not only has efficiency been increased-but, in addition, a large number of sensational NEW components has been introduced ! The name TELSEN now covers every radio requirementfrom the smallest vet most efficient Iron-Cored Coils to the most brilliant All-mains, Battery and Kit-Sets ever designed. See them on Stand No. 88 at Olympia-to-day!


Sensational New

26.2.35	
TELSEN LOW VOLTAGE	
ELECTROLYTIC CONDENSE	RS
Ideal where a very high capacity	with
a fairly low voltage is required. compact, with wired ends for	
suspension in the wiring.	
25 mfd. at 25 volts Price	
50 , 25 , "	3/-
25 50	3/-

FELSEN

DEKING VOLTA

25 MED 25 VD



OS MED. 1500Y TEST



TELSEN "CLASS B" OUTPUT CHOKE

For matching to any M.C. speaker having either a high resistance speech coil on a low resistance coil and input transformer. D.C. resistance 220 ohms per haif winding. Total inductance 18 henries. Price 8/6

TELSEN "CLASS B" **OUTPUT TRANSFORMER** For matching to M.C. speakers having low resistance speech coils. Primary resistance 200 ohms per half winding. Price 8/6

CO.,

LTD.

ELECTRIC



TELSEN RESISTORS WITH WIRED ENDS

Negligible self-capacity and inductance Noiseless in use. Value remains un-changed under all circumstances. changed under at the wat: 250, Power rating of 1 and 1 wat: 250, 500, 1,000, 1,250, 5,000, 10,000, 20,000 25,000, 50,000, 100,000, 250,000, 500,000 25,000, 500,000, 100,000, 250,000, 500,000 Power rating of 2 watts : 250 to 100,000 ohms resistance Price 2/ohms resistance Three and 6-watt types can be supplied on demand.

BIRMINGHAM

ASTON.

for 1934

TELSEN "CLASS B" DRIVER TRANSFORMER Made in two ratios covering the itequirements of all the "Class B" valves available at present. Supplied with comprehensive instructions.

R	atio	
	Primary to	
Overall	· half-	
÷ •	secondary	Price
4-1	2-1	8/6
1-5-1	- 3-1	8/6

TELSEN SCREENED H.F. CHOKES The metal Screen, which is connected to an earthing terminal, eliminates inter-

terminal, terminal, action. 'All-Wave Binocular (10-2,000 metres) Price 4/6 'Standard (100-2,000 m.) Price 2/6 'Short Wave (10-100 m.) Price 3/-

TELSEN BAKELTTE DIELECTRIC REACTION CONDENSERS Entirely re-designed. Now incorporate several valuable improvements with no in-crease in price, the whole unit being also now enclosed in a strong dust-proof bakelite case Price 0003 mfd. to 0001 mfd. 1/9 00075 mfd. to 0005 mfd. 2/-

TELSEN DIFFERENTIAL CONDENSERS Similar in design and con-struction to the reaction condensers.

Price 2/-.0003 to .0001 mfd. ..


TELSEN AERIAL SERIES CONDENSER WITH SWITCH

Built on similar lines to the new reaction condensers, pro-viding an ideal selectivity and volume control. Max. capacity 0003 mfd. Price 2/-


TELSEN 7-PIN VALVE HOLDERS Accommodate the latest types ofivalve, such as "Class B" valve. Contact sockets exten-ded in one piece to form soldering tags, ensuring per-tuct connection. fect connection. Price 1/6


7-pin Solid Type 7-pin Anti-Microphonic Type 1/9

NOUNCEMENT



No.





ISEN

FIFCTRIC

C 0...

D

H F

n

AMAZING PRICE REDUCTIONS

ALUE has always been an outstanding feature of the wonderful Telsen range-but never before has Telsen value been so amazing as it is now. For now Telsen announce almost unbelievable PRICE REDUCTIONS ! Just look at this list-and see how much you will save by insisting on Telsen Components for that new set you intend to build !

Reduced No. Reduced H.F. CHOKES W.74 Binocular H.F. Choke ... W.75 Standard H.F. Choke ... W.221 Short Wave H.F. Choke ...
 PAPER CONDENSERS

 W.232
 01 mfd., 500-volt test

 W.231
 1 mfd., 500-volt test

 W.232
 5 mfd., 500-volt test

 W.239
 25 mfd., 500-volt test

 W.229
 25 mfd., 500-volt test

 W.229
 27 mfd., 500-volt test

 W.229
 21 mfd., 500-volt test

 W.226
 2 mfd., 500-volt test

 W.227
 1 mfd., 500-volt test

 W.239
 01 mfd., 1 000-volt test

 W.239
 1 mfd., 1 000-volt test

 W.239
 5 mfd., 1 000-volt test

 W.238
 5 mfd., 1 000-volt test

 W.233
 2 mfd., 1 000-volt test

 W.233
 2 mfd., 1 000-volt test
 to 3/6 10 ... 1/3 1/6 2/6 3 6 L.F. CHOKES 40 hy. L.F. Choke.. 100 hy. L.F. Choke 11 6 4/9 W.68 69 W.69 2 69 OUTPUT CHOKES 1 6/3 Output Choke 9 W.72 Tapped Pentode Output Choke W.72 Power Pentode Output 2 6/9 2/- 2/- 2/6 Choke 9/6 3/ 6 COILS W.76 Dual Range Aerial Coil ... W.154 H.F. Transformer Coil ... W.216 Screened Coil ... W.287 Twin Matched Screened 5/6 4/6 DIALS W.141 Slow motion, Black W.141 Slow Motion, Brown W.184 Iuminated Disc Drive W257 Small Disc Drive W.313 "313" Disc Drive 1/6 W.287 Twin Matched Screened Coils ...
W.288 Triple Matched Screened Coils ...
W.290 Band Pass Coil Unit ...
W.292 Band Pass and Oscillator Coil Unit ...
W.293 Oscillator Coil ...
W.294 Intermediate Frequency Transformer Coil ...
S.300 Superhet Coils ... 1/2 6 14/6 2 21/6 14/6 3/6 SWITCHES . 21/6 W107 2-pt. Push-Pull W108 3-pt. Push-Pull W153 4-pt. Push-Pull W297 Mains Type 94 7/6 1 1/3 TUNING CONDENSERS-Air Dielectric 2/6 TONE CORRECTORS W.130 -00025 mtd ... W.131 -00035 mfd, ... W.308 Pentode Tone Corrector ... W.314 Variable Tone Corrector ... 2/6 3/6 2/6 4/6 0005 md. Single Condenser Unit Twin Ganged With Dust Cover, 2/- extra With Dust Cover, 2/6 extra W.132 3/6 W 339 6 TRANSFORMERS-Intervalve W.306 12/6 1.75-1 "Radiogrand 3-1 "Radiogrand 5-1 " 7-1 " 3-1 "Ace" W.61 9/6 W.59 6/9 6/9 17/6 W.307 W.58 W.60 W.66 9/6 PRESET CONDENSERS 0001 mfd. ... 41 W.152 1/3 1/3 1/3 1/3 5-1 9 W.65 -9.4 ... W.151 OUTPUT TRANSFORMERS ·001 mfd. .1 ·002 mfd. .. W.150 W.149 1-1 "Radiogrand" Multi-Ratio "Radiogrand" 9/6 9/6 W.63 FIXED CONDENSERS-Mica 2/-2/6 4/6 W.310 01 mfd. W.311 02 mfd. W.310 **VOLUME CONTROLS** 50,000 ohms, with Mains Switch Combined W.296 W.316 '05 mfd. 4/6 VARIABLE RESISTANCES W.299 Hum Adjuster 2/6 LOUDSPEAKERS, UNITS AND CHASSIS PAPER BLOCK CONDENSERS W.54 Lourdspeaker Unit W.170 "Maior "Chassis W.181 Loudspeaker W.182 Loudspeaker W.183 Loudspeaker W.175 4 mfd., 500-volt test W.176 6 mfd., 500-volt test W.177 8 mfd., 500-volt test W.178 4 mfd., 1,000-volt test W.178 6 mfd., 1,000-volt test 3/6 4/9 . . 7/-9/6 6/6 9/6 7/6 8/6 11/6 -12/6 ...

For full details, prices and catalogue numbers of the complete Telsen range (over 500 component parts, many of which have been improved in design at no increase in price), see the new Telsen "Radiomag," Issue No. 5, price 3d.

ASTON,

BIRMINGHAM

LTD.

S'CLASS B'

TELSEN "CLASS B FOUR "KIT


Gives mains power from your batteries.

"Class B" establishes its tremendous superiority beyond all question in this astounding Telsen Kit-set. If represents a triumphantly successful application of "Class B" principles by Telsen Technicians, giving an undistorted output of nearly 2 watts with the use of only ordinary batteries. Never before has any home constructor been able to build so sensational a set, so easily and so cheaply, as he can with the brilliant new Telsen "Class B Four" Kit. It is available in two forms (in addition to the separate Constructor's Outfit).

TELSEN "CLASS B FOUR" KIT Less cabinet and moving coil speaker. Price - - £3 - 17 - 6

TELSEN "CLASS B FOUR" KIT Constructor's Outfit Price 5/6 NEW


RECEIVERS KIT SETS



TELSEN "464" A.C. MAINS RECEIVER

Telsen's previous experience in the allmains field has been an invaluable aid in the production of this superb new allelectric receiver. It has that lasting perfection which means the practical elimination of the "servicing" bugbear. Its brilliant circuit incorporates every conceivable ultramodern refinement, including the new Telsen Iron-Cored Coils, Variable Tone Control, New Type Moving Coil Speaker, Single Knob Tuning, Wavelength Calibration, etc., in a beautiful Wahut-finished cabinet, providing really astunding selectivity with amazing sensitivity, exceptional volume and wonderful tone **Price £9 - 9 - 0** Or can be had for 15/6 down and 12 equal

can be had for 15/6 down and 12 eq payments of 16/9. If the receivers shewn on the left are not exactly what you require, then one of the following two Comstructors' Sets will certainly be your choice. They are not 'Kit' sets but circuit designs using Telsen Components (some of which you may already have). Complete details, together with full size 1'-Blueprint of each, are contained in the New Telsen Radiomeg, Issue No. 5, price only 3d,



TELSEN BATTERY S.G.3 An economical yet outstandingly efficient battery operated S.G. Det. Pentode three valver, employing the sensational new Telsen Iron-Cored Coils, with single knob tuning.



TELSEN A.C. SUPER FIVE A magnificent five-valve superheterodyne receiver for A.C. Mains, embodying every de luxe feature, including Band Pass-Tuning with single knob control.

TELSEN "AIR MARSHAL"


The ultra-selective, ultra-modern circuit of this wonderful Telsen three-valver makes it the most efficient set of its type ever produced-yet it is simpler to operate, cheaper to run, and costs less to buy. It is absolutely self-contained in a beautiful cabinet of modern design, finished in Walnut and is supplied complete with valves, batteries and either Moving Iron or Moving Coil loudspeaker.

With Moving Iron loudspeaker

Price £4 - 17 - 6 Or can be had for 9/6 down and 12 equal payments of 9/6.

With Moving Coil loudspeaker Price £5 - 5 - 0

Or can be had for 10/- down and 12 equal payments of 10/-.



Wonderful New TELSEN RADIOMAG ISSUE Nº 5 - PRICE ONLY 3.

RADIOL GREAT ST HOME CO

ANNOUNCEMENT

OF



"Radio's finest sixpennyworth "that's how previous issues of the famous Telsen Radiomag have been universally acclaimed. Yet this wonderful new issue is not only better than ever, but also cheaper than ever -only threepence per copy ! Never before has such really astounding value been offered. Crammed from cover to cover with invaluable general radio information, it tells you all you want to know about the most modern radio practice – and, in addition, contains three full-size 1/- Blueprints together with complete instructions for building three of the most sensational Constructor sets ever designed. You simply can't afford to be without the NEW Telsen Radiomag-ISSUE No. 5. Get your copy now !


ASTON.

BIRMINGHAM

Also contains full details of the complete Telsen Range of Components at the new reduced prices.

THE TELSEN ELECTRIC CO., LTD.,

RADIOMAG No



This magnificent five-valve A.C. all-electric superheterodyne—" P.W.'s " first star set of the new season—attains a degree of efficiency unsurpassed by any receiver of its type. Essentially modern in every respect, its enormous power, knife-edge selectivity, unified control and superlative tone quality form an unbeatable combination of universal appeal. Described by G. V. DOWDING, Assoc.I.E.E.

THIS is our first "star" set of the 1933-34 radio season. And it pro-

vides the home constructor with his first opportunity to build a receiver which in every way equals, if not transcends, the best commercial practice.

It is up to the minute in its circuit detail, and in appearance and operation Olympia Super compares most favourably with any factory product.

By adopting a novel form of unit construction the assembly has been simplified to an extraordinary extent without sacrificing either efficiency or compactness.


Those of you who imagine that an all-

novel steps which at long last bring the A.C. super within the reach of all.

The superheterodyne constitutes a specialised branch of radio engineering, and so, for some time past, a special section

SEE THIS SET ON STAND No. 1 1 AT THE RADIO EXHIBITION.

of the "P.W." Research Department has been devoting its full time to "super" investigation and experimentation.



mains superheterodyne must necessarily be a difficult proposition, and one that can be tackled only by a highly experienced amateur, are quite wrong in so far as the Olympia Super is concerned.

As a generalisation it might be more or less correct to say that A.C. supers are beyond the powers of many set builders, but this definitely does not apply in the present instance.

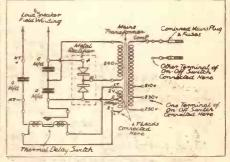
******	"The most successful piece of work ever accomplished by our Research Department."	
۳.		

Everything that could be done in accordance with the most modern technique to remove the usual difficulties encountered has been done, and, beyond that, our own lengthy research, which preceded the evolution of the design. enabled us to adopt COMPACT PERFECTION.

The cleverly arranged layout, whilst resulting in a remarkably compact assembly, also en ables the wiring to be carried out in the, most efficient mannerpossible. An examination of the theoretical circuit (below) réveals a skilful blending of the latest technical developments, and if will be observed that as an aid to simplified control the multi-mu potentiometer and the "on-off" switch are combined. The result is to be seen in the Olympia Super, which we regard as probably the most successful piece of work ever accomplished by our Research Department.

It look's like a highly-efficient, powerful modern set, and it is just what its appearance at once leads one to anticipate.

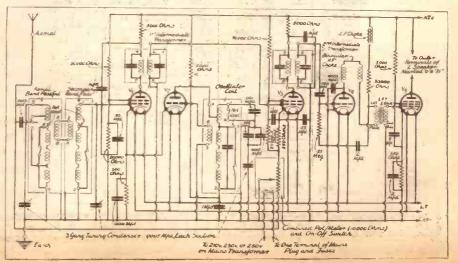
THE POWER CIRCUIT




Among its well-tried technical features the "Olympia" Super includes full-wave rectification and thermal delay switching. No hightension is therefore applied to the anodes of the valves until the heaters attain their correct working temperatures. This valuable refinement obviates the possibility of condenset preakdown being caused by initial surges.

The outfit is built into a table-consolette cabinet, with the loudspeaker occupying the same plane as the set—a refreshing departure from the wearyingly conventional "two-floors" plan

You cannot gain a full appreciation of the set's appearance from the photos, (Continued on next page.)



Popular Wireless, August 19th, 1933.



because these cannot show the handsome (but quite inexpensive) gauze-covered front.

However, if you visit the Radio Exhibition you will be able to examine the actual set on our stand, and, by the way. if there are any points concerning it which are not covered by this or the following article which you want to know, one or other of our representatives will be delighted to explain them to you.

In the meantime, I shall do my very best to forestall any such queries, and, to make it simple for both readers and myself, I am going to sectionise this descriptive article.

WHAT THE "OLYMPIA" SUPER IS.

An all-mains (A.C.) superheterodyne receiver employing five valves and built into a home-made consolette cabinet with a mains-drive moving-coil loudspeaker.

The only external connections needed are aerial and earth and the mains. No batteries whatever are employed.

WHAT IT WILL DO.

It would be easier to tell you what it won't do! This magnificent super develops an enormous power. But it remains at all times under perfect control. You can regulate it from a comparatively few milliwatts up to a full. well-balanced two and a half watts of undistorted output.

Its selectivity is "super" selectivity at its very best. Stations come in and go out during a fraction of a degree on the dial. There is unilateral station separation and sensitivity over both long-and mediumwave ranges.

On even a moderate indoor aerial the whole of Europe's ether is open to you. We have tuned in a hundred stations at full loudspeaker strength in the middle of the summer.

No rearrangement of the European wavelength plan is likely to handicap the "Qlympia" Super in any way; its capabilities are practically unlimited and would seldom need to be applied at anything approaching their maximum.

THE OUTPUT QUALITY.

By carefully balancing the inherent bass emphasis of the super principle against the treble characteristics of a pentode. a superlative quality of rendition is achieved through the distortionless moving-coil loudspeaker.

There is a minimum of background and a freedom from hum. In these respects the set is uncannily effective

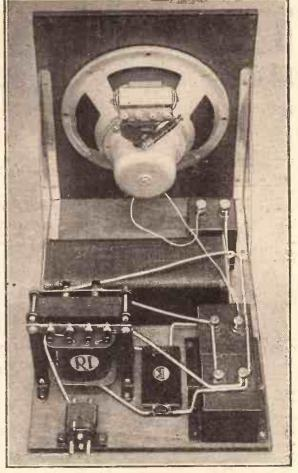
The power pack and energised moving - coil loudspeaker form one unit, the speaker field winding combining with its normal duties those of a smoothing choke for the high-tension supply. This effects a considerable economy in smoothing gear without in any way reducing the effici-ency of the "power section."

Only one tuning control appears on the

was only a dream a year or two ago, but in our exhibition set this dream achieves (Continued on page 720.)

USE THESE PARTS AND MAKES FOR YOUR "OLYMPIA" SUPER

Component	Make used by Designer	Alternative makes of suitable specification recommended by Designer	Component	Make used by Designer	Alternative makes of suitable specification recommended by Designer
1 triple-gang tuning con-	J.B. "Nugang,"		1 350-ohm resistance with	Graham Farish	Dubilier
denser	type A		terminals or wire ends	" Ohmite "	· · · · · · · · · · · · · · · · · · ·
1 Set superhet. coils	Colvern K61, K62, K63		1 250-ohm resistance with terminals or wire ends	Graham Farish "Ohmite "	Dubilier
2 Intermediate frequency	Colvern, type 110		1 10.000-ohm resistance	Graham Farish	Dubilier
transformers			with terminals or wire	" Ohmite "	
5 Five-pin valveholders	W.B., large type	Benjamin, Ferranti, Tel-	ends		
2 2-mfd. fixed condeusers	Telsen W226	sen, Lissen Lissen, Dubilier, T.C.C.,	1 10,000-ohm potentiometer and switch combined	Bulgin VS32	Lewcos
S S min. nach condeusers	Telsen W.220	Ferranti	1 L.F. transformer	Ferranti AF3	Telsen R.I., Lissen, Varley
1 2-mfd. fixed condenser	Igranic 2231/70	Ferranti, T.C.C., Lissen,	1 L.F. choke	Lissen LN5299	R.I., Telsen
		Dubilier	1 H.F. choke	Telsen binocular	
2 1-mfd. fixed condensers	T.C.C., type 50	Lissen, Dubilier, Ferranti, Igranic	1 Mains transformer 1 Metal rectifier	R.I., type EY37	· · · · · ·
2 4-mfd, fixed condensers	Dubilier, type LSB	T.C.C.	1 Thermal delay switch	Westinghouse H.T.9 Varley, type EP17	
1 4-mfd, fixed condenser	T.C.C., type 80	Dubilier	1 Combined mains plug and	Bulgin, type F15	
2.25-mfd. fixed condensers	Telsen, small type		fuses		
2 ·1-mfd. fixed condensers 1 ·002-mfd. fixed condenser	Telsen, small type		1 Mains energized loud-	W.B. (2,520 ohms.)	
1 .002-Infu. fixed condenser	Dubilier, type 620	Telsen, T.C.C., Graham Farish, Lissen	speaker 1 Pair terminal blocks	Geltone Igranic	Belling & Lee, Bulgin Goltone, Belling & Lee
1 .0005-mfd, fixed condenser	Dubilier, type 620	Latist, Lissen	2 terminals	Igradic	donone, Bennig & Lee
1 .0003-mfd. fixed condenser	Dubilier, type 670		7 Lengths of insulated sleev-		1
2 0001-mfd. fixed condensers	Dubilier, type 670	·	ing		
1 .001-mfd. fixed condenser 1 .0003-mfd, fixed condenser	T.C.C. 34/25 A Telsen W242	Dubilier T.C.C., Lissen, Dubilier,	10 Yards 18-gauge TC wire 2 Anode connectors	Belling & Lee	Clix, Bulgin
1 0003-mild, fixed condenser	Telsen wear	Graham Farish	1 Aluminium panel, 12 in. x	Benning & Lee	
1 .005-mfd. fixed condenser	Dubilier, type 670		10 in. x 16 gauge	Peto-Scott	
1 3-megohm grid leak with	Dubilier, 1 watt	Lissen, Goltone, Igranic	1 Metaplex chassis 14 in x		
wire ends 2 50,000-ohm resistances	Casham Essiah		10 x 5% in.	Peto-Scott	
with vertical holders	Graham Farish "Ohmite "		1 Baseboard, and baffleboard assembly.	Peto-Scott	
2 20,000-ohm resistances	Graham Farish		1 Cabinet	Peto-Scott	line s .
with vertical holders	" Ohmite "		Flex, screws, etc.		
3 5,000-ohm resistances with vertical holders	Graham Farish				24 2.5
1 500-ohm resistance with	Graham Farish				1 1 1 1 1 1
vertical holder	" Ohmite "				
1 30,000-ohm resistance	Graham Farish	· · · · · · · · · · · · · · · · · · ·	AERIAL AND EARTH	EQUIPMENTElectro	n "Superial"; Goltone
1 5 000 -10-10 14	" Ohmite "		" Akrite "; Graham Farish	"Filt " earthing device	; Bulgin lightning switch :
1 5,000-ohm resistance	Graham Farish	and the second sec	Radiophone " Receptru " doy		



THE OPERATING CONTROLS.

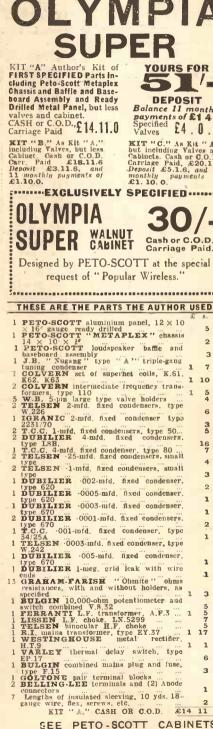
Olympia "Super. One-knob super tuning



PILOT AUTHOR

Originators of Kits of Parts in 1919. we supply all your Radio needs, Cash-C.O.D.--or Easiway. Our customers are invited to take advantage of our FREE Technical Service or call for demonstrations at 77, City Road, London, E.C.1 or 62, High Holborn, London, W.C. 2.

NEW COSSOR, MODEL 341, S.G., Detector	Cond
and Pentode, and Balanced Armature	Send
Speaker, complete with Cabinet. Cash or C.O.D. Carriage paid. \$3,7,6.	11/9
Balance in 11 monthly payments of 11,9.	only
NEW LISSEN ALL FLECTRIC SKY.	
NEW LISSEN ALL-ELECTRIC SKY- SCRAPER THREE, complete with 4 valves and constructional Chart in Sealed Carton. Cash or C.O.D. Carriage paid, \$7/19/6. Balance in 11 monthly payments of 14/6.	Send
and constructional Chart in Sealed Carton.	14/6
Cash or C.O.D. Carriage paid, £7/19/6.	only
Balance in 11 monthly payments of 14/6.	Unity
NEW LISSEN SKYSCRAPER THREE (Bat-	Send
tery Model), complete with three valves and	8/3
constructional chart in sealed carton. Cash or C.O.D. Carriage paid. \$4,9/6.	
Balance in 1.1 monthly payments of 8 3.	only
POWER CONVERTOR. Instantly con-	Send
verts your set to "Class B." Complete	5/9
with Valves. Ready Assembled. Cash or	only
NEW FERRANTI. "CLASS B" SUPER- POWER CONVERTOR. Instantly con- verts your set to "Class B." Complete with Valves. Ready Assembled. Cash or C.O.D. Carriage paid. £3/3/0. Balance in 11 monthly payments of 5/9.	Only
NEW LISSEN SKYSCRAPER FOUR ALL- WAVE CHASSIS MODEL complete kit	Send
WAVE CHASSIS MODEL complete kit	
comprising all components including set of Lissen valves. Cash or C.O.D. Carriage	10/3
paid. £5/12/6.	only
Balance in 11 monthly payments of 10/3.	
NEW ATLAS C.A.25 for A.C. mains, "Class B" and Q.P.P. Four tappings: 60'80, 50'90 120, 150; -25 m/a. Cash or C.O.D. Carriage paid. \$2,'19/6.	Send
B" and Q.P.P. Four tappings : 60/80,	
50/90 120, 150; -25 m/a. Cash or C.O.D.	5/6
Balance in 11 monthly payments of 5/6.	only
NEW W D TYPE D B 44 MICDOLODE	Send
NEW W.B., TYPE P.M.4A. MICROLODE, complete with input transformer. Cash or C.O.D. Carriage paid. \$2,270. Balance in 7 monthly payments of 5/9.	
C.O.D. Carriage paid. £2/2/0.	5/9
Balance in 7 monthly payments of 5/9.	only
NEW BLUE SPOT 29 P.M. Complete with	Send-
tapped input transformer. Cash or C.O.D	5/-
Carriage paid. £1/12/6.	/
Balance in 6 monthly payments of 5,	only
NEW BLUE SPOT 99 P.M. PERMANENT-	
NEW BLUE SPOT 99 P.M. PERMANENT- MAGNET MOVING-COIL SPEAKER, com-	Send
NEW BLUE SPOT 99 P.M. PERMANENT- MAGNET MOVING-COIL SPEAKER, com-	Send 5/6
NEW BLUE SPOT 99 P.M. PERMANENT- MAGNET MOVING-COIL SPEAKER, com-	Send
Balance in 5 monthly payments of 5 NEW BLUE SPOT 99 P.M. PERMANENT- MAGNET MOVING-COLL SPEAKER , com- plete with tapped input transformer. Cash or C.O.D. Carriage paid. \$2/19/6. Balance in 11 monthly payments of 5.6.	Send 5/6 only
Balance in 5 monthly payments of 5 NEW BLUE SPOT 99 P.M. PERMANENT- MAGNET MOVING-COLL SPEAKER , com- plete with tapped input transformer. Cash or C.O.D. Carriage paid. \$2/19/6. Balance in 11 monthly payments of 5.6.	Send 5/6 only Send
Balance in 5 monthly payments of 5 NEW BLUE SPOT 99 P.M. PERMANENT- MAGNET MOVING-COLL SPEAKER , com- plete with tapped input transformer. Cash or C.O.D. Carriage paid. \$2/19/6. Balance in 11 monthly payments of 5.6.	Send 5/6 only Send
Balance in 5 monthly payments of 5 NEW BLUE SPOT 99 P.M. PERMANENT- MAGNET MOVING-COIL SPEAKER, com- plete with tapped input transformer. Cash or C.O.D. Carriage paid. \$2/19/6. Balance in 11 monthly payments of 5,6. NEW CELESTION P.P.M.19 PERMANENT MAGNET MOVING-COIL SPEAKER, com- plete with tapped input transformer. Cash or C.O.D. Carriage paid. \$2 7.6.	Send 5/6 only
Balance in 5 monthly payments of 5 NEW BLUE SPOT 99 P.M. PERMANENT- MAGNET MOVING-COIL SPEAKER, com- plete with tapped input transformer. Cash or C.O.D. Carriage paid. \$2/19/6. Balance in 11 monthly payments of 5/6. NEW CELESTION P.P.M.19 PERMANENT MAGNET MOVING-COIL SPEAKER, com- plete with tapped input transformer. Cash or C.O.D. Carriage paid. \$2.7/6. Balance in 8 monthly payments of 6/3.	Send 5/6 only Send 6/3
Balance in 5 monthly payments of 5 NEW BLUE SPOT 99 P.M. PERMANENT- MAGNET MOVING-COIL SPEAKER, com- plete with tapped input transformer. Cash or C.O.D. Carriage paid. \$2/19/6. Balance in 11 monthly payments of 5/6. NEW CELESTION P.P.M.19 PERMANENT MAGNET MOVING-COIL SPEAKER, com- plete with tapped input transformer. Cash or C.O.D. Carriage paid. \$2.7/6. Balance in 8 monthly payments of 6/3.	Send 5/6 only Send 6/3
Balance in 5 monthly payments of 5 NEW BLUE SPOT 99 P.M. PERMANENT- MAGNET MOVING-COIL SPEAKER, com- plete with tapped input transformer. Cash or C.O.D. Carriage paid. \$2/19/6. Balance in 11 monthly payments of 5/6. NEW CELESTION P.P.M.19 PERMANENT MAGNET MOVING-COIL SPEAKER, com- plete with tapped input transformer. Cash or C.O.D. Carriage paid. \$2/7.6. Balance in 8 monthly payments of 6/3. NEW ROLA F.6 P.M. PERMANENT- MAGNET MOVING-COIL SPEAKER. Com-	Send 5/6 only Send 6/3 only Send
Balance in 5 monthly payments of 5 NEW BLUE SPOT 99 P.M. PERMANENT- MAGNET MOVING-COIL SPEAKER, com- plete with tapped input transformer. Cash or C.O.D. Carriage paid. \$2/19'6. Balance in 11 monthly payments of 5,6. NEW CELESTION P.P.M.19 PERMANENT MAGNET MOVING-COIL SPEAKER, com- plete with tapped input transformer. Cash or C.O.D. Carriage paid. \$2 7,6. Balance in 8 monthly payments of 6/3. NEW ROLA F.6 P.M. PERMANENT- MAGNET MOVING-COIL SPEAKER. Com- plete with input transformer. Cash or Plete with input transformer. Cash or	Send 5/6 only Send 6/3 only Send 6/-
Balance in 5 monthly payments of 5 NEW BLUE SPOT 99 P.M. PERMANENT- MAGNET MOVING-COIL SPEAKER, com- plete with tapped input transformer. Cash or C.O.D. Carriage paid. \$2/19/6. Balance in 11 monthly payments of 5,6. NEW CELESTION P.P.M.19 PERMANENT MAGNET MOVING-COIL SPEAKER, com- plete with tapped input transformer. Cash or C.O.D. Carriage paid. \$27.6. Balance in 8 monthly payments of 6/3. NEW ROLA F.6 P.M. PERMANENT- MAGNET MOVING-COIL SPEAKER. Com- plete with input transformer. Cash or	Send 5/6 only Send 6/3 only Send
Balance in 5 monthly payments of 5 NEW BLUE SPOT 99 P.M. PERMANENT- MAGNET MOVING-COIL SPEAKER, com- plete with tapped input transformer. Cash or C.O.D. Carriage paid. \$2/19'6. Balance in 11 monthly payments of 5,6. NEW CELESTION P.P.M.19 PERMANENT MAGNET MOVING-COIL SPEAKER, com- plete with tapped input transformer. Cash or C.O.D. Carriage paid. \$2 7,6. Balance in 8 monthly payments of 6/3. NEW ROLA F.5 P.M. PERMANENT- MAGNET MOVING-COIL SPEAKER. Com- plete with input transformer. Cash or C.O.D. Carriage Paid. \$2/9/6. Balance in 8 monthly payments of 6/ NEW GREARD MODEL A.C.4. 12-in.	Send 5/6 only Send 6/3 only Send 6/-
Balance in 5 monthly payments of 5 NEW BLUE SPOT 99 P.M. PERMANENT- MAGNET MOVING-COIL SPEAKER, com- plete with tapped input transformer. Cash or C.O.D. Carriage paid. \$2/19'6. Balance in 11 monthly payments of 5,6. NEW CELESTION P.P.M.19 PERMANENT MAGNET MOVING-COIL SPEAKER, com- plete with tapped input transformer. Cash or C.O.D. Carriage paid. \$2 7,6. Balance in 8 monthly payments of 6/3. NEW ROLA F.5 P.M. PERMANENT- MAGNET MOVING-COIL SPEAKER. Com- plete with input transformer. Cash or C.O.D. Carriage Paid. \$2/9/6. Balance in 8 monthly payments of 6/ NEW GREARD MODEL A.C.4. 12-in.	Send 5/6 only Send 6/3 only Send 6/- only Send
Balance in 5 monthly payments of 5 NEW BLUE SPOT 99 P.M. PERMANENT- MAGRET MOVING-COIL SPEAKER, com- plete with tapped input transformer. Cash or C.O.D. Carriage paid. \$2/19'6. Balance in 11 monthly payments of 5,6. NEW CELESTION P.P.M.19 PERMANENT MAGNET MOVING-COIL SPEAKER, com- plete with tapped input transformer. Cash or C.O.D. Carriage paid. \$2.7 (6. Balance in 8 monthly payments of 6/3. NEW ROLA F.6 P.M. PERMANENT- MAGNET MOVING-COIL SPEAKER. Com- plete with input transformer. Cash or C.O.D. Carriage Paid. \$21/9(6. Balance in 8 monthly payments of 6/ NEW GARRARD MODEL A.C.4. 12-in. Electric Motor for A.C. mains. Cash or C.O.D. Carriage paid. \$2/2 (6.	Send 5/6 only Send 6/3 only Send 5/9
Ralance in 5 monthly payments of 5 NEW BLUE SPOT 99 P.M. PERMANENT- MAGNET MOVING-COIL SPEAKER, com- plete with tapped input transformer. Cash or C.O.D. Carriage paid. \$2/19'6. Balance in 11 monthly payments of 5,6. NEW CELESTION P.P.M.19 PERMANENT MAGNET MOVING-COIL SPEAKER, com- plete with tapped input transformer. Cash or C.O.D. Carriage paid. \$27.6. Balance in 8 monthly payments of 6/3. NEW ROLA F.6 P.M. PERMANENT- MAGNET MOVING-COIL SPEAKER. Com- plete with input transformer. Cash or C.O.D. Carriage Paid. \$27/96. Balance in 8 monthly payments of 6/ NEW GARRARD MODEL A.C.4. 12-in. Electric Motor for A.C. mains. Cash or C.O.D. Carriage paid. \$2/26. Balance in 7 monthly payments of 5/9.	Send 5/6 only Send 6/3 only Send 6/- only Send
Ralance in 5 monthly payments of 5 NEW BLUE SPOT 99 P.M. PERMANENT- MAGNET MOVING-COIL SPEAKER, com- plete with tapped input transformer. Cash or C.O.D. Carriage paid. \$2/19'6. Balance in 11 monthly payments of 5,6. NEW CELESTION P.P.M.19 PERMANENT MAGNET MOVING-COIL SPEAKER, com- plete with tapped input transformer. Cash or C.O.D. Carriage paid. \$27.6. Balance in 8 monthly payments of 6/3. NEW ROLA F.6 P.M. PERMANENT- MAGNET MOVING-COIL SPEAKER. Com- plete with input transformer. Cash or C.O.D. Carriage Paid. \$27/96. Balance in 8 monthly payments of 6/ NEW GARRARD MODEL A.C.4. 12-in. Electric Motor for A.C. mains. Cash or C.O.D. Carriage paid. \$2/26. Balance in 7 monthly payments of 5/9.	Send 5/6 only Send 6/3 only Send 5/9
Balance in 5 monthly payments of 5 NEW BLUE SPOT 99 P.M. PERMANENT- MAGNET MOVING-COIL SPEAKER, com- plete with tapped input transformer. Cash or C.O.D. Carriage paid. \$2/19'6. Balance in 11 monthly payments of 5,6. NEW CELESTION P.P.M.19 PERMANENT MAGNET MOVING-COIL SPEAKER, com- plete with tapped input transformer. Cash or C.O.D. Carriage paid. \$2 7,6. Balance in 8 monthly payments of 6/3. NEW ROLA F.S. P.M. PERMANENT- MAGNET MOVING-COIL SPEAKER. Com- plete with input transformer. Cash or C.O.D. Carriage Paid. \$2/9/6. Balance in 8 monthly payments of 6/ NEW GARRARD MODEL A.C.4. 12-in. Electric Motor for A.C. mains. Cash or C.O.D. Carriage paid. \$2/2 6. Balance in 7 monthly payments of 5/9. NEW EPOCH MODEL 20C., 20C.B., AND	Send 5/6 only Send 6/3 only Send 5/9
Balance in 5 monthly payments of 5 NEW BLUE SPOT 99 P.M. PERMANENT- MAGRET MOVING-COIL SPEAKER, com- plete with tapped input transformer. Cash or C.O.D. Carriage paid. \$2/19'6. Balance in 11 monthly payments of 5/8. NEW CELESTION P.P.M.19 PERMANENT MAGNET MOVING-COIL SPEAKER, com- plete with tapped input transformer. Cash or C.O.D. Carriage paid. \$2.7.6. Balance in 8 monthly payments of 6/3. NEW ROLA F.6 P.M. PERMANENT- MAGNET MOVING-COIL SPEAKER. Com- plete with input transformer. Cash or C.O.D. Carriage Paid. \$21/96. Balance in 8 monthly payments of 6/ NEW GARRARD MODEL A.C.4. 12-in. Electric Motor for A.C. mains. Cash or C.O.D. Carriage paid. \$21/26. Balance in 7 monthly payments of 5/9. NEW EPOCH MODEL 20C., 20C.B., AND 20C.Q.PERMANENT-MAGRET MOVING- COIL SPEAKER, for ordinary power, Class B' and O P.P. reseaturely com-	Send 5/6 only Send 6/- only Send 5/9 [only Send
Balance in 5 monthly payments of 5 NEW BLUE SPOT 99 P.M. PERMANENT- MAGNET MOVING-COIL SPEAKER, com- plete with tapped input transformer. Cash or C.O.D. Carriage paid. \$2/19'6. Balance in 11 monthly payments of 5/6. NEW CELESTION P.P.M.19 PERMANENT MAGNET MOVING-COIL SPEAKER, com- plete with tapped input transformer. Cash or C.O.D. Carriage paid. \$27.6. Balance in 8 monthly payments of 6/3. NEW ROLA F.S. P.M. PERMANENT- MAGNET MOVING-COIL SPEAKER. Com- plete with input transformer. Cash or C.O.D. Carriage Paid. \$27/6. Balance in 8 monthly payments of 6/ NEW GARRARD MODEL A.C.4. 12-in. Electric Motor for A.C. mains. Cash or C.O.D. Carriage paid. \$2/2.6. Balance in 7 monthly payments of 5/9. NEW EPOCH MODEL 20C., 20C.B. AND 20C.Q. PERMANENT-MAGET MOVING- COIL SPEAKER, for ordinary power, "Class B" and Q.P.P. respectively, com- plete with input transformers. Cash or	Send 5/6 only Send 6/- only Send 5/9 Send 5/9
 Balance in 5 monthly payments of 5 NEW BLUE SPOT 99 P.M. PERMANENT- MAGNET MOVING-COIL SPEAKER, complete with tapped input transformer. Cash or C.O.D. Carriage paid. \$2/19'6. Balance in 11 monthly payments of 5,6. NEW CELESTION P.P.M.19 PERMANENT MAGNET MOVING-COIL SPEAKER, complete with tapped input transformer. Cash or C.O.D. Carriage paid. \$2 7,6. Balance in 8 monthly payments of 6/3. NEW ROLA F.6 P.M. PERMANENT- MAGNET MOVING-COIL SPEAKER. Complete with input transformer. Cash or C.O.D. Carriage Paid. \$2/9/6. Balance in 8 monthly payments of 6/ NEW GARARD MODEL A.C.4. 12-in. Electric Motor for A.C. mains. Cash or C.O.D. Carriage paid. \$2/26. NEW EPOCH MODEL 20C., 20C.B., AND 20C.Q. PERMANENT-MAGNET MOVING- COIL SPEAKER, for ordinary power, "Class B" and Q.P.P. respectively, com- plete with input transformers. Cash or C.O.D. Carriage paid. \$2/15/0. 	Send 5/6 only Send 6/- only Send 5/9 [only Send
Balance in 6 monthly payments of 5 NEW BLUE SPOT 99 P.M. PERMANENT- MAGRET MOVING-COIL SPEAKER, com- plete with tapped input transformer. Cash or C.O.D. Carriage paid. \$2/19'6. Balance in 11 monthly payments of 5,6. NEW CELESTION P.P.M.19 PERMANENT MAGNET MOVING-COIL SPEAKER, com- plete with tapped input transformer. Cash or C.O.D. Carriage paid. \$2.7.6. Balance in 8 monthly payments of 6/3. NEW ROLA F.6 P.M. PERMANENT- MAGNET MOVING-COIL SPEAKER. Com- plete with input transformer. Cash or C.O.D. Carriage Paid. \$2/9'6. Balance in 8 monthly payments of 6/ NEW GARRARD MODEL A.C.4. 12-in. Electric Motor for A.C. mains. Cash or C.O.D. Carriage paid. \$2/2 6. Balance in 7 monthly payments of 5/9. NEW EPOCH MODEL 20C., 20C.B., AND 20C.Q. PERMANENT-MAGNET MOVING- COIL SPEAKER, for ordinary power, "Class B" and Q.P.P. respectively, com- plete with input transformers. Cash or C.O.D. Carriage paid. \$1/15/0. Balance in 6 monthly payments of 5/6.	Send 5/6 only Send 6/3 only Send 5/9 [only Send 5/9 [only Send 5/6 only
Balance in 6 monthly payments of 5 NEW BLUE SPOT 99 P.M. PERMANENT- MAGRET MOVING-COIL SPEAKER, com- plete with tapped input transformer. Cash or C.O.D. Carriage paid. \$2/19'6. Balance in 11 monthly payments of 5,6. NEW CELESTION P.P.M.19 PERMANENT MAGNET MOVING-COIL SPEAKER, com- plete with tapped input transformer. Cash or C.O.D. Carriage paid. \$2.7.6. Balance in 8 monthly payments of 6/3. NEW ROLA F.6 P.M. PERMANENT- MAGNET MOVING-COIL SPEAKER. Com- plete with input transformer. Cash or C.O.D. Carriage Paid. \$2/9'6. Balance in 8 monthly payments of 6/ NEW GARRARD MODEL A.C.4. 12-in. Electric Motor for A.C. mains. Cash or C.O.D. Carriage paid. \$2/2 6. Balance in 7 monthly payments of 5/9. NEW EPOCH MODEL 20C., 20C.B., AND 20C.Q. PERMANENT-MAGNET MOVING- COIL SPEAKER, for ordinary power, "Class B" and Q.P.P. respectively, com- plete with input transformers. Cash or C.O.D. Carriage paid. \$1/15/0. Balance in 6 monthly payments of 5/6.	Send 5/6 only Send 6/3 only Send 5/9 [only Send 5/9 [only Send 5/6 only Send 5/9 [only Send 5/9 Send 5/9 Send 5/9 Send 6/3 Send 5/1 Send S
Balance in 6 monthly payments of 5 NEW BLUE SPOT 99 P.M. PERMANENT- MAGNET MOVING-COIL SPEAKER, com- plete with tapped input transformer. Cash or C.O.D. Carriage paid. 52/19/6. Balance in 11 monthly payments of 5/6. NEW CELESTION P.P.M.19 PERMANENT MAGNET MOVING-COIL SPEAKER, com- plete with tapped input transformer. Cash or C.O.D. Carriage paid. 52 7/6. Balance in 8 monthly payments of 6/3. NEW ROLA F.6 P.M. PERMANENT- MAGNET MOVING-COIL SPEAKER. Com- plete with input transformer. Cash or C.O.D. Carriage Paid. 52/9/6. Balance in 8 monthly payments of 6/ NEW GARRARD MODEL A.C.4. 12-in. Electric Motor for A.C. mains. Cash or C.O.D. Carriage paid. 52/2 6. Balance in 7 monthly payments of 5/9. NEW FOCH MODEL 20C., 20C.B., AND 20C.Q. PERMANENT-MAGNET MOVING- COIL SPEAKER, for or ordinary power, "Class B" and Q.P.P. respectively, com- plete with input transformers. Cash or C.O.D. Carriage paid. 51/15/0. Balance in 6 monthly payments of 5/6. NEW BLUE SPOT 66R. STANDARD UNIT AND MAJOR CHASSIS. Cash or C.D.D.	Send 5/6 only Send 6/3 only Send 5/9 [only Send 5/9 [only Send 5/6 only Send 5/9 [only Send 5/9 Send 5/9 Send 5/9 Send 6/3 Send 5/1 Send S
Balance in 6 monthly payments of 5 NEW BLUE SPOT 99 P.M. PERMANENT- MAGNET MOVING-COIL SPEAKER, com- plete with tapped input transformer. Cash or C.O.D. Carriage paid. 52/19/6. Balance in 11 monthly payments of 5/6. NEW CELESTION P.P.M.19 PERMANENT MAGNET MOVING-COIL SPEAKER, com- plete with tapped input transformer. Cash or C.O.D. Carriage paid. 52 7/6. Balance in 8 monthly payments of 6/3. NEW ROLA F.6 P.M. PERMANENT- MAGNET MOVING-COIL SPEAKER. Com- plete with input transformer. Cash or C.O.D. Carriage Paid. 52/9/6. Balance in 8 monthly payments of 6/ NEW GARRARD MODEL A.C.4. 12-in. Electric Motor for A.C. mains. Cash or C.O.D. Carriage paid. 52/2 6. Balance in 7 monthly payments of 5/9. NEW FOCH MODEL 20C., 20C.B., AND 20C.Q. PERMANENT-MAGNET MOVING- COIL SPEAKER, for or ordinary power, "Class B" and Q.P.P. respectively, com- plete with input transformers. Cash or C.O.D. Carriage paid. 51/15/0. Balance in 6 monthly payments of 5/6. NEW BLUE SPOT 66R. STANDARD UNIT AND MAJOR CHASSIS. Cash or C.D.D.	Send 5/6 only Send 6/3 only Send 5/9 [only Send 5/9 [only Send 5/6 only Send 5/6 3
Balance in 5 monthly payments of 5 NEW BLUE SPOT 99 P.M. PERMANENT- MAGRET MOVING-COIL SPEAKER, com- plete with tapped input transformer. Cash or C.O.D. Carriage paid. \$2/19'6. Balance in 11 monthly payments of 5/6. NEW CELESTION P.P.M.19 PERMANENT MAGNET MOVING-COIL SPEAKER, com- plete with tapped input transformer. Cash or C.O.D. Carriage paid. \$2 7.6. Balance in 8 monthly payments of 6/3. NEW ROLA F.S. P.M. PERMANENT- MAGNET MOVING-COIL SPEAKER. Com- plete with input transformer. Cash or C.O.D. Carriage Paid. \$2/9/6. Balance in 8 monthly payments of 6/ NEW GARRARD MODEL A.C.4. 12-in. Electric Motor for A.C. mains. Cash or C.O.D. Carriage paid. \$2/2 6. Balance in 7 monthly payments of 5/9. NEW EPGCH MODEL 20C., 20C.B. AND 20C.Q. PERMANENT-MAGNET MOVING- COIL SPEAKER, for ordinary power, "Class B" and Q.P.P. respectively, com- plete with input transformers. Cash or C.O.D. Carriage paid. \$1/15/0. Balance in 6 monthly payments of 5/6. NEW BLUE SPOT 66R. STANDARD UNIT AND MAJOR CHASSIS. Cash or C.O.D. Carriage paid. \$1/18/0. Balance in 7 monthly payments of 5/6.	Send 5/6 only Send 6/3 only Send 5/9 [[only Send 5/9 [[only Send 5/6 only Send 5/6 only
Balance in 5 monthly payments of 5 NEW BLUE SPOT 99 P.M. PERMANENT- MAGRET MOVING-COIL SPEAKER, com- plete with tapped input transformer. Cash or C.O.D. Carriage paid. \$2/19'6. Balance in 11 monthly payments of 5/6. NEW CELESTION P.P.M.19 PERMANENT MAGNET MOVING-COIL SPEAKER, com- plete with tapped input transformer. Cash or C.O.D. Carriage paid. \$2 7.6. Balance in 8 monthly payments of 6/3. NEW ROLA F.S. P.M. PERMANENT- MAGNET MOVING-COIL SPEAKER. Com- plete with input transformer. Cash or C.O.D. Carriage Paid. \$2/9/6. Balance in 8 monthly payments of 6/ NEW GARRARD MODEL A.C.4. 12-in. Electric Motor for A.C. mains. Cash or C.O.D. Carriage paid. \$2/2 6. Balance in 7 monthly payments of 5/9. NEW EPGCH MODEL 20C., 20C.B. AND 20C.Q. PERMANENT-MAGNET MOVING- COIL SPEAKER, for ordinary power, "Class B" and Q.P.P. respectively, com- plete with input transformers. Cash or C.O.D. Carriage paid. \$1/15/0. Balance in 6 monthly payments of 5/6. NEW BLUE SPOT 66R. STANDARD UNIT AND MAJOR CHASSIS. Cash or C.O.D. Carriage paid. \$1/18/0. Balance in 7 monthly payments of 5/6.	Send 5/6 only Send 6/1 only Send 5/9 Send 5/9 Send 5/6 only Send 5/6 only Send
Balance in 5 monthly payments of 5 NEW BLUE SPOT 99 P.M. PERMANENT- MAGRET MOVING-COIL SPEAKER, com- plete with tapped input transformer. Cash or C.O.D. Carriage paid. \$2/19'6. Balance in 11 monthly payments of 5,6. NEW CELESTION P.P.M.19 PERMANENT MAGNET MOVING-COIL SPEAKER, com- plete with tapped input transformer. Cash or C.O.D. Carriage paid. \$2 7,6. Balance in 8 monthly payments of 6/3. NEW ROLA F.S. P.M. PERMANENT- MAGNET MOVING-COIL SPEAKER. Com- plete with input transformer. Cash or C.O.D. Carriage Paid. \$2/9/6. Balance in 8 monthly payments of 6/ NEW GARRARD MODEL A.C.4. 12-in. Electric Motor for A.C. mains. Cash or C.O.D. Carriage paid. \$2/2 6. Balance in 7 monthly payments of 5/9. NEW EPOCH MODEL 20C., 20C.B. AND 20C.Q. PERMANENT-MAGNET MOVING- COIL SPEAKER, for ordinary power, "Cass B" and Q.P.P. respectively, com- plete with input transformers. Cash or C.O.D. Carriage paid. \$1/15/0. Balance in 6 monthly payments of 5/6. NEW BLUE SPOT 66R. STANDARD UNIT AND MAJOR CHASSIS. Cash or C.O.D. Carriage paid. \$1/18/0. Balance in 7 monthly payments of 5/3. NEW BLUE SPOT 66R.B. "CLASS B" UNIT AND MAJOR CHASSIS. Cash or C.O.D. Carriage paid. \$2/2/06.	Send 5/6 only Send 6/3 only Send 5/9 [only Send 5/9 [only Send 5/6 only Send 5/6
Balance in 5 monthly payments of 5 NEW BLUE SPOT 99 P.M. PERMANENT- MAGRET MOVING-COIL SPEAKER, com- plete with tapped input transformer. Cash or C.O.D. Carriage paid. \$2/19'6. Balance in 11 monthly payments of 5,6. NEW CELESTION P.P.M.19 PERMANENT MAGNET MOVING-COIL SPEAKER, com- plete with tapped input transformer. Cash or C.O.D. Carriage paid. \$2 7,6. Balance in 8 monthly payments of 6/3. NEW ROLA F.S. P.M. PERMANENT- MAGNET MOVING-COIL SPEAKER. Com- plete with input transformer. Cash or C.O.D. Carriage Paid. \$2/9/6. Balance in 8 monthly payments of 6/ NEW GARRARD MODEL A.C.4. 12-in. Electric Motor for A.C. mains. Cash or C.O.D. Carriage paid. \$2/2 6. Balance in 7 monthly payments of 5/9. NEW EPOCH MODEL 20C., 20C.B. AND 20C.Q. PERMANENT-MAGNET MOVING- COIL SPEAKER, for ordinary power, "Cass B" and Q.P.P. respectively, com- plete with input transformers. Cash or C.O.D. Carriage paid. \$1/15/0. Balance in 6 monthly payments of 5/6. NEW BLUE SPOT 66R. STANDARD UNIT AND MAJOR CHASSIS. Cash or C.O.D. Carriage paid. \$1/18/0. Balance in 7 monthly payments of 5/3. NEW BLUE SPOT 66R.B. "CLASS B" UNIT AND MAJOR CHASSIS. Cash or C.O.D. Carriage paid. \$2/2/06.	Send 5/6 only Send 6/1 only Send 5/9 Send 5/9 Send 5/6 only Send 5/6 only Send
Balance in 6 monthly payments of 5 NEW BLUE SPOT 99 P.M. PERMANENT- MAGNET MOVING-COIL SPEAKER, com- plete with tapped input transformer. Cash or C.O.D. Carriage paid. 52/19/6. Balance in 11 monthly payments of 5/6. NEW CELESTION P.P.M.19 PERMANENT MAGNET MOVING-COIL SPEAKER, com- plete with tapped input transformer. Cash or C.O.D. Carriage paid. 52/7.6. Balance in 8 monthly payments of 6/3. NEW ROLA F.6 P.M. PERMANENT- MAGNET MOVING-COIL SPEAKER. Com- plete with input transformer. Cash or C.O.D. Carriage Paid. 52/9/6. Balance in 8 monthly payments of 6/ NEW GARRARD MODEL A.C.4. 12-in. Electric Motor for A.C. mains. Cash or C.O.D. Carriage paid. 52/2 6. Balance in 7 monthly payments of 5/9. NEW FOCH MODEL 20C., 20C.B. AND 20C.Q. PERMANENT-MAGNET MOVING- COLL SPEAKER, for ordinary power. "Class B" and Q.P.P. respectively, com- plete with input transformers. Cash or C.O.D. Carriage paid. \$1/15/0. Balance in 6 monthly payments of 5/6. NEW BLUE SPOT 66R. STANDARD UNIT AND MAJOR CHASSIS. Cash or C.O.D. Carriage paid. \$1/18/0. Balance in 7 monthly payments of 5/3. NEW BLUE SPOT 66R.B. "CLASS B" UNIT AND MAJOR CHASSIS. Cash or C.O.D. Carriage paid. \$2/2/6. Balance in 7 monthly payments of 5/6.	Send 5/6 only Send 6/3 only Send 5/9 Fonly Send 5/9 Send 5/9 Send 5/6 only Send
Balance in 6 monthly payments of 5 NEW BLUE SPOT 99 P.M. PERMANENT- MAGNET MOVING-COIL SPEAKER, com- plete with tapped input transformer. Cash or C.O.D. Carriage paid. 52/19/6. Balance in 11 monthly payments of 5/6. NEW CELESTION P.P.M.19 PERMANENT MAGNET MOVING-COIL SPEAKER, com- plete with tapped input transformer. Cash or C.O.D. Carriage paid. 52/76. Balance in 8 monthly payments of 6/3. NEW ROLA F.6 P.M. PERMANENT- MAGNET MOVING-COIL SPEAKER. Com- plete with input transformer. Cash or C.O.D. Carriage Paid. 52/9/6. Balance in 8 monthly payments of 6/ NEW GARRARD MODEL A.C.4. 12-in. Electric Motor for A.C. mains. Cash or C.O.D. Carriage paid. 52/9/6. Balance in 7 monthly payments of 5/9. NEW FOCH MODEL 20C., 20C.B. AND 20C.Q. PERMANENT-MAGNET MOVING- COIL SPEAKER, for ordinary power, "Class B" and Q.P.P. respectively, com- plete with input transformers. Cash or C.O.D. Carriage paid. \$1/15/0. Balance in 6 monthly payments of 5/6. NEW BLUE SPOT 66R. STANDARD UNIT AND MAJOR CHASSIS. Cash or C.O.D. Carriage paid. \$1/18/0. Balance in 7 monthly payments of 5/3. NEW BLUE SPOT 66R.B. "CLASS B" UNIT AND MAJOR CHASSIS. Cash or C.O.D. Carriage paid. \$2/2/6. Balance in 7 monthly payments of 5/3. NEW BLUE SPOT 66R.B. "CLASS B" UNIT AND MAJOR CHASSIS. Cash or C.O.D. Carriage paid. \$2/2/6. Balance in 7 monthly payments of 5/5. NEW BLUE SPOT 45P.M. PERMANENT- MAGNET MOVING-COUL SPEAKER, com-	Send 5/6 only Send 6/3 only Send 5/9 [only Send 5/6 only Send 5/6 only Send 5/6 only Send 5/6 only Send 5/6
Balance in 6 monthly payments of 5 NEW BLUE SPOT 99 P.M. PERMANENT- MAGNET MOVING-COIL SPEAKER, com- plete with tapped input transformer. Cash or C.O.D. Carriage paid. 52/19/6. Balance in 11 monthly payments of 5/6. NEW CELESTION P.P.M.19 PERMANENT MAGNET MOVING-COIL SPEAKER, com- plete with tapped input transformer. Cash or C.O.D. Carriage paid. 52/76. Balance in 8 monthly payments of 6/3. NEW ROLA F.6 P.M. PERMANENT- MAGNET MOVING-COIL SPEAKER. Com- plete with input transformer. Cash or C.O.D. Carriage Paid. 52/9/6. Balance in 8 monthly payments of 6/ NEW GARRARD MODEL A.C.4. 12-in. Electric Motor for A.C. mains. Cash or C.O.D. Carriage paid. 52/9/6. Balance in 7 monthly payments of 5/9. NEW FOCH MODEL 20C., 20C.B. AND 20C.Q. PERMANENT-MAGNET MOVING- COIL SPEAKER, for ordinary power, "Class B" and Q.P.P. respectively, com- plete with input transformers. Cash or C.O.D. Carriage paid. \$1/15/0. Balance in 6 monthly payments of 5/6. NEW BLUE SPOT 66R. STANDARD UNIT AND MAJOR CHASSIS. Cash or C.O.D. Carriage paid. \$1/18/0. Balance in 7 monthly payments of 5/3. NEW BLUE SPOT 66R.B. "CLASS B" UNIT AND MAJOR CHASSIS. Cash or C.O.D. Carriage paid. \$2/2/6. Balance in 7 monthly payments of 5/3. NEW BLUE SPOT 66R.B. "CLASS B" UNIT AND MAJOR CHASSIS. Cash or C.O.D. Carriage paid. \$2/2/6. Balance in 7 monthly payments of 5/5. NEW BLUE SPOT 45P.M. PERMANENT- MAGNET MOVING-COUL SPEAKER, com-	Send 5/6 only Send 6/3 only Send 5/9 Fonly Send 5/9 Send 5/9 Send 5/6 only Send
Balance in 6 monthly payments of 5 NEW BLUE SPOT 99 P.M. PERMANENT- MAGRET MOVING-COIL SPEAKER, com- plete with tapped input transformer. Cash or C.O.D. Carriage paid. \$2/19'6. Balance in 11 monthly payments of 5,6. NEW CELESTION P.P.M.19 PERMANENT MAGNET MOVING-COIL SPEAKER, com- plete with tapped input transformer. Cash or C.O.D. Carriage paid. \$2/7.6. Balance in 8 monthly payments of 6/3. NEW ROLA F.6 P.M. PERMANENT- MAGNET MOVING-COIL SPEAKER. Com- plete with input transformer. Cash or C.O.D. Carriage paid. \$2/9.6. Balance in 8 monthly payments of 6/ NEW GARRARD MODEL A.C.4. 12-in. Electric Motor for A.C. mains. Cash or C.O.D. Carriage paid. \$2/2.6. Balance in 7 monthly payments of 5/9. NEW EPOCH MODEL 20C., 20C.B., AND 20C.Q. PERMANENT-MAGNET MOVING- CO.D. Carriage paid. \$1/15/0. Balance in 6 monthly payments of 5/6. NEW BLUE SPOT 66R. STANDARD UNIT AND MAJOR CHASSIS. Cash or C.O.D. Carriage paid. \$1/18/0. Balance in 7 monthly payments of 5/6. NEW BLUE SPOT 66R.B. "CLASS B." UNIT AND MAJOR CHASSIS. Cash or C.O.D. Carriage paid. \$2/2/6. Balance in 7 monthly payments of 5/6. NEW BLUE SPOT 66R.B. "CLASS B." UNIT AND MAJOR CHASSIS. Cash or C.O.D. Carriage paid. \$2/2/6. Balance in 7 monthly payments of 5/6. NEW BLUE SPOT 66R.B. "CLASS B." UNIT AND MAJOR CHASSIS. Cash or C.O.D. Carriage paid. \$2/2/6. Balance in 7 monthly payments of 5/6. NEW BLUE SPOT 66R.B. "CLASS B." NEW BLUE SPOT 66R.B. "CLASS B." NEW BLUE SPOT 66R.B. "CLASS B." NEW BLUE SPOT 66R.B. "CLASS B." EVANT SPOT 65/6. NEW BLUE SPOT 66R.B. "CLASS B." NEW BLUE SPOT 66R.B. PERMANENT- Balance in 7 monthly payments of 5/6. NEW BLUE SPOT 66R.B. PERMANENT- MANDER SPOT 65/6. NEW BLUE SPOT 65/6. NEW BLUE SPOT 65/6.	Send 5/6 only Send 6/3 only Send 5/9 [only Send 5/6 only Send 5/6 only Send 5/6 only Send 5/6 only Send 5/6




•	<u> (I</u> T	S-Exact to Specification
Rittalvor (1 4 0 0 . 6 6 6 6 7 6 7 6 7 6 7 1 4 0 0 1 4 0 0 0 0 1 4 0 0 0 0 0 0 1 4 0 0 0 0 0 0 0 0 0 0	1 Ferranti Output Transformer, type O.P.M.8 12 6 1 Westinghouse Mctal Rectifier, type
		AMAZING OFFER
	SED 8. d. 3 6 7 0 10 0 5 0 2 3 3 6 7 0	PEROS SCOTT A.M. MOVING-COIL SPEAKER B.M. MOVING-COIL SPEAKER Construction Const
	3 0 3 0 5 0 16 0 7 0 4 0 3 6 2 0 1 8 1 0 2 0 1 6	Pilot "Class B" Converts your present Battery Set to "Class B" Amplifacation. Complete with all necessary components, including Peto-Scott "Class B" output choke, W.B. 7-pin valve holder, Cossor 2408 valve, wire and screws, etc. Full-size Blueprint, assembly instruc- tions and diagrams. Cash or C.O.D., 37/8. Balance in 7 monthly payments of 5/6. ALL "CLASS B" Components and other Parts unobtainable from your local dealer SENT C.O.D. We have the lar- gest stocks in the country. Orders over 10/- sent Post Paid. (Easy Terms available on orders over 35/-). Quotations by return. No obligation.
	6	IMPORTANT.
	16	Parts, Kits, Miscelianeous Components, Finished Receivers or Accessories for Cash. C.O.D., or H.P. on our own system of Easy Payments. Send usa list of your wants. We will quote you by return. C.O.D. orders value over 10/- sent carriage and post charges paid.
1	36	
1	50 50 76	PETO-SCOTT CO. Ltd. 77, Gity Road, London, E.C.1. Telephone : Clerkenwell 9406-7.
1	5 0 17 6	West End Showrooms : 62, High Holborn, London, W.C.2.
1	1 0	West End Showrooms: 62, High Holborn, London, W.C.2 Telephone : Holborn 3248. Dear Sirs,—Please send me CASH/C.O.D./H.P
	6 6	for which I enclose £d. CASH/H.P
	3 O 9	NAME
	1 1	ADDRESS
1	2 7	
\$	11 0	·

PETO-SCOTT CABINETS AND METAPLEX BASEBOARDS USED IN "P.W." EXHIBITION SETS, OLYMPIA, STAND NO. 11.

SEND DIRECT to AVOID DELAY - CASH, C.O.D. or EASIWAY

Popular Wireless, August 19th, 1923.



concrete, perfected realism. The one-tuning adjustment is a true station selective, and no tricky juggling with complementary or even auxiliary knobs or dials is necessary.

But the smooth slow-motion movement incorporated in this solitary dial enables anyone to select from the scores available. the particular programme desired.

There is a wave-change switch providing immediate access to either of the broadcast wave bands.

grid biases and H.T. voltages are automatically fixed by the various anode and cathode resistances, so that the constructor is not left to decide bytrial and error how. such adjustments should be made.

When he has built the set it can at once be placed in commission. After connecting up the aerial

THESE	ARE 7	THE C	ORRECT	VALV	ES
Make	1st Det.	Oscillator	Inte	2nd Det.	Output
Cossor Mullard Mazda Marconi Osram	41M.S.G. S.4V.A. A.C./S.G. M.S.4B. M.S.4B.	41 M.H.L: 854V. A.C./H.L. M.H.4 M.H.4	M.V.S.G. V.M.4V. A.C./S.G.V.M. V.M.S.4 V.M.S.4	41M.H.L. 354V. A.C./H.L. M.H.4 M.H.4	M.P./Pen. Pen.4V. A.C./Pen. M.P.T.4 M.P.T.4

The volume control and on-off switch are combined. The one knob controls both. When it is fully rotated in an anti-clockwise direction the set is switched out of action,

Rotation in a clockwise direction first switches the set on and then gradually increases the volume. Therefore it is impossible to plunge right into maximum volume.

CIRCUIT DETAILS.

The aerial feeds into a band-pass circuit, and this ensures a high degree of "front-door" selectivity, an absence of re-radiation (in combination with another special feature) and an absence of secondchannel interference.

A separate oscillator is employed, and this is coupled by means of its cathode circuit with the cathode circuit of the first detector.

This is a highly satisfactory method, and results in negligible coupling between their respective tuning circuits. The elimination of such interference results in a supplementing of the non-radiation offect referred to above.

The most effective volume con-

of a variable-mu S.G. valve in an intermediate position.

The second detector is by-passed for H.F. impulses and functions on the grid-circuit demodulation principle.

A pentode output valve contributes great amplification and, in team with the preceding circuit characteristics, a balanced quality output.

The field winding of the loudspeaker is made to serve as a smoothing choke, and thus a considerable economy in smoothing gear is effected without in any way reducing the efficiency of the "mains pack" section. Full-wave metal rectification is

used.


It should be observed that all the

and earth and mains, all that has to be done is to switch on !


BUILDING THE "OLYMPIA" SUPER.

The construction of the "Olympia" Super is not a difficult matter, for it is built in two separate portions, one containing the radio section of the set and the other the loudspeaker and the mains power pack. Thus the two parts can be assembled

ABOVE THE BASEBOARD



The gauged tuning condenser together with the valves, intermediate transformers, L.F. transformer and certain other components are arranged above the tuning and oscillator coil assembly, thus greatly simplifying the wiring.



and wired quite independently, being joined together at the end of the construction

The whole receiver, when completed, fits into a cabinet of modern design, the set and the speaker sections resting side by side, each sliding into the cabinet from the Therefore each must be built on back. some form of chassis, with complete mechanical rigidity in each.

The baseboard and panel method of construction has been adopted, the "panel" in the case of the speaker portion being the baffle of the speaker, and a certain amount of sub-baseboard construction being employed in the set section.

A metal panel of sand-blasted aluminium is used, and on this are mounted the main controls of the set, the tuning condenser, the volume control, and the knob for the wave-change spindle. The latter two controls are situated low down on the panel, for the components concerned come below the baseboard. The variable condenser, a triple-gang type, is fixed above the baseboard.

How the Tuning Coils are Mounted.

The baseboard should consist of a piece of §-in thick wood, 10 in. by 14 in., and it is supported on the right-hand side (looking from the back) by a piece of the same wood, 14 in. by $5\frac{1}{2}$ in., and on the other side a piece of wood 3 in. by $5\frac{1}{2}$ in. The front, of course, is supported by the panel in the usual way

This construction leaves ample space under the baseboard for the mounting of the tuning coils, which are placed to the left of the base. board (looking from the back), the variable condenser being on the top in the centre, and the volume-control potentiometer to the right, on a line with the wave-change control of the coils

So much for the main lay-out. The detailed construction calls for a fuller treatment than we have space for, so a further article on building the "Olympia" Super will appear next week.

PERFECT MATCHING for ANY receiver

PM4A 421- Complete

• Seventeen ratios for power and pentode • Four ratios each for Class B or Q P P without alteration • Accurate adjustment instantly to the correct optimum load for any output under any working conditions.

E.W.G

All available on one speaker by a simple switch adjustment! For THE "P.W." "OLYMPIA SUPER" this W.B. speaker is solely specified-incorporating the new and sensational "MICROLODE" feature Whiteley Electrical Radio Co. Ltd., Mansfield, Notts.

Popular Wireless, August 19th, 1933.

Our Radio Consultant-in-Chief deals with a variety of subjects this week, including : The European Wave-length Plan-Values Marked on Components Measuring Resistance -Fuses-Charging Accumulators.

ECKERSLE

SHOULD like to make an addendum to my article about the new European plan.

It looks if as I were attempting to blame: our delegation for the situation which has come about. I do not blame them. The Chief Engineer of the B.B.C. inherited some difficult problems, but his most difficult concerned the international situation. The most inspired and factual person can do nothing against the forces of reaction and stupidity which now govern the Union. The technical men have been superseded. They can do nothing. So, if it unwittingly appeared as if I were criticising our B.B.C. technical people, let me be quite clear that this was not my intention. Do you "go" by the markings on resist-

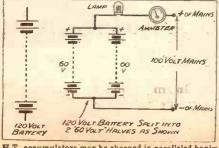
ances, condensers, inductances, etc., when you are making up sets ? I think you are probably quite right to do so, because even a 10 per cent error in a "fixed" condenser or resistance does not matter. But some-times when a set is "off colour" it may well be that either a "0" has slipped a too casual eye or that a resistance has definitely changed its value-perhaps through overload or because of faulty manufacture.

Searching for Defaulters.

I admire the technique which labels a resistance by a colour scheme. There is no excuse for fitting wrong values then, provided you remember the code, of course!

But resistances and condensers do go. I had a case the other day of a tuned circuit which suddenly made up its mind to require about four times the capacity it was designed to have to tune it ! . Well, perhaps not four times, but twice ! The inductance had had appendicitis and the lesion was adhesions. Or, in other words, short-circuited turns internally.

FOR LOW-VOLTAGE MAINS




H.T. accumulators may be charged in paralleled banks

You may want to test resistances. They may be of the order 100, 1,000, 10,000, 100,000, or 1,000,000 ohms. The fundamental law is that the value of a resistance is given by the value in volts applied to it, divided by the current these volts cause to flow through it. Resistance is volts divided by amps. So, if you have an alleged 100,000 ohms, a 100-volt battery. ought to pass one-thousandth of an ampere through it-i.e. 1 milliamp.

So, if you have a sensitive milliammeter and a high-tension battery, you can amuse yourself and maybe find a "bug" in your set by testing your resistances. Remember that with only 100 ohms to test you must cut down your applied voltage, otherwise you will spoil the battery, burn out a milliammeter and not amuse yourself so much. This method is not applicable to the measurement of meg. (or million) ohms unless you have a very high voltage battery, and

Here's someone asking about charging wet H.T. accumulators again ! Mr. I. A., of Highgate, is lucky enough to have wet accumulators of 120 volts and D.C. mains of 100 volts. He wants to know how to get the 100-volt mains to push current into 120-volt accumulators. Of course, if he were to snap the positives and negatives together the accumulators would "charge ' the mains, his electricity meter would run backwards and the pressure in the boiler

THE GENERATORS FOR THE LONDON PROGRAMMES



then you must be careful of leakage currents. The resistance of the body can be a good deal less than a megohm, and catching hold of things may therefore upset readings.

The measurement of capacity and inductance is much more difficult and beyond the resources probably of a simply equipped laboratory.

I notice a tendency among my friends to use fuses in all high-tension leads. I, perhaps, have been careless in the past about this, but I am becoming more fuseconscious as time goes on. It is worth while, I think, when you are experimenting, or particularly when you are about to try a newly wired-up set, to get a flashlamp and connect it in the H.T. (+1 lead). People sell these things specially for the job.

at the power house would rise-(or perhaps not)-(and not for long, anyway !!!).

The way to do it.

The best thing to do is shown in my diagram. First split the accumulators in half, getting two banks of 60 volts. Then connect these through a lamp of suitable resistance value to the mains. Use an ammeter and choose the right lamp to allow the right charging current. Never charge an accumulator with a greater current than the makers suggest. You will find a label on your accumulator telling you the advisable charging current. Don't exceed it.

Of course, when the accumulator is charged the two halves should be put in series again for use as a 120-volt battery.

Been to Ulympia yet the Pye Superhets" Well, no, but I've seen the Pye Superhets "Good ? I think they're marvellous! That 6-valve portable superhet is the best way of spending 14 gns. I've ever known."

> "That's a battery set, of course. The A.C. version is more in my line. Only a guinea more."

> "And that automatic volume control-positively uncanny, isn't it ?"

> "But you've not been to Olympia ? How did you discover all this ?"

> "How did I discover it ? In my wireless shop this morning—when I went in to buy one !"

Pye Radio Ltd., Sales Organisation, Africa House, Kingsway, London, W.C.2

E.W.G.





THOUGH somewhat inclined to be atmospheric ridden, the few weeks prior

to the Exhibition have been amazing for long-distance reception so far as both the number of stations receivable and the volume with which they could be tuned in, were concerned.

A large variety of interesting events have been occurring in the DX world, and are still doing so. The Dutch 50-kilowatt longwave transmitter at Kootwyk, after running frequent tests outside programme hours, now takes over the Huizen programme transmissions after 4 p.m.

Received With Immense Volume.

This transmission is one that you should certainly try for—and if you try you will hardly help picking it up, for it comes in with immense volume. The 50-kiłowatt transmitter will probably replace Huizen altogether when the Lacerne Plan comes into force, and the power should be great enough to drown interference from Kharkov, which will share the new wavelength of 1,345 metres.

Huizen, by the way, recently carried out its three-monthly exchange with Hilversum. You are now hearing the latter's programmes on 1,875 and the former's on 296 1 metres.

It is, I know, apt to be rather confusing. What it amounts to is that on 1,875 metres you have either the 8.5-kilowatt Huizen or the 50-kilowatt Kootwyk giving the Hilversum programmes, whilst on 296-1 metres you have the Hilversum station, using 7 kilowatts up to 5.40 p.m. and 20

SAVING SHORTS WITH SHIELDED COILS

WHEN taking leads through the slots provided in the sides of screened coil covers, care must be taken to ensure that the wire is taken out in the form-of a gentle curve. Unless wires are taken out in this manner there is grave danger of the sharp edge of the can cutting through the insulating sleeving.



A tip which many users of multi-valve receivers with H.F. stages will find of value.



If this occurs the wire will probably come into contact with the earthed metal cover. Such contact may not be serious, but if the lead concerned is connected indirectly or directly to H.T. positive, the battery may be shorted with serious results.

kilowatts thereafter, which sends out the Huizen programmes.

The new Kalundborg station, which is capable of an output of 60 kilowatts, was opened on July 18th. The station would be strongly and well received in this country were it not for the appalling interference to which it is subjected.

Toulouse Again on the Air.

The 15-kilowatt Italian-Swiss station, Monte Ceneri, is working exactly on 1,153-8 metres, and there are Russian stations operating within a few metres. Kalundborg has tried operating

lower wavelength, but even so heterodyne interference is severe.

After a long period of silence Radio Toulouse is again making itself heard Readers may remember that the original 8-kilowatt station, for years one of the most strongly received of Continental transmitters, was burnt down early in the spring.

Though a new 60-kilowatt plant at St. Agnan has been ready since the year 1932 to come into immediate action, the French Government persistently refused permission

to broadcast. This permission has now been given, but solely on condition that St. Agnan shall limit its output to 8 kilowatts.

The programmes that you now hear come, therefore, from St. Agnan. The volume is excellent, and the quality is a vast improvement upon that of the old station.

Power Increases.

A good many of the new highpowered stations are taking over the programme services at the week-ends. In addition to them, not a few of the existing Continental stations seem to raise their power considerably at such times, and the result is that quite a number of stations that are rather feebly received during the rest of the week now come in with splendid volume at the week-ends.

Amongst the most notable are Genoa, Bratislava, Frankfurt, Hörby and Moravska-Ostrava. It is possible that in some cases increased depth of modulation accounts for the greater ranges achieved.

Munich's big transmitter has had a good many adventures during the summer, but it now seems to have settled down to a period of steady working and fine volume. Vienna's aerial is not yet quite completed, but the station is showing very greatly improved reception.

A particularly interesting station at the present time is Paris Ecole Supérieure on 447 l metres. This station shares a wavelength with a small Norwegian relay.

Effect of Summer Time.

Until recently the Ecole Supérieure could hardly ever be received without strong interference, but in this instance the summer-time effect has proved most beneficial. The interfering stations have become inaudible, and this Paris transmission is now clearly and well heard on most evenings.

On the long waves the Eiffel Tower can hardly ever be received now free from interference. To Kalundborg I have already referred, and Oslo is another station which is too often badly interfered with. Only at odd times can the Norwegian station be received without an accompanying whistle.

The trouble here is due to Russian transmitters. In addition to Huizen and

THE NERVE CENTRE



A close-up of the control board at the Marconibuilt super-power broadcasting station at Warsaw.

Kootwyk, Radio-Paris, Zeesen, Warsawand Luxembourg all provide first-rate, reception at any time, whilst Motala, though weaker than the others, can generally be tuned in at loudspeaker strength.

Budapest, at the top of the medium waveband, has now returned on most evenings to respectable, though not outstanding, volume. Vienna still varies consider-

ably, though passable reception is obtainable more often than not. Brussels No. 1, Florence, Prague, Langenberg and Lyons Doua are uniformly good.

For a long time Beromünster was clear of heterodyne troubles, but these have now returned and the station is seldom to be received well. When you do succeed in finding it clear of interference the volume and quality are excellent.

The Milan Experimental station on 453.2 metres shares the wavelength with no less than ten relays, but owing to summer-timeeffects the Italian station is sometimes to be heard with good volume and without serious interference.

Rome and Toulouse should never be neglected. Stockholm shows signs of improvement, though it is still not quite up to the mark. Belgrade and Madrid Union Radio are both to be heard on favourable evenings. Katowice varies greatly, but comes in well on certain evenings.

Strong Stations.

Leipzig and Hamburg are both strongly received. Lwow has hardly been heard at all for a long time, but I can chronicle its reappearance on some recent evenings. Strasbourg, Brussels No. 2 and Milan are always there when required. Brno is an elusive station, and I have heard little of him for a week or two now.

The Poste Parisien, though generally good, is occasionally heterodyned. Breslau has a good record throughout, and Göteborg is usually to be found.

FIRST RELEASES • NEW SEASON'S PROGRAMME

5



J.

G.E.C. Superhet 5 For A.C. and D.C. Mains **£14-14-0**

HIRE PURCHASE TERMS-Deposit £1.5.0 and 12 monthly payments of £1.5.0. (Release dates: A.C. Model August 21, D.C. Model September 11.)



G.E.C. Battery M.C.3 (including Batteries) **£5.17.6** HIRE PURCHASE TERMS-Deposit IO/- and 12 monthly payments of IO/-. (Release date : August 21.)



Advt. of The General Electric Co. Ltd., Magnet House, Kingsway, London, W.C.2

LUXURY SE

To LISSEN, LTD., Publicity Dept., Isleworth.

A'ddress

Please send me FREE CHART of the "Skyscraper." Seven Valve Superhet.

P.W. 134

Name.,.

CHART IN FULL COLOUR AND LAVISHLY ILLUSTRATED POST COUPON AND FREE GET YOUR COPY FREE

The MOST LUXURIOUS RECEIVER EV

SEVEN-VALVE SUPERHET

Lissen have published for this great new "Skyscraper" Seven Valve Superhet a most luxurious Chart which gives more detailed instructions and more lavish illustrations than have ever before been put into a constructional chart. It makes success certain for everybody who decides to build this set; it shows everybody, even without previous constructional experience, how they can have a luxury receiver and save pounds by building it themselves. A copy of this Chart will be sent FREE in return for coupon on the left or your radio dealer can supply you. Get your FREE CHART now !

ISSEM

OFFERED TO HOME CONSTRUCTORS

IN A SIX STAGE BAND PASS FILTER EXACT 9 K/C CHANNELS -AMPLIFIED AUTOMATIC VOLUME CONTROL CLASS *B" OUTPUT MOVING COIL SPEAKER Never before has there been any receiver for Home Constructors on such an ambitious scale as this new Lissen "Skyscraper" Seven Valve Superhet. It embodies every up-to-the-minute advance and refinement of the most luxurious factory-built superhets—it gives the constructor the opportunity to build a £20 receiver for less than half that price.

The circuit of the Lissen "Skyscraper" Seven Valve Superhet incorporates a 6-stage bandpass filter giving exact 9-kilocycle channels and therefore providing a standard of selectivity never before achieved by a home constructor's kit set and very rarely found except in laboratory apparatus. Amplified Automatic Volume Control is provided, a special valve for this purpose having been produced by Lissen for use in this receiver. The use of this Amplified Automatic Volume Control constitutes an entirely new experience in listening; no "fading," no "blasting"-you will find yourself enjoying every word of every programme, however near or however distant, without the slightest temptation to interfere with the receiver once you have tuned it. This is radio listening as it should te enjoyed 1 Lissen Class "B" Output through a new full-power Lissen Movingcoil Loudspeaker—glorious rich tone and majestic volume, actually more faultless in its reproduction than anything you ever heard from even the most powerful mains receiver, yet working economically in this Lissen "Skyscraper" from H.T. batteries. Tuning is something new in single-

H.T. batteries. Tuning is something new in singleknob control-in fact, not only single-knob control but single station tuning. You never need to think about separation. The 9kilocycle tuning peak of the circuit ensures "one station at a time " all round the dial, and the Amplified Automatic Volume Control adjusts the receiver automatically to provide the same volume from each transmission. This simplicity is the true luxury of listening-and this is the Luxury Receiver for Home Constructors.

XA

Price complete with Inlaid Walnut Cabinet and Moving CoilSpeaker £111-10S.



SEVEN VALVE SUPERHET



NEW TELSEN GOMPONENTS

The existing Telsen range is extremely compute hensive, but numerous additions have recently been made to it. I cannot possibly deal adequately with all of them at once, so I propose to take them in twos and threes. As was naturally anticipated, Telsen have



a c c o m plished excellent work in connection with "Class B" a m p l ification. Inasmuch as they have al-ways catered ways catered strongly for the battery user, we can regard that as quite inevitable.

As for the actual Telsen '' Class B''

It provides for four ratios: 1/1, 1'3/1, 2/1 and 2'6/1. The terminals are plainly marked, so that any of the ratios are at once available without reference to a chart. An excellent point, that.

An earthing terminal is fitted for earthing the core. The D.C. resistance of this choke is low, and approx-imates only about 200 ohms for each half-section. The total inductance is 18 henries, and the generous proportions of the component enable it to carry heavy currents without saturation being reached.

At 8s. 6d. it is a most attractive proposition, for, on test, we found that it gave very good results, close matching with various speakers of diversified characteristics and with various valves being easy to obtain. The Telsen seven-pin valve holder is equally

The Telsen seven-pin valve holder is equally satisfactory. It is based upon a clean, precision bakelite moulding and its sockets are positioned with

extreme accuracy. It takes any "Class B" or other such multi-pin valve smoothly and with efficient contact at every pin. Soldering tags are fitted in addition to hexagonally-

headed terminals



The Telsen variable ratio "Class B" output choke.

It must not be thought that the above Telsen It must not be thought that the above reisen components have been singled out because I consider them to be better than the many other new Telsen products The remainder maintain the same standard, as I shall show, when, in due course, I deal with them on this page.

NEW GRAHAM FARISH CHOKES

H.F. chokes tend to fall into two classes—those which can be employed for practically any task, including S.G. and superhet. operations which demand the highest technical qualities, and those which, while being perfectly satisfactory for many purposes, do not reach quite that level.

In the first category is the now well-known Graham Farish Twin Screen H.F. Choke. It is both screened and binoeular in construction and has no limits in its successful application. Even so it costs only 6d. 48.

Recently, however, Graham Farish have produced junior ver-

a junior ver-sion, still screened but not binocular which is known as the H.M.S. as the H.M.S. Screened Choke. Selling at the very reasonable price of 2s. 6d., it is com-pletely a de-quate for the anode circuit of a detector and equivalent positions. positions. It must not

be thought that this implies that a com-paratively in-efficient choke can be tolerated



The single type screened H.F. choke. Made by Messrs. Graham Farish, Ltd,

in such conditions. The Graham Farish Screened Choke definitely is a technically sound component, and it is also an exceptionally well-made article.

With its smooth bakelite base and polished screen it compares advantageously with the best radio gear made.

Stout nickeled terminals are provided and there is an earthing tag for the screen. I should explain that the "H.M.S." indicates High, Medium and Short, from which it will be gathered that this choke has a wide waveband coverage.

We have already tested it in connection with various "P.W." sets, and it has been found to function admirably.

THE R.I. AUTO-PARAFEED TRANSFORMER

Ten years ago Radio Instruments were making a very good L.F. transformer-so good, in fact, that, in my opinion, it was the best on the market. I know I simply had to use it in the famous "P.W." Combination set.

*-----

Recently R.I. have produced a transformer, the Auto-Parafeed, which provides sensibly straight-line amplification. It is fully representative of ten years of research and progress.

But-and this is the remarkable point-whereas that early R.I. transformer cost 25s, this latest one retails at only 6s. 9d., although the first was regarded as fine value for money in its time.

The Auto-Parafeed is the newest example of highpermeability nickel-iron L.F. transformer technique for parallel-feed circuits. R.I. are, of course, specialists in this particular branch of the art, and have done a great amount of pioneer work in it.

Popular Wireless, August 19th, 1933,

The Auto-Parafeed constitutes the culmination of this It is wonderfully compact, and its distinctive shaping is in keeping with its modernistic charac-teristics.

It is internally shielded, and is provided with only three terminals in-stead of the almost tradi-tional mini-mun of four for a transformer. This obviously is a valuable simplification I am glad to

note, too, that in the R.I. Auto-Parafeed



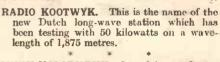
Auto-randeed there is only the one ratio. The transfor-mer can be connected up in several different ways, but in each case the 1 to

type

This is a departure which I can heartily commend. A voltage-amplification curve can convey little to any but an expert, whereas a curve plotting the actual magnification in decibels at various frequencies is easy to appreciate in terms of what one would actually hear because the decibel is a unit which represents directly the variations of sound-power

Intensities. All this is explained in the R.I. Auto-Parafeed leaflet, which I would advise readers to secure.

TWO NEW STATIONS



MINSK KOLODISTCHI. One of the new Soviet stations is working on 1,107 metres under the name Minsk Kolodistchi. The power rating is 35 kilowatts.

AUTOMATIC TONE COMPENSATION

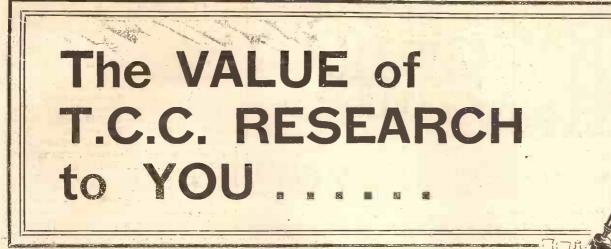
S will be remembered, Automatic Tone A Compensation or Balance made its

first appearance in the famous "P.W." "Airsprite." And it was largely owing to the incorporation of this novel and effective invention that that receiver occasioned considerable interest and praise from the British Radio Industry.

The "A.T.B." patent rights have now been acquired for a substantial sum of money by Marconi's Wireless Telegraph Co., Ltd., and will in due course be included in the British licensing "pool's" schedule.

It will thus be available for use by at least one hundred British manufacturers.

As will be known to all our readers, the inventor of A.T.B. is "P.W.'s" Technical Editor, Mr. G. V. Dowding.



MILESTONES IN RADIO HISTORY

- 1906 T.C.C. founded with factory operating solely on Condensers and artificial line for submarine cable work.
- 1914 T.C.C. introduce Mansbridge Condensers, and manufacture under original licenses.
- 1915 T.C.C. working on Condensers for War Office,
- to Admiralty-Air Service-etc.

1918

- 1920 T.C.C. manufacture heavy duty Transmitting Condensers.
- 1922 T.C.C. manufacture Power Condensers.
- 1926 T.C.C. contract with B.B.C. to supply Condensers for 2LO.
- 1927 T.C.C. discard Mansbridge type, and introduce Rolled Condensers using Aluminium Foil of higher conductivity—and greater reliability.
- 1928 T.C.C. introduce Dry Electrolytic Condensers of very high capacity for low tension smoothing.
- 1929 T.C.C. introduce Dry Electrolytics for 100 volt working.
- 1930 T.C.C. introduce Moulded-in Mica Condensers --the now famous "M" Type.
 - T.C.C. introduce Non-inductive condensers.
- 1931 T.C.C. introduce Wet Electrolytic Condensers. 1932 T.C.C. manufacture Dry Electrolytic High Voltage Condensers—(550v. peak). T.C.C. first to publish Surge Voltage ratings of
- paper condensers. 1933 T.C.C. research still building up data, still adding to its specialised knowledge so that Radio Technicians may have available not only a "pedigree" range of condensers, but a range ahead of time.



Turn to Special Booklet announcement on Page 678.

EVERY T.C.C. announcement has been a plain statement of fact-of achievement. No extravagant claims have been needed. Year by year T.C.C. research has been going on, large sums of money have been expended on pioneer work, the best brains employed. The T.C.C. efforts have been rewarded. Every development of note in condenser practice has emanated from the T.C.C. laboratories. The following facts provide the reason for the wonderful confidence held by set designers, serious experimenters and amateurs in T.C.C. Condensers.



THE TELEGRAPH CONDENSER CO. LTD., WALES FARM ROAD, NORTH ACTON, W.3.

so it picks up, in turn, each variation of light and shade and throws it on to a lightsensitive cell. The cell then produces corresponding fluctuations of electric current, which, after suitable amplification, is applied to modulate the carrier wave before radiation.

It will be observed that the introduction of the stepped mirror renders the use of a rotating disc quite unnecessary. Instead of having to employ a spiral series of holes to view the picture line by line, from top to bottom, the whole operation has been reduced to the simple to and fro movement of a single pivoted mirror.

A Tiny Mirror.

The size of the mirror is so small that it can be carried in one's waistcoat pocket. It is vibrated by a tiny motor taking a negligible wattage.

The speed of vibration is approximately fifteen times a second. At each swing the mirror traverses the whole of the light andshade values going to form the picture. It therefore gives a complete reproduction fifteen times a second, which is sufficient to give the kinematographic effect of motion.

At the receiving end the incoming picture signals are first applied to a Neon lamp to convert the electric currents into equivalent light values. The Neon lamp "flickerings" are then collected by a vibrating mirror and thrown on to a stepped mirror, which converts the "line" signals back into their original twodimensional, shape, in which form they are projected on to the viewing screen.

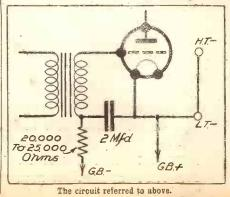
As the present B.B.C. television programmes are transmitted from a 30-line rotating-mirror scanner, the new Scophony receiver will, apparently, be adapted, for the time being, to meet these conditions.

CURING FEED BACK

SHOULD instability, due to feed-back in L.F. stages, make itself evident

in a battery-operated set (or H.T. eliminator and battery G.B.), even when the detector-anode circuit has been decoupled on conventional lines, the trouble is probably in the grid circuits of the L.F. valves. Decoupling here will almost surely effect a cure. Insert a resistance of approximately 20,000 ohms in the G.B. minus lead, and connect a fixed condenser of 2 mfd. between G.B. end of transformer winding and L.T. minus.

TRY IT YOURSELF



CARDEN SHIELS

Details of a quite novel method of television reception utilising an ingenious, vibrating mirror scheme in place of the ordinary rotating disc scanner.

A^S we have often pointed out, there is a definite limit to the size and definition of the picturës which can be transmitted by using a rotating disc type of scanner. And so far the results obtained by this method have fallen short of the point where the picture can be said to have any real and permanent interest-value.

Valuable work has, of course, been donewith the aid of rotating discs—in fact, the quality of the television programmes has been wonderfully improved as compared with the early attempts—but with it all, the best that has so far been accomplished is not quite good enough.

The Best System.

Recently the cathode ray has come to the rescue, and in our view it is still the most likely system to bring real television into the home. It is efficient and at the same time comparatively inexpensive and compact, and, above all, there are no mechanically-moving parts and no heavy motor. Reproduction is therefore free from exaggeration due to resonance. and the tube itself imposes only a negligible load on the circuit.

Cathode-ray scanning is effected by means of a stream of electrons which can be accurately controlled, and thrown over the viewing screen at a far higher speed than it is possible to obtain from a rotating disc. Now speed, so long as it can be accurately controlled, is the beginning and end of the problem in television. It means better definition and, in the end, larger and more attractive pictures, so for that reason we hold the cathode-ray system in high esteem.

At the same time, it is quite on the cards that there may be other solutions still to be discovered—in particular one which will be free from the disadvantages of the rotating disc and give much the same results as the cathode ray tube, possibly at less expense.

Very Ingenious.

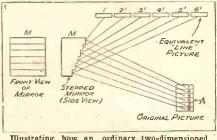
For this reason we are interested to see that Messrs. Ferranti are about to place on the market a new television receiver which operates on novel lines. The new set will be known as the Scophony receiver, and utilises—in place of the ordinary rotating disc scanner—a vibrating mirror arrangement.

The mirror is small in size and light of weight, so that it can be oscillated at a very rapid rate by a tiny motor driven by something less than one-tenth of a watt, whilst the receiver as a whole can be operated from any broadcast set capable of delivering an output of $1\frac{1}{2}$ to 2 watts.

The Scophony system of television covers transmission as well as reception. Its inventor is Mr. G. W. Walton, who has devoted several years to working out the details of a very original method of scanning. He has discovered, in short, that by using an "echelon," or stepped mirror, it is possible to reflect an ordinary picture so that it is automatically converted into a single straight line.

The idea is illustrated in the accompanying sketch. Light from the surface of the picture A to be transmitted is focused on to the facets of a stepped mirror (M). The angle of incidence is so

HOW IT WORKS



Illustrating how an ordinary two-dimensioned picture A is automatically converted into an equivalent "line of light" with the aid of the stepped mirror M.

arranged that the reflection from each step is thrown to one side. For instance, the top strip (1) of the picture reappears as shown at 1¹, whilst the next strip (2) is displaced to the position 2^1 , and so on from top to bottom.

Easily Achieved.

The result is that by using a stationary element—the stepped mirror—an ordinary two-dimensional picture is automatically converted into an equivalent "line of light" represented by the strips marked 1^{1} to 6^{1} . The light-and-shade values along the line of strips 1^{1} to 6^{1} are exactly the same as those of the original picture, but they are now arranged in a much more convenient form for scanning.

All that is required is to place a small vibrating mirror so that by a simple toand fro motion it traverses the whole line from 1ⁱ to 6¹ in one movement. In doing

THE BRITISH RADIOPHONE RANGE OF PRODUCTS

RADIOPAKS BAND PASS SUPER HET. R.F. SUPER HET. B.P. 2 R.F.

COILPAKS BAND PASS SUPER HET, 2 R.F.

I.F. COILS ALL-WAVE COILS

GANGED CONDENSERS SHORT-WAVE CONDENSERS SINGLE TUNING CONDEN-SERS.

SERS. SLOW MOTION DISC DRIVES (5 types) FIXED CONDENSERS

"CLASS B" TRANSFORMERS PICK-UPS POTENTIOMETERS RECEPTRU

O.M.B. SWITCHES VALVE HOLDERS "PUSH-BACK" CONNECTING WIRE ETC., ETC.



1

OLYMPIA STAND 118

SYEA

insist on

721

Whether you're building a new set or reconditioning your present one, you will find complete satisfaction only by using British Radiophone "matched perfection" components.

Radiophone Products have been tested by the foremost designers and found to be so vitally superior that practically every new set planned to-day includes British Radiophone components.

If you could see the wonderful care and skill with which these precision components are made and the exceptionally rigorous tests to which they are subjected in order to ensure they are matched to perfection, you would understand why British Radiophone has come to stand for "unexampled quality" in both the professional and private world of wireless. Ask your dealer or write for illustrated catalogue.

BRITISH RADIOPHONE, LTD., ALDWYCH HOUSE, LONDON, W.C.2

NOTES AND NEWS (Continued from page 685.)

Giraffes and Telephone Wires.

EROM American sources I have received the news-and it is news-that owing to the giraffes in Kenya Colony rubbing their necks against the telephone



wires and thereby causing "static" interference with telephone conversations, the P.M.G. has ordered all the poles to be lengthened by three feet.

A pretty story -but I'll not believe it till the

P.M.G. in question confirms it; he is in England now, and maybe I'll be able to ask him. Anyway, I'd like to know where Kenya is to find the money for the pole replacement.

Radio and the Italian Hop.

'ENERAL BALBO has reported to Mussolini that the Italian flying squadron on its hop to Chicago re-

ceived valuable assistance from radio, especially during the most difficult section of the flight over the Atlantic. It is, there-fore, gratifying to learn that the Marconi organisation provided that assistance by fitting six deep-sea trawlers to act as contact vessels with the squadron throughout the Atlantic crossing and to give wirelessdirection-finding services as requiredservices for which General Balbo telegraphed his thanks.

SHORT WAVES

The B.B.C. is searching for comedians, but so far has not invited the co-operation of Scotland Yard.— "' Punch."

The wife of a popular American broadcaster has obtained a divorce on the ground that he said he was fonder of the wireless than of her. It would, of course, be unfair to blame him without knowing what the wife sounds like.

A wireless invention enables a piano to be

used as a londspeaker. This really is no help, because when the piano is not being used as a londspeaker it can still be used as a piano.

Our contemporary, "Modern Wireless," recently described a wireless receiver which had been specially designed for use in a motorcar.

There is no truth in the rumour, however, that this set will enable the motorist to pick up pedestrians with even greater ease.

Come into the garden, Maud ! And watch the spinach grow. It puts on an inch per day By the use of radio.

My celery sticks all blanch When the wireless "aunties " sing; And the scarlet runners well, They run like anything !

The B.B.C. Scores a Hit.

LTHOUGH I fully agree with Mr. Garry Allighan that, in general, women's voices do not come well over the "mike" for speech, the appoint-ment of the B.B.C.'s lady announcer tickles me enormously. Here Mr. Allighan goes and gets a "Punch" poem written about his defence of men's " mike " voices, and then-the B.B.C. promptly retorts by engaging a lady as a full-blown announcer, in London, too.

I thought the. B.B.C.- was out gunning after Mr. Allighan, for he has been trying to incite Fleet Street to "get all het up " about the B.B.C.'s alleged competition with the Press.

Broadcasting in India.

T is reported that the B.B.C. has offered to lend to the Indian Village Welfare

Association, for ever, if necessary, the Swansea transmitter. What the I.V.W.A. will do with it if

it ever gets to India I cannot predict, but I do hope that none of the spirit of the B.B.C. will go with it.



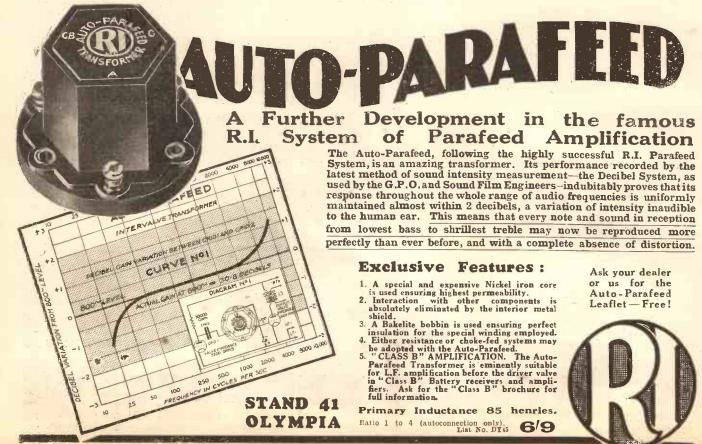
The villagers of India need food, clothing, shelter, sanitation, medi-

cines and protection from Brahmins, usurers-and Ghandism. If the old Swansea hook-up can provide those-O.K. ! The villagers do not want Indian music, Indian folklore or Indian politics. They just want to live in comfort, health and safety-as Indian peasants,

A Few Schoolboy "Howlers."

"TIMBRE is wood in large quantities."

I "Resonance is where you live." "Syntony is what they play at Queen's Hall." "Radio relay is getting (Continued on page 734.)



The Advertisement of Radio Instruments Ltd., Croydon, Surrey. Telephone: Thornton Heath 3211.



SUPERCHARGED

MORE and more *power*; that is the demand of the modern radio set. And no battery is so densely packed with power as the Grosvenor.

For, by the Grosvenor process, MERCURY protects the all-important zinc cells against corrosion. So long do the cells last that, to use them up, they are crammed with extra chemicals by hydraulic pressure.

That is why Grosvenor batteries give such astonishingly long life. For sheer valuefor-money, try Grosvenor next time, and see for yourself !

MERCUR means ENORMOUSLY INCREASED LIFE

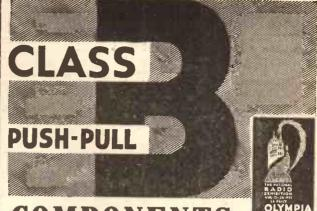


Also long-lasting Grosvenor Mercury Batteries for Torches, Pocket and Cycle Lamps. Grosvenor Mercury Batteries are made in three grades for every Radio need.

Grosvenor Red Line	5/6 to 11/-
Grosvenor Brown Line	6/- to 15/6
Grosvenor Blue	7/- to 20/-

GROSVENOR ELECTRIC BATTERIES, LTD. 2-3, White Street, London, E.C.2. Works: Walford, Herts.

Phons : Metropolitan 6866 (3 lines). Grams : Grobatcoy, Ave, London.



COMPONENTS STAND 85

A range of tested components ensuring maximum results from Class B amplification.

The Input Transformer, D.P.40

(1) gives good amplification of low notes because of its high primary inductance.

(2) prevents grid current distortion by employing a lowresistance secondary.

(3) permits accurate matching of the Class B and "Driver" valves by means of alternative ratios.

The Output Choke D.P.42 gives a choice of three ratios, making the matching of the Class B valve and loud-speaker an easy matter.

Write for free illustrated literature.

Varley



CLASS B INPUT TRANSFORMERS

Primary inductance: 28 henries with 2 m/A. D.C. Maximum primary current: 6 m/A. D.P.40 Ratios 1.5:1 & 1:1 D.P.41 , 1.5:1 & 2:1

Each 11/6

(Plus 1/6 nett royalty.)

D.P.42 CLASS B OUTPUT CHOKE

Ratios: 2.5:1, 2:1, and 1.5:1. Inductance 10 henries per half primary with 33 m/A. D.C. D.C. resistance: 350 1.3/6 ohms. PRICE 1.3/6 (Plus 1/6 nett royalty.)



Advt. of Oliver Pell Control Ltd., Kingsway House, 103, Kingsway, London, W.C.2.

NOTES AND NEWS

(Continued from page 732.)

wireless without a receiver." "Selectivity means being able to pick up what you want." (Ha !) "Potential is something which is not now but will be some day, like a man's wife before she is married but only engaged." (Again Ha!) "The B.B.C. is the firm which supplies the wireless with music sometimes." (That sometimes is priceless !)

"The Regional programme is the one that does nothing whilst the Natural is giving out the news."

Telegraphs Taboo.

"HE grand-daughter of Samuel Morse relates that in the 1830's, while Morse was lecturing on telegraphy, he was



told by an Ohio school-teacher that he might use the school for lecturing, but not on subjects like the telegraph or railway, which the teacher described as " impossibilities and rank infidelities." After referring

to the complete

absence of any mention of those devices in the Scriptures, the teacher asserted that "they are devices of Satan to draw immortal souls down to hell." So when you are tempted to telegraph to your wife on the wedding anniversary-don't risk it !

A Good Start.

WAS interested to learn that a radio club has been organised in connection

with the Nottingham Corporation Passenger Transport Social and Athletic Society. A week after the club came into being it had a membership of some 100 to 120.

Its Hon. Sec., Mr. S. W. Kinch, 41, Bracknell Crescent, Whitemoor Estate, Nottingham, would like to know of any radio clubs within a 30-miles radius, so will their secretaries kindly take action? "P.W.'s" best wishes to the new enterprise.

"P.W." Circuits Appreciated.

WE are the fortunate recipients of a

steady flow of letters expressing appreciation and goodwill, so that, in referring to one in particular, I must say at once that I have not selected it because its bouquets are of unusually deep purple or anything so cheap. E. T. (Maida Vale, W.) is a radio enthusiast of 1911 vintage -before some of us were born. I judge from some of his feats of reception that he is as slick with a handful of components as a conjurer with a pack of cards.

But instead of charging about with his chest out he recollects that "P.W." contributed the basic features of his circuits. Also he pays a tribute to the work of W. L. S., which, he says, is really fine. Sir, your letter is fine, too, and we are grateful for it.

Hats off to the Scots.

WONDERFUL people and a wonderful land ! Hospitable and generous to the guest. Hence the current jokes about their meanness !

MILLIAMPS

Ease.

Rapidity and

with

teste d

OHMS

-1.200.000

n. -10,003 -60,000

to

0

101

On my recent holiday, I was much struck by the keenness of an old crofter who had brought up seven sons in his little cottage, where he himself was born 75 years ago. He had a crystal set. I examined it and pronounced it-inaudibly -" terrible." He listened mostly to talks, and was very interested in currency matters-therein a true Scot.

He said that his youngest was roadmending, but aiming at Edinburgh University! This accounts for the MacDonalds, Barries, etc.

The Ball At His Feet.

SO Danny Malone, the almost down-andout, has the ball at his feet, begorra ! May he kick it wisely and in accordance with the rules of the game.

He landed here not many months

ago, unemployed, wanderer of 8 slack waistcoat. Now he is on gramophone records, he has been booked for the Astoria Circuit, Theatre. Stoll's Manchester, Liverpool and Ireland, and is going to



take singing lessons in France under a teacher of Continental fame. People say that this is a dull and unromantic world, but Danny Malone can contradict that from his own recent experience, and probably many others could do likewise.

Moral: A man isn't out till he's buried.

ARIEL.

More than anything, you've wanted this



TRADE MARK

OLYMPIA

STAND No.

ACCURATE TESTING ! That has been practically impossible hitherto, except with high-priced instruments. But now the AVOMINOR provides an expert's instru-ment for everyone. It is an entirely new departure : ment for everyone. a small self-contained moving-coil combination testing instrument giving accurate readings ! The AvoMinor is a smaller counterpart of the world-famous Avometer. It has a similar degree of accuracy and provides similar testing facilities.

It measures nine different ranges of D.C. milliamps, volts and ohms—with the use of only one pair of leads. It tests all types of receiving valves—all radio resistance measurements, your H.T., L.T., Grid Bias, and Mains or Eliminator voltages. With the AvoMinor you can make any and every test with rapidity, case and a degree of providing urgebries before of precision unobtainable before.

The AvoMinor is light and compact, being 4" x 3" x 13". Each instrument is complete in

a handsome case, together with pair of leads, interchangeable crocodile clips and testing

prods

Arome

BRITISH MADE

MILLIAMP C---6

0-39

0 - 123

VALTS

0-12) 0----300

Obtainable from all radio dealers. Made by the makers of the famous Avometer.

If you do not visit .Olympia. write for fully descriptive pamphlet. THE AUTOMATIC COIL WINDER & ELECTRICAL EQUIPMENT CO., LTD., Winder House, Douglas St., London, S.W.1 Telephone : Victoria 3405-6-7

tamous

COMPLETE



DUBILIER RESISTANCE EVERY IS INDIVIDUALLY

 Osborn Super Acoustic Baffle Board, Preventa 90% speaker worry. Any size hole cut free. 184 × 187, 3/: 244 × 244 5/: 307 × 307, 8/: 364 × 244 5/: 307 × 307, 8/: 366 × 366, 11/3. Car-riage paid U.K. SEND FOR FREE SAMPLE.
 RADIOLYMPIA STAND 202

 TESTED AND PACKED CHAS. A. OSBORN (Dept. P.W.), Regent Works, Arlington St. New North Rd., London, N.1. Tel.: Clerkenwell 5095. Showrooms: 21, Essex Rd., Isling-ton, N.1. Tel.: Clerkeawell 5634.

DUBILIER CONDENSER CO. (1925) LTD., DUCON WORKS, VICTORIA ROAD, NORTH ACTON, W.3

WRITE FOR CATALOGUE.



All Editorial communications' should be addressed to the Editor, POPULAR WIRELESS, Tallis House, Tallis Street, London, E.C.4.

All inquiries concerning advertising rates, etc., to be addressed to the Sole Agents, Messrs. John H. Lile, Ltd., 4, Ludgate Greus, London, E.C.4. The constructional articles which appear from time to time in this journal are the outcome of research and experimential usork carried out with a view to improving the technique of wireless reception. As much of the information given in the columns of this paper concerns the most recent developments in the radio world, some of the arrangements and specialities described may be the subjects of Letters Patent, and the amaleur and the trader would be well advised to obtain permission of the patentees to use the patents before doing so.

QUESTIONS AND ANSWERS

COMPONENT VALUES RECOMMENDED BY THE B.B.C.

J. L. K. (Haverfordwest) .--- " On a separate sheet attached I am enclosing a one-valve circuit which has been given to me with the assurance that it was designed by the B.B.C. as being specially effective in this district for the reception of the West Regional. "The circuit itself is one which seems to feature nothing novel unless it is in the values

of the components. But I wish to make some inquiries about these.

First, the aerial lead goes to one of three terminals, marked respectively A1, A2 and A3. A1 is joined internally to a '0001-mfd. fixed condenser, and A2 is joined to the other

terminal of this, as well as to another fixed

the other side of this and of the A2's -0001 go to the tuning coil and condenser and to the

"A3 is connected to a '0002-mfd. fixed, and

"The capacity of this latter is given as '0001

mfd., instead of the usual 0002 or 0003; but

there is nothing unusual about the tuning.

which has a switch shorting out the long-

wave windings. However, another unusual value is the grid leak, which is 1 megohm, instead of the 2 generally indicated.

mentioned above. What I want to know is :

two of which are connected to condensers of

"(a) Why three different aerial terminals,

"(b) Why are grid leak and condenser

"The rest of the circuit is exactly as usual, with differential ('0003) reaction, so my queries are confined to that part of the circuit

condenser of similar value.

grid condenser.

identical value

******** DO YOU KNOWthe Answers to the following Questions?

mended ?

sharper tuning.

the Answers to the following Questions?
There is no "catch" in them; they are just interesting points that crop up in discussions on radio topics. If you like to try to answer them you can compare your own solutions with those that appear on a following page of this number of "P.W."
(1) If a current of one milliamp flows through an anode resistance of 50,000 ohms, what is the voltage dropped across the resistance?

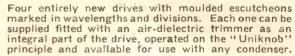
- resistance ?
- (2) Which European station is to be per-mitted to use a super-power of 500 kilo-watts under the Lucerne Plan?
- (3) If a honse is lighted with D.C., and its hamps serve to trickle-charge an accumu-lator, does the charging add anything to the electric-light bill?

If it is placed on the A2 terminal, a -0001-mfd. condenser is placed in series with the aerial, and the other 0001 and the 0002 mfd. are both out of circuit

circuit. If, on the other hand, the aerial lead is placed on the A1 terminal there will be txo = 0.001-mfd. fixed condensors in series with it. And two = 0.0005 mfd. scries will give an effective capacity of 0.0005 mfd. So the three aerial terminals have the effect of altering the capacity in series with the aerial—A1 giving = 0.0025 mfd. in series, A2 giving = 0.001 mfd., and A3 giving = 0.002 mfd. (The use of a variable condensor would, of course, provide intermediate values of capacity as well.) (Continued on enga 728)

(Continued on page 738.)

.. from the NEW POLAR range of **CONDENSERS** and **DRIVES**





values lower than those usually recom-

Regarding (a), the object is to provide for different

Regarding (a), the object is to provide for different aerials and varying selectivity requirements, as well as for the reception of long waves if desired. For although the set has been given as being specially suitable for use in the West Regional area, it makes provision for the reception of Daventry 5 X X. On long waves the idea is that the aerial lead should go to the A3 terminal, which joins the aerial to the grid coil through a .0002-mfd. condenser-a common arrangement. On medium waves the aerial lead can be used on either A1 or A2 to obtain sharper tuning.



Standard Model "All-in-One" only, as shown

Radiometer, for Battery Sets here. Price

De Luxe Model, for Battery. Sets, Electric Receivers and Mains Units. Price -

RADIOTORIAL **OUESTIONS AND ANSWERS**

(Continued from page 736.)

As regards (b), the values of the grid leak and grid condenser have always been varied a great deal in practice; and although it has been more or less conventional to use a 2-meg. leak with a fairly large grid condenser of 0002 or 0003 mfd. capacity in sots designed largely for long-distance reception, there are theoretical advantages in using lower values when fairly short-distance reception is the object. The quality should be a little better than that given by the more commonly used valves while the sensitivity may be a little less. No doubt both theso considerations had weight with the B.B.C. engineers when stating the values for this set, which is primarily a local-station design. You will find full particulars of the recommended coils, etc., for the circuit in the B.B.C.'s free pamphlet "Receiving the West Regional Transmitter." which can be obtained on application to any B.B.C. station, or from Broadcasting House, London.

CUTTING OUT THE SCREENED-GRID STAGE OF A METAL CHASSIS ALL-ENCLOSED RECEIVER.

J. D. (Otley, Yorks) .- "Last year I was fortunate enough to win the district prize for the maximum amount of new business obtained. And it took the form of a magnificent

wireless set. "There are five valves in all, with moving-coil loudspeaker in a beautiful cabinet, and the amount of pleasure it has given is beyond the amount of pleasure it has given is beyond telling. But then bad luck came along, illness, etc., and the last straw was an accident to the

set which has put it out of use. "What happened was that, while the back was off (the only time it was ever opened !), my little boy kicked a broom, and the handle full full force on the first S.C. value smashing fell full force on the first S.G. valve, smashing it to atoms. Nothing else was injured in any way, because all the works are out of sight inside the metal chassis.

TYPE PM AA

"What with doctor's bills, etc., I can't afford to get it put right with a new valve at once, but I am told I might be able to use the

"Is this possible, to one who knows nothing about the working of the set? Unless it can be easily and safely done I would prefer not to attempt it; but if you can explain how a simple alteration could restore the set, in some measure, although it is one valve short, I should be very pleased."

HOW IS YOUR SET GOING NOW?

GOING NOW? Perhaps your switching doesn't work properly? Or some mysterious noise has appeared and is spolling your radio reception? Or one of the batteries seems to run down must faster than'tormerly? Whatever your radio problem may be, remember that the Technical Queries Department is thoroughly equipped to assist our readers, and offers its unrivalled service. Full details, including scales of charges, can be obtained direct from the Technical Queries Dept, POPULAR WIRELESS, The Fleetway House, Farringdon Street, London, E.C.4. A postcard will de. On receipt of this an Application Form will be sent to you post free immediately. This application will place you under no obligation whatever, but having the form you will know exactly what information we require to have before us in order to solve your problems. LONDON READERS, PLEASE NOTE : Inquiries should NOT be made by 'phone or in person at Fleetway House or Tallis House.

You will probably find that the following altera-tion, which can be carried out very easily indeed, will meet the circumstances completely. Procure a 0002-unid. pre-set condenser, mount it inside the back of the set, and join your aerial lead to one of its terminals. Then connect its other terminal to the lead which previously went to the terminal on top of the bulb of the first S.G.

(There will be another lead going to this, which is to be left in place.) Switch on, and if necessary readjust the new pre-set condenser for better selectivity. The set should work very much as before, but with reduced power, of course. Also, if you had an aerial inpat control, this will be inoperative under the new conditions. But in effect you will have cut out the circuit of the broken valve.

When this is eventually replaced, you must simply revert to the original connections.

"CLASS B" EXPERIMENTS.

G. L. C. (Norwich).—"At the moment 1 am toying with the idea of 'Class B,' and I was going to hook up with ordinary trans-formers instead of the special ones, when I realised that it would probably be 'no bon

realised that it would probably be 'no bon because of the arrangement of the windings and high resistance as compared with a special 'Class B' transformer. "All the same; I wondered about the multi-ratio types, as I believe I could borrow one or two of them to try if it is a promising line to investigate. Any hopes ?" If you can get one of the multi-ratio type with which it is possible to approximate to the conditions required for "Class B," there is no reason why you should not try.

required for "Class B," there is no reason why you should not try As a matter of fact, another reader who has tried this wrote to us from Lincolnshire at the same time as you did, and as his letter is an uncommonly, helpful and interesting one we are reproducing it below for the benefit of all who are wondering about the possibilities of such an experiment.

The Editor, POPULAR WIRELESS. Dear Sir,—Many of your readers are no doubt experimenting with "Class B." For the last few days I have been awaiting the arrival of a "Class B" output transformer, and during the wait I have managed to carry on in the following way: " My previous transformer gave 4 ratios of 10, 20, 35 and 50 to 1. I realised that the last three ratios could be used by connecting the anode leads to the 20:1 and 50: 1 terminals and the H.T. + to the 35:1. This gave an equal balance between the two anodes and H.T. + Of course, the spare winding on the primary is not desirable, but apparently it has no very harmful effect on results. In fact, I am (Conlinued on page 740.) (Continued on page 740.)

PERFECT MATCHING AT LAST Seventeen ratios for power and pentode. Four ratios each for Class B or QPP without alteration. Accurate adjustment instantly to CEIVER the correct optimum load for any output under any working conditions. That is why it is solely specified for the "Popular Wireless" "Olympia Super."



Whiteley Electrical Radio Co., Ltd., Dept. P, Radio Works, Mansfield, Notts. Irish Free State Distributors : Kelly & Shiel, Ltd., 47. Fleet Street, Dublin.

LECTRO LINX LTD., 79a, ROCHESTER ROW, S.W.1.



Showrooms: 24, Hatton Garden, London, E.C.1.

RADIOTORIAL QUESTIONS AND ANSWERS (Continued from page 738.)

wondering what will be the difference when the proper transformer arrivés. Perhaps some of your readers would like to try this before going to the expense of a proper transformer.

It may not be technically correct by any means, but it has delivered the "goods" all right when normally I should have been devoid of the B.B.C.'s programme

programmes, Incidentally, may I hand a bouquet to your staff on their cathode-ray television receiver? I agree that this is the most likely means of furthering good television results, With all good wishes.

Yours sincerely, LEONARD C. HODGE.

4, Tunnard Street, Boston, Lines.

IS THIS A RECORD?

K. W. B. (Woodland Place, Merthyr, South Vales).---" At about 2.30-3.0 Sunday morning Wales).-I picked up an American station just under London Nat. wavelength, 261.3. "I want to know if other readers have had

this station and noticed the gain in strength as the morning grew older. Do you know that I had him definitely up to 5.20, when all the night clouds had rolled away ? "The last thing I had out of him was the

THE ANSWERS	
TO THE QUESTIONS ON PAGE 736 ARI GIVEN BELOW.	E
(1) V=R×I, and in this case R=50,000 ohm and I==001 amp., so V=50.	S
(2) Moscow.	
(3) No. There is no extra current, so there is no extra charge. DID YOU KNOW THEM ALL?	s

landing of Mr. Wiley Post. the round-the-world flier. He landed at 3 minutes to 12. His wife also was there. It was a Columbia station, and it called himself, W C A G. "Is this a record ?"

Congratulations, K. W. B. Although yours is not a record, it is certainly a great piece of work to pick up an American station on ordinary wavelengths at

up an American station on ordinary wavelengths at this time of the year. It is, of course, comparatively easy on the short-waves below 50 metres or so; but a great many people still do not believe that it is quite possible, under good conditions in the late or small hours, to do what you have done on the ordinary wave-lengths lengths.

Defects in the wiring of a receiver, or those arising from faulty components, may often be detected by a very simple series of tests with a loudspeaker (or phones) and a dry cell. One tag of the londspeaker or 'phone lead should be connected to one terminal of the dry cell, and two flex leads should be connected, one to the remaining tag and the other to the remaining terminal of the dry cell (a flashlamp battery is quite satisfactory). These two flex leads, if now touched lightly together, will produce a strong double click in the 'phones or loudspeaker, one click when they make contact with each other and another when they are separate again.

Separate sigain. They may thus be used for testing for continuity in leads, etc., since the loud double click is ample evidence that everything is satisfactory.

****** "P. W." PANELS. No. 132. MADRID, UNION RADIO. The Madrid Union Radio station works daily on 424.3 metres from 8-9.30 p.m., and also (except Monday nights) from 11 p.m.-1 a.m.

The distance from London is 786 miles. Opening signal, Siegfried's bugle-call theme from the opera. " Siegfried.

Closes down with " Buenas noches, Senores ; hasta manana."

This has been a singularly good summer for long distance reception, and a great many readers have actually succeeded in getting not merely N. America, 3,000 miles away, but S. American stations like Buenos Aires, which are roughly twice as far distant of the States. as the States !

So you must try again for these, or for somewhere even further, before you can claim a record. Good hunting !

HOW TO CARRY OUT SIMPLE TESTS. M. G. (West Worthing) .- " Now that the holiday is over and the pocket is beginning to recover, I thought of raking up the old set, but I feel sure it wants a good overhaul. (My sets, even the new ones, never go right off the

mark, like some lucky people's.) "Last year you explained to a correspondent how to carry out simple component tests with a battery and loudspeaker. Could you do the same again, as I have forgotten the method ?"

SEE THE SOLON

DEMONSTRATED AT

Radiolympia

A fault on the coilholder, for instance, such as a break between the terminal and the plug or socket to which it is connected, may now easily be detected, since, if one flax lead is connected to the terminal and the other to the side of the holder to which the terminal should make connection, absence of the double click is positive evidence that the component is faulty.

On the other hand, if one of the flex leads is connected to the socket of the coilholder and the other to the plug, if a double click is heard there is a short circuit across the holder.

Short circuit across the holder. Similar tests may be made with valve holders, both for testing for a connection between each terminal and its socket and for testing for short circuits between the sockets. Variable condensers may also be tested by this method, a short circuit between the plates giving rise to the usual loud double click, which should not be present in the usual way. It is a course essential to see that all leads are

It is, of course, essential to see that all leads are removed from the components under test, and also that no coils are in position in the coil sockets when these are tested.

See the

ONLY

Set building made easy

Those usually tricky soldering jobs can be cleanly, easily and surely done by electric soldering. Simply plug into a tamp socket, switch on and in four minutes the SOLON is ready for use?



If your local dealer does not stock SOLON, please send us his name and address.

W.T.HENLEY'S TELEGRAPH WORKS COLTP

DEPT. Y.L.7. HOLBORN VIADUCT, LONDON, E.C.I





THERE seems no end to the development

of wireless parts; component is added. to component, control upon control is embodied, until a standard of performance is reached that is armour plated against criticism except upon the highest theoretical grounds.

This elaboration is, it is hoped, not becoming frightening to the more timid among constructors. Whatever may be the case, I am offering one small opportunity towards simplification which will not reduce in any way the performance of the set.

Here it is : Do you know that grid hias on the first L.F. valve of a det. 2 L.F. receiver may be quite unnecessary ? This isn't true universally, but it may be true if you are using a valve which possesses unusual gridcurrent characteristics.

We apply grid bias for, among other reasons, the purpose of preventing a flow of grid current through the grid-filament path, i.e., through the transformer second-When, therefore, ary or grid resistance. under Det.-2 L.F. conditions, you consider that the signal on the grid of the first L.F. valve may not exceed 1-5th of a volt, it is obvious that the valve could be operated at zero bias if grid current did not flow until the grid becomes more than 1-5th of a volt positive. This, in fact, is the case with certain valves; grid current does not flow until the grid becomes about $\frac{1}{2}$ volt positive.

Information of this character is not a'ways available in the makers' catalogues, so I have been unable to make a complete list of such valves. The Mazda H.L.2 and one or two others in the same list may be noted.

With the Mazda H.L.2 in an intermediate L.F. stage, grid bias is unnecessary so long as the signal does not exceed 1 volt, and the grid resistance can be taken direct to filament negative.

It may be thought that $\frac{1}{2}$ volt on the grid does not represent a very useful signal, but wait a moment-and watch how it grows ! The amplification of the valve is 30 times; therefore the voltage across the primary of a transformer in its anode circuit will be $\frac{1}{2} \times 30 = 15$ volts. If the transformer stepup is 3 times, the peak voltage on the grid of the output valve becomes 45! Good enough, isn't it ?

You will see at once that if you need only a 9-volt signal on your power it is necessary only to have 1-10th of a volt on the first L.F. grid. This, of course, is true only with the amplification and transformer ratio mentioned.

There is one point that should be remembered : a valve should not be used in this way, without bias, unless its impedance is at least 18,000-20,000 ohms, otherwise the anode current may be 2 or 3 milliamps and above the economical value.

I should, perhaps, add that with mains valves grid bias is always necessary in amplifying stages, as grid current flows "early" in these types.

C. J. D.



With

8/-

order

With

With

8/3

order

With

With

5/9

order

With

5/-

order

With

With

7/6

With

6/-

order

(P.W. 19/8/33)

ELECTRADIX BARGAINS

0--7 5 0.



Reno

50 RANGES with the DIXONEMETER An Ideal RADIO OUTFIT £ 4: 19:6 MICROPHONES UNIT

DIX - MIPANTA

A wonderfully versa-tile Moving-Iron, Multi-range portable or panel meter for

A.C. or D.C.

THREE RANCES OF **VOLTS:** .5 v. 0-150 v -300 v. (3 scales).

Used for Milliamps reads :

0-121 m/a. and 0-75 m/a.

A 2-Guinea Tester for 19/6





OUTSTANDING EXHIBITS AT OLYMPIA

(Continued from page 795.)

eliminate atmospheric and chemical effects, Loewe high-vacuum resistances are fused into glass tubes, the connecting wires being joined integral with the resistance element to ensure perfect contact. They are obtainable in a range of values from 1,000 ohms to 10 megohms with capped or wire ends. Thoular paper condensers are another branch of the firm's activities, these handy components bearing a similarity to grid leaks as regards shape and being available in capacities of from 00005-mfd. to 01-mfd.

·01-mfd

•01-mfd. Badiogram enthusiasts will be interested in the Lowe pick-up and built-in volume control. No rubber is employed for cushioning the armature of this model, and its high sensitivity renders it suitable for use with quite small sets.

MARCONIPHONE CO., LTD.

MARCONIPHONE CO., LTD. Stand No. 77. Just as the name of that great piencer Marconi is indelibly linked with the history of vireless development, so the word Marconiphone has become closely identified with all that is good in the reception of entertainment by radio. The Marconiphone programme for next season is an ambitious one, extending as it does from a compact two-valve battery receiver with built-in londspeaker, selling for something under five pounds, to a magnificent de-luxe seven-valve superhet radiogram for A.C. mains. Both mains and battery users are equally well cattered for, the particularly interesting model 260 incorporating the latest development in battery-set design, including a multi-mu S.G. stage, power-grid detector and dual-pentode output operating on the mains of only 9 m. The aleventer bash-guil system. The multistorted output is 1-3 watts in return for an H.T. current consumption of only 9 m. Included in the all-elevetic models is a four-valve sidogram for A.C. or D.C., as well as five- and seven-valve superheterodynes for A.C. working. Two of these receivers are provided with automatic volume control, and are fully representative of the sidogram for A.C. or D.C., as well as five- and seven-valve superheterodynes for A.C. working. Two of these receivers are provided with automatic volume control, and are fully representative of the signest standard of design.

nignest standard of design. In the accessory section are a selection of quality loudspeakers and the well-known Marconiphone-pick-up, the excellence of whose response curve enables it to do full justice to every type of recording. Marconi valves need no introduction, and the fact that they are so widely used in commercial radia is

Marconi valves need no introduction, and the lact that they are so widely used in commercial radio is in itself sufficient guarantee as to their efficiency and reliability. The latest development in Marconi valve technique is the M.H.D.4, which has been specially developed for automatic volume-control circuits.

circuits. Combining two diode rectifiers and a triode ampli-fler in one bulb, this valve fas great potentialities. And in dealing with valve progress one must not forget the Marconi "Cakkin"—the famous all-metal unbreakable valve which marks the first change in the basic principles of valve design since the earliest days of radio. A visit to this stand is an education !

MULLARD WIRELESS SERVICE CO., LTD.

 MULLARD WIRELESS SERVICE CO., LTD. Stand No. 71.

 The Mullard exhibit is a very attractive one, and hisplays the complete range of valves made by this one of valves made by this covers every concelvable type of receiving as well as large transmitting valves, the exhibit fully justifies the word comprehensive on the exhibit fully is required.

 Model and the exhibit is required.

 The advantages of "Class B" amplification are exploited to the full with this valve. While con-suming only 2 smp. from the L.T. baltery it is apable of delivering a very generous power output with maximum economy of H.T.

 The figure of the exhibit searce enced grid valve of the P.M.12M., a new multi-inst sereened grid valve of the encircumant were associated series of the exhibit searce. There are the two sereened-grid valve or comparison of the extension of the exhibit searce of the exhibit searce waive technique. There are the two sereened-grid valve technique. There are the two sereened-grid the searce the periodes, the V.P.4 and S.P.4. The first of these neutring a considered the exhibit searce and the periodes, the v.P.4 and S.P.4. The there of the theore on the periodes the searce of the periodes of the these neutring a considered the searce of the periodes the theory of the theorem one one of the periodes the theory of the periodes the theory of the periodes the theory of the theorem one of the periodes the theory of the periodes the theory of theory of theory of the periodes theory of the periodes

nuke possible a very high stage gain.

MULTITONE ELECTRIC CO., LTD.

A few years ago it was the aim of practically every designer to achieve a perfectly straight-line response on the low-frequency side of the set, irrespective of the characteristics of the loudspeaker or H.F. amplifier.

Mowadays we know better. We realise, for instance, that selective-tuning circuits are responsible for a loss of "top," and that loudspeakers are often improved by adopting some system of tone correction. But just how this tone compensation could conveniently and efficiently be applied by home

constructors was something of a problem until the tone-control transformer ploneered by Multitone's appeared on the market.

appeared on the market. This particular transformer operates in con-junction with a graded potentiometer, the shape of the response curve, and therefore the amount of amplification given to the various musical notes, being dependent upon the setting of the potentiometer knob

NEW LONDON ELECTRON WORKS, LTD.

NEW LONDON ELECTRON WORKS, LTD. Stand No. 167. There is a truism in radio that the use of a really good aerial saves a valve. And the practical proof of this can readily be obtained by trying a given set first op an efficient aerial and then on one to which little or no care has been given in the crection. Even though you may not be able to crect the ideal aerial, there is no excuse for not doing the best you can in the space available. But before you can do this you should provide yourself with first-class materials.

materials.

Insternate. On Stand No. 107 will be found everything for the aerial. There is the ever-popular "Superial" for those who prefer insulated wire with its advantages of easy handling and erection, as well as the Electron high-grade copper aerial wire.

OLDHAM & SON, LTD. Stand No. 123. The discriminating battery user will find his needs well catered for at this stand, an additional attraction being the new insured life scheme covering all Oldham accumulators. Under this scheme the "O," "C.L." and "Plus" type accumulators will be covered for two years, and the H.T. accumulators for 24 years. In the event of failure within the specified period, resulting from any defect in manu-facture, a replacement will be made at a fraction of the list price corresponding to the number of months" use. use

use. Oldhan H.T. accumulators are improved for next year. The filling plugs and end terminals have been redesigned, while the special system of unit construction and air spacing prevents surface leakage, thus giving longer service and less frequent recharging recharging.

ORMOND ENGINEERING CO., LTD. Stand No. 99.

Stand No. 99. Ormond exhibits embrace moving-coil and armature loudspeakers, variable condensers, a compact transformer of the nick-liron type and the firm's popular slow-motion controls. The moving-coil loudspeakers are available in permanent magnet and energised forms and as chassis or cabinet models. The friction-control condensers and the handsome logging drum dial are much in evidence, in addition to the substantially constructed differential-reaction controls and solid dielectric condensers.

OSRAM VALVES Stand No. 92. The degree of perfection achieved by the undern valve has caused the listener rather to take things for granted. Yet the most painstaking research, elaborate machinery and skilled testing are necessary to ensure the present high standards of constancy and reliability.

and reliability. A visit to the research laboratories of the General Electric Co. at Wembley or to the M.O. valve factory at Hammersmith would immediately reveal the vast amount of work that is carried on "behind the scenes."

amount of work that is carried on "behind the scenes." Osram valves are, of course, familiar to every radio enthusiast, and the continual search for ways and means of improving existing types or of developing new ones is reflected in the outstanding display on the firm's stand at the Radio Exhibitor. There is the 2-volt battery series incorporating the famous Wembley filament, and in the indirectly heated class the comprehensive range of mains types suitable for A.C. and D.C. mains operation. In fact, it is perfectly true to say that there is an Osram valve uitable for any position in any circuit. But the greatest development in valve technique since the inception of broadcasting is undoubtedly the "Catkin." This all-metal valve, which is to all intends unbreakable, is an Osram product, and visitors to the Exhibition will have the opportunity of examining the various types on the Osram stand. And they should make a special point of meeting the "Catkin," which by virtue of its construction has certain definite advantages over the glass bulb valve. Mist the stand, and you will see for yourselves ono of the most outstanding achievements in radio. PHILIPS LAMPS, LTD.

PHILIPS LAMPS, LTD. Stand No. 81. The superinductance principle is a feature of all Philips' receivers and is, in fact, unique to that firm. One of the advantages of sets employing this method is that neither oscillator nor reaction control of any kind are employed, and it is therefore im-possible for the set to give rise to re-radiation or heterodyne whistles. Among the range featured by this enterprising

Among the range featured by this enterprising concern are battery and all-electric A.C. and D.C. models,

models. The superinductance four-valve receiver for battery operation has a special current-control valve which, by its automatic action, affects a consider-able economy in the cost of high-tension battery renewals. A moving-coll londspeaker is fitted as standard and sockets are provided for a gramophone pick-up and additional speaker. There are also (Continued on next page.)



OUTSTANDING EXHIBITS AT OLYMPIA

(Continued from previous page.)

two highly efficient all-electric designs, available in A.C. and D.C. versions, the model 634 possessing automatic fading compensation and a station identification chart, giving the tuning positions of nearly 100 stations accurately logged.

nearly 100 stations accurately logged. PYE RADIO, LTD. Stand No. 73. The attractively priced Pye exhibits include a complete range of superhet. portables and superhet. receivers for use with external aerials. These include models for battery, A.C. and D.C. mains operation. In addition there is a "straight" portable which sells at a very moderate price. The new P./B. six-valve portable superheterodyne is remarkable value at 14 guineas, featuring as it does a "Westeetor," a "Class B" output stage, giving an output (undistorted) of 14 watts, a moving-coil loudspeaker and automatic volume control. Another specially interesting receiver is the hattery radiogram, giving an output of 1 watt from its quiescent push-pull stage in return for an average H.T. consumption of approximately 8 m/a. With regard to the mains sets, in this category there is a wide choice of types, each of which em-bodies the most up-to-date radio practice. The model S, for example, is a single-control six-valve superheterodyne, with band-pass tuning and a power-pentode output valve having an undistorted output of 2 watts. In common with the other Pye re-ceivers the tone quality is exceptionally good, and there is capable of giving first-class entertainment RADIO GRAMOPHONE DEVELOPMENT CO., LTD.

from a very large number of stations. **RADIO GRAMOPHONE DEVELOPMENT CO., LTD.** Stand No. 79. Teatured on this stand are do-luxe receivers of essentially modern design. The twelve-valve all-electric AC. superheterodyne radiogram will delight the hearts of the multi-valve enthusiasts. The provide the multi-mu first detector, triode siz tuned band-pass circuits, followed by a double-diction atomatic state, having is tuned band-pass circuits, followed by a double-diction atomatic state. The enthusiaste, having is tuned band-pass circuits, followed by a double-diction automatic volume control. The LF, amplifier utilises resistance-coupled push-pull coupling, and the output is 6 watts. There are also super-heterodyne radio-gramophones utilising seven and up to 3 watts and 12 watts respective. The radio-gramophones can be supplied with or without automatic record-changing mechanism.

RADIO INSTRUMENTS, LTD. Stand No. 41. The R.I. exhibit this year should be more popular than ever, and home constructors should seize the opportunity of getting acquainted with the firm's entirely new production—the Auto-Parafeed trans-former former.

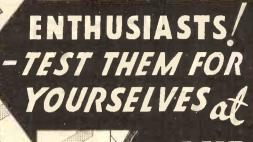
This component is designed solely for auto-connection, and therefore has three terminals only. Using a nickel-iron core and internal shielding, the Using a mekei-iron core and internal shielding, the Auto-Parafeed has a primary inductance of 85 henries and a voltage ratio of 1-4. The response curves for the instrument employed under the makers' recom-mended conditions are exceptionally good, and visitors to this stand should make a special point of asking for literature dealing with the Auto-Parafeed Parafeed.


Ot asking to hereache dealing with the Addo-Parafeed. Other hew lines include smoothing- and output-filter chokes possessing excellent electrical char-acteristics. The Audirad is now presented in a new and improved form. The D.C. resistance has been reduced to 500 ohns while maintaining the high inductance and current handling qualities of, the original model. There is also a third terminal which permits the L.F. and H.F. choking systems to be used either separately or together. The new aerial and tuned-grid coils which Messrs. R.I. are introducing contain cores made from a special fron-dust alloy known as "Micrion." Each unit is effectively screened, and a contributory factor to the high efficiency is the use of litz wire for the medium-wave windings.

REPRODUCERS AND AMPLIFIERS, LTD. Stand No. 44. Acoustic efficiency is not the only essential feature in the design of loudspeakers. Precision workmanship such as can be achieved solely by the correct applica-tion of sound engineering principles is of equal importance. The R. & A. range of speakers comes within this category. They are definitely first class, both in workmanship and acoustic efficiency. The permanent magnet de-luxe model is a particularly good speaker, one of its features being a built-into-the-chassis six-ratio input transformer. As a protection against

one of its features being a built-into-the-chassis six-ratio input transformer. As a protection against rough handling the cone has a chronium-plated grille in front. This particular model is called the "Victor," and is priced at 70s. Another value-for-money model is the popular "Challenger," a permanent magnet moving coil, which will handle up to 3 watts of undistorted energy and yet is sufficiently sensitive to work well

(Continued on next page.)





(shown above) Standard Permanent Magnet Model Type 254 supplied in sealed dust-proof bag and fitted complete with universal transformer. Price £1:17:6

THE

If you don't already own a Magnavox speaker or one of the many kinds of sets in which they are standard equipment, now's your chance to hear loudspeaker reproduction at its best by Magnavox. You will then understand why manufacturers fit them, why Radio Journals recommend them and why enthusiastic constructors buy them. A complete range of mains energised models, Dualcompensated pairs, and Permanent Magnet models can be seen and heard.

AND AMONGST OTHER THINGS

See the new Benjamin range of valve-holders, switches and transformers and the many, many famous circuits in which they have been specified and successfully used.

RENJAMIN

ROAD.

TARIFE




N.17.

LTD.

(Illustrated) the Benjamin Driver Transformer for use with all types of circuits and valves. Price 10s. 6d.

TOTTENHAM,

ELECTRIC



HEAYBERD MAINS TRANSFORMERS

Keen constructors will be interested in the display of Mains Transformers, Chokes, and other mains components on the Heayberd Stand-Number 16, Olympia. Many new models are available, including transformers for the latest Westinghouse Rectifiers H.T.12 and H.T.13, new Step-up transformers for conversion of mains and special transformers for build-ing Battery Charging plants. Typical mains units constructed from Heayberd components will be shown, and complete Handbooks with diagrams will be available.



MONARCH OF THE MAINS.

For those wishing to convert, with a minimum of trouble, their present battery sets to All-Mains, there will be Complete Mains Units in attractive metal casesready to switch on ! Heayberd Mains Units are not cut or skimped in any All units are individually built by way. Specialists-using only the finest-British materials. You are invited to closely examine the method of construction and see for yourself the exceptional smoothing circuit, the sturdy components used and the elaborate safety precautions. Then you will appreciate why all Heavberd Mains Units carry a Three Years Guarantee. You will also be able to see the Home Accumulator Chargers, Assembled Kits and Portable Amplifiers, If you are unable to visit the Show, send 3d. stamps for a completely new edition of "Mains Power for Your Radio." F. C. HEAYBERD & CO.,

10, FINSBURY ST., LONDON, E.C.2. **HEAYBERD MAINS** UNITS AND KITS



OUTSTANDING EXHIBITS AT OLYMPIA

(Continued from previous page.)

capable of handling inputs up to 2 watts.

SIEMENS ELECTRIC LAMPS AND SUPPLIES, LTD. Stand No. 31. The main feature of the imposing Siemens exhibit is, of course, the well-known "Full of Power" radio battery. The battery-unit cells are produced by special automatic machinery, designed and constructed by Messrs. Siemens at their Woolwich works, the ordinary type of machinery for making batteries not being suitable for the "Full of Power," The voltage characteristic on load of these batteries is remarkably good, and the construction of the cells is such that a long and useful life is ensured.

SOUND SALES, LTD, Stand No. 213. Specialists in transformers and chokes, the main outstanding features shown by this firm include a complete series of Sound Sales transformers ranging from the smallest H.T. 5 Westinghouse model at 12s. 6d. to high-voltage models having outputs of 1000-1-1000 volts at 250 m/a for use with G.W.1 rectifiers rectifiers

In addition, the new "Class B" unit is prominently displayed. This unit, which, together with its patented adaptor; is priced at 55a. makes the task of converting a battery receiver to "Class B" a very simple one

The firm are marketing a full range of "Class B," components, including a "multi-ratio transformer with tapped primary at 10s, and a special "Class B" output transformer at the same price:

SOVEREIGN PRODUCTS, LTD.

SOVEREIGN PRODUCTS, LTD. Stand No. 101. The Sovereign exhibit 4s a comprehensive one, comprising, in addition to the existing well-tried and popular components, a number of new lines following the very latest practice. The Universal Screened Coil is a highly finished product sultable for use with S.G. receivers of modern design. For "Class B" auplifiers there is a driver transformer in two types, either 1-1 ratio or multi-ratio, and a: "Class B" output choke with ratios of 1-1, 1-5-1; and 2-1. Those who require a good volume control are catered for by the "Junior" model, which is a scientifically constructed component obtainable in values ranging from 10,000 ohms to 2 megohms.

STANDARD TELEPHONES AND CABLES, LTD. Stand No. 96. The display on this stand embraces the compre-beneive range of "Micromesh" valves, including the latest types of high-frequency pentodes and double-diode triodes. The outstanding feature of the "Micromesh." valve is the close and extremely rigid spacing of the electrodes, which ensures high mutual conductance with a remarkably low noise level. These valves are designed for battery and mains operation, and can be relied upon to maintain their efficience yover yery long periods. An interesting feature on this stand is the Standard Cathode Ray Oscillograph, which is shown in operation.

operation.

THE TELEGRAPH CONDENSER COMPANY, LTD. Stand No. 98. This famous firm of specialists, whose activities cover every conceivable type of fixed condensers, has on view a wide variety of paper, mics, and electrolytic condensers of all denominations and working voltages

electrolytic condensers of all denominations and working voltages. Backed with the experience of nearly a quarter of a century, T.C.C. condensers are used by the Admiralty, G.P.O. and cable companies of the world.

Special interest attaches to the dry and aqueous electrolytic condensers, which include a small tubular dry type for grid-bias filter purposes, and the well-known 8-mitk aqueous model for smoothing in mains sets.

mains sets. The type 87 paper condensers are also displayed, this particular model being suitable for continuous working at voltages up to 450 and capable of with-standing surges up to 650 volts.

TELSEN ELECTRIC CO., LTD. Stand No. 88. As might be expected, this progressive and enter-prising concern is showing an extensive variety of up-to-date receivers, components and accessories, covering every phase of radio reception. Numbered among the exhibits are the latest Telsen iron-cored screened coils, which employ an iron-dust core enabling the dimensions to be reduced without sarrificing efficiency. These colls are available ingly or as twin- and triple-matched units The "Class B" apparatus are a driver transfor-mer, obtainable in two ratios, and very moderately.

(Continued on next page.)

Popular Wireless, August 19th, 1933.

LET'S CLEAR THE AIR!

- THOUSANDS OF LISTENERS com-plain that Interference prevents enjoyment of Wireless Programmes.
- THOUSANDS OF HOTEL KEEPERS cannot entertain their guests with wireless without liability for copyright fees.
- THOUSANDS OF D.C. SETS are rendered valueless when mains are changed. This may happen to you at any time without compensation.

NEARLY SIX MILLION LICENCE HOLDERS are without organised represen-tation and protection

RADIO MUTUAL is seeking legislation to combat Interference and the abolition of all unfair restrictions and anomalies. It represents and protects Wireless Licence Holders.

Negotiations are being carried on with regard to these matters by RADIO MUTUAL, and progress will be advertised in this paper.

EVERY LICENCE HOLDER SHOULD SUPPORT THIS WORK AND SHARE IN ITS COST

RADIO MUTUAL means personal service to you. If Wireless disappoints you, tell us about it. Become a subscriber to-day by sending a Postal Order for two shillings to

RADIO MUTUAL LTD. 17, King Street, St. James's, London, S.W.1

You are invited to quote your Receiving Licence Number.



OUTSTANDING EXHIBITS AT OLYMPIA

(Continued from page 744.)

priced at 8s. 6d., and a "Class B" output choke and transformer also selling at 8s. 6d. So extensive is the range covered that it is impossible to do more than to touch briefly upon a few main outstanding lines

lines. Apart from the iron-cored coils and "Clase B" apparatus, however, other components which call for special mention are the screened H.F. chokes, avail-able in all-wave and short-wave types, a well-made solid-type 7-pin valve holder, the high-voltage electrolytic condensers, reaction, differential and series aerial condensers, as well as tubular condensers and resistors. and resistors.

and resistors.
An example of Telsen thoroughness is to be seen in the high-voltage electrolytic condensers, which are supplied with a special bracket and terminal to facilitate mounting.
The popular Telsen mains units are much in evidence, and include an H.T. unit and L.T. charger for A.C. mains, giving an output of 28 m/a at 150 volts, together with a D.C. unit with the same output characteristics. The price of the A.C. unit is \$4 17s. 6d., and of the D.C. unit 35s.
Fulfilling, as they do, every home-constructor requirement, Telsens are assured of even greater success during the coming season.

VANDERVELL, LTD., C. A.

VANDERVELL, LTD., C. A. Stand No. 228. In purchasing an accumulator the first essential is solid reliability coupled with economy of inpkep. Any of the batteries on the C.A.V. stand will give you this, and more. Realising that the life and trouble-iree working of an L.T. accumulator are dependent upon the care with which the charging is carried out, Messers. Vandervell provide their radio batteries with a recessed panel on the side of the glass case so that, in addition to the owner's name, a record of the charging dates can be written.

Moreover, these excellent batteries have a device which indicates the state of discharge and a neat metal carrier which cannot become dislodged when carrying.

carrying. VARLEY (OLIVER PELL CONTROL, LTD.) Stan1 No. 85. A visit to this stand is well repaid. Varley's are a firm to whom progress is a watchword. It seems only a short while ago-actually it amounts to a matter of years—that the concern produced thefr -Square Peak " band-pass coil units. A few months back came the Nicore tuning coils -high-efficiency inductances having metal cores, with a permeability factor greatly in excess of air, the resulting coll being definitely one of low-loss characteristics and a very marked improvement on the ordinary air-core variety. Now Varleys have made another step forward by producing a permeability tuner. This is, of course, y no means new to " P.W" reuders, since the first set ever to be described, employing this form of tuning, appeared in the July 8th issue of POPULAR WHELESS. of tuning, WIRELESS,

or cumpg appeared in the July 5th issue of POPTLAR WIRELESS. Apart from the "Nicore" coils and the perme-ability tuner, Messrs. Varley's exhibits include "Class B" components and a compensating L.F. transformer, especially suitable for use in the A.T.B. circuit, due to "P.W.'s." Technical Editor, Mr. G. V. Dowding, Assoc. I.E.E. Another item that should not be missed is the the new Varley superhet radio-gramophone with automatic volume control This model has five valves in addition to the rectifier. As we go to press, we learn that the firm is prc-ducing two entirely new components. One of these is a Nicore A.V.C. unit and the other a compensating R-C. coupler, both of which will be on view at the stand.

stand.

stand. VINCE BATTERIES Stand No. 105. The well-known Lion series of British-made dry batteries are on view on this stand. Amongst the special types for radio are high-tension and grid-bias batteries, the former being available in 60-, 100-, 108- and 120-volt units, the prices ranging from 4s, 6d. for the 60-volt battery to 9s. for the 120-volt unit unit

unit. For grid bias there are 9- and 16-volt batteries, provided with tappings at 14 volts and retailing at 10d. and 1s. 4d. each respectively. All constructors who power their sets from dry battery H.T. sources should pay a visit to Stand 105, where may be seen batteries for all wireless purposes.

(Continued on page 746.)

A PRACTICAL HOME-STUDY COURSE IN RADIO reads to a recognised Certificate and "A.M.R.T.I." We guarantee success and give introductions. Send P.C. for Free particulars to— Radio Training Institute of Great Britain, 85. New Oxford Street, London, W.C.1.

RADIO SUPPLIES Send your list of Radio needs for our quotation; Kits, Parts, Sets, etc. Everything in Radio stocked, prompt delivery. 7 days' approval. Cata-logue free. Taylex & Standard Wet H.T. replace-ments stocked. P. TAYLOR, 9, GROVE ROAD, BALHAM, S.W.12

now compare for PRICE !

GU KNOW HERRANTI OUA

Ferranti recently introduced the Class B* Speaker Amplifier-a complete stage of Class "B" amplification combined with special NEW P.M. MOVING COIL Speaker.*

Its instant and phenomenal success was due in no small measure to the speaker, which affords reproduction of exceptional brilliance and faithfulness over a wide range of frequencies.

This speaker is now available separately in two forms; Model M5, without transformer, and MST with multi-range transformer to meet all normal needs.

For the thousands of critical listeners who have believed that, hitherto, a low price involved too great a sacrifice in quality of performance, this new Ferranti speaker will prove of exceptional interest.

MODEL M5 without Oulput Transformer.

MODEL M51 with Transformer suit-able for Ordinary Power Valve, Super PowerValve, Pentode, or Class "B.

Price 30/-

Only

37)

COIL

PARTEX

Address

Name.

10 VING

Price 37/6 CLASS "B" SPEAKER AMPLIFIER.

Complete with Valve, 84/-Without Valve, 70/-Attractive Modern Cabinet

for above 35/-

SPEAKER

FERRANTI Ltd., HOLLINWOOD, LANCASHIRE London : Bush House, Aldwych, W.C.2.

rill take its place at STAND No. 74 at Olympia (also Sland No. 38 at the Scottish National Radio Exhibition, Glasgow), atong with the full range of the world-famous Ferranti Speakers.



CHOOSE AT OLYMPIA--THEN COME ΤO ET us take your old Set or components in PART EXCHANCE for New Season's Radio -NEW KITS, NEW ACCESSORIES, OF PART KITS-in fact, any RADIO APPARATUS you choose from OLYMPIA. Best quotations and fullest allowance given. Balance pay-





By moulding the Plastape aerial along your picture rail, you have virtually what is an "invisible aerial."

Plastape Earth, in the same way, makes an equally neat and professional job of earthing

PRICES : your set.

AERIAL complete with fixing staples, 30 ft. 3/6d. EARTH complete with fixing staples, 30 ft. 2/6d. In three colours to match your decoration



SPEAKERS REPAIRED, 4/-LOUD

COUD SCLARENS REFAIRED, 4/-(Blue Spot a Speciality, 5/-).
 Transformers and Headphones, 4/-, Elundnators, Mains Service, Trade Discount. Clerkennell 9069.
 E. MASON, 44, EAST ROAD (nr. Old Street Tube Station), LONDON, N.1.

CHARGING WITHOUT MAINS Thousands are charging their own accumulators, why don't you f "TONIC" trickle-charger Kits keep two-volt accum-ulators fully charged. Ideal for remote districts. From 7]-, postage 94. Full particulars, stamp. WILLIAMS, Netherend, Cradley, Nr. Birmingham.

GOODBYE TO DRY BATTERIES!



and Permanent. No charging required. Guaranteed. Standard required. battery spares stocked.

Wet H.T. Battery Co., 26, Lisle St., London, W.C.2



Pages. "ENGINEERING OPPORTUNITIES." is a 250. Page Hand-book showing the possibilities of various Engineering Carrers. It shows clearly and definitely the way in our tachgone branch of Engineering. Among a tost of other things, it outlines -Home-study Courses in all branches of Civil, Mech. Elec., Motor, Aero. Wireless and "Talkie" Engineering, and shows the easiest way io pass A.M.I.C.E. A.M.I.Mech.E. I.E.E., A.M.I.A.E., M.I.M.T., G.P.O., Matriculation, Civil Service, and other Examinations. Send, for your copy of "ENGINEERING COSL BRITURE INSTITUTES." to-day-FREE of my cosl. BRITURE INSTITUTE OF ENGINEERING TECHNOLOGY, 10 SHARKSPEARE HOUSE, 23/32, OXFORD ST, LONDON

PLEASE be sure to mention " Popular Wireless " when communicating with Advertisers. Thanks!

OUTSTANDING EXHIBITS AT OLYMPIA

(Continued from previous page.)

and, in fact, every purpose for which a dry battery is required.

WESTINGHOUSE BRAKE AND SAXBY SIGNAL CO., LTD. Stand No. 32. The name of Westinghouse is familiar to everyone, and immediately brings to mind the ubiquitous dry rectifier so intimately associated with the firm's activities. As might be expected, metal rectifiers of every conceivable type are to be found on the Westinghouse stand. There are the new high tension units. H T 12 and

Westinghouse stand. There are the new high-tension units, H.T. 12 and H.T. 13, which may be seen for the first time. The H.T. 12 is to supersede the H.T. 6 and H.T.-7, and gives an output of 200 volts 30 milliamps, so that it is very suitable for the smaller mains sets or for exciting field-energised londspeakers. The H.T. 13 has been specially designed for " Class B" and Q.P.P. working, and, like the H.T. 12, sells for 17s. 6d.

WHITELEY ELECTRICAL RADIO CO., LTD. Stand No. 128 and No. 129. On these stands are to be found the well-known "W.B." moving-coil loudspeakers, a three-way change-over switch and various "Class B" com-ponents, including "driver" and output trans-formers, an output choke and seven-pin valve holder holder

The new "Microlode" series of permanent-magnet moving coils are of particular interest. There are the P.M.6, a junior instrument incorporating the "Microlode" feature with a 61-in. cone, and the Mansfield magnet system. Next, the P.M.4 A, a medium-priced speaker, the P.M.2 A. an extremely sensitive unit, and finally the P.M.1 A, which can handle an ontput adequate for a small hall. All these speakers are available in cabinet or chassis form, and are quality instruments in every respect. Another Interesting exhibit is a "Class B" unit for adapting an ordinary receiver for "Class B" working. It is made in chassis form, and can be mounted either in the set or speaker cabinet as desired. Two types can be obtained, one for the smaller types of "B" valves, the other for heavy-duty work. for heavy-duty work.

WILKINS & WRIGHT, LTD. Stand No. 20. First-class workmanship and long life are two of features of "Utility "components. In particular does this apply to the excellent ganged condensers bearing the firm's trade mark, every one of these condensers having its sections carefully matched to less than 1 per cent (or within 1 mmfd.), and pos-sessing the qualities of absolute rigidity and perma-nent stability. For example, heavy gauge steel is employed for the chassis, and each partition is rivered at six independent points. Stiff steel spindles smooth action, and the condensers have three-point bearings to prevent any likelihood of frame

WINGROVE & ROGERS, LTD. Stand No. 93. This firm are better known by their famous trade mark, "Polar." As makers of precision com-ponents, notably condensers, they have long been among the leaders. "The view of the well known "Polar."

among the leaders. The existing lines, such as the well-known "Polar" Star gang condensers and drives, the "Compax" solid dielectric and popular pre-set types, are being continued. These are components that have well stood the test of time, and their accuracy and sound workmanship assure for them a steady market. Among the new lines to be seen are the "Star Minor" range of gang condensers, full-vision drives, some special short-wave condensers, and the latest type of "Unl-Knob" 2-gang condenser.

WRIGHT & WEAIRE, LTD. Stand No. 1. Foremost among the Wearite exhibits are the new "Nucleon" inon-core coils. These are screened dual waveband units with clearly marked lettering recessed into the control knob to indicate the waveband to which the set is adjusted. The ter-minals are essentially practical, and numbers are provided to facilitate wiring up. Other Wearite components include heterodyne filters, cutting off at approximately 3,500 and 5,000 cycles, mains transformers of the input voltage selector type, H.F. chokes, volume controls and switches.


switches




Popular Wireless, August 19th, 1933.



FOUR-SQUARE Model De Luxe P.M.M.C. Speaker. Equipped with high cohalt content Magnet. Employs entirely new system of Cone mounting, eliminating all undesirable resonances. Extreme sensitivity with full. Bass response gives performance in the highest class.





Got Your Copy Yet ?

Answers FOOTBALL ANNUAL is packed with facts and figures indispens-able to the "Soccer Fan." All the All the English League Fixtures arranged under Club Headings, Cup Tie Dates, International Matches, and details about new players are given clearly and concisely, and there is space for you to fill in the results of your team's matches throughout the season.





The I.C.S. Radio Courses cover every phase of radio work, from the requirements of the youth who wishes to make wireless engineering his career to the main who wants to construct and maintain a broadcasting set for his home.

The Radio industry is progressing with amazing rapidity. Only by knowing thoroughly the basic principles can pace be kept with it. Our instruction includes American broadcasting as well as British wireless practice. It is a modern education, covering every department of the industry of the industry.

OUR COURSES

Se 150

Included in the I.C.S. range are Courses dealing with the Installing of radio sets and, in particular, with their Servielng, which to-day intimately concerns every wireless dealer and his employees. The Operating Course is vital to mastery of operating and transmitting. There is also a Course for the Wireless Sa'esman. This, in addition to inculcating the art of salesmanship. provides that knowledge

art of salesmanship, provides that knowledge which enables the salesman to hold his own with the most technical of his customers.

We will be pleased to send you details of any or all of these subjects. Just fill in, and post the coupon, or write in any other way, stating which branch of Wireless interests you --the information you require will be forwarded at once.

International Correspondence Schools, Ltd., Dept. 161, International Buildings, Kingsway, London, W.C.2.

Without cost, or obligation, please send me full reformation about the Courses I have marked X


D COMPLETE RADIO

- T RADIO SERVICING
- T RADIO EQUIPMENT
- RADIO SERVICING AND SALESMANSHIP WIRELESS ENGINEERING

Name. Age.

- WIRELESS OPERATORS' П

Address.....



I think I dealt with this in these Notes some little time back; but for the benefit of those of you who may not be familiar with the electrolytic condenser, I should explain that the very large capacity is due to the extremely small distance which separates the " plates."

You may remember that the electrolytic condenser is in principle similar to an ordinary "dry" cell; that is to say, it contains electrodes and an electrolyte, and is moist but does not contain free fluid-in the sense that the fluid cannot be shaken out of it. When a potential is applied to the terminals it tends to drive current through the "cell" (as we may call it), and this immediately "polarises" one of the electrodes.

Polarisation.

By "polarising" I mean that a film of gas, such as hydrogen, is produced up against one of the electrodes, and this prevents the current from getting through. This film forms one of the "plates" of the condenser, and as it is separated from the metal electrode by an exceedingly small distance-almost infinitely smaller than any distance we could get in a mechanicallymade condenser—the capacity is correspondingly large. You know that the capacity of any condenser *increases* as the distance separating the plates is decreased.

Use the Right Way Round.

Incidentally, the fact that the operation of the electrolytic condenser depends upon the formation of this layer of gas shows you why it is that the condenser must be used only one way round. If alternating current is applied to it the gas film will be alternately made and destroyed, and current will get through the condenser, causing chemical action. The same thing will happen, only much more so, if D.C. potential is applied the wrong way round.

A Salt Earth.

I often get letters from readers asking me various questions about how to make a chemical earth, whether these earths are of any use, and so on, so I think I had better say a few words about it now.

The chemical earth can be a very useful type of earth indeed, especially in cases where you are bound to rely upon an artificial earth (I mean as distinct from ncold waterpipe connection), and also where in such cases there is a tendency for the soil to be dry.

(Continued on next page.)



The new Blue Spot range represents, in our opinion, the finest value in loudspeaker units available. The Pick-up has been further improved and the price reduced. New Season's Models delivered from stock.

- NEW BLUE SPOT 99 PM MOVING-COIL UNIT, with transformer, Cash price .22/19/6, or 5/- with order and 11 monthly payments of 5/6.
- NEW BLUE SPOT 45 PM MOVING-COIL UNIT, with transformer. Cash price £2/5/-, or 5/- with order and 9 monthly payments of 5/-
- BLUE SPOT 66 R UNIT, with large cone and chassis, (The most sensitive balanced armature unit made.) Cash price now £1/18/-, or 5/3 with order and 7 monthly payments of 5/3.
- NEW BLUE SPOT 62 PM MOVING-COIL UNIT, including transformer, built into high-grade cabinet. Cash price £3/7/6, or 6/3, with order and 11 monthly payments of 6/3.
- **EW BLUE SPOT PICK-UP.** Including built-in volume control. Cash price £1/15/-, or 5/- with order and 6 monthly payments of 5/8. NEW
- ALL OTHER BLUE SPOT MODELS SUPPLIED ON SIMILAR TERMS.●

ELIMINATORS

These M.P.R. Eliminators are of sound design and construction and are fully guaranteed. Please note the prices.

- M.P.R. ELIMINATOR, Model A.C.3. Output 28 milliamps, 3 H.T. tappings. Cash price £3/-/-; or 6/- with order and 10 monthly payments of 6/-.
- M.P.R. ELIMINATOR, Model A.C.2. Output 22 milliamps, 3 H.T. tappings. Cash price £2(10/-, or 5/- with order and 10 monthly payments of 5/-.
- M.P.R. D.C. ELIMINATOR, Model D.C.2. Output 25 milliamps, 3 H.T. tappings. Cash price £1/10/. or 5/- with order and 5 monthly payments of 5/7.

"CLASS B" UNITS

- FERRANTI "CLASS B" SPEAKER AMPLIFIER, consisting of moving-coll unit, "Class B" amplifier and valve. Beautifully made. Cash price &4/4/-, or 10/- with order and 11 monthily payments of 7/6.
- and 11 mounty payments of 7/-, including Cossor valve. This unit, plugged into your set, will give you all-mains volume and quality of reproduction. Ready for immediate use. Cash price £2/11/6, or 7/- with order and 10 monthly payments of 5/-.
- Interesting descriptive leaflets of all the above will be sent on request. All goods carriage paid to your door.
- To avoid delay, will customers kindly send first payment with order ?
- We can supply practically all radio goods shown at Olympia on easy payment terms. Quotation will be sent on request.





If you want quality, if you want reliability, if you want perfect performance, you MUST choose Blue Spot Loudspeakers-there are none to equal them.

Extra Speakers give **Radio throughout** the House

Don't be chained to one room because your set is there. Use your present set to better advantage. Instal extra Blue Spot Speakers and have music everywhere. BLUE SPOT MOVING COIL



The most outstanding example of value for money. Transformer fitted with terminals for easy valve matching. Suitable for all usual out-put stages (Class B on request) Q.P.P. Pentode 2/6 extra. Powerful magnet. Moisture proof cone. New process speech coil. No warping or fouling in the gap. Even and balanced re-sponse. Pure clear tone. Standard model with transformer 32/6. Extension model less trans-former 27/-. Cabinet models in oak standard 45/-. Extension less transformer 40/-. OTHER MODELS: 45P.M. 45/-. 99P.M. 59/6. BLUE SPOT Energised MOVING COILS (released mid-August). 27/DC/120 ohins; 27 DC/2,500 ohins, 27 DC/7,500 ohins; 27 DC/2,500 ohins, 27 Blue Spot Pick up Model 33, 35/-Blue Spot Pick up Model 33, 35/-Blue Spot Pick up Model 33, 35/-Blue Spot Moving Iron Speakers: 66K 12/6 66K 27/6. 66RB (Class B output) 30/-Cabinet Models oak 44R 39/6, 44RB 42/-.

OLYMPIA—STAND 97

THE BRITISH BLUE SPOT COMPANY LTD.

THE BRITISH BLUE SPOT COMPANY LTD. 84%6 Rooman Street Rosebery Av., London ECI Telephom: Clerknuwll 3570 Distributors for Northern England, Scotland and Wales: H. C., RAWSON (Sheffield and London), Ltd. 100 London Road, Sheffield and an Munchemer and at Manchester, New castle and Glasgow.

Catalogue P.W. 77 free on request.

TECHNICAL NOTES

(Continued from previous page.)

In principle the chemical earth consists of a metallic plate or vessel in contact with a quantity of metallic salts, buried in the earth, the metal plate being, of course, connected by the earth lead, to the earth terminal of the set.

The purpose of the metallic salts is to absorb and draw into their immediate surroundings any available moisture in the vicinity. Also the solution of salts which is produced gradually penetrates the surrounding earth and spreads conducting tentacles, as it were, from the metal plate into the earth, and so gets much better connection.

Mains Hum.

In a mains set, one of the commonest troubles is due to hum, and this hum may arise from a variety of causes-it is not always due to any single cause.' One of the first things most people do when troubled with hum is to earth the core of any transformers they find lying about, in the belief that this must necessarily quieten the set. As a matter of fact, whilst this is a kind of stock excuse, it is not always the proper thing to do. In some cases, indeed, the earthing of the transformer core will make matters worse. Many transformers are now sold with an earthing terminal or lug already provided, so as to facilitate the earthing of the core.

Generally, if you are building up a set to a particular design, you will be told whether the transformer cores should be earthed or not. If you are told that they should not be earthed, or if this point is not specified, it is generally better to leave them unearthed. Anyway, it is a fairly simple matter to try, but don't be surprised if in some cases you find that earthing makes the trouble worse, and don't be afraid to unearth if this proves to be the case.

Short-Wave Conversion.

When a short-wave converter is added to an ordinary broadcast receiver, so as to enable the whole combination to be used



for short-wave reception, it generally operates on the principle of converting the whole thing into a super-het receiver. In the past, one of the practical troubles about the addition of the converter, when the set is mains-operated, has been to supply the necessary voltages and so on to the valve in the converter, when this is mains-operated.

All this is got over, however, in the R.I. A.C. converter, in which a short-wave coil, choke, etc., are provided for making what is, in effect, a first detector and oscillator. The valve is a mains-operated, indirectly heated one, and, instead of providing the supply from the set, this is all looked after inside the short-wave converter unit itself.

Self-contained Unit.

A mains transformer and rectifier are incorporated in the unit, with the result that it only has to be connected to the electric light, when it is all complete for working. The aerial and earth leads, which previously went to the set when used for broadcast reception, are disconnected from the set and connected instead to sockets on the converter, whilst leads are taken from the converter to the aerial and earth terminals of the set. The receiver is tuned for a long wavelength, and then the whole outfit works as a super-het from about 10 to nearly 100 metres.

This arrangement is extremely convenient; and although it involves a certain outlay. (in view of the substantial components contained in it), it is really a worth-while investment.

SHORT-WAVE NOTES (Continued from page 688.)

amplifier and modulator, but "Class B" may be the solution of these troubles. For further information, "watch this space." "A. B. T." (late of Fort Portal, Uganda,

now returning home) has written to me again about pentode detectors. He quite misunderstood my last remarks on the subject, and rather thought I was trying to administer a "snub."

The reason for my remark that pentode detectors were only likely to be of special interest to those making their first attempt at short-wave work was simply this: A "pentode-detector" set sounds, to the

average person, like a detector-and-note mag.

It Depends On Circumstances

Most of us make our sets up with the idea of using the components that we have in stock. That being the case, we would sooner get our stronger signals by using two valves than go to the expense of buying a pentode.

The man just starting up, however, with no gear " in hand," so to speak, would undoubtedly benefit and even be able to economise by using a pentode single-valver instead of an ordinary two-valver.

At the same time, as "A. B. T." points out, we all ought to try out a pentode detector for ourselves before forming an opinion. Personally, I have formed mine, but that is neither here nor there !

At the present moment I am turning my attention once more to S.G. H.F. amplification on short waves. One or two new ideas on the subject have been brought up lately, and I have heard reports of marvellous results with an entirely new receiver using H.F. right down to the 5 metre waveband.

I must admit that H.F. for short waves interests me far more than L.F., for I absolutely despair of ever meeting an L.F. stage that does not reduce the signal-mush ratio.

ちんん いたっか いたっか いたっかい たっかい たっかい たいっかい たいちゅう いたっかい たっかい たっかい しょうかい



FACTS AND FIGURES ABOUT BROAD-

CASTING AND THE RADIO INDUSTRY

1933 (June) ..

Number of I icensed Listeners

Total Programme Time, 1932

Turnover of the Radio Industry

Total number of receivers sold

Attendance at Olympia

Exhibitors at Olympia

1926

1932

1932 ... Total number of valves sold, 1932

1924

1932

1932

Radio Exhibitions are held at LONDON, MANCHESTER,

EDINBURGH, GLASGOW and BELFAST.

HE opening of the Radio Exhibition at Olympia marks still another milestone in the forward march of radio progress. Months of unprecedented activity have culminated in the staging of what is

undoubtedly the finest show ever held under the auspices of the Radio Manufacturers' Association. For never before in the whole history of radio have so many new sets, new components and new accessories been concentrated in a single exhibition. Radio to-day is no longer

the luxurious prerogative of the privileged few. It is as much a part of the home life of the average man as the newspaper that is pushed through the letter-box every morning.

OW often, when you pick up that paper from the door-mat, do you pause to think of the amazing organisation that enables you at breakfast to read of the world-wide events of the day before? How often, when you are sitting contentedly listening to the radio,

do you pause to think of the vast amount of technical research that has been necessary to enable you, in the comfort of your own home, to be all but present in the broadcasting studio? It is probably true to say that there is no greater romance of industry than that which is associated with radio. To-day, so enraptured do we become with the joys of home entertainment that we scarcely stop to think about it. UT it is a story that is fraught with interest : a story that goes back, in some cases, to long before this modern era of broadcasting. How many people know, for instance, the origin of the modern valve? How many could go back more than a few years in the history of any one of the components or accessories with which we are familiar to-day? Where are they made? Who are the great men behind them? Who are the personalities who have raised this industry from

580.380

5,561,396

7.800.000

1.436,849

4,656,100

46,000

240

180,750

(hours) 59,547

..£36,627,425

insignificance to might? The answers to these and to many other similarly interesting questions are unfolded in many cases for the first time—in the course of the following pages.

T is fitting that this exclusive storythe greatest story of modern times-should be included in the Ex-" P.W. hibition Issue of Our only regret in the presentation of this present Supplement is that it has not been possible, for reasons of space, to include

every firm to whom tribute should be paid. All the same, it has been our endeavour not to spare any effort in the compilation of the details concerning those firms which are included. The omission of a firm from this Supplement should not, under any circumstances, be taken as an indication of its unworthiness for inclusion, any more than should significance be attached to the order in which the following pages are arranged.

Ferranti

ATHER more than fifty years ago -on September 15th, 1882-the late Doctor Ferranti established the company of Ferranti, Thomson and Ince, a company that was destined to become one of the most respected names in the great electrical industry. The fifty years' life story of the firm forms in itself almost a complete history of the development of



Part of the vast assembly shop at the Hollinwood factory of Ferranti.

public electricity supply. From its very small beginnings in the late nineteenth century, the firm has steadily progressed, until to-day it is one of the most gigantic organisations of its kind in the world, with a vast factory area at Hollinwood and an employment roll of some 5,000 workpeople. To a firm of such long standing in the electrical industry, radio, comparatively, is a recent innovation. Yet Messrs. Ferranti were tory from the air is in it from the start and, backed by their many years of electrical research

The Ferranti facmost impressive.

and development, they have played an important part in the establishment of our present broadcasting system.

) N the radio side, to Ferranti goes the credit for having consistently championed the cause of quality of reproduction. From the moment when broadcasting in this country was an established fact, their accumulated experience of so many years in the design and manufacture of transformers was turned to good account. But it was not just a case of producing a miniature




version of the same thing. The advent of broadcasting called for entirely new principles in the technique of transformer design, and the esteem in which their products are now held is proof-if proof is wanted-of the thorough way in which they

Uimited

tackled the problem. The term "Ferranti Transformer" is synonymous with high quality of both production and reproduction. When you buy a Ferranti transformer your purchase has a musical significance. You are buying, not just a piece of electrical apparatus, but high notes and low notes, and providing you pay proportionate attention to the other links in the chain, you can be assured of fidelity of reproduction. The modern Ferranti range of transformers, all of which can be seen on their stand at Olympia, includes models for almost every conceivable radio purpose. Whether your interest centres around straightforward

> UT the strength of a chain is determined by that of its weakest link. Quality of reproduction is not dependent upon the characteristics of the transformer alone, and that no doubt accounts for the fact that more recently the firm has been concerned with the other links in the low-frequency



One of the huge power presses that are used in the manufacture of Ferranti components.

Quick to realise the comhome-constructor television. mercial possibilities of a great new venture, Ferranti have

embarked upon television : television, moreover, in the form of a kit-set for home constructors. That they will ultimately achieve the same measure of success with vision as they have done with sound is a reasonably safe conjecture.


The latest additions to the Ferranti range of audio transformers consist of driver and output models for "Class B" amplification. On the left is the new A.F.15(C) (driver), while on the right is the O.P.M.16(C), the appropriate output model.

きんくちょうしんちょう いんらう ひょうういん ちょうひ いんうど いんうど いんうど いんうど いんうど しんうど

IME is a file that wears and makes no noise. Twelve years ago we used to wind literally hundreds of yards of wire around a cumbersome former, and, wonder of wonders, it worked. At least, with the addition of cortain other components, it enabled us to hear what was then the one and only station. We called it tuning, but that was merely a courtesy term. For the slider, or, if we were lucky enough to possess one, the variable condenser, was nothing more than a glorified volume control. Selectivity just did not exist, and in any case there was no need for it. But that was twelve years ago. To-day, our coil and condenser combination enables us to tune in and, moreover, to separate anything up to fifty, sixty, or even more stations where previously we considered ourselves lucky to hear one.

HE progress that has been made in the design of coils in twelve years is little short of amazing. But it just did not happen by accident. Behind the modern coil lies one of the industry's hidden romances : a romance of endless effort and tireless research. That ever-active file that wears and makes no noise ! But credit where credit is due. To-day it is common knowledge that the name of Colvern stands for all that is good in up-to-date coil design, but how many of

us are aware of the ceaseless effort that has been made to place and to keep them in that enviable posi-tion? How many of us associate the present successful



Even the small terminals which are used in the manufacture of Colvern coils call for the services of a small army of skilled operatives.

position of Messrs. Colvern with the midnight oil-burning activities of one who has shaped the destinies of the

Limited

company from the first? Mr. Richard Collinson, the energetic Managing Director of Messrs. Colvern, is one of those inspiring people who get on with it and say nothing. But he is essentially a specialist. Give him a problem to do with coil design and it is as good as solved. Ask him what he thinks of a certain L.F. scheme and-




well, frankly, he is just not interested. But the wisdom of

The Romford factory of Messrs. Colvern, under the Managing Directorship of Mr. Richard Collinson (left), is devoted almost entirely to the manufacture of coils.

his policy is strikingly exemplified in the excellence of his company's products. By specialising in the design and production of coils from the earliest days, the firm's present range, which is probably one of the most comprehensive in the world, is not only in keeping with, but actually ahead of, the times.

HEY were the first firm to introduce into this country the new iron-cored coils. Colvern Ferrocarts, as they are called, met with instantaneous approbation. Constructors

clamoured for them ; they were new, and Colvern! To-day, not so many months later, there is a Colvern Ferrocart for almost every circuit. From the details which you will find in our exhibition pages, you will marvel at the progress that has been made. Who could doubt the wisdom of being a specialist?



SK nine people out of ten for what Marconiphone are famous, and they will tell you for the wireless sets they manufacture. Pity we have to disillusion you, but they would be wrong; or, at least, they would only be partly right. For Marconiphone sell much more than just wireless sets. They sell fascination ; they sell realism; they sell honest-to-goodness entertainment. From the Baltic to the Levant, from Belfast to Budapest and the eastern fringes of Europe, they sell travel ! They have to. For their very name is a symbol of authentic radio. G. Marconi ! Affectionately, one might almost say Gee ! Marconi. And the ejaculation would not be misplaced. For around this name, surely, is woven one of the greatest romances of the radio industry. Marconiphone, like the genius from whom they take their name, are pioneers. They started in on the ground floor, and now they are standing on the roof waiting for the next storey to be built ; nay, more, they are helping to build it. For that same spirit of undaunted enterprise that has brought the company to its present heights will never be exhausted while Mr. J. H. Williams, the Managing Director, is at the helm. Eight thousand employees and a factory which covers an area of 60 acres are to-day responsible for the output of Marconiphone. And yet the difficulty is not to sell the sets, but to produce a supply sufficient to meet the huge demand !

HE joys of operating a Marconiphone instrument are not easily forgotten; that is, if you can call it operating. For Marconiphone, in the design of their sets, are ever conscious of the fact that the primary purpose of a wireless set is to entertain. The days of multiple and complicated controls are over. Nobody wants them. All that seems

An imposing view of part of the gigantic Marconiphone factory at Hayes (right.)

Company Limited

to matter now is the maximum number of stations with the minimum number of controls, and that is one of the secrets of the success of Marconiphone models. The ease with which

you can tune in distant stations is literally amazing. It is the first thing that impresses you, but it is not the only thing. For before you have gone very far, you find yourself marvelling at the quality of reproduction. It all seems so very real. There is an indefinable atmosphere about it; a sort of feeling that you are present in the studio. And not just the studio, any studio, for on local and distant stations alike the quality of reproduction is superb.

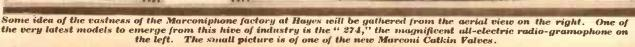
ne in the second

HE name of Marconiphone as the producers of all that is good in modern radio and gramophone practice is famous. No less are they renowned for their valves, their loudspeakers and their pick-ups. The world of wireless was recently startled by the advent of unbreakable valves. Catkins! And Marconiphone played no small part in their development and ultimate production. It was just another striking demonstration of

that pioneering spirit which pervades the whole organisation. With their sets, with their radiograms, with their valves, their pick-ups and their speakers, Marconiphone have set standards that are equalled by few and excelled by none. They are indeed upholding worthily the glorious traditions of

the name they bear. No small wonder that their difficulty is in producing a supply sufficient to meet the demand ! If you are fortunate enough to be able to get to Olympia and to the stand of Marconiphone, the reason will be obvious. For there you will be able to examine one of the finest ranges of sets in the world.

In circle above: Mr. J. H. Williams, the Managing Director of Marconi-phone Limited.



Egranic Company

HERE is a certain glamour which surrounds those radio firms which started their activities at the beginning of the broadcasting era and whose progress follows closely the progress of the British Broad casting Corporation. The Igranic Electric Company knows no such glamour. When, some thirty years ago, the company was founded, its policy was to provide only the very highest quality apparatus that scientific research and design, first-grade materials and unparalleled workmanship could devise. The coming of broadcasting may have added another chapter to the history of the firm, may have increased its activities. But it did nothing to alter its policy nor to change by one iota its determination to offer only the best. The Igranic Electric Company has never built down to a price where such a policy was inconsistent with fine workmanship. The sole aim of the founder and his associates has been to maintain and to improve that high standard of design, service and finish for which the name Igranic has for many years been famed, and justly famed, throughout the world.

EGIN nothing until you have considered how it is to be finished," may not sound an inspiring slogan. Nevertheless, it is a slogan which must

influence the progress of any firm which sets out to supply the home constructor's every need. The success of the Igranic Company could never have been founded upon an indefinite policy. It has moved with the times, not allowed itself to be carried along on the tide of changing whims and fancies. Coils or condensers; transformers or chokes; resistances or loudspeakers—the whole Igranic range that you can see this year at Olympia has achieved its success

IGRANIC

うちょうしょうしょうしょうしょうしょうしょうしょうしょうしょうしょうしょうしょう

Electric Limited

because never was any component offered to the constructor unless it was as perfect as modern knowledge could make it. "Igranicor"

coils, a feature of the new range, are a fine example of Igranic policy. Modern usage demands iron cores. Igranic will provide them. But at the same time they will offer that little difference in manufacture which makes "Igranicor" no ordinary coils. Nothing but the best must be offered to the constructor.

HAT the Igranic policy of backing their products with years of experimental and research work is no deterrent to progress is proved by their range of loudspeakers. The excellence of Igranic permanent magnet moving-coil reproducers has not been achieved without careful consideration of the needs of the moment, which is why you will find on the Igranic stand models for Q.P.P. and "Class B" working, models which carry with them the guarantee of the firm, whose success has been founded on quality. Again the constructor must have the best.

HAT same spirit of perfection which inspires the directors of the Igranic Company has infused itself into each and every one of the firm's workpeople. The factory at Bedford is a model of efficient

activity. The pride which they take in each new season's products is a pride which can well be justified by the contribution that such products make to the progress of the industry. To have withstood the demands of the present economic stress is no mean achievement. To have refused the temptation to sacrifice quality on the altar of cheapness is something of which anyone might be proud. To Igranic it is but the culmination of a thirtyyear policy. The constructor must have the best.

Two views of the Igranic factory at Bedford, designed to cope with present-day demands for goods of the bighest workmanship.

.1 new Igranicov coil, one of the

improved permanent magnet speakers, and a complete tuning

assembly are among the com-

potients below, components which show how the firm caters

for the constructor's every need.

IGHTY oaks from tiny acorns grow. And no mightier oak from such a tiny acorn has ever grown in so short a space of time than that which was planted by Telsen. To-day the Telsen Electric Company stands silhouetted in brilliant

The Home of Telsen in Birmingham.

relief against the skyline of successful business enterprise. Weathering the storms of an ever-changing market, it has emerged triumphantly as one of the pillars of the industry. And no small wonder. For throughout the anxious years of perturbation which have preceded industrial rationalisation, the destinies of the company have been guided by a man with boundless foresight and energy; a man whose very personality is electric.

R. A. W. MACNAMARA, the Managing Director of the Telsen Electric Company, is one of those people to whom a visit is like a dose of tonic. His vision is permanently obscured to anything but the silver lining, and his one aim in life is to study the pocket of the man in the street. Eliminate fancy prices without sacrificing quality, and the way is open for the industry to double its output. Maintain the high levels and so brand radio with the luxury stamp, and slowly you

are cooking your own goose. Those are the views of the man whose policies are so plainly reflected in the activities of the

Electric Limited

and the south and the south

- C S - 5 -

company he founded. And no more striking testimony to the soundness of those views need be sought other than to trace the almost phenomenal growth of the Telsen organisation. Not even acorns grow by accident. いっていっていっていっていってい

O-DAY the range of components manufactured by Telsen is probably one of the most comprehensive in the world. From the early beginning with L.F. transformers, the activities of the company have gradually been extended until now is it doubtful whether there is a single component that is likely to be required in the construction of a set which cannot be obtained under the Telsen trade mark. Their range of standard transformers, which covers almost every intervalve circuit application, has recently been supplemented by models for "Class B." The principles of iron-core coil construction are to be found in the latest addition to their already comprehensive range of coils ; an addition. incidentally, which lays claim to being



A section of the extensive tool-making shop which forms but a small part of the Telsen organisation. In circle: Mr. A. W. Macnamara, the enterprising Managing Director of the Telsen Electric Co., Ltd.

one of the smallest dual-range coils on the market. New, and even better condensers, both variable and fixed, new H.F. chokes, new resistances—all have been introduced concurrently with the opening of the Exhibition to mark still another milestone in the march of Telsen progress. You can see them all on their stand at Olympia. You can see, also, still another Telsen venture, a range of mains units which very definitely have the appearance of being

built up to a standard, yet down to a price. The mighty oak is still spreading its branches, and under the ambitious slogan of radio for everybody there is little doubt that it will bear fruit.

> Concurrently with the opening of the Exhibition, Telsen are releasing several new and attractive lines. Here, from left to right, are the dry electrolytic condenser, a new screened H.F. choke and the Telsen iron-cored coll.

Edison Swan

ᡧ᠖ᢞᠫ᠋᠕ᡩᢣ᠋᠘ᡩᢞᢧ᠘ᡩᢞᢧ᠘ᡩᡄᢓᢧ᠘ᡩᡄᢓᢧ᠘ᡩᡄᢓᢧ᠘ᡩᢓᢧ᠘ᡩᢓᢧ᠘ᡩᢓᢧ᠘ᡩᢓᢧ᠘ᡩᢓᢧ᠘ᡩᢓᢧ᠘ᡩᢓᢧ

PIFTY-THREE years ago a young 9 electrical engineer in the employ of a young and ambitious company was experimenting in the company's laboratories with a scientific curiosity called the "Edison effect." On February 14th, 1890, the young engineer described in these words to the Royal Institution the peculiarities of a new "lamp" he had constructed : " The highly vacuous space lying between the middle plate on the one hand and the incandescent carbon on the other possesses a kind of unilateral conductivity in that it will allow the current from a single galvanic cell to pass one way but not the other. How little did he then realise that he was on the verge of an invention that would change the habits of the whole world : an invention that would make it as easy for us to talk to America, to Africa or to Australia as to our own neighbours ! For in that moment was born the radio valve ! Dr. J. A. Fleming, now Sir Ambrose Fleming, F.R.S., was the genius who made the discovery, and he was at that time the chief electrical engineer of the Edison and Swan United Electric Light Co., Ltd., or, as it is now, the Edison Swan Electric Co., Ltd.

HAT was in 1890. It was not until several years later-in 1904-that the Fleming "valve was first used for the detection of wireless signals, or, as they were then, damped highfrequency currents. From that date onwards the "life" story of the famous Ediswan factory at Ponders End is one of which the company can justly be proud. Pioneers in every sense of the word, they have been responsible for an almost unbroken chain of valuable contributions to the progress of the industry. During the war they supplied valves in large numbers to the Government ; shortly after it they emerged with

The Edisican range of H.T. batteries (left centre) and their velvet-action volume control are familiar to all discriminating constructors.

another specimen that will go down in the annals of radio-the famous Ediswan A.R. valve. It is a far cry from the original Fleming valve of 1904 to the range of super Mazda valves for which Ediswan are responsible to-day, yet the amazing progress that has taken place in the interim period is typical of the company's unremitting activity in the cause of better radio.

O-DAY, with the pooled research facilities and manufacturing resources of Metro-Vick Supplies and the British Thomson-Houston Companythe radio businesses of which concerns were taken over by Ediswan in 1929-the company produces a range of accessories that are second to none. Ediswan guaranteed H.T. batteries and "Extra Life" accumulators are, to the battery user, what the power station is to the mains enthusiast; B.T.-H. pick-ups and R.K. reproducers are, to the musician, what the microphone is to the broadcasting studio ; Mazda valves, to everybody, are the outcome of one of the greatest industrial romances of modern times. So, also, are their Cathode-ray tubes. But no account of the radio activities of Ediswan would be complete without a reference to the man to whom the company so largely owes its present success. Mr. W. W. Burnham, the Chairman and Managing Director of the Edison Swan Electric Company, is very definitely a business genius of whom, in this world, there are all too few. Originality, courage and enterprise dominate his personality to such a marked extent that unconsciously he infects not only the whole of his staff, but all those whose good fortune it is to come into contact with him. In the case of Ediswan it has made all the difference between what might have been mediocrity and what most certainly is fame.

> Mr. W. W. Burnham, the Chairman and Managing Director of the Edison Sucan Chairman Electric Co., Ltd., is largely responsible for the high esteen in which the company is now held.

As a result of the development of the Edisioan Cathode-ray tube (left), "P.W." was able to introduce to its readers the first practical home-constructor television outfit. This, with the R.K. reproducer (centre) and the famous B.T.H. pick-up (right). are three notable examples of Edision products.

224hiteley Radio

T is not easy to see why, in the Radio Industry, one particular firm is able to make a worldwide success with a special product, but fails when it attempts additional lines; while another firm, with apparently equal opportunity, can succeed with an almost unlimited range of varied products. Manufacturing skill does not seem to be the secret. Sales methods are not an adequate solution. It is all a question of certain firms possessing that little something—an annoyingly elusive something—that some others haven't got. It is because the sponsors of W.B. apparatus possess that something, that they can be famous at the same time for loudspeakers and valveholders, for "Class B" units

A character the sources of the sourc

Electrical Co. Ltd.

ちんちくちんといういろしていていいいい

giving the lie to the adage that "you cannot have better than the best." As a further mark of progress, these new "Microlode" speakers will have as stable companions range of "Class B" apparatus; apparatus

which has been designed not as a hasty sop to the vagaries of the constructor's whim, but with an intelligent eye on the future. Attention to the needs of progress and a measure of intelligent anticipation have, in the case of the Whiteley firm, been added to "that little something."

THE success of the Whiteley Electrical Radio Company has not become an accomplished fact without an effort. The products of the

firm have done their part towards reaching the goal. But at the same time there can be no shadow of doubt that the personality of Mr. Whiteley himself has contributed the lion's share to the fame of the concern which he founded many years ago. Certainly to Mr. Whiteley must go the credit for the harmony in which the many hundreds of employees of the firm have always worked. This harmony, which starts in the 45,000 square feet of factory

Mr. Whiteley, founder of a flourishing concern, whose personality has led the firm from success to success.

A portion of the fine new factory which was built last year to keep pace with the demant for W.B. products.

fer ...

and switches. It must be gratifying to the firm itself; it is still more gratifying to the constructor who is enabled to buy so many of his components at the same time with the assurance that they will be dependable.

TOUR of the extensive Whiteley factories at Mansfield, factories which have helped in no small way to increase the prosperity of that Nottinghamshire town, would give some idea of the vastness of the

undertaking. A visit to the Whiteley stand at Olympia

would achieve the same purpose. In pursuance of a long-standing-policy to keep W.B. products in the van of progress rather than to let them follow in the footsteps of convention, an entirely new feature has been incorporated in all the W.B. loudspeakers, thus

> A representative model of the new, improved range of .W.B. "Microlode " speakers.



might be an in the second of t

A corner of one of the modern workshops which turn out the famous W.B. components and loudspeakers.

and spreads throughout the country, is all part of that "little something." Moreover, it has been the means of ensuring a loyalty to the firm, a fostering of individual ingenuity, and a spirit of unconscious co-operation without which the present unassailable position could never have been reached. Hard work has indeed played its part. A firm which made the first permanent-magnet loudspeaker, a firm which has its products in every radio store in the country, a firm which, by attention to detail, has seen its valveholders used by the British Broadcasting Corporation as well as by the majority of the leading valve manufacturers, can afford to take a little credit for the success which it so richly deserves.

Oliver Pell

REAT minds are seldom slaves to fashion. Permeability tuning, one of the most remarkable radio developments of recent years, was first introduced by Varley. In a vague sort of way it had been talked about for years. But "one of these days" is none of these days. Something just had to be done about it, and Varley did it. Great minds, indeed, for here was something entirely new. That Varley's should have been the first to introduce it was—well, frankly, no great surprise. For right through the Varley pattern of 35 years' successful trading is woven Enterprise with a capital E.

Contraction and the second contraction of the second secon

Meet Mr. Rees, the Managing Director, and instantly you will know why. A quiet, unassuming personality whose primary concern is the well-being of the staff to whom he attributes every shred of the credit. No small wonder that the staff has responded so magnificently in placing Varley on its present enviable footing. For Varley to-day is one of the great names in radio. It is a hall-mark of quality, and the discriminating constructor knows only too well the extent to which he can rely upon the products of this famous organisation.

Control Utd.

design. Definitely, it is experience that counts, and with such exceptional resources and long experience it is only to be expected that Varley's radio products have made a name for themselves; a name, moreover, that is respected by both technician and layman alike.

HE range of Varley products to-day, a range which you can examine at your leisure at Olympia, is largely centred around components in the manufacture of which their winding experience can be put to good account.

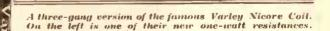
Wisdom ! Perhaps the most outstanding examples are to be found in the already famous Nicore Tuning Coils, and in their particularly comprehensive range of audio transformers. Yet from such a galaxy of worthwhile components it is difficult to single out any particular part as being of more importance

Mr. J. M. G. Rees, A.M.I.E.E.

XPERIENCE counts for everything. Thirtyfive years ago, Varley's started business as the manufacturers of electrical apparatus. Even in those days, not a small part of the organisation was devoted to the design and production of coils for ordinary electrical work. Little wonder, therefore, that with the inception of broadcasting their accumulated experience of so many years was turned to good account. To-day, the Varley coil-winding shop is probably one of the best equipped in the country. Con-

arloy arloy

The very latest additions to Varley's already comprehensive range of transformers are models for "Class B" amplification.



than the rest. The standard of excellence in each case is the same, and it is all a matter of where your interest happens to be centred. But if it is anything to do with winding, you can rest assured that Varley will make it. They are responsible for mains transformers, for audio transformers of almost every description, for chokes-both H.F. and L.F.-for tuning coils, for wire-wound resistances, in fact, for pretty well everything in which a winding operation is necessary. And what, in this respect, is good enough for the Admiralty, for the War Office, and for some of the principal Railways is certainly good enough for radio ! Veritably, great minds are seldom slaves to fashion, and originality on the part of Messrs. Varley has no doubt played a large part in the building up of their tremendous organisation.

General Company

T is the proud boast of the General (2) Electric Company, Ltd., that it is the largest British manufacturing organisation in the Empire. With the immense total of something like 26,000 employees, it operates thirty branches in this country as well as extensive works in Birmingham, Coventry, Salford, Lemington-on-Tyne, Southampton and London. But even that does not complete the story of what is perhaps one of the greatest romances of the radio industry, for in addition to overseas branches in Australia, New Zealand, South Africa, Argentine, India, Burma, Malaya, China, France and Holland, it has Agencies in the principal towns throughout the world. Barely 45 years ago, the organisation was registered as a limited company with a capital of $\pounds 30,000$. To-day, its issued capital stands at £10,000,000, and the development of this huge concern from such comparatively small beginnings is very largely the life story of Sir Hugo Hirst, Bart. As Chairman and Managing Director, he has been its driving force and its guiding light from the earliest days. Credit is due, also, to Mr. M. J. Railing, who, as joint Managing Director with Sir Hugo Hirst, has spent his life in the service of the Company.

OST of the radio apparatus for which the G.E.C. has justly earned a reputation is manufactured at the works at Coventry. There alone, a floor area of approximately 750,000

square feet provides adequate accommodation for the 5,000 people that are employed in it. The story of the G.E.C.'s radio activities is one that dates back to before the inception of broadcasting in this country, and the valuable contributions that they have made to the progress of the industry

The G.E.C. All - Electric Console Superhet 5 is pleasingly futuristic in appearance.

Electric Limited

will ever stand them in good stead. When the old 2 L O first commenced operations from Savoy Hill, there was a nightly trek along Kingsway to the Head Office of the G.E.C. of crowds of interested people who were to hear demonstrated one of the earliest commercial crystal receivers. The G.E.C. was out to popularise this great new pastime, and from those early demonstrations a story of continued effort unfolds itself.

O-DAY, as one would rather expect, the G.E.C. is one of the most respected firms in the industry. But their present enviable position in the radio world has not been obtained without that spirit of pioneering enterprise which has been characteristic of the organisation from the start. The person to-day who buys a Gecophone receiving set is buying the result of years of research and development ; he is buying an instrument that challenges comparison with the whole world of wireless. As such, it cannot fail to impress. It is because of their almost meticulous attention to details that the G.E.C. have scored such a universal success with their famous kit set, the Osram "Music Magnet." More recently their name has leapt into prominence as one of the two pioneers who are behind the world's first unbreakable valve. The advent of the ' ' Catkin method of valve construction was hailed on all sides. The inquiring mind may pause to wonder what is the

secret of the G.E.C.'s success. There is little doubt that first and foremost it is directly attributable to the resourcefulness amounting to genius of its Chairman and Managing Director. Sir Hugo Hirst is one of the world's great men, and under his guidance the future of the G.E.C. is assured.

With a total floor area of approximately 750,000 square feet, the Coventry' factory of the General Electric Company provides accommodation for over 5,000 employees. Almost all of the radio apparatus is made there, of which the two handsome receivers shown above are excellent examples. On the left is the new Superhet 8 for A.C. Mains, while the other picture is of the Superhet 5, also for operation on A.C. mains. Notice particularly the handsome cabinet work.

ちんちょういんてん いんない しんん しんない しょうしょう ひょう ひょう しんない しょうち

To the battery user, the G.E.C. Battery M.C.3 is of particular interest. It is a fine instrument.

N September, 1923, there were approximately 150,000 licensed listeners in this country. To-day the immense total of $5\frac{1}{2}$ millions has been reached and passed. To what can the phenomenal growth be attributed? Is it, do you think, altogether to do with the programmes that are put out by the B.B.C.? Perhaps not. But let us leave programme considerations out of it. The plain fact is that radio to-day is no longer handicapped by its association with luxury pastimes. It is as vital a force in the life of the community as the cinema. Indeed, in many respects it is more so. The postman can discuss the merits of a particular artist on equal terms with a peer, for veritably broadcasting, no longer the prerogative of the favoured few, is a nation-wide institution.

INTO the same category we place the tremendous organisation that is symbolised by the name of Lissen. Is it likely that there would have been 5¹/₂ million listeners, or anything like that number, but for the policy which has resulted in the building up of what is undoubtedly one of the greatest radio firms in the country? Cut out the fancy prices; give the public first-class goods at prices which it can afford to pay, and success is bound to follow. Five and a half million listeners ! Can there be any possible doubt about the wisdom of that policy which has so consistently been advocated by Lissen ? With its unlimited resources for research and manufacture, Lissen is now one of the vital forces of the industry.

Modern mass-production methods under the control of brilliant men have paved the way to cheaper and better radio. Without a doubt their policy

has been justified one hundredfold. To-day there is not a single component that Lissen's do not make. If you examine their catalogue, or, better still, if you visit their

A new venture. One of the Lissen

Q.P.P. home-constructor kits.

mangene

いっこうしうしましうこうしう

J

いういの

しつとうしうとうしうとうしうとう

しうこうしうら

Umited

scal and a second

en and an and an and

stand at Olympia, the comprehensiveness of their range will astound you. In it you will find coils, condensers, resistances, chokes, transformers, volume controls, in fact everything that could possibly be required in the construction of a set. It would be more

appropriate to say in the construction of a good set, for quality is the dominating factor behind all modern Lissen components. But the story of Lissen does not end there. Not content to rest on their component laurels, however well merited, they have added to their fame by the production of a range of outstanding accessories. Lissen H.T. batteries are known and used from Land's End to John o' Groats. Lissen valves, Lissen speakers, Lissen accumulators, Lissen pick-ups-all are no less famous. Perhaps most renowned of all is that very remarkable kit set, the Lissen Skyscraper" Three. From the moment when it was first introduced it met with universal approbation. Thousands upon thousands of people bought it and revelled in the joys of assembling it. It was just another striking demonstration of the soundness of Lissen's policy of providing the best at the lowest possible price.

POR more than a decade Lissen's have gone from strength to strength; for more than a decade it has been their one aim to study the pockets of their potential customers. Why? Principally because of the foresight and unbounded energy of a man whose name is almost as well known, and is certainly as greatly respected, as that of Lissen itself. Mr. T. N. Cole, the

Chairman and Managing Director of Lissen, Limited, has courageously and consistently championed the cause of cheaper and better radio from the start. To-day he has the satisfaction of

knowing that he is in no small way responsible for the amazing growth of licence figures; a fact which is so plainly reflected in the success of his company.

The five modern factories which provide the constructor with his Lissen kits and components. Above is a view of the A.C. "Skyscraper" kit.

son son a

The original battery "Skyscraper" still meets with universal approbation.

Dubilier Company

and and the second and the second

PIND out what you can do and then do it well." Twenty-one years ago, when many of to-day's most enthusiastic constructors were still at school, a factory in Shepherd's Bush found that it could make condensers. That it proceeded to make them well needs no other proof than that the name Dubilier was over the door of that factory. To-day, twenty-one years later, the same factory in Shepherd's Bush is still making condensers. Albeit, the condensers it makes are but a fraction of the total output, for there is a fine new factory now at Acton, a factory nearly eight acres in extent, which works at full pressure throughout the year. Constructors are not the only people who want a share of the Dubilier output. The Admiralty, the War Office, the Air Ministry, the Post Office - all help to keep more than seven hundred workpeople employed.

UBILIER early found out what they could do. The constructor did not take much longer to find out that they did it well. Which is why the Dubilier stand at the Olympia Show will draw more than the average number of visitors. More especially will this be due to the fact that although Dubilier condensers have proved more than satisfactory in the past. the firm is not content to rest on any laurels, however well deserved. Each year there are new models to be found, and 1933 is to be no exception. Even the famous electrolytic condensers, condensers which are the sole

OUBILIER

LSA

TEST

Mr. F. II. Mc C r a e, seen ab o ve, is the energetic personality who. in the guise of Sales Director, acts as the driving force for the firm. A corner of one of the condenser winding vorkshops, together winding vorkshops, t

П

Condenser Limited

product of the old Shepherd's Bush factory, will be further improved, while the growing tendency for car radio has led to the timely introduction of ignition suppressors. At the same time it would be unthinkable for any of the old models of Dubilier to be withdrawn. All of them are firm favourites with constructors, but there is, perhaps.



The Dubilier factory at Acton, covering nearly eight acres in area, supplies but a part of the total output of the firm, the old factory being still maintained forspecialised manufacture.

some danger of the improvements which have been made even to the best of these condensers being overlooked among the new lines. "Increase efficiency without increasing prices" was the order for the new season. With the result that, this year as in all years, Dubilier condensers are right in the forefront of progress.

> UST as manners maketh man, so it is the dynamic personality of a firm's principals which changes

mediocrity into outstanding success. At the Ducon Works will be found Mr. Goodman, Managing Director and one of the founders of the firm, whose straightforward policy of twenty-one years ago has been modified only inasmuch as it has moved with the times-

perhaps ahead of the times. Here, too, is the bluff goodhumour of Mr. McCrae. who under the title of Sales Director infects the whole organisation with his North Country heartiness. "Find out what you can do and then do it well." Because the firm of Dubilier is controlled by men who have for long made this their motto, success for them has been a foregone conclusion.



En com to an com com an com an com com com com com com com com com

Graham

HERE was once a man who had the foresight to realise that in radio, as in everyday life, it is the comparatively small things which make the biggest impression. He was the kind of man who, when he asks you to stay with him, is not content merely to provide a six-course dinner, a fourposter bed and shaving water in the morning. He attaches real importance to an ashtray by the bedside, notepaper on the writing-table, and a book for sleepless nights. He knows that however good the dinner may be, you are not going to enjoy it if you cannot find any soap to wash your hands. That man was Mr. Graham Farish;

The Graham Farish H.M.S. choke and reaction condenser provide fine examples of the firm's range of components.

and because he still practises to-day that attention to detail which was his creed in earlier years, the radio constructor has come to look upon him with a respect which amounts almost to affection. That is probably the secret of the success of the Graham Farish firm. You do not deal with an impersonal firm at all; you deal with Mr. Graham Farish. You read the firm's advertisements; they are Mr.

The personality behind the firm; Mr. Graham Farish has an energy and enthusiasm that are infectious.

Graham Farish's advertisements, and he is not ashamed of them. You buy the firm's products; they are Mr, Graham Farish's products, and he is proud to back them with his name. The sense of personal guarantee, the personal touch; these are the things that count in the radio trade as much as in anything else. And if any man has the gift for making his firm his personal concern, that man is Mr. Graham Farish.

O PN

いいういいろい いろういちょういちょういちょういろう

うしち いっしち いっしち いっしき いっしき いっしき いちいち いちいち いちいち いちいち いちしち いちいち

N this page are illustrated a few of the many products of Graham Farish, Limited. All of them are well known. All of them are

them are well known. All of them are bought and used. Their users come back for more, the only infallible sign of satisfaction. But two most important "details" to which so much attention has been given are not illustrated. They do not need illustration so well are they known. Graham Farish "Filt" is one; Graham Farish "Gard" the other. Anyone who uses an earth for his receiver has heard of Filt, has probably seen it in its distinctive tin. It is possibly the best example of the

Farish Limited

firm's thoroughness in details. "We have supplied you with first-class components for your set," say Graham Farish, "we have sold you chokes and condensers and resistances which will give you a well-nigh perfect receiver.

But you will never have the advantage of these components unless the receiver is working under the best conditions. We have thought of that, and here is our reply." And so it is with Gard. Your installation never has been struck by lightning—possibly it never will be. But one day you will open your newspaper and see that your neighbour has not been so fortunate. You will begin to doubt, and you will find that Graham Farish have forestalled your doubts and provided you with perfect safety. Just attention to detail, but it is the kind of thing you will not forget.


man and a construction and the second and the secon

RAD

T is interesting, but not really sur-(0) prising, that on four occasions the whole factory accommodation of the Graham Farish firm at Bromley has had to be rearranged to house the new machinery which, year after year, has been needed to cope with increased business. During this summer there have been comings and goings of an army of workmen, and now the finishing touches are being put to a new building which will increase the floor space by 50 per cent. Welcome as will be these increased facilities to constructors, they will be still more welcome to the head of the firm, who will see in them a full justification for his policy, his enthusiasm and his optimism. Whether the firm will decide

to enter new realms of radio interest or will prefer rather to concentrate on the betterment of its existing products

> Condenser of recent design, or choke of remarkable efficiency; you will find what you want is made byGraham Farish.



(me of the best known of all the products of this firm is the "Ohmite" resistance, distinctive in design, made for every receiver, and efficient in use.

remains

seen.

to

b e

At any rate,

there can be no possible doubt

but that future

cause for regret.

policy will be guided by past experience, and

that the constructor who remembers his Filt, his Gard

and his Ohmite will have no

Radio

USTOM invariably lessens admiration. That R.I. are held in such high esteem to-day

is no doubt due entirely to the fact

that they have never been content to sit on the fence and wait for others. Their whole history of eleven years of successful business enterprise is one of progress and achievement. Think of the world of wireless to-day without all-electric radio. It is almost unthinkable.

600



Where R.I. components are made. Part of the large assembly shop at their Croydon factory.

Yet it is doubtful whether the utilisation of the mains for receiver operation would have been brought to nearly such a fine art but for the pioneering efforts of R.I. To R.I. goes the credit for having been one of the first firms ever to produce an allelectric receiver in this country. But that was only one of many notable steps in the right direction for which they have been responsible. Deserve success and you shall command it might well have been the policy upon which R.I. were founded, for it is the one policy above all others that is so strikingly in evidence in the personality of their Managing Director.

R. J. JOSEPH has shaped the destinies of R.I. from the start. That he has shaped them well is only one of the conclusions to be drawn from the fact that R.I. have emerged so triumphantly from the "teething years" of the industry. A kindly, prepossessing character, he is imbued with a keen sense of responsibility towards the vast army of constructors who use his company's products.

No less is he concerned with the maintenance of the highest possible standards in the R.I. components that he supplies extensively to set manufacturers. That same attention to detail which has resulted in the placing with his Company of so many To the fore again, R.I.'s have

To the fore again, R.I.'s have just emerged with a new "Auto-Parafeed" transformer.

Enstruments Limited

Government contracts is characteristic of the whole organisation. Quality must come first. And thus it has been, right from the start. To-day, R.I. are in that happy position of having ample justification for resting on their laurels, but that is never likely to happen while Mr. Joseph is in command. In 1925, R.I. were responsible for the production of the first permanent crystal detector, followed shortly afterwards by the first multi-ratio L.F. transformer. Four years later they introduced nickeliron cores into L.F. transformer construction, a development which resulted in the design and ultimate production of the now famous R.I. "Hypermu."

ORE recently they were responsible for still another important coupling development, the "Parafeed" transformer. And now, concurrently with the opening of the Exhibition, they are releasing the first "Auto-Parafeed" transformer. But it is not only in connection with L.F. coupling devices that R.I.'s reputation has been built up. No survey of their activities would be complete without at least a passing reference to some of the other components for which they are justly famed. One's mind turns almost automatically to such well-known lines as the dual-astatic H.F. choke, to the compression condenser, to the "Audirad" L.F. choke, and to their particularly comprehensive range of mains



The R.I. factory at Croydon is almost as much a landmark as the airport itself. Above : Mr. J. Joseph, the enthusiastic Managing Director of Radio Instruments Ltd.

transformers and chokes. A visit to Olympia would certainly not be complete without a call at the stand on which this fine range of components is exhibited. For there you will see, in addition to components, the famous "Antinodal" short-wave adaptor, another remarkable development for which R.I. were responsible. R.I. first started business in a comparatively small way in June, 1922. Their premises then were at Hyde Street, New Oxford Street, but in the first eight years of their activities the Company grew so very rapidly that a move became imperative. It was in June, 1930, that the move was made into their magnificent new factory at Croydon. From that day to this they have never looked backwards.

sance and an concernance

Telegraph Company

Con Cont

POR more than a quarter of a century the Telegraph Condenser Company have been making condensers. Over twenty-five years of specialised and continuous research are symbolised in the green case of the T.C.C. condenser. So that to-day the trade mark T.C.C. has come to be accepted with much the same regard as the lion on a piece of silver. Another example of the value of specialisation. The progress of radio design, offering vast opportunity for innumerable sidelines, has not tempted this firm. Rather than stretch out their tentacles to embrace those branches of the industry already specialised in by other firms, they have been content to take the sane course of exerting all their energies, all their experience, to the betterment of that one line in which they have served the con-structor and the industry so well. In an industry where competition is so keen, there are those who may doubt the wisdom of keeping all one's eggs in a single basket. With the Telegraph Condenser Company that basket has been handled with such confidence, and yet with such care, that never once, not even while passing along the rocky road of trade depression, has there been the least fear of a single egg being cracked.

HOSE who visit the Telegraph Condenser stand at the Olympia Show expecting to see other apparatus besides condensers will be disappointed. Those who go to see condensers will find more than enough to interest them. The firm is jealous of the reputation which it has so earnestly built up through the years. Whatever else it may do, it will

Condenser Limited

not disappoint the constructor. Whether it be transmitting or high-voltage models for professional work; whether it be special contracts for the Admiralty, the Post Office, or the cable companies—whatever the particular job may be, it will carry, in the letters T.C.C., a guarantee not only of good and accurate workmanship, but also of dependable service. A company which embraces many ramifications can afford to ignore an unprofitable product. The Telegraph Condenser Company must stand or fall on the merits of its specialised output In this case specialisation is your security.

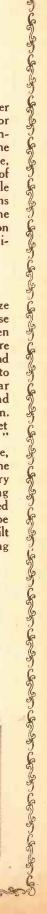
うちょうしんちょうちょうしんちょうしんちょうしんちょうしんちょうしんちょうしょう

T North Acton, there stands a factory whose size and equipment is worthy of the firm whose name it carries. There never was a time when the machines were idle. This year they will be more active than ever. Not only because the demand for T.C.C. condensers increases in direct proportion to the number of satisfied users, but also because this year a problem of the greatest moment has been tackled, and tackled successfully, by the technical designers of the firm. It is the problem of mains interference. It has been met by the production of a new unit, an "anti-interference" unit of condensers and fuses, designed not as a sideline, but as a serious addition to the present-day needs of the wireless listener. For more than a quarter of a century the Telegraph Condenser Company have been making condensers. If, when the full century has been reached and passed, they are not still making them, it will not be the fault of those wise and capable men who have built up a reputation for rational specialisation, for unaltering quality and for constant service.



see for yourself at Olympia, are also shown.

The familiar green case of the T.C.C. condenser— "Green for Safety" is their slogan—is your guarantee of dependability. Below : An aerial view of the Acton factory shows the extent of the works meeded to turn out one specialised product.



The Peto Gompany

いち いちとう いちしう いちしつ いちし

しろう

HERE is nothing that succeeds like success. Twelve years ago people talked vaguely about wireless sets; the word went round that you could actually hear voices through the air. It was all very wonderful. You began to see them in trams and trains immersed in a journal with the now familiar yellow and blue cover. It had the fascinating title of POPULAR WIRELESS. It told its readers how to make wireless sets with which to voices through the air; it told receive these buy, and the fact that them what to in some cases to they had halfway tramp

PILOT AUTHOR KI

Scott **Uimited**

Peto Scott kit, you build from the parts -the actual parts-used by the author. As near as it is possible to guarantee anything in radio, you are assured of success before you start. So much for the aftermath ; what of the actual construction ?

PILOT Author Kit is the next best thing to having a set made for you. It does everything save rob you of the fascination of putting the parts together. When you open the sealed carton, you find inside a complete set of components identical in every respect with those used by the author and as shown on his wiring diagram; you find the panel ready drilled; you find wire, and screws, and, in fact, everything that will be required for the construction of the set, even down to the wander plugs for the H.T. battery and spade connectors for the accumulator terminals. That represents Service with a capital S. Pilot Author Kits are available for every set that is published. They cost not a penny more than the bare price of the parts. You can obtain them on hire purchase, you can obtain them C.O.D. Service, not only in the composition of the kits themselves, but also in the marketing arrangements. The fame of the

Peto Scott Company as the suppliers of kit sets has

Above : Mr. Scott-Worthington, the Managing Director of the Peto Scott Company, Limited.

They are the manufacturers and sole suppliers of "Metaplex," the new metallised baseboards; they are responsible for a particularly efficient short-wave adaptor; they have overcome the difficulty of supplying good quality cabinets built up to a standard yet down to a price. In short, that same go-ahead spirit which characterised the inception of the company so many years ago dominates the organisation to-day to an even greater extent. As long as there is home construction there will always be Pilot Author Kits, and as long as there are Pilot Author Kits there will always be home construction.

When you build from a Pilot Kit, you build with the identical parts used by the author.

round London to obtain a slider rod of the right dimensions or a coil former exactly to specification did not stem the march of progress. The seed of the great new hobby had been sown. This, indeed, was Popular Wireless.

HERE is nothing that succeeds like success. Twelve years ago a man with tremendous foresight visualised the vast commercial potentialities of this great new hobby. Why should this new arrival, the home constructor, have to tramp half-way round London in order to obtain his requirements? Why should he have to go to one shop for the slider rod and perhaps to another for the coil former? Why not a centralised depot from where he could obtain everything on the spot? The seed was sown; the idea caught on; and from those comparatively small beginnings of twelve years ago has emerged an organization whose name to-day as the suppliers of kit sets is known the world over. The Peto Scott Company, guided by the enterprising personality of Mr. W. Scott-Worthington, who first conceived the idea of kit sets, has grown up with the industry. The modern kit set is as far removed from its prototype of ten or twelve years ago as the modern valve from the coherer. It represents the last word in service. When you build from a

Ьееп carried with success into other spheres.

ちんうられていたうらうとうどうとういう

REGISTERED AT THE G.P.O. AS A NEWSPAPER.



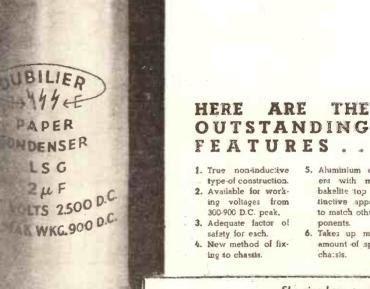


New and Improved Dubilier Paper Condensers

This new range of Type 9200 non-inductive condensers represent the latest design in **Condenser** Practice, and embody all the features essential to the Constructor who follows the modern "all-metal" trend of design.

The method of fixing these condensers to the chassis which is exclusive to this type of Dubilier Condenser demands only the minimum of space and has been designed by engineers to give absolute satisfaction.

PRICES : 1 MFD 2/6; 2 MFD 3/6; 4 MFD 7/-



5. Alummium containers with mouldad bakelite top of distinclive appearance to match other components.

6. Takes up minimum amount of space on cha:sis.

Showing how condenser screws into base for easy fixing.



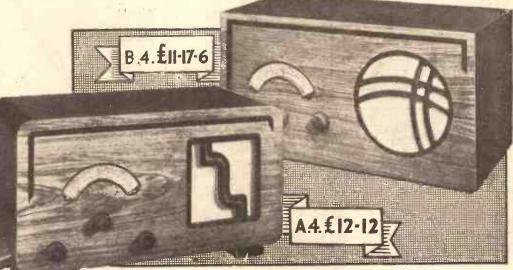
Write for copy of the new Dubilier catalogue, or better still, visit stand No. 68, National Radio Exhibition, Olympia, when a copy will be presented to you.



DUBILIER CONDENSER CO. (1925) LTD., DUCON WORKS, VICTORIA ROAD, NORTH ACTON, W.3.

Popular Wireless, August 26th, 1933.

I he secret revealed SEE THE NEW "ATLAS" SETS AND UNITS AT RADIOLYMPIA, STAND 91





"ATLAS" MAINS UNITS

It seems incredible that these world's finest Mains Units, the only Units to win the "Olympia Ballots" for two years in succession, could possibly be improved. But they have been and without any increase in price ! Handsome new cases and panels increased outputs—higher voltages better smoothing—now suitable even for "Q.P.P." or "Class B."

IF YOU CANNOT VISIT Radiolympia post this coupon to-day.

Messrs. H. Clarke & Co. (M/CR) Ltd., Atlas Works, Patricroft, Manchester.				
Please send me full details of the new "ATLAS "Sets and Units.				
Name				
Address				
30/26/8				

THE "ATLAS A4"

4-VALVE ALL-MAINS RECEIVER WITH THREE PENTODE VALVES AND MOVING - COIL SPEAKER

For the home with electric light, you could not choose a better set at any price. It gives every single thing you want in radio—world-wide reception—flawless truth of tone—3 watts output—and wonderful selectivity.

The secret lies in the three Pentode Valves : Variable - Mu S.G., Detector and Power, the new "ATLAS" M.C. Speaker, and a host of refinements.

For A.C. Mains $\pounds 12$. 12. 0. Cash, or 30/- down and 13 monthly payments of 20/.

CONSOLE MODEL £13 17 6. Cash, or 40/- down and 14 monthly payments of 20/-.

THE "ATLAS B4"

4-VALVE "CLASS B" BATTERY RECEIVER WITH P.M. MOVING-COIL SPEAKER

This is the most outstanding Battery. Receiver ever produced. It gives the performance of a Mains Set with an H.T. Consumption so low as to be the radio sensation of the year.

So efficient is the circuit, Variable-Mu S.G., Detector, Driver and "Class B" Power, that an output of only 8 m/A. gives an output of fully $1\frac{1}{2}$ watts.

Tone, range, selectivity and volume are beyond comparison. Complete with Valves, batteries and accumulator $\pounds 11. 17. 6.$ Cash, or 30/- down and 12 monthly payments of 20/-.

CONSOLE MODEL £13. 5. 0. Cash, or 40/- down and 13 monthly payments of 20/-.



H. CLARKE & CO. (M/CR) LTD., PATRICROFT, MANCHESTER London Office: Bush House, Aldwych, W.C.2. Sole Scottish Distributors: G.E.S. Co. Ltd. 38, Oswald St., Glasgow



he 1933 SUMMER GIRL says that Daily Sketch is a holiday ioy "I don't have to

holiday joy ... "I don't have to be quite cut off from the world because I go to Eastgate and Daily Sketch gives you the news in a flash... Jack and I read it at the Pool after our swim and even I can turn over the small-size pages without the wind blowing it topsy-turvy. And then, my dear, I got the Pool prize through a tip from Modestina. And Mr. Gossip and D'Alroy and Candidus in the lazy hour at the picnicreally our holiday's been invigorated by Daily Sketch !


"A BOVE all we enjoy those magnificently produced exclusive vital newspictures that almost talk as they show us the whole world at a glance."





	0		0
E.L.M.2.	20 a/h capacity	-	4/3
E.L.M.4.	45 a/h capacity		8/-
E.L.S.5.	40 a/h capacity		11/-
E.L.S.7.	60 a/h capacity		12/6
E.L.S.9.	80 a/h capacity		15/6
E.L.7.	60 a/h capacity		10/3
B.L.9.	80 a/h capacity		12/3

with less charging



Balanced Capacity is the newest development in accumulator manufacture. It means that the positive and negative plates are designed to function in exact electrical balance, making it possible to charge more quickly and discharge more slowly without damaging the cell. The Ediswan "Extra-life" accumulator will thus last longer and give you much better service than an ordinary unbalanced type — yet it rcosts no more. A definite economy.

FROM ALL GOOD RADIO DEALERS





The September Number is SPECIALLY ENLARGED and Contains Full Details of THE RADIO EXHIBITION LAVISHLY ILLUSTRATED WHAT TO SEE AND WHERE

ALSO in the September Number-HOW TO MAKE

OLYMPIA RADIOGRAM

Designed and described

By JOHN SCOTT-TAGGART

A magnificent all-electric Radio-gramophone embodying every modern refinement including iron-core coils, ganged tuning and pre-detector volume-control.

THE NEW SUPER CIRCUITS

By VICTOR KING

And many other unique attractions are included in this

SPECIAL ENLARGED EXHIBITION NUMBER


D.

ON SALE

EVERYWHERE

The Wireless Constructor

STS



There is a complete range of Igranic Transformers to suit every requirement of the up-to-date constructor. The special feature of all Igranic Transformers is a patented core of high permeability and small polarization which permits a reasonably high current-carrying capacity in the primary. A high amplification of all bass notes and faithful reproduction of all notes over the whole scale of musical frequencies are the results of experienced design and meticulous care in construction; the finest bakelite finish is in keeping with the reputation of all Igranic radio components. The prices of Igranic Transformers are: T.24B 5/6 Parvo 6/9 Midget 8/6 Write for fully illustrated Catalogue No. R.208 of Igranic Quality Components. ICRANIC ELECTRIC CO., LTD., 149, Queen Victoria Street, E.C.4



If you cannot obtain Igranic components, write to us direct and include the name of your local dealer.

CV3-87

SCREEN GRID CIRCUIT MOVING COIL LOUD SPEAKER SINGLE DIAL TUNING



To A. C. Cossor Ltd., Melody Dept., Highbury Grove, London, N.S. Please send me, free of charge, Folder No. 199, which gives full particulars of Cossor Console Receivers, Models 3456, 3468 and 3469.

Name....

Address

P.W. 26/8/33

CAPABLE of giving remarkable performance—a wide choice of programmes and exceptionally good reproduction, these Cossor Console Receivers represent extraordinary value in up-to-date Radio. The Battery Model (3456) is equipped with a Class 'B' Output Stage and thus, on a small H.T. consumption gives volume equal to the Mains-operated instruments. A singledial tuning simplifies operation. Volume and selectivity can be controlled over a wide range. Ask your dealer to give you a demonstration of these fine Cossor Receivers.

SPECIFICATIONS :

BATTERY MODEL 3456 with Class "B" Output

Complete Receiver, as illustrated, with Cossor 220 V.S. Variable-Mu Screened Grid, Cossor 210 H.L. Detector, Cossor 215 P. Driver and Cossor 2208, Class " B " Output Valves. Single-dial tuning, selectivity control and combined volume control and "on-oil" switch. Wave change switch tor 200-530 and 900-2000 metres. Handsome walnut finished Console Cabinet, 2 Ir. II:n. high, III. 2 In. wide, II in. deep, giving ample accommodation for batteries. Permenent Mayner Moving Col Loud Speaker of the latest type. Gramophone Pick-Up Plug and Jack.

Without batterias, PRICE **£9=19=0** Hirs Purebase Terms: 201- deposit and 10 monthly payments of 201-.

A.C. MAINS MODEL 3468

Specification similar to Battery Model 3456 but operating from A.C. Electric light Supply. Complete with four Cossor A.C. Mains Valves (including rectilie). Illuminated Dial and Mains Energised Moving Coil Specker. For A.C. Mains only, 200[250 volts adjustable, 40]100 cycles.

PRICE **E10 = 15 = 0** Hire Purebase Terms; 25]- deposit and 10 monibly payments of 21]-.

D.C. MAINS MODEL 3469

As Model 3468 but for operation on D.C. Mains. Supplied complete with three Cossor D.C. Mains Valves. For D.C. Mains only, 200/250 volts (adjustable).

PRICE \$10 = 15 = 0 Hire Purebase Terms; 25]- deposit and IO monthly payments of 21]-



Receivers can be used as table models with legs detached. Prices do not apply in LF.S. and are subject to alteration without notice. () 3312. Popular Wireless, August 26th, 1933.



A GREAT SUCCESS JUBBO AGAIN THE B.B.C.'S REPLY A CRYSTAL DIEHARD

RADIO NOTES & NEWS

The Radio Show.

S^O the Radio Show will close to-morrow for another year—but what a topnotcher it is!. "Prosperity is just round the corner," I sang to myself as I

round the corner," I sang to myself as I scrunched the schoolboy underfoot, dodged the sharp elbow of the "flapper" and worked my way round the matron and the beefy male person who were mesmerised by some "kit" or other and could not move.

I laughed up my sleeve when I recalled how in 1922 I boldly prophesied that broadcasting would give employment to hundreds. These amateur prophecies ! Don't tell me the British are unimaginative. The way in which radio has spread like flame in this country proves the contrary.

And, remember, it was Britain which first saw in Marconi's box of tricks the possibility of a great future.

News from Norway.

THE Norwegian broadcasting system is, as I have reported, being reorganised.

Trondheim has ordered a 20-kw. (aerial power) station from Marconi's, and now a similar station has been ordered by the Government for Bergen.

As Britishers we have cause for pride that broadcasting stations all over the world have been constructed in Essex by British workmen from designs by British engineers—despite the fact that Germans

P. P. ECKERSLEY

As Chief Engineer of the B.B.C. he originated Regional Broadcasting, which scored a great success in the face of almost universal technical scepticism. P. P. Eckersley is not only a regular contributor to "P.W.," but is our Chief Radio Consultant.

work for lower wages and Americans will sell at a loss for selling's sake.

An Anti-Fan "Fan."

W. C. L. (Aboukir, Egypt) pleads for sympathy because for the next few months his radio life will be unvarnished heck on account of the many electric fans, all a-sparking, which are at work. The sympathy will not, as the saying goes, be unreasonably withheld. W. C. L. will not find a holiday from radio wholly evil. It's like a holiday apart from your wife, wherein absence makes the heart grow fonder. Sir, I thank you heartily for your cheery screed, and as you are at Aboukir I bid you to keep cool and ponder on Nelson.

Jubbo Explains Further.

JUBBO (no Fubbs need apply) now explains that the wicked piano-tuner accused his (Jubbo's) loudspeaker of being "flat," on the strength of his (Jubbo's) piano which he (the wicked p.-t.) had tuned. Jubbo thereupon told the

SIR OLIVER LODGE

THE INVENTOR OF TUNING

For many years Sir Oliver has been Scientific Adviser to "Popular Wireless," and he contributes many important articles to this journal.

fellow that he (the fellow) must have been born with his ears half a tone *sharp*, and called attention to the multitude of *sharp* pianos which there must now be in Kenta crying scandal, etc. To this the p.-t. retorted that he had been tuning pianos thirty years, man and boy, come next hopping, and wouldn't be *putt* upon by the likes of 'im (Jubbo). Another thrilling instalment at Jubbo's convenience. P.S.-Jubbo says I have got his name all wrong. It is --well, it looks like Jumbo now !

Olympus Unbends.

THE B.B.C.'s reply to its Press critics, published in the "Radio Times," is just

one long, priceless scream; not so much for its subject matter as for its style. Oh, Samuel Johnson !

Imagine the Archbishop of Canterbury patting a little street arab on the head ! Imagine an elephant gravely observing an ant on one of its huge toes! Imagine the Lord Chancellor rebuking the gardener's lad for leaving his greasy cap on the sundial ! Then you will have the B.B.C.'s style exactly.

Well, it won't do at all. A little less omniscience, a little less of the heavy in-

CHICAGO REVERTS "KEYBOARD TALKS" AUSTRALIAN TARIFFS POLICE CENSORS

dulgent uncle, would become the B.B.C. very well. The Press is, after all, more powerful than the B.B.C., with or without Sir John,

Car-radio Boomlet.

DEPRESSION or not, there has been a boomlet in car-radio sets in the U.S.A.

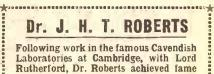
this summer, some manufacturers being hundreds of sets behind their orders. The average price paid for the sets most in demand is \$39.50, and, apart from these, radio sales have been noticeably poor. In July it was said of Chicago that the only things which could not be obtained there without trouble were auto-radio sets, linen suits for men and hotel rooms.

I Have a Complaint.

NOT mumps, or liver, but a complaint about the "Radio Times." That organ

of British broadcasting purports to tell the public what will be broadcast. Hence one is justified in regulating one's listening according to it. This, however, is what frequently happens to me. I see that the National is regaling the ether with a "miracle play" and some poetry reading, and that the Regional is pumping out a variety programme which, in my judgment, would sicken a Hottentot. Therefore I read a good book.

Next day a colleague asks me if I heard the famous explorer, or film actor, or



Laboratories at Cambridge, with Lord Rutherford, Dr. Roberts achieved fame as a Radio Consultant and Physicist. His weekly "Technical Notes" in "Popular Wireless" is the most widelyread feature of its kind in the world.

American tennis "star" whose talk had been broadcast. It isn't fair. I cannot listen in from 7 p.m. till 10.30 p.m. on the off-chance of a tit-bit.

" Crystal Clear."

N the matter of crystal diehards, A. M. (Glasgow) has a distinguished record,

for if I had discovered him a few months ago I should have bagged in him one who

(Continued on next page.)

ARIEL CONTINUES HIS RUNNING COMMENTARY ON RADIO

had used nothing but a crystal receiver since broadcasting began. But for his dis-satisfaction with the "Scotch" programmes he would still be using it.

His three-valver is behaving nicely, he says, but he misses the intimacy of the phones. I myself used to find the "intimacy" of the 'phones too "pressing.' However, why does A. M. not fit telephones to his set, damp down the output and resume his intimacy ? He used to work six pairs from his crystal set. What a crystal !-as the American "fan" said when he saw the Koh-i-noor diamond.

Daylight Saving and W L S. UITE naturally you think I refer to our popular short-wave expert, but quite definitely you are wrong.

Station WLS, of Chicago, is, so far as I know, the only one in any part of. the world where "summer time" is adopted which has had to revert, in effect, to its normal time.

You see, most of WLS's listeners are farmers who hold strong



views unfavourable to any fooling about with what the old lady called "God's with what the old lady called "God's time," and so WLS has had to alter its programme schedules entirely.

A Short-Wave Event.

N Friday, September 1st, there is to be a grand reopening of the London

Chapter of the International Short-Wave Club at the R.A.C.S. Hall, Cavendish Grove, Wandsworth Road, S.W.8. Doors open at 7.30 p.m. for 8 p.m. All "P.W." readers are cordially invited

to be present to hear the radio notabilia speak and to listen to demonstrations of receivers and a recital of records of shortwave station reception. No tickets. Just say "P.W." and you're in.

By the way, perhaps R.A.C.S. should be R.A.S.C.—but I have faithfully copied the letters as supplied to me.

Radio "Bootlegging " Alleged.

HERE'S a novelty indeed. On a ship outside the 12-mile limit off Los Angeles a new broadcasting station,

RXKR, is operating on 815 kc. with 10 kw.

I understand that in return for daily "boosts" of the Republic of Panamathat country has given the ship the right to fly its flag-a clever wheeze on the part of the The promoters.



idea behind all this is the sale of certain products which are advertised by R X K R and at the same time pushed by salesmen ashore.

Neat! But will the Federal Radio Commission lie down under it?

Autumn Fruits.

HETHER his material interests you or not, I think that you will agree

that one of the most attractive broadcasters is Sir Walford Davies, who used to run the series entitled "Music and the Ordinary Listener." He is coming back to the microphone in the autumn with another series, "Keyboard Talks." It's a tribute to Sir Walford that I, who do not and will not analyse a piece of music if I like it, could not switch off when I happened to strike one of his talks, all because of the joyous zip, zoop and zest of the man.

A Note on Freedom.

THE "Electrician" reports that on the last day of July six leading officials

of the Reich Broadcasting Company were dismissed on the spot under the Hitler

Act authorising the dismissal of Jews.

SHORT WAVES

A recent American wedding was filmed, broadcast, and gramophone records were

We feel that this represents a real attempt to make the thing binding.—" Punch."

A critic recently described a new radio play as having a very bad ending. The fault with the ending of the average radio play, of course, is that it is too far from the beginning.

In furnishing radio bulletins for the development of sets, an advertisement in an American journal states that they are for fans "who build their own or WASH to improve their present sets."

We wonder if it is necessary to work on this set while immersed in the bath up to your neck ?

Williams : I'd like you to come over and listen to my new wireless set. Beare : Thanks very much, old man, but I'm afraid I only listen-in when there's a " w " in the month.

It is said that wireless has added hundreds words to the English language. But, of course, we couldn't print them here. of

Theatrical Booking Agent (to Contortionist, who has almost tied himself up in knots): Have you ever done your stunt for the radio P "Punch."

That some of them have long-term contracts makes no difference, and that some are of international repute makes none.

Add this to the dismissal and subsequent suicide of Herr Schaefer a few months ago and you see a picture of how Hitler is making Germany free-free of Jews-and incidentally robbing her of many of her most intellectual and talented citizens.

The persecution of the Early Christians failed in its object. So will that of the modern Jews, for barbarism has long since had its day. (Later.) It is reported that the six have been imprisoned. Heil; Hitler !

Direction-Finding Development.

FOR the assistance of airmen in flight the Department of Commerce, Elizabeth,

New Jersey, has installed a combined radio communication and radio range beacon. This station, which is to serve the New York area, will provide airmen with both aural and visual directional signals, simultaneously or separately, and it can transmit also the voice and visual signals.

Result of a Tariff.

AN unusual result of a tariff is reported from Australia. When the ad valorem duties on imported dry batteries had reached the prohibitive figure of 300 per cent it was found that the prices of Australian-made batteries went up and that excessive profits were being made. Whereupon the Australian Tariff Board has recommended a reduction of the duties. proof that a tariff can be a two-edged weapon.

"Bang Went Point Nought Sax Amps." F. G. (Woolwich, S.E.) describes an occurrence which may happen to others; I repeat the facts so that those others may be forearmed with

knowledge.



His set, a "P:W." threevalver, on an inside aerial, was quietly resting and being trickle-charged. A flash of lightning near by produced a nasty "click" in the set, which refused to function

thercafter. A post-mortem showed that the 0.06 ampere fuse bulb in the L.T. - and H:T. - lead had been blown.

When the bulb was replaced the set worked normally. R. F. G. thinks that the flash produced an overload on his mains unit.

A Listener's Dream,

WHILE I was tossing uneasily on my straw pallet in the Stygian gloom of

my garret during the last heatwave, a good fairy fluttered in through a broken pane and, after fanning me with her wings, sat down on the head of the tintack from which hangs my shavingglass. As she powdered her nose she said : You seem to be having a thinnish sort of time—or are you ? Have a wish." I replied : "I would like to see and hear

the D. G. of the B.B.C. trying to imitate Leonard Henry's giggle." "Young man," ever, thanks for the buggy-ride." And off she flew. I'm still wishing. And

Sensitive Brazilian Police.

'HE British United Press reports that five Brazilian broadcasting stations shut down for a day as a protest

against the Brazilian police who had



censored their bedtime stories. A fat lot the police would fret about that !

But, I say ! If the bedtime stories seemed worthy of censoring, what would a Brazilian vaudeville broadcast be like ? Now.

don't all rush to make superhets ! I expect the kids had been treated to a little political propaganda; that's all.



THE first impression that Olympia will make on the home constructor will undoubtedly be the wide divergence between commercial and home-constructor technique.

There are few if any differences which reflect wholly unfavourably on either side; it is simply that they conform to two entirely different sets of conditions.

Externally, many home-constructor de-

signs are similar in size, control disposition and cabinet work to manufactured sets. It is not in outward appearances that there are any marked distinctions to be found.

Plack Censtruction.

But internally it will be plain to all that there are indeed two methods of achieving more or less the same result.

This was hardly the case a few years ago. Factory sets were also assemblies of individual components. Now, however, as visitors to Olympia will see, they are invariably of block construction.

That is to say, their individual parts are designed specifically to fit in to the one scheme of assembly and are not necessarily interchangeable with similar parts of other receivers.

Such a system is almost essential to modern mass-production methods. We

FOR CLASS B



Many home constructors have been enjoying the advantages of "Class B" amplification for months past, and they will be glad to inspect at Olympia this special Ferranti londspeaker for Class B.

could say a great deal for and against it, and it is not difficult, by comparison, to exalt the unit scheme adopted in home construction. However, it is not our purpose to introduce controversy of that nature now, for the subject has been dealt with at length on previous occasions.

Rather let us point out that the home constructor has much to learn from the highly-finished factory design.

By. THE TECHNICAL EDITOR.

The home constructor visiting Olympia is inevitably impressed by the difference which, year by year, manifests itself between the home- and factory-built set. The manufactured set often strikes him as achieving a standard of neatness in assembly and apparently enhanced efficiency in performance with which he fears the built-at-home assembly of components cannot compete.

Such superficial assessment of the seemingly superior position occupied by the resplendent product of the factory does not, however, stand up to close investigation. The advantages which home construction enjoys over factory production are startlingly numerous and enable the followers of the greatest hobby on earth to exploit new developments which the "trade" is unable to commercialise until many months afterwards.

Let us peep into the interior of any wellknown make of set. What is the most outstanding-thing about it ? Indisputably the short, neat wiring. There will be not one wasted inch of connecting lead.

And a general tidiness will pervade the whole. No flexibles trailing with apparent lack of aim over valves and components; no odd bits of metal or wood to bolster fitting faults; no loose terminals or clumsilymade soldered joints.

Symmetry and Efficiency.

The meticulous symmetry of layout that is to be seen gracing the "innards" of many of these commercial sets may or may not be of technical advantage. That is quite another matter.

The constructor need not feel that, because such apparent artistry of assembly is impossible without machines, a home-built set must necessarily always be "below par."

Far from it. One of the most famous of all set designers in the British radio industry has made the following statement:

"My first model of a set is as good as one of your ('P.W.') home-constructor designs. It loses 25 per cent of its efficiency during its transformation into a 'works' model. When it goes finally into production it loses another 25 per cent."

And it is of supreme interest to note that his "first models" are assemblies of standard components and are identical in practically all respects to home-constructor designs.

No doubt some set designers will consider he was exaggerating a little; but, be that as it may, the blunt fact remains that

there is no efficiency gain and probably *some* loss in the majority of production modelling processes.

Yes, it is decidedly worth while to build your own set even though the financial profit of so doing is less than it used to be.

It is still great, though, particularly because it is possible to use so many parts of an old homemade outlit in building a new and up-to-date one, whereas an obsolete factory outfit must be scrapped as a whole.

Changing by Instalments.

It is also possible to reconstruct which many little here or there, replacing this or that component with a new one as and when advances are registered in the general developl, ment of radio.

(Continued on next page.)

APPEARANCES COUNT

An other component

Another specially developed component for the 'C class B' enthusiast is the Benjamin driver transformer, the clean appearance of which enables the home-built set to vie with the manufactured receiver's neatness.

Popular Wireless, August 26th, 1933.

THE HOME CONSTRUCTOR AT THE EXHIBITION (Continued from previous page.)

In this way the home constructor can keep ahead of the times, for the factory system is a bulky affair and possesses great inertia.

We could prove this by many examples, but one or two will suffice. Perhaps the most striking of all is "Class B" amplification, which is admitted by all to be one of the most important innovations of the decade.


This was placed before the home constructor by POPULAR WIRELESS on March 25th, 1933. The specification of a "Class B" receiver appeared in this issue.

It was a long time after that the first factory-made set using this remarkable new principle appeared; indeed, so far as commercial practice is concerned, Class B is "virtually new" at this August Radio Show at Olympia.

Fleasurable Superiori'y.

No doubt "P.W." readers who havebuilt one or other of our "Class B" sets, and who have now had some considerable experience of handling the method, will feel a thrill of pleasurable superiority as they pass the various stands on which are displayed "first release" "Class B" models!

Then, again, automatic volume control, with H.F. multi-mu pentodes and doublediode triodes or double-diode pentodes, is new to the set-buying public at Olympia, but by no means new to home-constructor readers of "P.W."





improvements in vave technique have taken place in all the stages of the modern set. Here is the latest Cossor S.G. valve and the Mullard Class B.

And what about permeability tuning ? Maybe we shan't see that in the factorybuilt set until the *next* Show. And it will then be introduced as a "startling novelty." But already it is very well known to the home constructor, and will doubtless figure in a vast number of home-made sets this season.

And so it goes on, the home constructor always a number of paces ahead of the factory. Which would all seem to indicate that while he may profit from a knowledge of the assembly methods of the commercial designer, it is rather the component that should occupy the major portion of his time at the Exhibition.

If he looks carefully he will find isolated "bits and pieces" here and there, the products of go-ahead component manufacturers, which, already available to him, are to form the parts of the commercial set of to-morrow.

We believe he will encounter at least two permeability tuners. Now, permeability tuning is not a "little stunt" from which the big factories are keeping aloof. If it had been completely developed eight or nine months ago, goodness knows how many sets at Olympia would have included it. Perhaps the whole lot.

Importance of Permeability Tuning.

The fact is, practically every receiver is a medley of circuit and component developments picked from all quarters. But the home constructor naturally gets the first pick, because he doesn't have to wait until these things are gathered together, retried, remodelled and redesigned for the special grouping demanded by a massproduction set.

We have said quite a bit about permeability tuning because we consider it to be of great interest and importance.

The visitor to Olympia will, as we have indicated, have to search for it, but only because of its supreme newness. And when he inspects a tuner constructed on the principle he should bear in mind that it is more than a mere tuning coil. It is a complete tuning unit, and is the equivalent of both a variable condenser and a tuning coil.

A complete band-pass, three-stage permeability tuner is no larger than a compact gang condenser! Varley were "first away" with such apparatus, and they have been followed closely by Sovereign. However, by the time these words appear in print there may be others in production with permeability tuners.

There is some very fine "Class B" apparatus for the home constructor at Olympia. Previously we have had to exercise discrimination in advising readers in the selection of "Class B" gear, but the general standard has risen greatly.

Consistently High Slandard.

Not that such a remark is anything more than a generalisation, however, for some of the firms, particularly Telsen, have maintained a consistently high standard right from the beginning while others were feeling their way.


One of the most intriguing "lines" for the home constructor is the parallel-fed L.F. transformer, for it offers alternative methods of coupling.

There is just enough opportunity for experimentation without it becoming bewilderingly or even tiresomely complicated. Radio Instruments are specialists in this particular branch of the art, and they have a knack of being able to present their components in a way that intrigues the home builder of sets. At this year's Show they are making special efforts in that direction.

One very significant feature of all the exhibits (or practically all of them) which are designed to attract the man who "rolls his own" is the provision of terminals on components.

It has taken some time for the fact that many constructors can't or won't solder to be generally realised. But it is now obviously quite universally accepted. And it is possible to build ambitious modern designs without the necessity of touching a soldering iron and lose nothing except the doubtful advantage of dry joints !

A UNIT ASSEMBLY



An outstanding example of the high quality now available to the home constructor. A Telsen mica condenser of 05-mid. capacity, built up of parallel - connected smaller capacities, thus ensuring a high degree of accuracy.

It is also worth noting that there is a tendency on some radio components, especially variable condensers, to duplicate terminals in order to facilitate wiring. In our opinion, this is a step deserving encouragement.

What is not so good, however, is the absence of standardisation in many departments, particularly in regard to coils and coil units. The varying marking and disposition of terminals on coils render it practically impossible for the different makes to be interchangeable.

We would be the last to advocate any form of standardisation which tended to cripple individuality, but such a technically

(Continued on next page.)

FOR ECONOM-ICAL

RADIO The large range of Telsen high-class components are all moderately priced and make homeconstruction an economical proposition. This is an output choke for "Class B"sets.



758

Popular Wireless, August 26th, 1933.



superficial standardisation as the above is not likely to do that. But it would greatly assist the designer and render it easier for the home constructor.

The kind of standardisation we would hate to see would be a complete uniformity of variable-condenser dials and escutcheons,

CONDENSERS FOR CONSTRUCTORS



Always popular with the home constructor, the Igranic range of components now includes an improved series of large fixed condensers.

though we must hasten to add that a uniformity of dial or scale marking is definitely desirable. There are still both 0 to 100 and 0 to 180 scales employed, and this doesn't make calibration as easy as it could be.

Nevertheless, we must insert a special word of praise for the condenser makers such as British Radiophone, J. B. and



IMPROVING TUNING

Thousands of "P.W." readers can testify to the improved efficiency which results from the use of iron-cored tuning coils. and the entry of R.I. into this field with the new Micrion coil will be welcome news to constructors.

Ormond. Their work represents the peak of electrical and mechanical achievement.

The home constructor should be in his element when confronted by the many different gang and single types of condensers on view.

And some of the slow-motion dials are truly beautiful productions, and in this connection the name of Igranic must be added. Micrometer movements and silky actions are to be found in combination with perfect panel appearance.

A Marvellous Display.

The mind jumps back to those slipping, jerky contraptions of a few years ago when one handles one of these moderns.

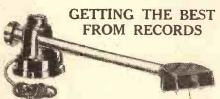
Some of the stands at Olympia are in themselves complete exhibitions for the home constructor. Lissen, for instance, have a marvellous display, which includes components suitable for all kinds of sets, as well as complete kits of parts of their own.

It is there, at the Lissen stand, that one of the biggest crowds of constructors will collect. The Show clearly reveals the great progress towards really inexpensive home radio that has been made. It is now possible to build a first-class outfit for the price of a cheap portable gramophone.

For this we owe a great deal to those enterprising manufacturers such as Graham Farish, who, bearing the needs of the less wealthy constructor in mind, have bent their enthusiasm and skill towards the development of such things as solid dielectric variable condensers. These play a very important part in the costs reduction of modern sets.

Such components are apt to be overlooked in a colossal Exhibition such as Radiolympia, or if they are not overlooked their tone significance becomes lost owing to the presence of so much that is big and grand in appearance.

But it will pay the home constructor to bear in mind the supreme importance of the small things in radio. Figuratively



Home constructors were able to avail themselves of electrical record reproduction long before radiograms were sold. The Blue Spot pick-up makes sure of the set builder still being able to get record quality equal to the best obtainable.

speaking, he will find nuggets of pure gold in the "gadget" displays.

It would sound most imposing and noble if we could warn him to beware of this or that. However, even if we wanted to be imposing and noble it would be difficult to be so at the expense of anything at Olympia.


There has been a great weeding out in the radio industry during the past three or four years, and the greater proportion of the survivors have survived because they were able to make radio apparatus of higher quality at lower prices.

Superlative Bargains.

Of course, there are degrees of excellence, and some of the parts on view are better than some of the others. But whatever you order of whatever firm, it is a safe bet that the goods will be sound and fairly good value for money.

And there is a wonderful sprinkling of superlative bargains. We know that sounds like an inspired "boost," but, nevertheless, we are convinced of its truth.

COILS FOR SUPERHETS



Superhets, were built ou kitchen tables long before one could be bought, and with Radiophone special intermediates available the home-built super can still hold its own against the manufactured article.


We have already had the opportunity of closely examining and testing a great deal of the apparatus that makes its public bow at Olympia, and we are lost in admiration of the general standard achieved.

Worth Lingering Over.

It is apparatus to handle and linger over just for the pleasure of examining the finer points of design and construction. Yes, the home constructor at Olympia should thoroughly enjoy himself.

A SPECIALIST'S PRODUCT

The expert knowledge of coil-winding methods possessed by Varley's has proved a boon to set builders from the earliest days of the hobby, and, applied to the new technique of ironcored coils, will again earn the gratitude of home constructors.



And whatever he does he must not forget to collect as much of the literature offered as he can.

Radio publicity matter differs from that issued for many other things in that it embodies a considerable amount of useful and definitely interesting material.

Where a leaflet for this or that household commodity must usually inevitably contain much that is mere eulogy or lose its usefulness, wireless technical descriptions and "how-to-use" details are definitely instructive.

FOR THE NEW TECHNIQUE The new "Class B" and doubledio de-triode valves have created a need for seven-pin valve hölders which has been satisfied by the famous W.B. concern.

No, the great piles of booklets and leaflets available to all, and even being pressed on passers-by at the Show, must not be regarded purely as advertisements and avoided as such.

The constructor should secure one of those handy carrying bags the valve makers are presenting to visitors free of charge and cram it full of literature.

Everything that is offered should be taken. When the day's "bag" is sorted over at home a surprising quantity of extremely readable literature will be discovered.

Explanatory articles on "Class B" amplification, automatic volume control and other modern radio developments will be there, together with booklets on the upkeep of batteries and leaflets dealing with other important radio topics. A veritable mine of information for the home constructor.



All the interesting news and views of current short-wave practice.

IT is too early yet to give one's considered impressions of the Show. We

have all formed our own ideas about Olympia a few minutes after we have entered the turnstiles, but they are not always reliable.

For instance, the chief thing that strikes a rabid short-wave enthusiast (such as myself) is the complete indifference and even disdain with which short waves are treated by ninety per cent of the radio public. But that isn't a grumble—it doesn't spoil the pleasure of the other ten per cent.

Sectionalising the Public.

Undoubtedly the division between the two classes of radio user is becoming more and more marked. A man is either an enthusiast or an ignoramus. The former class reads "P.W." and "M.W." and digests scores of technical and semitechnical articles simply for the love of acquiring more knowledge about his pet subject. He makes his own sets, and he accosts designers on their own stands and tells them where their sets might be improved.

So much for the enthusiast. The ignoramus (no offence intended !) goes to Olympia to examine sets, and possibly to buy one, in the same frame of mind that he would



DURING the past few months a number of entirely new valves have appeared on the market, and there are strong rumours that more are to follow. The list so far includes the "Class B," Double-Diode Triode, and Double-Diode Pentode.

Two more we may confidently expect to arrive soon are the Pentagrid Converter and the "Q.P.P.," as we may tentatively term it.

Those readers who know of these valves only through seeing them buried in the middle of complicated-looking circuits may well consider them to be extremely advanced productions.

Portmanteau Valves.

But actually they are not. No vitally new fundamental principles are involved. In fact, we can safely say that these new valves herald a kind of portmanteau era in valve design.

Nevertheless, they are none the less important for that. These words are not being written with any depreciatory intent, but merely to show the home constructor that he need not jump to the conclusion that with the new valves radio has taken a leap from comparative simplicity into a condition of bewildering complexity.

All the general principles which guide

go to a furniture store to buy a drawingroom suite. So long as it looks good and does its job well he doesn't care a hang what's inside it. Radio is akin to black magic, anyway, and it isn't healthy to know too much about it. That's his point of view.

There are so many like him about (and I am not attempting to discredit him) that it is easy to see why short waves are not yet in great demand. They are only of interest to the red-hot enthusiasts, who form quite a small percentage of the radio public.

The ignoramus (I wish I could think of a better word !) has *this* point of view, too. "Why should I need to know all about it when I can flood the house with music and entertainment by pressing a switch ?" he says. "My wife doesn't have to know all about her sewing-machine before she can use it."

This, of course, is unanswerable if he really is content with "flooding the house"! *Our* point of view is that, ultimately, a man can derive more pleasure from any hobby that he takes up by learning more about it. Anyone can drive a state. Long-distance reception is more frequently possible; stations are coming in earlier in the evening on the waves above 30 metres. The 49-metre Americans (and what a crowd of them !) are usually quite good by 10.30 or 11 p.m., except on the really blank nights, which, luckily, are infrequent.

Frogrammes for Newcomers.

The new season will bring many newcomers to short waves, and it is nice to feel that they will have something to listen to right away. Nothing succeeds like success, and reception from the States, even if it is poor, will whet their appetites for more.

Next week I want to address a few remarks about short waves specially to the newcomers; I crave pardon from the "old hands," but, with all due deference, would like to point out that they may learn something even now !

Speaking for myself, I say emphatically that I learn more about radio by trying to explain things to the merest novice than from all the talks I have with experts.

DOTS AND DASHES ON THE "GANGES"

car nowadays without knowing the slightest thing about the works but oh ! what a driver he usually is !; and oh ! what a mess when he has his first "feetnieal hitch" !

So much for this deep philosophy. Now for something more akin to brass tacks.

Short-wave conditions are gradually merging into their "autumn"

one's understanding of the theory of straightforward circuits using normal valves still apply; but, instead of using separate valves for each separate duty, valves capable of carrying out several tasks each have been introduced.

The "Class B" value is essentially a pair of ordinary triodes (three-electrode values) built into one bulb.

"Class B" is, in short, a specialised system of push-pull.

There are several advantages in combining the elements of two valves in one bulb. The most obvious is that one article replaces two, and space and wiring are economised.

A point of even greater importance is that the necessity of matching two valves for they must both be of identically similar characteristics and operate under exactly similar conditions—is entirely eliminated.

The Double-Diode Triode combines a diode having two anodes with a threeelectrode valve. This latter section is generally used as a straightforward amplifier, while the diode part, which can be regarded as quite a separate entity, is available for detecting and for automatic volume control.

The Double-Diode Pentode is the same kind of valve as above, only, as its name suggests, a pentode section replaces the triode.

The Pentagrid Converter (or Hexode) is a special super-heterodyne valve in which a three-electrode oscillator and either an S.G. or Pentode Detector are built into one bulb. The latter is designed so that it has variable-mu characteristics, and these



These wireless operators-to-be are receiving their tuition in H.M.S. Ganges.

enable automatic volume control to be applied.

The advantages of this "portmantcau" valve are that the "mixing" of the input and oscillator frequencies is purely electronic, i.e. is done inside the valve and a consistent performance over the whole waveband, with practically no coupling trouble results.

The "Q.P.P." is the name we ourselves have given to a new valve which, at the time of writing, is still in the experimental stage. But there is little doubt but that it will in due course appear.

This, too, is a simple enough proposition; it is a couple of pentodes for quiescent pushpull enclosed within the single envelope.

Nothing New to Learn.

So, you see, all these wonderful new valves are merely combinations of existing types, as it were. We use the word "wonderful" with no sarcastic meaning, however, for they are veritable triumphs of valve design.

The exact positioning (and construction) of all the various elements in these valves calls for almost superhuman precision; otherwise the results would be hopeless.

But constructors will observe that they haven't got to learn an entirely new technique or theory before they can cope intelligently with the circuits concerned with the use of these innovations.

On the other hand, they must know their radio pretty well before they can fully appreciate the fascinating manner in which the portmanteau valves perform their combined functions.



I HAVING been left over from something to do with the so Economica Conference, whereunto I come for knowing the English lingo, I decide to be permanent here for few weeks to observe "dear old London."

By examining museums, pictures, and such things the neck aches. But this is not able to damp me, and I ask an English friend what is the most esplendid spectacle in London. "Olympia! By all means," rcsponded he with certitude, which was for me to resolve the matter on the instant.

Inside Olympia.

In route to Olympia I consider that there I shall witness Olympic Games and the young English disporting theirselfs with runs and jumps. Perhaps, too, the futbol will play, and goals and wickets will fall each minute. I regret that I am not garbed like the English sporting gentleman. I have not even a little bat.

Arrived, I note how Olympia, so far from resembling the mansions of the old Greek deities, approximately looks like the Cannon Street station. What spectacle can this be? What disillusion! But I buck up my socks and enter boldly, for the people are a little impatient behind.

Once inside and—magnifica! It is a vision of beauty and light, without to speak nothing of the music which steals across the ears from hidden strings. A single look is enough to teach me that here is an immense exposition of the radio diffusion in all its roots,

and I am truly pleased because I am an aficionado (amaleur : Ed.) of that very interesting art. Here, then, I shall learn much and contract more neck-ache, for they say that the demonstration tables extend nine miles, a veritable marching tour !

Very well, I shall un-

dertake it! I commence to walk, but am at once arrested by the appearance of some very fine bureaux or coffers, all of oak and other precious woods. Zealous officials leap forth and, by rendering them sonorous, make assurance that these hansom pieces are in truth radio recepters.

There is the escritoire which chants ! There the wardrobe which stores up all the melodies of the British Breadcasting ! Ingenuity unsuspected in the not too vivacious English ! Or are these English something other than they pretend ? I pass to more exploration of this idea.

"Every Londoner is Here! "

I learn that all these recepters are called "sets," a word which I heard with frequency at the Wimbledown tennis. A lingo of difficulty, truly ! Sets, then, are set out by hundreds, blenching the imagination and making to reel the mind. Three millions of



sterling value in samples alone ! And every Londoner is here ! The riches and grandeur of Rome !

Historical contemplations are shattered with suddenness by one who kindly gives me a paper receptacle containing a fan, brochures, and the suchlike. He was, I think, Mullins, and very thorough publicist, with his name on his bags and on banners outside Olympia. Men come with alacrity at all corners, anxious to demonstrate sets or to donate printed descriptions. I take all without partiality, for souvenirs.

By SENOR A. GRANDIOS.

The National Radio Show at Olympia always attracts to our shores a multitude of foreign visitors, who view the Exhibition from an entirely novel angle. This account of experiences and impressions was written by a visitor from Spain, and it presents a vivid and amusing picture of British Radio Progress as seen by a foreigner.

An hour passes and yet the tour is to do. Presently I am diverted aside by the post office exhibition. So much scientific apparatus just to say one arrives late or to telegraph a little message ! Is it possible ? And the courtesy of the experts ! Is British officialism, too, a white sepulture ? Gigolos could not outvie those posts men in grace and amiability !

Pleasures and attractions multiply with every pace one makes. No device for the comfort of the visitor or of his delight is neglected. Would you bars for beers? Here they are, seductive. The restaurant invites the tired to sit and feast. A great theatre slowly engulfs an endless queue of patrons. Never have I witnessed an exposition so vivid, so vital, and so well arranged.

But below all this superficial there is the deep hum of business transacted. Casual merchants, aslant on chairs within the cubicles, make orders magnitudinous. "Book up for me so many thousands of that set," says one, and seems to regard his deal like a bagatelle. Another, appearing to look into middle space, says, "I will purchase the put-out of your manufacture for so-andso many months." The seller is so little overcome that he cracks a jest and fails to interrogate sternly about payings and commish.

It was freely said that here will be bought goods of twenty-five millions of sterling. How I am privileged to assist in negotiations so estupendous ! Yet perceive the sublime optimism of this race that can, without much noise, envisage and pursue so marvellous a job amid the depressions and tumblings of a distracted world !

On the "P.W." Stand.

Suddenly I come upon the array of the POPULAR, which I have seen in my country. I do not disguise my satisfaction to meet those skilled gentlemen, and after to introduce I am invited to enregister my impressions of this "Show." Making an attempt to outback from so uncustomary practice, I am kindly persuaded over and consent, with terrible fright, yet honoured to number myself with among the savants who freight that periodical with such sagacious matter each weekly.

First I must tell of the people of the public which composed the happy, surging throngs. All your Shakespeare's seven ages of man, and in addition those of woman, were represented. Youth in fretful

impatience twingled the knobs or peeped greedily into glass screens; age gravely propounded enigmas to the attendant guardians of intricate and unknowable inventions. Amazing to see ladies present in formidable proportion ! I do not know any Spanish lady who likes the

technical radio; if there is one then surely she must live in Gibraltar ! I deduce that radio is at last an overpowering influence on English society, not alone because of the great concourse of people at Olympia, but because of the dashing zest of those pursuers of "the very latest." They sought superhets as lovers their maidens !

Impressed with the People.

Really, I was more notably impressed with the people, public and professional, than with the objects of their interest, for there I saw the English hot-nose after new conquests, ever young and ever fresh in mind. We of Spain are old and perhaps a little behind times.

Next, I believe that the ensemble of this "Show" means great powers of forethinking; imagination, judgment, added to superior executive qualities. Nothing (Continued on page 808.)

one to see in detail just what is wrong. They may even be used at times to decide

CUTTING OUT HETERODYNES

-and other practical hints from readers, designed to help every listener and set owner.

DID YOU KNOW ?

DID you know that, if at any time you have a terminal head which turns

stiffly on its shank, the quickest way of making it turn easily is to hold it on edge between the first finger and thumb against a hard surface and then severely rap it with a hammer in several different places ?

Contrary to belief, as any engineer will tell you, this does not close up the hole-it opens it !

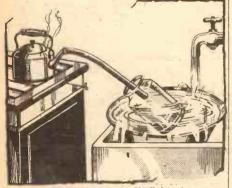
Did you know, too, that only on the rarest occasions will a nail split the wood into which it is driven if the end of the nail is first flattened with a hammer ? W. W.

FOR YOUR ACCUMULATOR.

T is possible to obtain distilled water plentifully and quickly at home, using.

nothing but the most ordinary household articles. Here they are : a kettle, piece of garden hose, jam jar, basin and the use of gas-stove and sink.

The hose should reach from the gas-stove to the sink, and is fitted over the kettle spout, being held firm with wire binding. The other end goes inside the jam jar, which



Quite a plentiful supply of distilled water can be made at home when the accumulator needs topping up in a hurry.

rests in a basin of water that is continually changed by a running tap.

A clean weight will help to hold the jar at a suitable angle.

It is as well to put the end of the hose in the jar and start the cold water circulating before the kettle boils. If the jar was heated up by the steam before the tap was turned on, there would be a risk of it cracking. And a length of hose with steam passing through it is not too comfortable to handle. C. M.

LOCAL LISTENING.

FEW years ago we were trying out all sorts of circuits in order to get "foreigners." Now we have a job to

get rid of them when we want to hear our local station.


We cannot all go to the expense of superhets or even modern selective receivers.

A short time ago my two-year-old set went "off," the trouble being traced to a

faulty earthing switch. After being in use a year or two the springs between which the knife rests had got corroded, and in my case one side had actually dropped off. A lot of trouble can be caused by a dud switch -fading, weak reception, etc.

Instead of getting one of the ordinary double-pole, double-throw switches, I bought two single-pole, double-throw type, and connected them up as you see in the photograph.

The earth wire is tapped on to both the screws at one end of the switches, main aerial wire to the centre screw of one of the



The illustration shows how an indoor aerial can immediately be switched in for "local" reception simply by reversing the positions of the two switches.

switches, indoor aerial to centre screw of the other switch, and the wire to the set (aerial terminal) looped across both the screws at the other end of both switches.

In the photograph the main aerial is in use; if you require your local station without a foreigner in the background, reverse both switches and work on the indoor aerial.

This can be a length of rubber-covered wire placed in the picture rail, run round two sides of the room, or held up by three insulated hooks, one above the set, and one in each of the two corners of the room. This keeps the aerial an inch or so from the wall; and looks quite tidy. Of course, the earth wire goes also to the set in the usual manner.

If both knives are switched over to the earth side, the aerials are earthed, and the set isolated.

Have a look at your earthing switch (I do not expect you have since you fitted it). If it requires renewing try this little dodge. I feel sure you will be satisfied with the result. W. A. R.

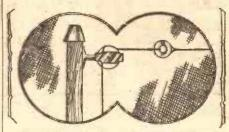
GETTING A CLOSE-UP.

Sometimes when a halyard gets twisted, or in some way caught up

in the pulley at the top of the mast, it is difficult to see just what is the trouble. especially when the mast is on the tall side.

The decision that the mast will have to be lowered to put matters right is generally arrived at. But quite often, did one but know it, a little jerk in some way or the other might put matters right.

A pair of opera glasses or perhaps field glasses come in very useful here and enable



One of those simple expedients of which you might never think ! Examining the top of a radio mast with the aid of field glasses.

whether the aerial wants lowering so that the insulators may be cleaned. A.S.C.

ENERGISING A MOVING-COIL SPEAKER

7 HEN an all-mains D.C. receiver is used a considerable amount of energy is wasted in the breakdown resistance in the heater circuit.

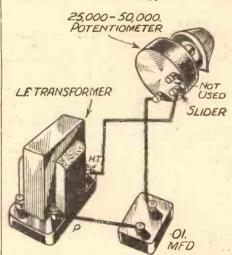
Part, or in some cases, all of this energy may be used to energise the field of a moving-coil speaker.

It is essential, however, that the speaker field coil is of the correct resistance and is rated to pass the particular current. However, many makers are willing to supply speakers wound with special field coils, and in this case the trouble and cost of using a separately energised speaker may be avoided. C. R.

CUTTING OUT HETERODYNES.

T is possible to purchase special heterodyne filters in order to cut out the

bad whistling that often occurs when listening to distant stations, but a roughand-ready method can be applied at home.



A variable resistance (or potentiometer) in series with a fixed condenser may be connected across the transformer primary for removing heterodyne whistles.

All that is needed is a variable resistance of about 25,000 or 50,000 ohms (a potentiometer will do quite well) and a fixed condenser of 01-mfd. capacity.

These are connected in series across the output terminals of the set or across the L.F. transformer primary. Then as the resistance control is turned to reduce the resistance in circuit, the high notes are reduced and with them the interfering whistle. 0. F.

ECKERSLEY

EXPLAIN

HONESTLY, the advances that are being made in the design of receivers amazes one—this one—who, after all, spends his life eating, drinking, smelling, feeling, touching and hearing wireless. I must say, however, I've never had any time to be blasé. I hope you feel the same about it all, because the technical side of reception is amazingly encouraging.

I heard a "super" the other day, but don't run away with the idea that a super is everything (the straight-tuned set is only inferior because it hasn't got such a highsounding name), and it was grand. Really nice quality automatic control (thanks to double-diode-triode working over a huge gamut of intensities), nice box, a really excellent scale.

I take off my hat and make a profound flourish and give in full measure all my congratulations to the radio trade and their patient, hard-working technicians.

And you—you who live and learn by the information, sets designed by, and hints and tips given by this journal—you need have no envy, because I suppose the achievements in sets are largely due to the achievements in components. Look at the valves, for example.

I wonder how many of you, rich enough and enthusiastic enough to try for really good quality, indulged a few years ago in a wet battery, a super-cone loudspeaker fed by 8 L.S.5A.'s in parallel ? To-day a 30s. moving coil and a good pentode—and behold ! the same volume, the same quality, and a mains unit or a cheap battery well within your means.

The things I want to talk about to-day concerns just the sort of way we may make use of these improvements, particularly in valve design. Particularly the pentode. Particularly the pentode as a combined detector and power output valve—one bottle giving detection, amplification and enough power to work a loudspeaker direct.

A periode will, of course, function as a detector. You see, any grid which is made to go positive sucks electrons into it, and you get grid current. The grid current is, after a certain value of voltage has been passed, proportional to the value of the positive you put on the grid.

One-Valve Amplifier.

If you have a high resistance in the grid circuit and you make grid current, then that current which must perforce flow through that high resistance puts negative on the grid. That's the principle of gridleak rectification.

The signal comes along, makes grid current on the positive swings, this grid current flows in a high resistance which puts negative on the grid and the amount of negative is proportional to the signal intensity.

So the anode current in the valve decreases in proportion as the high-frequency signal applied to the grid *increases*. Almost any valve will do this for you, more or less. A pentode does it beautifully and,

A pentode does it beautifully and, moreover, thanks to its high magnification, it does it efficiently. If you can magnify

After paying a tribute to the modern technicians, P. P. Eckersley settles down this week to talk about pentodes. He outlines a new type of set which uses a pentode as combined output valve and detector, and also utters a warning about the effect of reshuffling Europe's wavelengths.


your signal to about 3 volts to apply to your pentode grid, you've got a detector

your pentode grid, you've got a detector plus an amplifier and you can connect your loudspeaker slap in the anode circuit of that pentode.

Visualising a Circuit.

Well, perhaps not quite so slappy as that, because you've got to have a choke

THE GRID LEAK'S FUNCTION



⁴⁴ Current which must perforce flow through the (grid) resistance puts negative on the grid. That's the principle of grid-leak rectification."

to prevent the high frequency from producing nasty dampings on its input circuit.

I see the general outline of a very nice set. It has a four-ganged condenser, peak tuned (I'll tell you why later), two high-frequency magnifiers and a pentode as combined output and detector, 3 valves in all.

Why peak tuned and no band-pass? Well, I've said something about this

before, and it's because, with peak tuning, you get a high ratio of wanted carrier to unwanted carrier which you do *not* get with band pass. But it cuts off the top frequencies of modulation ? Yes, but that's where the pentode comes in !

The Birth of a Set.

The pentode is a very high-impedance valve and the loudspeaker transformer rises in impedance as the frequency goes up. So the pentode tries to augment the upper frequencies while the peak-tuned circuits tend to diminish them. Result, if you are clever, an overall flat response.

So here's a set in genesis: a three-valve set and not bad either. One of these days I'll give away all my secrets and design it for you, and you can have something highly modern, highly ingenious and redolent with modern technique. But—and this is a real secret—I'm waiting until two new inventions become public property, and then we'll see !

By the way, I see that some manufacturers are going in for the labelled scale, Brussels here, Motala there, Daventry, Regionals, Nationals and the rest clearly marked. What's going to happen when this new plan—purely courtesy title—gets going and there's a reshuffle of wavelengths ?

What amazes me is that the manufacturers do not get together and have a voice in these vast governmental conferences in order that the trade may have an influence in deciding the destiny of the service by which they live.

I am working a new way of doing broadcasting altogether—using the wire, in fact. But that's a baby as yet, and you and I must always hanker after the hobby.

I do not think, as some manufacturers appear to, that the wire will be a serious rival for a long time to come. So it behoves us to think about the majority. But the majority has a right to kick, and should be seriously discouraged by the present state of European broadcasting.

What's the good of pentode detectors and peak tuning and better loudspeakers and all that if the "authorities" cannot put their house in order ? I'd like to take a running jump at the politicians of the Union. They're just mucking up everything. But it's not all over yet, and it won't be betzer before it's worse.



IMPORTANT moves are taking place behind the scenes with regard to the

future control of wireless exchanges. These have grown to become a considerable industry with subscribers of now about 200,000 and many more to come.

On the face of it the growing popularity of wireless exchanges would seem to indicate corresponding prosperity. The truth, however, is that the standard rates of subscription (from 1s. 6d. per week) really leave a very small margin, and then only when the business is conducted not only on a big scale, but also with great care and economy. Both the Post Office and the B.B.C. follow the progress of the exchanges with keen interest.

The time is not far distant when an

TO CRITICISE THE FILMS



Mr. Oliver Baldwin, the son of the Lord Privy Seal, is to be the next B.B.C. film critic. If wide experience of films in particular and life in general, coupled with unorthodox views on nearly everything, make a good critic, Mr. Baldwin should be worth listening to.

..............

WONDER whether Hilaire Belloc WONDER whether Hilaire Belloe chose a Sievelking production for his "Mr. Petre," and, if he did, why he thought it needed the help of an organ, a dozen bars of hurdy-gurdy music repeated ad *lib.*, and a full score of effects to get it over. Or did he have all these things thrust upon him? Lance Sieveking is a great believer in effects. It says very little for the power of Mr. Belloc's prose that it should be thought necessary to give it any support, if you can call these noisesome things support.

Indexemble things support. I do not condemn effects entirely, but they must be used akilfully, other-wise they defeat their own ends. Let me explain what I mean. Immediately I hear that train, for instance, my thoughts fly to the old G.E.R. line, anywhere between Liver-pool Street and Chingford. London has its characteristic smells. L.N.E.R. locomotives make different noises from L.M.S. ones. Boat-train locomotives, on the other hand, have a noise entirely their own ; and when Mr. Peter Blag-den steps off a Channel boat and boards a train shunting through Wood Street, the chain of continuity is im-mediately broken. If Mr. Sieveking is out for realism

If Mr. Sieveking is out for realism he must recognise that, just as there are smells and smells, so there are loco-motive poises and locomotive roises. Obviously one smell won't do for all smells nor one noise for all noises. These need proper selection. I do not object to all the effects

attempt will be made to bring the exchanges either into the orbit of the Post Office or that of the B.B.C. I do not see this happen-ing until-the new Charter of the B.B.C. for the period beginning January 1st, 1937, has been approved by Parliament.

Jobs in the B.B.C.

Current schemes of reorganisation and development are creating an exceptional number of fresh opportunities of employ-ment in the B.B.C. It is true that the existing staff is being reabsorbed and promoted wherever possible, but vacancies none the less are occurring and will occur in considerable number, mostly on the executive side.

This naturally raises-the question of how vacancies are filled. If one asks the B.B.C. one is informed that fortunately that institution is not tied by any civil service red tape or, for that matter, by any rigid regulations in the sclection of its staff.

Probably it is a good thing for broad-casting that B.B.C. officials are not civil servants. I am not sure, however, that it is entirely beneficial to broadcasting or to public confidence that there should be no established practice of the public notification of vacancies.

Broadcast Advertisements.

There is shortly to be a new phase in the controversy about broadcast advertisements.

Much has been heard of late of the iniquity of Continental stations broadcasting in English to advertise British goods in England. Now, however, attention has been directed to the persistent advertising by the B.B.C. of its own publications, most of which are in competition

Popular Wireless, August 26th, 1933.

with outside enterprises debarred from the microphone.

The B.B.C. will have to consider whether it will not be desirable in the long run to establish a consistent policy towards advertisements by putting its own house in order. Incidentally, listeners would be enormously relieved at the disappearance of this persistent pushing of the B.B.C.'s commercial products.

Programme Gaps.

My correspondence leaves no doubt of the growing irritation of the public with the long, silent gaps in the programmes

FIRST!

A lady's voice has recently been heard announcing B.B.C. pro-grammes. It Giles Borrett, Glies Borrett, who has prev-iously acted in radio plays and has now b een chosen as London's first woman announcer.



which apparently the B.B.C. seem to pride themselves about. Gaps are now frequently of from five to seven minutes in duration.

There was a time when these were filled by Cecil Dixon and others playing delightful piano music. These interludes, as they were called, became one of the most enjoyable parts of the programmes.

Suddenly they were dropped without adequate explanation. Since that time the tendency has been for the silent intervals to increase.

Not long ago an attempt was made by the Music Department of Broadcasting House to reinstitute the piano interludes,

(Continued on page 803.)

THE LISTENER'S NOTEBOOK

Frank comments on recent programmes and on microphone personalities of the moment.

employed in "Mr. Petre." The dock-ing at Dover, or wherever it was, was all that could be desired. Nothing was held up to let the gulls do their ititle bit or the porteurs carn their bobs; but when the play is well under way it is annoying to have an Italian organ-grinder, complete with monkey, steer right in front of you to oblitcraft your view and to interrupt your train of thought. thought.

It is worthy, I think, to record my impressions of the lady announcer in action. A pleasing, resonant voice announced Mr. Clurietopher Stone's weekly reeital of gramophone records, then the broadcast of the chairing cere-mony of the Royal National Elsteddfod of Wales, and, lastly, Evensong from Westminster 'Abbey. Thad to chuckle when she announced the anthem to be sumg at this Evensong "Turn' Back, O' Man." 'Strange coincidence, that !

4.

Imagination is a useful asset where broadcasting is concerned. Personally I would rather have the opportunity of using my imagination to the full than

The last time I heard Mr. Lloyd George broadcast (in English) I was convinced he had lost a good deal of his vigour. His presidential address from Wrexham (described by the announcer as one of his rare speeches) corrected that view. Bpeaking to his own people, in their own tongue, on this termendous occasion of the "National." he was able to recapture the spirit and vigour that were his in the heyday of his political career. Well, that's how it struck me

Didn't you like the Chairing Song, too? With Madam Evans there was none of the artificiality or affectation characteristic of so many sopranos we hear over the air. Just beautiful singing, pure and unalloyed. She was encored, and she sang again. And was it with a *Scotch* air that she obliged ? Surely not ! Surely not !

Dare I suggest that Christopher Stone is wasted talent as long as he confines himself to gramophone re-

citals? While scores of people could do this job adequately, very few could have given that preliminary talk on the prome as well as he did. He revealed such a perfect under-standing of the ordinary listener's mind that it seems a tragedy he isn't iven wider scope for his rare talent. In can offer no greater praise than by saying that in this talk Christopher Stone was reminiscent of A. J. Alan and S. P. B. Mals at their best. The resemblance to these two popular broadcasters was, at times, very striking. striking.

striking. Talking of nnderstanding reminds of an incident, now a week or so old, when the B.B.C. showed a com-black of it. It was the occasion of the Chief Secut's talk from Goedcelloc. Tou remember it? The talk that divit it is about the worst incident wait. It is about the worst incident wait. It is about the worst incident to experienced during several years of listening-in. T suppose it can all be explained official announcements during the wait was the B.B.C.'s threat to resume the scheduled programme at 9.25 p.m., if the third been folder.

The B.B.C. helped to while away the time by putting on a couple of records --absurd records for the occasion. It

(Continued on page 804.)

"Whatever circuit it is, the Screened Pentode will plug into it."

That is the wonderful fact about this remarkable new Mullard Valve. Whatever the A.C. circuit, however cld, however new, however many valves, this new H.F. Pentode will plug into it, will modernise it, will Fentodise it. Because that's the new ideal in circuit design — complete Pentodisation. Pentode-Detector-Pentode means Pentode power in the first stage as well as in the final stage. Mullard Research first introduced the Pentode type of valve and gave Pentode Power to the L.F. stage. Now it comes along with Pentode for the H.F. stage. Ask your dealer about it. It's going to do a great deal for your receiver.

ASK T.S.D. Whenever you want advice about your set or about your valves—ask T.S.D.—Mullard Technical Service. Department—always at your service. You're under no obligation whatsoever. We help ourselves by helping you. When writing, whether your problem is big or small, give every detail, and address your envelope to T.S.D., Ref. C.B.N.



The Mullard Wireless Service Co., Ltd., Mullard House, Charing Cross Road, London, W.C.2

Popular Wireless, August 26th, 1933.





ONE of the most striking features of the Exhibition this year is the tremendous progress that has been made in the design of commercial receivers.

Never before have so many new principles of reception been concentrated in a single exhibition; never before has the intending purchaser had such tempting bait as that which is offered on the Olympia stands of almost all of the commercial set manufacturers.

Considering for the moment the question of sets alone, the Exhibition is one of which the industry can justly be proud. It will stand out in the annals of radio as one of the most progressive shows that has ever been staged, and not without ample justification.

For quick to seize upon the manifold advantages of all the new valve and coil developments of the past six months, the commercial set manufacturers have worked



VARLEY SUPERHET RADIO-GRAM

THE

A fine fivevalve superheterodyne receiver employing automatic - volume control and onedial tuning. It is designed for A.C. mains, using a synchronous motor and specially decil speakcr. As handsome in depearance as it is excellent in design.

with feverish but exacting haste upon the production of what must now be considered as the finest sets in the world. And they're British !

But the glad tidings do not end there.

What is perhaps one of the most encouraging signs of the times is the present almost amazingly low level of prices. Increased production facilities consequent upon the rapidly expanding demand for good sets have helped to bring down the manufacturers' overhead charges, and the results have been passed on to the public in the welcome form of substantially reduced prices.

An Inspiring Show.

It is desirable to mention that fact because there is a tendency to regard lower prices as an indication of poorer quality. Actually quite the reverse is the case. The standard of commercial receivers generally, as is so strikingly exemplified in the exhibits at Olympia, has never been higher.

From the finish of the cabinet work to

the finer details of circuit design the galaxy of sets displayed is second to none. It is a most inspiring show, and those of you who have already paid a visit to Olympia will not have any difficulty in agreeing with us. As for the others—well, there are still a few more days before the doors at Hammersmith are finally closed,



The appearance and performance of this addition to the Telsen show range are well up to the standard, which listeners have come to expect from the famous house which made the "Golden Voice."

TELSEN

Never before have the commercial set manufacturers been able to offer such a remarkable display as Olympia, 1933, provides.

The innumerable developments of the past six months have been combined with en all-round reduction of prices. Cheaper costs—better quality: that is the tendency for the coming season.

By G. T. KELSEY.



and if you can possibly get along your visit will be amply rewarded.

Meanwhile, a brief survey of the most outstanding changes will not be without interest, especially to those to whom a visit to Olympia is out of the question.

Considering the Exhibition as a whole, there are three major aspects of the present tendencies in commercial receiver design which cannot fail to impress. The first is the tremendous come-back that has been staged by the superhet.



H.M.V. CONCERT SEVEN Another example of superheterodyne design incorporating automatic-volume control. Static suppressor and threshold-sensitivity control are other features of this worthy product of a famous firm.

Almost all of the leading manufacturers are displaying superhets of one type or another, which, considering the suitability of this type of receiver for modern conditions, is not really surprising. But what is a welcome surprise is the fact that you can now buy an all-mains superhet in several of the leading makes for less than what you would have had to pay this time last year for a quite ordinary three-valver.

(Continued on next page.)



FERRANTI GLORIA SUPERHET

An incorporated electric clock and a novel tuning dial help to make attractive this new Ferranti design. Yet another example of the popularity of the superheterodyne circuit in modern design and one of the best of the 1934 receivers.

767

The Columbia set, which is priced at

11 guineas, employs an improved form of

quiescent push-pull output; and in the

design of the Marconiphone model, which costs £11 17s. 6d., the output takes the

form of what, to give it a non-technical

description, is a cross between Q.P.P. and

engineers, and, like the scheme employed

in the Columbia 1001, it is every bit as

successful as the orthodox "Class B"

In the case of almost all of these modern

battery-operated sets it is interesting to

note that the average H.T. consumption is in the neighbourhood of 10 milliamps,

a figure which in many cases is actually

less than was required for the operation of a

manship is evident in almost every one of

It is a development by the Marconiphone

THE ADVANCE IN SETS (Continued from previous page.)

Fifteen guineas-the price of a straightforward "Three" of twelve months agowill now buy a first-class all-electric superhet model in any one of a dozen or more of the leading makes. Ferranti, H.M.V., Ekco, Marconiphone, G.E.C., Varley, etc.names that are to radio what the lion is to a piece of silver-are all producing models for fifteen guineas or less, and very fine instruments they are, too !



G.E.C. SUPERHET EIGHT

EIGH1 The latest ad-vances in valve technique, in-cluding H.F. pentode, double-diode triode and "Cattins," are employed in this new mains receiver, which also uses sutomatic vol-ume control and no ise - supnoise-sup-pression appar-atus.

But in the wave of enthusiasm for reasonably priced supers of the all-electric type the manufacturers have by no means neglected the battery user. Indeed, the amount of attention that has been given to the requirements of those without mains is strikingly in evidence in the number of excellent designs exhibited. It is the second of the three major impressions which become implanted in the mind of the visitor to Olympia.

It is true to say that Class B is all the rage in so far as commercial receivers of the battery-operated type are concerned; but then, when one considers the manifold advantages of this method of amplification, that is a welcome state of affairs which was only to be expected.

Eenefiting Eattery Users.


The "Class B" slogan of " mains output from a battery set" is one that is bound to catch on, especially in view of the fact that in all important respects it is true. Moreover, the question of increased economy of operation which results from the use of this method is one that will be considered by many people as of equal, even if not of greater, importance than that of quality of reproduction.

Class B definitely does put battery sets on a par with certain of those of the mains types, and on this score alone the commercial receivers in which it is employed are bound to come very much into the limelight during the coming season.

Notable examples, which you can see for yourself at Olympia, are the Cossor "Class B" console model 3456, a four-valver costing £9 19s.; the Portadyne P.B.5, a five-valve portable in the 13guinea class ; the Clarke's "Atlas Class B" four, an excellent instrument giving an output of 2½ watts and retailing at £11 17s. 6d.; the Ferranti "Mercia," a five-valve superhet portable at 16 guineas; the G.E.C. "Superhet Six," an ambitions battery model at the remarkably low price



of £14 17s. 6d.; and the Lissen "Sky-scraper 7," which, at £11 10s. complete, is, from the point of view of price, perhaps the most outstanding design of the whole show. In every one of these instances "Class B" output is employed.



CLARKE'S ATLAS B4

Here, again, Class B has been well employed in a four-valve receiver with an output of 2½ watts. The cabinet design is significant as show-ing the complete abolition of convention and an entirely successful attempt to link beauty and utility.

Two other shining examples of the tremendous progress that has been made in the design of battery-operated sets are the Columbia model 1001 C.Q.A. Four and the Marconiphone model "260."

R.I. MADRIGAL **SUPERHET** RADIO-GRAM

The work that has been put into making this receiver among the very best, in appear-ance, of the show models has been equally expended on the design and construction. A superheterodyne circuit is again e m p l o y e d, attention has attention has been given to noise suppres-sion and a moving-coil speaker is in-corporated. An addition to the R.L. range of which makers which makers and listeners alike may well be proud.



"Class B" amplification has been used to the very best advant-age in the Cossor receiver show n here, a receiver which is more a mbitious in appearance than the ordinary run of battery models. Single-dial con-trol, moving-coul Single-dial con-trol, moving-coil speaker and the in e w Cossor method of wavemethod of wave-changing are other features of a design which will enhance, without doubt, the Cossor reputation.

set of twelve months ago, and which was then capable of giving only half the output. No wonder that "Class B" and the other equally successful economy schemes have caught on! Studying Appearances. The third welcome feature of this year's

designs is purely a domestic one. Never before have such painstaking efforts been made by the manufacturers in the matter of cabinet work. The general tendency seems to be towards cabinets that are restrainedly modern in appearance, but, irrespective of the question of design, real cabinet crafts-

Class B.

method.

COLUMBIA BATTERY RADIO-GRAM

The first battery radiogram to be radiogram to be produced by Columbia — the "C.Q.A." — employs pen-todes in push-pull for both radio and gram-onboneworking ophoneworking. The Columbia pick-up, of course, is used, and the whole and the whole instrument is certain to be welcomed as well worthy of the name it as of it bears.



the models exhibited. A determined effort has been made to establish a complete breakaway from the unconventional and. in many cases, uninteresting-looking designs to which the industry has been fettered for years.

With what measure of success the attempt has been made you can judge for vourself from the pictures accompanying this article, or, better still, by a visit to Olympia. But, under whatever circumstances you examine them, you will be forced to the conclusion that a modern radio instrument is very definitely an asset to any furnishing scheme.

Definitely, this year's sets are second to none, and the intending purchaser who up to now has pursued the "wait-and-see policy will have to wait a very long time for anything appreciably better than the models which are now available. Buy now, at the present low-price levels, for there is a a possibility that prices may ultimately rise.

Popular Wireless, August 26th, 1933

763

GRAMAN FARISH

ZELOS VARIABLE CONDENSER

6

A superb component, possessing extreme rigidity of construction, mechanical perfection of moving

parts and high electrical efficiency. Negligible H.F. loss, large accessible terminals, shaft provides easy ganging. Capacity 0005. EACH



0



Write for the new 1933/4 CATALOGUE to be published shortly Advertisement of GRAHAM FARISH LTD., Masons Hill, BROMLSY, Export Office: 11/12 Fenchurch St, E.C.3.

"When better Condensers are possible I'll build them"

Graham Farish.



LITLOS VARIABLE CONDENSER Compact and efficient. Accurately gauged bakelite dielectrics and solid brass pigtail connections to moving vanes. All capacities up to '0005 mfd. in tuning straight-line capacity and differential types. Each 2/*



FIXED CONDENSER In a complete range of capacities, upright or flat mounting. Every condenser is tested on 750 volts D.C. Capacities accurate within fine limits. '00005 mfd. to '004 mfd. 1/-'005 mfd. to '01 mfd. - 1/6

Ensure a safe and efficient Aerial and Earth. The new AEROFICIENT KIT provides all you reed. 6/5 Complete.

Kent.



This article gives a short resume of the latest broadcasting developments in Germany, and discusses the effects of Nazi radio on neighbouring countries. It incorporates an interview with Eugen Hadamovsky, Germany's new radio dictator.

S INCE July of last year, when the German government of the day decided to

reorganise radio to obtain full control of the broadcasting system, keen observers have been waiting for the new organisation to settle down. Last November new statutes were issued, and almost simultaneously the Political Broadcast Commissioner resigned. Finally the complete reorganisation plan of the time was upset by the advent of the National Socialist government.

On January 30th Dr. Krukenberg took over, and later started a big "cleansing" action. This led to the resignation of some 300 persons hitherto employed by the broadcasters.

Creating a New Regime.

Every one of the old programme directors and a great number of the managing directors and heads of departments were among this number. Well-tried National Socialists took their places. But the National Socialist broadcasting

But the National Socialist broadcasting experts were not content. German radio, they felt, was not wholly theirs. Traces of the old traditions remained. In June, 1933, the post of radio commissioner was abolished, an outward sign of the new relationship between government and broadcasters.

Shortly afterwards Chancellor Hitler, in a decree dated June 30th, put an end to the period of transition by officially placing

CONTROLS 'GERMANY'S DAVENTRY



The direction of the German National station's programmes is under Otto G. Stoffregen.

the control of German broadcasting in the hands of the newly appointed Minister for the Enlightenment of the People and of Propaganda.

A few days later this Ministry obtained full control of all those organisations and

MUNICH'S PROGRAMME DIRECTOR



Richard Kolb, a former radio critic, has now been given the opportunity of translating his theories into practice, as the post of programme director at Munich has been accorded him by the regime.

persons closely connected with broadcasting which exist outside the broadcasting companies, viz., radio manufacturers, radio trade, radio critics, radio Press, television, listeners as far as they are organised. A National Socialist "Reichs-Rundfunk-Einheit" (a "Unit") was formed, counting the above organisations as members.

And again, some two days later, Dr. Krukenberg was sent on leave and Mr. Eugen Hadamovsky was appointed his successor as managing director of the Reichs-Rundfunk-Gesellschaft. This appointment sets the seal on the old order of things in German radio.

Mass Propaganda.

Unlike Russian radio, German stations are situated in the centre of Europe. Whatever uses they are put to immediately affect surrounding countries, and also the general development of broadcasting on the Continent.

Now German radio has become wholly National Socialist. Persons not embracing the cause wholeheartedly have been and will be [swept away mercilessly, for German radio has been given the most important job that any means of mass propaganda has ever been given: the task of winning over to the cause of National Socialism those parts of the German people which have not already embraced in their innermost hearts the cause of Adolf Hitler.

The very fact that the countries surrounding Germany are opposed to the new rule as far as it would attempt to affect their nationals gives ample ground for present and future friction.

Already Czecho-Slovakia has prohibited the listening-in to German stations outside the immediate circle of the licence-owner's family. Should he have guests in his house he must not switch on a German programme without making himself subject to prosecution. This is only one case in point.

The Men in Control.

Who, then, are the new men in German radio, and what will be the result of their influence ?

Dr. Goebbels, the Minister of Propaganda, is the supreme head. He has officially declared that he considers news broadcasts by certain foreign-to-Germany stations to be aimed at Germany; he has termed it "provocative propaganda against Germany," and he has announced "effective counter-propaganda."

Immediately under Dr. Goebbels we have Mr. Horst Dressler-Andress, head of the radio organisation of the National Socialist Party, and at the same time head of the radio department in the Ministry for

(Continued on page 772.)

A BROADCAST INTERVIEW



Eugen Hadamovsky, described as Germany's radio dictator, at the microphone, being interviewed by a radio reporter.

Wherever wireless terms are understood "Ohmite" means "The Best

Resistance"

"Better than wire wound."

OHMITE RESISTANCES

The most popular and efficient type of fixed resistance for all general purposes. "Better than wire wound." All values,

50 ohms to 5 megohms.

HEAVY DUTY TYPE 2/3





Safe maximum current carrying capacity of "Ohmites."

100°	F Tem	perature	Rise
Ohms. M	Milliamps.	Ohms. M	
1,000	-40	20,000	8 1
2,000	_35	30,000	.6.75
3,000	29	40,000	6
4,000	24	50,000	5.5
5,000	20.52	60.000	5
10,000	12	80,000	4.24
Other v	alues	100.000	3.5
pro r	ata	100,000	22

Safe maximum current carrying capacity of "Ohmites" Heavy Duty Type.

100° F Temperature Rise						
Ohms. N	lilliamps		Milliamps.			
1,000	80	20,000	16			
2.000	70	30,000	13.2			
3.000	58	40,000	12			
4,000	48	50,000	11			
5,000	40.5	60.000	10			
10.000	24	80,000	8.48			
Other vi	alues					
pro ra		100.000	7			

Ensure a safe and efficient Aerial and Earth. The new AEROFICIENT KIT provides all you need. Complete 6/6 Send jor copy of new Catalogue ready shortly.

THE NEW GERMAN BROADCASTING (Continued from page 770.)

Propaganda. Next to him we have Mr. Eugen Hadamovsky, Director of Transmissions, managing director of the Reichs-Rundfunk-Gesellschaft, and organiser of all the big German government broadcasts.

Eugen Hadamovsky is 28 years old. He is a native of Berlin, and has been active in politics since his student days. He was the originator of the National Socialist radio listeners' organisation.

In May of this year he published an interesting book in which he lays down his creed on propaganda and political power. In one of the chapters he forecast the development which German broadcasting has just been subjected to.

Explaining His Idtals.

Mr. Hadamovsky has the deep-set, dark eyes and the ascetic features of the fanatic. We believe him when he announced that in future German broadcasting would only harbour "servants of the cause."

In an interview which he kindly granted me, he explained his ideals. Broadcasting is a means of influencing the minds of the masses, and is therefore a force which would make this possible. But beyond that and to the same ends all those concerned with broadcasting must follow the "Leader" (Führer); therefore the "Unit" was created, by means of which broadcasters, manufacturers, trade, critics and listeners are kept together.

GERMANY'S RADIO DICTATOR



Twenty-eight years of age, Eugen Hadamovsky has the destiny of German broadcasting in his hands. His intention is to employ radio as the servant of the National Socialist cause, and no criticism of the new order will be permitted via German microphones.

If he succeeds, and there seems little room for doubt, German broadcasting will

Popular Wireless, August 26th, 1933.

certainly become the most important instrument in the hands of the German government, as from first director to last listener, from manufacturer to trader, from publisher to critic all are organised in the big "UNIT."

Does this mean that political broadcasts will occupy the largest part of the programmes? Mr. Hadamovsky told me that this would not be the case. An overdose would be fatal. For what would be the use of programmes which nobody would listen to? On the other hand, no item dare be against National Socialist principles.

Effect on Etheric Peace.

I already stressed the danger of National Socialist broadcasting to the peace of the European ether. Unluckily, or perhaps luckily, broadcasting does not need national frontiers.

So that the moment the Munich station, for instance, starts a series of broadcasts on conditions in Austria viewed from the National Socialist point of view, Austria will retaliate by counter-broadcasts. If the broadcast is found to be seriously offending, some poor ambassador has to protest, and nothing ever happens.

The new régime has been merciless in its treatment of exponents of the old. An old building has been demolished, and no 'man could do that without breaking something.

A new building is in the course of construction. Eugen Hadamovsky, Horst Dressler-Andress, Otto Götz Stoffregen (programme director Deutschlandsender), Richard Kolb (radio critic and auther since 1924, now programme director in Munich) are the names of the architects.

HITLER'S NATIONAL SET

Our Berlin correspondent gives exclusive information and circuit details of the new broadcasting receiver which the German Chancellor has ordered the radio industry to manufacture at a price within the reach of every German.

THE German Ministry for Propaganda considers radio the best means of keeping in close touch with the people and influencing them. But what is the use of broadcasting if you haven't got a goodly percentage of listeners ? Germany only has about six per cent listeners against Great Britain's over ten per cent.

FOR THE GERMAN PEOPLE



It enables Hitler to speak to every home.

The new German government has been unable to lower the licence fee of two marks a month (24 shillings a year at par), but it has exercised its influence with the radio industry to produce a really good lowpriced receiver which will

enable loudspeaker reception of one regional and the Königs Wusterhausen station, at the very least, in all parts of Germany.

Mass Freduced.

The set, which will be manufactured according to a design and drawings issued by the M a n u f a c t u r e r s' Association's central office, will cost 76 marks, complete with valves and loudspeaker, and this small sum can be paid in instalments, if desired. All the 28 German firms will produce the set, each firm getting a certain quota. Output will be centrally c h e c k e d to obtain uniformity. Traders and manufacturers have been

manufacturers have been asked to cut their profits to a minimum for this set; on the other hand, the design is such that room remains for a better quality set for those who wish to pay for it.

Available in Three Typts.

The set will be made in three types, all of which will be on the market in time for the opening of the German Radio Exhibition. The A.C. mains type is to be made in the largest number. The D.C. type follows, and the battery type will be last. The mains sets employ two valves each (D.C. 20-volt type, A.C., one indirectly heated ; one directly heated pentode

MODELS FOR MAINS AND BATTERIES



The receivers will be available in mains and battery types, the two mains versions being shown above. On the left is the D.C. Model and in the centre the A.C. Chassis with its cabinet.

valve), and the battery set three valves.

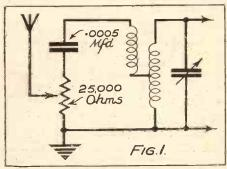
The circuit is straightforward with capacity reaction on aerial, leaky-grid detector, and a resistance-capacity coupled pentode output stage, which supplies 3 watts in the case of the A.C. model. Battery manufacturers are producing a special high-capacity (2.5 amp, hour) anode battery at the absurd price of RM. 6.90. A reserve set of valves will cost 17 marks for A.C. model.



This is eminently a "breakaway" year, when old circuits are being discarded in favour of new and improved ones. In this illuminating article some of the ingenious arrangements which will provide listeners with better radio are discussed and the intricacies of modern design made clear.

IF all the circuits of all the sets shown at Olympia were collected together in one easy-to-handle book (it would be a pretty big book, by the way) some months would still have to be spent before a complete analysis could be made of them.

NO OVERLOADING



In the H.M.V. "Superhet Selective Five" the aerial input is controlled by a potentiometer, so that there is no likelihood of overloading even on the most powerful nearby transmission.

The wealth of advanced technique and ingenuity embodied in such a collection is staggering to contemplate.

Fortunately for the home constructor, little or no attempt is made to keep all such information secret. Indeed, most of the firms freely publish full circuit details of their sets.

Dissecting Circuits

And the constructor should take advantage of the opportunity afforded by this. With the kind of knowledge gained from a more or 'less careful study of the circuits published in "P.W." from week to week he will be able to spend many interesting moments browsing through the theoretical expressions of commercial practice.

But he must realise right at the beginning that it is not so much in broad principles as in refinements and details that the various

"... these refinements and details must not be underes imated. They constitute the major portion of the progress made in the past few years."

circuits of similar classes differ the one from the other.

On the other hand, these refinements and details must not be underestimated. They constitute the major portion of the progress made in the past few years, and their importance is a measure of the advancement of British radio.

But let us, in imagination, wander around the Exhibition and choose quite haphazardly a few circuits and see what they embody.

Here is the "Superhet Selective Five," due to H.M.V.-a compacted medley of vitally useful novelty and refinement if ever there were one. See if you can dissect it, removing sections, as it were, and, stage by stage, unravelling the processes. Start at the aerial. You will note that

either an ordinary aerial or a mains aerial can be used, and that the latter is obtained by joining the aerial terminal, through a .0003 mfd. condenser, to the mains input of

the set. The "front door" of the circuit is parti-The aerial input is cularly interesting. The aerial input is controlled by a potentiometer (see simplified circuit, Fig. 1), and reaches the combined oscillator and first detector valve via a band-pass arrangement.

Inductances in series with the cathode of this first valve provide for the "mixer"



VALVE ADVANCES

Ø

The use of multi-electrode The use of multi-electrode valves as an aid towards simplifying and improving set désign is increasing. There are now valves having as many as five grids, while other new types, such as the double-diode, triode and pentode, are of particular value in automatic volume control (A.V.C.) circuits. The valve shown is the latest Cossor double-diode pentode.

Ø

coupling. And- But we will leave the rest for the constructor himself to unravel.

He will note that a similar kind of aerial feed figures in that totally different set, the Columbia C.Q.A. Battery Radiograph, which is a variable-mu S.G. set with quiescent push-pull.

But, as a comparison between Fig. 1 and Fig. 2 plainly shows, the scheme is not applied in identically the same manner.

It is fascinating to note the multitude of different applications of the same thing. Take such a simple example as the field winding of an energised moving-coil loudspeaker.

You all know one use for this, additionally to the building up of a magnetic field for operating the speaker itself. To act You find this in the "Varley Square Peak Superhet" and many other sets. But an inspection of the circuit of the

"Cossor All-Electric Receiver Model 533"

reveals that here the speaker field winding is also used as an output choke (see Fig. 3). There is a fairly helty output valve, and

* "This is styled 'quiet tuning.' That is, as the set is tun:d from one s'ation to another there is dead silence, all background being entirely eliminated." *.......

the anode current taken by this is ample for the energising purpose.

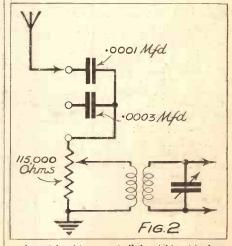
Yet another second use for a speaker field winding is to be found in the Ferranti "Gloria" Superhet, where, in an ingeniously simple manner, the voltage drop across it is utilised for providing grid bias. This is illustrated in skeleton form at Fig. 4.

Grids in **Profusion**

Some of the diagrams look rather complicated at first sight. One or two give the impression of a multi-electrode valve designer's nightmare !

For instance, we have before us as we write a circuit in which the first valve has (Continued on next page.)

INPUT CONTROL



A special resistance-controlled aerial input is also employed in the Columbia C.Q.A. battery Radio-graph, a highly-efficient receiver capable of supplying a large output.

positive bias. But when a station is tuned

in the signal impulse wipes out this bias and

A new symbol appears in many of the circuits. At least, if the actual symbol is

refer to a tiny inductance symbol that is to

be seen nestling close to the inductance,

symbols denoting the field- and moving-coil.

This symbol indicates 'a "hum-bucking"

Another feature of the modern circuit

This has a special significance beyond the

simplifying of the drawing. It indicates,

or is often intended to indicate, the many

contacts made to the metal chassis and metal

PROVIDES GRID BIAS

diagram is that it tends to employ numerous earth " symbols instead of the single one

that figured invariably in earlier circuits.

coil, the object of which is to prevent hum from getting into the speaker's speech coil from the field winding.

Wa

the set springs into life once again.

windings of loudspeakers.

not new its significance certainly is.

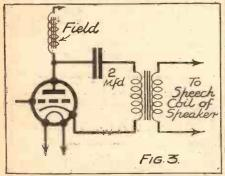


774

five grids and the second valve has three grids, The third valve possesses only one grid, but has three anodes. As a fitting finish the fourth valve embodies three grids. Therefore, including the cathodes (for they are all mains valves), there are no less than 22 electrodes shared by the four valves instead of the 12 there would be if they were all triodes !

In the above order the valves in question are a pentagrid combined oscillator and mixer, an H.F. pentode, a double-diode triode arranged to provide automatic volume control and a pentode output valve.

OUTPUT CHOKE ALSO



An examination of the Cossor all-electric receiver, Model 533 circuit reveals the fact that the speaker field winding is also used as an output choke.

------ADJUSTING A GANGED RECEIVER.

Some notes on how best to perform the essential preliminary operation of trimming a gang-condenser.

DRACTICALLY speaking, it is not advisable to attempt adjusting the trimmers with a naked hand, and in

this respect an insulated tool, such as a screwdriver or a pair of pliers, must be employed. If preferred, a piece of wood shaped at one end can be used quite satisfactorily.

With one of the above tools on hand all the trimming knobs projecting from either the side or top of the condenser, according to its type, must first of all be screwed in, as far as is possible, without straining the threads, then unscrewed about three or four turns each. In this way the trimmers are set near enough equal.

A Two-Point Check

At this setting a weak station must be tuned in on the receiver at the lower end of the dial at a wavelength of approximately 230 metres, and the trimmers adjusted for maximum signal strength as though they were ordinary tuning condensers. When satisfactory results are obtained, the dial must be turned to another weak station, but this time higher up at a wavelength of about 450 metres.

The trimmers must now be slightly readjusted, and at the same time the listener

You cannot absorb such a circuit en bloc in the way one can a straightforward H.F. Det. L.F. hook-up. There are too many overlapping functions. But, taken slowly and carefully stage by stage, you will not find it difficult to sort it out.

You will facilitate the process if you can achieve the knack of disregarding details not relevant to the main principles of the circuit.

For example, most of these modern circuits are liberally studded with fixed condensers. But the work of the majority is merely that of bypassing.

Then all those electrodes : in the pentagrid two of the grids are nothing but screening grids, and the same applies to the pentode. In the double-diode triode two of the anodes are often joined together to function as a simple diode in conjunction with the cathode, which is common to the other elements in the valve.

As a complete alternative to the above orgy of valve electrodes you will find it in the nature of a relief to-turn to a circuit produced by Westinghouse, in which two of their wonderfully useful Westector "Cold Valves" appear.

Novel H.T. Economiser

One of these functions as a detector, while the other operates as an H.T. economiser and reduces the H.T. current when it is not desired in full for the louder passages. A valuable and quite original system.

Another circuital development of importance is to be found in the R.I. superhet. This is styled "quiet tuning." That is, as the set is tuned from one station to another there is dead silence, all background being entirely eliminated.

The way this is done is to paralyse one of the intermediate valves by applying a

should note whether such readjustment improves reception.


Fanel Con'rol

The above method can be applied to all condensers where trimmers are provided; and in some cases where the front section is controlled from the panel by means of a

screens.

small knob, this must be regarded in the same way as one of the trimmers and adjusted as already suggested.

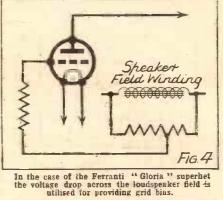
It would, perhaps, be as well to explain that where a multi-H.F. receiver is to be ganged the metal covering provided to fit over the top of the condensers should be fixed in position during the trimming operation.



BATTERY USERS

The "Class B" method of amplification has found a wide application in the latest battery designs. With both Class B and Q.P.P. it is possible to obtain a remarkably generous power output in return for a comparatively small expen-diture of H.T. current. Class B works in con-junction with a driver valve (seen above).

CLASS B FOR POWER





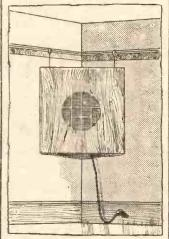
POLISHING PANELS

POLISHING PANELS IN repolishing an ebonite panel that has become scratched, I have dis-covered that after rubbing down with the usual No. 0 glasspaper and theu some crocus powder, a real final polish can be obtained by rubbing the then partly polished panel with a soft rag and liquid metal polish. With a fair amount of "elbow grease" and a liberal amount of patience, I have succeeded in obtaining a polish as good as new.

a polish as good as new. Rub only in one direction, not for-getting the edges and corners.

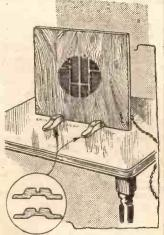
LOUDSPEAKER STAND

I HAVE just made a speaker, of the corner baffle type, which hangs in my drawing-room, but as I have only



For hanging from the picture rail.


the one speaker, I sometimes desire to use it in another room, where there is not a convenient corner to hang it. I have overcome this difficulty by getting a pair of wooden feet, such as are used in making fire screens, and have slotted each one exactly 3 inch



Feet for standing baffle on table.

wide, and deep enough to hold the baffle firmly; the whole can then be stood on the table.

PICK-UP ON PORTABLES READERS who have a portable grainophone and a pick-up are often faced with the problem of how best to use them. If the pick-up is just screwed on the grainophone, it is found READERS



impossible to put the lid down when playing, and the timpy noise from the pick-up spoils results. I solved the problem this way: I unserewed the lid

ONE GUINEA FOR THE BEST WRINKLE!

SUATE


BASE

Readers are invited to send a short description, with sketch. of any original and practical radio idea. Each week £1 1s. will be paid for the best Wrinkle from a reader, and others will be paid for at our usual rates. Each hint must be on a separate sheet of paper, written on one side of the page only. Address your hints to the Technical Editor, "Popular Wireless," Tallis House, Tallis Street, E.C.4, marking the eavelope "Recommended Wrinkles." Will readers please note that the Editor cannot, in any circumstances, guarantee to return rejected Wrinkles, and that payment for published hints is not made until ten days after they appear.

The best Wrinkle last week was sent by Mr. L. A. Cooke, 10, Commercial Road, Hereford, to whom a guinea is being awarded.

off the portable, then put the portable in a box about 3 in. wider and about j in. higher I made a lid 3 in. deep to fit the box. A piece of wood was screwed to the box to fill the extra 3 in. width (see diagram) and at a height to enable it to hold the pick-up. The heather carrying handle is pressed flat. The gramophone is further fixed by two screws through the back of the box into the gramophone. The woodwork is covered with leatherette paper to match the gramophone, and the inside of lid should be preferably covered with filt. The pick-up and sound hox can both be put on a record together to try the echo effect mentioned by Dr. J. H. T. Roberts in "P.W." If the portable is wanted in the summer, all one has to do is to take the two screws out of the back, lift the gramo-phone up and out of the box and screw the lid on again. the lid on again.

MAKING LOOPS IN WIRE NINE people out of ten make loops N in wire the wrong way. They place the point of the pliers near the



CHEAP OIL STONE

MANY readers would, no doubt, be pleased to find an idea for making a cheap oil stone for sharpen-ing small tools. Here it is. A plece of ordinary slate (as used in tiles), albout 5 in. > 2 in., is taken. Being very soft, it can easily be cut to the

An oil-stone made from slate.

V2 WOOD SCREWS (C'SUNK)

VOLTMETER 0.000 OHMS CUR SN Q MAIN -MRIN AMMETER *Ουτ*ρυτ INPUT OHM5 Y1841 Increasing the ranges of meters.

way as an oil stone. Care should be taken in using it, as the slate is very soit.

SAFE SPADE TAGS

SHORT circuits are often caused by spade tags slipping from terminals. This can easily be prevented by bending the ends of the tag perpendicu-larly to the remainder. Thus, when the



Bent spade tags will not slip off.

tag is attached to the terminal, prongs prevent its removal until terminal is sufficiently unscrewed. the

DROPPING METER READINGS

READINGS IT often happens that when one is about to measure voltages in the neighbourhood of 200-400 volts, it is found that the voltmeters available have only a range of 120 to 150 volts. I find the following method very useful in increasing the range of a 'meter. A variable resistance of about 2,000 olums is joined, as shown, either to the high or low-scale reading positive ter-minal. The terminals A and B are placed aiross an H.T. battery of, say, 50 volts, the variable resistances placed all out, and the number of divisions on the scale past over by the needle noted. Suppose the needle reads 50 volts

needle noted. Suppose the needle reads 50 volts the smoothed with coarse sandpaper, finishing with a finer grade. About 4 in trone act end two loles are drilled (using an old drill) to take an 4-in. wood serew. When these holes are countersunk the stone can be mounted the main terminals connected across the variable resistance is left at this value and the main terminals connected across the voltage to be measured. Suppose the voltage to the measured. Suppose the voltage to the sole voltago the voltage to be measured. Suppose the voltage to be det do the sole voltage the sole of 400 volts. The a similar manner

In a similar manner we could increase the range of an annueter. The connections are as shown, the value of the variable resistance in this case being, at the most 5-6 obms.

The procedure for increasing range is ex-actly similar to that for the volt-meter. Care should be taken that the animeter is placed in series with and not everys ex-in merulal in series with and not across, or in parallel with the set. The 'meter and resistance can be attractively housed in a small cabinet with the resis-tance knob covering a "scale-multiplying" scale.

It is thus only nece ary to set the knob to a scale covering the voltage to be measured and then take the reading.

HORT WAYES ULTRA SHORT WAYES HORT WAYES ULTRA HORT WAYES ULTRA

COMPLETE WITH FOUR VALVES £5.12.6

And when you see the Great Free Chart of the All-Wave All-World "Skyseraper" 4, which tells you how to build it and how to work it and why it gives such marvellous results, you will agree at once that it will be wise of you to build for yourself rather than buy a factory assembled receiver which cannot give you these new and intriguing short wave stations. The FREE CHART simplifies everything; there are pictures of every part, with every wire numbered, every hole lettered, every terminal identified. YOU CAN'T GO WRONG ! But get the Chart and see for yourself-then build the Lissen All-Wave All-World "Skyscraper " 4, the SET THAT **SPANS THE WORLD !**

To LISSEN, LTD., Publicity Dept., ISLEWORTH, M	IDDLESEX.
Please send me FREE CHART of th Al:-World "Skyscraper."	e All-Wavs
RAME	
ADDRESS	

COUPON BRINGS YOU FREE CHART KA

AMERICA · AUSTRALIA-ALL ON ONE SET!

EDIUM WAVES · LONG WAVE

DOUBLE BALANCED PENTODE OUTPUT AND MOVING COIL SPEAKER

At last the day of All-World Radio has arrived, and you can build with your own hands the first receiver to give you not only England and Europe, but America and Australia direct. The Lissen All-Wave All-World "Skyscraper "4 tunes from 12 to 2100 metres. It brings two complete new wavelength ranges within reach of the ordinary listener—stations and programmes which before he was never able to receive—Ultra Short and Short-Wave transmissions from the ends of the earth. And remember you get these stations through Double-Balanced Pentode Output giving brilliant reproduction on a Moving-Coil Speaker—as much power as a Mains Set from ordinary high-tension batteries. Lissen have made this All-Wave All-World Radio available to Home Construc-

tors first, because it brings back the thrill of conquest to hear America and Australia *direct* on a set you have built yourself, it makes you an enthusiast to realise what a wonderful thing you have created !

NOW BUILD THE SET THAT SPANS THE WORLD!

Kit complete with walnut Consolette Cabinet and Moving Coil Speaker

. 2

6

£8

Did you know that the response curve of your ear is not straight? That the ear can supply notes not emitted by the londspeaker, and that it can play tricks with lond and soft sounds? These facts are interestingly dealt with By J. F. STIRLING.

ONE of the rather unlooked for results of loudspcaker and electrical reproducer

development in general is the very considerable advance which has been made in the scientific knowledge of certain aspects of the sense of hearing.

Consider the sensitivity of the ear, for instance. Research has established that a normal ear is exceedingly sensitive to changes of pitch, a frequency change of as little as 0.3 per cent. being discernible by the normal (and musically untrained) ear.

Again, it is found that the ear is not evenly sensitive throughout the musical scale. The average ear reaches its maximum degree of sensitivity at notes of approximately 2,000 cycles frequency.

Cut Off in the Ear.

There may be many people known personally to you who are unable to discern any musical note when the top key of a good pianoforte, about 5,000 cycles, is struck. Such folk only hear the blow of the pianoforte hammer.

Similarly, there are many people who, sitting in a church, cannot pick up the lowest note of the organ (about 30 cycles frequency) as sound, but who can readily appreciate it as a species of vibration.

You know, of course, that no musical

CAN YOU HEAR THEM?




Surprising though it may be, some people arc unable to hear the top notes of the piano.

note is "pure." All notes produced by musical.instruments consist of a mixture of vibrations of varying frequencies. The lowest frequency, which, incidentally, determines the pitch of the note, is the *fundamental*.

The higher frequencies (octave, twelfth, double-octave, and so on) are termed the overtones, harmonics, or upper-partials, and their presence in varying degrees along with the fundamental note gives rise to the " quality." or " timbre." of the note.

"quality" or "timbre" of the note. For instance, "Middle C" played on the pianoforte and on the violin both have the same fundamental pitch, but they have entirely different characters or qualities, due to their different admixtures of harmonics.

TESTING RESPONSE



It is possible with certain instruments to measure the comparative response of a londspeaker at different frequencies.

It is a very remarkable fact indeed that the ear is capable of supplying the fundamental to a note when only the overtones or harmonics of the note are present.

Small horn loudspeakers, gramophones of the old type and similar speaking instruments never used to be able to supply bass notes much lower in pitch than Middle C (256 cycles). The fact, therefore, that with their use we did hear lower notes to some extent results from the marvellous property of our ears for actually supplying fundamental tones which were entirely absent from the reproduction.

Curious Property.

Another curious property of the ear is that it can render itself very sensitive to faint sounds and very insensitive to extremely loud sounds.

If, when a certain limit of sound intensity

has been attained, further energy is put into the vibrating system or mechanism, there is not much increase in the intensity or londness of the resulting sounds,

In fact, as the intensity of a source of sound is increased (particularly when the sound is deficient in lower notes) there comes a point at which the sound produces a tickling and even an actually painful sensation in the ears.

Sensitivity of Hearing.

You can easily test the sensitivity of the hearing to variations in sound-intensity by connecting a variable resistance across the terminals of a loudspeaker. Let the subject of the experiment sit with his back to the speaker, and then, when you are gradually varying the resistance placed across the speaker terminals, get your subject to inform you immediately he is aware of any increase or decrease of the sound's intensity.

A few simple experiments in this direction will pretty soon convince you that not only

.C ²	C ³	C ⁴
1024	2048	4096

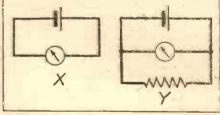
A table showing relative frequencies of the "C's" of the pianoforte keyboard. Successive octaves below Middle C are denoted by suffixes C₁, C₂, etc.; above Middle C by indices C¹, C^{*}, etc.

are different pairs of ears of different sensitivities, but also that, as a general rule, their power of differentiating between fine degrees of "loud" and "soft" is very severely limited.

* BATTERY RESISTANCE

To find the internal resistance of a single cell, connect a voltmeter (preferably a

moving-coil instrument) across cell to obtain E.M.F. (X). Now join a resistance R of known value across cell, obtaining a new reading which is potential difference across resistance (Y).



How you can find the internal resistance of a cell in a simple manner.

Then resistance of cell = $\frac{R(X - Y)}{V}$ ohms.

Reading Y should be taken quickly. Resistance R can be 2 or 4 ohms.

Interesting results can be obtained from tests of cells in this way. For instance, a cell from a 100-volt H.T. battery showed an internal resistance of $7\frac{1}{2}$ ohms, and as there are some 66 such cells forming the complete battery, the total resistance will be in the region of 500 ohms—think of this! common to all anode circuits, when working an ordinary non-decoupled receiver.

One H.T. accumulator cell was then tested, and found to have an internal resistance of '15 ohms. Fifty cells, in this case, make up 100 volts, and the total resistance amounts to a mere 7.5 ohms.

Moral: Decouple-DECOUPLE '



ONTINUING the constructional details

of the Olympia Super, commenced last week, we now have to consider some of the main points concerning the assembly and wiring and the operation of the set.

As was seen last week, the majority of the components are mounted on the top of the baseboard, though the fact that the coil unit is fixed below frees a large area which is of value in obtaining a compact vet efficient layout.

Compact Layout.

The three wiring diagrams show clearly how the various parts are disposed, and the exact positions of the different components should be carefully noted. There is no space to spare, for in order to keep the set



This highly efficient five-valve A.C. all-electric receiver embodies the very latest developments in superheterodyne technique and will provide a wealth of inter-ference-free entertainment from stations in every part of Europe. Its superlative reproduction, amazingly simple control and enormous power place it definitely in the forefront of modern set design. Constructional details are given below

By the "P.W." RESEARCH DEPARTMENT.

inside moderate dimensions everything has to be packed carefully into the space available above and below the baseboard.

At first sight there appears to be a certain amount of waste space on either surface of the board ; but this is not actually

so, for the components are not only arranged to give a compact design : they are placed to give efficient operation. Hence we unavoidably get such areas as that to the left of the gang condenser and that to

the right of the under-baseboard diagram, both apparently absurdly free from components.

In a set of this description the wiring between the various parts should be kept

as direct as possible, so in your copy of the model do not attempt to alter the layout to make it "prettier" and to fill up the spaces we have mentioned, for by so doing you will lengthen the wiring, alter the orientation of many of the parts and pave

HERE ARE THE CORRECT VALVES

Make	1st Det.	Oscillator	Int.	2nd Det.	Output
Cossor	41M.S.G.	41M.H.L.	M.V.S.G.	41 M.H.L.	M.P./Pen.
	S.4V.A.	354V.	V.M.4V.	354 V.	Pen.4V.
	A.C./S.G.	A.C./H.L	A.C./S.G.V.M.	A.C./H.L.	A.C./Pen.
	M.S.4B.	M.H.4	V.M.S.4	M.H.4	M.P.T.4
	M.S.4B.	M.H.4	V.M.S.4	M.H.4	M.P.T.4

the way for possible failure in operation. Keep the layout as given if you want to be sure of the results that the set will give. At first sight it may not be clear what

(Continued on next page.)


USE THESE PARTS AND MAKES FOR YOUR OLYMPIA SUPER

Component	Make used by Designer	Alternative makes of suitable specification recommended by Designer	Component	Make used by Designer	Alternative makes of suitable specification recommended by Designer
 triple-gang tuning con- denser Set superhet coils Intermediate frequency transformers Five-pin valve holders 	J.B. "Nugang," type A Colvern K61, K62, K63 Colvern, type 110 W.B., large type	Benjamin, Ferranti, Tel-	 350-ohm resistance with terminals or wire ends 250-ohm resistance with terminals or wire ends 10,000-ohm resistance with terminals or wire ends 	Graham Farish "Ohmite" Graham Farish "Ohmite" Graham Farish "Ohmite" Bulgin VS32-	Dubilier Dubilier Dubilier Lewcos
2 2-mfd. fixed condensers 1 2-mfd. fixed condenser 2 1-mfd. fixed condensers	Telsen W226 Igranic 2231/73 T.C.C., type 59	sen, Lissen Lissen, Dubilier, T.C.C., Ferranti Ferranti, T.C.C., Lissen, Dubilier Lissen, Dubilier, Ferranti, Igranic	1 H.F. choke 1 Mains transformer 1 Metal rectifier	Ferranti AF3 Lissen LN5299 Telsen binocular R.I., type EY37 Westinghouse H.T.9 Varley, type EP17	Telsen, R.I., Lissen, Varley R.I., Telsen
2 4-mid. fixed condensers 1 4-mid. fixed condensers 2 ·25-mid. fixed condensers 2 ·1-mid. fixed condensers 1 ·002-mid. fixed condenser 1 ·005-mid. fixed condenser	Dubilier, type LSB T.C.C., type 80 Telsen, small type Telsen, small type Dubilier, type 620 Dubilier, type 620	T.C.C. Dubilier Telsen, T.C.C., Graham Farish, Lissen	1 Thermal delay switch 1 Combined mains plug and fuses 1 Mains energised loud- speaker 1 Pair terminal blocks 2 Terminals	W.B. (2,500 ohms.) Goltone	Belling & Lee, Bulgin Goltone, Belling & Lee,
 0003-mid. fixed condenser 0003-mid. fixed condenser 001-mid. fixed condenser 0003-mid. fixed condenser 0005-mid. fixed condenser 	Dubilier, type 670 Dubilier, type 670 .T.C.C. 34 25A	Dubilier T.C.C., Lissen, Dubiller, Graham Farish	 7 Lengths of insulated sleev- ing 10 Yards 18-gauge tinned copper wire 2 Anode connectors 	Goltone Belling & Lee	Clix, Bulgin
 t-megohm grid leak with wire ends 50,000-ohm resistances with vertical holders 20,000-ohm resistances with vertical holders 	Dubilier, 1 watt Graham Farish "Ohmite" Graham Farish	Lissen, Goltone, Igranic	 Aluminium panel. 12 in x 10 in. x 16 gauge Metaplex chassis 14 in. x 10 x 5⁴/₅ in. Baseboard, and haffle- board assembly 	Peto-Scott Peto-Scott Peto-Scott	
3 5,000-ohm resistances with vertical holders 1 500-ohm resistance with vertical holder 1 30,000-ohm resistance	Graham Farish "Ohmite" Graham Farish "Ohmite" Graham Farish "Ohmite"		1 Cabinet Flex, screws, etc. AERIAL AND EARTH		on "Superial"; Goltone ice ; Bulgin lightning switch;
1 5,000-ohm resistance	Graham Faris'i "Ohmite"	-	Radiophone "Receptru "		,,



the dotted line running across the wiring diagram by the back of the variable condenser indicates. This is not the edge of metal foil, as it might appear, for a completely metallised baseboard is used in the set. It is the indication of the foot of the metal panel, which is unusually deep. The mounting of the components is normal, with the exception of the two intermediate frequency transformers. These have underneath them spring contact strips which are for earthing the casing, base and screen of each unit.

In order to ensure that good baseboard



The intermediate transformers are provided with trimmers which enable accurate matching to be achieved, the necessary adjustments being easily carried out with the aid of a pencil or length of wood, as shown in the photograph. The wiring for the above-basehoard radio section of the receiver is given in the diagram on the left.

earthing is achieved, the earthed terminal of each intermediate is connected to the spring under the coil by means of a piece of copper foil. This is shown clearly marked in the diagram of the above-baseboard wiring, and should not be omitted.

All the power and speaker connections are made by means of flex leads, for they need be but short, being joined directly on to the power-pack loudspeaker section, which fits alongside the set in the same cabinet.

Correlating Diagrams.

Finally, it will be noticed that the holes through the baseboard are lettered so that the two diagrams, above and below, can be correlated quite easily. One letter may cause slight hesitation of the constructor, however, and that is "E," which denotes the hole through which a lead from the positive terminal of the first intermediate transformer goes to part of the H.T. circuit.

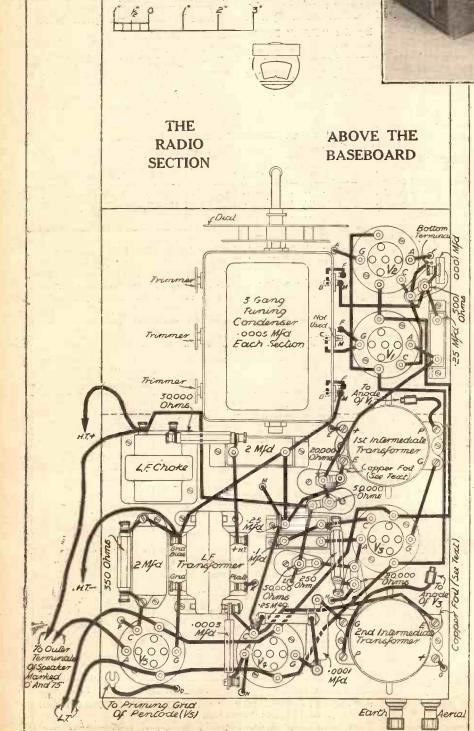
As this hole is close to the + terminal it should not be confused with "E" denoting "earth," the adjacent terminal on the intermediate; but in case there is any such confusion we have spent a little time in explaining the point.

Excellent Accessibility.

It should also be noted that in the construction of the set section the full length of batten is used on one side to support the baseboard, but on the other only a short length is used. This is important because, while it gives ample strength and rigidity, it allows really excellent accessibility for wiring the under part of the set. If fulllength battens were used on each side it would be very difficult to wire the under baseboard components, even if they could conveniently be fixed in position.

The power-pack and loudspeaker section is much easier to build, containing very few components and being extremely simple in circuit.

The loudspeaker employed is of the mains-energised type, being supplied by the anode current of the set flowing through (Continued on page 782.)



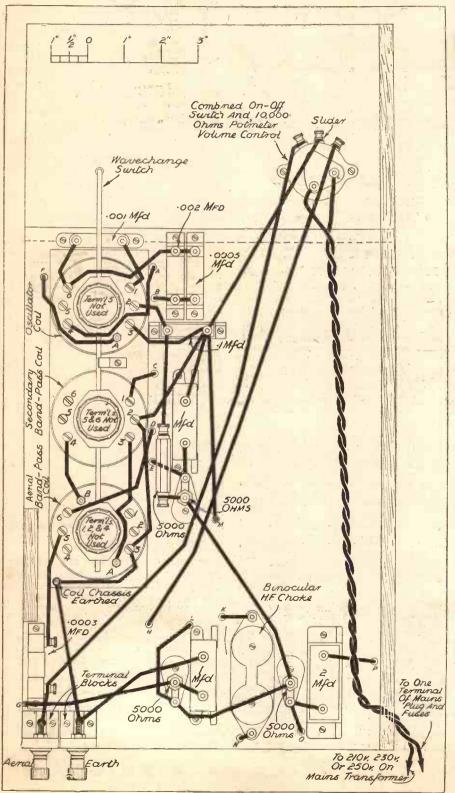



781

HOW TO MAKE THE OLYMPIA SUPER (Continued from page 780.)

the field windings. These windings are also used as the main smoothing choke, thereby providing a useful saving of parts, while a secondary smoothing choke, in circuit with the detector of the set, doubly ensures silent operation. This latter choke is situated on the set portion of the receiver.

A thermal-delay switch is an important item in the power pack, for^{*}it prevents any H.T. being applied to the set until such time as the valves have heated up. This obviates high voltage build-up due to the application of H.T. with no load.





This view of the under-baseboard portion of the radio section is shown side by side with its wiring diagram. It will be observed that the volumecontrol potentiometer and "on-off" switch are combined—a feature which makes for easy handling.

Note that the thermal-delay switch is operated by means of the 4-volt heater winding on the mains transformer. Its heating winding is, therefore, practically at earth potential; so, to prevent large difference of potential between the winding and the armature, the switch is connected in the H.T. — lead of the power pack. If it were in the H.T. + feed the potential between the winding and the armature would be of the order of 350 volts when the set was fully working, and possibly some 500 or so volts during the peak period while the valves were heating thus placing an unnecessary strain on the insulation.

Connecting Set and Power Pack.

In the connection of the set and power pack together the two leads marked H.T. + and H.T. - on the set are joined to the two respectively marked terminals on the smoothing condenser next to the loudspeaker on the power pack.

The L.T. leads connect to the two terminals on the power transformer marked 2V., and the loudspeaker leads go to the two outside terminals on the speaker transformer, 0 and 75. The other taps on the transformer do not concern us here, as they are for use when a valve other than a pentode is used for the output stage. The impedance equaliser across these terminals is essential to obtain good balance between high- and low-note reproduction.

On-off Switch Wiring.

The wiring diagrams show exactly how the on-off switch (incorporated in the volume control) is connected to the transformer, the lead which goes to 210, 230 or 250 on the transformer being fixed to that terminal which is nearest above the voltage of the mains. Thus 200-volt mains go on 210, 220 on 230, and 240 on 250

(Continued on page 801.)



The sensational Telsen range now comprises over 500 component parts and constructor's outfits. For full details, catalogue numbers and prices, see the wonderful new Telsen Radiomag, issue No. 5, which also contains 3 full size 1/- Blueprints and a wealth of invaluable radio information. Get your copy now-price 3d., from your nearest dealer.

TEAR OUT AND KEEP THE NEXT FOUR PAGES



TELSEN ELECTRIC CO., LTD., ASTON. BIRMINGHAM

ENORMOUS IN THE PRICE OF

NOW-just when you are thinking again of set-building, Telsen announce almost unbelievable reductions in the price of radio components-reductions which mean that the highest quality components now cost you less than ever before ! And in addition to these sensational price reductions, many Telsen components have been completely re-designed and improved—at no increase in price ! Buy all the components you want, either for improving your present set, or building a new one, from the wonderful Telsen range—NOW.

> For full details, prices and catalogue numbers of the complete Telsen range (over 500 component parts, many of which have been improved in design at no increase in price), see the new Telsen Radiomag, Issue No. 5, price 3d.



TELSEN BINOCULAR H.F. CHOKES Were 5/- .. NOW 3/6



TELSEN STANDARD H.F. CHOKES Were 2/- ... NOW 1/6

SHORT-WAVE H.F.

ANNOUNCEMENT

NOW 2/6

TELSEN

Were 3/6



TELSEN INTERVALVE L.F. COUPLING CHOKES 40 hy. Were 5/- NOW 4/9 100 hy. Were 5/- NOW 4/9



TELSEN OUTPUT CHOKES Were 7/- ... NOW 6/3 TAPPED PENTODE O.C. Were 7/6 ... NOW 6/9 POWER PENTODE O.C. Were 10/6 ... NOW 9/6




TELSEN DUAL RANGE AERIAL COILS Were 7/6 .. NOW 5/6

THE

TELSEN

OF



TELSEN SUPERHET COILS Were 25/6 .. NOW 21/6



TELSEN H.F. TRANSFORMER COILS Were 5/6 NOW 4/6



Were 8/6 .. NOW 7/6 TWIN MATCHED Were 17/- .. NOW 14/6 TRIPLE MATCHED Were 25/6 .. NOW 21/6

ELECTRIC



TELSEN I.F. TRANSFORMER COILS Were 12/6 .. NOW 7/6

Were 17/- .. NOW 14/6

BAND PASS OSCILLATOR COIL UNITS

Were 25/6 .. NOW 21/6

OSCILLATOR COILS

SEN AIR DIELECTRIC

TUNING CONDENSERS

Were

4/6

4/6

4/6

TEI

.00025 mfd.

LT D ...

-00035

0005

CO ..

Were 8/6 .. NOW

7/6

NOW

2/6

<u>3</u>/6

6

3

ASTON.

BAND PASS



TELSEN GANGED TUNING CONDENSERS Were NOW Single Units 9/6 7/6 Twin Ganged 16/6 12/6 (Dust Cover 2/- extra)

Triple Ganged 22/6 17/6 (Dust Cover 2/6 extra)



TELSEN BAKELITE SLOW-MOTION DIALS Were NOW Black .: } 2/- 1/6

BIRMINGHAM





TELSEN ILLUMINATED DISC DRIVES

2/6NOW Were 3/6




TELSEN SMALL FRICTION DISC DRIVES

NOW 2/~ Were 2/6



TELSEN PRE-SET CONDENSERS 002 mfd. Were NOW -001 •0001 •0003 1/31/6 ...



TELSEN "313" DISC DRIVES Were 4/6



TELSEN PAPER BLOCK CONDENSERS 500-Volt Test NOW Were 4/9 5/6 4 mfd 7/-8/-9/6 19/6 . .

1,000-Volt Test NOW Were 6/6 4 mfd 9/6 . . 9/6 14/6

6

8



TELSEN PAPER CONDENSER 500-Volt Test NOW Were 1/3 '01 Cap. Mfd. 1/6 1/2

-04		-9	1/9	1/3
1		17	1/9	1/6
-25	5.3	53	2/-	1/6
-5			2/3	1/6
1.		11 20	2/3	1/9
2.			3/-	2/6
			olt Test	
			Were	NOW
01	Сар	Mfd.	2/6	1/9
°C4	·. ••	22	2/9	1/9
1	50	**	2/9	2/-
-25	\$7	79	3/~	2/-
•5			3/3	2/-
P.			3/6	2/6

5%

3/6

11 NOW 3/6



TELSEN PUSH-PULL SWITCHES Were NOW 9d. 1/-2-pt. 1/-1/3 3-pt 1/3 1/6 4-pt



TELSEN MAINS SWITCHES NOW 1/6 Were 1/9



TELSEN PENTODE TONE CORRECTORS NOW 2/6 Were 3/6



TELSEN VARIABLE TONE CORRECTORS NOW 4/6 Were 5/6



"ACE" TRANSFORMERS NOW Were 5-1 5/6 4/9TELSEN "RADIOGRAND L.F. INTERVALVE TRANSFORMERS Were Ratio 6/9 7/6 6/9 9/6 3-1 7/6 10/6 7-1 ... 9/6 1.75-1 .. 10/6

SEN

1-1 Radiogrand 10/6 Multi-Ratio Radiogrand 10/6

TELSEN

HUM ADJUSTERS

TELSEN VOLUME CONTROLS

50,000 ohms with

mains switch combined ...

Were

5/6

NOW 24

Were 2/9

OUTPUT TRANSFORMERS Were

NOW 9/6

9/6

2 6

NOW

 $\frac{4}{6}$



785

TELSEN LOUDSPEAKER UNITS Were 5/6 .. NOW 3/6



TELSEN "MAJOR" LOUDSPEAKER CHASSIS Were 10/6 .. NOW 7/6



TELSEN "181 " LOUDSPEAKERS Were 10/6 .. NOW 8/6



TELSEN ** 182 ** LOUDSPEAKERS Were NOW 11/6 Dia, 11 in. . 17/6 TELSEN " 183" LOUDSPEAKERS Were NOW 12/6 Dia. 141 in. 22/6

NOT only sensationally reduced prices-not only improved designs and increased efficiency—but also a large number of entirely NEW components ! The wonderful Telsen range now covers every radio requirement-from the smallest yet most efficient Iron-Cored Coils, and the latest "Class B" Components, to the most sensational all-mains, battery and constructor sets ever designed. See the complete range on Stand No. 88 at Olympia, to-day.



TELSEN IRON-CORED SCREENED COILS Employ an iron-dust core, achieving Employ an iron-dust core, achieving greatly reduced size with considerably increased magnification and selectivity. Single Coil . . . Price 8/6 Twin Matched Coils ", 17/-Triple Matched Coils ", 25/6



TELSEN SCREENED H.F. CHOKES The metal screen, which is connected to an earthing terminal, entirely prevents interaction. "All Wave" (10-2,000 metres). Price 4/6

"Standard " (100-2,000 metres) Price 2/6 "Short Wave " (10-100 metres) Price 3/-



TELSEN 7-PIN VALVE HOLDERS For the latest types of valve, such as "Class B" valves. The terminals are numbered action R.M.A. system. 7-pin Solid Type ... Price 7-pin Anti-Microphonic Type umbered according to the standard Price 1/6



TO THE WONDER

Sensational

TELSEN "CLASS B" DRIVER TRANSFORMERS Made in two ratios covering the requirements of all the "Class B" valves available at present,

Ratio (Overall) (Primary to half-secondary) Price 1-1 2-1 8/6 8/6 15-1 3-1



TELSEN "CLASS B" OUTPUT CHOKE

For matching to any M.C. speaker having either a high resistance speech coil or a low resistance speech coll of a low resistance coil and input transformer. D.C. resistance 220 ohms per half winding. Total inductance 18 henries. Price 8/6

TELSEN "CLASS B" OUTPUT TRANSFORMER

For matching to M.C. speakers having low resistance speech coils. Primary resistance 200 ohms per half winding. Price 8/6



TELSEN HIGH VOLTAGE ELECTROLYTIC CONDENSERS

Supplied with special bracket and terminal for mounting on any type of baseboard or chassis.

275 working capacity peak voltage. 4 mfd. Price 3/6 6 , , , 3/9 8 , , , 4/= 6 " 8 " 500 working capacity peak voltage. 4 mfd. Price 4/6 6 8 ...

22 5/6

pension in the wiring. 25 mfd. at 25 volts 50 ... 25 ... 25 ... 50 ...



TELSEN BAKELITE DIELECTRIC REAC-TION CONDENSERS Entirely re-designed, Now Enurely re-designed. Now incorporate several valu-able improvements with no increase in price. En-closed in a dust-proof bakelite case

akelite			
·0003 п	ıfd.		-1/
·00015			1/
·0001			1/
.00075			2/
-0005			2/
	11		
TELS	EN	AL	RIAI

9 9 9

SERIES CONDENSER WITH SWITCH Similar to the new reaction condensers, providing an ideal selectivity and vol-

ume control. 0003 mfd. 21. TELSEN DIFFEREN-TIAL CONDENSERS Similar in design and construction to the new reac-tion condensers. 0003 míd. 2/-00015 ., 2/-2/- 2/-LLOI

> ... Price 2/6 зí 3/# 3/#

a-a-i -47

TELSEN 25 MFD 25 VDC WORKING VOLTAGE 26. 2735

TELSEN LOW VOLTAGE ELECTROLYTIC CONDENSERS

Very compact, with wired ends for easy sus-

OUS MED. ISOCY TEST

TELSEN SMALL TUBULAR CONDENSERS

Very small yet highly efficient, with wired ends for easy suspension in the wiring. Capacity Price Capacity Price 0001 mtd. 1/- 002 mtd. 1/-0002 ... 1/- 005 ... 1/-0003 ... 1/- 006 ... 1/-0003 ... 1/- 01 ... 1/3 001 ... 1/6



H.T. UNIT AND L.T. CHARGER FOR A.C. MAINS For input voltages between 200 and 250 at 40 to 100 cycles. Charges 2, 4 or 6 volt accumulators at 0.5 ampere. Price £4 17 6

H.T. AND L.T. UNIT FOR A.C. MAINS Similar to above but with the L.T.C.harger replaced by a centre tapped transformer winding capable of supplying 2.5 amps, at 4 volts ... Price £3 7 6



H.T. UNIT FOR D.C. MAINS For D.C. inputs of from 200 to 250 volta, Price £1 15 0



TELSEN RESISTORS WITH WIRED ENDS

Very small and light, and easily suspended Very small and light, and easily suspended in the wiring of a receiver. Supplied in the following values .- Power rating of 1 and 1 watt: 250, 500, 1,000, 1,250, 5,000, 10,000, 200,000 25,000, 50,000, 100,000, 250,000, 500,000 ohms resistance . Price 1/-Power rating of 2 watts: 250, 500, 1,000, 1,250, 5,000, 10,000, 20,000, 25,000, 50,600, 100,000 ohms resistance . Price 2/-3 and 6 mut there are the output of the second sec 100,000 ohms resistance . Price 2/-3 and 6 watt types can be supplied on demand.



001

786

TELSEN

Full details of the Telsen 'Class B Four' Kit are contained in the Telsen Radiomag No. 5, Price 3d. Full size blueprint of this Kit, as well as of two constructor sets, given free with every copy.

TELSEN "CLASS B FOUR" KIT "Class B" establishes its tremendous superior-ity beyond all question in this astounding Telsen Kit-set. It represents a triumphantly successful application of "Class B" principles by Telsen Technicians, giving an undistorted output of nearly 2 waits with the use of only ordinary batterics. Never before has any home constructor been able to build so sensational a set, so easily and so cheaply, as he can with the brilliant new Telsen" Class B Four" Kit. It is available in two forms as follows (in addition to the separate Constructor's Outfit). Telsen "Class B Four" Kit a Composed

Telsen "Class B Four" Kit of Components Price £3 17 6 Telsen "Class B Four" Kit of Components With cabinet, and moving coil speaker Price £ 5 1 7 6

In addition to those listed on this page, the Telsen range also includes among many others the following

CHOKES Smoothing Choke, 28 hy. Price 1 2/6 COILS Coil Switch Coupling As-sembly ... Price 6d. Coil Switch Knob As-sembly ... Price 1/-TUNING Bakelite Dielectric 0003 mfd. .. Price 2/-0005 Price 2/-
 FIXED CONDENSERS

 Mica

 Capacity:

 Price

 0001 to '001 mfd.

 -002 mfd.

 Tag

 '0001 to '001 mfd.

 4d.

 O001 to '001 mfd.

 006

 Tag

 '0001 to '001 mfd.

 CONSTRUCTORS' CONSTRUCTORS' KITS All-Mains S.G. 3, 200/250 volts, 50 cys. 138/6 All-Mains S.G.3, 200/250 volts, 25 cys. 131/-All-Mains S.G.3, 100/110 volts, 50 cys. 138/6 Super Selective Four 93/6 Super-Six 118/6 "325 STAR" 39/6 VOLUME CONTROLS **VOLUME CONTROLS**

Price

ANNOUNCEMENT

Ohm

10.000

0.000

CONSTRUCTORS' OUTFITS				
Super-Six "	Price 7/6 7/6	H		
Four All-Mains S.G. 3 325 STAR "	7/6 3/6	30 H		
-l Price	7/6 2/6 4/-	031		
60 m.a. Fuse Bulb Price Mains Type	6d.	5		
5 meg	Price 6d.			
	6d. 6d.	5		
FUSE HOLDER	Price 6d.	V		
GRID LEAKS	6d. Frice	222		
25 meg.	6d. 6d.	H		
	6d. 6d. 6d.	4		
Grid Leak Holder	6d. 6d. 6d.	4 5 1		

OF

THE

RESISTANCES (Fixed)
Cartridge Type
Price 300 to 200,000 chms 1/-
CartridgeResistance
Holder 9d. Spaghetti Type
Ohms Price
300 to 1,000 6d. 1,500 to 5,000 9d.
10 000 · 20 000 · /
50,000 to 100,000 1/6
TERMINALS, ETC.
TONE CORRECTORS
"336" Unit Price 5/6
TRANSFORMERS
(Intervalve) 5-1 Audioformer 11/6
MAINS
ATAZAAL VAJ

TRANSFORMERS Volt. Cys. 100/110, 40/100 200/250 40/100 200/250, 25/40 200/250, 40/100 H.T. 275-0-275 Price 32/6 32/6 45/-VALVE HOLDERS Price

6d. 8d. pin Solid Type ... -pin -pin Anti-Micro. 8d. Iniversal

Ο


TELSEN " AIR MARSHAL "

TELSEN 'CLASS B FOUR ' KIT Constructor's Outlit

The ultra-selective, ultra modern circuit of this wondermodern circuit of this wonder-ful Telsen three-valver mates it the most efficient set of its type ever produced-yet it is simpler to operate, cheaper to rum, and costs less to buy. It is absolutely self-contained in a beautiful cabinet of modern design, finished in Walnut and is supplied com-plete with valves, batteries and either Moving Iron or Moving Goil Loudspeaker. With Moving Iron Loud-speaker Price £4 17 6

Or can be had for 9/6 down and 12 equal payments of 9/6. With Moving Coil Loud-speaker Price £5 5 0

Or can be had for 10/- down and 12 equal payments of 10/-.



RANGE/

TELSEN "464" A.C. MAINS RECEIVER

"dot A.C. MAINS RECLEVEN Telsen's previous experience in the all-mains field has been an invaluable aid in the production of this superb new all-electric receiver. It has that lasting per-fection which means the practical elimina-tion of the "servicing" bugbear. Its brilliant circuit incorporates every con-ceivable ultra-modern refinement, including the new Telsen Iron-Cored Coils, Variable Tone Control, New Type Moving Coil Speaker, Single Knob Tuning, Wavelength Calibration, etc., in a beautiful Walnut-finished cabinet, providing really astound-ing selectivity with amazing sensitivity, exceptional volume and wondeful tone. Price E9 9 00

Price £9 9 0



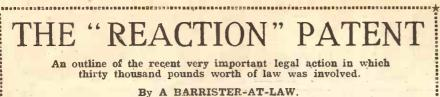
P TELSEN ELECTRIC co.

9d.

LTD ASTON

BIRMINGHAM

DESIGN



и К завае на селото на поли и на поли и на поли и на поли и на поли на поли на поли на поли на поли на поли на поли

IN the early days of broadcasting the famous reaction patent overshadowed

the whole radio industry. Even the home constructor spoke of it: sometimes with bated breath and at other times with considerably more vigour—particularly where he found himself asked to pay tribute at the rate of 12s. 6d. a valve.

The patent was first issued in 1913 to Mr. C. S. Franklin. It was held by the Marconi Co. for the full term of sixteen years, when it lapsed, in 1929, by the passage of time.

Though now as dead as mutton, it has recently enjoyed a brief—and expensive resurrection in the High Courts, where an action was brought by the Marconi Co. against Philips Lamps, Ltd., for alleged infringements committed during the period when the patent was still in force.

Questioning Expert Witnesses.

The Philips Lamps Co., by way of defence, attacked the validity of the patent, alleging that the invention for which it was granted was not in fact new in 1913, but had previously been known and used. Further, they argued that the patent specification was ambiguous and misleading and contained no subjectmatter. Finally, even if the patent was good they had not infringed it.

Obviously both sides were well armed and all prepared for a first-rate scrap. And it was so. The action lasted from June 13th to July 3rd, during which time over 4,000 rounds of ammunition were fired off in the form of questions to expert witnesses, some being so involved that **Professor Appleton** was called upon to act as technical adviser to the judge. In all, the cost of the proceedings will exceed £30,000.

For the Marconi Co., Mr. H. A. Gill, the well-known patent agent, said that the basis of the patent was Mr. Franklin's discovery that if a valve was back-coupled between the anode and grid currents it could be used in wireless reception to give increased selectivity, without self-oscillation, and a wider "reach."

Known Before 1913.

He referred to an alleged prior publication of the principle of reaction in an article by C. D. Lindredge, entitled "Ionized Gas for Telephone Receivers," which appeared in "The Telephone Engineer" dated September, 1912, but denied that it referred to the kind of valve reaction covered by the Marconi patent.

He agreed, however, that reaction, used deliberately to produce self-oscillation, was known before 1913 as a scientific fact, but it was not, in his opinion, common knowledge.

Major Prince said that, in his opinion, there was a sort of "no man's land" which lay between the use of no backcoupling at all and the point where the circuits were so tightly coupled together that the valve generated continuous oscillations. The latter condition was commonly employed in transmission circuits. The reaction patent, however, was only intended to cover the use of a certain degree of back-coupling—short of the point of self-oscillation, but sufficient to amplify the signals in reception and improve both the range and the selectivity of the set.


For the Defence.

For the defence Counsel urged that the principle of reaction was known some time before the date of the Franklin patent, and that, in any case, the circuits used by Philips Lamps, Ltd., did not come within the patent because they did not use a tunedanode circuit. He said that Franklin's anode circuit was tuned, and argued that this was an essential feature of the invention.

At the conclusion of the case Mr. Justice Maugham announced that he must reserve his decision in order to give the facts full consideration.

On July 28th he gave judgment. In the first place, he said that the period of time that had elapsed between the date of the patent and the bringing of the action

THEY ALL NEED IT



Every transmitting station and virtually every receiver employs reaction in some form or another, this set being the "P.W." "Economy Four," described in our July 29th issue.

made it difficult for witnesses to speak with confidence as to what was and what was not common knowledge in 1913. It was admitted that the problem of selectivity had been carefully considered long before that date, and it was well known to be bound up with the reduction of damping due to resistance in the circuit.

He also held that the principle of feeding back energy from the plate to the grid circuit of a valve was used before 1913 for transmission purposes, but, in his opinion, it had not been applied to receiving circuits.

He therefore decided that the reaction patent was a good and valid patent during its lifetime. It was founded upon an ample and meritorious invention, and considerable ingenuity was involved.

On the other hand, the valve used by the defendant company in the circuits in respect of which they were being sued for infringement was a "hard" valve and had very different properties from the "soft" valve used by Franklin. Further, defendants had not used the tuned anode circuit described by the inventor. He accordingly held there had been no infringement.

The claim for damages would, therefore, be dismissed, one-fifth of the costs to go to the Marconi Co.. since their patent was declared valid, and four-fifths to Philips Lamps, Ltd., who succeeded on the issue of infringement.

(************************************
ADDING CLASS B
Almost any battery set can be converted to employ "Class B" output, and the modification is
quite simple.

CLASS B is undoubtedly a boon to the battery user, for it provides a

remarkably generous output power for a comparatively small expenditure of high-tension current.

It has been estimated that roughly threequarters of a watt of undistorted power is necessary for really satisfactory quality in an average-sized room.

While it is, of course, impossible to lay down any hard-and-fast rule, it is probable


that this figure is about right, and it can be regarded as the minimum amount of power required to give good bass reproduction from a movingcoil speaker under domestic listening conditions. A power out-put of this order is readily obtainable from a Class B stage, and the battery user need no longer bemoan his misfortune at not having mains available.

Those who possess sets with one L.F. stage can easily convert to Class B by adding the additional amplifier in the form of a separate unit. This unit will consist of a driver transformer, the "Class B" valve

and valve holder and a suitable output transformer. The primary terminals on the driver transformer become the input to the "Class B" unit, and are joined to the two output or loudspeaker terminals of the set—the existing output transformer or filter first having been removed.

Thus the existing power stage is arranged to feed into the driver transformer, the "Class B" unit being treated in exactly the same way as an extra L.F. amplifier.

If the power stage in the set employs a super-power valve, this should be replaced with one of the small power type requiring a bias of about 4.5 volts for normal working. A. J. R.



Are many of these crackles we hear in our loudspeakers due to meteorites entering the earth's atmosphere? Our contributor, Mr. R. E. Blakey, asserts that there is a definite relation between meteors and static, citing practical examples in support of his theory.

DURING the middle of August, 1931, it would appear that I discovered what seems to be an affinity between meteors (and meteorites entering the earth's atmosphere) and static; so definite and convincing does this affinity seem to be that I hope by my writing this article it may be influential in getting scientific men to enter into the subject in their quest of diagnosing sources of radio interference.

Peculiar Noises.

At that time I was listening to local programmes on a six-valve superhet receiver, and at frequent intervals a series of crackling noises came from the set. At first I thought there may be a loose connection or a component breaking down, but a thorough testing of the receiver proved it to be O.K.

testing of the receiver proved it to be O.K. However, I borrowed another set—this time a popular American four-valve plus rectifier superhet—and obtained precisely the same results as before.

A few days before I had read in a newspaper of the bombardment of Perseid meteors through which the earth at that time was passing. The Perseids are a swarm of shooting stars appearing annually during August and are thought to be fragments from Swift's comet.

Could there be any connection between this matter and the "crashes" I kept hearing from my set? Well, I decided to try and find out what I could and extended the receiver into the garden; and I then gazed through an old telescope intently into the heavens.


A True Narrative.

Being even less than a raw amateur at "star-gazing," I am handicapped by not being able to relate my observations in truly scientific measure, but the following is a true narrative of what I saw. Each time a meteor flashed through the skies there camc a sound like the crash of static through the loudspeaker.

The crashes came simultaneously and not a few seconds later, as in the case of a gun being fired at a distance. I think this indicates the electrical nature of the meteor's friction with the atmospheric envelope of the earth. We all know that, had the noise been friction alone without any electrical content, the noise would not have come through the set.

Since my observations I have been reading up simple astronomical matters and have learned that meteors are supposed to gain visibility at an average height of about 50-75 miles above the earth's surface.

WERE THEY RESPONSIBLE?



".... I decided to try and find out what I could and extended the receiver into the garden; and I then gazed through an old telescope intently into the heavens."

From present-day theory we believe that rarification of the air at 50 miles is above 20 inches of mercury and probably much nearer an absolute vacuum. The temperature 10 miles above the earth, as recently determined by German balloonists, was 148 deg. F. below zero; therefore, it does not seem too much to expect a temperature of minus 200 deg. at 50 miles.

Ionized Air.

According to my theory, which I have formed as a result of my discovery, meteors may become luminous not because they are red-hot, but because they are passing through or coming into contact with the rare upper gases about the earth they illuminate this gas by ionization.

Of course, my deductions are, as L have previously mentioned, those of a "radiotrician" and not an astronomer.

However, to substantiate my theory, I have learned that meteors have been found

that were covered with ice soon after they reached the earth, and I think this may be taken as definite proof that meteors are not necessarily red-hot.

A very large meteor fell in India some years ago, and this seems to be taken as a classic example of a case where one came to earth with a covering several inches thick of solid ice, thus attesting to the intense cold of the interstellar space.

It is true that meteors have been found consisting of iron, apparently fused with other metals; but, to my mind, this does not definitely indicate that the metals were heated in the earth's atmosphere—not, at least, to melting point. I suggest that the heating may have occurred on the body from which the piece loosed itself, possibly by volcanic action.

An Interesting Theory.

In the Admiralty Handbook of Wireless Telegraphy you will also find information which suggests that static noises can be traced to humidity in the atmosphere. This condensation creates clouds which, in turn, further condense into rain, in either case causing intense electrification of rain or cloud areas.

These "growth" changes cause electrical discharges which are the cause of a vast amount of static.

On cold, frosty nights, when there is little humidity in the air, very little static disturbances are noted; on the other hand, hot, humid nights with the atmosphere surcharged with moisture, or with heavy "thunder heads in the offing," are always bad for static.

Perpetual Bombardment.

On clear nights, otherwise excellent for reception, it is noted that jarring noises, that have heretofore not been adequately explained, often are heard. I believe that these noises are caused by meteors which are perpetually bombarding the earth's atmosphere, although the huge majority of them would appear to be so small that their effect may be almost unnoticed, individually, in the powerful type of broadcast receiver, but resemble a faint hissing in the aggregate.

At the time of writing I am keeping a vigilant watch on these meteors, but I must admit that the starry heavens are proving a little too much for me.

SYNCHRONISED CRACKLES



".... Each time a meteor flashed through the skies there came a sound like the crash of static through the loudspeaker."



A^T every radio exhibition there are a few outstanding features in either the home-constructor section or that of the complete sets. This year there are three main things which can be regarded as the keynotes of the Show. These are Automatic Volume Control, Unbreakable Valves and "Class B" Amplification.

The most interesting point, however, is that all three are directly due to advances in valve technique, for neither Class B

SOME DISTINGUISHED NEW TYPES



Screened pentodes, large output valves, and double-diode triodes are among the newcomers from Mullard. Here are the D.O.26, the PM 24 M, and three-screened pentodes, V.P.4 and S.P.4.

nor A.V.C. would be possible to any great extent without the provision of special valves, while the unbreakable valves tell their own story.

Let us have a look round and see what wonderful developments have taken place to mould the whole trend of set design for the coming year. There are other attractions to be seen, of course, like iron-cored coils, but the main theme of the Exhibition is undoubtedly centred round the valves.

Popularity of the Superhet.

And some very wonderful valves have been produced during the last few months: valves that could not help but make an immediate mark on the radio industry in general, for they have struck right at the root of two of the most important types of sets—the superhet and the battery receiver.

For a long time mains sets have been tending towards the superhet as the standard design, and with the crowded state of the ether this is not surprising. But the super has offered so much in the way of amplification that the non-technical strength without further adjustment. At any rate, he required a set that would not overload, and thus cause a distortion that he did not understand was due to his mishandling of the receiver, and not to the instrument.

So automatic-volume control was devised, and special valves were designed to provide this with the maximum purity of reproduction and the minimum of trouble and expense from the set maker's point of view. The result is the double-diode triode and similar types of valves.

First in the Field.

These allow various methods of volume controlling to be carried out with pure rectification and without increasing the number of valves needed for the set.

The first were Ferranti with



The large number of new valves has had a marked effect on the Radio Exhibition this year, and a great many of the latest set designs must be attributed to recent advances in valve technique. The high lights in the valve exhibits are discussed in the following article.

K. D. ROGERS

listener has had none too easy a task in the control of its sensitivity, and therefore volume of output. The home constructor knows how to handle this type of receiver; but the "man in the street" is not so versed in the radio art, and often finds even the one-dial super none too easy to tune properly, and therefore ensure undistorted results.

The Result.

more

or less

t h e correct

Obviously, what he wanted was automatic - volume (or gain) control to enable him just to turn the tuning knob and get his stations at the H4D, followed closely by the Cossor double-diode pentode, which allowed volume control of the L.F. side to be automatically controlled as well as the H.F. amplification. At present we have the Ferranti, Cossor, Marconi-Osram and Mullard double-diode valves, and these will shortly be added to by the Mazda and by possibly another Mullard—a tetrode this time. They are all at the Show and are worth very close examination.

Other valves that have affected the superhet and other sensitive mainsreceiver designs are the screened pentodes. These are H.F. valves having tremendous amplifying powers, and are obtainable in either multi-mu or "straight" types.

Battery Versions on the Way.

Cossor, Mullard and Ferranti have produced vărious types of these valves, and again these should come in for a great deal of attention at Olympia. It is likely that the battery types will be included in the Show before it is over, but of that we can say no more at present.

The second main valve feature consists of the all-metal "Catkins," introduced iv Marconi and Osram, and shown on mary of the manufacturers' stands, as well as those of the valve concerns themselves.

These are most ingenious in design, and render the transport of sets with the valves in situ a practical proposition, while the storage and packing of the

(Continued on next page.)

A SENSATIONAL SERIES TO SEE



The all-metal "Catkin" valves by Marconi and Osram must not be missed by visitors to Olympia.

VALVES ON SHOW (Continued from previous page.)

valves themselves are very greatly simplifield owing to the reduction in size over those of the glass type.

"Catkin" valves have similar characteristics to those of the same types with the glass-envelope construction, and so far there are screened-grid types, multi-mu valves, detectors and pentodes. Other types will be added from time to time, but the above cover the needs of the majority of set designs in a remarkably satisfactory manner.



Visitors to the Exhibition should make a point of examining the "Catkin" valve very carefully from the models to be seen on the Osram and Marconi stands, for the mechanical construction is a very fine piece of work and one that is the outcome of many months of intensive research.

Solving a Problem.

The third class of valve is one that has made a very big mark on the radio industry during the past few monthsthe "Class B" type, which has been the

A1 "CLASS B" VALVES



A group of various types of "Class B " valves, including Mullard P.M.2B., Cossor 240B. and 220.B., Mazda P.D.220 and Ferranti H.P.4.

cause of a veritable avalanche of sets and components, to say nothing of loudspeakers designed to operate under the new conditions.

This is only to be expected, for the "Class B" valve has done a very great deal for the set owner who has to use a battery-operated receiver, and therefore for the radio industry in general.

The problem of obtaining economical power from dry batteries has been solved by Class B, and accordingly the Radio Exhibition contains a very strong strain of this type of set.

The New Method.

All the valve manufacturers have brought out suitable valves for the new method of amplification, though the individual instances vary somewhat in characteristics, and accordingly in their circuitconstant requirements. With

the exception of the Marconi and Osram B21 valves, these "Class B" valves require no bias for ordinary operation; but the model mentioned, which was the last to be released, is designed very definitely for use with grid bias. The reason for this we cannot go into here, but it will be dealt with later when further details of the new valves are published.

So on the stands of Cossor, Ferranti, Mullard, Mazda, Marconi and Osram you'll find "Class B" valves of various types, all somewhat similar, but all varying in minor points. That is the reason for the glut of "Class B" components on the market and the answer to the apparently uncontrolled turning out of different types of transformers and output chokes.

The Latest Arrival.

"Class B" valves must be matched properly, and they must be driven from suitable driver valves if the best results are to be obtained from them. Hence the Exhibition is the show ground of literally scores of components designed for the new valves.

Other valves of various types are to be

seen, of course, not falling into either of the three categories mentioned. These valves are such as the new Mullard indirectly heated rectifiers, the Cossor stabiliser for "Class B" mains units, the Mullard and the Cossor multi-mu S.G. battery valves, which have specially short grid bases so that they do not need much grid bias to enable complete control of their conductance, and all sorts of improved output 2-volters.

One of the most interesting of the steep-slope two-volt valves is the Mazda S.215VM, which is a particularly hotstuff screened grid valve designed for use in sets that require a great deal of H.F. amplification, such as portables, where frame aerials are employed, or sets that are to

NEWCOMERS AMONG THE VALVES



Ferranti are recent arrivals in the valve market, but they have already turned out some notable designs. Here are the D.4, V.P.T.4, S.P.T.4, H.4D, and R.4.

be used with small indoor aerials. This valve has a mutual conductance of as high as 2.0 at maximum sensitivity, which is reduced by the application of bias in the usual manner. The valve is extremely efficient, and will fill a much-felt want in battery sets.

FOR FRAME AERIAL SETS.

Illustrated here is the Mazda'S.215VM, a screen-grid valve which has been specially designed to possess characteristics making it eminently suitable for use with sets employing frame aerials where the input to the first valve is generally very small. It may, of course, be fed from an ordinary aerial of small dimensions giving a low signal voltage to the first valve.



Nine volts are required for full-bias adjustment to obtain the complete variation of conductance, while the H.T. voltages for anode and screen are the normal—namely, 150 and 80 maximum respectively.

A very late arrival to the British valve market is the Heptode, a multi-grid valve designed for use as a frequency changer in super-het circuits. It is not yet generally available in more than one make, though probably other types will be introduced in the near future.

At the moment Ferranti are the only firm with this type of valve in their range, and it is to be seen on their stand at Olympia. (Continued on page 803.)

791

6-STAGE

BAND-PASS

EXACT 9 KC.

CHANNELS

CLASS'B'OUTPUT

A SEVEN VALVE SEVEN VALVE SUPER HETERODYNE Jhe MOST AMBITIOUS HOME CONSTRUCTOR'S RECEIVER EVER DESIGNED!

The LISSEN

[155]

SEVENTYALYE

COMPLETE WITH SEVEN VALVES

OST

LUXUR To LISSEN LTD., Publicity Dept., Isleworth. Please send me FREE CHART of the "Skyscraper" Seven Valve Superhet.

SET

POP 234



CONSTRUCTOR'S

AMPLIFIED AUTOMATIC VOLUME CONTROL

MOVING COIL LOUDSPEAKER

Price complete with Inlaid Walnut Cabinet and Moving-Coil Speaker £11:105.

IN BEAUTIFUL WALNUT CABINET WHICH YOU PUT TOGETHER YOURSELF BETTER TO BUILD THAN TO BUY ...

CERTAIN !

- ()

Never before has there been any receiver for Home Constructors on such an ambitious scale as this new Lissen "Skyscraper" Seven Valve Superhet. It embodies every up-to-the-minute advance and refinement of the most luxurious factory-built superhets—it gives the constructor the opportunity to build a £20 receiver for less than half that price.

The circuit of the Lissen "Skyscraper" Seven-Valve Superhet Incorporates a 6-stage bandpass filter giving exact 9-kilocycle channels and therefore providing a standard of selectivity never before achieved by a home constructor's kit set and very rarely found except in laboratory apparatus. Amplified Automatic-.Volume Control is provided, a special valve for this purpose having been produced by Lissen for use in this receiver. The use of this Amplified Automatic Volume Control constitutes an entirely new experience in listening; no "fading," no "blasting"--you will find yourself enjoying every word of every programme, however near or however distant, without the slightest temptation to interfere with the receiver once you have tuned it. This is radio listening as it should be enjoyed !

Lissen Class "B" Output through a new full-power Lissen Moving-coil Loud-

Lissen have published for this great new "Skyseraper" Seven-Valve Superhet a most huxurious Chart which gives more detailed instructions and more lavish illustrations than have ever before been put into a constructional chart. It makes success certain for everybody who decides to build this set; it shows everybody, even without previous constructional experience, how they can have a luxury receiver and save pounds by building it themselves. A copy of this Chart will be sent FREE in return for coupon on the left, or your radio dealer can supply you. Get your FREE CHART now !

speaker—glorious rich tone and majestica volume, actually more faultless in its reproduction than anything you ever heard from even the most powerful mains receiver, yet working economically in this Lissen "Skyscraper" from H.T. batteries.

Tuning is something new in singleknob control—in fact, not only singleknobcontrol but single station tuning. You never hear two stations together, you never need to think about separation. The 9-kilocycle tuning peak of the circuit ensures "one station at a time" all round the dial, and the Amplified Automatic Volume Control adjusts receiver automatically to provide the same volume from each transmission. This simplicity is the true luxury of listening—and this is the Luxury Receiver for Home Constructors.

SEVEN VALVE SUPERHET

FROM THE TECHNICAL EDITOR'S NOTE BOOK

THE W.B. MICROLODE LOUDSPEAKER

EVERY single advance in radio reception, particularly in so far as the LF. end of a set is concerned, emphasises the necessity of correct output matching. Improvements in inter-stage coupling, better valves, loudspeaker advances : all tend to exaggerate the proportion of distortion that can be caused by incorrect speaker-set linkage. The importance of avoiding this is, however, very widely realised, and manufacturers have placed before us special output transformers possessing special ratios for special purposes, and loudspeakers variety of dif-ferent transformers to suit different condi-tions.

different condi-tions. All very com-plicated, but all most necessary if the listener is to benefit to the full from the pustrelloue admarvellous ad-vances that

have been made. But what usually happens when one changes one's output valve or method of L.F. amplificat i on?

W.B.'s. Microlode Loudspeaker. w.B.'s. Microlode Loudspeaker. another output transformer with a new set of ratios is needed ! At least, that was the case before the Whiteley Electrical Radio Co., Ltd., introduced their new Microlode type P.M.4A loudspeaker. But this ingenious and high-quality (but in tapplications, and is, so far as I am aware, the first loudspeaker to qualify for such an attractive description.

loudspeaker to quany to be thought that it description. Nevertheless, it must not be thought that it possesses a mere handful of compromise alternative connections. Far from it; as a matter of absolute fact, it enables extremely close matching to be obtained with any kind of output, including ordinary power valves, pentodes, Q.P.P., push-pull and class B.


Class B. No less than 17 different ratios are available in addition to special "centre-tap" arrangements. But you don't have to juggle about with a whole switchboard of terminals and plugs and sockets. It is all done with two switch arms, and a simple alphabet code enables one at once to obtain the desired ratio.

desired ratio.

desired ratio. Even those slight readjustments that ought to, but seldom can, be made to cope with conditions, such as alterations due to the use of different H.T.'s and G.B.'s in Class B, are possible, and that clearly proves the closeness of matching given by this new W.B. Microlode speaker. And as Whiteley Electrical themselves point out. the facility with which the ratios can be changed contributes the incidental advantage that ratio variation can be used in certain circumstances for tone controlling.

tone e The

The W.B. Microlode retains the now famous Mansfield magnetic system, and in a slightly im-proved form. In saying that I am again repeating



The Columbia No. 22 pick-up is of unique design.

the essence of "W.B.'s" own words, for I agree with them that their previous speakers have been so good that, in general characteristics, they could not be

that, in general characteristics, they could not be greatly improved. Their new Microlode type P.M.4A., which is, of course, a permanent magnet moving-coil instrument, reaches a very high standard of performance, and the novel transformer system renders it easy to obtain these results under all conditions. It is a fine instrument, fully in tune in every respect with the almost ultra-modern era in which it has been introduced.

it has been introduced

SIMPLIFYING

SET CONSTRUCTION

I have often thought that the wiring of a set is not as easy a task as it ought to be. After all, it is a simple operation fundamentally. There are a number of points in the outfit denoted by screw terminals, and all that has to be done is to join various of these points together with pieces of wire of appro-viriate length.

of these points together with preces of where a priate length. But in the modern set; with its ample metal shielding, especially one of the mains type, the connecting wires must be well insulated. That means spaghetti-covered wire. If the "spaghetti" is in situ its toughness makes, it difficult to bare the ends of the wirc. If it is used separately, then the lengths of lead have to be matched with lengths of spaghetti and then threaded through it.

matched with lengths of spaghetti and then threaded through it. But all this is rendered quite unnecessary by the British Radiophone material known as "Pull-Back." This is a tinned-copper conductor, having a flexible insulating sleeving on it. This sleeving can be pushed back with the fingers, thus leaving a clean wire end ready for connecting. And when it is secured under a terminal the covering can be slipped right up to it, and a neat and tidy job completed.

"Pull-Back" is a very handy material for the home constructor, and I can strongly recommend it.

*-----

THE COLUMBIA PICK-UP

I have recently concluded a series of tests with the new Columbia Pick-up, the No. 22. It is a fine instrument, and its high technical quality is backed up by several important practical advantages.

Sthe link between the manufac-

turer and the purchaser, there is only one type of advice I can give you this week. If you can possibly see your way clear to pay a visit to Olympia, by all means go.

You will certainly not come away disappointed, for this


year it is true to say that the Exhibition is the finest that has ever been staged under the auspices of the Radio Manufacturers' Association. Never before in the whole history of Radio Exhibitions have so many new things been on show: new valves, new coils, new accessories-in fact, new everything ! And all at prices which are in many cases appreciably below those of last year.

Veritably this is the show of shows. It is much too good to be missed; and if you

For example, it is a short, compact pick-up and, unlike those lengthy and awkwardly shaped ones, is easy to mount on a motor board where space is limited. Nevertheless, owing to skilful design it provides for very good tracking. Again, needle changing is greatly facilitated by the fact that the whole arm lifts and locks into a vertical position, a scheme I find much preferable to the rotating head. Although in theory this latter seems almost perfect, in practice it usually compares very unfavourably with the new Columbia method. It should also be noted that the No. 22 Columbia

anost perfect, in practice it usually compares very unfavourably with the new Columbia method.
It should also be noted that the No. 22 Columbia pick-up incorporates a "hum-breaking" coil, the object of which is to prevent hum from being induced in t when a synchronous A.C. motor is employed.
The pick-up develops a considerable output, and this sensitivity enables it to give ample volume with only two stages of amplification. It can "plug in " to the detector of an S.G. det. L.F. set and provide a good margin of power.
Medless to say (In view of the great reputation of the makers), it does not exhibit any of the common faults, such as resonance, either in the head or arm, and its needle pressure has been closely regulated. There is no track jumping at the low frequencies.
The response is exceptionally good, and there is no note splitting or fluziness at any point in the scale. Indeed, its clearness is nothing short of prosees one-tenth of the merits of this Columbia No. 22, radiogram working would not have developed so many somewhat bitter critics.
I would urge all who have failed to obtain satisfaction with a pick-up at least to endeavour to hear the Columbia No. 22 in operation on a good outfit with a good record to back it up. They would find it an inspiring experience.

find it an inspiring experience.



The new Radiophone " Pull-Back " connecting wire in actual use.

do manage to get along. don't forget to pay a visit to Stand No. 11, where "P.W." will be waiting to welcome you.

Class B at Olympia.

One of the things that will strike you, if you are able to visit the show, will be the tremendous amount of interest that is being

shown in Class B amplification. All the leading people are showing apparatus of one kind or another for use in Class B output stages, which is proof, if proof is wanted, of the way in which the scheme has undoubtedly caught on.

The G.E.C. are the latest people to take interest. During the "teething an interest. During the "teething months" of this great new scheme they have been quietly conducting experiments, and they have now emerged with a (Continued on page 804.)



ON TOP AT OLYMPIA

Advt. of The General Electric Co., Ltd., Magnet House, Kingsway, London, W.C.2.

MADE IN ENGLAND



All Editorial communications should be addressed to the Editor, POPULAR WIRELESS, Tallis House, Tallis Street, London, E.C.4.

All inquiries concerning advertising rates, etc., to be addressed to the Sole Agents, Messrs. John H. Lile, Lid., 4. Ludgate Circus, London, E.C.4. The constructional articles which appear from time to time in this journal are the outcome of research and experimental work carried out with a view to improving the technique of wireless reception. As much of the information given in the columns of this paper concerns the most recent developments in the radio world, some of the arrangements and specializes described may be the subjects of Letters Patent, and the amateur and the trader would be well advised to obtain permission of the patentees to use the patents before doing so.

QUESTIONS AND ANSWERS

ON FIVE METRES.

R. C. (Shepherd's Bush, W.).-" I am very interested in getting down to five metres." Ts it a fact that the frequency of the currents in a five-metre receiver is over fifty million per second ?

" If so, is the apparatus very out of the ordinary to handle such a remarkably high frequency ? "

The frequency in kllocycles can always be found when wavelength is known by dividing the latter into 300,000.

In this instance the figures will be 60,000 kllo-cycles, i.e. 60 million cycles per second. The apparatus used is far less extraordinary than

one might expect. As you are interested we suggest you should seize the opportunity of sceing the 5-metre transmitter and receiver which will be showing on the "P.W." Stand (No. 11) at Olympia until the Radio Exhibi-tion closes on the 24th.

CATHODE-RAY TELEVISION FOR HOME CONSTRUCTORS.

J. W. L. (West Wickham, Kent) .- " My last venture into television experimenting was nearly a year ago. I had a certain amount of success, but not enough to justify the expense and time.

"Then I went to Germany, where I have been too busy to attend to the subject. And on my return I find that this country has not been asleep, but has experimented with the cathode-ray tube and applied that to the problem, with 'P.W.' designing the necessary apparatus for home construction.

'Is there any chance of seeing the cathoderay apparatus in your laboratory ? I understand from my brother that you occasionally permit readers to visit Tallis House, and I

PERFECTION"

Popular Wireless, August 26th, 1933.

should greatly appreciate a look over the

should greatly appreciate a look over the apparatus if it can be granted." Normally, we cannot arrange for visitors, but owing to the interest in the cathodc-ray television apparatus for home constructors we are giving readers the opportunity of seeing this at our stand at the Radio Show at Olympia. It is on view on Stand 11, and, as members of the Technical Staff will be there all day, this will afford you a better opportunity of examination; etc., than a visit to a necessarily busy laboratory.

RECEIVING ON SHORT WAVES WITH AN ORDINARY SET.

D. M. (Bognor Regis) .- " My set is S.G., Det. and Pentode, with closed-in coil units on a metal chassis, covering 250 to 550 metres and 1,000 to 2,000.

"Happening to remark to a friend that I wished I could have the very short waves (Continued on page 798.)

IS YOUR SET **BEHAVING ITSELF?**

BEHAVING IISELF ! Perhaps your switching doesn't work properly? Or some mysterious noise has appeared and is spoiling your radio recep-tion? Or one of the batteries seems to run down much faster than formerly? Whatever your radio problem may be, remember that the Technical Query Depart-ment is thoroughly equipped to assist our readers, and offers its unrivalled service. Full details, including scale of charges, can be obtained direct from the Technical Query Dept., POPULAR WIRELESS, The Fleetway House, Farringdon Street, London, E.C.4. A postcard will do. On receipt of this an Application Form will be sent to you post free immediately This application will place you under no obligation whatever, but, having the form, you will know exactly what information we require to have before us in order to solve your problems. LONDON BEADERS. PLEASE NOTE : Inquiries should NOT be made by 'phone or in person at Fleetway House or Tallis House. สีทางการแหน่งหมายการแกรงการแกรงการแกรงการสาราชาติส

-a necessity for ery modern set

MATCHED PERFEC

THE high standard of selectivity demanded to-day makes it essential to have ganged condensers matched to the nth degree. For this reason British Radiophone Condensers are invariably chosen by professional designers and by private constructors. There are no more perfect or accurately matched components on the market. Radiophone condensers are guaranteed to be within 1 to 1%, and each product has to pass sixteen different tests before despatch. The all-steel frame and girder construction ensure freedom from mechanical distortion and give you permanent matched perfection.

You can use any Radiophone product with confidence. be SURE of satisfaction INSIST on British Radiophone. But to



MATCHED

ON

NSIST

E OLYMPIA **STAND 118**

796

The R&A "Alpha" has created a sensation-

"The forefront in design and construction."

"Definitely ahead of all others."

"Performance exceeded all expectations."

Here is realism in very truth; speech and music with all the character of the original-amazingly natural. Music is reproduced with brilliance and attack; a delight to listen to the crispness of solo instruments, the rich fullness of bass, and the clear-cut notes of the violin.


Ask your dealer to demonstrate the ALPHA. You will then appreciate its superiority, and how indispensable it is if you want the best that broadcast provides.

-and the 1934 "CHALLENGER"

Series of P.M.M.C. Reproducers includes a model for every output.

52/ COMPLETE Diameter 101" Depth 51"

: 797



EACH MODEL

Diameter 81 Depth 31

The CHALLENGER is the accepted " best " moving coil reproducer at its price: Its popularity is world-wide, and a model is now available for every output.

every output. STANDARD fitted with a 3-ratio Transformer suitable for use with the majority of power super-power and pentode valves. TYPE B8 For Class "B" Amplification this unit is identical in appearance and performance to the "Standard" model, but is fitted with a special Transformer having a centre tapped primary. The transformer is designed to operate correctly with the Cossor 210 Class "B" valve, or other valves having similar characteristics. TYPE B15-For Class "B" operation. The Transformer is designed to operate correctly with the Cossor 220B, Mazda PD220 and Mullard PM2B valves, or other valves having similar characteristics. TYPE P-Many commercially built receivers now on the market necessitate a special high-priced reproducer to match the load of the output from the extension terminals. To meet the de-mand we have produced this model, which is identical in appearance and performance to the "Standard" model, but which has avail-able 3 impedance ratios for matching pur-poses, i.e. 1:2 ohms, 2:3 ohms and 5:25 ohms.

ohms. TYPE Q-As "Standard" model, but fitted with a Transformer having a centre-tapped primary intended for a Quiescent Push-Pull output, The plate to plate to of the primary is 15,000 ohms, and it is, therefore, suitable for use with all valves most commonly used for Q.P.P. operation. ohms



REPRODUCERS & AMPLIFIERS LTD.

Holden

RADIOTORIAL QUESTIONS AND ANSWERS (Continued from page 796.)

798

as well, I was told, to my surprise, that such sets as mine can easily be "adapted" to short waves. And I am to have particulars of a set exactly like my own which is being used in this way as soon as my friend can get them

"In the meantime, he suggested I should write to you and get confirmation of what he tells me-that is, the possibility of easily converting an ordinary set into a short-wave set, even when closed-in coil units are employed. ("I should like to know how it is done, too,

but I suppose that the method is a bit too

but I suppose that the method is a bit too complicated to describe ?") We can confirm the efficiency of short-wave daptors, and you will find that they are easily added to a set like yours, and easily operated. Contrary to what might be expected, too, they are easily explained so far as the fundamental idea behind them is concerned. What happens is that an entirely new tuning and reaction circuit for short-wave work, is made up into a small unit, and connection to it is provided by means of a flex lead that terminates in a plug which fits your set's detector valve holder. So all you do with an adaptor is to take out your detector valve, insert the unit's plug into the valve holder, place the detector in the unit, and then take the aerial to the A terminal on the unit. It will then be found that the set's ordinary tuning

controls are inoperative. But instead the set will answer to the tuning of the new unit, which covers the interesting short-wave bands. At any time the set can be immediately restored for ordinary, reception, merely by removing the flex lead and plug that belong to the unit, and replacing the aerial lead and detector yalve.

Loss of Emission.

R. M. M. (Winchelsea).—" Whilst on the subject of valves, may I inquire the correct method of testing for loss of emission by means of a milliameter ? "I know that in a general sense the latter

is used to check the plate current of each valve in turn, to ascertain if it differs seriously from the figure given for that particular type by the maker of the valve. But where is the milliammeter connected ?

"The suggestion that I should undo the inside of the set and insert it in turn in each valve holder's anode lead does not appeal to me, because, although I am told it is the only way, I distinctly remember having seen a much simpler procedure followed successfully. "On that occasion the expert connected up

the milliammeter in the external leads to the battery, and without interfering with the inside wiring at all he was immediately able to pronounce that the detector was a dud, which it proved to be.

Asked whether it would not be as well to check the other valves as well, he said, 'I have,' and although I did not know much

"P.W." PANELS. No. 133. MARSEILLES.

The Marseilles station, 624 miles from London, works on a wavelength of 315 metres, its dial reading being about half-way between the Breslau and West Regional readings.

The power employed is 2.5 kws., and the station is not often heard in this country except on very sensitive sets. It frequently relays the Paris (P T T) programme.

The air played as an opening and closing signal is from an old Provencal folk-song.





TISH (JENERAL MANUFACTURING CO., LTD., Brockley Works, London, S.E.4 Popular Wireless, August 26th, 1933.

DO YOU KNOW-

The Answers to the following Questions ? There is no "catch" in them; they are just interesting points that crop up in dis-cussions on radio topics. If you like to try to answer them you can compare your own solutions with those that appear on a follow-ing page of this number of "P.W."

(1) What is the name of the new station with a woman announcer which has appeared on Kalundborg's wavelength, 1153.8 metres?

(2) To what nationality does it belong ?

(3) What are the three ways of expressing Ohm's law?

In what order are the electrodes of an A.C. S.G. valve placed between heater and plate? (4) In HAR BERTON

about wireless then I do know he diagnosed that trouble correctly in about two minutes, without altering wiring or set-fiddling in any

"Now that I own a milliammeter myself I should very much like to know how that piece of quick work was done.

of quick work was done." To anyone equipped with the neccssary experience and a sensitive milliammeter the test for emission is but the work of a few moments. The procedure is to connect the milliammeter in the negative H.T., lead, through which all the plate current of each valve must pass. (The "screen" currents of S.G.'s, etc., must also be taken into consideration).

currents of S.G.'s, etc., must also be taken into consideration). If the voltages are O.K, when the set is swifeled on the total anode current should equal the sum of the currents taken by the individual valves, worked under the conditions applicable in the particular case; and it is here that experience counts, for the current for many valves will vary within limits according to the circuit conditions. Knowing exactly what current to expect, the expert immediately notices if there is a low-current reading, and he then ascertains where the cause of this lies by pulling out the valves one at a time. If, for example, the power valve should be taking (Continued on page 800.)

(Continued on page 800.)







SUPER CHARGED

MORE and more *power*; that is the demand of the modern radio set. And no battery is so densely packed with power as the Grosvenor.

For, by the Grosvenor process, MERCURY protects the all-important zinc cells against corrosion. So long do the cells last that, to use them up, they are crammed with extra chemicals by hydraulic pressure.

That is why Grosvenor batteries give such astonishingly long life. For sheer valuefor-money, try Grosvenor next time, and see for yourself 1

MERCURY means ENORMOUSLY INCREASED LIFE

GROSVENOR MISCANLITE ELECTRIC TORCHES Reautifully made from to ave material MIS of Life of the second or second second second trished in artistic astrished in artistic asand types, prilod from 1/6 to 12/6 Grosvenor Mercury Batteries are made in three grades for every Radio need.

Grosvenor Brown Line 6/- to 15/6

Grosvenor Blue 7/- to 20/-Also long-lasting Grosvenor Mercury Batteriesfor Torches, Pocket and Cycle Lamps.

GROSVENOR ELECTRIC BATTERIES, LTD. 2-3, White Street, London, E.C.2.

Works : Watford, Herts.

Phone : Metropolitan 6866 (3 lines), Gram, : Grobatcoy, Ave, London. Interested in Better Radio

-then send 3d. for a copy of the 1934 edition of the "ALL METAL WAY" which gives full details of the complete range of

WESTINGHOUSE METAL RECTIFIERS & WESTECTORS



Post COUPON to-day!

Please send me "The All-Metal Way, 1934" containing full particulars of Westinghouse Metal Rectifiers and Westectors. I enclose 3d. in stamps.

NAME	 ، با و می با می و دی و د	
ADDRESS		
1		PW 26 8 22

The Westinghouse Brake & Saxby Signal Co., Ltd., 82, York Road, King's Cross, London, N.1.

RADIOTORIAL **OUESTIONS AND ANSWERS**

800

(Continued from page 798.)

<text><text><text><text><text>

RESISTANCE AND TRANSFORMER COUPLING AFTER THE DETECTOR.

J. D. D. (Shaftesbury).—"Having all the necessary components, I want to go back to the old arrangement of detector with resistance-capacity coupling, followed by a transformer-coupled stage of L.F.

"I know it is supposed to be out of fashion with all this Class B, Q.P.P., parallel-feed and what-not; but, for curiosity, I want to try it again. "Please give the connections for the

following components: One H.F. choke, two 2-mfd. fixed condensers, two resistances (80,000 and 30,000 ohms), one .5-meg. grid to one side of the '5-meg, grid leak, the other end of which goes to first L.F. grid bias. The remaining side of the 30,000 ohms resistance goes to H.T. + (detector). The plate terminal of the first L.F. valve holder goes to P (or A) on the L.F. transformer. H.T. + terminal on this goes to H.T. + (first L.F.).

Popular Wireless, August 26th; 1933:

L.F.). Grid terminal of the output valve holder goes to the G terminal of the L.F. transformer. The G.B. terminal of the transformer goes via the usual flex icad and plug to G.B. (uutput valve). The plate terminal of the output valve holder goes to one side of the other 2-mfd. condenser. The remaining condenser terminal goes to one L.S. terminal. The other L.S. terminal goes to L.T. -, H.T. -, etc. Finally, the remaining terminal of the output choke goes to maximum H.T. +, this completing the connections. the connections.

NO H.T. THROUGH THE PRIMARY.

H. H. (Ilford) .- " Is the following method correct for shifting an L.F. transformer to shunt-feeding, so that no H.T. goes through

its primary ? "Leave anode circuit of detector as before, except to wire a suitable coupling resistance in the place formerly occupied by the trans-

former primary. "From the anode side of this coupling resistance take a lead to the L.F. coupling condenser, the other side of which goes to A terminal of L.F. transformer. H.T. terminal of transformer goes to the L.T. - H.T. earth line.

G terminal of transformer to grid of following valve holder. G.B. terminal of transformer to grid bias." Your suggested method should be quite O.K.

SUPER OR STRAIGHT.

Messrs. Varley have asked us to point outthat the attractive cabinet illustrated on pages 692 of last week's issue forms a housing for-either the firm's 3 valve A.C. Receiver A.P. 34 or Superhet A.P. 46 (4 valve) and not the Superhet A.P. 48 as stated.

transformer, one output choke. "The detector portion of the set with lead

from differential reaction is O.K.; it is only the L.F. coupling and output connections that I want. (Valve holders and odds and ends in plenty.)"

Assuming that the valve holders have filaments correctly connected across the L.T. supply, and that the detector valve holder is also completely wired on its grid side, but with the differential reaction

-	
	THE ANSWERS
	TO THE QUESTIONS ON PAGE 798 ARE GIVEN BELOW.
	(1) Monte Ceneri is the name of the station.
1	(2) It is a Swiss station, and the language
1	used is Italian.
	(3). E (volts)
	(A) I (current in amps.) = R (ohms)
i i	(B) $\mathbf{E} = \mathbf{I} \times \mathbf{R}$.
	E fride to the second
	$(C) \mathbf{R} = - \frac{1}{2}$
	(4) Next to the heater is the cathode; then come the control grid, the screening (or " priming ") grid, and finally the plate.
1	
	[DID YOU KNOW THEM ALL?
4	***************************************

moving vanes lead " in the air," you can complete the wiring as follows: One end of the H.F. cloke and the lead from the differential's moving vanes to the anode terminal of the detector valve holder. Other side of H.F. choke to one end of 80,000 ohms resistance, and to one side of '01 fixed con-denser denser.

Remaining side of 80,000 ohms resistance to one side of a 2-mfd. condenser, and also to one side of the 30,000 ohms resistance. The remaining side of the 2-mfd. goes to L.T. -. The grid of the first L.F. valve holder is joined to the other side of the '01 fixed condenser, and also



Special Features. Perfectly Special Features. — Perfectly natural frequency response. . minimises needle scratch while retaining high notes and bril-liancy of reproduction ... Mini-mum record wear . . Copper screened flex. between needle point and centre of base to be varied from $7\frac{1}{2}$ " to $9\frac{3}{4}$ ". The arm should be as long as cabinet space permits. Head angle is also adjustable to obtain minimum tracking error for different arm lengths.

Write for booklet "Radio Connections."



27/6



WRITE FOR CATALOGUE.

A NEW OSBORN CABINET RADIO

 RADIO CABINELT

 Model No. 259. An Ultra modern Radiogram.

 Andrew Market Status of the second status



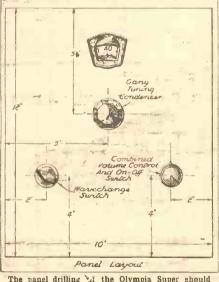
The aerial and earth are connected in the usual way, and the valves given in the list are inserted in order in the sockets V_1 , V_2 , V_3 , V_4 and V_5 . To set the receiver it is best to connect

up everything without the cabinet, adding this latter when all is ready for normal working. The female portion of the mains plug is connected by flex to a light adaptor plug or a wall power plug, and the "live-ness" of the set is tested by turning the volume control clockwise a fraction till the switch is heard to operate. Then a few seconds will suffice to see if the valves light up, and are followed some thirty seconds later by the clicking over of the thermal-delay switch.

Freliminary Adjustments.

After this test switch off and get ready to set the trimmers of the three-gang condenser and to adjust the intermediates. These are sent out with the coupling of the coils adjusted for best normal operation, so this feature should not be altered until

EASY DRILLING



The panel drilling it the Olympia Super should be carried out to these dimensions.

after the set is working well and if it is desired to try different coupling." What should be done now is to push all the adjusting levers on the intermediates to one side, moving them fully anti-clockwise as viewed from the top of the units.

Then screw up the three trimming wheels fully, followed by a slacking off of one complete revolution. The preliminary set-ting is now complete, and with aerial and earth connected the set can be switched on.

Turn the volume control three-quarters to the right and rotate the tuning dial. Search for a station as low down the medium-wave scale as possible. You will know when you are on medium waves by the fact that the flat portion of the Colvern wavechange switch rod will be



YOU CAN GIVE

dry battery

X D E

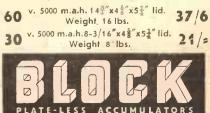
PLATE-LESS-NESS REMOVES ALL OBJECTIONS TO H.T. ACCUMULATORS

1. You endured the constant expense of dry batteries - because H.T. accumulators were so unwieldy. Or perhaps you put up with the existing type of accumulator ?

2. To-day there is no need for either. The invention of the Block plate-less cell, with its double capacity, permits a H.T. accumulator that is half the usual bulk-60 v., 5,000 m.a.h. from a coloured bakelite casket hardly bigger than a dry battery !

This Block L.T. accumulator is no bigger than an or-dinary 40 a.h. type, yet lasts twice as long per chargel As in all Block cells, inscylindrical nega-tive is also the cell's container, the positwe is also the cell's container, the posi-tive being a central column. No grids needed, therefore more "active ma-terial" and less weight; also its cir-cular form ensures far more thorough action Double capacity action. L.T. 80 a.h. 11/6

3. Give up the old expense, the old nuisance. Give yourself the economy (and comfort) of H.T. in its modern, most perfect, cheapest form.



Block Batter es Lt. Abbey Rd , Barking, Essex. Tel : Grangewood 3346/7

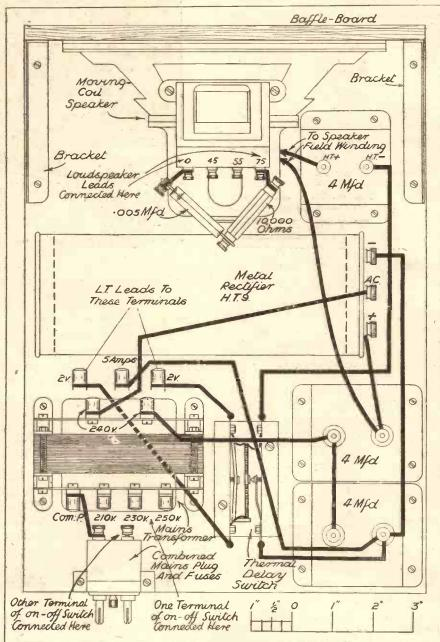
PLAT

(Continued on next page.).

intermediates—on, say, Radio-Paris or Daventry—until best results are obtained. The trimmers on the condenser are not touched during this procedure.

One final word. The valves used in the original set, and for which the bias resistances specified are chosen, were those mentioned at the top of the list of valves with the exception of the pentode, which was a Mazda A.C. Pen.

If you change from these you may have to make slight alterations in the bias resistances for V_1 and V_2 (common resistance) and V_5 . For V_3 the resistance is variable, so no change is required here, but



HOW TO MAKE THE

OLYMPIA SUPER

(Continued from previous page.)

in a horizontal plane. It is in a vertical

plane when the coils are switched to long

After finding the station reduce volume

to just comfortable audibility and rotate the two back (furthest from panel) trimmers slowly to get the positions of

waves:

An interesting point about this section of the set is that the loudspeaker field winding is used as a smoothing choke.

maximum strength. If necessary, reduce strength by volume control after each adjustment to keep the level of volume down to a reasonable limit. Do not alter the adjustment of the trimmer nearest the panel.

When the tuning here is complete, switch over to the long waves and trim the V_5 resistance should be chosen according to the makers' recommendations for bias.

In the case of the $V_1 - V_2$ common resistance it is not likely that any alteration will be required, for the value is not at all critical. A rough guide is to use a resistance of about $\frac{2}{3}$ that specified for the normal bias of the type of valve used in V_2 .





You can be sure when you buy a Blue Spot speaker that your money is buying the best value, the best quality and the best performance in loudspeaker construction and design.

VALVES ON SHOW (Continued from page 791.)

The VHT.4, as it is termed, is a most interesting valve, and should be examined very carefully, for it represents probably the most complicated piece of valve mechanism, from an electrical as well as a mechanical point of view, yet devised for the use of the ordinary broadcast listener.

The mechanism of the modern valve is a thing at which to wonder, and most of the valve firms are showing detailed models of their various products, so that the exact construction can be clearly seen. Have a



good look at them, especially such models as those of the screened pentodes, doublediode pentodes and triodes, Catkins and so The intricacies of design and the forth. accuracy with which they are carried out speak volumes for the skill of the modern valve engineer.

The valves at Olympia are truly the basis of the trend of the whole Exhibition, and on them has been founded the main features of the set designs for the coming season.

MIRROR OF THE B.B.C. (Continued from page 764.)


or something as good. I am told that this suggestion was turned down, but that it will be raised again in the autumn. For the sake of listeners I hope that common sense prevails to give us back the interludes, and not gramophone records, please !

If Britain Went Nazi.

The internment of the leading broadcasting officials of Germany and the dismissal of many others by Nazi authorities have been made the opportunity of some interesting speculations by a German journal as to what would happen to the B.B.C. under a similar regime in England. The journal shows astonishing knowledge of the personnel, personalities and politics of individual members of the B.B.C. staff.

It is easy, of course, to say that all Jews, and those of Jewish name, would be

(Continued on next page.)



T.C.C. means SAFETY AL.WAYS

Research - intensive

concentrated research - Creating the means to solve the ever present problems of Radio -Rejecting all but what experience has found 100% right. That is the job of the vast T.C.C. organisation-that is why none but the perfect product finds its way to the storeroom. But even more, that is why T.C.C. spells SAFETY at all times. Throughout the world the "con-denser in the green case" is synonymous with condenser efficiency-whatever the need there is a T.C.C. to fulfil it-adequately-the reason for the choice of T.C.C. by all the leading set designers.

ALL-BRITISH

CONDENSERS

SEE THE COMPLETE RANGE OF T.C.C. CONDENSERS ON-**STAND 98** RADIOLYMPIA.

The Telegraph Condenser Co., Ltd., Wales Farm Road, N. Acton, W.3. O 3307. ROL

Although the necessary power to run an A.C. Set can be obtained without the use of a Trans-former, it is not advisable to do so because:

- (a) A Transformer is essential to provide the correct input voltage to the rectifier. If the mains are connected directly to the rectifier reception may be rough and noisy.
- (b) The Transformer is necessary to isolate the receiver and mains unit from the supply mains. If a transformer is not used, there is a risk of the 'live' side of the supply becoming earthed—with consequent damage to the receiver and rectifier.
- The slight cost sived by dispensing with a Transformer is not worth the risk—especially when it is realised that without the trans-former, extra condensers and a larger rectifier are usually necessary. (c)
- Running costs are less when a transformer is employed. (d)
- Without a Transformer the output of the Mains Unit is limited to the voltage of the power supply, but with a Transformer there (e) is no limit.

POST THIS COUPON Mł.....



INVENTORS, Your ideas may be worth royalties apply for your PATENT dist. Write for my FREE "INVENTORS' POCKET-BOOK." explaining how to patent inventions, Submit particulars in conditence for tree expert advice. - EDWIN V. AKE, AI.M.E., 27. Chancery Lane, London.



MIRROR OF THE B.B.C.

(Continued from previous page.)

interned forthwith. Then the paper goes on to give the list of those who would suffer for their private opinions without being Jews. Certain directors of departments and eighteen important officials would be proscribed on this count. The commentator makes it clear that, although the whole of the Board of Governors would have to go. Sir John Reith would survive if he cared to do so.

THE LINK BETWEEN

(Continued from page 794.)

Class B valve which, in a sense, is unique in that it combines advantages of Q.P.P. with those of positive-

combines advantages of Q.P.P. With those of positive-grid-drive Class B. The Osram "B.21," as it is called, requires to be operated with a negative grid bias; but, as the G.E.C. rightly points out, since bias has in any case to be used with the "driver" valve, there is no hardship about it.

For Nottingham and District Readers.

Nottingham's own Radio Show is being held this ar in the Greyfriars Hall from September 6th to

year in the Greyfriars Hall from September out we lifth inclusive. Several of the leading manufacturers are to be represented, and between twenty and thirty local traders have also promised their support. This is the second occasion on which Nottingham has had its own Radio Show, and a visit by readers living in the locality should be well worth while. Further details may be obtained from the organiser, Mr. R. D. Hought, the Branch Manager of Messra. T. Beadle & Co., Ltd., at 12, Fletcher Gate, Notting-ham.

A New Mullard Leaflet.

When Mullard's do things they do them well ! I have just received a copy of a panighlet that they have produced on Class B amplification, and it is one of the most commendable efforts that I have seen on the subject.

OUR POSTCARD SERVICE

Applications for trade literature mentioned in these columns can be made through "P.W." by quoting the reference number given at the end of the paragraph. Just send a postcard to G. T. Kelsey, at Tallis House, Tallis Street, E.C.4. Any literature described during the past four weeks may be applied for in this .way—just quote the number or numbers. way-just quote the number or numbers.

t describes in simple terms what Class B amplification is, and in addition to telling you how to use this method with existing sets, it gives a lot of really useful information about the Mullard P.M.2R. Class B valve. "P.W." readers desirous of obtaining a copy of this lealiet can do so through the usedium of our postcard service. Just send the usual postcard to us, and we shall be pleased to make (No. 45)

THE LISTENER'S NOTEBOOK

(Continued from page 764.)

must have occurred to the B.B.C. that thousands of Scouts had tuned in to hear their Chief, besides parents and friends of Sconts. They, must have been a disappointed crowd, with their disappointent growing as the wait was prolonged. And the best the B.B.C. could do was to put on two foreign musical records—definitely not the face for such as addence.

such an audience.

There is some satisfaction in knowing that I wasn't the only one fooled over the Café Colette joké. Monsieur X's identity has been revealed. He is Mr. Walford Hyden, and the Café Colette orchestra is his orchestra. Though I am prepared to laugh at it all, I would like to make two observations. Mr. Walford Hyden has achieved the impossible with his perfect impersonation of the Frenchinan, and the B.B.C. has established a very dangerous precedent.

Broadcasting demands a mutual confidence be-

tween the peoples each side of the microphone. The B.B.C. can't have forgotten the doubts some people entertained as to the reality of the nightingale

entertained as to the teamy of the management broadcasts. I am not one of those, but I should hate to think that it wasn't Keith Falkner I was listening to the other evening, but a village buritone from Wiltshire instead. You see my point?



Discard your present aerial and connect up to the AIRCLIPSE Auto-Inductive Aerial. At once there will be an astonishing improve-ment in the performance of your set. The wonderfully convenient AIRCLIPSE, with its principle of auto-induction, filters' incoming signals. It increases sensitivity and selectivity; gets distant stations with amazing clarity. Equals the best outdoor aerial and infinitely surpasses any indoor aerial. Only 34 × 14 inches. Can be placed inside or outside the set, and enables any set to be moved from room to room. For A.C. Mainz and Battery Sets. Battery Sets.



AIRCLIPSE LTD., 182, VAUXHALL BRIDCE RD., LONDON, S.W.1 Telephone : Victoria 5022.



Pages. "ENGINEERING OPPORTUNITIES" is a 250-Page Hand-bock showing the possibilities of various Engineering Gareers. It shows clearly and definitely the way in which you may carve out a successful the way in which you may carve out a successful the way in which you may carve out a successful the way in which you may carve out a successful the way in which you may carve out a successful the way in which you may carve out a successful the way in which you may carve out a successful the way in which you way the casiest way to pass A.M.I.C.E. A.M.I.Mech.E. I.E.E. A.M.I.A.E., M.I.M.T. G.P.O., Matriculation. Civil Service, and other Examinations. Send for your coupy of "ENGINEERING OPFORTUNITIES" to day-FREE of any cost. BRITISH INSTITUES of PRGINEERING TECHNOLOGY. IOI SHAKESFEARE HOUSE, 23.32. OXFORD ST. LONDON



A NSWERS Football Annual is packed with facts and figures indispensable to the "Soccer Fan." All the English League Fixtures arranged under Club Headings, Cup Tle dates, International Matches, and details about new players are given clearly and confill in the results of your team's matches throughout the season.



¥......

TECHNICAL

NOTES

Some diverse and informative jottings about interesting aspects

of radio. By Dr. J. H. T. ROBERTS, F.Inst.P.

Cutting Out the Local.

WHEN you are troubled with a strong local station, and you want to pick up a distant or weak station through it

-as so often happens—there are various dodges you can try, some of which I have touched on before. If you do not already use a wave-trap, this is worth trying, as it will give you a great increase in selectivity and help you out of a difficulty. I should, however, explain that there are some methods which improve the selectivity of the set as a whole—that is to say, over a wide range of wavelengths; but the wave-trap system is more particularly intended to give you selectivity at a particular part of the frequency range.

Another point to remember about a wave-trap is that it will generally cover a certain waveband so that you can hardly expect to cut out one station and then receive at full strength another station which is very closely adjacent in wavelength to the one which you have suppressed. Generally the wave-trap will cut out wave-lengths on both sides of the intended one.

Wave-Traps.

This "spreading" effect, however, can be largely reduced—in other words, the influence of the trap can be confined to some extent-if you use a type of trap employing a tapped coil. The aerial is connected to one of the tappings, whilst one end of the coil is connected to the aerial terminal of the set (in other words, the aerial is connected to the aerial terminal via a portion of the coil), whilst a variable condenser (of, say, 0.0005 mfd.) is shunted across the whole of the coil. You now tune in the station which you want to get rid of, and then adjust the condenser until this local station disappears, or practically so. This virtually gets rid of the undesired local station, and you are then free to tune in the weak station which the local was previously over-powering But, as I have already mentioned, the wanted wavelength must not be too close to the unwanted one.

Bandpass Arrangement.

Altogether, apart from the wave-trap system, if you want to get a general improvement in selectivity, it is better to go in for the bandpass arrangement. This in principle consists of a tuned circuit extraneous to the set, or rather extraneous to the *circuit* (it may be incorporated in the set, of course), which is coupled to the tuned circuit by means of a small condenser. If your present tuned circuit is of the dual-range type, as is most probable, then it is just as well to have the extra tuning circuit also dual-range, so that it can be used with the existing circuit, whether this is tuned for long or medium waves.

(Continued on next page.)




Just think of it—a real Britishmade Moving Coil Speaker, perfect in every detail and fitted with a Universal Transformer—all for 27/6. Perfect tonal balance,

sensitivity, and adequate volume will endear it to every constructor in search of the ideal Baby Speaker. It's a good job and worthy of the name Amplion.

FOR A P.M. MOVING COIL SPEAKER



All Amplion speakers are fitted with universal transformers and climate-proof cones. Note the rigid and unique design of the cone housing. (*left.*) The M.C.22 with every latest improvement. **Price 39/6.** (*Right.*) The Audiola, a luxury speaker with a 9-inch cone. **Price 49/6.**





AMPLION (1932) LTD., 82/84 ROSOMAN STREET, LONDON, E.C.1.


EN7AMI ADIO PRODUCTS

Constructors realise that the ultimate success of their circuits depends almost entirely on the quality of component used in assembly. Good components made by skilled craftsmen are necessary; components made by engineers who have a thorough grasp of modern Radio reauirements.

A noteworthy addition to the Benjamin programme this year is a of range Magnavox Permanent Magnet Speakers. The most striking quality about these speakers



is their sensitivity and lively attack. nior " £3.3.0 Illustrated is the "Senior" Model Type 252. Price " Standard " Model type 254 - £1.17.6



with all types of Class "B" circuits and valves. Tapped to give choice of overall ratios 1 to 1 and 1 to 1. Price

Input

-For use

Trans-

"B"

Driver

for mer-

The 7-pin holder specially design-ed for class "B" and all other 7- C pin valves. Equipped with easy wiring reversible terminals. The terminal

10′6 holes in valve platform are countersunk for flush under-chassis mounting.



Data sheets are available giving full par-ticulars of the complete Benjamin range of valveholders, transformers, chokes and Magnavox Mains - energised Speakers.

THE BENJAMIN ELECTRIC LTD., TARRIFF ROAD, TOTTENHAM, N.17.

TECHNICAL NOTES

(Continued from previous page.)

Unwanted Coupling.

Another point I should mention in passing is that the coupling between the extra tuned circuit and the present one must be limited to that due to the coupling condenser. In order to prevent unwanted coupling, therefore, you should screen the two circuits; this can be done by means of an ordinary simple screen.

Having got this arrangement fixed up, you will, of course, have to tune both the normal tuned circuit and also the additional one, and the tuning of both circuits will vary with different stations; but this little extra trouble is well worth while if you are badly in need of extra selectivity.

Another important point is that no alteration of the present circuit is required, and therefore it is a very simple matter to disconnect this extra bandpass unit if at any time it is not required. For instance, if you want to put the set into the hands of someone not so initiated in tuning, where simplicity of tuning becomes more important, you can disconnect the additional tuning circuit and the set will be as it was before.

Dual Ccils.

The simple arrangement of long- and medium-wave coils in series which I

SIMPLE SWITCHING



the switch. When the switch is open the whole of the coil is in use, whilst when the switch is closed only the lower part of the coil is in circuit. Bear in mind, how-

referred to in these

notes recently is in-

dicated in the ac-

companying sketch.

The two coils are

in series, and the

long-wave coil can be

shorted by means of

ever, the various points and precautions which I mentioned, especially with regard to absorption and interference effects between the coils

long-wave cut out of winding is circuit.

Screening.

Screening of coils has become so common in present-day multi-valve receivers, especially of the compact mains type, that many people are apt to jump to the conclusion that screening in itself makes for extra efficiency.

This question of efficiency may be looked at in two different ways. First of all, if there is unwanted coupling and interaction between different components, this puts a limit to the efficiency which can be got out of some of the stages, owing to instability setting in; and therefore it is obvious that if screening is going to prevent this instability it will enable us to operate the stages at a higher efficiency. So that, looked at in this way, the screening gives us-or rather I would prefer to say allows us-a higher overall efficiency than we could obtain without it.

(Continued on next page.)



TECHNICAL NOTES

(Continued from previous page.)

Inefficiency.

Looked at in another way, however, the screening is in itself a source of inefficiency. The very method by which a screen acts is to absorb and dissipate energy, so to that extent it definitely operates on the principle of reducing efficiency.

The result of the whole thing is that by reducing efficiency at particular points it enables the overall efficiency of the circuit as a whole to be improved. This sounds rather contradictory on the face of it, and I can best sum it up by saying that what you lose on the swings you more than gain on the roundabouts.

Screening Not Always Necessary.

An important practical point arising out of the above considerations is this: that if you are using a fairly simple type of circuit. in which you are not likely to be troubled with interaction, then you would be much better advised not to go in for screening the components. If you do, you are sacrificing efficiency in order to guard against a difficulty which is not there. Screening should only be resorted to when it cannot be done without, and before you adopt screened components you should make sure that the screening is really necessary. Otherwise, as I say, you are making quite unnecessary sacrifices.

Coil Switching.

A question closely associated with the use of coils is that of wave-change switching. There was a time, not so long ago. when wave-change switches were rather in disgrace, because they always seemed to cause such a lot of trouble. Many people, even to this day, have a prejudice against multiswitches when used in connection with eoils, and I must say that I have never entirely got rid of this prejudice myself. In my case it is not directed against wavechange switches in particular, but against switches in general, and especially multipoint switches. I do not know why it should be so, but I always have a feeling that there will be sure to be a few bad contacts knocking about and plenty of room for trouble !

Coil Types and Layout.

But to be quite fair, wave-change switching has been very greatly improved, and there is really no serious reason why one should not be satisfied with it in its present-day form. The question of the type of switching to go in for, whether pushpull switches or the rotary type, or whether the coil should have the switches built in, and so on, depends largely on the type of coils you use and also on the general layout. Sometimes you will find the push-pull type of switch fits in very neatly with your scheme, whilst in other cases you may find it more convenient to use the rotary type.

Distortion.

Distortion can occur at different points in the circuit, and if you are going to control volume it is a good plan to put the control at a point before the place where the distortion arises instead of after it. You see, it is no use letting the "weak spot" where the distortion occurs take the full brunt

(Continued on next page.)







808

Popular Wireless, August 26th, 1933.

ELECTRADIX BARGAINS 50 RANGES WHE DIX-ONEMETER Micro-amps to 20 amps. Millivolts to 2,000 volts. 50 ohms to 50 meyohms. 6 TERMINALS

b IERMINALS Ranges by fullipliers ht extra cost. Latest Model. To ist Grade Brit. Eng. Standard Mirror Double Scale. Moulded Base: The fanest precision Multi-measuring instrument ob-tainable. The High-grade Radio Tester. Low **60/–** Price. High Value **60/–** MILI TIPLEEPS. FACH MULTIPLIERS, EACH 6/6



THE DIX-MIPANTA. A small A.C. Test Meter that is really a VEST POCKET TESTER, a wonderfully versatile moving-iron, multi-range meter for service on A.C. jobs.



No projecting terminals. THREE ranges of volts : 0-7.5, 0-150, 0-300, Used for MILLIAMPS reads 0-12 m/a., and 0-75 m/a. THE DIX-MIPANTA. In black bakelite case, Measures only 22 in. * Z¹ in. Complete in case with pair 19/6 of test leads and plugs Leaflet gives full information.

". .: one of the most attractive devices I have ever had

"...: one of the most attractive devices 1 have ever had come my way. "It fulfs lists purposes every bit as well as a whole team of separate and more expensive meters."—From Test Report: TELESCOPES. Ex-Navy ______ T/6 & 25/-METERS.—Testers No. 108, with moving-coil meter and graded Rheo., 12/6. Silvertown astatic horizontal galvos, jewel pivots, 7/. Silkam polarised Central Zero Ammeters, 303 amps., 7/-. Recording Graph. Voltmeters, 54 105. Cambridge meters for Pyrometers to 1,200 cent., 35/-. 3-in. dial., 1,500 volts, D.C. Moving Coil panel. 35/-. Testing Sets, Elliott, etc. E. 108, 4 ranges amps and volts, 45/-. A.C. Hot Wire, 4 amp., 5/-. 6 and 110 volts, 5/9. Cell testers, pocket, 15/-; i with spikes, 30/-. Bridges, 10,000-ohm 4-dial Wheatstone, with Galvo, 510. G.P.O. type, \$71 US. Mirror Galvos Reflecting Beam, by Paul Gambrell, Sullivan and Tinsley, \$3 to \$10 Standard Res. Boxes and Univer. Shunts, 35/-. Electrostatic Voltmeters to 2,800 volts, \$2. First grade Moving Coil Meter move-ments for 5/-. In portable wood case, 7(6, or complete Portable Meters, 12/-, for home test.sets. Record Cirscale, 25/-. Weston Moving Coil Panel Meters, 30 m/a, 1716. 130-th, Gauges, 2/6s. Watch Movements, 1/8.

1/- MICROPHONE BUTTONS



Usually sold at 3/6. Our price has always been 1/-. We have supplied thousands to home users. MICROPHONES FOR ALL PURPOSES. -- Volume Control, 6d. ; Announcers 100. 11 Mikes, 5/6; Pedestal Type, 18/6; Microphone Carbon Granules. In Plass capsule, enough for four buttons. Crade No. 1, 8d.; No 2, Medium, 1/-; No. 3, Fine, 1/6; Carbon, solid back, blocks, 3d. Mouthpiece, curved or straight, toted, 5/-. Reed Receiver Unit for Amplifier making. -. Headphones, 2/9 pair. Vecder 10,000 Counters, 1/3. Complete List "P" free if stamped envelope sent.

10d. pivoted, 5/-.

ELECTRADIX RADIOS. 218 UPPER THAMES STREET, LONDON, E.C.4.



TECHNICAL NOTES

(Continued from previous page.).

of whatever volume is coming throughthereby increasing and aggravating the distortion-and then cutting down the volume afterwards. If you are going to cut down the volume you had far better do it before the weak place, in which case the load which is thrown on the spot where distortion arises is reduced, and so distortion itself is reduced.

Multi-Mu.

With a multi-mu valve, which, of course, is a screen grid valve of special design, you can adjust the valve so that it will not be overloaded, in this way avoiding distortion so far as the valve is concerned, whilst the output can be so adjusted that the detector valve is capable of handling it. In the multimu screen-grid valve the magnification given by the valve depends upon the grid bias, and so, by varying the grid bias, the magnification can be made to vary correspondingly. The full range of variation is generally given by about 9 volts in the case of some valves or about 15 volts with others.

Effect of Grid Bias.

The screen-grid multi-mu must have its grid bias so adjusted that it does not overmagnify and so overload the detector, whilst in the next stage the valve following the detector must be arranged to handle whatever is passed on to it by the detector without distortion.

No Interference with Tuning.

If these conditions are properly carried out the whole chain of stages from the multi-mu to the output will be free from distortion, at any rate so far as overloading is concerned. An important point to notice about this form of volume control by means of the grid bias on the multi-mu valve is that it does not interfere with the tuning.

As you know, if you attempt to get any sort of volume control by detuning on an ordinary set, and especially if the set is very sensitive, you will almost certainly be in trouble with tuning in neighbouring stations and also distortion. With the multi-mu system, however, that does not arise.

A FOREIGNER'S IMPRESSIONS OF BRITISH RADIO

(Continued from page 761.)

was forgot. Yet-I do not feel certainyet perhaps the organisers did not remember too well the foreigner. It is true that a linguist was provided, but I would respectfully ask if the foreigner was, effectively,

invited. Par example, was announcements made of Olympia in my country, Spain ? But it is nothing ! They will sell their

millions to the English with triumph. In the sixty centimos "Official Cata-log," Lord Sir Reith exposes that the British Wireless industria is not a "luxury trade." Pardon me, I believe to the opposite. Ago some years, and wireless apparatos had the appearance of electrical machines; but now the shoes are on the other boot, for all is beautiful furnitures with the radio "thrown in," as you say.

All the cunning of English artifices has; lent itself to breed the illusion that a radio "set" is in reality a chair, a cuppard or a chest of drawers, done in work most magnificent. Necessity, which radio may be, has been clothed as luxury, as though to apologise for so primitive a desire as the lust for learning and news.

"Fever After Technical Excellence."

Despite the luxury of the decorations, you English give away the game perfectly well by your fever after technical excellence. Under all the mahogany carvings you must possess "the very latest " circuits and contrivances: Therein you démonstrate your



bewildering, your essential, Anglo-Saxonism. You hold with one hand the beautystriving - after of the renaissance; with the other fist you cling to "the very latest." In effect one has Marconi embedded in the piety and conscientious art of the Norman cathedral carvers.

I encounter my visit to Olympia as a cold bath ; invigorating, yet transient of effect. Soon I shall be in Spain, where, doubtless I shall speak at length of this Olympia and its wonders, and my friends will say, Dios mio. But there it ends !

I congratulate you English, not without a tinge of envious, on your "Show." It reveals your character : that invincible, boylike resilience to outward adverse conditions, that without-the-power-to-imitate youthful confidence and audaciousness, which endowed you with three-quarters of the earth and which, I hope, will keep you, you "mad English," the strong power for good which I have learned you to be, in a world of disordered and unstable tendencies.

WHAT IS MISSING AT OLYMPIA?

"UNIVERSAL KITS." Work from either A.C. or D.C. supply without alteration. 2v. Set: 25 15s., 3v. 28 15s.; 2v. Amp-lifter 24 4s.; 3v. 25 5s. All-electric Radiogram Kit, complete 212 18s. All prices include Valves, Rectifier and full-size Blueprint.

The only really UNIVERSAL high voltage mains valves. Work direct of "either A.G. or D.C. supply. No transformers or resistances required. Remarkably free from mains hum. ALL TYPES as previously advertised, and a range of NEW oner including the K 3500, a valve with maximum dissipation of 15 watts, D.130, a high-mu valve of outstanding characteristics. For Detector, lat L.F. stage or as H.F. Ask for particulars and circuits.

It's cheaper and easier to build a new mains set or convert an old one if you use only OSTAR-GANZ values.

THE OSTAR-GANZ HIGH VOLTAGE MAINS VALVES. Obtainable through dealers or from Sole Agent for Great Britain **EUGEN FORBAT** 28/9 Southampton St., Strand, London, W.C.2 Telephone: Temple Bar 8608 August 26, 1933.

THE

MODERN

ENCYCLOPEDIA



FROM the letter A to the last entry, ZYMOTIC, THE MODERN ENCY-CLOPEDIA is, in its present form, a new and entirely up-to-date work. It has been produced under the direction of Sir John Hammerton, the leading encyclopedist of the age and editor of the great UNIVER-SAL ENCYCLOPEDIA. It contains no fewer than 17,500 articles, conveying 200,000 distinct and individual facts in something over 1,000,000 words. It contains over 1,000 specially drawn illustrations. Its information on every subject is authoritative, exact, and up to the minute.

131

This great Encyclopedia contains 1,024 pages of closely printed but easy-to-read matter, each page measuring 93 in. by 6 in. The completed volume is 2 in. thick, weighs nearly three pounds, and is strongly bound in stout covers of superfine marcon cloth, with delightful seal-grain effect. There is chaste lettering on the spine in real gold leaf, and a polished title and design on the same.

Readers who wish to obtain a copy of this magnificent volume must place an order with their newsagent for the next six issues of "POPULAR WIRELESS" and fill in and post the order form below, enclosing a postal order for 2/10 to cover cost of carriage, cardboard container for packing, insurance, etc. This is for the Standard Edition.

THE

MODERN ENCYCLOPEDIA

ORDER FORM

Thora is another and mora sumptions binding known as the DE LUXE EDITION the DE LUXE EDITION, which has a case of art leather with antique brown hide effect. The coloured top hide effect. The coloured top tones admirably with the silk bead band, while stout and distinctive end papers, deli-distinctive and papers, deli-distinctive end papers, deli-distincti 4/6 in all. The De Luxe Editron is very handsome and service-able—well worth the extra mone-well worth distinctly mone your order form which money. Please mark distinctly on your Order Form which edition you require—this is most important. Whichever you choose you are sure to be you choose you are sure to be nore than satisfied. more than satisfied.

For **Overseas** Readers

Edition.

NAME

ange aus a surge a sur

Readers Rowders in Australia and Kowders in Australia and Street, Melloume, or any of Citics of Australia, Now a comit-tion of the Rausers in the Standard Edition of Australia, Kow a comit-tion of the Australia Australia Australia Australia, Now a comit-tion of the Australia Australia Australia Australia, Australia Citics of Australia, Now a comit-tion of the Australia Australia the Australia Australia the Australia Australia Australia Australia Australia To or the Luxo Edition. Other Overscas readers can obtain copies through their local ment, The Australia Press, Ltd., The Piect-way House, London, E.C.4, Repland, at 4/6 hor the Standard Edition or 6/- for the be Luxe Edither.

To A.P. PRESENTATION BOOK DEPT., [G.P.O. Box 1843], Cobb's Court, Broadway, London, E.C.;. I am a regular reader of "POPULAR WIRELESS," and wish to take advantage of your offer. Please rend me immediately the Special Edition of THE MODERN ENCYCLO-PEDIA as specified below. DE LUXE EDITION STANDARD STANDARD EDITION I enclose Postal Order value 2/10 to cover carriage, packing, in-surance, etc. Please send me the Standard Edition DE LUXE EDITION I enclose Postal-Order value _4/6 to cover carriage, packing; in-surance, and "extra cost of binding. Please send me the De Luxe Edition. Please cross out section NOT required. PLEASE WRITE CLEARLY. Signature (Block Letters)

F	U	1	_]	L	,	A	I)	D	I	Ś.	E	S	5	;.			-		 				0		•		

Cross P.O. & Co. and make payable to

"Amalgamated Press, Ltd." IMPORTANT.—This Order Form, degether with remittance, must be enclosed in a sealed envelope bearing 11d, stamp.

Irish Free State readers should apply to 73, Middle Abbey Street, Dublin (for the Standard Edition only). Price 3/3

POPULAR WIRELESS

COLOURFUL RADIO



Prices (A.C., D.C. or Battery types)

WALNUT FINISH (as illustrated)

13 gns. or 12 monthly payments of £1. 5. 0 CHROMIUM 14 gns. or 12 monthly payments of £1. 7. 0.

BLACK AND



OUTSTANDING FEATURES. British and Continental stations can be received at full programme strength and unsurpassed fidelity — DELAYED Automatic Volume Control in All-Electric Models ensuring desired volume from both distant and local stations — One Knob Tuning — CLASS 'B' OUTPUT in Battery Models permits 'All-Electric' performance — Magnificent Bakelite Cabinet available in two finishes, figured walnut, and black with chromium-plated fittings — Detachable fret; an exclusive feature permitting speaker silk to be changed to match any furnishing scheme — New Station scale with names and wavelengths — Seven stage super-ket circuit with band-pass tuning — Light-beam station selector — Combined on-off switch and volume control for radio and gramophone — Moving-coil speaker — Gramophone pick-up sockets controlled by switch — External speaker connection.



A full-coloured folder will be sent to you free on receipt of this coupon.

ADDRESS

Printed and published every Wednesday by the Proprietors, THE AMALGAMATED PRESS, LTD., The Fleetway House, Farringdon Street, London, E.C.4. Advertisement Offices: Messrs. John H. Lile, Ltd., Ludgate Circus, London, E.C.4 (Telephone: City 7261). Registered as a newspaper for transmission by Canadian Magazine Post Subscription Rates: Inland and Canada, 17/4 per annum; 8/8 for six months. Abroad (except Canada), 19/6 per annum; 9/9 for six months. Sole Agents for Australia and New Zealand: Messrs, Gordon & Gotch. Ltd.; and for South Africa: Central News Agency. Ltd. Saturday, August 20th, 1933. S.S.